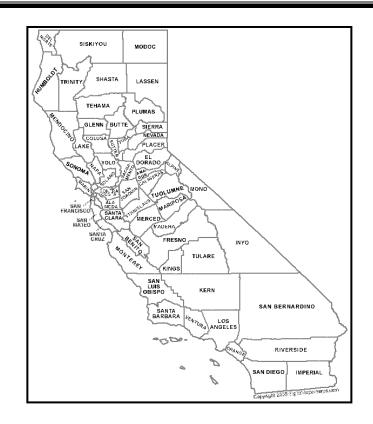
CALIFORNIA COUNTY, CITY AND SCHOOL DISTRICT ELECTION OUTCOMES

2010 ELECTIONS

School District Offices and Ballot Measures





Institute for Social Research Center For California Studies California State University, Sacramento



CALIFORNIA COUNTY, CITY AND SCHOOL DISTRICT ELECTION OUTCOMES: CANDIDATES AND BALLOT MEASURES, 2010 ELECTIONS

SCHOOL DISTRICT OFFICES AND BALLOT MEASURES

Edward L. Lascher, Jr., Ph.D., Acting Director, Center for California Studies Associate Dean, College of Social Sciences and Interdisciplinary Studies

> Ernest Cowles, Ph.D., Director, Institute for Social Research

Valory Logsdon Research Analyst, Institute for Social Research

Ted Ryan Graduate Research Assistant, Institute for Social Research

Clint Swift Graduate Research Assistant, Institute for Social Research

Center for California Studies California State University, Sacramento 6000 J Street, Sacramento, CA 95819-6081 (916) 278-6906 FAX: (916) 278-5199 Institute for Social Research California State University, Sacramento 6000 J Street, Sacramento, CA 95819-6101 (916) 278-5737 FAX: (916) 278-5150 Institute for Social Research Project Staff:

Dana Grossi Kelly Nelson

Acknowledgements

The researchers would like to sincerely thank the county elections officials and staff throughout the State of California who took time to provide data to the project. Additionally, we are grateful to the Secretary of State's Office for its continuing support and interest in this project. Without their assistance, the completion of these yearly reviews and the California Elections Data Archive would not be possible.

TABLE OF CONTENTS

Intro	DUCTION		i
	2010 Coun	ity, Cit	y and School District Election Dates by Countyxv
	Trend Tabl	e A	Number of Ballot Measures, Percent of Total Measures, and Percent Passing by Type, Jurisdiction and Yearxvii
	Trend Tabl	е В	Number of Ballot Measures, Percent of Total Measures, and Percent Passing by Topic, Jurisdiction and Yearxx
	Trend Tabl	e C	Community Service District and County Service Area Measures by Countyxxiii
	Trend Tabl	e D	Number of Community Service District and County Service Area Measures, Percent of Total County Measures, and Percent Passing by Type and Yearxiv
	Trend Tabl	еE	Comparison of Pass Rates for County-Wide and Community Service District/County Service Area Tax Measures, 1998-2010
	Trend Tabl	e F	Number of Community Service District and County Service Area Measures, Percent of Total County Measures, and Percent Passing by Topic and Year
	Trend Tabl	e G	Number of Candidates by Jurisdiction and Yearxxvi
	Trend Tabl	еH	Number of Candidates for Major County Offices by Yearxxvi
	Trend Tabl	el	Percent of Incumbent Candidates and Percent of Prevailing Incumbents by Major Office, Jurisdiction and Yearxxvii
			SUMMARY: ELECTION OUTCOMES FOR COUNTY, RICT BALLOT MEASURES AND CANDIDATES1
	Table A		mary of Outcomes for <i>All</i> County, City and School District of Measures by Type of Measure and County, 2010
	Table B		mary of Outcomes for <i>All</i> County, City and School District of Measures by Topic of Measure and County, 2010
	Table C		mary of Election Outcomes for <i>All</i> County, City and pol District Offices, 2010

PART 1 VOTE TO	TALS, ELECTION OUTCOMES & TEXT FOR SCHOOL DISTRICT BALLOT MEASURES9
Table 1.1	Vote Totals for School District Ballot Measures by County, 201011
Table 1.2	Text for School District Ballot Measures by County, 201017
Table 1.3	Summary of Election Outcomes for School District Ballot Measures by Type of Measure and County, 201031
PART 2 VOTE TO	TALS FOR SCHOOL DISTRICT OFFICE CANDIDATES
Table 2.1	Vote Totals for School District Office Candidates by County and Election Date, 201035
Table 2.2	Summary of Election Outcomes for School District Offices, 2010115

CALIFORNIA ELECTIONS DATA ARCHIVE

INTRODUCTION

The California Elections Data Archive (CEDA) is a joint project of the Center for California Studies and the Institute for Social Research, at the California State University, Sacramento and the office of the California Secretary of State. The purpose of CEDA is to provide researchers, citizens, public agencies and other interested parties with a single repository of local election data. With over 6,000 local jurisdictions in California, the task of monitoring local elections is nearly impossible for individuals. CEDA addresses this problem through the creation of a single, cost-effective and easily accessible source of local election data. CEDA includes candidate and ballot measure results for county, city, community college, and school district elections throughout the State. CEDA thus represents the only comprehensive repository of local election results in California and one of a very few such databases on local elections in the U.S.

How the CEDA Data is Collected and Reported

Election data are collected periodically throughout each calendar year. This enables CEDA to incorporate results from special elections as well as all regularly scheduled elections. Election results from counties, cities, and community college and school districts are entered in the CEDA database from which three standard CEDA reports are generated. These reports include:

- County Elections: Candidates, ballot designations, and vote totals for all elected county offices; vote totals and text for county ballot measures.
- City Elections: Candidates, ballot designations, and vote totals for all elected city offices; vote totals and text for all city ballot measures.
- Community College and School District Elections: Candidates, ballot designations, and vote totals for all elective community college and school district offices; vote totals and text for all district ballot measures.

Ballot measures for all jurisdictions are coded according to type (e.g., charter amendment, taxes, bond measure, initiative, etc.) and to topic (e.g., education, public safety, governance, etc.).

THE CEDA PARTNERSHIP

THE CENTER FOR CALIFORNIA STUDIES

Located at California State University, Sacramento, the Center for California Studies is a public policy, public service and curricular support unit of the California State University. The Center's location in the state Capital and its ability to draw upon the resources of the entire State University system give it a unique capacity for making contributions to public policy development and the public life of California. Center programs cover four broad areas: administration of the nationally known Assembly, Senate, Executive, and Judicial Administration Fellowship Programs; university-state government liaison and applied policy research; civic education and community service through forums, conferences and issue dialogues; and curricular support activity in the interdisciplinary field of California Studies.

INSTITUTE FOR SOCIAL RESEARCH

Established in 1989, the Institute for Social Research (ISR) is a multidisciplinary institute that is committed to advancing the understanding of the social world through applied research. The Institute offers research expertise and technical assistance serving as a resource to agencies, organizations, the University and the broader community. Services provided by the Institute include research and sampling design, measurement, coding and data entry, computer assisted telephone and field interviewing, mailed and Internet surveys, focus groups, data base management, statistical analysis and report production. ISR has completed numerous projects with more than 50 federal, state and community agencies, several private firms and many administrative units of the university. Faculty affiliates of the Institute offer specific content expertise in a wide variety of disciplines, including the social sciences, health and human services, engineering and education.

CALIFORNIA SECRETARY OF STATE

The Secretary of State is, among other duties, California's chief elections officer with the responsibility of administering the provisions of the Elections Code. The Secretary must compile state election returns and issue certificates of election to winning candidates; compile the returns and certify the results of initiative and referendum elections; certify acts delayed by referendum, and prepare and file a statement of vote. Recent legislation permits but does not mandate that the Secretary of State compile local election results.

TRENDS IN LOCAL ELECTIONS: 1995-2010

CEDA now encompasses 16 years of election data, including four gubernatorial election years (1998, 2002, 2006, and 2010), four presidential elections (1996, 2000, 2004, and 2008) and eight odd-numbered years devoted to local races. In addition to the 2010 election having a gubernatorial race, there were some 482 local ballot measures, and 6,022 candidates in races for local offices. This report begins with an overview of some of the multi-year election trends then continues to a discussion of the 2010 contests.

BALLOT MEASURES

Each year, California voters are asked to consider a number of governance issues and to choose among candidates vying for public office. Within local elections, there appear to be consistent features at all local election levels across elections over the 16 years of CEDA data collection. Other election characteristics seem to vary considerably from year to year, however. This variation is particularly noticeable between on-year and off-year election cycles. In the following section, the patterns and trends seen in local elections during the 16 years of CEDA data collection are summarized.

Trends in the Number, Types, and Topics of Local Election Measures

As noted in previous reports, the number of local ballot measures offered to voters clearly seems to "piggy-back" on state and national elections. From 1995 through 2010 there were, on average, 416 ballot measures per year. In even number years, the average was 588 measures, while odd years average 245. The percentage of ballot measures passing increased by four percent from 63 in 2009 to 67 percent in 2010; but the overall percentage of ballot measures passing remained at 63 percent.

- Among all the various types of ballot measures, *charter amendments* continued to have the largest percentage of measures passed, with more than three-quarters (77%) of *charter amendment* measures passing during the 16-year period. The second best success was among *bond* measures with two-thirds (67%) passing. Bonds were closely followed by *recall* measures with slightly less than two-thirds (66%) passing. However, during the past 16 years, this type of measure consistently had the second smallest number of actual measures (behind *initiatives*) compared with the other measure types. In terms of passage rates, following *recalls* were; *ordinances* (60%), *taxes* (54%), and *initiatives* (49%), respectively (See Trend Table A).
- Across the three government levels—county, city and school district—at which data is collected, the largest average yearly number of ballot measures were seen at the city level (207; 50%), followed by the school district (141; 34%) and county (68; 16%). However, following the trend of previous years, school districts had the largest percentage of measures passing (66%), followed by city (63%) and county (56%) (See Trend Table A).

During the 16 years of CEDA data collection, the number of ballot measures in even years peaked in 2004 with 712 measures. The current 2010 election saw 482 measures—the smallest in the history of the CEDA data collection in an even year. The passage rate for the 2010 elections cycle was 67 percent which is just above the average for even year elections and for the passage rate of measures overall.

- Among the eight topic areas for local ballot measures, education issues continue to be the most common ballot measure, with slightly more than one-third (34%) of all measures between 1995 and 2010 focused on this topic. The number of education measures has exceeded the number of measures dealing with other specific topics. (See Trend Table B).
- Earlier years have been re-coded to capture revenue measures. With this revision revenue represents 12 percent of the total ballot measures in local elections. In the 2009 election cycle revenue jumped to 29 percent of the local election ballot measures from the mid-teens seen in the previous two years. In 2010 revenue has returned to a lower rate of 20 percent (See Trend Table B).
 - In 2010, among all county measures, revenue issues accounted for about 17 percent; but among city's measures, revenue accounted for about 31 percent of the issues.
 - Since the 2005 election year, no revenue issues have been seen at the school district level.
- Figure 1 displays the trends for ballot measures and the percent of measures passing from 1995-2010. As can be seen in the green trend line representing the number of measures (See Figure 1), the actual number of ballot measures cyclically varies substantially between odd and even years; however, the dashed green trend line in the figure reveals a slight downward trend in the number of measures over the period. By contrast, the orange line representing the percentage of measures passed shows much more stability over time and the dashed trend line reveals a movement toward an increased percentage of measures passed during this timeframe. Thus, while we're seeing a jagged trend toward slightly fewer measures, we're also witnessing a gradual increase in the percentage of those measures passing.

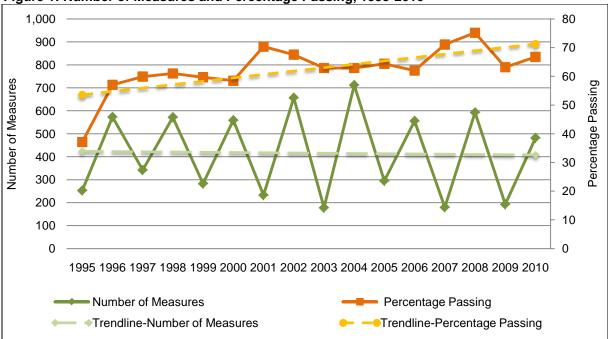
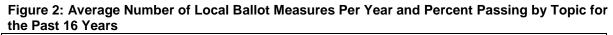
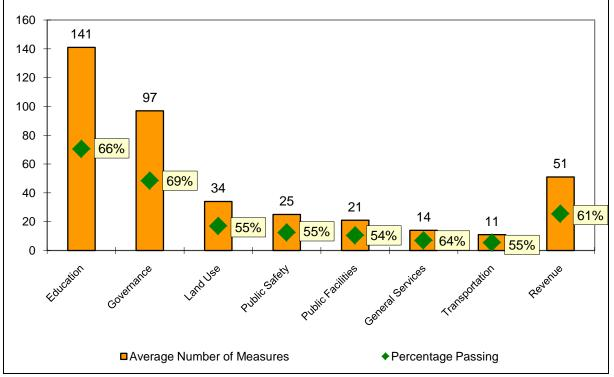


Figure 1: Number of Measures and Percentage Passing, 1995-2010

 Figure 2 provides an overview of the average (mean) number of local ballot measures and the percent of those measures that passed in each of eight topic areas for the past 16 years (1995-2010). As discussed previously, ballot issues dealing with education and governance displayed the largest overall average number of measures, but also revealed the highest average passing rate among the eight topic areas (See Figure 2).





- The level of ballot measures also appeared to have little overall impact on the passing rate for various governmental levels. County measures continue to show the lowest passing rate at 56 percent overall, with school district measures having the best passing rate about ten percent better than county measures at 66 percent (See Trend Table B).
- As reflected in previous reports, county measures showed the greatest disparity in passing rates between odd and even year elections, fairing much better in odd year elections. For example, county elections witnessed a 16 percent better passing rate for *tax* propositions, a 34 percent better passing rate for *recall* measures, a 23 percent better passing rate for *bond* proposals (See Trend Table A).
- Among the six types of ballot measures identified in the CEDA data, *charter amendments, bonds* and *recalls* had the highest pass rates, 77 percent, 67 percent and 66 percent respectively, while *initiatives* and *taxes* had the lowest pass rates with 49 percent and 54 percent passing (See Trend Table A).

Trends in Bond and Tax Measures

Bonds and *tax* measures each make up slightly more than one-quarter of all the measures at 26 and 29 percent respectively, a little more than one-half (55%) of all ballot measures over the 16 years of election results tracked by CEDA. *Ordinances* and *charter amendments*, affecting policy shifts in local government, constituted another one-third (34%). *Initiatives* and *recalls* continue to account for only six percent of total local ballot measures (See Trend Table A).

• The overall percentage of measures devoted to taxes during the past 16 years has been gradually trending upward. The trend continued in 2010, although the percentage of tax measures decreased to 34 percent from a high of 51 percent in 2009 (See Figure 3).

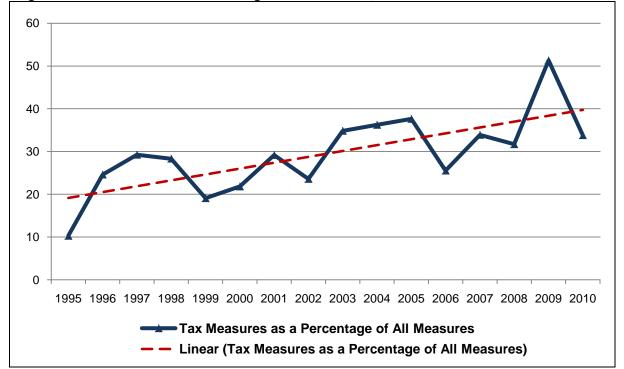


Figure 3: Tax Measures as a Percentage of All Measures, with Trend Line for 1995-2010

• School districts remain responsible for the vast majority of the *bonds* placed before voters about 93 percent over 16 years of data collection. Bonds continue to make up threequarters (approximately 72%) of the six types of measures in school district elections.

In the 16 years that CEDA has been collecting data, bond measures had much higher rates of passage than did tax measures. With the 2010 election, the average pass rate for bonds remained unchanged, some 13 percent above taxes at 67 and 54 percent respectively.

 Another trend observed during the 16-year data collection is that pass rates for tax measures are consistently higher in odd-numbered years than in even-number years—an average of 59 percent in odd years compared with 52 percent for the even-numbered years. As noted above with regard to general pass rates, counties saw the biggest differences between pass rates for taxes in odd versus even years, with an average pass rate of 55 percent in odd years and 39 percent in even years. The discrepancy for odd and even years decreased slightly for cities with the 2010 election—an average 61 percent pass rate in odd years and a 56 percent pass rate in even years. In contrast, tax measures for School Districts pass at the same rate for odd and even years—an average of 59 percent (See Trend Table A).

 On the other hand, on average, pass rates for bond measures appear better in evennumbered years than in odd-numbered years (72% vs. 53% respectively). However, while bond measures are considerably more likely to pass in even years versus odd years for cities (64% vs. 52%) and in school districts (73% vs. 52%); they are more likely to pass in odd numbered years rather than even years for counties (73% vs. 50% respectively) (See Trend Table A).

Trends in Community Services Districts and County Service Areas Measures

Community Service Districts (CSDs) and County Service Areas (CSAs) were introduced just before the turn of the new century as an accommodation to the tax restrictions posed by Proposition 13. Portions of a county could form a special district and agree to tax themselves to provide services that the population as a whole might not support. CEDA began tracking community service district ballot measures in 1998. Despite considerable fluctuation in the number of CSD/CSA measures during the subsequent 13-year period, speculation that the number would increase over time has not been supported by the trend data (see the dashed trend line in Figure 3 below). As seen in Figure 3, there have been a vacillating number of CSDs/CSAs measures during this period; however, there has been a gradual decrease in the number of measures from 1998 to 2010. With the exception of 2005, the number of CSD measures in creases in even years and decreases in odd years.

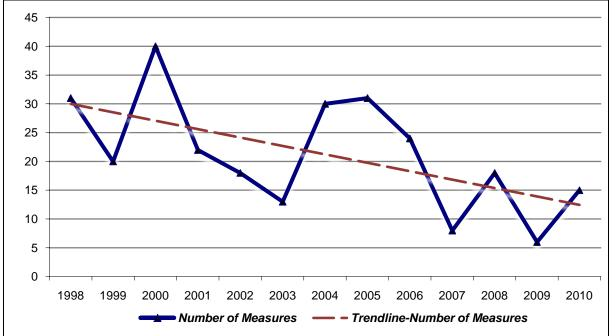
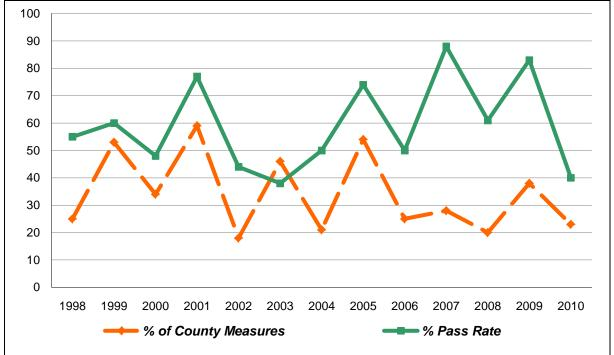


Figure 4: Number of Measures and Trend Line for CSDs/CSAs, 1998-2010

 As discussed in previous trend summaries, one important question is whether CSD/CSA measures lose effectiveness in terms of their passage rate as they become a larger percentage of all county measures. This year's data provides additional information to consider in this question. First, although the percentage of measures for CSDs/CSAs varied up and down through the 2005 election, the overall trend since 2006 has been downward— essentially these measures are accounting for a smaller and smaller percentage of all county measures. In 2010, they accounted for less than a quarter of county measures. This is in marked contrast to 2005 when they comprised more than one-half of county ballot measures. Moreover, the percentage of these measures and their passage rates seem to be synchronized (except for 2003 and 2007. (See Figure 4 below).

In the 13 years of CEDA data on CSD/CSA elections (1998-2010), 276 ballot measures have presented CSD/CSA issues across the 58 counties. However, the use of CSD/CSA measures varied widely among these counties. Eight counties accounted for over two-thirds (70%) of CSD/CSA-related measures—Contra Costa (22), El Dorado (42), Kern (17), Marin (41), Riverside (19), San Diego (20), San Luis Obispo (20) and Siskiyou (12). By contrast, 47 counties have had 5 or fewer CSD/CSA measures on their ballots over the 13-year period (See Trend Table C).

Figure 5: CSD/CSA Measures as a Percentage of All County Measures and Percentage of CSD/CSA Measures Passing, 1998-2010



- In the years since their inception, the principal type of CSD/CSA measure has involved taxes (193; 70%). Interestingly, another funding mechanism, bond measures, has only appeared as CSD/CSA proposals five times (1% of the total measures). Behind taxes, ordinances (28; 10%) and Gann Limit issues (27; 10%) were a distant second and third in terms of prevalence on the ballot. Recalls (18), bond measures (5) and advisory measures (5) together only accounted for about 10 percent of the total number of measures during the 13-year period (See Trend Table D).
 - During the 13 years since their inception, CSD/CSA-related tax measures were passed slightly less than one-half (46%) of the time. As with other tax related ballot measures,

CSD/CSA measures in this area were more apt to pass in the odd-year elections (59% pass) and more apt to fail in even years (61% fail). Including this most recent year (2010) of data CSDs/CSAs have slightly higher passage rates in terms of tax measures than counties, 46 and 40 percent respectively. On the other hand, cities do slightly better than CSDs/CSAs, passing 53 percent of their tax measures, while school districts enjoy the greatest success with these measures a 57 percent passage rate (See Trend Tables A & D).

- With the addition of the 2010 election year data, when we separate out CSD/CSA measures from all county measures, we see that non-CSD/CSA and CSD/CSA measures passed at nearly identical rates, 58 and 57 percent respectively. However, CSDs/CSAs did much better than other county measures when the ballot measure involved taxes. County tax measures that are non-CSD/CSA measures had a 41 percent pass rate, while CDS/CSA tax measures enjoyed a 46 percent passage rate (See Trend Table E).
- Public safety remains the most common focus of CSD/CSA measures, comprising slightly less than one-third of all measures (86 of the 276 measures; 31%). General services (38) was the second most prevalent focus of CSD/CSA ballot measures, followed by revenue (36), governance (34), transportation (31), public facilities (30), environment (6), and land use (4) measures.
 - It is interesting to note that there were no governance measures in the first two years that CSDs/CSAs tracking was initiated (1998-99), but governance has appeared as a CSD/CSA issue in every election since then. *Public facilities* measures have appeared in all but four years (1999, 2003, 2008, and 2010). By contrast, *land use*, which also did not appear as CSD/CSA measures in 1998, has only appeared in two elections, 2000 and 2005. Also interesting is the fact that *public safety* measures, the most common CSD/CSA measure, has not appeared on the ballot in the last two odd year elections (2007 and 2009), their only absences from the ballot since 1998 (See Trend Table F).

TRENDS REGARDING CANDIDATES

The addition of the 2010 data reinforces previous findings that stable patterns have emerged with regard to the number of candidates seeking offices, and distribution of candidates across the various local offices that are tracked.

- The total number of candidates for local offices (county boards of supervisors, other county offices, city councils, and local school boards) is consistently more than twice as high in even-numbered as opposed to odd-numbered years (See Trend Table G).
- In the 16 years of CEDA data collection, school district candidates have comprised just under one half (48%) of all candidates for local offices. As might be expected given the raw number of offices at various levels of local government, candidates for city offices make up about 38 percent of the local candidates, while the smallest percentage of local election candidates reflects those seeking county offices (about 14%).
- In the on-year elections, city candidates and school district candidates are fairly similar in terms of the number of candidates. However, with the exception of the 2007 election, school district candidates have the largest number of candidates in the off-year election

cycles where they make up more than half of the candidates on the ballot (See Trend Table G).

- In three of the prior even-year elections, 2000, 2004 and 2008, there were slightly greater percentages of city candidates than of school district candidates. However, in 2010 there were more school district candidates than city candidates.
- The percentage of candidates running for county offices "pops" upward on on-cycle election years. In the 16 years of CEDA data collection, the county candidates averaged 18 percent of all local election candidates in the even years, but comprised only 6 percent of the candidates in the odd years (See Trend Table G).
- Over the 16 years of data collection, county candidates made up about 14 percent of all candidates in local elections (See Trend Table H).
 - Among candidates for county offices, 36 percent were running for County Supervisor positions, while 22 percent were seeking CSD/CSA seats.
- On average, during the 16 years of CEDA data collection, slightly less than one-third (32%) of all candidates for local offices were incumbents (See Trend Table I).
 - About 34 percent of those seeking school district seats were incumbents.
 - Approximately 26 percent of those seeking city council positions were incumbents.
 - About 29 percent of those seeking county supervisor seats were incumbents, however, with the exception of 1997 when there were 5 County Supervisor seat races open, there are typically no races for County Supervisor in odd-year elections.
- During the 16 year period, four out of every five (80%) incumbents running for local reelection win their respective offices (See Figure 5 and Trend Table I).
 - Eighty four percent (84%) of those winning county supervisor¹ seats held the office.
 - About 79 percent of incumbent city council office holders win their elections.
 - Seventy-seven percent (77%) of incumbent school district candidates win their elections (See Trend Table I).
- In local elections, during the past 16 years, a little more than half (54%) of winning candidates are incumbents. This means that the local political area is seeing a fresh mixture of individuals comprising local elected offices and bodies with each election cycle. Conversely, this also suggests that fears of control of these institutions by a group of longterm political incumbents may be overstated.

¹ This percentage is calculated on those years in which county supervisors were normally up for election. In off years there were either no candidates or a very small number running for vacated seats.

 Sixty-two percent (62%) of winning candidates for county supervisor positions are incumbents.

-xi

- o About 50 percent of candidates for city council who win are incumbents.
- Fifty-three percent (53%) of winning school district candidates are previous office holders (See Trend Table I).

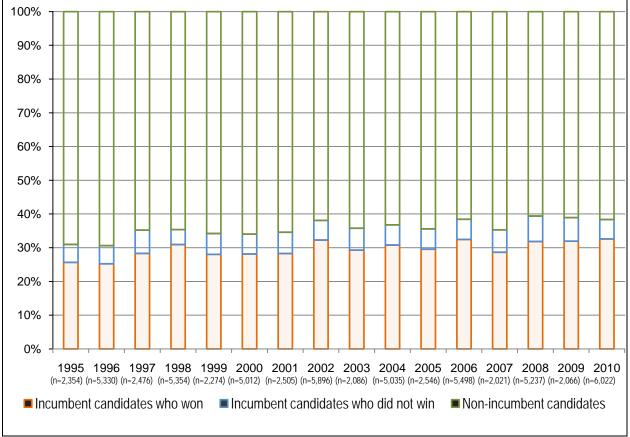


Figure 6: Percent of Local Contests Won and Lost by Incumbent Candidates

^{*}Runoffs are excluded from totals.

2010 ELECTION DATA

BALLOT MEASURES

xii

California voters faced a total of 482 county, city and school district local ballot measures in 2010 of which 322 or 67% were enacted. The number of measures for 2010 is below the average of 588 measures in even numbered years since 1995, but the pass rate in 2010 was above average for even numbered years. Tax measures were the most common type, accounting for 164 or 34% of all measures. Frequent topics included *education* (149 measures 31%), *governance* (138 measures or 29% of all), *revenue* (95 measures or 20%) and *land use* (30 measures or 6%) (See Trend Table A and Trend Table B).

Bond mania was not as prominent in 2010 as in some prior years, but even in difficult fiscal times local voters were asked to consider many substantial bond measures, most of which were approved. More specifically, voters faced 97 separate local bond measures, approving 70 (72%) and rejecting 27 (See Trend Table A). Examples of prominent approved bond measures included a \$413,000,000 fire, earthquake, and emergency response measure in the City and County of San Francisco, a \$210,000,000 proposal to improve student safety and facilities in the Berkeley, and a \$270,000,000 measure for a variety of purposes in the Fresno Unified School District.

The 2009 CEDA Report noted the unusual number and high success rates of local tax measures. That year a total of 99 tax measures faced local voters of which 66 or 67% were approved. This pattern of approval for local tax measures continued in 2010. Sixty percent of tax measures were approved in 2010 (See Trend Table A). For example, voters in Mono County extended a prior utility users tax to fund mobility, recreation, and arts and culture programs. Voters in the Southern Coachella Valley Community Services District in Riverside County increased the annual special taxes per residential unit to \$85.00 to fund supplemental law enforcement services. Additionally San Mateo-Foster City School District voters increased the expiring school parcel tax by \$96 for seven years. But not all measures were so successful; for instance, a Mendocino County measure to enact the "County Vital Services Transactions and Use Tax" managed to garner only 30% approval.

As always, local voters faced ballot measures consistent with California's tradition of eclectic, entertaining and sometimes eccentric politics. In 2010 these included:

- A San Francisco proposal to amend the charter to require establishment of a film commission, which failed;
- A City of Berkeley proposal to allow residential medical cannabis collectives, with up to 200 square feet of cultivation, which passed;
- A City of Richmond measure to require every person engaged in a marijuana business pay a general business license tax of five percent of its gross receipts, which passed;
- A Crescent City proposal prohibiting the public water system to deliver any product, substance, device, element, medicine or preventative agent, including fluoride; that measure failed.

County Measures. In 2010 there were a total of 64 county ballot measures across 23 counties. Of the 64 county measures, 34 or 53% passed while 30 or 47% failed. The bulk of county measures were tax measures (25) and ordinances (22). The most common topic was governance, with 23 such measures appearing on county ballots.

xiii

City Measures. Voters cast ballots on a total of 270 city measures of which 192 or 71% passed. The overall total of city measures is less than the average in even numbered year election since 1996 of 298 measures, though the 71% pass rate is the second highest in any even numbered year since 1995. The majority of city measures dealt with governance (115 or 43%) and revenue (84 or 31%). Common types of city measures were taxes (94 or 35% of all city measures) and ordinances (91 or 34%). There were also 42 proposed charter amendments, most of which passed.

School District Measures. The year 2010 saw a total of 148 school district ballot measures of which 96 or 65% were approved. In comparison, the average for even numbered years since 1995 is 185 with a 72% pass rate and for all years 141 with a 66% pass rate. Therefore the passage rate for 2010 was below average for an even numbered year and comparable to the overall average. Bond measures accounted for 92 of the 148 school district measures.

CANDIDATE ELECTIONS

A total of 6,022 Californians ran for local elected office in 2010, which is the highest number for any year since CEDA has been active. Candidate elections took place at all levels of local government: counties, states, and school districts.

County Races. California counties generally elect their officials in even-numbered years. Counties elect five-member board of supervisors (their four year terms are staggered so not all seats are up each year) except the City and County of San Francisco which has an eleven member board. Counties also elect judges, sheriffs, clerks, district attorneys and members of the governing boards of community service districts (CSD), which are agencies of the county.

Incumbent county supervisors were usually successful in seeking reelection with 83% of incumbents winning their races. However, incumbents accounted for only 61% of all 126 winners: 49 non-incumbents were elected, 16 of who beat incumbents. Boards of Supervisors thus experienced significant turnover in 2010 through a combination of voluntary retirements and incumbent losses.

Tax collectors and treasurers were the county officials most likely to be reelected; all 27 such people who sought reelection won. By contrast, incumbent directors of community service districts, community service areas, and community planning areas were most likely to lose; fully 25% of incumbents in these positions who sought reelection were unsuccessful.

City Races. California cities elected mayors, council members, treasurers, clerks, and a handful of other officials in 2010. By far the most common contests were races for city council.

A total of 569 incumbent city council members sought reelection of which 469 or 82% were victorious. This is a rate comparable to the portion in prior years.

School District Races. More than 1,300 Californians were elected to school boards in 2010. Of these 784 or about 59% were incumbents. Incumbent board candidates won at a rate of 79%

which was lower than the incumbent reelection rate for county supervisors and city council members.

Recall Elections

The California Constitution allows voters the possibility to remove a local elected official if a sufficient number of voters sign a recall petition and a majority approves the recall in a subsequent election. In 2010 voters passed judgment on 27 local officials facing a recall election; 21 (78%) of these recall efforts were successful. Over the years most recalls have been successful; it is relatively rare for local office holders to face a recall effort, but when sufficient signatures are gathered to place the decision on the ballot the official is most commonly replaced.

	2/2	2/23	3/9	4/13	6/8	8/24	8/31	11/2
Alameda	\checkmark				\checkmark			\checkmark
Alpine					✓			\checkmark
Amador					\checkmark			\checkmark
Butte					✓			\checkmark
Calaveras					\checkmark			\checkmark
Colusa					✓			\checkmark
Contra Costa					\checkmark			\checkmark
Del Norte					\checkmark			\checkmark
El Dorado					\checkmark		\checkmark	\checkmark
Fresno					\checkmark			\checkmark
Glenn					\checkmark			\checkmark
Humboldt					\checkmark			\checkmark
Imperial					\checkmark			\checkmark
Inyo					✓			\checkmark
Kern			\checkmark		✓			\checkmark
Lake					✓			\checkmark
Lassen					✓			\checkmark
Los Angeles		\checkmark		\checkmark	✓		✓	\checkmark
Madera					✓			\checkmark
Marin					✓			\checkmark
Mariposa					✓			\checkmark
Mendocino					✓			\checkmark
Merced					✓		✓	\checkmark
Modoc					✓			\checkmark
Mono					✓			\checkmark
Monterey					✓			\checkmark
Napa					✓			\checkmark
Nevada					✓			\checkmark
Orange	\checkmark				✓			\checkmark

2010 COUNTY, CITY AND SCHOOL DISTRICT ELECTION DATES BY COUNTY

	2/2	2/23	3/9	4/13	6/8	8/24	8/31	11/2
Placer					✓			✓
Plumas					\checkmark			\checkmark
Riverside		✓		✓	✓			\checkmark
Sacramento					\checkmark			\checkmark
San Benito					\checkmark			\checkmark
San Bernardino					\checkmark			\checkmark
San Diego					\checkmark			\checkmark
San Francisco					\checkmark			\checkmark
San Joaquin					\checkmark			\checkmark
San Luis Obispo					\checkmark			\checkmark
San Mateo				✓	\checkmark			\checkmark
Santa Barbara					\checkmark			\checkmark
Santa Clara					\checkmark			\checkmark
Santa Cruz					\checkmark			\checkmark
Shasta					\checkmark			\checkmark
Siskiyou					\checkmark			\checkmark
Solano					\checkmark			\checkmark
Sonoma					\checkmark			\checkmark
Stanislaus					\checkmark	✓		\checkmark
Sutter					\checkmark			\checkmark
Tehama					\checkmark			\checkmark
Trinity					\checkmark			\checkmark
Tulare					\checkmark			\checkmark
Tuolumne					\checkmark			\checkmark
Ventura					\checkmark			\checkmark
Yolo					\checkmark			\checkmark
Yuba					\checkmark			\checkmark

2010 COUNTY, CITY AND SCHOOL DISTRICT ELECTION DATES BY COUNTY

-xvi

	AL	l Measur	ES		Bonds			Taxes		(Ordinance			Recalls			NITIATIVES		CHAR	TER AMENI	DMENT
	Mean Number of Measures	% of All Measures	Percent Passing	Mean Number of Measures	% of All Measures	Percent Passing	Mean Number of Measures	% of All Measures	Percent Passing	Mean Number of Measures	% of All Measures	Percent Passing	Mean Number of Measures	% of All Measures	Percent Passing	Mean Number of Measures	% of All Measures	Percent Passing	Mean Number of Measures	% of All Measures	Percent Passing
ALL MEASURES																					
1995-2010	416	100	63	110	26	67	120	29	54	91	22	60	16	4	66	10	2	49	51	12	77
EVEN YEARS	588	100	64	156	27	72	167	28	52	136	23	61	17	3	69	15	2	50	71	12	76
ODD YEARS	245	100	61	63	26	53	73	0	59	47	19	60	15	6	64	5	2	45	31	13	77
COUNTY																					
1995-2010	68	16	56	2	3	61	27	40	40	22	33	57	2	3	57	2	3	47	7	10	64
EVEN YEARS	105	18	53	3	3	50	42	40	39	35	33	62	2	2	50	4	4	48	11	11	63
ODD YEARS	31	13	66	2	6	73	11	37	55	10	32	69	2	8	84	0	1	67	2	8	68
CITY																					
1995-2010	207	50	63	6	3	57	68	33	53	62	30	51	7	4	53	8	4	44	44	21	79
EVEN YEARS	298	51	63	8	3	64	100	34	56	94	31	59	10	3	70	11	4	51	59	20	79
ODD YEARS	117	48	64	3	3	52	37	32	61	31	26	54	5	4	70	5	4	45	29	25	78
SCHOOL DISTRICT																					
1995-2010	141	34	66	102	72	65	24	17	57	7	5	65	7	5	62	0	0	50			
EVEN YEARS	185	31	72	145	79	73	24	13	59	8	4	79	5	3	74						
ODD YEARS	97	40	55	58	60	52	25	25	59	6	6	72	8	8	53	0	0	100			

TREND TABLE A NUMBER OF BALLOT MEASURES, PERCENT OF TOTAL MEASURES, AND PERCENT PASSING BY TYPE, JURISDICTION AND YEAR

TREND TABLE A NUMBER OF BALLOT MEASURES, PERCENT OF TOTAL MEASURES, AND PERCENT PASSING BY TYPE, JURISDICTION AND YEAR

		AL	l Measur	RES		Bonds			Taxes		(Ordinanci	E		RECALLS			Initiatives	;	CHART	ER AMEND	MENT
		Number of Measures	% of All Measures	Pass Rate	Number of Measures	% of All Measures	Pass Rate	Number of Measures	% of All Measures	Pass Rate	Number of Measures	% of All Measures	Pass Rate	Number of Measures	% of All Measures	Pass Rate	Number of Measures	% of All Measures	Pass Rate	Number of Measures	% of All Measures	Pass Rate
	1995	253	100	37	91	36	3	26	10	15	46	18	48	8	3	0	8	3	38	55	22	93
	1996	573	100	57	64	11	59	141	25	41	176	31	58	33	6	70	18	3	39	115	20	73
	1997	342	100	60	127	37	58	100	29	56	45	13	69	29	8	38	7	2	71	31	9	81
	1998	572	100	61	144	25	61	162	28	48	115	20	58	19	3	74	9	2	56	94	16	77
	1999	283	100	60	107	38	62	54	19	57	68	24	57	14	5	71	10	4	40	20	7	50
	2000	559	100	58	135	24	59	122	22	39	154	28	58	11	2	100	21	4	67	79	14	67
RES	2001	233	100	70	73	31	75	68	29	72	33	14	58	21	9	71	1	0	100	25	11	60
ASUI	2002	657	100	68	245	37	82	155	24	54	136	21	54	8	1	63	10	2	40	77	12	77
ALL MEASURES	2003	178	100	63	22	12	59	62	35	48	47	26	72	9	5	89	5	3	40	24	13	75
ALL	2004	712	100	63	179	25	78	258	36	47	144	20	64	11	2	73	14	2	29	72	10	79
	2005	295	100	64	57	19	74	111	38	58	59	20	54	11	4	82	7	2	43	35	12	89
	2006	556	100	62	185	33	65	142	26	56	123	22	63	17	3	29	22	4	36	39	7	82
	2007	180	100	71	23	13	52	61	34	74	40	22	60	13	7	100	1	1	0	38	21	79
	2008	593	100	75	201	34	84	188	32	67	123	21	65	12	2	67	11	2	91	39	7	90
	2009	193	100	63	6	3	50	99	51	67	35	18	63	13	7	69	3	2	33	20	10	60
	2010	482	100	67	97	20	72	164	34	60	117	24	67	27	6	78	11	2	55	50	10	76
	1995	17	7	53				6	35	33	2	12	0							6	35	83
	1996	114	20	44	3	3	33	34	30	26	41	36	54	5	4	80	7	6	14	17	15	47
	1997	24	7	63	7	29	57	7	29	71	4	17	100	2	8	50				4	17	25
	1998	125	22	59	1	1	0	53	42	40	32	26	75				4	3	25	25	20	76
	1999	38	13	63	1	3	100	21	55	48	8	21	63				-	_		4	11	100
ES	2000	116	21	49	6	5	83	51	44	27	28	24	50	-			8	7	88	8	7	38
SUR	2001	37	16	73	3	8	100	14	38	71	11	30	64	4	11	75		0	50	1	3	0
Mea	2002	98	15	56	5	5	20	38	39	45	39	40	67	1	1	0	2	2	50	7	7	71
_ ∠TV	2003	28	16	64		0	2	12	43	25	15	54	100	1	4	0		0	05	10	10	F.(
COUNTY MEASURES	2004	140	20	54	0	2	0	60	43	45	47	34	62	1	1	0	4	3	25	18	13	56
0	2005	57	19	63	3	5	67	24	42	67	16	28	56	3	5	100	3	5	67	2	4	50
	2006	95	17	52	- 1	2	100	45	47	40	30	32	60	4	4	25	2	2	50	6	6	83
	2007	29	16	76	1	3	100	3	10	67	16	55	63	8	28	100	0	2	100			100
	2008	90	15	62	3	3	100	33	37	42	40	44	65	1	1	100	2	2	100	4	4	100
	2009	16	8	69	2	F	(7	4	25	50	6	38	67	1	6	100	2	2	50	2	13	100
	2010	64	13	53	3	5	67	25	39	48	22	34	59	4	6	50	2	3	50	6	9	50

—xviii

		AL	L MEASUR	ES		Bonds			Taxes		(Ordinance			Recalls			NITIATIVES		CHART	er Amend	OMENT
		Number of Measures	% of All Measures	Percent Passing	Number of Measures	% of All Measures	Percent Passing	Number of Measures	% of All Measures	Percent Passing	Number of Measures	% of All Measures	Percent Passing	Number of Measures	% of All Measures	Percent Passing	Number of Measures	% of All Measures	Percent Passing	Number of Measures	% of All Measures	Percent Passing
	1995	119	47	71	4	3	75	7	6	29	38	32	58				7	6	43	49	41	94
	1996	374	65	60	10	3	30	99	26	43	115	31	59	25	7	76	11	3	55	98	26	78
	1997	144	42	58	2	1	50	70	49	50	28	19	54	9	6	22	7	5	71	27	19	89
	1998	283	49	60	9	3	78	99	35	47	78	28	53	7	2	43	5	2	80	69	24	77
	1999	114	40	54	4	4	75	22	19	55	48	42	48	8	7	100	10	9	40	16	14	38
	2000	297	53	60	11	4	82	65	22	45	113	38	56	6	2	100	13	4	54	71	24	70
RES	2001	93	40	69	8	9	63	31	33	74	18	19	61	3	3	100	1	1	100	24	26	63
ISUF	2002	309	47	60	12	4	83	102	33	58	94	30	48	5	2	60	8	3	38	70	23	77
CITY MEASURES	2003	89	50	67	2	2	50	14	16	71	29	33	55	6	7	100	5	6	40	24	27	75
È	2004	337	47	59	7	2	43	147	44	46	92	27	63	6	2	67	10	3	30	54	16	87
0	2005	135	46	61	2	1	0	47	35	55	37	27	51	3	2	33	4	3	25	33	24	91
	2006	253	46	64	10	4	50	82	32	70	85	34	61	6	2	17	20	8	35	33	13	82
	2007	108	60	71	2	2	0	40	37	73	19	18	53	5	5	100	1	1	0	38	35	79
	2008	258	44	73	5	2	100	111	43	71	80	31	65	8	3	50	9	3	89	35	14	89
	2009	130	67	61	1	1	0	63	48	68	28	22	61	3	2	33	3	2	33	18	14	56
	2010	270	56	71	2	1	0	95	35	69	91	34	67	16	6	94	8	3	63	44	16	80
	1995	117	46	0	87	74	0	13	11	0	6	5	0	8	7	0	1	1	100			
	1996	85	15	64	51	60	67	8	9	75	20	24	60	3	4	0						
	1997	174	51	61	118	68	58	23	13	70	13	7	92	18	10	44						
	1998	164	29	65	134	82	60	10	6	100	5	3	40	12	7	92						
S	1999	131	46	64	102	78	61	11	8	82	12	9	92	6	5	33						
School DISTRICT MEASURES	2000	146	26	62	118	81	55	6	4	67	13	9	100	5	3	100						
1EAS	2001	103	44	71	62	60	76	23	22	70	4	4	25	14	14	64						
CTN	2002	250	38	81	228	91	83	15	6	53	3	1	100	2	1	100						
STRI	2003	61	34	56	20	33	60	36	59	47	3	5	100	2	3	100						
Ĩ	2004	235	33	74	172	73	79	51	22	53	5	2	100	4	2	100						
1001	2005	103	35	69	52	50	77	40	39	55	6	6	67	5	5	100						
Scr	2006	208	37	64	175	84	66	15	7	33	8	4	88	7	3	43						
	2007	43	24	67	20	47	55	18	42	78	5	12	80									
	2008	245	41	82	193	79	83	44	18	75	3	1	67	3	1	100						
	2009	47	24	68	5	11	60	32	68	66	1	2	100	9	19	78						
	2010	148	31	65	92	62	74	44	30	45	4	3	100	7	5	57	1	1	0			

TREND TABLE A NUMBER OF BALLOT MEASURES, PERCENT OF TOTAL MEASURES, AND PERCENT PASSING BY TYPE, JURISDICTION AND YEAR

	AL	l Measur	ES	E	DUCATION	1	G	OVERNANC	E		LAND USE		Pu	BLIC SAFE	TY	Pubi	lic Facili	TIES	Gene	RAL SER	VICES	Tra	NSPORTAT	ION		Revenue	
	Mean Number of Measures	% of All Measures	Percent Passing	Mean Number of Measures	% of All Measures	Percent Passing	Mean Number of Measures	% of All Measures	Percent Passing	Mean Number of Measures	% of All Measures	Percent Passing	Mean Number of Measures	% of All Measures	Percent Passing	Mean Number of Measures	% of All Measures	Percent Passing	Mean Number of Measures	% of All Measures	Percent Passing	Mean Number of Measures	% of All Measures	Percent Passing	Mean Number of Measures	% of All Measures	Percent Passing
ALL MEASURE	s																										
1995-2010	416	100	63	141	34	66	97	23	69	34	8	55	25	6	55	21	5	54	14	3	64	11	3	55	51	12	61
EVEN YEARS	588	100	64	185	31	72	140	24	67	50	8	57	39	7	54	31	5	52	17	3	65	16	3	58	76	13	57
ODD YEARS	245	100	61	97	39	55	54	22	72	19	8	50	12	5	55	11	4	60	12	5	63	6	2	49	25	10	71
COUNTY																											
1995-2010	68	16	56	1	1	78	19	28	67	7	10	46	8	12	44	8	12	48	5	7	66	7	10	62	8	11	45
EVEN YEARS	105	18	53	1	1	67	29	28	65	11	10	48	14	13	43	12	11	40	6	5	64	11	11	61	12	11	43
ODD YEARS	31	13	66	0	1	100	9	29	76	3	9	38	3	9	52	4	13	73	4	12	69	3	10	68	3	11	52
Сіту																											
1995-2010	207	50	63	1	1	70	76	37	69	28	13	57	17	8	60	13	6	58	10	5	64	4	2	43	43	21	64
EVEN YEARS	298	51	63	2	1	77	110	37	68	39	13	59	25	8	61	19	7	59	11	4	66	5	2	51	64	22	60
ODD YEARS	117	48	64	1	1	57	43	37	71	16	14	52	9	8	56	6	5	55	9	7	61	3	2	25	22	19	74
SCHOOL																											
1995-2010	141	34	66	139	98	66	2	1	65																0	0	50
EVEN YEARS	185	31	72	183	99	72	2	1	50																1	0	50
ODD YEARS	97	40	55	95	98	55	2	2	79																		

-xx

TREND TABLE B NUMBER OF BALLOT MEASURES, PERCENT OF TOTAL MEASURES, AND PERCENT PASSING BY TOPIC, JURISDICTION AND YEAR

		AL	l Measur	RES	E	DUCATIO	N	G	OVERNAN	CE		LAND USE		Ρι	IBLIC SAFE	TY	Publ	LIC FACILI	TIES	Gene	ral Ser	VICES	Tra	NSPORTA	TION	I	Revenue	
		Number of Measures	% of All Measures	Percent Passing	Number of Measures	% of All Measures	Percent Passing	Number of Measures		Percent Passing	Number of Measures	% of All Measures	Percent Passing	Number of Measures	% of All Measures	Percent Passing	Number of Measures		Percent Passing	Number of Measures			Number of Measures	% of All Measures	Percent Passing	Number of Measures	% of All Measures	Percent Passing
	1995	253	100	37	121	48	3	63	25	84	16	6	63	12	5	50	14	6	50				2	1	0	5	2	60
	1996	573	100	57	84	15	68	217	38	65	54	9	56	39	7	51	38	7	37	10	2	40	8	1	50	87	15	46
	1997	342	100	60	175	51	62	43	13	67	19	6	68	12	4	42	15	4	40	38	11	61	4	1	50	10	3	70
	1998	572	100	61	158	28	66	130	23	64	46	8	70	41	7	49	33	6	58	28	5	82	23	4	70	75	13	43
	1999	283	100	60	119	42	61	62	22	63	29	10	41	14	5	57	4	1	75	14	5	57	8	3	88	23	8	65
	2000	559	100	58	151	27	62	141	25	64	73	13	55	32	6	50	39	7	67	20	4	55	21	4	43	5	1	20
RES	2001	233	100	70	105	45	71	46	20	67	7	3	71	11	5	73	19	8	58	7	3	71	4	2	25	31	13	87
EASU	2002	657	100	68	250	38	81	144	22	66	44	7	43	42	6	57	35	5	49	20	3	60	10	2	40	85	13	62
All Measures	2003	178	100	63	61	34	56	52	29	73	15	8	60	12	7	50	5	3	60	6	3	100	8	4	38	13	7	62
AI	2004	712	100	63	234	33	74	143	20	73	58	8	52	55	8	47	37	5	38	23	3	70	25	4	76	110	15	47
	2005	295	100	64	102	35	70	61	21	70	28	9	39	18	6	44	14	5	64	18	6	67	13	4	62	33	11	70
	2006	556	100	62	208	37	64	109	20	60	51	9	61	37	7	73	22	4	41	12	2	58	22	4	50	61	11	62
	2007	180	100	71	43	24	67	63	35	81	18	10	39	5	3	100	8	4	88	7	4	86	4	2	25	31	17	68
	2008	593	100	75	246	41	82	99	17	75	43	7	72	39	7	49	32	5	66	10	2	80	14	2	50	92	16	77
	2009	193	100	63	47	24	68	42	22	64	17	9	47	10	5	60	7	4	86	8	4	25	2	1	0	56	29	71
	2010	482	100	67	149	31	65	138	29	74	30	6	47	27	6	67	12	2	75	9	2	56	7	1	71	95	20	65
	1995	17	7	53				7	41	71	3	18	33				3	18	67				1	6	0	3	18	33
	1996	114	20	44	1	1	100	44	39	59	12	11	33	8	7	38	16	14	13	1	1	100	4	4	75	16	14	31
	1997	24	7	63	1	4	100	5	21	60	3	13	100	2	8	0	5	21	40	5	21	80	1	4	100	1	4	0
	1998	125	22	59				24	19	75	13	10	62	14	11	36	13	10	38	18	14	72	16	13	75	12	10	25
	1999	38	13	63				5	13	80	0	0	0	3	8	33	3	8	67	7	18	29	8	21	88	7	18	86
ES	2000	116	21	49	1	1	100	22	19	64	17	15	35	14	12	36	16	14	44	8	7	63	16	14	44	3	3	33
ASUR	2001	37	16	73	2	5	100	12	32	58	1	3	100	7	19	100	6	16	67	4	11	75	1	3	0	4	11	75
COUNTY MEASURES	2002	98	15	56				34	35	71	7	7	71	15	15	33	11	11	36	7	7	57	5	5	40	12	12	67
UNTY	2003	28	16	64		_		10	36	90	0	0	0	5	18	40		-		2	7	100	2	7	50	6	21	17
S	2004	140	20	54	3	2	33	32	23	66	14	10	14	22	16	50	13	9	54	4	3	50	21	15	76	17	12	41
	2005	57	19	63				12	21	67	6	11	33	6	11	33	8	14	75	9	16	78	9	16	78	4	7	50
	2006	95	17	52				28	29	54	10	11	70	11	12	55	8	8	38	2	2	50	15	16	40	12	13	33
	2007	29	16	76	1	1	100	14	48	93	5	17	0	14	1/	40	5	17	100	2	/	100	2	7	50	11	10	()
	2008	90	15	62	1	I	100	25	28	76	1	8	86	14	16	43	14	16	50	4	4	75	1	8	57	11	12	64
	2009	16	8	69				7	44	86	3	19	33	10	10	50	3	19	100	1	0	0	1	6	0	2	13	50
	2010	64	13	53				23	36	57	6	9	50	12	19	50	2	3	100	1	2	0	5	8	80	11	17	45

TREND TABLE B NUMBER OF BALLOT MEASURES, PERCENT OF TOTAL MEASURES, AND PERCENT PASSING BY TOPIC, JURISDICTION AND YEAR

TREND	Tabif B N	NUMBER OF BALLO	t Measures.	PERCENT OF	Total Measure	S. AND PERCENT	PASSING BY	Topic. Jurisdic	TION AND YFAR
TREND		NUMBER OF DREED	I MIL/ SOILES				1 //00/110 01	10110,30100010	

			L MEASUR					1	OVERNANC			AND USE		1	BLIC SAFE			ic Facili					Τρανι	SPORTAT			Revenue	
		Number of	% of All	Percent	L Number of	% of All	Percent	Number of	% of All	Percent	Number of		Percent		% of All	Percent	Number of	% of All	Percent					% of All			% of All	Percent
	<u> </u>	Measures	Measures	Passing	Measures	Measures	Passing	Measures	Measures	Passing	Measures	Measures	Passing	Measures	Measures	Passing	Measures	Measures	Passing	Number of Measures	Measures	Passing		Veasures	Passing		Measures	Passing
	1995	119	47	71	4	3	100	56	47	86	13	11	69	12	10	50	11	9	45				1	1	0	2	2	100
	1996	374	65	60	2	1	100	170	45	68	42	11	62	31	8	55	22	6	55	8	2	38	4	1	25	71	19	49
	1997	144	42	58				38	26	68	16	11	63	10	7	50	10	7	40	33	23	58	3	2	33	9	6	78
	1998	283	49	60				101	36	62	33	12	73	27	10	56	20	7	70	10	4	100	7	2	57	62	22	47
	1999	114	40	54				45	39	53	29	25	41	11	10	64	1	1	100	7	6	86				16	14	56
	2000	297	53	60	7	2	71	119	40	64	56	19	61	18	6	61	23	8	83	12	4	50	5	2	40	2	1	0
CITY MEASURES	2001	93	40	69	3	3	0	33	35	73	6	6	67	4	4	25	11	12	64	3	3	67	3	3	33	27	29	89
I EASI	2002	309	47	60	1	0	0	110	36	65	37	12	38	27	9	70	24	8	54	13	4	62	5	2	40	72	23	63
T≺N	2003	89	50	67				42	47	69	15	17	60	7	8	57	5	6	60	4	4	100	6	7	33	7	8	100
ō	2004	337	47	59	2	1	100	107	32	75	44	13	64	33	10	45	24	7	29	19	6	74	4	1	75	91	27	47
	2005	135	46	61				48	36	73	22	16	41	12	9	50	6	4	50	9	7	56	4	3	25	29	21	72
	2006	253	46	64				81	32	62	41	16	59	26	10	81	14	6	43	10	4	60	7	3	71	49	19	69
	2007	108	60	71				49	45	78	13	12	54	5	5	100	3	3	67	5	5	80	2	2	0	31	29	68
	2008	258	44	73				74	29	74	36	14	69	25	10	52	18	7	78	6	2	83	7	3	43	81	31	79
	2009	130	67	61				35	27	60	14	11	50	10	8	60	4	3	75	8	6	25	1	1	0	54	42	72
	2010	270	56	71	1	0	100	115	43	77	24	9	46	15	6	80	10	4	70	8	3	63	2	1	50	84	31	68
	1995	117	46	0	117	100	0																					
	1996	85	15	64	81	95	67	3	4	0										1	1	0						
	1997	174	51	61	174	100	61																					
	1998	164	29	65	158	96	66	5	3	40																1	1	0
ES	1999	131	46	64	119	91	61	12	9	92																		
ASUR	2000	146	26	62	143	98	62																					
.ME/	2001	103	44	71	100	97	73	1	1	0							2	2	0									
SCHOOL DISTRICT MEASURES	2002	250	38	81	249	100	82																			1	0	0
DIST	2003	61	34	56	61	100	56																					
100	2004	235	33	74	229	97	74	4	2	100																2	1	100
Sch	2005	103	35	69	102	99	70	1	1	0																		
	2006	208	37	64	208	100	64																					
	2007	43	24	67	43	100	67																					
	2008	245	41	82	245	100	82																					
	2009	47	24	68	47	100	68																					
	2010	148	31	65	148	100	65																					

—xxii

		1998		19	199		2000			2001			2002			2003			2004			2005			2006		:	2007			2008			2009		2	010		1998-2	2010
	N	%	% Pas- sing	N S	% Pas- sing	N	%	% Pas- sing	N	%	% Pas- sing	Ν	%	% Pas- sing	N	%	% Pas- sing	N	%	% Pas- sing	N	%	% Pas- sing	N	%	% Pas- sing	N	%	% Pas- sing	Ν	%	% Pas- sing	N	%	% Pas- sing	N	% Pa: % sin		%	% Pas- sing
Butte	2	67	100			1	100	100																															3 38	8 100
Calaveras																					3	100	100				1	50	0										4 67	7 75
Contra Costa	2	67	50			4	80	25	1	100	100	2	100	50				3	60	67	3	100	100	1	33	100	2	100	100	3	100	67				1	50 10) 2	2 79	9 68
El Dorado	2	12	50			7	78	29				1	50	100	6	100	17	2	20	100	14	88	64	2	100	0	3	100	100	1	50	0	1	100	0	3	75 6	4	2 74	4 50
Fresno	1	50	100																																				1 9	9 100
Humboldt																		1	25	100	2	100	0							1	100	0							4 40	0 25
Imperial																					1	50	100																1 13	3 100
Inyo						1	50	100																															1 13	3 100
Kern	6	100	50			2	100	0	4	100	75							3	100	33				1	33	100										11	00 () 1	/ 81	1 47
Lake																		1	100	0										1	100	100							2 33	3 50
Lassen						1	33	0				4	80	25				1	100	100				1	100	0													1 64	4 29
Marin				4 10	00 100	5	100	80	10	91	90	3	100	100	1	100	100	ļ			2	100	100	4	100	100	1	100	100	3	75 ⁻	100	1	100	100	7	88 43	3 4	1 82	4 85
Mendocino				1 1(0 00							1	100	0				1	50	100																			3 33	3 33
Monterey												1	100	0																									1 10	0 0
Nevada						1	100	100																															1 25	5 100
Orange	1	100	100												1	100	100																						2 11	1 100
Placer	1	33	100																											1	33	0							2 22	2 50
Plumas						1	100	100	2	100	100				1	50	100																						4 67	7 100
Riverside	2	40	50	8 10	00 38				2	100	0	2	67	50	2	100	0	2	100	100																1	25 () 1) 83	3 37
Sacramento	2	40	100			3	75	33																						1	100	100							5 43	3 67
San Bernardino	2	100	50			3	100	67				1	100	0	1	100	0	1	50	0				1	33	100				1	50	100	1	100	100			1	1 73	3 55
San Diego	10	83	30			3	60	33	1	100	100	2	40	0				3	33	33				1	20	100												2) 42	4 35
San Joaquin																											1	100	100										1 33	3 100
San Luis Obispo				5 10	00 100	1	33	0				1	50	100				4	67	50	4	100	100	5	83	40												2	0 77	7 70
San Mateo																		1	14	100										1	25 ⁻	100							2 11	1 100
Santa Barbara									1	100	0													1	25	0							1	100	100				3 25	5 33
Santa Cruz																					1	100	0																1 11	1 0
Shasta						1	100	0																									1	100	100	21	00 ()	4 100	0 25
Siskiyou						2	100	100										5	83	0				2	100	0				3	75	33						1	2 75	5 25

TREND TABLE C COMMUNITY SERVICE DISTRICT AND COUNTY SERVICE AREA MEASURES BY COUNTY

		1998			1999			2000			2001			2002			2003			20	04		20	005			2006			2007			2008			2009			2010		19	98-20	10
	N	%	% Pas- sing	Ν	%	% Pas- sing	N	%	% Pas sing	N	9		% as- ng	N	₀⁄ P	% Pas- sing	N	%	% Pas- sing	Ν	%	% Pas- sing	Ν	%	% Pas- sing	N	%	% Pas- sing	N	%	% Pas- sing	N	%	% Pas- sing									
Sonoma							1	20	100	1	100	100				1	100	100)							1	50	0													4	27	75
Stanislaus																										1	50	0				1	25	0							2	25	0
Sutter				1	100	0																				1	100	0													2	33	0
Trinity																										2	100	100													2	40	100
Tulare																			1	1 10	00 10	00	1 1	00 1	00																2	67	100
Tuolumne				1	100	0	1	33	0																							1	100	100							3	33	33
Yolo																																			1	100	100				1	50	100
Yuba							2	67	50										1	1 2	25	0																			3	30	33
Total for CSD/CSA Measures Over All Counties	31	25	55	20	53	60	40	34	48	22	59	77	18	18	44	13	46	38	30) 2	21 5	50	31	54	74	24	25	50	8	28	88	18	20	61	6	38	83	15	23	40	276	30	57

TREND TABLE C COMMUNITY SERVICE DISTRICT AND COUNTY SERVICE AREA MEASURES BY COUNTY

TREND TABLE D NUMBER OF COMMUNITY SERVICE DISTRICT AND COUNTY SERVICE AREA MEASURES, PERCENT OF TOTAL COUNTY MEASURES, AND PERCENT PASSING BY TYPE AND YEAR

	ALL CSD/CSA		TAXES			Bonds			Advisory				Recalls			GANN LIMIT		Ordinance			
	Number of Measures	% of County Measures	Pass Rate	Number of Measures	% of County Measures	Pass Rate	Number of Measures	% of County Measures	Pass Rate	Number of Measures	% of County Measures	Pass Rate	Number of Measures	% of County Measures	Pass Rate	Number of Measures	% of County Measures	Pass Rate	Number of Measures	% of County Measures	Pass Rate
1998	31	25	55	22	18	45										1	1	0	8	6	88
1999	20	53	60	16	42	56										3	8	100	1	3	0
2000	40	34	48	28	24	29	1	1	100	3	3	67				6	5	100	2	2	100
2001	22	59	77	12	32	75	2	5	100				3	8	100	3	8	100	2	5	0
2002	18	18	44	14	14	36										4	4	75			
2003	13	46	38	11	39	27										0	0	0	2	7	100
2004	30	21	50	24	17	42				1	1	100				2	1	100	3	2	67
2005	31	54	74	23	40	65	2	4	100				3	5	100	1	2	100	2	4	100
2006	24	25	50	15	16	47							4	4	25	1	1	100	4	4	75
2007	8	28	88	3	10	67							3	10	100	1	3	100	1	3	100
2008	18	20	61	11	12	45				1	1	0				4	4	100	2	2	100
2009	6	38	83	3	19	67							1	6	100	1	6	100	1	6	100
2010	15	23	40	11	17	36							4	6	50						
1998-2010	276	30	57	193	21	46	5	1	100	5	1	60	18	2	72	27	3	93	28	3	79

—xxiv

		NON-CSD/CSA COUNT	Y-WIDE MEASURES	CSD/CSA M	EASURES	NON-CSD/CSA COUNTY-	WIDE TAX MEASURES	CSD/CSA COUNTY	Tax Measures
	Total Number of County Measures	Number of Measures	Percent Passing	Number of Measures	Percent Passing	Number of Measures	Percent Passing	Number of Measures	Percent Passing
1998	125	94	61	31	55	31	35	22	45
1999	38	18	67	20	60	5	20	16	56
2000	116	76	50	40	48	23	26	28	29
2001	37	15	67	22	77	2	50	12	75
2002	98	80	59	18	44	24	50	14	36
2003	28	15	87	13	38	1	0	11	27
2004	140	110	55	30	50	36	47	24	42
2005	57	26	50	31	74	1	100	23	65
2006	95	71	52	24	50	30	37	15	47
2007	29	21	71	8	88			3	67
2008	90	72	63	18	61	22	0	11	45
2009	16	10	60	6	83	1	0	3	67
2010	64	49	57	15	40	14	57	11	36
998-2010	933	657	58	276	57	190	41	193	46

TREND TABLE E COMPARISON OF PASS RATES FOR COUNTY-WIDE AND COMMUNITY SERVICE DISTRICT/ COUNTY SERVICE AREA TAX MEASURES, 1998-2010

TREND TABLE F NUMBER OF COMMUNITY SERVICE DISTRICT AND COUNTY SERVICE AREA MEASURES, PERCENT OF TOTAL COUNTY MEASURES, AND PERCENT PASSING BY TOPIC AND YEAR

	All	CSD/CS	SA	l	LAND USE		Pu	BLIC SAFI	ΞTY	G	OVERNAN	CE	E١	VIRONME	NT	Tra	NSPORTA	TION	Риві	lic Facili	TIES	Gene	ERAL SER	VICES	F	Revenue	
	Number of Measures	County	Percent Passing	Number of Measures	% of County Measures	Percent Passing	Number of Measures	% of County Measures	Percent Passing	Number of Measures	0 1	Percent Passing	Number of Measures	County	Percent Passing	Number of Measures	% of County Measures	Percent Passing	Number of Measures	% of County Measures	Percent Passing	Number of Measures	% of County Measures	Percent Passing	Number of Measures	% of County Aeasures	Percent Passing
1998	31	25	55				12	10	42				3	2	67	2	2	50	1	1	0	8	6	88	4	3	25
1999	20	53	60				2	5	50				3	8	0	5	13	100				5	13	40	5	13	80
2000	40	34	48	2	2	0	10	9	30	2	2	100				6	5	17	5	4	40	5	4	60	1	1	100
2001	22	59	77				6	16	100	4	11	75				1	3	0	5	14	60	4	11	75	2	5	100
2002	18	18	44				11	11	45	3	3	67							3	3	33	1	1	0			
2003	13	46	38				5	18	40	2	7	100													6	21	17
2004	30	21	50				17	12	47	1	1	0				4	3	50	4	3	50	1	1	0	2	1	100
2005	31	54	74	2	4	0	1	2	100	3	5	100				6	11	100	6	11	67	9	16	78	4	7	50
2006	24	25	50				7	7	71	7	7	43				2	2	50	3	3	0	2	2	50	3	3	67
2007	8	28	88							4	14	100				1	3	0	1	3	100	2	7	100			
2008	18	20	61				8	9	50	2	2	100				2	2	50				1	1	0	5	6	80
2009	6	38	83							2	13	100				1	6	0	2	13	100				1	6	100
2010	15	23	40				7	11	43	4	6	50				1	2	0							3	5	33
1998-2010	276	30	57	4	0	0	86	9	50	34	4	74	6	1	33	31	3	55	30	3	50	38	4	66	36	4	58

TREND TABLE G NUMBER OF CANDIDATES BY JURISDICTION AND YEAR													
		NUMBER OF	Candidates										
	All Candidates	County Candidates	City Candidates	SCHOOL DISTRICT CANDIDATES									
1995	2,354	0	732	1,622									
1996	5,330	667	2,141	2,522									
1997	2,476	23	736	1,717									
1998	5,354	1,037	1,893	2,424									
1999	2,274	135	724	1,415									
2000	5,012	796	2,166	2,050									
2001	2,505	189	688	1,628									
2002	5,896	1,266	2,188	2,442									
2003	2,086	205	566	1,315									
2004	5,035	782	2,212	2,041									
2005	2,546	167	979	1,400									
2006	5,498	1,136	2,132	2,230									
2007	2,021	207	811	1,003									
2008	5,237	782	2,282	2,173									
2009	2,066	143	863	1,060									
2010	6,022	1,177	2,321	2,524									
Total	61,712	8,712	23,434	29,566									

TREND TABLE G NUMBER OF CANDIDATES BY JURISDICTION AND YEAR

*Runoffs are excluded from totals.

TREND TABLE H NUMBER OF CANDIDATES FOR MAJOR COUNTY OFFICES BY YEAR

	TOTAL NUMBER	NUMBER OF	COUNTY SUPERV	ISOR CANDIDATES	CSD/CSA	CANDIDATES		
	OF CANDIDATES	COUNTY CANDIDATES	Number of Candidates	% OF COUNTY CANDIDATES	Number of Candidates	% OF COUNTY CANDIDATES		
1995	2,354	0	0	0	*	*		
1996	5,330	667	470	70	*	*		
1997	2,476	23	19	83	*	*		
1998	5,354	1,037	309	30	22	2		
1999	2,274	135	5	4	109	81		
2000	5,012	796	441	55	174	22		
2001	2,505	189	0	0	186	98		
2002	5,896	1,266	306	24	127	10		
2003	2,086	205	10	5	175	85		
2004	5,035	782	447	57	125	16		
2005	2,546	167	4	2	155	93		
2006	5,498	1,136	310	27	160	14		
2007	2,021	207	10	5	161	78		
2008	5,237	782	441	56	174	22		
2009	2,066	143	0	0	141	99		
2010	6,022	1,177	331	28	170	14		
TOTAL	61,712	8,712	3,103	36	1,879	22		

*The California Elections Data Archive did not collect information on CSD/CSA candidates until 1998. **Runoffs are excluded from totals.

		% of All Candidates	% of County Supervisor Candidates	% OF CITY COUNCIL	% OF SCHOOL DISTRICT
	1005			CANDIDATES	CANDIDATES
S	1995	27 27	0 24	18 23	30
ENT	1996				28
UMB	1997	30	5 30	23	33
INCI	1998	32		26	32
ARE	1999	30	0 30	23	32
ОНЛ	2000	30		27	32
ES V	2001	30	0	24	32
DAT	2002	34	34	27	36
ANDI	2003	31	0	22	35
F C,	2004	33	28	28	37
PERCENT OF CANDIDATES WHO ARE INCUMBENTS	2005	31	0	23	36
RCEI	2006	35	29	29	36
PE	2007	31	0	27	33
	2008	34	30	30	38
	2009	34	0	26	39
	2010	35	28	29	39
	1995-2010	32	29	26	34
	1995	79	0	79	78
	1996	79	75	74	78
	1997	76	0	79	74
NI/	1998	86	87	82	83
ЛОН	1999	78	0	81	77
₩,	2000	79	90	80	74
ENTS	2001	78	0	80	77
PERCENTAGE OF INCUMBENTS WHO WIN	2002	82	81	79	79
INCL	2003	78	0	72	79
OF	2004	81	81	81	76
AGE	2005	80	0	80	78
ENT	2006	82	90	78	78
ERC	2007	77	0	79	75
Ц.	2008	76	86	80	70
	2009	78	0	79	76
	2010	82	83	82	79
	1995-2010	80	84	79	77
	1995	50	0	41	51
ENTS	1996	48	51	41	47
MBE	1997	49	0	45	50
NCU	1998	57	63	48	53
RE	1999	51	0	45	52
∀ОН	2000	52	73	51	49
s W	2001	50	0	51	50
ATE	2002	57	63	50	56
alav	2003	51	0	40	55
CAI	2004	55	59	51	57
NING	2005	52	0	50	52
VIN	2006	56	68	51	55
OF V	2007	50	0	54	48
AGE	2008	56	61	55	54
ENT	2009	54	0	51	55
PERCENTAGE OF WINNING CANDIDATES WHO ARE INCUMB	2010	59	61	56	59
Ā	1995-2010	54	62	50	53

TREND TABLE I PERCENT OF INCUMBENT CANDIDATES AND PERCENT OF PREVAILING INCUMBENTS BY MAJOR OFFICE, JURISDICTION AND YEAR

* Runoffs are excluded from totals.

2010 ELECTION SERIES SUMMARY: ELECTION OUTCOMES FOR COUNTY, CITY AND SCHOOL DISTRICT BALLOT MEASURES AND CANDIDATES

	TAX	(ES	Boi	NDS	Chai Ameni		Advi	SORY	Initia	ATIVE	Red	CALL	Gann	Limit	Ordin	NANCE	AL	l Measuf	RES
	Pass	Fail	Pass	Fail	Pass	Fail	Pass	Fail	Pass	Fail	Pass	Fail	Pass	Fail	Pass	Fail	Pass	Fail	TOTAL
Alameda	11	4	4	1	1	0			0	1					4	1	20	7	54
Amador	0	1					1	0							1	0	2	1	6
Butte	1	0															1	0	2
Colusa	0	1													0	1	0	2	4
Contra Costa	5	5	4	1			0	1	0	1					0	1	9	9	36
Del Norte									0	1							0	1	2
El Dorado	1	1			0	1					2	0			0	1	3	3	12
Fresno	0	4	2	2	1	0									3	1	6	7	26
Glenn			0	1													0	1	2
Humboldt	1	0	4	0	1	0									2	0	8	0	16
Imperial	1	0	1	1													2	1	6
Inyo			1	0											1	0	2	0	4
Kern	0	2	1	0							0	3			3	0	4	5	18
Kings			0	1													0	1	2
Los Angeles	9	7	4	3	6	2	1	0			2	0			4	3	26	15	82
Madera															1	0	1	0	2
Marin	12	5	1	0													13	5	36
Mendocino	0	1	3	0													3	1	8
Merced											2	0			1	1	3	1	8
Modoc	1	0													1	0	2	0	4
Mono	1	0													0	1	1	1	4
Monterey	2	1	4	0	1	0			1	0							8	1	18
Napa	2	1	2	0									1	0			5	1	12
Nevada															1	0	1	0	2
Orange	2	0	3	0	4	1	0	1	3	1	3	0			7	2	22	5	54
Placer	0	2	0	1	5	2			1	0							6	5	22

TABLE A SUMMARY OF OUTCOMES FOR ALL COUNTY, CITY AND SCHOOL DISTRICT BALLOT MEASURES BY TYPE OF MEASURE AND COUNTY, 2010

	TA	XES	Boi	NDS	Cha Amen	RTER DMENT	Advi	SORY	Initia	ATIVE	Rec	CALL	Gann	Limit	Ordin	NANCE	AL	l Measuf	₹ES
	Pass	Fail	Pass	Fail	Pass	Fail	Pass	Fail	Pass	Fail	Pass	Fail	Pass	Fail	Pass	Fail	Pass	Fail	Τοτα
Plumas			0	1													0	1	2
Riverside	5	3	1	1			2	0			4	1			16	1	28	6	68
Sacramento	5	1	0	1											2	3	7	5	24
San Benito			2	0													2	0	4
San Bernardino	0	2	1	2	2	2	0	1	0	1					1	3	4	11	30
San Diego	0	6	4	0	7	0	0	1	1	0	1	0			2	0	15	7	44
San Francisco	2	2	1	1	1	2									6	5	10	10	40
San Joaquin	2	0	1	0	1	0					1	0			3	0	8	0	16
San Luis Obispo			1	1											4	3	5	4	18
San Mateo	8	2	4	0	1	0									6	0	19	2	42
Santa Barbara	1	2	3	0											0	3	4	5	18
Santa Clara	13	5	7	0	3	1									2	2	25	8	66
Santa Cruz	2	1	1	0													3	1	8
Shasta			0	1							0	2			2	0	2	3	10
Sierra			0	1													0	1	2
Siskiyou	0	1	0	1			0	1			2	0			0	2	2	5	14
Solano	0	2	0	1	1	0											1	3	8
Sonoma	3	0	9	0											5	3	17	3	40
Stanislaus	0	1	0	2	2	0	1	0			3	0			0	1	6	4	20
Sutter	0	0									1	0			0	1	1	1	4
Tulare	1	2	0	2	1	1											2	5	14
Tuolumne	2	0	1	1													3	1	8
Ventura	1	1															1	1	4
Yolo	3	0					5	0									8	0	16
Yuba	1	0															1	0	2
All Counties	98	66	70	27	38	12	10	5	6	5	21	6	1	0	78	39	322	160	482

TABLE A SUMMARY OF OUTCOMES FOR ALL COUNTY, CITY AND SCHOOL DISTRICT BALLOT MEASURES BY TYPE OF MEASURE AND COUNTY, 2010

	Educ	ATION	Lane	USE	Saf	ETY	Gover	NANCE	Envirg	ONMENT	TRANS	SPORT	Facil	lties	Hou	ISING	Gan	IBLING	Geni Serv		Reve	NUE	Отн	IER	All	Measur	RES
	Pass	Fail	Pass	Fail	Pass	Fail	Pass	Fail	Pass	Fail	Pass	Fail	Pass	Fail	Pass	Fail	Pass	Fail	Pass	Fail	Pass	Fail	Pass	Fail	Pass	Fail	TOTAL
Alameda	7	2	2	2	2	1	1	0			1	0	0	1							7	1			20	7	54
Amador			1	0															1	0	0	1			2	1	6
Butte																					1	0			1	0	2
Colusa								1													0	1			0	2	4
Contra Costa	5	3	0	3	1	0															3	3			9	9	36
Del Norte																			0	1					0	1	2
El Dorado							2	1			0	1							1	0	0	1			3	3	12
Fresno	3	4					3	1													0	2			6	7	26
Glenn	0	1																							0	1	2
Humboldt	4	0	1	0			1								1	0					1	0			8	0	16
Imperial	1	1																			1	0			2	1	6
Inyo	1	0																					1	0	2	0	4
Kern	1	3					1	0											2	1	0	1			4	5	18
Kings	0	1																							0	1	2
Los Angeles	4	7	1	1	1	0	7	3							1	0					11	4	1	0	26	15	82
Madera							1	0																	1	0	2
Marin	1	0			7	5							3	0							2	0			13	5	36
Mendocino	3	0																			0	1			3	1	8
Merced			1	1			2	0																	3	1	8
Modoc							1	0	1	0															2	0	4
Mono			0	1									1	0											1	1	4
Monterey	4	0					2	0					0	1							2	0			8	1	18
Napa	2	0																			3	1			5	1	12
Nevada							1	0																	1	0	2
Orange	7	1	1	2			8	1	1	0	1	0	0	1							3	0	1	0	22	5	54
Placer	0	2					6	2													0	1			6	5	22
Plumas	0	1																							0	1	2
Riverside	0	1			2	0	22	2			1	0									3	3			28	6	68
Sacramento	0	1					2	3													5	1			7	5	24
San Benito	2	0																							2	0	4
San Bernardino	1	2	0	1			1	4					2	0							0	2	0	2	4	11	30
San Diego	4	2	2	0			9	0			0	1									0	4			15	7	44

TABLE B SUMMARY OF OUTCOMES FOR ALL COUNTY, CITY AND SCHOOL DISTRICT BALLOT MEASURES BY TOPIC OF MEASURE AND COUNTY, 2010

	Educ	ATION	Land	Use	Safi	ETY	Gover	NANCE	Envirc	NMENT	TRAN	SPORT	Facil	ITIES	Ηοι	JSING	Gan	IBLING		IERAL VICES	Reve	ENUE	Отн	HER	All	Measuf	RES
	Pass	Fail	Pass	Fail	Pass	Fail	Pass	Fail	Pass	Fail	Pass	Fail	Pass	Fail	Pass	Fail	Pass	Fail	Pass	Fail	Pass	Fail	Pass	Fail	Pass	Fail	Τοται
San Francisco	1	0			3	1	4	5			1	0			0	1					1	2	0	1	10	10	40
San Joaquin	3	0					2	0							1	0					2	0			8	0	16
San Luis Obispo	1	0	0	2	0	1	4	1																	5	4	18
San Mateo	10	1	1	0			5	0			1	0			1	0					1	1			19	2	42
Santa Barbara	3	0	0	2	0	1	0	1													1	1			4	5	18
Santa Clara	15	4	0	1			4	2					1	0			1	0	0	1	4	0			25	8	66
Santa Cruz	2	1																			1	0			3	1	8
Shasta	0	1					2	2																	2	3	10
Sierra	0	1																							0	1	2
Siskiyou	0	1					2	2													0	1	0	1	2	5	14
Solano	0	3					1	0																	1	3	8
Sonoma	9	0	3	0			2	2											0	1	3	0			17	3	40
Stanislaus	0	2					5	1											1	0	0	1			6	4	20
Sutter	1	0					0	1																	1	1	4
Tulare	1	4					1	1																	2	5	14
Tuolumne	1	1																			2	0			3	1	8
Ventura	0	1																			1	0			1	1	4
Yolo			1	0	2	0							2	0							3	0			8	0	16
Yuba																					1	0			1	0	2
All Counties	97	52	14	16	18	9	102	36	2	0	5	2	9	3	4	1	1	0	5	4	62	33	3	4	322	160	482

TABLE B SUMMARY OF OUTCOMES FOR ALL COUNTY, CITY AND SCHOOL DISTRICT BALLOT MEASURES BY TOPIC OF MEASURE AND COUNTY, 2010

		County S	upervisor	Director	, CSD*	Other (Offic		City C	ouncil	Other Offic			nool ⁄Iember	Тс	otal
		Percent	Ν	Percent	Ν	Percent	Ν	Percent	Ν	Percent	Ν	Percent	Ν	Percent	Ν
	Win	82.8	77	75.0	33	93.8	255	82.4	469	87.8	101	79.1	784	82.5	1,719
Incumbent Candidates	Lose	17.2	16	25.0	11	6.3	17	17.6	100	12.2	14	20.9	207	17.5	365
oundidates	Total	100.0	93	100.0	44	100.0	272	100.0	569	100.0	115	100.0	991	100.0	2,084
Non-	Win	20.6	49	52.4	66	37.1	150	25.7	363	24.8	56	34.9	535	31.0	1,219
Incumbent	Lose	79.4	189	47.6	60	62.9	254	74.3	1,048	75.2	170	65.1	998	69.0	2,719
Candidates	Total	100.0	245	100.0	126	100.0	404	100.0	1,411	100.0	226	100.0	1,533	100.0	3,938
	Incumbent	61.1	77	33.3	33	63.0	255	56.4	469	64.3	101	59.4	784	58.5	1,719
Winning Candidates	Non-Incumbent	38.9	49	66.7	66	37.0	150	43.6	363	35.7	56	40.6	535	41.5	1,219
Gundidutos	Total	100.0	126	100.0	99	100.0	405	100.0	832	100.0	157	100.0	1,319	100.0	2,938
	Incumbent	7.8	16	15.5	11	6.3	17	8.7	100	7.6	14	17.2	207	11.8	365
Losing Candidates	Non-Incumbent	92.2	189	84.5	60	93.7	254	91.3	1,048	92.4	170	82.8	998	88.2	2,719
Gundidutos	Total	100.0	205	100.0	71	100.0	271	100.0	1,148	100.0	184	100.0	1,205	100.0	3,084
	Incumbent	28.1	93	25.9	44	40.2	272	28.7	569	33.7	115	39.3	991	34.6	2,084
All Candidates	Non-Incumbent	71.9	238	74.1	126	59.8	404	71.3	1,411	66.3	226	60.7	1,533	65.4	3,938
	Total	100.0	331	100.0	170	100.0	676	100.0	1,980	100.0	341	100.0	2,524	100.0	6,022

TABLE C SUMMARY OF ELECTION OUTCOMES FOR ALL COUNTY, CITY AND SCHOOL DISTRICT OFFICES, 2010

*Directors of Community Service Districts, and Community Service Areas

**Runoffs are excluded from totals.

Part 1 Vote Totals, Election Outcomes And Text For School District Ballot Measures

County	Date	SCHOOL DISTRICT	Measure Title	Type of Measure	TOPIC OF MEASURE	Vote in Favor	Total Vote	Percent of Vote	Pass or Fail
ALAMEDA	6/8/2010	Lammersville Joint Unified ^{P1}	Measure A	Ordinance	Education: Districts	944	1,162	81.2%	Pass
	6/22/2010	Alameda City Unified	Measure E	Property Tax	Education	14,415	21,966	65.6%	Fail⊺
	11/2/2010	Berkeley Unified	Measure H	Property Tax	Education	33,946	41,973	80.9%	Pass [⊤]
			Measure I	GO Bond	Education: Bonds	31,723	41,113	77.2%	Pass ^F
		Emery Unified	Measure J	GO Bond	Education: Bonds	1,982	2,683	73.9%	Pass ^F
		Fremont Unified	Measure K	Property Tax	Education	33,699	48,080	70.1%	Pass [⊤]
		Oakland Unified	Measure L	Property Tax	Education	70,741	107,131	66.0%	Fail⊺
		Ohlone Community College	Measure G	GO Bond	Education: Bonds	37,042	58,814	63.0%	Pass ^F
		San Leandro Unified	Measure M	GO Bond	Education: Bonds	10,638	16,864	63.1%	Pass ^F
ALPINE	No School Dis	trict Measures							
AMADOR	No School Dis	trict Measures							
BUTTE	No School Dis	trict Measures							
CALAVERAS	No School Dis	trict Measures							
COLUSA	No School Dis	trict Measures							
CONTRA COSTA	5/4/2010	Acalanes Union High	Measure A	Property Tax	Education	27,487	40,134	68.5%	Pass [⊤]
	6/8/2010	Mt. Diablo Unified	Measure C	GO Bond	Education: Bonds	32,152	52,814	60.9%	Pass ^F
		West Contra Costa Unified	Measure D	GO Bond	Education: Bonds	23,014	36,754	62.6%	Pass ^F
	11/2/2010	John Swett Unified	Measure J	Property Tax	Education	2,368	4,360	54.3%	Fail⊺
		Knightsen Elementary	Measure N	GO Bond	Education: Bonds	375	684	54.8%	Fail ^F
		Martinez Unified	Measure K	GO Bond	Education: Bonds	6,863	10,474	65.5%	Pass ^F
		Pittsburg Unified	Measure L	GO Bond	Education: Bonds	7,391	10,787	68.5%	Pass ^F
		West Contra Costa Unified	Measure M	Property Tax	Education	35,078	59,095	59.4%	Fail [⊤]
DEL NORTE	No School Dis	trict Measures							
EL DORADO	No School Dis	trict Measures							
FRESNO	6/8/2010	Cutler-Orosi Joint Unified ²	Measure P	Property Tax	Education	22	151	14.6%	Fail⊺
	11/2/2010	Coalinga-Huron Joint Unified ³	Measure E	GO Bond	Education: Bonds	1,810	2,840	63.7%	Pass ^F

PProposed school district.

*Pass or Fail results based on multi-county outcomes.

^TIndicates measure required a two-thirds vote to pass. ^FIndicates measure required a 55% vote to pass. All other school district measures required a majority vote.

¹Multi-county school district. Results for San Joaquin county are reported separately.

²Multi-county school district. Results for Tulare county are reported separately.

³Multi-county school district. Results for Monterey county and San Benito county are reported separately.

County	Date	School District	Measure Title	Type of Measure	TOPIC OF MEASURE	Vote in Favor	Total Vote	Percent of Vote	Pass or Fail
FRESNO	11/2/2010	Cutler-Orosi Joint Unified ²	Measure T	GO Bond	Education: Bonds	57	224	25.4%	Fail⊺
			Measure U	Property Tax	Education	28	221	12.7%	Fail⊺
		Fresno Unified	Measure Q	GO Bond	Education: Bonds	51,125	67,522	75.7%	Pass ^F
		Newly Unified	Measure W	Ordinance	Education: Districts	1,844	2,994	61.6%	Pass
		Sierra Unified	Measure S	GO Bond	Education: Bonds	2,087	4,227	49.4%	Fail ^F
GLENN	11/2/2010	Hamilton Unified	Measure O	GO Bond	Education: Bonds	372	704	52.8%	Fail ^F
HUMBOLDT	6/8/2010	Blue Lake Union Elementary	Measure K	GO Bond	Education: Bonds	528	821	64.3%	Pass ^F
		Rohnerville Elementary	Measure M	GO Bond	Education: Bonds	934	1,581	59.1%	Pass ^F
		Southern Humboldt Joint Unified ⁴	Measure L	GO Bond	Education: Bonds	1,497	2,330	64.2%	Pass ^F
	11/2/2010	Northern Humboldt Union High	Measure Q	GO Bond	Education: Bonds	10,386	17,465	59.5%	Pass ^F
IMPERIAL	6/8/2010	Calipatria Unified	Measure I	GO Bond	Education: Bonds	317	655	48.4%	Fail [⊧]
	11/2/2010	Imperial Community College	Measure J	GO Bond	Education: Bonds	16,325	25,220	64.7%	Pass ^F
INYO	6/8/2010	Big Pine Unified	Measure A	GO Bond	Education: Bonds	360	581	62.0%	Pass ^F
KERN	3/9/2010	Tehachapi Unified	Recall 1	Recall	Education: Recall	2,527	5,373	47.0%	Fail
			Recall 2	Recall	Education: Recall	2,416	5,362	45.1%	Fail
			Recall 3	Recall	Education: Recall	2,444	5,362	45.6%	Fail
	11/2/2010	Fairfax Elementary	Measure C	GO Bond	Education: Bonds	1,265	1,708	74.1%	Pass ^F
KINGS	6/8/2010	Corcoran Joint Unified ⁵	Measure Q	GO Bond	Education: Bonds	613	1,183	51.8%	Fail [⊧]
FRESNO	No School Dist	trict Measures							
GLENN	No School Dist	trict Measures							
LOS ANGELES	5/4/2010	Pasadena Unified	Measure CC	Property Tax	Education	16,845	31,340	53.7%	Fail [⊤]
	5/25/2010	Santa Monica-Malibu Unified	Measure A	Property Tax	Education	13,671	21,278	64.2%	Fail⊺
	6/8/2010	Los Angeles Unified	Measure E	Property Tax	Education	198,586	375,045	52.9%	Fail⊺
		Lynwood Unified	Measure AA	GO Bond	Education: Bonds	1,312	2,588	50.7%	Fail ^F
	11/2/2010	Centinela Valley Union High	Measure CV	GO Bond	Education: Bonds	16,057	24,754	64.9%	Pass ^F
		Claremont Unified	Measure CL	GO Bond	Education: Bonds	6,198	15,354	40.4%	Fail ^F
		Duarte Unified	Measure E	GO Bond	Education: Bonds	4,198	7,008	59.9%	Pass ^F
		El Rancho Unified	Measure EE	GO Bond	Education: Bonds	9,549	12,903	74.0%	Pass ^F
		Lynwood Unified	Measure L	GO Bond	Education: Bonds	4,821	8,963	53.8%	Fail ^F
		Pomona Unified	Measure SS	Property Tax	Education	15,004	27,466	54.6%	Fail⊺
		Wiseburn Elementary	Measure AA	GO Bond	Education: Bonds	3,285	4,338	75.7%	Pass ^F

⁴Multi-county school district. Results for Mendocino county are reported separately.

⁵Multi-county school district. Results for Tulare county are reported separately.

County	Date	School District	Measure Title	Type of Measure	TOPIC OF MEASURE	Vote in Favor	Total Vote	Percent of Vote	Pass or Fail
MADERA	No School Dis								
MARIN	11/2/2010	Ross Valley Elementary	Measure A	GO Bond	Education: Bonds	8,565	12,055	71.0%	Pass
MARIPOSA	No School Dis	trict Measures							
MENDOCINO	6/8/2010	Anderson Valley Unified	Measure A	GO Bond	Education: Bonds	551	847	65.1%	Pass
		Southern Humboldt Joint Unified6	Measure L	GO Bond	Education: Bonds	31	49	63.3%	Pass
		Willits Unified	Measure B	GO Bond	Education: Bonds	2,211	3,606	61.3%	Pass
MERCED	No School Dis	trict Measures							
MODOC	No School Dis	trict Measures							
MONO	No School Dis	trict Measures							
MONTEREY	6/8/2010	Greenfield Union Elementary	Measure L	GO Bond	Education: Bonds	761	1,276	59.6%	Pass
	11/2/2010	Aromas/San Juan Unified ⁷	Measure Z	GO Bond	Education: Bonds	596	1,108	53.8%	Pass
		Coalinga-Huron Joint Unified ⁸	Measure E	GO Bond	Education: Bonds	3	3	100.0%	Pass
		Monterey Peninsula Unified	Measure P	GO Bond	Education: Bonds	15,558	21,745	71.5%	Pass
NAPA	11/2/2010	Calistoga Joint Unified ⁹	Measure A	GO Bond	Education: Bonds	1,388	2,138	64.9%	Pass
		St. Helena Unified	Measure B	GO Bond	Education: Bonds	2,545	4,186	60.8%	Pass
MONTEREY	No School Dis	trict Measures							
ORANGE	6/8/2010	Buena Park Elementary	Measure B	Initiative	Education	2,334	4,517	51.7%	Fail [⊤]
		Garden Grove Unified	Measure A	GO Bond	Education: Bonds	21,149	33,168	63.8%	Pass
	11/2/2010	Anaheim City Elementary	Measure G	GO Bond	Education: Bonds	19,550	30,580	63.9%	Pass
		Capistrano Unified	Measure H	Ordinance	Education: Districts	71,096	108,814	65.3%	Pass
			Recall 1	Recall	Education: Recall	62,208	101,395	61.4%	Pass
			Recall 2	Recall	Education: Recall	61,495	100,354	61.3%	Pass
		Magnolia Elementary	Measure I	GO Bond	Education: Bonds	6,366	9,693	65.7%	Pass
PLACER	11/2/2010	Auburn Union Elementary	Measure L	Property Tax	Education	7,629	13,913	54.8%	Fail ¹
		Western Placer Unified	Measure J	GO Bond	Education: Bonds	9,045	20,294	44.6%	Fail
PLUMAS	11/2/2010	Sierra-Plumas Joint Unified ¹⁰	Measure C	GO Bond	Education: Bonds	56	215	26.0%	Fail ¹
RIVERSIDE	11/2/2010	Mt. San Jacinto Community College	Measure U	GO Bond	Education: Bonds	10,754	20,458	52.6%	Fail
SACRAMENTO	6/8/2010	Arcohe Union Elementary	Measure A	GO Bond	Education: Bonds	377	1,310	28.8%	Fail

⁶Multi-county school district. Results for Humboldt county are reported separately.

⁷Multi-county school district. Results for San Benito county and Santa Cruz county are reported separately.

⁸Multi-county school district. Results for Fresno county and San Benito county are reported separately.

⁹Multi-county school district. Results for Sonoma county are reported separately.

¹⁰Multi-county school district. Results for Sierra county are reported separately.

County	Date	SCHOOL DISTRICT	Measure Title	Type of Measure	TOPIC OF MEASURE	Vote in Favor	Total Vote	Percent of Vote	Pass or Fail
SAN BENITO	11/2/2010	Aromas/San Juan Unified ¹¹	Measure Z	GO Bond	Education: Bonds	1,214	1,990	61.0%	Pass ^F
		Coalinga-Huron Joint Unified ¹²	Measure E	GO Bond	Education: Bonds	0	1	0.0%	Pass ^F
SAN BERNARDINO	6/8/2010	Lucerne Valley Unified	Measure S	GO Bond	Education: Bonds	472	1,392	33.9%	Fail ^F
	11/2/2010	Baker Valley Unified	Measure D	GO Bond	Education: Bonds	41	102	40.2%	Fail ^F
		Rialto Unified	Measure Y	GO Bond	Education: Bonds	12,608	18,137	69.5%	Pass ^F
SAN DIEGO	11/2/2010	Dehesa Elementary	Measure M	GO Bond	Education: Bonds	507	868	58.4%	Pass ^F
		Encinitas Union Elementary	Measure P	GO Bond	Education: Bonds	17,989	29,200	61.6%	Pass ^F
		Julian Union High	Measure L	GO Bond	Education: Bonds	1,259	2,086	60.4%	Pass ^F
		San Diego City Unified	Measure J	Property Tax	Education	133,785	263,522	50.8%	Fail [⊤]
		San Marcos Unified	Measure K	GO Bond	Education: Bonds	20,082	31,682	63.4%	Pass ^F
		South Bay Union Elementary	Measure O	Property Tax	Education	8,288	13,879	59.7%	Fail⊺
SAN FRANCISCO	6/8/2010	San Francisco Unified	Measure A	Property Tax	Education	102,873	146,916	70.0%	Pass [⊤]
SAN JOAQUIN	6/8/2010	Lammersville Joint UnifiedP13	Measure A	Ordinance	Education: Districts	909	1,119	81.2%	Pass
		Stockton City Unified	Recall 1	Recall	Education: Recall	2,035	3,293	61.8%	Pass
	11/2/2010	Jefferson Elementary	Measure J	GO Bond	Education: Bonds	2,354	3,500	67.3%	Pass ^F
SAN LUIS OBISPO	11/2/2010	Atascadero Unified	Measure I	GO Bond	Education: Bonds	9,165	14,029	65.3%	Pass ^F
SAN MATEO	2/23/2010	San Mateo - Foster City Elementary	Measure A	Property Tax	Education	14,689	21,927	67.0%	Pass ^T
	3/2/2010	Burlingame Elementary	Measure B	Property Tax	Education	4,685	6,584	71.2%	Pass [⊤]
	5/4/2010	Menlo Park City Elementary	Measure C	Property Tax	Education	5,877	7,721	76.1%	Pass [⊤]
		Portola Valley Elementary	Measure D	Property Tax	Education	1,989	2,563	77.6%	Pass [⊤]
	6/8/2010	Cabrillo Unified	Measure E	Property Tax	Education	5,780	8,111	71.3%	Pass ^T
		San Mateo Community College	Measure G	Property Tax	Education	81,843	121,948	67.1%	Pass [⊤]
	11/2/2010	Belmont-Redwood Shores Elementary	Measure I	GO Bond	Education: Bonds	9,509	14,431	65.9%	Pass ^F
			Measure N	GO Bond	Education: Bonds	6,744	10,539	64.0%	Pass ^F
		Jefferson Union High	Measure P	Property Tax	Education	21,146	32,121	65.8%	Fail [⊤]
		San Mateo Union High	Measure O	GO Bond	Education: Bonds	43,251	69,854	61.9%	Pass ^F
		South San Francisco Unified	Measure J	GO Bond	Education: Bonds	13,758	17,743	77.5%	Pass ^F
SANTA BARBARA	6/8/2010	Hope Elementary	Measure L	GO Bond	Education: Bonds	3,278	4,746	69.1%	Pass ^F
	11/2/2010	Santa Barbara Elementary	Measure R	GO Bond	Education: Bonds	18,701	26,108	71.6%	Pass ^F
		Santa Barbara Secondary/High	Measure Q	GO Bond	Education: Bonds	41,893	60,237	69.5%	Pass ^F

¹¹Multi-county school district. Results for Monterey county and Santa Cruz county are reported separately.

¹²Multi-county school district. Results for Fresno county and Monterey county are reported separately.

¹³Multi-county school district. Results for Alameda county are reported separately.

County	Date	School District	Measure Title	Type of Measure	TOPIC OF MEASURE	Vote in Favor	Total Vote	Percent of Vote	Pass or Fail
SANTA CLARA	5/4/2010	Fremont Union High	Measure B	Property Tax	Education	28,613	39,487	72.5%	Pass [⊤]
		Lakeside Joint Elementary ¹⁴	Measure C	Property Tax	Education	517	769	67.2%	Pass ^T
		Loma Prieta Joint Union ¹⁵	Measure G	Property Tax	Education	1,008	1,540	65.5%	Fail⊺
		Palo Alto Unified	Measure A	Property Tax	Education	16,342	20,573	79.4%	Pass [⊤]
		Union Elementary	Measure H	Property Tax	Education	8,233	11,366	72.4%	Pass [⊤]
	6/8/2010	Alum Rock Union Elementary	Measure I	Property Tax	Education	8,173	10,985	74.4%	Pass ^T
		Campbell Union Elementary	Measure G	GO Bond	Education: Bonds	12,753	17,237	74.0%	Pass ^F
		Los Gatos Union Elementary	Measure E	GO Bond	Education: Bonds	6,412	8,966	71.5%	Pass ^F
		Milpitas Unified	Measure B	Property Tax	Education	7,002	9,891	70.8%	Pass [⊤]
		Mountain View-Los Altos Union High	Measure A	GO Bond	Education: Bonds	19,480	25,067	77.7%	Pass ^F
		Mt. Pleasant Elementary	Measure H	Property Tax	Education	2,099	2,941	71.4%	Pass [⊤]
		Oak Grove Elementary	Measure C	Property Tax	Education	11,890	16,266	73.1%	Pass
	11/2/2010	Cambrian Elementary	Measure L	Property Tax	Education	5,843	10,003	58.4%	Fail⊺
		East Side Union High	Measure I	Property Tax	Education	63,866	111,331	57.4%	Fail⊺
		Foothill-De Anza Community College	Measure E	Property Tax	Education	73,404	126,566	58.0%	Fail⊺
		Franklin-McKinley Elementary	Measure J	GO Bond	Education: Bonds	10,860	15,534	69.9%	Pass ^F
		Moreland Elementary	Measure K	GO Bond	Education: Bonds	9,035	13,066	69.1%	Pass ^F
		San Jose-Evergreen Community College	Measure G	GO Bond	Education: Bonds	111,032	188,791	58.8%	Pass ^F
		Santa Clara Unified	Measure H	GO Bond	Education: Bonds	21,839	33,890	64.4%	PassF
SANTA CRUZ	5/4/2010	Lakeside Joint Elementary ¹⁶	Measure C	Property Tax	Education	371	540	68.7%	Pass ^T
		Loma Prieta Joint Union17	Measure G	Property Tax	Education	796	1,235	64.5%	Fail⊺
	11/2/2010	Aromas/San Juan Unified ¹⁸	Measure Z	GO Bond	Education: Bonds	12	18	66.7%	Pass ^F
SHASTA	11/2/2010	Junction Elementary	Measure C	GO Bond	Education: Bonds	1,025	1,868	54.9%	Fail ^F
SIERRA	11/2/2010	Sierra-Plumas Joint Unified19	Measure C	GO Bond	Education: Bonds	709	1,820	39.0%	Fail ^F
SISKIYOU	11/2/2010	Scott Valley Unified	Measure E	GO Bond	Education: Bonds	817	2,443	33.4%	Fail ^F
SOLANO	11/2/2010	Benicia Unified	Measure C	Property Tax	Education	7,390	11,653	63.4%	Fail [⊤]
		Dixon Unified	Measure D	GO Bond	Education: Bonds	2,830	6,026	47.0%	Fail⊧

¹⁴Multi-county school district. Results for Santa Cruz county are reported separately.
¹⁵Multi-county school district. Results for Santa Cruz county are reported separately.
¹⁶Multi-county school district. Results for Santa Clara county are reported separately.
¹⁷Multi-county school district. Results for Santa Clara county are reported separately.

¹⁸Multi-county school district. Results for Santa Clara county are reported separately.

¹⁹Multi-county school district. Results for Plumas county are reported separately.

County	Date	School District	Measure Title	Type of Measure	TOPIC OF MEASURE	Vote in Favor	Total Vote	Percent of Vote	Pass or Fail
SOLANO	11/2/2010	Travis Unified	Measure B	Property Tax	Education	2,146	4,951	43.3%	Fail
SONOMA	6/8/2010	Mark West Union Elementary	Measure C	GO Bond	Education: Bonds	2,372	3,994	59.4%	Pass ^F
	11/2/2010	Bennett Valley Union Elementary	Measure J	GO Bond	Education: Bonds	2,976	4,732	62.9%	Pass ^F
		Calistoga Joint Unified ²⁰	Measure A	GO Bond	Education: Bonds	184	273	67.4%	Pass ^F
		Cloverdale Unified	Measure G	GO Bond	Education: Bonds	2,096	3,769	55.6%	Pass ^F
		Forestville Union Elementary	Measure K	GO Bond	Education: Bonds	2,104	3,183	66.1%	Pass ^F
		Piner-Olivet Union Elementary	Measure L	GO Bond	Education: Bonds	3,006	5,429	55.4%	Pass ^F
		Sonoma Valley Unified	Measure H	GO Bond	Education: Bonds	10,581	15,649	67.6%	Pass ^F
		Twin Hills Union Elementary	Measure M	GO Bond	Education: Bonds	1,975	3,046	64.8%	Pass ^F
		West Sonoma County Union High	Measure I	GO Bond	Education: Bonds	15,375	20,443	75.2%	Pass ^F
STANISLAUS	11/2/2010	Hughson Unified	Measure H	GO Bond	Education: Bonds	1,533	3,757	40.8%	Fail [⊧]
		Waterford Elementary	Measure I	GO Bond	Education: Bonds	849	2,189	38.8%	Fail [⊧]
SUTTER	No School Dist	rict Measures							
TEHAMA	No School Dist	rict Measures							
TRINITY	No School Dist	rict Measures							
TULARE	6/8/2010	Corcoran Joint Unified ²¹	Measure Q	GO Bond	Education: Bonds	5	23	21.7%	Fail [⊧]
		Cutler-Orosi Joint Unified ²²	Measure P	Property Tax	Education	431	871	49.5%	Fail⊺
	11/2/2010	Cutler-Orosi Joint Unified23	Measure T	GO Bond	Education: Bonds	812	1,528	53.1%	Fail⊺
			Measure U	Property Tax	Education	664	1,483	44.8%	Fail⊺
		Three Rivers Union	Measure V	Property Tax	Education	694	1,224	56.7%	Pass
TUOLUMNE	11/2/2010	Sonora Elementary	Measure H	GO Bond	Education: Bonds	1,867	3,385	55.2%	Pass ^F
		Summerville Union High	Measure G	GO Bond	Education: Bonds	2,354	4,353	54.1%	Fail ^F
VENTURA	11/2/2010	Ventura Unified	Measure H	Property Tax	Education	24,491	41,258	59.4%	Fail⊺
YOLO	No School Dist	rict Measures							
YUBA	No School Dist	rict Measures							

²⁰Multi-county school district. Results for Napa county are reported separately.

²¹Multi-county school district. Results for Kings county are reported separately.

²²Multi-county school district. Results for Fresno county are reported separately.

²³Multi-county school district. Results for Fresno county are reports separately.

	ed ^p Measure A Pass ammersville Elementary School District be unified to form the Lammersville Joint Unified ile permitting the Mountain House Elementary School District to continue to exist as an
and retaining excellent teachers, and supporting art, music and	Measure E Fail (2/3 required) strong core academic programs that promote science, math, and language arts, attracting small class size, shall Alameda Unified School District replace two existing parcel taxes with ne voter pamphlet, with an exemption for seniors, no funds for administrators' salaries, and
residential buildings and 9.46¢ / square foot on commercial buildings and 9.46	Measure H Pass (2/3 required) I Berkeley Unified School District continue its existing special tax of 6.31¢ / square foot on dings, and \$20 on unimproved parcels with annual cost-of-living adjustments for 10 years? roofs, electrical systems, and address fire and safety hazards. The state cannot take funds.
the legal limit, to construct new classrooms for growth, complet	Measure I Pass (55% required) a, shall Berkeley Unified School District issue \$210,000,000 in bonds at interest rates within e seismic upgrades, construct science labs, upgrade computers and education technology, ting and fire safety systems, remove hazardous materials, improve energy efficiency, and sight? The State cannot take the funds.
outdated schools no longer meeting seismic safety standards; create energy efficient cost-saving facilities that provide job train	Measure J Pass (55% required) ellence/student performance, attract and retain quality teachers by: replacing/upgrading provide updated classrooms, technology, science/computer labs: improve school safety; ing, after-school, pre-school, and other community services by issuing \$95 million dollars in and NO money for administrator salaries, benefits, or pensions?
science, reading and writing programs; Keeping school librar	Measure K Pass (2/3 required) cation and programs that cannot be taken away by the state, including: Maintaining math, ies open; Supporting classroom/learning technology; Maintaining college and workforce I the Fremont Unified School District levy \$53 per parcel annually for 5 years, exempting es, and all money benefiting local schools?
careers by retaining teachers, teachers' aides, safety officers a	Measure L Fail (2/3 required) ent, help every child read at or above grade level, and prepare students for college and nd other student support staff, shall Oakland Unified School District levy a tax of \$195 per emptions, independent audits and citizens' oversight, and no money for Sacramento or
repairs/upgrades, including: Renovating classrooms/science lab	ning/workforce preparation by constructing/acquiring equipment/sites/facilities and making oratories, Acquiring up-to-date classroom technology, Upgrading for earthquake/fire safety, llege District issue \$349,000,000 of bonds, at legal rates with all funds spent locally,
enhance energy efficiency and promote safe, healthy schools	Measure M Pass (55% required) athletic facilities including Burrell Field, replace the pools at San Leandro High School, for all students, shall the San Leandro Unified School District be authorized to replace, 0,100,000 in bonds at legal interest rates with no funds for administrator salaries, conduct ht Committee to monitor bond expenditures?
budget, and to provide students with high-quality programs a	Measure A Pass (2/3 required) social studies, the arts, and mathematics classes due to continuing deep cuts in the state's ind services, shall the Acalanes Union High School District be authorized to collect an ive years beginning July 1, 2010, with a citizens' oversight committee, and offering a senior
facilities; upgrading classroom instructional technology; repairin and modern air conditioning; and repairing, replacing, equipp	Measure C Pass (55% required) reduce impacts of State budget cuts by improving sciences, career and technical education g leaky roofs; improving safety; maximizing energy efficiency including adding solar panels ing or modernizing other school facilities; shall Mt. Diablo Unified School District issue citizen oversight, audits, and no money for administrator salaries?

CONTRA COSTA 6/8/2010 West Contra Costa Unified To make schools safe, complete essential health/safety repairs, qualify for state matching schools for earthquake safety/handicap accessibility, remove asbestos, upgrade classroo costs, install lighting and security systems, acquire, repair, construct, equipment/sites/fa bonding capacity limits with independent audits, citizen oversight, and no money for admin	ms, vocational classrooms/technology/ener cilities, by issuing \$380,000,000 in bonds	gy systems to reduce
CONTRA COSTA 11/2/2010 John Swett Unified To maintain and improve academic programs including math, science, reading and writing; teachers; shall John Swett Unified School District levy a special tax of \$96 per parcel, ex per square foot (see voter pamphlet), with citizens' oversight, senior exemption and all func-	cept for industrial/commercial parcels which	n are levied at \$0.015
CONTRA COSTA 11/2/2010 Knightsen Elementary To upgrade classrooms with up-to-date computers and technology infrastructure; repair improve the District's budget, preserve school programs and retain teachers by paying Knightsen Elementary School District be authorized to issue \$5 million of bonds within le oversight and funds cannot be taken by the State and spent elsewhere?	g lease obligations relating to existing sch	ool facility debt; shall
CONTRA COSTA 11/2/2010 Martinez Unified To qualify for State grants; install solar energy improvements; provide and upgrade of enhance Alhambra's performing arts building; add culinary arts, career and technical ed equipment, shall Martinez Unified School District be authorized to issue up to \$45,00 independent annual performance and financial audits and no increase in the estimated tax	lucation classrooms, and furnish computers)0,000 in bonds at legal interest rates, wi	s and other electronic
CONTRA COSTA 11/2/2010 Pittsburg Unified To provide safe, modern neighborhood schools with updated energy systems, includ upgrading, constructing, equipping classrooms, science and computer labs, and school electrical systems, improve fire alarms, school security and earthquake safety, shall Pitts legal rates and state approved bonding capacity limits with independent oversight, no adm	ol facilities, replace aging roofs, plumbing sburg Unified School District issue \$100,000	, heating, ventilation/
CONTRA COSTA 11/2/2010 West Contra Costa Unified To provide local funding the State cannot take away, and preserve quality education by: p math, science, reading/ writing, restoring arts/ music programs, attracting/ retaining qu students for college and workforce, shall West Contra Costa Unified School District charg \$7.20 per vacant parcel for five years, exempting seniors and requiring independent citizer	ality teachers, improving campus safety/ oge an annual tax of 7.2 cents per square fo	cleanliness, preparing
FRESNO 6/8/2010 Cutler-Orosi Joint Unified To develop a recreation department within the Cutler-Orosi area to promote youth activi people into active, responsible citizens, shall Cutler-Orosi Joint Unified School District ler adjustments, so long as the Cutler-Orosi School Board oversees the program?		
FRESNO 11/2/2010 Coalinga-Huron Joint Unified To improve the quality of education; modernize, upgrade, and renovate outdated classroo and heating, ventilation and air conditioning systems; upgrade computers and techno improvements shall the Coalinga-Huran Joint Unified School District issue \$16,100,000 citizens' oversight committee and have NO money used for administrative or teacher salari	ology; improve energy efficiency; and mail) of existing bonds at legal interest rates,	ke health and safety
FRESNO 11/2/2010 Cutler-Orosi Joint Unified To improve the quality of education, construct, modernize and renovate outdated classrood improvements; update sports facilities; improve student access to computer and modern to gymnasium for school and community use; shall the Cutler-Orosi Joint Unified School requiring a citizens' oversight committee, annual financial audits, and no money for administ	echnology; improvement to kitchen facilities District issue \$15,000,000 in bonds, within	; and construct a local
FRESNO 11/2/2010 Cutler-Orosi Joint Unified To develop a recreation department within the Cutler-Orosi area to promote youth activi people into active, responsible citizens, shall Cutler-Orosi Joint Unified School District le adjustments, so long as the Cutler-Orosi School Board oversees the program?		
FRESNO 11/2/2010 Fresno Unified To offset state budget cuts, attract quality teachers, and repair classrooms by: Upgradin libraries; improving security / fire safety / restrooms / plumbing / ventilation systems; I Replacing deteriorating portables; Preventing dropouts by improving alternative schools; A Shall Fresno Unified School District issue \$280 million in bonds requiring audits, citizens Sacramento, and no tax rate increase?	ncreasing handicapped access; Securing s cquiring, constructing, repairing campuses /	state matching funds; facilities / equipment;

11/2/2010 Newly Unified Measure W FRESNO Pass Shall the territory of the American Union Elementary School District and the Washington Union High School District be unified, with Orange Center, Pacific Union, Washington Colony, West Fresno and West Park elementary school districts excluded from the unification, and be governed by a seven member Board of Trustees elected by trustee area? FRESNO 11/2/2010 Sierra Unified Measure S Fail (55% required) To upgrade classrooms with up-to-date computers and technology; repair and replace deteriorating roofs, plumbing and restrooms; install fire alarms, remove asbestos, and improve the District's budget, preserve school programs and retain teachers by paying off existing school facility debt; shall Sierra Unified School District School Facilities District No.1 be authorized to issue \$9.6 million of bonds within legal interest rates, so long as there is independent local citizens' oversight and funds cannot be taken by the State and spent elsewhere? GLENN 11/2/2010 Hamilton Unified Measure O Fail (55% required) To improve the quality of education; modernize and renovate classrooms, restrooms and school facilities; improve energy efficiency; make health and safety improvements; improve student access to computers and modern technology; replace dilapidated temporary portables with permanent classrooms; and renovate physical education fields and facilities for school and community use, shall Hamilton Unified School District issue \$5,400,000 of bonds at legal interest rates, have an independent citizens' oversight committee and have NO money used for administrative or teacher salaries? HUMBOLDT Blue Lake Union Elementary 6/8/2010 Measure K Pass (55% required) To acquire, construct and improve classrooms and support facilities, including improving student access to computers and technology, building a multipurpose facility for school and community use, and providing repairs and renewable energy improvements to reduce operating costs and put more money in the classroom, shall the Blue Lake Union Elementary School District be authorized to issue up to \$2,000,000 in bonds at legal interest rates, with a Citizens' Oversight Committee, annual audits, and provided no funds are used for salaries? HUMBOLDT 6/8/2010 Rohnerville Elementary Measure M Pass (55% required) To improve the quality of education, upgrade and modernize classrooms and schools, make health and safety improvements; upgrade electrical systems, computers, and technology; repair leaky roofs; replace deteriorating plumbing and outdated windows; upgrade heating, ventilation, and cooling systems, and improve energy efficiency, shall the Rohnerville School District issue \$5,000,000 of bonds within legal interest rates, have an independent citizens' oversight committee and have no money used for administrative or teacher salaries or be taken by the State? Southern Humboldt Joint Unified HUMBOLDT Pass (55% required) 6/8/2010 Measure L To improve the quality of education, modernize and renovate all schools in the District, improve energy efficiency including installing solar panels, replace deteriorating plumbing and drainage systems, upgrade inadequate electrical systems, improve technology, modernize restrooms, and make health and safety improvements, shall the Southern Humboldt Joint Unified School District issue \$25,200,000 of bonds at legal interest rates, have an independent citizens' oversight committee and have no money used for administrative or teacher salaries or be taken by the State? HUMBOLDT 11/2/2010 Northern Humboldt Union High Measure Q Pass (55% required) Shall the Northern Humboldt Union High School District issue \$25,800,000 of bonds within legal interest rates to provide finance for specific school facilities projects. IMPERIAL Calipatria Unified 6/8/2010 Measure I Fail (55% required) To acquire, construct, modernize and improve classrooms and support facilities, including plumbing, electrical, and mechanical systems, classrooms and play areas, high school vocational classrooms and support facilities, solar utility improvements, to reduce annual costs and increase student access to modern technology, shall the Calipatria Unified School District be authorized to issue up to \$25,000,000 in bonds at legal interest rates, with an independent Citizens' Oversight Committee, annual audits, and no money for salaries? IMPERIAL 11/2/2010 Imperial Community College Measure J Pass (55% required) To improve the guality of education and expand career opportunities, shall the Imperial Community College District be authorized to acquire, construct and improve classrooms and facilities, including vocational, career, and technical facilities, modernize outdated classrooms, and improve student access to computers and modern technology, by issuing \$80,000,000 in bonds at legal interest rates, with an independent Citizens' Oversight Committee, annual financial and performance audits, no money for salaries, and bonds only issued without increasing existing tax rates? INYO 6/8/2010 **Big Pine Unified** Pass (55% required) Measure A To acquire, construct, and improve classrooms and facilities, including repairing, upgrading, and modernizing Big Pine schools, improving student access to computers and modern technology, upgrading athletic facilities and playgrounds, and making renewable energy improvements and improving efficiency to reduce costs and put more money in the classroom, shall the Big Pine Unified School District be authorized to issue \$4,100,000 in bonds at legal interest rates with annual audits, an independent citizens' oversight committee, and no money for administrator salaries? KERN 3/9/2010 Tehachapi Unified Recall 1 Fail Shall Holly Hart be recalled (removed) from the office of Governing Board Member? KERN 3/9/2010 Tehachapi Unified Recall 2 Fail Shall Patty Snyder be recalled (removed) from the office of Governing Board Member? KERN 3/9/2010 Tehachapi Unified Recall 3 Fail Shall Mary Graham be recalled (removed) from the office of Governing Board Member?

KERN11/2/2010Fairfax ElementaryMeasure CPass (55% required)To improve learning and safety in neighborhood schools and qualify for state matching funds, shall Fairfax School District rehabilitate/replace aging schoolsafety, heating, ventilation, roofing, plumbing, electrical and building systems; upgrade classroom technology and school libraries; build a new school to relieve overcrowding; and renovate, acquire, construct and equip schools; by issuing \$24.8 million of bonds at legal interest rates, with mandatory audits, citizens' oversight, and no administrators' salaries and all funds benefiting Fairfax schools?
KINGS6/8/2010Corcoran Joint UnifiedMeasure QFail (55% required)To improve the quality of education, health/safety improvements; construct new classrooms and repair classrooms; and renovate plumbing and sewer systems; shall Corcoran Joint Unified School District acquire, construct, repair, and equip school facilities by issuing \$24,700,000 of bonds at legal interest rates, have an independent citizens' oversight committee and have NO money used for administrative or teach salaries or be taken by the State?Fail (55% required)
LOS ANGELES5/4/2010Pasadena UnifiedMeasure CCFail (2/3 required)To provide educational opportunitiesso local students are prepared to succeed in college and careers; to retain quality teachers; continue funding academic programs in advanced math, science, technology, music and art; keep school libraries open, and lessen the impact of state budget cuts, shall Pasadena Unified School District levy a tax of \$120 per parcel annually for five years, with independent citizens' oversight, exemption for low-income seniors, and with all funds benefiting our local public schools and students?
LOS ANGELES5/25/2010Santa Monica-Malibu UnifiedMeasure AFail (2/3 required)To protect our high-quality local schools against severe funding cuts imposed by the State of California; prevent widespread teacher layoffs; maintain academic excellence in reading, writing, math, and science; preserve elementary school music; keep school libraries open; shall the Santa Monica-Malibu Unified School District levy a parcel tax of \$198/year for five years, with senior homeowner exemptions; mandatory annual public audits; independent citizen oversight; no funds used for administrator salaries; and all funds supporting our local Santa Monica and Malibu schools?Fail (2/3 required)
LOS ANGELES 6/8/2010 Los Angeles Unified Measure E Fail (2/3 required) To offset severe state budget cuts; promote student achievement in reading/mathematics/science/arts; maintain vocational education/job training programs; limit class size increases; reduce teacher/staff layoffs; keep schools safe/bathrooms clean; shall the Los Angeles Unified School District levy a temporary \$100 annual education parcel tax ending after four years, exempting low-income seniors, no money for central district administrators' salaries, mandatory audits, with all funds going to neighborhood schools?
LOS ANGELES 6/8/2010 Lynwood Unified Measure AA Fail (55% required) To improve student safety by upgrading school security systems and alarms; upgrade classrooms with up-to-date technology; acquire classrooms throughout the District; and provide more money for essential learning in the classrooms, shall the Lynwood Unified School District be authorized to issue \$37.4 million of bonds within legal interest rates, with annual audits and an independent citizens' oversight committee, with all funds spent locally and no money used for administrative salaries or taken by the State?
LOS ANGELES 11/2/2010 Centinela Valley Union High Measure CV Pass (55% required) To protect students from earthquakes; remove asbestos, lead paint, and other safety hazards from schools; and improve learning and academic achievement, shall the Centinela Valley Union High School District issue \$98,000,000 in bonds, at legal rates, to repair, acquire, and construct local schools, sites, and facilities, including libraries, classrooms, science labs, and academic academies; and replace aging plumbing, heating, electrical, and school security systems; with mandatory audits, independent citizen oversight, no money for administrator salaries, and all funds staying local?
LOS ANGELES 11/2/2010 Claremont Unified Measure CL Fail (55% required) To support and repair Claremont schools, make funding available for qualified teachers and academic programs threatened by the State cuts, provide safe/modern classrooms, qualify for State matching funds, construct, acquire, repair equip classrooms/school facilities/sites, improve fire/student safety, upgrade instructional technology, labs/libraries, roofs, plumbing, wiring, shall Claremont Unified School District issue \$95,000,000 in bonds, at legal rates, with independent citizen oversight and all funds supporting local schools?
LOS ANGELES 11/2/2010 Duarte Unified Measure E Pass (55% required) To improve learning in neighborhood schools and attract/ retain quality teachers by upgrading classroom technology, improving facilities that prepare Duarte students for college/ high demand jobs, repairing aging roofs, plumbing, restrooms and electrical systems, improving school security/ safety systems, renovating, acquiring, constructing/equipping classrooms, sites, facilities and schools, shall Duarte Unified School District issue \$62 million of bonds at legal rates, with independent citizens' oversight, mandatory annual audits, no money for administrators' salaries and all funds staying local?
LOS ANGELES 11/2/2010 EI Rancho Unified Measure EE Pass (55% required) To construct and improve local schools and student support facilities, improve student access to computers and classroom technology, build vocational technical classrooms, provide improvements to better maintain our schools, and provide renewable energy improvements to reduce operating costs and put more money into the classroom, shall El Rancho Unified School District be authorized to issue up to \$52,000,000 in bonds at legal interest rates, with annual audits, a Citizens' Oversight Committee, and no increase to current tax rates?
LOS ANGELES 11/2/2010 Lynwood Unified Measure L Fail (55% required) To improve education, make schools safe, complete essential health/safety repairs, fix roofs, shall Lynwood Unified School District upgrade plumbing, electrical, sewer/heating/cooling systems, aging schools, science labs, install energy efficient lighting/windows, improve school safety, remove hazardous materials; repair, acquire, construct, equip schools/facilities/sites, upgrade fire safety, by issuing \$45,000,000 in bonds at legal rates, with guaranteed annual audits, independent citizens' oversight, and all money staying local?

LOS ANGELES 11/2/2010 Pomona Unified Measure SS Fail (2/3 required) To maintain and improve academic programs including math, science, reading, history and writing; computer technology, music and arts; and retain highly qualified teachers; shall Pomona Unified School District be authorized to raise \$4 million per year through a \$96 parcel tax for four years (per voter pamphlet), provided there is an annual accounting of funds, senior exemptions, and all funds are spent on neighborhood schools and cannot be taken by the state and used elsewhere? LOS ANGELES 11/2/2010 Wiseburn Elementary Pass (55% required) Measure AA To improve Wiseburn school facilities, and build a modern high school that accommodates all Wiseburn children, focuses on math, science and the arts, improves academic performance, safety, and security, and allows students to continue to achieve some of the highest test scores in the South Bay, shall the be authorized to issue up to \$87 million in bonds at legal interest rates, with taxpayer safeguards, annual audits, and an independent Citizens' Oversight Committee? MARIN 11/2/2010 Ross Valley Elementary Measure A Pass (2/3 required) Local quality education school measure. To maintain quality local public education, relieve overcrowding, maintain low class size ratios, restore art, music, multipurpose rooms, build science labs, upgrade computer/classroom technology and energy efficiency, shall Ross Valley School District replace portables with permanent classrooms, qualify for matching grants, acquire, repair, construct, equipment, sites and facilities, by issuing \$41,000,000 in bonds within legal rates, with independent audits, citizen oversight, no money for administrators' salaries and all money staving local? MENDOCINO 6/8/2010 Anderson Valley Unified Measure A Pass (55% required) To acquire, construct, and improve classrooms and facilities, including repairing, upgrading, and modernizing Anderson Valley Elementary, improving student access to modern technology at Anderson Valley Junior Senior High, improving energy efficiency, installing solar panels to reduce energy costs, and gualifying the District for \$1.5 million in State aid, shall the Anderson Valley School District be authorized to issue \$15,250,000 in bonds at legal interest rates with annual audits, a citizens' oversight committee, and no money for administrator salaries or overhead? MENDOCINO 6/8/2010 Southern Humboldt Joint Unified Measure L Pass (55% required) To improve the quality of education, modernize and renovate all schools in the District, improve energy efficiency including installing solar panels, replace deteriorating plumbing and drainage systems, upgrade inadequate electrical systems, improve technology, modernize restrooms, and make health and safety improvements, shall the Southern Humboldt Joint Unified School District issue \$25,200,000 of bonds at legal interest rates, have an independent citizens' oversight committee and have no money used for administrator or teacher salaries or be taken by the State? MENDOCINO 6/8/2010 Willits Unified Measure B Pass (55% required) Shall Willits Unified School District be authorized to acquire, construct, repair and improve local schools, including replacing portable facilities with permanent classrooms, improving student access to computers and technology, building vocational and technical classrooms, and making improvements to reduce annual operating costs and put more money in the classroom, by issuing up to \$43,000,000 in bonds at legal interest rates with a citizens' oversight committee, annual audits, and provided no funds are spent on administrator salaries? MONTEREY 6/8/2010 **Greenfield Union Elementary** Measure L Pass (55% required) To improve the quality of education, make health and safety improvements, modernize classrooms, renovate restrooms, upgrade computers/technology, improve energy efficiency including solar panel installation, replace old plumbing and windows, and modernize Greenfield Elementary School, shall Greenfield Union School District acquire, construct, repair, equip school facilities by issuing \$8,300,000 of bonds at legal interest rates, have an independent citizens' oversight committee and have NO money used for administrative or teacher salaries or be taken by the State? MONTEREY 11/2/2010 Aromas/San Juan Unified Pass (55% required) Measure Z To improve the quality of public education, attract qualified teachers, provide up-to-date science labs/classrooms/technology without increasing current tax rates, shall Aromas San Juan Unified School District equip classrooms with effective heating and cooling systems, upgrade aging plumbing, lighting/electrical systems, renovate restrooms, cafeteria, pay off facilities loans, repair, construct school facilities/acquire equipment, by issuing \$9,700,000 in bonds at legal interest rates, with mandatory audits, independent citizen oversight, no administrator salaries, and all money staying local? MONTEREY 11/2/2010 Coalinga-Huron Joint Unified Measure E Pass (55% required) To improve the quality of education; modernize, upgrade, and renovate outdated classrooms, restrooms, and school facilities; replace inadequate electrical and heating, ventilation and air conditioning systems; upgrade computers and technology; improve energy efficiency; and make health and safety improvements shall the Coalinga-Huron Joint Unified School District issue \$16,100,000 of existing bonds at legal interest rates, have an independent citizens' oversight committee and have NO money used for administrative or teacher salaries or be taken by the state? MONTEREY 11/2/2010 Monterey Peninsula Unified Measure P Pass (55% required) To improve local neighborhood elementary, middle/high schools, make funds available to attract/retain guality teachers and offset State cuts, repair/replace aging heating, plumbing and wiring, install educational classroom technology, improve utility and energy efficiency to save money for academic programs, improve school/student safety, acquire, repair, construct, and equip classrooms/sites/school facilities, shall Monterey Peninsula Unified School District issue \$110,000,000 in bonds at legal rates, with citizen oversight, annual audits and NO money for administrator salaries?

NAPA 11/2/2010 Calistoga Joint Unified Measure A Pass (55% To renovate and improve Calistoga schools, improve school libraries, upgrade classrooms, modernize computer networks, build a new gym and	
install solar energy systems, replace aging roofs, old heating, electrical, plumbing, cooling and ventilation systems with energy efficient systems, Calistoga Joint Unified School District be authorized to issue \$42,000,000 in bonds, at legal interest rates, with no funds for administrator salarie expenditures monitored by an independent Citizens' Oversight Committee?	, shall the
NAPA11/2/2010St. Helena UnifiedMeasure BPass (55%To improve academic, college and career achievement, shall the Saint Helena Unified School District be authorized to acquire, construct, and classrooms and facilities, career, technical and vocational classrooms, science labs, improve student access to classroom technology, and pla future, by issuing bonds not to exceed thirty million dollars at legal interest rates with no increase in existing tax rates, establish a citizen's committee, conduct annual independent audits, and no bond monies for administrator salaries?Pass (55%	d improve an for the
ORANGE6/8/2010Buena Park ElementaryMeasure BFail (2/3To prevent deep cuts in Buena Parkelementary and middle school educational programs; retain qualified, experienced teachers; keep schoolopen; and maintain school campuses, nurses/health and counseling services, music and physical education programs; shall Buena Park Scholevy an annual tax of \$.0375 per square foot of building space per each assessor's parcel, for 4 years only, with independent oversight, an exertsenior citizens, and all funds benefiting neighborhood K-8 schools?schools?	ol District
ORANGE6/8/2010Garden Grove UnifiedMeasure APass (55%To provide Garden Grove UnifiedSchool District students with competitive classrooms and school facilities, improve student health/safety, or\$200,000,000 in State funds, shall Garden Grove Unified School District repair, renovate, acquire, construct and equip classrooms, sites, schoolmake earthquake safety improvements, repair/replace aging roofs, plumbing, heating/ventilation systems, upgrade electrical wiring, fire, security eby issuing \$250,000,000 of bonds at legal rates, with mandatory audits, citizen oversight, and no money for administrators' salaries?	qualify for facilities,
ORANGE11/2/2010Anaheim City ElementaryMeasure GPass (55%To improve local elementary schools by fixing leaky roofs, deteriorating restrooms, plumbing, sewer systems, wiring, dry rot, termite damage; asbestos/other hazardous materials; improving fire/school safety; improving classroom instructional technology for teaching math, science and 21s skills; relieving overcrowding; and qualifying for up to \$84 million in state matching funds, shall Anaheim City (elementary) School Dist \$169,300,000 of bonds, at legal rates, with independent citizen oversight and no money for administrator salaries?Pass (55%)	removing st-century
ORANGE 11/2/2010 Capistrano Unified Measure H For the election of one member of the governing board of the Capistrano Unified School District residing in each trustee area elected by the r voters in that trustee area.	Pass registered
ORANGE 11/2/2010 Capistrano Unified Recall 1 Shall Michael S. Winsten be recalled (removed) from the Office of Governing Board Member, Trustee Area 3?	Pass
ORANGE 11/2/2010 Capistrano Unified Recall 2 Shall Ken Maddox be recalled (removed) from the office of Governing Board Member, Trustee Area 5?	Pass
ORANGE11/2/2010Magnolia ElementaryMeasure IPass (55%To improve the quality of education; upgrade technology; repair leaky roofs; modernize classrooms, restrooms and school facilities; make health a improvements; make handicapped accessibility upgrades; install solar panels to improve energy efficiency; replace temporary portable classro increase campus security; shall the Magnolia School District issue \$16,300,000 of bonds at legal interest rates, have an independent citizens' committee and have NO money used for administrative or teacher salaries or be taken by the state?	and safety oms; and
PLACER11/2/2010Auburn Union ElementaryMeasure LFail (2/3To preserve quality education, protect schools from state budget cuts and provide stable funding that cannot be taken by the state to preserve math and science instruction; maintain hands-on science programs, classes and labs, maintain reading and language programs for all students; a and retain qualified teachers, shall Auburn Union School District levy \$59 per parcel annually for 5 years with an exemption for seniors, ind oversight and no money for administrators' salaries?	ind attract
PLACER11/2/2010Western Placer UnifiedMeasure JFail (55%To help protect local schools from state budget cuts, improve the quality of education at all our local schools, modernize classroom technolog training programs, construct new science and computer labs, improve school safety, build new classrooms and become eligible for millions in state school construction grants, shall the Western Placer Unified School District issue \$163 million in bonds at lawful interest rates with citizens' and no money for administrator salaries?	additional
PLUMAS 11/2/2010 Sierra-Plumas Joint Unified Measure C Fail (2/3 To improve educational opportunities, increase safety and improve energy efficiency in our schools and qualify for State matching grants, sha Plumas Joint Unified School District issue \$5 million in bonds, providing for a citizens' oversight committee, annual audits, interest rates within le and no money for administrators' salaries or school operating expenses, in order to renovate existing school buildings, update utilities, science lab windows, and furniture, with all money raised benefiting our local students?	gal limits,

RIVERSIDE 11/2/2010 Mt. San Jacinto Community College Measure U Fail (55% require To create good local jobs; provide local job training for careers including paramedics, nursing assistants, law enforcement and criminal justice; and prov- affordable local access to courses students need to transfer to universities, shall Mt. Jacinto Community College District build the first phase of a campu- serve the Beaumont and Banning area by issuing \$47 million in bonds, at legal rates, with state matching funds, independent oversight, no funds administrator salaries and all funds staying local?	vide us to
SACRAMENTO 6/8/2010 Arcohe Union Elementary Measure A Fail (55% requires a computer single construct, and improve classrooms and facilities, including continuing to upgrade student access to computers and modern technology renovating the library to expand educational opportunities for our children, and making renewable energy improvements to reduce energy costs and more money into the classroom, shall the Arcohe School District be authorized to issue \$3,900,000 in bonds at legal interest rates with annual audits citizens' oversight committee, and no money for administrator salaries or overhead?	ogy, I put
SAN BENITO11/2/2010Aromas/San Juan UnifiedMeasure ZPass (55% requirTo improve the quality of public education, attract qualified teachers, provide up-to-date science labs/classrooms/technology without increasing currentrates, shall Aromas San Juan Unified School District equip classrooms with effective heating and cooling systems, upgrade aging plumblighting/electrical systems, renovate restrooms, cafeteria, pay off facilities loans, repair, construct school facilities/acquire equipment, by issuing \$9,700,000in bonds at legal interest rates, with mandatory audits, independent citizen oversight, no administrator salaries, and all money staying local?	t tax bing,
SAN BENITO11/2/2010Coalinga-Huron Joint UnifiedMeasure EPass (55% requireTo improve the quality of education; modernize, upgrade, and renovate outdated classrooms, restrooms, and school facilities; replace inadequate electraand heating, ventilation and air conditioning systems; upgrade computers and technology; improve energy efficiency; and make health and saimprovements; shall the Coalinga Huron Joint Unified School District issue \$16,100,000 of existing bonds at legal interest rates, have an independenci electracitizens' oversight committee and have NO money used for administrative or teacher salaries or be taken by the state?	rical afety
SAN BERNARDINO 6/8/2010 Lucerne Valley Unified Measure S Fail (55% requires To continue improving the quality of education in local schools, by refunding certificates of participation, which financed school facilities and equipments hall the Lucerne Valley Unified School District issue \$7,950,000 of bonds at legal interest rates, with independent citizens' oversight and audits, and money for salaries?	nent,
SAN BERNARDINO 11/2/2010 Baker Valley Unified Measure D Fail (55% requires To improve the quality of education, upgrade and modernize classrooms and restrooms; make health and safety improvements; upgrade electrical syste computers, and technology; replace outdated windows with new energy efficient windows; upgrade heating, ventilation, and air conditioning systems; a install solar panels, shall the Baker Valley Unified School District issue \$3,200,000 of bonds within legal interest rates, have an independent citize oversight committee and have no money used for administrative or teacher salaries or be taken by the state?	ems, and
SAN BERNARDINO 11/2/2010 Rialto Unified Measure Y Pass (55% requires to improve the quality of education, shall the Rialto Unified School District be authorized to acquire, construct and improve classrooms and supplicatilities, provide career and technical classrooms, including science labs, to enhance preparation for college and careers, replace portable facilities of permanent classrooms, and increase student access to modern technology, by issuing \$98,000,000 in bonds, at legal rates, with an independent Citized Oversight Committee, annual financial and performance audits, and no money for administrators?	port with
SAN DIEGO11/2/2010Dehesa ElementaryMeasure MPass (55% requirTo improve student access to computers and modern technology; replace portable classrooms and construct new classrooms; build a new science lab a library and other educational facilities; shall Dehesa School District be authorized to issue \$5.5 million of bonds within legal interest rates, so long as th is an independent local citizens' oversight committee and no funds can be taken by the State and spent elsewhere?	and
SAN DIEGO11/2/2010Encinitas Union ElementaryMeasure PPass (55% requirTo improve the quality of education, upgrade computers and technology, improve energy efficiency/water conservation, replace aging roofs, upgra inadequate electrical, plumbing, heating/ventilation/air-conditioning systems, renovate outdated classrooms, restrooms, and school facilities, and m health, safety and handicapped accessibility improvements, shall Encinitas Union School District acquire, construct, upgrade, and equip school facilities issuing \$44,200,000 of bords at legal rates, with independent citizens' oversight, no money used for administrative salaries, or be taken by the State?	rade nake
SAN DIEGO 11/2/2010 Julian Union High Measure L Pass (55% requires the provide a modern science/technology center building and to provide for came renovations, shall the Julian Union High School District be authorized to issue \$2,100,000 in bonds within legal interest rates, including independence over projected future tax rates and to qualify for State matching funds?	npus dent
SAN DIEGO 11/2/2010 San Diego City Unified Measure J Fail (2/3 requires To prevent Math, Science and English teacher layoffs, protect neighborhood schools from state budget cuts, prevent cuts to essential academic progration, and preserve small classes, shall San Diego Unified School District levy a Temporary 5 Year Emergency annual tax is Sacramento cannot take away of \$98/single family home, and taxes on other types of parcels, exempting low income seniors, with independent audits in money for administrators' salaries?	ams, that

SAN DIEGO11/2/2010San Marcos UnifiedMeasure KPass (55% requTo maintain excellent local schools, repair aging, deteriorating classrooms/schools, attract quality teachers and offset State cuts by: removing asberlead paint, repairing roofs, plumbing , wiring; preventing overcrowding ; upgrading instructional; technology, libraries, science labs; improving seismic,and student safety; and improving disabled access; shall San Marcos Unified School District issue \$287 million in bonds, at legal interest rates,citizens' oversight, mandatory audits, no money for District salaries, and all funds remaining local?	stos, , fire,
SAN DIEGO 11/2/2010 South Bay Union Elementary Measure O Fail (2/3 requ To maintain and improve academic programs including math, science, music, arts, reading and writing; retain highly qualified teachers; provide clean safe schools; and minimize future class-size increases; shall South Bay Union School District raise \$1.7 million per year for four years through a parce at a rate described in the voter pamphlet, provided there is independent oversight and all funds are spent on neighborhood schools and cannot be take the State and used elsewhere?	and and
SAN FRANCISCO 6/8/2010 San Francisco Unified Measure A Pass (2/3 requ To improve earthquake and fire safety and implement critical capital maintenance of its schools and facilities, shall the San Francisco Unified School Dis be authorized to renew the levy of an annual special tax not to exceed \$32.20 per parcel for single family residential and nonresidential parcels and \$1 per dwelling unit for mixed use and multifamily residential parcels, adjusted for inflation, in its Community Facilities District No. 90-1, and establish its an appropriations limit at \$16,000,000?	strict 6.10
SAN JOAQUIN 6/8/2010 Lammersville Joint Unified-P Measure A Shall a portion of Tracy Joint Unified School District and the Lammersville Elementary School District be unified to form the Lammersville Joint Ur School District with a five-member board elected at large while permitting the Mountain House Elementary School District to continue to exist a independent elementary school district?	
SAN JOAQUIN 6/8/2010 Stockton City Unified Recall 1 Shall Daniel Castillo be recalled (removed) from the office of Governing Board Member?	Pass
SAN JOAQUIN 11/2/2010 Jefferson Elementary Measure J Pass (55% requ To maintain excellent schools, protect student safety, offset state budget cuts and renovate aging/deteriorating schools by upgrading classrooms, sci labs, libraries and instructional technology; removing asbestos and hazardous materials; replacing leaky roofs and deteriorating plumbing; upgra outdated electrical systems to accommodate classroom technology, upgrading fire alarms and school security shall Jefferson School District issue \$ million in bonds at legal rates, with independent citizens' oversight and audits, no money for administrator salaries and all funds staying local?	ence ading
SAN LUIS OBISPO 11/2/2010 Atascadero Unified Measure I Pass (55% requ To expand vocational education programs and facilities; upgrade classroom computers and technology; construct a Science, Technology, Engineering Mathematics facility; rebuild and replace roofs; and repair, renovate, construct and acquire classrooms and facilities throughout the District; Atascadero Unified School District be authorized to issue \$117 million of bonds within legal interest rates, so long as there is an independent local citiz oversight committee and no funds can be taken by the State and spent elsewhere?) and shall
SAN MATEO2/23/2010San Mateo - Foster City ElementaryMeasure APass (2/3 requTo protect local schools from damaging State budget cuts, provide stable local funding that cannot be taken away by the State, and preserve queducation by attracting and retaining qualified teachers and staff, maintaining school libraries, providing middle school art and music programssupporting small class sizes, shall San Mateo-Foster City School District increase the expiring school parcel tax by \$96 for seven years, with annual coliving adjustments, exemptions for seniors and independent fiscal oversight?	uality and
SAN MATEO 3/2/2010 Burlingame Elementary Measure B Pass (2/3 requ To maintain quality education, restore and protect critical school programs, including math and science, reading and writing, books and classr materials, school library services, art and music, and to retain qualified teachers shall Burlingame Elementary School District renew its expiring educat parcel tax, <u>without increase</u> , of \$180 per parcel for ten years with no funds for administrators' salaries, all funds going to local elementary and mi schools, and an exemption for senior citizens?	room ation
SAN MATEO5/4/2010Menlo Park City ElementaryMeasure CPass (2/3 requTo protect the excellent schools serving the children of our community by maintaining small class sizes and high quality teachers in the face of deep sbudget cuts and growing local enrollment, shall the Menlo Park City School District levy a 7-year parcel tax of \$178 per year, adjusted annually for inflato be spent only on teachers and essential educational programs, with an exemption available to individuals age 65 and over?	state
SAN MATEO5/4/2010Portola Valley ElementaryMeasure DPass (2/3 requTo maintain academic excellence and limit the impact of substantial state budget cuts, shall the Portola Valley Elementary School District continuemphasis on science, math, reading and writing instruction; retain qualified and experienced teachers; minimize class size increases; and support artsmusic programs, by levying \$168 per parcel tax for four years with an exemption for seniors, mandatory annual audits, independent citizen oversighmoney for administrator salaries and all funds staying in Portola Valley for local schools?	ie its and

SAN MATEO 6/8/2010 Cabrillo Unified Measure E Pass (2/3 required) To continue student achievement in our local elementary, middle, and high schools; preserve strong academic programs including science, math, reading, and writing, keep schools open; retain qualified teachers and smaller class sizes; and maintain updated classroom computer technology; shall the Cabrillo Unified School District assess an annual education parcel tax of \$150 per parcel, for five years, with annual audits, citizen oversight, no funds for administrators' salaries, and all revenues staying in our local schools? SAN MATEO 6/8/2010 San Mateo Community College Measure G Pass (2/3 required) To provide College of San Mateo, Skyline College, and Canada College local funds the State cannot take away and ensure affordable quality education for students including training for careers in nursing, healthcare, technology, engineering, sciences, police, firefighting, maintaining core academics in reading, writing, math, preparing students for universities, and keeping libraries open, shall San Mateo County Community College District levy \$34 per parcel annually for four years and establish Citizens' Oversight, exempt seniors, and prohibit proceeds for administrators' salaries? 11/2/2010 Belmont-Redwood Shores Elementary Pass (55% required) SAN MATEO Measure I To continue quality education/prevent classroom overcrowding, shall Belmont-Redwood Shores School District repair/replace leaking roofs, provide additional classrooms for science, math, general instruction, construct, acquire, repair classrooms/facilities/squipment, meet current fire/safety codes, improve disabled access, upgrade technology, replace outdated electrical, plumbing, heating, ventilation, safety/security systems by issuing \$25,000,000 of bonds, qualifying for State matching funds, with citizens' oversight, no funds for administrator salaries/all funds staying local? SAN MATEO 11/2/2010 Belmont-Redwood Shores Elementary Pass (55% required) Measure N To continue quality education, shall Belmont Redwood Shores Elementary School District (SFID) repair/replace leaking roofs, construct, acquire, repair classrooms/facilities/sites/equipment, meet current fire/safety codes, improve disabled access, provide science classrooms/additional classrooms to prevent overcrowding, upgrade technology, replace outdated electrical, plumbing, heating, ventilation, and security systems by issuing \$35,000,000 in bonds at legal rates, gualifying for State matching funds, with citizens' oversight, no funds for administrators, and funds benefiting local schools? SAN MATEO 11/2/2010 Jefferson Union High Measure P Fail (2/3 required) To maintain and improve academic programs including reading, writing, science and math; fund computer technology/vocational training, and retain highly gualified teachers; shall Jefferson Union High School District levy \$96 per parcel annually for four years (as described in the voter pamphlet), so long as seniors are exempt, no money is used for administrators' salaries, independent citizens' committee oversight is required, and all funds are spent on neighborhood schools and cannot be taken by the State and used elsewhere? SAN MATEO 11/2/2010 San Mateo Union High Measure O Pass (55% required) To better prepare local students for college/21st century jobs, shall San Mateo Union High School District provide classrooms/labs for science, math, and job-training, update educational facilities to meet current safety codes, provide modern classroom technology/computers, support academic programs/teachers by eliminating debt, and repair, construct and acquire equipment, sites, schools/facilities, by issuing \$186,000,000 in bonds at legal rates, with citizen oversight, no money for administrators' salaries and all funds supporting only local schools? SAN MATEO 11/2/2010 South San Francisco Unified Measure J Pass (55% required) To provide safe, modern classrooms and educational support facilities by replacing deteriorated portable classrooms with permanent classrooms; repairing deteriorated roofs; providing disabled students access; upgrading science labs, libraries, technology and restrooms; enhancing safety, fire detection and security systems; improving energy efficiency; replacing outdated electrical, plumbing, and heating systems, shall South San Francisco Unified School District issue \$162,000,000 in bonds at legal interest rates, with citizen oversight, annual audits, no money for administrators' salaries, and all funds benefiting local schools? SANTA BARBARA 6/8/2010 Hope Elementary Measure L Pass (55% required) To improve the quality of education, shall Hope School District be authorized to acquire, construct, and improve facilities, increasing student access to computers and modern technology, providing comparable school libraries, and installing solar panels to qualify for over \$900,000 in savings and reimbursements and reduce operating costs, by issuing \$8,000,000 in bonds at legal interest rates, with an independent citizens' oversight committee, annual audits, and provided bonds are only issued with NO estimated increase in tax rate? SANTA BARBARA 11/2/2010 Santa Barbara Elementary Measure R Pass (55% required) To improve the guality of local education, shall the Santa Barbara Elementary School District provide adequate classrooms, science labs, technology, and libraries at all schools; repair/replace outdated electrical, plumbing, heating/ventilation, infrastructure systems and deteriorated portable classrooms; fix leaking roofs; and improve disabled student access by issuing \$35,000,000 in bonds at legal interest rates, with no money for administrator salaries and with oversight by a citizens' committee to ensure funds are spent only on local school improvements? SANTA BARBARA 11/2/2010 Santa Barbara Secondary/Santa Barbara High Measure Q Pass (55% required) To improve quality of local education, shall the Santa Barbara Secondary/High School District provide adequate classrooms, science labs, technology, and libraries; repair/replace outdated electrical, plumbing, heating/ventilation, infrastructure systems and deteriorated portable classrooms; fix leaking roofs; improve disabled student access; and improve educational academy and career technology facilities by issuing \$75,000,000 in bonds at legal interest rates, with no money for administrator salaries and with oversight by a citizens' committee ensuring funds are spent on local school improvements? SANTA CLARA 5/4/2010 Fremont Union High Measure B Pass (2/3 required) To provide, stable, local funds needed to protect teaching positions, and assure the Cupertino, Fremont, Homestead, Lynbrook, and Monte Vista High School District renew its existing, expiring parcel tax with a tax at the same annual rate of \$98 per parcel for six years commencing July 1, 2010, with all

funds benefiting local high schools, and offering an exemption to seniors and the disabled?

SANTA CLARA 5/4/2010 Lakeside Joint Elementary To protect quality education and small class sizes for all students in Lakeside Joint Schoo comprehensive science programs, updated classroom technology, and quality academic School District be authorized to implement an annual education parcel tax of \$311 for senior citizens, no funds for administrators' salaries, and every dollar spent on Lakeside str	ic programs for middle school students, shall the Lakeside Joint seven years, with citizen oversight, and exemption available for
SANTA CLARA 5/4/2010 Loma Prieta Joint Union To retain qualified and experienced teachers, keep schools safe and clean, maintain high continue a well-rounded education including Spanish, art, and other educational enrice maintain small class sizes, shall Loma Prieta Joint Union Elementary School District author with an exemption for seniors, no funds used for administrator's salaries, and every dollar	chment programs, maintain updated computer technology, and orize an annual school parcel tax of \$95 per parcel for four years,
SANTA CLARA 5/4/2010 Palo Alto Unified To preserve excellence in core academic programs, including reading, writing, math, and s controlled funding; minimize teacher layoffs and class size increases; continue teacher electives, including arts and music, shall Palo Alto Unified School District renew its exp exemption for seniors, annual two percent escalation adjustments, and independent oversi	r professional development; and help protect critical high school piring parcel tax for six years, increase the rate by \$96, with an
SANTA CLARA 5/4/2010 Union Elementary To support high academic achievement for local Union Elementary School District student science, retaining qualified teachers, keeping schools safe, providing classroom materia Union Elementary School District authorize an annual education parcel tax of \$96 per pa funds for administrator salaries; independent oversight and annual audits; and every dollar	als and technology and helping maintain small class sizes, shall arcel for 6 years, exempting seniors, and guaranteeing: no use of
SANTA CLARA 6/8/2010 Alum Rock Union Elementary To protect local schools from budget cuts, provide stable funding that cannot be taken a reading, math and science programs; attracting and retaining qualified teachers and sc small K-3 class sizes; shall Alum Rock Union Elementary School District increase its e adjustments for inflation, independent citizen oversight and no money for administrators' sa	chool counselors; keeping school libraries open; and maintaining expiring parcel tax by \$48.00 per parcel for 5 years, with annual
SANTA CLARA 6/8/2010 Campbell Union Elementary To provide safe, modern schools by repairing leaky roofs; providing disabled access; upgr- energy efficiency; replacing failing heating and cooling systems; upgrading computer lear facilities, shall Campbell Union Elementary School District issue \$150 million in bonds un with citizen oversight and independent audits, and using no funds for administrators' salari	rning technology; and constructing and equipping classrooms and nder a no-tax-rate-increase financing plan, at lawful interest rates,
SANTA CLARA 6/8/2010 Los Gatos Union Elementary To accommodate increasing student enrollment and continue modernizing elementary creating additional classrooms and school facilities to avoid overcrowding: providing sci aging portable classrooms and infrastructure; and improving student access to informa authorized to issue \$30.9 million in general obligation bonds subject to an annual audit and	ience labs; improving energy efficiency and fire safety; replacing ation technology; shall the Los Gatos Union School District be
SANTA CLARA 6/8/2010 Milpitas Unified Milpitas Unified School District high quality education and local control measure. To help stabilize local school funding; help maintain existing math, science, engineering, arts, mu reduction in classroom instruction days, shall the Milpitas Unified School District asses exemptions for senior citizens, no money for district office administrators, and citizen overs	usic, athletic programs and smaller class sizes; and help prevent ss an annual parcel tax of \$84 for 5 years, with annual audits,
SANTA CLARA 6/8/2010 Mountain View-Los Altos Union High Local High School Improvement Measure. Without increasing current tax rates, shall Mou and science labs to prevent student overcrowding, improve instructional technology to heating, ventilation, electrical and other systems, improve/add student safety systems, r issuing \$41,300,000 in bonds at legal interest rates, with all expenditures subject to indepen-	o support academic programs, lower energy costs by upgrading repair, construct and acquire school facilities and equipment, by
SANTA CLARA 6/8/2010 Mt. Pleasant Elementary Continue improving the quality of local elementary schools by protecting reading, math qualified teachers, including those for students with special needs and tutoring programs and reduce class size, shall Mount Pleasant Elementary School District levy an annual ec seniors, no funds for administrator's salaries, independent citizen oversight and all funds b	s, maintaining updated classroom materials/computer technology, ducation tax of \$95 per parcel for five years with an exemption for
SANTA CLARA 6/8/2010 Oak Grove Elementary Shall the Gann Appropriations Limit increase approved by the Oak Grove School District continue to expend funds generated by the existing special tax of \$68 per parcel for reme instructional supplies and equipment, installation of energy conservation equipment, an counseling, custodial and maintenance areas?	edial services, repair of school buildings and grounds, purchase of

SANTA CLARA 11/2/2010 Cambrian Elementary Measure L Fail (2/3 required) To maintain high academic achievement for local students by providing strong core and accelerated academic programs like reading, writing, science and math, retaining quality teachers and supporting smaller class sizes, improving access to computers, technology, and libraries, shall Cambrian Elementary School District authorize an education parcel tax of \$96 per year per parcel for six years, with citizen oversight, an exemption available for seniors, no funds used for administrators' salaries, and every dollar staying in our local schools? SANTA CLARA 11/2/2010 East Side Union High Measure I Fail (2/3 required) To retain and attract excellent teachers and support staff, increase student access to science, technology, math and core academic classes required for college admission and careers, keep guidance counselors, continue to fund art, music and athletics and keep our schools safe and secure, shall the East Side Union High School District be authorized to levy \$98 per parcel annually for six years with citizen oversight, an exemption for seniors, no money for administrator salaries, and guaranteed local control of funds? 11/2/2010 Foothill-De Anza Community College SANTA CLARA Measure E Fail (2/3 required) To protect Foothill College/De Anza College from State budget cuts, provide local funding that cannot be taken by the State, preserve affordable, guality education for students, including: Core academic classes including math, science and writing; Training for careers in healthcare, nursing, paramedics, technology, engineering and sciences; and Preparing students to transfer to 4-year universities, Shall Foothill - De Anza Community College District levy \$69 per parcel annually for six years with citizen oversight and no money for administrators' salaries? SANTA CLARA 11/2/2010 Franklin-McKinley Elementary Pass (55% required) Measure J To provide safe, modern neighborhood schools with updated computer technology, maximize energy efficiency to save money, improve student learning for local elementary school students by acquiring, upgrading, constructing, equipping classrooms, sites/facilities, science/computer labs, replacing aging roofs, plumbing, heating, ventilation/electrical systems, improving fire alarms, school security/earthquake safety, shall Franklin-McKinley School District issue \$50,000,000 of bonds, with independent oversight, annual audits, no money for administrators' salaries, and all funds staying local? SANTA CLARA 11/2/2010 Moreland Elementary Measure K Pass (55% required) Without increasing current tax rates and to continue providing high quality education for local students by upgrading science labs, updating computer learning technology, maximizing energy efficiency and water conservation to save money, acquiring, constructing, repairing, equipping classrooms /sites /facilities /equipment, upgrading fire and security systems, and improving disabled access, shall Moreland Elementary School District issue \$55,000,000 in bonds at legal rates, with citizen oversight, annual audits, no funds for administrators' salaries and all funds staying in local schools? 11/2/2010 San Jose-Evergreen Community College SANTA CLARA Measure G Pass (55% required) To better prepare San Jose City College/Evergreen College students for good paying jobs and transfer to four-year colleges, shall San Jose Evergreen Community College District upgrade, acquire, construct energy-efficient, technology-driven teaching classrooms, labs, sites, facilities equipment for health/ science, general education/ job-training, upgrade outdated electrical, plumbing, heating/ ventilation systems, by issuing \$268 million in bonds at legal rates, qualifying for matching funds, with citizen oversight, no money for administrator salaries, all funds staying local? SANTA CLARA 11/2/2010 Santa Clara Unified Measure H Pass (55% required) To upgrade school fire, safety and security systems, renovate and reopen closed schools, install solar panels to decrease energy costs and save money for classrooms, acquire sites for future schools and expand overcrowded schools; shall the Santa Clara Unified School District issue \$81.1 million in general obligation bonds, at interest rates within legal limits, subject to an annual audit and with an independent citizens' oversight committee? SANTA CRUZ 5/4/2010 Lakeside Joint Elementary Measure C Pass (2/3 required) To protect quality education and small class sizes for all students in Lakeside Joint School District, and provide qualified teachers with specialized, comprehensive science programs, updated classroom technology, and quality academic programs for middle school students, shall the Lakeside Joint School District be authorized to implement an annual education parcel tax of \$311 for seven years, with citizen oversight, an exemption available for senior citizens, no funds for administrators' salaries, and every dollar spent on Lakeside students? SANTA CRUZ 5/4/2010 Loma Prieta Joint Union Measure G Fail (2/3 required) To retain gualified and experienced teachers, keep schools safe and clean, maintain high guality academics, including reading, writing, math, and science, continue a well-rounded education including Spanish, art, and other educational enrichment programs, maintain updated computer technology, and maintain small class sizes, shall Loma Prieta Joint Union Elementary School District authorize an annual school parcel tax of \$95 per parcel for four years, with an exemption for seniors, no funds used for administrator's salaries, and every dollar staying in local schools? 11/2/2010 Aromas/San Juan Unified SANTA CRUZ Measure Z Pass (55% required) To improve the quality of public education, attract qualified teachers, provide up-to-date science labs/classrooms/technology without increasing current tax rates, shall Aromas San Juan Unified School District equip classrooms with effective heating and cooling systems, upgrade aging plumbing, lighting/electrical/acquire equipment, by issuing \$9,700,000 in bonds at legal interest rates, with mandatory audits, independent citizen oversight, no administrator salaries, and all money staying local? SHASTA 11/2/2010 Junction Elementary Measure C Fail (55% required) To improve the quality of education; improve student access to computers and modern technology; modernize outdated classrooms, restrooms and facilities; upgrade inadeguate plumbing, sewer and electrical systems; replace heating, ventilation and air conditioning systems; make health/safety improvements; and improve energy efficiency; shall the Junction Elementary School District issue \$3,100,000 of bonds at legal interest rates, have an independent citizens' oversight committee and have NO money used for administrative or teacher salaries or be taken by the state?

salaries?

SIERRA11/2/2010Sierra-Plumas Joint UnifiedMeasure CTo improve educational opportunities, increase safety and improve energy efficiency in our schools and qualify for StPlumas Joint Unified School District issue \$5 million in bonds, providing for a citizens' oversight committee, annual audiiand no money for administrators' salaries or school operating expenses, in order to renovate existing school buildings, upwindows, and furniture, with all money raised benefiting our local students?	ts, interest rates within legal limits,
SISKIYOU11/2/2010Scott Valley UnifiedMeasure ETo improve the quality of education; make health and safety improvements; repair leaky roofs; replace outdated plum energy efficiency; modernize 50-year-old and older classrooms, restrooms and school facilities; upgrade inadequate student access to computers and modern technology; shall the Scott Valley Unified School District issue \$5,900,000 of an independent citizens' oversight committee and NO money used for administrative or teacher salaries or be taken by the	e electrical systems; and improve bonds at legal interest rates, have
SOLANO11/2/2010Benicia UnifiedMeasure CTo minimize the loss of teaching positions, increases in class sizes, cuts in reading, math and other programs; and to classroom programs and student services, shall the Benicia Unified School District be authorized to levy an annual parce per parcel of commercial or industrial property, for 6 years with exemptions for seniors, and expenditures reviewed by a class	el tax of \$58 per residence and \$58
SOLANO 11/2/2010 Dixon Unified Measure D To acquire, construct, repair, and improve classrooms and support facilities, including career technical and vocational fa modern technology, provide utility and energy efficiency improvements, and purchase leased facilities to reduce operating classroom, shall the Dixon Unified School District be authorized to issue up to \$32,000,000 in bonds at legal interest ra Oversight Committee, annual audits, and no projected increase in overall tax rates?	g costs and put more money in the
SOLANO11/2/2010Travis UnifiedMeasure BTo minimize the loss of teaching positions, increases in class sizes, cuts in reading, math and other programs and to classroom programs and student services, shall the Travis Unified School District be authorized beginning July 1, 201\$250 per taxable parcel per year for 3 years with exemptions for seniors and all expenditures reviewed by a citizens' over	1 to levy a qualified special tax of
SONOMA 6/8/2010 Mark West Union Elementary Measure C In order to improve locals schools and classrooms by making health and safety improvements to campuses, upgrad ventilation and air conditioning systems, fixing leaking roofs, expanding student access to computers and technology, ai portables, shall Mark West Union School District be authorized to issue up to \$14,000,000 in bonds at lawful interest oversight, and no money for administrators' salaries?	nd removing or replacing outdated
SONOMA 11/2/2010 Bennett Valley Union Elementary Measure J To improve the quality of education, renovate classrooms and facilities, replace leaky roofs, improve energy efficiency make health and safety improvements, replace outdated heating, ventilation and air-conditioning systems, improve physic electrical/technology systems, shall Bennett Valley Union School District acquire, construct, repair, equip school facilities at legal interest rates, have an independent citizens' oversight committee and have No money used for administrative or t	sical education fields, and upgrade s by issuing \$10,600,000 of bonds
SONOMA 11/2/2010 Calistoga Joint Unified Measure A To renovate and improve Calistoga schools, improve school libraries, upgrade classrooms, modernize computer network install solar energy systems, replace aging roofs, old heating, electrical, plumbing, cooling and ventilation systems with Calistoga Joint Unified School District be authorized to issue \$42,000,000 in bonds, at legal interest rates, with no fund expenditures monitored by an independent Citizens' Oversight Committee?	energy efficient systems, shall the
SONOMA 11/2/2010 Cloverdale Unified Measure G To improve the quality of education, improve energy efficiency by installing solar panels; modernize outdated classroom increase student access to computers and modern technology throughout the District; and upgrade inadequate electr Unified School District issue \$17,000,000 of bonds at legal interest rates, have an independent citizens' oversight of administrator or teacher salaries?	rical systems; shall the Cloverdale
SONOMA11/2/2010Forestville Union ElementaryMeasure KTo improve the quality of education by making health and safety improvements, modernizing and renovating classro modernizing playgrounds, replacing 40-year-old dilapidated temporary portables, improving technology, upgrading c windows, shall the Forestville Union School District issue \$5,100,000 in bonds at interest rates within the legal limit, with committee, no bond money for administrator or teacher salaries and no bond money taken by the State?	computers and replacing outdated
SONOMA 11/2/2010 Piner-Olivet Union Elementary Measure L To provide funds to acquire, construct and improve classrooms and facilities, expand student access to computers and t energy and related improvements to better maintain schools and reduce annual operating costs, shall Piner-Olivet Unio issue up to \$20,000,000 in bonds at legal interest rates, with a Citizens' Oversight Committee and annual audits, and salaries?	on School District be authorized to

SONOMA11/2/2010Sonoma Valley UnifiedMeasure HPassTo improve student achievement, college/job preparation and help prevent budget cuts by making neighborhood schools energy efficient with energy efficient windows and water conservation improvements, allowing savings to improve classrooms; upgrading technology; and modern classrooms, career/technical education, libraries, and computer/science labs; shall Sonoma Valley Unified School District issue \$40,000,00 legal rates, under a no-tax-rate-increase financing plan, with annual audits, citizens' oversight and no money for administrators' salaries?	izing/equipping
SONOMA11/2/2010Twin Hills Union ElementaryMeasure MPassTo qualify for State matching grants; reduce annual school operating costs by installing solar energy improvements and eliminating Iportables and construct permanent libraries at Apple Blossom School and Twin Hills Middle School; and to construct a technology centstudent access to computers and technology, shall the Twin Hills Union School District be authorized to issue up to \$11,000,000 in bonds arates, with citizens' oversight and independent annual performance and financial audits?	ter and expand
SONOMA11/2/2010West Sonoma County Union HighMeasure IPassTo improve the quality of education, improve energy efficiency by installing solar panels; modernize outdated classrooms and facilities; re heating ventilation and air conditioning systems; upgrade inadequate electrical systems; and improve physical education fields and facilities community use; shall the West Sonoma County Union High School District issue \$23,800,000 of bonds at legal interest rates, have an independence oversight committee and use no money for administrator or teacher salaries or be taken by the state?Pass	for school and
STANISLAUS11/2/2010Hughson UnifiedMeasure HFailTo improve the quality of education, modernize and renovate the high school, improve energy efficiency to reduce operating costs, build a s at the high school, upgrade technology and inadequate electrical systems, and improve and expand physical education fields and faci Hughson Unified School District issue \$21,000,000 of bonds at legal interest rates, have an independent citizens' oversight committee and N for administrative or teacher salaries or be taken by the state?Fail	ilities, shall the
STANISLAUS 11/2/2010 Waterford Elementary Measure I Fail To improve the quality of education; construct a career technical education building for shop, science, and technology classes; upgrade ou ventilation and air conditioning systems; improve technology and inadequate electrical systems; modernize outdated classrooms and school improve energy efficiency; shall the Waterford Unified School District issue \$11,000,000 of bonds at legal interest rates, have an indepen- oversight committee and have NO money used for administrative or teacher salaries or be taken by the state?	ol facilities; and
TULARE6/8/2010Corcoran Joint UnifiedMeasure QFailTo improve the quality of education, modernize, upgrade and repair classrooms and school facilities in the District; improve energy et health/safety improvements; construct new classrooms and restrooms; and renovate plumbing and sewer systems; shall Corcoran Joint District acquire, construct, repair, and equip school facilities by issuing \$24,700,000 of bonds at legal interest rates, have an independent cities committee and have NO money used for administrative or teach salaries or be taken by the State?Fail	Unified School
TULARE6/8/2010Cutler-Orosi Joint UnifiedMeasure PFaTo develop a recreation department within the Cutler-Orosi area to promote youth activities including sports, and other experiences that people into active, responsible citizens, shall Cutler-Orosi Joint Unified School District levy a tax of \$97.00 per parcel annually, with annual adjustments, so long as the Cutler-Orosi School Board oversees the program?Fa	
TULARE11/2/2010Cutler-Orosi Joint UnifiedMeasure TFaTo improve the quality of education, construct, modernize and renovate outdated classrooms, restrooms, and other school facilities; make her improvements; update sports facilities; improve student access to computers and modern technology; improvement to kitchen facilities; a local gymnasium for school and community use; shall the Cutler-Orosi Joint Unified School District issue \$15,000,000 in bonds, within legar requiring a citizens' oversight committee, annual financial audits, and no money for administrative salaries?	and construct a
TULARE11/2/2010Cutler-Orosi Joint UnifiedMeasure UFaTo develop a recreation department within the Cutler-Orosi area to promote youth activities including sports, and other experiences that people into active, responsible citizens, shall Cutler-Orosi Joint Unified School District levy a tax of \$89.00 per parcel annually, with annual adjustments, so long as the Cutler-Orosi School Board oversees the program?Fa	
TULARE11/2/2010Three Rivers UnionMeasure VTo provide quality educational programs for the students at Three Rivers School, the District shall levy a tax of \$56.00 per parcel annually, for years, with annual cost of living adjustments, so long as the Three Rivers Elementary School Board oversees the program and uses all proc support single grade classrooms; maintain the status of a single school district; support band/music, art, sports programs; and provide education	eeds to directly
TUOLUMNE11/2/2010Sonora ElementaryMeasure HPassTo improve the quality of education; make health and safety improvements; increase student access to computers and mode replace/upgrade inadequate electrical, fire alarm, and plumbing systems; modernize classrooms, restrooms, and school facilities including qualify to receive up to \$3,800,000 in state matching funds, shall Sonora Elementary School District issue \$7,800,000 of bonds at legal inter an independent citizens; oversight committee and have NO money for administrative or teacher salaries?	the library; and

TUOLUMNE11/2/2010Summerville Union HighMeasure GFail (55% required)To improve the quality of education; modernize classrooms and school facilities, including handicapped accessibility improvements; upgrade technology;
improve energy efficiency; make health and safety improvements; and improve athletic facilities for school and community use; shall the Summerville Union
High School District acquire, construct, repair, and equip school facilities by issuing \$8,000,000 of bonds at legal interest rates, have an independent
citizens' oversight committee and have No money used for administrative or teacher salaries or be taken by the state?

VENTURA 11/2/2010 Ventura Unified

Measure H

Fail (2/3 required)

To maintain/improve academic programs including reading, writing, science and math; fund computer technology, music and arts; retain highly qualified teachers and minimize class-size increases; shall Ventura USD raise \$4.5 million per year for four years through a parcel tax at a rate described in the voter pamphlet, provided there is independent citizens' oversight, senior exemptions, and all funds are spent on neighborhood schools and cannot be taken by the State and used elsewhere?

TABLE 1.3 SUMMARY OF	ELECTION OUTCOMES FOR SCHOOL	DISTRICT BALLOT MEASURES BY]	Type [*] of Measure and County, 2010

	TAX	Taxes Bonds		Initiative		Recall		Ordinance		ALL SCHOOL MEASURES			
	Pass	Fail	Pass	Fail	Pass	Fail	Pass	Fail	Pass	Fail	Pass	Fail	Τοτα
Alameda	2	2	4	0					1	0	7	2	9
Contra Costa	1	2	4	1							5	3	8
Fresno	0	2	2	2					1	0	3	4	7
Glenn			0	1							0	1	1
Humboldt			4	0							4	0	4
Imperial			1	1							1	1	2
Inyo			1	0							1	0	1
Kern			1	0			0	3			1	3	4
Kings			0	1							0	1	1
Los Angeles	0	4	4	3							4	7	11
Marin			1	0							1	0	1
Mendocino			3	0							3	0	3
Monterey			4	0							4	0	4
Napa			2	0							2	0	2
Orange			3	0	0	1	2	0	1	0	6	1	7
Placer	0	1	0	1							0	2	2
Plumas			0	1							0	1	1
Riverside			0	1							0	1	1
Sacramento			0	1							0	1	1
San Benito			2	0							2	0	2
San Bernardino			1	2							1	2	3
San Diego	0	2	4	0							4	2	6
San Francisco	1	0									1	0	1
San Joaquin		-	1	0			1	0	1	0	3	0	3
San Luis Obispo			1	0							1	0	1
San Mateo	6	1	4	0							10	1	11
Santa Barbara			3	0							3	0	3
Santa Clara	8	4	7	0							15	4	19
Santa Cruz	1	1	1	0							2	1	3
Shasta			0	1							0	1	1
Sierra			0	1							0	1	1
Siskiyou			0	1							0	1	1
Solano	0	2	0	1							0	3	3
Sonoma		-	9	0							9	0	9
Stanislaus			0	2							0	2	2
Sutter				-			1	0			1	0	1
Tulare	1	2	0	2			1	0			1	4	5
Tuolumne		2	1	1							1	1	2
Ventura	0	1		'							0	1	1
All Counties	20	24	68	24	0	1	4	3	4	0	96	52	148

* Since the topic of all school district measures is Education, a table for school district measures by topic is not included.

PART 2 VOTE TOTALS FOR SCHOOL DISTRICT OFFICE CANDIDATES

County	Date	School District	DIS- TRICT/ SEAT	Term of Office	Candidate's Last Name	Candidate's First Name	Candidate's Ballot Designation	IN- CUM- BENT	NUMBER OF CAN- DIDATES	VOTES FOR CAN- DIDATE	Total Votes Cast ¹	Per- cent of Vote	Elec- ted ²
ALAMEDA	6/8/2010	Alameda County Office of Education	1	Full	Rivera	Joaquin	Teacher	No	2	23,454	32,133	73.0%	Yes
					Corrin	Lois	Educator	No	2	8,504	32,133	26.5%	No
		Lammersfield Joint Unified ^P		Full	Pombo	David A.	Farmer/Rancher/Realtor	No	8	36	113	31.9%	Yes
					Balzarini	Matthew D.	MHCSD Director/Police Officer	No	8	21	113	18.6%	Yes
					Fobert	Ben	Vice Principal/Teacher	No	8	15	113	13.3%	Yes
					Vergara	Micaela	Teacher	No	8	12	113	10.6%	Yes
					Hiramoto	James F.	Director/School Psychologist	No	8	10	113	8.8%	Yes
					Nielson	Shane C.	Paralegal	No	8	8	113	7.1%	No
					Johnson	Jacob "Jake"	Business Marketing Manager	No	8	6	113	5.3%	No
	11/2/2010				Khanna	Atul	Physician/Board Member	No	8	5	113	4.4%	No
	11/2/2010	Alameda City Unified		Full	Sherratt	Marjorie "Margie"	Retired Educator/Administrator	No	6	14,261	38,505	37.0%	Yes
					McMahon	Mike	Trustee, Alameda USD	Yes	6	8,921	38,505	23.2%	Yes
					Pruitt	James	Director/Labor Relations	No	6	5,070	38,505	13.2%	No
					Pollard	Clay	Parent/Business Owner	No	6	4,420	38,505	11.5%	No
					Palmer	Sheri	Parent/Local Businessperson	No	6	3,196	38,505	8.3%	No
					Wrobel	Rand	Management Software Consultant	No	6	2,503	38,505	6.5%	No
		Berkeley Unified		Full	Wilson	Leah	Juvenile Law Advocate	No	6	21,445	85,075	25.2%	Yes
					Daniels	Josh	School Finance Attorney	No	6	19,091	85,075	22.4%	Yes
					Hemphill	Karen	Incumbent	Yes	6	19,021	85,075	22.4%	Yes
					Holcomb	Julie	Printer/Business Owner	No	6	12,697	85,075	14.9%	No
					Myrick	Priscilla	Community Volunteer	No	6	8,872	85,075	10.4%	No
					Harrison	Norma J.F.	Community Volunteer	No	6	3,674	85,075	4.3%	No
		Fremont Unified		Full	York	Lara	Fremont USD Board Trustee	Yes	3	28,722	64,706	44.4%	Yes
					Sweeney	Larry	Incumbent	Yes	3	21,661	64,706	33.5%	Yes
					Rodriguez	Diana	Procurement Specialist	No	3	14,006	64,706	21.6%	No
					Brunner	Lisa G.	Parent	No	5	11,217	42,617	26.3%	Yes
					McGee	William L.	Teacher	No	5	10,527	42,617	24.7%	Yes
					Bock	Audie	Teacher/Scholarship Director	No	5	8,231	42,617	19.3%	No
					Sims	Sheila	Retired Teacher	Yes	5	7,312	42,617	17.2%	No
					Lafferty	E. Sue	Retired Teacher	No	5	5,119	42,617	12.0%	No
		Hayward Unified		Short	Armas	Jesus	Appointed School Board Member	No	3	12,102	27,524	44.0%	Yes
					Walker	Annette	College Administrator	No	3	11,503	27,524	41.8%	No
					Fitzpatrick	Lawrence M.	Security Officer	No	3	3,738	27,524	13.6%	No

¹Write-in candidate votes, when reported by the county, have been included in the total votes cast. For these contests, the sum of the candidate votes is less than the total votes cast.

² All candidate information is reported separately by county, except for multi-county school districts where the elected outcome reflects the multi-county result.

^PProposed school district.

ALAMEDA	Date	SCHOOL DISTRICT	TRICT/ SEAT	TERM OF OFFICE	Candidate's Last Name	Candidate's First Name	Candidate's Ballot Designation	CUM- BENT	OF CAN- DIDATES	FOR CAN- DIDATE	Votes Cast ¹	CENT OF VOTE	Elec- ted ²
(t ¹	11/2/2010	Livermore Valley Joint Unified ³		Full	White	Anne E.	Incumbent	Yes	4	14,524	55,730	26.1%	Yes
(continued)					Runyon	Kate	Incumbent	Yes	4	14,485	55,730	26.0%	Yes
					Dunlop	William	Incumbent	Yes	4	13,630	55,730	24.5%	Yes
					McLaughlin	Thomas	Retired Teacher	No	4	12,858	55,730	23.1%	No
		New Haven Unified		Full	Canlas	Linda	Educator/School Principal	No	4	8,277	24,588	33.7%	Yes
					Cheema	Sarabjit Kaur	Engineer/Teacher/Parent	No	4	6,060	24,588	24.6%	Yes
					Estes	Gwen	Incumbent	Yes	4	5,674	24,588	23.1%	No
					Abanico	Jerico	Youth Counselor/Organizer	No	4	4,490	24,588	18.3%	No
		Newark Unified		Full	Thomas	Nancy	Governing Brd Mbr, Newark USD	Yes	3	5,427	13,546	40.1%	Yes
					Mensinger	Charlie	Brd Mbr, Newark USD	Yes	3	4,400	13,546	32.5%	Yes
					Stadler	Gary	Husband/Parent	No	3	3,653	13,546	27.0%	No
		Oakland Unified ^{RCV}	2	Full	Kakishiba	David	School Board Member	Yes	1	9,833	10,062	97.7%	Yes
			4	Full	Yee	Gary D.	School Board Director District 4	Yes	2	13,017	18,962	68.6%	Yes
					Visnick	Benjamin	Teacher/Parent	No	2	5,791	18,962	30.5%	No
			6	Full	Dobbins	Christopher	Incumbent	Yes	1	9,832	10,087	97.5%	Yes
		Ohlone Community College	2	Full	Yee	Garrett	Trustee, Ohlone CCD	Yes	3	36,941	79,905	46.2%	Yes
					Giovannini-Hill	Jan	University Financial Analyst	No	3	27,437	79,905	34.3%	Yes
					Shah	Ishan M.	Community College Student	No	3	15,215	79,905	19.0%	No
		Peralta Community College	3	Full	Handy	Linda L.	Incumbent	Yes	2	5,613	10,427	53.8%	Yes
					Tell	Monica	Public Relations Specialist	No	2	4,646	10,427	44.6%	No
			5	Full	Riley	William "Bill"	Incumbent	Yes	2	16,434	24,039	68.4%	Yes
					Mattox	William J.	Human Resources Consultant	No	2	7,349	24,039	30.6%	No
		Pleasanton Unified		Full	Bowser	Jeff	Businessman/Educator/Parent	No	3	14,149	35,188	40.2%	Yes
					Laursen	Joan	Parent/Community Volunteer	No	3	13,666	35,188	38.8%	Yes
					Pidert	Sandy	Professor	No	3	7,283	35,188	20.7%	No
		San Joaquin Delta Community College ⁴	7	Full	Turner	Lisa	Local Business Owner	No	2	36	57	63.2%	Yes
					Wentworth	Frederick	Retired County Superintendent	No	2	20	57	35.1%	No
		San Leandro Unified	2	Full	James	Lance	Teacher	No	2	8,244	14,428	57.1%	Yes
					Wang	Victoria	Educator	No	2	6,056	14,428	42.0%	No
			4	Full	Katz	Mike	Incumbent	Yes	2	8,432	14,525	58.1%	Yes

Latrina

Parent

No

2

5,963

14,525

41.1% No

Dumas

TABLE 2.1 VOTE TOTALS FOR SCHOOL DISTRICT BOARD CANDIDATES BY COUNTY AND ELECTION DATE, 2010

³Multi-county school district. Results for Contra Costa county reported separately.

RCVRank choice voting election. The elected outcome reflects the result of the rank choice process.

⁴Multi-county school district. Results for Calaveras, Sacramento, San Joaquin, and Solano counties reported separately.

County	Date	School District	DIS- TRICT/ SEAT	Term of Office	Candidate's Last Name	Candidate's First Name	Candidate's Ballot Designation	IN- CUM- BENT	NUMBER OF CAN- DIDATES	VOTES FOR CAN- DIDATE	Total Votes Cast ¹	Per- cent of Vote	Elec- ted ²
ALAMEDA	11/2/2010	San Lorenzo Unified		Full	Polvorosa	Isabel	San Lorenzo School Board Member	Yes	6	5,539	23,338	23.7%	Yes
(continued)					Randall	Helen T.	Incumbent	Yes	6	4,334	23,338	18.6%	Yes
					Olivera	Rebecca	Office Manager/Parent	No	6	3,933	23,338	16.9%	No
					Schneider	Elliot	Retired Educator/Parent	No	6	3,715	23,338	15.9%	No
					Blom	Stacy Santos	Parent	No	6	3,602	23,338	15.4%	No
					Judson	Gene W.	Higher-Education Consultant	No	6	2,104	23,338	9.0%	No
		Sunol Glen Unified		Full	Everett	Diane E.	Retired School Superintendent	No	4	305	978	31.2%	Yes
					Beemiller	Gerry	Retired Executive	No	4	302	978	30.9%	Yes
					Ball	Don	Appointed Incumbent	No	4	191	978	19.5%	No
					Van Dyke	Guin	Gov Brd Mbr, Sunol Glen USD	Yes	4	177	978	18.1%	No
ALPINE	11/2/2010	Alpine County Unified	А	Full	Bell	Walter	Incumbent	Yes	2	310	620	50.0%	Yes
					Holdridge	Tony B.	Incumbent	Yes	2	310	620	50.0%	Yes
			В	Full	Caldera	Beverly	Incumbent	Yes	1	33	33	100.0%	Yes
AMADOR		No School District Contests											
BUTTE	6/8/2010	Butte County Office of Education	2	Full	Walsh	Mike	Business Owner	No	3	6,738	15,900	42.4%	Yes
		2			Vassar	Betty	Incumbent	No	3	5,151	15,900	32.4%	No
					Hironimus	Bessie R.	Incumbent	Yes	3	3,909	15,900	24.6%	No
	11/2/2010	Briggs Unified		Full	Slusser	Dennis G.	Law Enforcement Officer	No	6	593	2,599	22.8%	Yes
					Sheppard	Kathryn B.	Incumbent	Yes	6	519	2,599	20.0%	Yes
					Lattemore	Terry	Retired	No	6	497	2,599	19.1%	Yes
					Felkins	Michael	Incumbent	Yes	6	376	2,599	14.5%	No
					Callaway	William	No Ballot Designation	No	6	350	2,599	13.5%	No
					Ackerman	Casey B.	Health Care Provider	No	6	260	2,599	10.0%	No
		Butte Community College	5	Full	McLaughlin	Thomas	Incumbent	Yes	2	31,005	57,280	54.1%	Yes
					Clifford	Christopher	Parent	No	2	26,057	57,280	45.5%	No
		Chico Unified		Full	Thompson	Andrea Lerner	Educator	Yes	7	18,832	77,921	24.2%	Yes
					Robinson	Eileen	Retired Educator	No	7	17,676	77,921	22.7%	Yes
					Kaiser	Kathleen E.	Incumbent	Yes	7	11,670	77,921	15.0%	Yes
					Worthington	Sean H.	Computer Science Instructor	No	7	8,899	77,921	11.4%	No
					Lyon	Erik C.	Marriage Family Therapist	No	7	8,443	77,921	10.8%	No
					Stefanides	Dean V.	Hospitality Manager/Parent	No	7	6,448	77,921	8.3%	No
					Sherman	Ron	Retired	No	7	5,719	77,921	7.3%	No

County	Date	School District	Dis- trict/ Seat	Term of Office	Candidate's Last Name	Candidate's First Name	Candidate's Ballot Designation	IN- CUM- BENT	NUMBER OF CAN- DIDATES	VOTES FOR CAN- DIDATE	Total Votes Cast ¹	Per- cent of Vote	Ele Ted
BUTTE	11/2/2010	Durham Unified		Full	Kermen	Robert J.	Educator	No	4	1,146	3,278	35.0%	Ye
continued)					Smith	Lance R.	Businessman	No	4	1,020	3,278	31.1%	Ye
					Cabral	Chuck	Processing Plant Manager	No	4	592	3,278	18.1%	No
					O'Donnell	Lisa Creamer	Mediator/Businessowner/Parent	No	4	514	3,278	15.7%	N
		Gridley Unified	2	Full	Harp	Richard	Incumbent	Yes	3	1,550	4,030	38.5%	Ye
					Anthony	Stacy	Teacher/Parent	No	3	1,503	4,030	37.3%	Ye
					Aujla	Ravinder "Ravie"	Business Owner	No	3	966	4,030	24.0%	No
		Oroville City Elementary		Full	Harmon	Bruce	Parent	Yes	4	4,614	12,131	38.0%	Ye
					Garrahy	Mary Ellen	Education Program Specialist	No	4	4,051	12,131	33.4%	Y
					Garcia	Cole	Financial Advisor	No	4	1,997	12,131	16.5%	Ν
					Gage	Virgle N.	Retired Electronics Consultant	No	4	1,449	12,131	11.9%	Ν
		Oroville Union High		Full	Phillips	Don	Middle School Principal	No	7	5,589	33,245	16.8%	Y
					Bruce	Dave	Incumbent	Yes	7	5,144	33,245	15.5%	Y
					Sudicky	Martin	Parent	No	7	5,035	33,245	15.1%	Y
					Harris	Brenda Louise	Incumbent	No	7	4,960	33,245	14.9%	Ν
					Nore	Jimmy	Business Owner/Teacher	No	7	4,623	33,245	13.9%	Ν
					Frazier	Thomas L.	Business Owner	No	7	4,455	33,245	13.4%	Ν
					Boyer	Lloyd	Maintenance Technician	No	7	3,359	33,245	10.1%	Ν
		Paradise Unified		Full	Greer	Michael	Special Education Teacher	Yes	6	5,588	24,908	22.4%	Y
					Peters	Judith	Parent	No	6	5,036	24,908	20.2%	Y
					Zuccolillo	Rachelle L.	Small Business Owner	No	6	4,777	24,908	19.2%	Ν
					Tuchinsky	Evan	Writer/Editor/Businessowner	No	6	4,211	24,908	16.9%	Ν
					Stankis	Glenn A.	Retired Professional Engineer	No	6	2,738	24,908	11.0%	Ν
					Dunivan-Elder	Barbara	Parent/Retired	No	6	2,498	24,908	10.0%	Ν

Darlene F.

Pang

Heather

Mark W.

Francisco

Stephen

Charles W.

Frederick

Jim

Lisa

Retired Paraeducator

University Professor

Retired County Treasurer

Retired Systems Analyst

Retired County Superintendent

Local Business Owner

Parent

Incumbent

Incumbent

IT Specialist

No

No

Yes

Yes

No

No

No

No

No

No

4

4

4

4

4

4

4

4

2

2

1,542

1,166

1,112

1,038

70

58

26

17

4,879

2,979

4,877

4,877

4,877

4,877

171

171

171

171

7,907

7,907

31.6%

23.9%

22.8%

21.3%

40.9%

33.9%

15.2%

9.9%

61.7%

37.7% No

Yes

Yes

Yes

No

Yes

No

No

No

Yes

Full

Full

Full

1

7

Fultz

Xiong

Walker

Walker

Reveles

Kennedy

Spenser

Turner

Schumacher

Wentworth

⁵Multi-county school district. Results for Colusa, Placer, Sutter, Yolo, and Yuba counties are reported separately.

Thermalito Union Elementary

Yuba Community College⁵

⁶Multi-county school district. Results for Alameda, Sacramento, San Joaquin, and Solano counties are reported separately.

San Joaquin Delta Community College⁶

CALAVERAS

11/2/2010

			DIS- TRICT/	TERM OF	CANDIDATE'S	CANDIDATE'S	Candidate's	IN- CUM-	NUMBER OF CAN-	VOTES FOR CAN-	Total Votes	Per- Cent	Elec-
County	DATE	SCHOOL DISTRICT	SEAT	OFFICE	LAST NAME	FIRST NAME	BALLOT DESIGNATION	BENT		DIDATE	CAST ¹	OF VOTE	TED ²
CALAVERAS	11/2/2010	Vallecito Union Elementary		Full	Emerson	Ralph	Incumbent	Yes	4	2,730	9,403	29.0%	Yes
(continued)					Bray	Jill	Incumbent	Yes	4	2,494	9,403	26.5%	Yes
					Milward	Michael	Incumbent	Yes	4	2,207	9,403	23.5%	Yes
					Gordon	Carol A.	Retired Teacher	No	4	1,893	9,403	20.1%	No
		Yosemite Community College7	1	Full	Martin	Lynn C.	Retired Educator	No	4	2,018	6,696	30.1%	Yes
					York	Richard "Duke"	Registered Civil Engineer	No	4	1,857	6,696	27.7%	No
					Morgan	Ted	Retired Principal	No	4	1,714	6,696	25.6%	No
					Lott	Carolyn	Public Policy Facilitator	No	4	1,063	6,696	15.9%	No
COLUSA	11/2/2010	Glenn County Office of EdPrinceton ⁸		Full	Perez	Kathy	Appointed Incumbent	No	2	83	138	60.1%	Yes
					Watson	Tim	Construction Superintendent/Parent	No	2	54	138	39.1%	No
		Maxwell Unified		Full	Mathis	D.J.	Rancher	No	5	384	1,413	27.2%	Yes
					Reed	Janice	Office Administrator	No	5	324	1,413	22.9%	Yes
					Reed J. Perry B	Brett	Incumbent	Yes	5	283	1,413	20.0%	Yes
					Davis	Lane	Incumbent	Yes	5	234	1,413	16.6%	No
					Vierra	John Allen	Incumbent	Yes	5	187	1,413	13.2%	No
		Stony Creek Joint Unified-Elk Creek9		Full	Haylor	Adrienne C.	Educator/Clerk/Registrar	No	3	42	96	43.8%	Yes
					Hoggatt	Junior R.	Retired	No	3	34	96	35.4%	No
					Wirth	Bob	Retired	No	3	19	96	19.8%	No
		Stony Creek Joint Unified–Stonyford ¹⁰		Full	Burrows	Germaine	Incumbent	Yes	2	53	105	50.5%	Yes
					Huttman, Jr.	John B.	Group Counselor	No	2	51	105	48.6%	No
		Williams Unified		Full	Armstrong	Andi	Incumbent	Yes	4	439	1,465	30.0%	Yes
					Parsons	Marcy	Self-Employed/Mom	No	4	423	1,465	28.9%	Yes
					Ordaz	Monica	Businesswoman	No	4	372	1,465	25.4%	No
					Povlsen	Don	Incumbent	Yes	4	224	1,465	15.3%	No
		Yuba Community College11	3	Full	Sandy	Gary	University Administrator	No	2	1,343	2,664	50.4%	Yes
					Fowler	Kandice Richardson	Nonprofit Advocate/Parent	No	2	1,311	2,664	49.2%	No

⁷Multi-county school district. Results for San Joaquin, Stanislaus, and Tuolumne counties are reported separately.

⁸Multi-county school district. Results for Glenn county are reported separately.

⁹Multi-county school district. Results for Glenn county are reported separately.

¹⁰Multi-county school district. Results for Glenn county are reported separately.

¹¹Multi-county school district. Results for Butte, Placer, Sutter, Yolo, and Yuba counties are reported separately.

County	Date	School District		Ferm of Office	Candidate's Last Name	Candidate's First Name	Candidate's Ballot Designation	IN- CUM- BENT	NUMBER OF CAN- DIDATES	VOTES FOR CAN- DIDATE	Total Votes Cast ¹	Per- cent of Vote	Elec- ted ²
CONTRA COSTA	11/2/2010	Antioch Unified		Full	Hack	Gary	Educator	No	8	6,853	37,522	18.3%	Yes
					Motts	Joy	Parent Education Advocate	No	8	6,525	37,522	17.4%	Yes
					Yeager	John "Jack"	Educator	No	8	6,273	37,522	16.7%	No
					Shaw	Teri Lynn	Incumbent	Yes	8	4,733	37,522	12.6%	No
					Vinson	Debra	Mental Health Professional	No	8	4,011	37,522	10.7%	No
					Pfeiffer	David W.	Businessman	No	8	3,487	37,522	9.3%	No
					Luevano	Angel G.	Substitute Teacher	No	8	2,799	37,522	7.5%	No
					Manuel	Vincent	County Redevelopment Manager	No	8	2,688	37,522	7.2%	No
		Brentwood Union Elementary		Full	Geddes	Emil J.	Current Board Member	Yes	5	7,908	32,008	24.7%	Yes
					Benz	Tobi Laird	Incumbent	Yes	5	6,402	32,008	20.0%	Yes
					Partida	Heather Diane	Executive Assistant/Mother	No	5	6,105	32,008	19.1%	Yes
					Frank	Allan P.	Physician/Businessman	No	5	5,938	32,008	18.6%	No
					Hilburn	Lawrence	Incumbent	Yes	5	5,575	32,008	17.4%	No
		Bryon Union Elementary		Full	Sugimoto	Jeffry	Financial Advisor	No	5	2,548	9,224	27.6%	Yes
					Sprenkel	Jill	Incumbent	Yes	5	2,190	9,224	23.7%	Yes
					Landro	Elaine T.	Appointed Incumbent	No	5	1,961	9,224	21.3%	Yes
					Craig	John	Shop Manager	No	5	1,321	9,224	14.3%	No
				Full Full Full	Steinberger	Gary L.	Landscape Water Manager	No	5	1,180	9,224	12.8%	No
		Contra Costa Community College	3	Full	Grilli	Sheila A.	Contra Costa Com Clg Brd Mbr	Yes	3	20,727	45,092	46.0%	Yes
					Enholm	Greg	High School Teacher	No	3	15,821	45,092	35.1%	No
					Centeno	Evelyn Javier	Educator Consultant	No	3	8,287	45,092	18.4%	No
			4	Full	Nejedly	John T.	Contra Costa CCD Gov Brd Mbr	Yes	2	47,443	78,458	60.5%	Yes
					Tully	Denise	English/History Teacher	No	2	30,760	78,458	39.2%	No
		Contra Costa County Office of Education	2	Full	Elster	Ellen M.	Retired Educator	No	2	31,728	54,571	58.1%	Yes
					Foster	Michele Lynn	Appointed Incumbent	No	2	22,463	54,571	41.2%	No
			4	Full	Asadoorian	Richard	Retired School Administrator	No	2	34,328	63,294	54.2%	Yes
					Ruley	Glenn A.	Incumbent	Yes	2	28,619	63,294	45.2%	No
			5	Full	Ruehlig	Cynthia Teves	Nonprofit Administrator	No	2	29,055	47,923	60.6%	Yes
					Borsuk	Daniel L.	Incumbent	Yes	2	18,577	47,923	38.8%	No
		Lafayette Elementary		Full	Gerringer	Teresa	Board Member, Lafayette SD	Yes	5	8,255	25,842	31.9%	
		· · · · · · · · · · · · · · · · · · ·			Kapoor	Art	Incumbent	Yes	5	7,469	25,842		Yes
					Gerson	David R.	Retired Tax Attorney	No	5	3,985	25,842		Yes
					Parker	Berch	No Ballot Designation	No	5	3,201	25,842	12.6% 10.7% 9.3% 7.5% 7.2% 24.7% 20.0% 19.1% 18.6% 17.4% 27.6% 23.7% 21.3% 14.3% 12.8% 46.0% 35.1% 18.4% 60.5% 39.2% 58.1% 41.2% 58.1% 45.2% 60.6% 38.8%	No
					Soun	Saveth	Teacher	No	5	2,845	25,842		

County	Date	School District	Dis- trict/ Term of Seat Office	Candidate's Last Name	Candidate's First Name	Candidate's Ballot Designation	IN- CUM- BENT	NUMBER OF CAN- DIDATES	VOTES FOR CAN- DIDATE	Total Votes Cast ¹	Per- cent of Vote	Elec- ted ²
CONTRA COSTA	11/2/2010	Liberty Union High	Full	Ghiggeri	Roy J.	Retired Educator/Farmer	No	5	16,429	56,940	28.9%	Yes
(continued)		, ,		Byer	Joanne	Incumbent	Yes	5	12,812	56,940	22.5%	Yes
				Spears	Daron	Businessman, Farmer, Rancher	No	5	10,723	56,940	18.8%	Yes
				White	Steven J.	Project Manager	No	5	8,889	56,940	15.6%	No
				Pena-Mendrek	Yolanda C.	Incumbent	Yes	5	7,897	56,940	13.9%	No
		Livermore Valley Joint Unified ¹²	Full	Dunlop	William	Incumbent	Yes	4	64	229	27.9%	Yes
		,		Runyon	Kate	Incumbent	Yes	4	56	229	24.5%	Yes
				White	Anne E.	Incumbent	Yes	4	54	229	23.6%	Yes
				McLaughlin	Thomas	Retired Teacher	No	4	51	229	22.3%	No
		Martinez Unified	Full	Horack	Roberta "Bobbi"	Educator	No	4	5,324	14,982	35.5%	Yes
				Gordon	Vicki	MUSD Governing Board Member	Yes	4	5,062	14,982	33.8%	Yes
				Siguenza	Deidre	Attorney	No	4	2,985	14,982	19.9%	No
				Betti	Dena M.	Real Estate Appraiser	No	4	1,542	14,982	10.3%	No
		Mt. Diablo Unified	Full	Hansen	Cheryl J.	Educator	No	7	30,000	160,758	18.7%	Yes
				Мауо	Linda K.	Incumbent	Yes	7	29,850	160,758	18.6%	Yes
				Dennler	Lynne B.	Retired Teacher	No	7	26,688	160,758	16.6%	Yes
				Lawrence	Brian T.	Technology Executive	No	7	25,320	160,758	15.8%	No
				Adams	Jeffrey L.	Attorney	No	7	24,244	160,758	15.1%	No
				Larkin	Roy A.	Retired CFO	No	7	16,975	160,758	10.6%	No
				Trezise	Jan	Retired Bank Appraiser	No	7	7,197	160,758	4.5%	No
		Orinda Union Elementary	Full	Rossiter	Julie	Parent/Community Volunteer	No	5	4,343	19,286	22.5%	Yes
				Severson	Christopher C.	Emergency Medicine Physician	No	5	4,034	19,286	20.9%	Yes
				Krumholz	Tyson	Contractor/Civil Engineer	No	5	3,855	19,286	20.0%	Yes
				Vanvoorhis-Gilbert	Rebecca "Bekki"	Mother/School Volunteer	No	5	3,696	19,286	19.2%	No
				Butler	Sarah Genn	Parent/Community Volunteer	No	5	3,328	19,286	17.3%	No
		Pittsburg Unified	Full	Wong	William	Retired Educator	No	5	6,045	23,179	26.1%	Yes
				Belleci	Robert "Bobby"	Coach/Youth Mentor	No	5	5,608	23,179	24.2%	Yes
				Ferrante	Vince	Incumbent	Yes	5	5,257	23,179	22.7%	Yes
				Smith	Duane I.	Technical Software Engineer	No	5	3,196	23,179	13.8%	No
				Arenivar	Joseph	Incumbent	Yes	5	2,978	23,179	12.8%	No
			Short	Miller	George	Retired School Principal	No	2	5,958	10,017	59.5%	Yes
				McGee, Jr.	Percy D.	School Board Member	Yes	2	4,017	10,017	40.1%	No

¹²Multi-county school district. Results for Alameda county are reported separately.

County	Date	School District	Dis- trict/ Seat	Term of Office	Candidate's Last Name	Candidate's First Name	Candidate's Ballot Designation	IN- CUM- BENT	NUMBER OF CAN- DIDATES	VOTES FOR CAN- DIDATE	Total Votes Cast ¹	Per- cent of Vote	Elec- ted ²
CONTRA COSTA	11/2/2010	San Ramon Valley Unified		Full	Hurd	Rachel	Incumbent	Yes	4	29,429	99,796	29.5%	Yes
(continued)		-			Mintz	Ken	Appointed Incumbent	No	4	26,706	99,796	26.8%	Yes
					Jennison	Denise	Substitute Teacher	No	4	25,018	99,796	25.1%	Yes
					Lane, IV	John D.	Special Projects Manager	No	4	18,308	99,796	18.3%	No
		Walnut Creek Elementary		Full	Pennington	Barbara S.	Incumbent	Yes	5	11,532	41,793	27.6%	Yes
					Borchardt	Angela P.	Incumbent	Yes	5	10,547	41,793	25.2%	Yes
					Johnson	Jon-Michael	Business Owner/Engineer	No	5	7,290	41,793	17.4%	Yes
					Stankus	Robert	Business Owner	No	5	6,874	41,793	16.4%	No
					Lester	Tobias	Attorney	No	5	5,422	41,793	13.0%	No
		West Contra Costa Unified		Full	Kronenberg	Madeline	Teacher/School Boardmember	Yes	6	26,731	128,357	20.8%	Yes
					Ramsey	Charles T.	School Board Member	Yes	6	25,802	128,357	20.1%	Yes
					Merriweather	Elaine R.	Teacher/Parent	No	6	22,647	128,357	17.6%	Yes
					Freeman	Jason S.	Science/Math Educator	No	6	21,473	128,357	16.7%	No
					Miles	Audrey	Teacher/School Boardmember	Yes	6	20,886	128,357	16.3%	No
					Cowens	Charles	Software Technical Writer	No	6	10,364	128,357	8.1%	No
DEL NORTE	11/2/2010	College of the Redwoods		Full	Bennett	Rick	Incumbent	Yes	2	3,414	6,781	50.3%	Yes
					McCollum	Stephen B.	Maintenance Specialist	No	2	3,367	6,781	49.7%	No
		Del Norte County Unified	1	Full	McArthur	Donald	Learning Disability Specialist	No	2	3,784	6,920	54.7%	Yes
					Berkowitz	Bob	School Board Member	Yes	2	3,136	6,920	45.3%	No
			2	Full	Cowan	Lori L.	Parent	No	2	4,224	6,669	63.3%	Yes
					Buckson	Marjorie Donahue	Yurok Vice Chair	No	2	2,445	6,669	36.7%	No
			4	Full	Maready	Jame R.	Appointed Trustee	Yes	2	3,739	6,643	56.3%	Yes
					Hawkins	Patrick	Contractor/Businessman	No	2	2,904	6,643	43.7%	No
			5	Full	England	Jennifer	Parent	No	3	3,325	6,760	49.2%	Yes
					Martin	California "Calie"	Professional, Educator, Teacher	No	3	2,892	6,760	42.8%	No
					Linda	Ann Polen	Parent	No	3	543	6,760	8.0%	No
EL DORADO	11/2/2010	Black Oak Mine Unified	1	Full	Foley, Jr.	John E.	Business Owner	No	3	2,721	7,775	35.0%	Yes
					Shurtz	Jeffery G.	Appointed Incumbent	No	3	2,585	7,775	33.2%	Yes
					Knight	Darcy C.	Incumbent	Yes	3	2,469	7,775	31.8%	No

County	Date	School District	Dis- trict/ Seat	TERM OF OFFICE	Candidate's Last Name	Candidate's First Name	Candidate's Ballot Designation	IN- CUM- BENT	NUMBER OF CAN- DIDATES	VOTES FOR CAN- DIDATE	Total Votes Cast ¹	Per- cent of Vote	Elec- ted ²
EL DORADO	11/2/2010	El Dorado Union High		Full	Cary	Tim	Board Member	Yes	8	20,904	113,490	18.4%	Yes
(continued)					Brown	Kevin	Businessman	No	8	19,474	113,490	17.2%	Yes
					Restaino	Madeline T.	Board Member	Yes	8	18,204	113,490	16.0%	No
					White	Todd	Social Services Aide	No	8	18,213	113,490	16.0%	Yes
					Ehler	Kirby L.	Board Member	Yes	8	12,366	113,490	10.9%	No
					Van Gilder	Robert	Businessman	No	8	10,169	113,490	9.0%	No
					Bier	Brandi L.	School District Consultant	No	8	7,941	113,490	7.0%	No
					Bothwell	Janice	Real Estate Broker	No	8	6,219	113,490	5.5%	No
		Placer County Office of Education ¹³	4	Full	Tokutomi	E. Ken	CPA/Business Owner	Yes	2	160	258	62.0%	Yes
					Mulsow	Lindsay Dale	College Student	No	2	98	258	38.0%	No
		Pollock Pines Elementary		Full	McVey	Susan L.	Parent	No	5	1,867	6,912	27.0%	Yes
		-			Campbell	Dave	Appointed Incumbent	No	5	1,552	6,912	22.5%	Yes
					Bird	Michael	Teacher/Parent	No	5	1,483	6,912	21.5%	Yes
					Smith, Jr.	Dean W.	Incumbent	Yes	5	1,144	6,912	16.6%	No
					Vanderpool	Dennis	School Administrator	No	5	866	6,912	12.5%	No
		Rescue Union Elementary		Full	White	Kim	Attorney/Parent/Coach	No	4	5,823	22,288	26.1%	Yes
					Driscoll	Ellen	Incumbent	Yes	4	5,785	22,288	26.0%	Yes
					George	Suzanna	Incumbent	Yes	4	5,714	22,288	25.6%	Yes
					Scott	Marilyn	Educational Consultant	No	4	4,966	22,288	22.3%	No
		Sierra Joint Community College ¹⁴	1	Full	Gnile	Kelli	Small Businesswoman	No	2	1,220	2,181	55.9%	Yes
					Rudd	Howard	Small Business Owner	No	2	961	2,181	44.1%	No
			5	Full	Bartley	Cari Dawson	Small Businesswoman/Editor	No	3	1,186	2,126	55.8%	Yes
					Gardner	Thomas	College Student	No	3	557	2,126	26.2%	No
					Plasencia	Gloria E.	Community Volunteer	No	3	383	2,126	18.0%	No
FRESNO	11/2/2010	American Union Elementary		Full	Campbell	Anna Marthedal	Registered Nurse	No	5	411	1,294	31.8%	Yes
		2			Amaral	Neil	Carrier	No	5	347	1,294	26.8%	Yes
					White	Kenny	Construction Manager	No	5	216	1,294	16.7%	Yes
					Reisdorfer	Scott	Construction Engineer	No	5	195	1,294	15.1%	No
					Ortiz	Louie	Self-Employed	No	5	124	1,294	9.6%	No
		Caruthers Unified	3	Full	Spate	Kathy	School Board Member	Yes	2	739	1,359	54.4%	Yes
					Davila	Kathy	Business Owner	No	2	616	1,359	45.3%	No
		Central Unified	2	Full	Geringer	Judith	Incumbent	Yes	2	1,345	2,545	52.8%	Yes
					Shields	Julia M.	Business Woman	No	2	1,186	2,545	46.6%	No

¹³Multi-county school district. Results for Nevada, Placer, and Sacramento counties are reported separately.

¹⁴Multi-county school district. Results for Nevada, Placer, and Sacramento counties are reported separately.

COUNTY	Date	SCHOOL DISTRICT	Dis- trict/ Seat	TERM OF OFFICE	Candidate's Last Name	Candidate's First Name	Candidate's Ballot Designation	IN- CUM- BENT	NUMBER OF CAN- DIDATES	VOTES FOR CAN- DIDATE	Total Votes Cast ¹	Per- cent of Vote	Elec- ted ²
FRESNO	11/2/2010	Dos Palos-Oro Loma Joint Unified ¹⁵		Full	Hogue	Richard	Farmer	No	6	119	477	24.9%	Yes
(continued)					Miller	Philip	Crop Consultant	No	6	100	477	21.0%	Yes
					Pigg	Thomas	Incumbent	Yes	6	87	477	18.2%	Yes
					Cox	Marilyn	Retired School Secretary	No	6	79	477	16.6%	No
					Catrina	Albert	Incumbent	Yes	6	54	477	11.3%	No
					Davis	Maria	Incumbent	Yes	6	34	477	7.1%	No
		Fresno County Office of Education ¹⁶	1	Full	Eubanks	Keith	County Board of Education/Farmer	Yes	2	15,114	26,158	57.8%	Yes
					Dominguez	Jose	Kerman USD Board Member	No	2	10,952	26,158	41.9%	No
		Fresno Unified	1	Full	Johnson	Cal	School Board Member	Yes	2	2,981	4,790	62.2%	Yes
					Newsome	Vurdell	Retired School Administrator	No	2	1,783	4,790	37.2%	No
			3	Full	Davis	Valerie	School Board Member	No	2	4,617	8,242	56.0%	Yes
					Salcido	Silvia Astorga	Teacher	No	2	3,598	8,242	43.7%	No
		Golden Plains Unified	2	Full	Fernandez	Leticia E.	Business Owner	No	2	396	685	57.8%	Yes
					Chaffin	Kathy J.	Incumbent	Yes	2	286	685	41.8%	No
			3	Full	Sanchez	Presentacion	Substitute Teacher/Student	No	3	308	687	44.8%	Yes
					Ramos	Jose E.	Retired School Superintendent	No	3	243	687	35.4%	No
					Ruiz	Catrino	Incumbent	Yes	3	129	687	18.8%	No
			4	Full	Trujillo	Maryann	Educator	No	2	453	681	66.5%	Yes
					Bulla, III	Stanley D.	Retired Business Owner	No	2	223	681	32.7%	No
		Kerman Unified	3	Full	Ayerza, Jr.	Anthony	Educator/Administrator/Farmer	Yes	3	413	877	47.1%	Yes
					Babshoff	Daniel	Farmer/Business Owner	No	3	305	877	34.8%	No
					Villar	Victor M.	Educational Administrator	No	3	155	877	17.7%	No
			4	Full	Blair	Vicki A.	Incumbent	Yes	2	409	672	60.9%	Yes
					Rosales, Jr.	Juan M.	Agricultural Consultant	No	2	262	672	39.0%	No
		Kings Canyon Unified	3	Full	Heinrichs	Timothy K.	Electrician/ Parent	No	2	985	1,690	58.3%	Yes
					Remick	Noel	Incumbent	Yes	2	703	1,690	41.6%	No
		Kingsburg Joint Union High17		Full	Lunde	Brent	Incumbent	Yes	4	2,431	8,672	28.0%	Yes
					Swanson	William O. "Bill"	Incumbent	Yes	4	2,275	8,672	26.2%	Yes
					Serpa	Michael S.	Businessman	No	4	2,161	8,672	24.9%	Yes
					Boyd	Orlan	Incumbent	Yes	4	1,712	8,672	19.7%	No

¹⁵Multi-county school district. Results for Merced county are reported separately.

¹⁶Multi-county school district. Results for Madera county are reported separately.

¹⁷Multi-county school district. Results for Kings and Tulare county are reported separately.

County	Date	School District	DIS- TRICT/ SEAT	Term of Office	Candidate's Last Name	Candidate's First Name	Candidate's Ballot Designation	IN- CUM- BENT	NUMBER OF CAN- DIDATES	VOTES FOR CAN- DIDATE	Total Votes Cast ¹	Per- cent of Vote	Ele tei
RESNO	11/2/2010	Laton Unified	<u>och</u>	Full	Garcia	Evelia "Evie"	Teacher / Parent	No	4	304	1,101	27.6%	Ye
continued)					Yecny	Earl J.	Ranch Foreman	No	4	291	1,101	26.4%	Ye
,					Adams	Rick	Farmer	Yes	4	273	1,101	24.8%	Nc
					Myers	James L.	Attorney	No	4	232	1,101	21.1%	No
		Mendota Unified		Full	Herrera	lsmael Diaz	Community/Economic Developer	No	6	447	2,104	21.2%	Ye
					Zavala	Jesus	Educator/Community Activist	No	6	419	2,104	19.9%	Ye
					Zavala	Jose	Youth Pastor, Counselor	No	6	393	2,104	18.7%	Y
					Valdez	Sergio	Fire Fighter	Yes	6	307	2,104	14.6%	N
					Ramirez	Rosemary A.	Incumbent	Yes	6	276	2,104	13.1%	N
					Villa	Sal	Construction Worker	No	6	163	2,104	7.7%	Ν
		Newly Unified	1	Full	Curtis	Jim	Agriculture Management	No	2	305	481	63.4%	Y
		-			Ruiz	Teresa "Terry"	Small Business Owner	No	2	170	481	35.3%	Ν
			2	Full	Butterfield, Jr.	Frank O.	Insurance Agent	No	4	175	561	31.2%	γ
					Mehrten	Elaine Blacksill	Radiologic Technologist	No	4	161	561	28.7%	Ν
					Tompkins	Jason K.	Logistics Officer	No	4	149	561	26.6%	I
					Sanford	Roxann Williams	Real Estate Manager	No	4	74	561	13.2%	I
			3	Full	Rodriguez, Jr.	Antonio	Attorney at Law	No	2	164	279	58.8%	`
					Ardohain-Curtis	Lisa	State Parole Agent	No	2	112	279	40.1%	Ν
			4	Full	Mattos	Jim	Farmer	No	2	409	518	79.0%	١
					Ognibene	Toni M.	Graduate Pre-Medical Student	No	2	106	518	20.5%	I
			5	Full	Freitas	Charles "Chuck"	Business Man	No	2	109	219	49.8%	Ì
					Marthedal	Neil H.	Business Owner	No	2	106	219	48.4%	1
			7	Full	Barra	Steven	Sales	No	4	108	335	32.2%	Ì
					George	Marlene M.	Legal Secretary	No	4	104	335	31.0%	ſ
					Coleman	Peaches A.	Cosmetologist/Administrator	No	4	84	335	25.1%	1
					Smith, Sr.	Donald G.	Food Service	No	4	38	335	11.3%	Ν
		Orange Center Elementary		Full	Gonzalez	Michael	Incumbent	Yes	5	112	463	24.2%	γ
					Salazar	Veronica	Childcare Provider	No	5	99	463	21.4%	١
					Cerrillo	Panfilo H.	Incumbent	Yes	5	96	463	20.7%	١
					Rivera	Manny	Plumber	No	5	80	463	17.3%	I
					Palmer	Helen R.	Retired Bookkeeper	No	5	73	463	15.8%	1
		Pacific Union Elementary		Full	Markarian	Susan	Incumbent	Yes	4	390	1,329	29.3%	`
		-			Petersen	Barbara	Incumbent	Yes	4	366	1,329	27.5%	١
					Jaurique	John Manuel	Incumbent	Yes	4	298	1,329	22.4%	١
					, Mendez, Jr.	Sabino	Plumber	No	4	265	1,329	19.9%	

			DIS- TRICT/	TERM OF	CANDIDATE'S	CANDIDATE'S	CANDIDATE'S	IN- CUM-	NUMBER OF CAN-	VOTES FOR CAN-	Total Votes	Per- cent	Elec
County	Date	SCHOOL DISTRICT	Seat	OFFICE	Last Name	FIRST NAME	BALLOT DESIGNATION	BENT	DIDATES	DIDATE	CAST ¹	OF VOTE	TED
FRESNO	11/2/2010	Parlier Unified		Full	Torrez	David	Maintenance Clerk	No	7	763	3,929	19.4%	Ye
(continued)					Cano	Melissa	Parent	No	7	747	3,929	19.0%	Ye
					Villanueva	Mary Helen	Incumbent	Yes	7	678	3,929	17.3%	Ye
					Tovar	Zonia Iniguez	Teacher	No	7	575	3,929	14.6%	No
					Pimentel	Trinidad	Incumbent	Yes	7	481	3,929	12.2%	No
					Tamez, Jr.	Benjamin	Incumbent	Yes	7	424	3,929	10.8%	No
					Velasco	Rick	Retired Trucker	No	7	239	3,929	6.1%	No
		Pine Ridge Elementary		Full	Falk	Julie	Incumbent	Yes	4	394	1,338	29.4%	Ye
					Briggs	Kimberly	Cartographer/Childcare Worker	No	4	363	1,338	27.1%	Ye
					Statler	Judy J.	Educator	No	4	295	1,338	22.0%	Ye
					Reynolds	Cheryl	Incumbent	Yes	4	280	1,338	20.9%	No
		Raisin City Elementary		Full	Schwabenland	Nancy	Incumbent	Yes	6	136	542	25.1%	Ye
					Alvarado	Lorena	Student	No	6	94	542	17.3%	Ye
					Martin	Kathy M.	Incumbent	Yes	6	93	542	17.2%	Ye
					Jurado	Ricardo	Dairy Employee	No	6	75	542	13.8%	No
					Navarrete	Miguel	Appointed Incumbent	No	6	73	542	13.5%	Nc
					Garcia	Omar	Environmental Health Trainee	No	6	68	542	12.5%	Nc
		Riverdale Joint Unified ¹⁸	2	Full	Сох	Charles J.	Incumbent	Yes	2	126	209	60.3%	Ye
					Pimentel	Michael	Business Owner	No	2	83	209	39.7%	No
		Sanger Unified	2	Full	Filippi	Peter	Incumbent	Yes	2	1,864	2,371	78.6%	Ye
					Pecina	Ramon	Educator/Television Producer	No	2	501	2,371	21.1%	No
			6	Full	Marcantonio	Kenneth R.	Incumbent	Yes	2	392	645	60.8%	Ye
					Valdez, Jr.	Enrique	Housing Consultant	No	2	251	645	38.9%	No
			7	Full	Vasquez	Jesse	Incumbent	Yes	2	621	875	71.0%	Ye
					Moreno	Victor	Production Manager	No	2	253	875	28.9%	No
		Selma Unified		Full	Smith	Johnny L.	Incumbent	Yes	6	2,190	10,190	21.5%	Ye
					Winter	Jennifer	Registered Nurse	No	6	1,762	10,190	17.3%	Ye
					Orosco	Roger	Sales	No	6	1,752	10,190	17.2%	
					Corral	Isabel	Secretary	No	6	1,672	10,190	16.4%	
					Bailey	Scott A.	Water Utility Manager	No	6	1,541	10,190	15.1%	
					Kessler	Douglas W.	Labor Representative	No	6	1,245	10,190	12.2%	

¹⁸Multi-county school district. Results for Kings county are reported separately.

0	D		DIS- TRICT/		CANDIDATE'S	CANDIDATE'S	CANDIDATE'S	IN- CUM-	NUMBER OF CAN-	VOTES FOR CAN-	TOTAL VOTES	PER- CENT	ELEC-
COUNTY	DATE	School District	Seat	OFFICE	LAST NAME	FIRST NAME	BALLOT DESIGNATION	BENT		DIDATE	CAST ¹	OF VOTE	TED ²
FRESNO	11/2/2010	Sierra Unified		Full	Olson	Philip K. "Bud"	Incumbent	Yes		3,076	10,072	30.5%	Yes
(continued)					Neal	Stan	Incumbent	Yes		2,645	10,072	26.3%	Yes
					Saude	Norman	General Contractor	No	4	2,385	10,072	23.7%	Yes
					Lee	Rosemary Gong	Incumbent	Yes		1,859	10,072	18.5%	No
		State Center Community College ¹⁹	4	Full	Nishinaka	Ron	Projects Director	No	2	9,219	18,237	50.6%	Yes
					Garza	Humberto	Retired University Professor	No	2	8,956	18,237	49.1%	No
		Washington Colony Elementary		Full	Dack	Robert "Bob"	Incumbent	Yes		459	1,534	29.9%	Yes
					Faccinto	Liz	Incumbent	Yes	4	397	1,534	25.9%	Yes
					Mathew	Peter L.	Incumbent	Yes	4	354	1,534	23.1%	Yes
					Lima-Plaza	Carolyn Blacksill	Small Business Owner	No	4	322	1,534	21.0%	No
		Washington Union High		Full	Curtis	Jim	Incumbent	Yes	9	1,312	7,288	18.0%	Yes
					Butterfield, Jr.	Frank	Incumbent	Yes	9	1,275	7,288	17.5%	Yes
					Ruiz	Teresa "Terry"	Small Business Owner	No	9	995	7,288	13.7%	Yes
					Musson, Jr.	E.W. "John"	Incumbent	Yes	9	939	7,288	12.9%	No
					Tompkins	Jason K.	Logistics Officer	No	9	681	7,288	9.3%	No
					McCray	Beverly	Child Care Provider	No	9	645	7,288	8.9%	No
					Barra	Steven	Sales	No	9	591	7,288	8.1%	No
					George	Marlene M.	Legal Secretary	No	9	443	7,288	6.1%	No
					Samford	Roxann Williams	Mortgage Lending Manager	No	9	386	7,288	5.3%	No
		West Park Elementary		Full	Deubert	Thomas	Governing Board Member	Yes	4	126	477	26.4%	Yes
					Pineda	Gloria Hopie	Incumbent	Yes	4	125	477	26.2%	Yes
					Quevedo	Frank	Land Surveyor	Yes	4	114	477	23.9%	Yes
					Rocha	Gloria Bertha	Parent	No	4	112	477	23.5%	No
GLENN	11/2/2010	Butte - Glenn Community College	5	Full	McLaughlin	Thomas	Incumbent	Yes	2	3,321	6,359	52.2%	Yes
					Clifford	Christopher	Parent	No	2	2,985	6,359	46.9%	No
		Glenn County Office of EdPrinceton ²⁰		Full	Perez	Kathy	Appointed Incumbent	No	2	139	178	78.1%	Yes
					Watson	Tim	Construction Superintendent/Prnt	No	2	38	178	21.3%	No
		Hamilton Union High		Full	Anderson	Timothy A.	Incumbent	Yes	4	326	1,115	29.2%	Yes
					Loera	Tomas	Incumbent	Yes	4	286	1,115	25.7%	Yes
					Chavez	Humberto J.	Parent/Substitute Teacher	No	4	252	1,115	22.6%	No
					Knecht	Hilda Estela	Parent/Secretary	No	4	249	1,115	22.3%	No

¹⁹Multi-county school district. Results for Tulare county are reported separately.

²⁰Multi-county school district. Results for Colusa county are reported separately.

County	Date	School District	DIS- TRICT/ TERM OF SEAT OFFICE	Candidate's Last Name	Candidate's First Name	Candidate's Ballot Designation	IN- CUM- BENT	NUMBER OF CAN- DIDATES	VOTES FOR CAN- DIDATE	Total Votes Cast ¹	Per- cent of Vote	Elec- ted ²
GLENN	11/2/2010	Lake Elementary	Full	Karle	Mike	Veterinarian	No	4	98	257	38.1%	Yes
(continued)				Martinez	Yolanda M.	Parent	No	4	94	257	36.6%	Yes
				Silveira	Michael W.	Incumbent	Yes	4	36	257	14.0%	No
				Gilmore	Heidi	Incumbent	Yes	4	29	257	11.3%	No
		Orland Joint Unified ²¹	Full	Pasero	Robert F.	Retired Police Chief	No	4	2,431	5,663	42.9%	Yes
				Martin	Jack	Incumbent	Yes	4	1,442	5,663	25.5%	Yes
				Burgess	Irene	Parent	No	4	1,141	5,663	20.1%	No
				Watson	Buddy	Construction Worker	No	4	634	5,663	11.2%	No
		Stony Creek Joint Unified-Elk Creek22	Full	Haylor	Adrienne C.	Educator/Clerk/Registrar	No	3	75	212	35.4%	Yes
				Wirth	Bob	Retired	No	3	74	212	34.9%	No
				Hoggatt	Junior R.	Retired	No	3	62	212	29.2%	No
		Stony Creek Joint Unified–Stonyford23	Full	Huttman, Jr.	John B.	Group Counselor	No	2	120	222	54.1%	Yes
				Burrows	Germaine	Incumbent	Yes	2	101	222	45.5%	No
		Willows Unified	Full	Knight	Michelle Peters	Parent/Probation Officer	No	4	1,934	5,946	32.5%	Yes
				Parisio	Alex	Incumbent	Yes	4	1,507	5,946	25.3%	Yes
				Munguia	Kyle	Emergency Medical Technician	No	4	1,313	5,946	22.1%	Yes
				Brott	Sherry	Incumbent	Yes	4	1,161	5,946	19.5%	No
HUMBOLDT		No School District Contests										
IMPERIAL	11/2/2010	Calexico Unified	Full	Aguilar	Norma A.	College Recruiter/Advisor	No	7	2,379	10,234	23.2%	Yes
				Kim	Joong	Businessman/Parent	No	7	1,982	10,234	19.4%	Yes
				Duarte	Ruth	Labor Representative	No	7	1,747	10,234	17.1%	Yes
				Valenzuela	Antonio "Tony"	Warehouse Manager	No	7	1,656	10,234	16.2%	No
				Pacheco, Jr.	Salvador T.	No Ballot Designation	Yes	7	1,130	10,234	11.0%	No
				Perrone	Pinky	Business Owner	No	7	900	10,234	8.8%	No
				Rasheed	Rasheed Suod	Businessman	No	7	408	10,234	4.0%	No
		Central Union High	Full	Jones	Emma Lou	Retired Educator	No	5	3,909	11,863	33.0%	Yes
				Vogel	Jeanne	Incumbent	Yes	5	2,853	11,863	24.0%	Yes
				Caldwell	William "Bill"	District Manager	No	5	2,341	11,863	19.7%	No
				Arviso	Sean Paul	Computer Scientist	No	5	1,584	11,863	13.4%	No
				Wyatt	Robert	Graduate Student	No	5	1,112	11,863	9.4%	No

²¹Multi-county school district. Results for Tehama county are reported separately.

²²Multi-county school district. Results for Colusa county are reported separately.

²³Multi-county school district. Results for Colusa county are reported separately.

County	Date	School District	Dis- trict/ Seat	TERM OF OFFICE	Candidate's Last Name	Candidate's First Name	Candidate's Ballot Designation	IN- CUM- BENT	NUMBER OF CAN- DIDATES	VOTES FOR CAN- DIDATE	Total Votes Cast ¹	Per- cent of Vote	Elec- ted ²
IMPERIAL	11/2/2010	Coachella Valley Unified ²⁴	1	Full	Vargas	Anna Lisa	Non-Profit Director	No	4	246	758	32.5%	Yes
(continued)					Maldonado	Gloria G.	Incumbent	Yes	4	195	758	25.7%	Yes
					Mendoza	Jerardo "Jerry"	Corporate Employee	No	4	149	758	19.7%	No
					Duarte	Juanita	Incumbent	Yes	4	142	758	18.7%	No
			2	Full	Wells	Mike	No Ballot Designation	No	2	282	515	54.8%	Yes
					Toledo	Elizabeth R.	Incumbent	Yes	2	228	515	44.3%	No
			3	Full	Kamper	Lowell	Educator/Parent	No	2	346	554	62.5%	Yes
					Palmer	Shirley Lee M.	Appointed Incumbent	No	2	203	554	36.6%	No
		Imperial Community College	2	Full	Sigmond	Karla A.	Elementary School Principal	No	3	10,201	23,704	43.0%	Yes
					Martinez	Peter A.	Professor of Education	No	3	7,374	23,704	31.1%	No
					Acuna	Carols A.	Incumbent	Yes	3	5,966	23,704	25.2%	No
			7	Full	Taylor	Steven M.	Fire Chief	No	2	11,555	22,954	50.3%	Yes
					Ramirez	Rebecca L.	Incumbent	Yes	2	11,227	22,954	48.9%	No
		Seeley Union Elementary		Full	Gomez	Carlos	Businessman/Educator	No	4	201	559	36.0%	Yes
					Locke	Mary C.	Incumbent/Business Owner	Yes	4	158	559	28.3%	Yes
					Villanueva	Leslie M.	Incumbent	Yes	4	109	559	19.5%	No
					Parga	Adriana	Day Care Provider	No	4	87	559	15.6%	No
INYO	6/8/2010	Bishop Joint Union High ²⁵		Full	Tatum	Jim	Fair Manager	No	7	2,498	13,257	18.8%	Yes
					Lind	Carl W.	Trustee Bishop JUHS	Yes	7	2,347	13,257	17.7%	Yes
					Zack	Kathy	Bishop UESDTrustee	No	7	2,200	13,257	16.6%	Yes
					Orrill	Trina	Trustee of Bishop UESD	No	7	1,840	13,257	13.9%	Yes
					Richman	Eric I.	Optometrist/Parent	No	7	1,719	13,257	13.0%	Yes
					Ellis	John J.	Civil Engineer	Yes	7	1,636	13,257	12.3%	No
					Jason	Jesse E.	Parent	No	7	1,017	13,257	7.7%	No
	11/2/2010	Lone Pine Unified		Full	Lamar-Overbey	Nancy	Parent	Yes	4	576	1,841	31.3%	Yes
					Kritz	Leroy	Fire Chief	Yes	4	511	1,841	27.8%	Yes
					Dell	William A.	Incumbent	Yes	4	480	1,841	26.1%	Yes
					Daugherty	Pamela Bills	Incumbent	Yes	4	274	1,841	14.9%	No

²⁴Multi-county school district. Results for Riverside county are reported separately.

²⁵Multi-county school district. Results for Mono county are reported separately.

			DIS- TRICT/	TERM OF	CANDIDATE'S	CANDIDATE'S	Candidate's	IN- CUM-	NUMBER OF CAN-	VOTES FOR CAN-	Total Votes	Per- cent	Elec-
County	Date	SCHOOL DISTRICT	SEAT	OFFICE	LAST NAME	FIRST NAME	BALLOT DESIGNATION	BENT	DIDATES	DIDATE	CAST ¹	OF VOTE	TED
INYO	11/2/2010	Trona Joint Unified ²⁶		Full	Garrison	Deana L.	No Ballot Designation	No	5	15	44	34.1%	Yes
(continued)					Richardson	Ray	Retired Educator	No	5	9	44	20.5%	Yes
					Foster	Daniel J.	Retired Government Employee	No	5	8	44	18.2%	No
					Funke	Trisha	Parent	No	5	8	44	18.2%	No
					Grandell	Franzie M.	Governing Board Member	Yes	5	4	44	9.1%	No
KERN	3/9/2010	Tehachapi Unified	1	Short	Hansen	Chuck	Maintenance Senior Supervisor	No	1	2,531	2,705	93.6%	Yes
			2	Short	Peterson	Diane	No Ballot Designation	No	1	2,422	2,580	93.9%	Yes
			3	Short	Duff	Chris	Substitute Teacher/Instructor	No	1	2,494	2,666	93.5%	Yes
	11/2/2010	Arvin Union Elementary		Short	Arvizu	Janie	Administrative Assistant	No	2	864	1,394	62.0%	Yes
					Owens	Tim	Appointed Incumbent	No	2	530	1,394	38.0%	No
		Bakersfield City Elementary		Full	Gonzales	Andrae	Non-Profit Executive Director	No	5	12,591	46,798	26.9%	Yes
					Baugher	Pamela	Retired Teacher	No	5	12,296	46,798	26.3%	Yes
					DeWalt	Karen	Incumbent	Yes	5	9,430	46,798	20.2%	No
					Tate	Jerry C.	Incumbent	Yes	5	8,234	46,798	17.6%	No
					Cruz	Ronnie	Business Manager	No	5	4,247	46,798	9.1%	No
		Delano Joint Union High27		Full	Reyna	Lionel	Teacher	Yes	4	2,936	9,221	31.8%	Yes
					Armendariz	Art	Trustee	Yes	4	2,413	9,221	26.2%	Yes
					Flores	Jean	Incumbent	Yes	4	2,302	9,221	25.0%	Yes
					Campos	Blanca E.	Account Technician	No	4	1,570	9,221	17.0%	No
		Delano Union Elementary		Full	Cardenas	Ramon M.	Teacher/School Administrator	No	7	1,902	10,365	18.4%	Yes
					Rabanal	Hubert	Incumbent	Yes	7	1,769	10,365	17.1%	Yes
					Lanius	Michael	Educator	No	7	1,717	10,365	16.6%	Yes
					Alvizo	Raul	Patrol Commander	No	7	1,529	10,365	14.8%	No
					Villaruz	Suzanne	Credentialed School Nurse	No	7	1,384	10,365	13.4%	No
					Luque	Joe L.	Retired	No	7	1,281	10,365	12.4%	No
					Uranday	Cathy	Human Service Supervisor	No	7	783	10,365	7.6%	No
		El Tejon Unified ²⁸		Full	Anderson	Anita	Incumbent	Yes	3	1,243	3,415	36.4%	Yes
					Wallace	Cathy	Incumbent	Yes	3	1,231	3,415	36.0%	Yes
					Chadwick	Malinda Lee	Retired	No	3	941	3,415	27.6%	No

²⁶Multi-county school district. Results for San Bernardino county are reported separately.

²⁷Multi-county school district. Results for Tulare county are reported separately.

²⁸Multi-county school district. Results for Ventura county are reported separately.

County	Date	School District	DIS- TRICT/ SEAT	Term of Office	Candidate's Last Name	Candidate's First Name	Candidate's Ballot Designation	IN- CUM- BENT	NUMBER OF CAN- DIDATES	VOTES FOR CAN- DIDATE	Total Votes Cast ¹	Per- cent of Vote	Elec- ted ²
KERN	11/2/2010	Fairfax Elementary		Full	Moreno	Javier G.	Incumbent	Yes	6	789	3,320	23.8%	Yes
(continued)		, ,			Rowles	Patsy	Incumbent	Yes	6	601	3,320	18.1%	Yes
. ,					Adams-Tange	Catherine	Community Volunteer	No	6	570	3,320	17.2%	Yes
					Crisel	Carolina	Nurse	No	6	556	3,320	16.7%	No
					Stotler	Robert	Retired	No	6	413	3,320	12.4%	No
					Oberlies	Raymond	Incumbent	Yes	6	391	3,320	11.8%	No
		Kern Community College	1	Full	Larwood	Pauline	Incumbent	Yes	3	28,185	64,115	44.0%	Yes
					Rodgers	John A.	Incumbent	Yes	3	22,783	64,115	35.5%	Yes
					Dreisen	Jeff Lee	Security Consultant/Patrolman	No	3	13,147	64,115	20.5%	No
		Kern County Office of Education	1	Full	Froehlich	Ronald	Incumbent	Yes	2	27,991	37,164	75.3%	Yes
		- -			Flores	Marco	College Student	No	2	9,173	37,164	24.7%	No
		Kern Union High		Full	Batey	Bryan	Incumbent	Yes	7	52,392	257,018	20.4%	Yes
					Miller	Martha McCuen	Retired Teacher	No	7	48,780	257,018	19.0%	Yes
					Williams	Mike	Businessman	No	7	46,013	257,018	17.9%	Yes
					Wood	Marisa G.	Gate Teacher	No	7	36,156	257,018	14.1%	No
					Holland	Craig	Retired Educator	No	7	32,206	257,018	12.5%	No
					Turnbull	John	Retired Attorney	No	7	21,830	257,018	8.5%	No
					Steenbergen	Aaron	Retired Educator	No	7	19,641	257,018	7.6%	No
		Maricopa Unified		Full	Higgins	Christine	Homemaker	No	7	178	1,001	17.8%	Yes
					Lindaman	Barry	Retired Teacher Administrator	No	7	163	1,001	16.3%	Yes
					Owens	Linda M.	Incumbent	Yes	7	155	1,001	15.5%	Yes
					Stubblefield	Alberta	Retired Postmaster	Yes	7	148	1,001	14.8%	No
					Destrampe	Ted L.	Incumbent	Yes	7	142	1,001	14.2%	No
					Shafer	Rockey	Retired	No	7	109	1,001	10.9%	No
					Ashcraft	Becky "Rebecca"	Realtor	No	7	106	1,001	10.6%	No
		McFarland Unified		Full	Beltran	Jimmie	Student Affairs Specialist	No	4	629	1,803	34.9%	Yes
					Arguello	David	Incumbent	Yes	4	443	1,803	24.6%	Yes
					Ortega, Jr.	Marin	Incumbent	Yes	4	420	1,803	23.3%	No
					Melendez	Ramon Cruz	Truck Operator	No	4	311	1,803	17.2%	No
		McKittrick Elementary		Full	Twisselman, II	Carl F.	Incumbent	Yes	3	47	100	47.0%	Yes
					Cooper	David	Incumbent	Yes	3	29	100	29.0%	Yes
					Barlow	Peggy	Retired	No	3	24	100	24.0%	No
		Midway Elementary		Full	Simmons	Teena Kuntz	Preschool Master Teacher	No	4	59	218	27.1%	Yes
					Dayton	Rachel	Small Business Owner	No	4	57	218	26.1%	Yes
					Fitzsimmons	Stephen	Maintenance/Bus Driver	No	4	55	218	25.2%	No
					Martin	Joel	Maintenance Supervisor	No	4	47	218	21.6%	No

CALIFORNIA ELECTI	ON OUTCOMES									
TABLE 2.1	/ote Totals	FOR SCHOOL DISTRICT BOAR	d Candii	DATES I	BY COUNTY AN	ND ELECTION DATE	:, 2010			
County	Date	SCHOOL DISTRICT	Dis- trict/ Seat	Term of Office	Candidate's Last Name	Candidate's First Name	Candidate's Ballot Designation	IN- CUM- BENT	NUMBER OF CAN- DIDATES	FOR CAN-
KERN	11/2/2010	Mojave Unified		Full	Parker	Andrew	Business Man	No	4	1,956
(continued)					Sprague	Shawn	Incumbent	Yes	4	1,846
					Hooper	Jim	Incumbent	Yes	4	1,632
					Hodgkinson	George F. "Ted"	Incumbent	Yes	4	1,617
		Panama Buena Vista Union		Full	Palla	Cheryl	Incumbent	Yes	3	16,490
					Wolaridge	Keith C.	Appointed Incumbent	No	3	11,386
					Yurkas	George	Retired Petroleum Geologist	No	3	9,877
		Richland-Lerdo Union Elementary		Full	Aguirre	Tony	Parent/Businessman/Accountant	No	5	1,092
					Mann	Steve	Incumbent	Yes	5	890

		11000001	01111				1,002	1,001	2011/0	
		Hodgkinson	George F. "Ted"	Incumbent	Yes	4	1,617	7,051	22.9%	No
Panama Buena Vista Union	Full	Palla	Cheryl	Incumbent	Yes	3	16,490	37,753	43.7%	Yes
		Wolaridge	Keith C.	Appointed Incumbent	No	3	11,386	37,753	30.2%	Yes
		Yurkas	George	Retired Petroleum Geologist	No	3	9,877	37,753	26.2%	No
Richland-Lerdo Union Elementary	Full	Aguirre	Tony	Parent/Businessman/Accountant	No	5	1,092	4,022	27.2%	Yes
		Mann	Steve	Incumbent	Yes	5	890	4,022	22.1%	Yes
		Svilich	Michael W.	Retired Teacher	No	5	781	4,022	19.4%	No
		Knapp	Sherry	Parent/Loan Officer	No	5	726	4,022	18.1%	No
		Trujillo	Carmen	No Ballot Designation	No	5	533	4,022	13.3%	No
Rosedale Union Elementary	Full	Froehlich	Trish	Trustee/Teacher/Parent	Yes	4	8,768	26,641	32.9%	Yes
		Geissel	Blaine	Trustee/Educator	Yes	4	6,539	26,641	24.5%	Yes
		Mettler	Barbara	Parent/Educator/Trustee	Yes	4	6,461	26,641	24.3%	Yes
		Tensley	Jeff	Educator/Outside Sales	No	4	4,873	26,641	18.3%	No
South Fork Union Elementary	Full	Bunting	Karrie	Educator/Parent	No	4	708	2,347	30.2%	Yes
		Weghorst	Sara	Homemaker	No	4	649	2,347	27.7%	Yes
		Jaffe	Allan	Incumbent	Yes	4	541	2,347	23.1%	Yes
		Mollenauer	Michael	Self-Employed Maintenance	No	4	449	2,347	19.1%	No
	Short	Siddle	Scott P.	Business Owner/Pastor	Yes	2	638	1,072	59.5%	Yes
		Murdoch	Catherine	Retired Corrections Worker	No	2	434	1,072	40.5%	No
Southern Kern Unified	Full	Kirk	Sandra "Sandy"	Retired Secretary	No	6	2,018	9,376	21.5%	Yes
		Gutierrez	Mario	Incumbent	Yes	6	1,860	9,376	19.8%	Yes
		Otis	J. Vincent	Budget Analyst	No	6	1,758	9,376	18.8%	Yes
		Landsgaard	Olaf Arthur	Civil Justice Attorney	No	6	1,487	9,376	15.9%	No
		Lancaster, Jr.	Russell E.	Plumber	No	6	1,291	9,376	13.8%	No
		Vincelette	Robert	Retired	No	6	962	9,376	10.3%	No
Standard Elementary	Full	Neal	Pam	Appointed Incumbent	No	4	2,358	8,981	26.3%	Yes
		Napier	Steven	Appointed Incumbent	No	4	2,346	8,981	26.1%	Yes
		Jacobsen	Pamela	Administrative Coordinator	No	4	2,221	8,981	24.7%	Yes
		Hutchison	Barbara	Incumbent	Yes	4	2,056	8,981	22.9%	No
Taft Union High	Full	Anderson	Ken	Retired Teacher	No	4	2,417	7,875	30.7%	Yes
		Twisselman, III	Carl "Rick"	Incumbent	Yes	4	2,225	7,875	28.3%	Yes
		Barrett	Stan	Incumbent	Yes	4	1,713	7,875	21.8%	Yes
		Gregory	Jeremy T.	Incumbent	Yes	4	1,520	7,875	19.3%	No

TOTAL

VOTES

CAST¹

7,051

7,051

7,051

Per-

CENT ELEC-

OF VOTE TED²

27.7% Yes 26.2% Yes

23.1% Yes

County	Date	School District	Dis- trict/ Seat	Term of Office	Candidate's Last Name	Candidate's First Name	Candidate's Ballot Designation	IN- CUM- BENT	NUMBER OF CAN- DIDATES	VOTES FOR CAN- DIDATE	Total Votes Cast ¹	Per- cent of Vote	Elec- ted ²
KERN	11/2/2010	Tehachapi Unified	1	Full	Austin	Carrie	Office Manager/Mother	No	2	6,600	9,612	68.7%	Yes
(continued)					Vogel	Steven C.	Nursing Student/Consultant	No	2	3,012	9,612	31.3%	No
· · · ·			2	Full	Snyder	Patty	Incumbent	Yes	2	5,055	9,912	51.0%	Yes
					Bender	Naylan	Realtor	No	2	4,857	9,912	49.0%	No
			4	Full	Traynham	Tim	Retired Correctional Lieutenant	No	2	5,526	9,868	56.0%	Yes
					Hart	Holly	Business Consultant	No	2	4,342	9,868	44.0%	No
		Vineland Elementary		Full	Ramirez	Viviana M.	Incumbent	Yes	5	133	567	23.5%	Yes
					Stenderup	Andy	Incumbent	Yes	5	131	567	23.1%	Yes
					Hallum	Steve L.	Incumbent	Yes	5	128	567	22.6%	Yes
					Segura	Alejandra	Office Clerk	No	5	99	567	17.5%	No
					Negrete	Juan	Oil Field Worker	No	5	76	567	13.4%	No
		Wasco Union Elementary		Full	Reding	Richard K.	Retired Teacher	No	6	1,372	5,566	24.6%	Yes
		5			Forrest	James A.	Retired School Superintendent	No	6	1,073	5,566	19.3%	Yes
					Jones	Marty	Retired Administrator	No	6	1,018	5,566	18.3%	Yes
					Rueda	Danny M.	Incumbent	Yes	6	896	5,566	16.1%	No
					Dominguez	Ruby M.	Homemaker	No	6	815	5,566	14.6%	No
					Mellon	Sean	Business Owner	No	6	392	5,566	7.0%	No
		Wasco Union High		Full	Wallace	Wayne E.	Retired Teacher/Counselor	Yes	5	1,582	5,832	27.1%	Yes
		-			Acebedo	Jesse	Incumbent	Yes	5	1,223	5,832	21.0%	Yes
					Sanchez	Patty	Secretary	No	5	1,221	5,832	20.9%	Yes
					Brown	Danny	Economic Development Professional	No	5	962	5,832	16.5%	No
					Miller	Robert "Robby"	Self Employed	No	5	844	5,832	14.5%	No
		West Kern Community College		Full	Hosking	Carolyn	Incumbent	Yes	4	2,238	8,430	26.5%	Yes
		5 5			Cole	Dawn	Appointed Incumbent	No	4	2,155	8,430	25.6%	Yes
					Long	Michael	Businessman/Publisher	No	4	2,082	8,430	24.7%	Yes
					Buttke	Larry F.	Incumbent	Yes	4	1,955	8,430	23.2%	No
INGS	11/2/2010	Armona Union Elementary		Full	Estes	Glenn	Incumbent	Yes	4	735	2,211	33.2%	Yes
		5			Johnson	Ruby	Incumbent	Yes	4	521	2,211	23.6%	Yes
					Ford	Robert "Bob"	Incumbent	Yes	4	496	2,211	22.4%	Yes
					Chavarin	Lisa Madrid	Student/Housewife	No	4	459	2,211	20.8%	No
		Central Union Elementary-Stratford		Full	Howe, III	Ceil W.	Incumbent	Yes	2	447	694	64.4%	Yes
		· · · j · · · · · ·			Carrillo	Joe	Truck Driver	No	2	247	694	35.6%	No
		College of the Seguoias	5	Full	Zumwalt	John A.	Incumbent	Yes	2	8,239	14,569	56.6%	Yes
			5		Johnson-Hill	Brenda	Educator/Counselor	No	2	6,330	14,569	43.4%	No

County	Date	School District	Dis- trict/ Seat	TERM OF OFFICE	Candidate's Last Name	Candidate's First Name	Candidate's Ballot Designation	IN- CUM- BENT	NUMBER OF CAN- DIDATES	FOR CAN-	Total Votes Cast ¹	Per- Cent of Vote	Elec- ted ²
KINGS	11/2/2010	Hanford Joint Union High29	1	Full	Brieno	Arthur "Art"	Businessman	No	3	669	1,706	39.2%	Yes
(continued)		-			Chavarin	Victor	Parent/Production Worker	No	3	589	1,706	34.5%	No
					Perez	Emma H.	Incumbent	Yes	3	448	1,706	26.3%	No
			3	Full	Todd	Danny	Incumbent	Yes	3	2,357	4,671	50.5%	Yes
					Lovan	Matt	University Student	No	3	1,445	4,671	30.9%	No
					Banuelos	Marie V.	Retired Superintendent	No	3	869	4,671	18.6%	No
			4	Full	Dawson	Sandra	Educator	No	3	1,164	2,686	43.3%	Yes
					Draxler	Louise	Teacher	No	3	907	2,686	33.8%	No
					Gomez	Alexandro B.	Corrections Sergeant	No	3	615	2,686	22.9%	No
		Island Union Elementary		Full	McCann, Jr.	James M.	Incumbent	Yes	4	338	1,079	31.3%	Yes
					Alves	Carey	Parent/Teacher	No	4	266	1,079	24.7%	Yes
					Clarke	Howard	Educator/Parent	No	4	258	1,079	23.9%	Yes
					Dixon-Schweizer	Sherrie Lee	Parent/Teacher	No	4	217	1,079	20.1%	No
		Kingsburg Joint Union High ³⁰		Full	Serpa	Michael S.	Businessman	No	4	150	502	29.9%	Yes
					Lunde	Brent	Incumbent	Yes	4	142	502	28.3%	Yes
					Swanson	William O. "Bill"	Incumbent	Yes	4	121	502	24.1%	Yes
					Boyd	Orlan	Incumbent	Yes	4	89	502	17.7%	No
		Laton Joint Unified		Full	Adams	Rick	Farmer	Yes	4	53	153	34.6%	Yes
					Yecny	Earl J.	Ranch Foreman	No	4	47	153	30.7%	Yes
					Garcia	Evelia "Evie"	Teacher/Parent	No	4	31	153	20.3%	No
					Myers	James L.	Attorney	No	4	22	153	14.4%	No
		Lemoore Union Elementary		Full	Mendes	Ed	Project Engineer	No	4	2,779	9,968	27.9%	Yes
					Wahl	Tim	Incumbent	Yes	4	2,711	9,968	27.2%	Yes
					Inglis	James M.	Incumbent	Yes	4	2,342	9,968	23.5%	Yes
					Venegas	Mary "Janie"	Parent/Secretary	No	4	2,136	9,968	21.4%	No
		Pioneer Union Elementary		Full	Wright	Linda D.	Incumbent	Yes	4	1,775	5,749	30.9%	Yes
					Soares	Jack	Educator	No	4	1,767	5,749	30.7%	Yes
					Perkins, Jr.	Philip G.	Incumbent	Yes	4	1,295	5,749	22.5%	Yes
					Corona	Daniel	Parent/Community Volunteer	No	4	912	5,749	15.9%	No
		Riverdale Joint Unified ³¹	2	Full	Сох	Charles J.	Incumbent	Yes	2	16	30	53.3%	Yes
					Pimentel	Michael	Business Owner	No	2	14	30	46.7%	No

²⁹Multi-county school district. Results for Tulare county are reported separately.

³⁰Multi-county school district. Results for Fresno and Tulare counties are reported separately.

³¹Multi-county school district. Results for Fresno county are reported separately.

County	Date	SCHOOL DISTRICT	Dis- trict/ Seat	Term of Office	Candidate's Last Name	Candidate's First Name	Candidate's Ballot Designation	IN- CUM- BENT	NUMBER OF CAN- DIDATES	VOTES FOR CAN- DIDATE	Total Votes Cast ¹	Per- cent of Vote	Elec- ted ²
KINGS	11/2/2010	Tulare Joint Union High ³²		Full	Fonseca	Laura	Retired Financial Controller	No	4	7	13	53.8%	Yes
(continued)					Hamilton	Craig	Incumbent	Yes	4	3	13	23.1%	Yes
					Lessley	Steven	Incumbent	Yes	4	3	13	23.1%	Yes
					Aguilar	Alberto L.	Retired	No	4	0	13	0.0%	No
		Waukena Joint Union Elementary ³³		Full	Dawes	Keith A.	Retired Educator	Yes	4	6	11	54.5%	Yes
					Dawes	Ken	Incumbent	Yes	4	3	11	27.3%	Yes
					Lewis	Jodean	Business Owner/Farmer	No	4	2	11	18.2%	Yes
					Sanchez	Leandro	Hoof Trimmer	No	4	0	11	0.0%	No
LAKE	11/2/2010	Konocti Unified		Full	Gordon	Anita	Governing Board Member	Yes	6	2,930	11,909	24.6%	Yes
					Diener	Bill	Parent/Businessman	No	6	2,826	11,909	23.7%	Yes
					Gura	Herb	Legal Assistant/Mediator	Yes	6	2,215	11,909	18.6%	Yes
					Hunt	Russell Kay	Teacher	No	6	1,426	11,909	12.0%	No
					Davis-Robinson	Lynda C.	Educator/Entrepreneur/Parent	No	6	1,344	11,909	11.3%	No
					Tuley	Philip J.	Campus Supervisor/Tutor	No	6	1,154	11,909	9.7%	No
LASSEN	11/2/2010	Big Valley Joint Unified ³⁴	2	Full	Dahle	Megan E.	Business Owner/Parent	No	2	208	330	63.0%	Yes
					Leventon	Christina	Homemaker	No	2	122	330	37.0%	No
		Fort Sage Unified	1	Full	Vazquez	Venessa	Rancher/Facilities Assistant	Yes	2	270	495	54.5%	Yes
					Houdyshell	Beverly	Retired	No	2	211	495	42.6%	No
		Lassen Community College35	1	Full	Wages	Sophia	Incumbent/School Employee	Yes	3	5,276	13,119	40.2%	Yes
					Holybee	Thomas	Incumbent/Retired Deputy	Yes	3	3,936	13,119	30.0%	Yes
					Purdy	Tim	Author/Historian	No	3	3,834	13,119	29.2%	No
		Lassen Union High		Full	Jones	Skip	School Trustee/Businessman	No	5	4,416	16,444	26.9%	Yes
					Herman	Connie	Incumbent	Yes	5	3,812	16,444	23.2%	Yes
					Meadows	Hal	Incumbent	Yes	5	3,540	16,444	21.5%	Yes
					Junette	Susan B.	Appointed Incumbent	No	5	2,348	16,444	14.3%	No
					Moore	Paul J.	Motel Manager/Coach	No	5	2,266	16,444	13.8%	No
		Shaffer Union Elementary		Full	Hershberger	Jon	Farmer	No	4	511	1,903	26.9%	Yes
					Satica	Nancy	Incumbent/Rancher	Yes	4	495	1,903	26.0%	Yes
					Zinn	Will	Incumbent	Yes	4	480	1,903	25.2%	Yes
					Quarisa	Glenda	Incumbent	Yes	4	412	1,903	21.7%	No

³²Multi-county school district. Results for Tulare county are reported separately.

³³Multi-county school district. Results for Tulare county are reported separately.

³⁴Multi-county school district. Results for Modoc county are reported separately.

³⁵Multi-county school district. Results for Modoc county are reported separately.

County	Date	SCHOOL DISTRICT	Dis- trict/ Seat	Term of Office	Candidate's Last Name	Candidate's First Name	Candidate's Ballot Designation	IN- CUM- BENT	NUMBER OF CAN- DIDATES	VOTES FOR CAN- DIDATE	Total Votes Cast ¹	Per- cent of Vote	Elec- ted ²
LOS ANGELES	4/13/2010	Long Beach Community College	1	Full	Kellogg	Jeffrey A.	Gov Boardmember/ Businessman	Yes	3	3,566	6,963	51.2%	Yes
					Smith	Luukia A.	College Accounting Technician	No	3	2,001	6,963	28.7%	No
					Tucker	Timothy W.	Educator	No	3	1,396	6,963	20.0%	No
			3	Full	Bowen	Mark J.	Governing Boardmember/Teacher	Yes	2	2,111	3,527	59.9%	Yes
					Hall	Dave	Community College Instructor	No	2	1,416	3,527	40.1%	No
			5	Full	Clark	Tom	Incumbent	Yes	3	5,822	10,888	53.5%	Yes
					Shrotman	Phillip Q.	Businessman/Educator	No	3	3,915	10,888	36.0%	No
					Perry	Demirea R.	Educator	No	3	1,151	10,888	10.6%	No
		Long Beach Unified	1	Full	Stanton	Mary	Member, Board of Ed, Dist. No.1	Yes	2	4,098	7,151	57.3%	Yes
					Price	Jeffrey S.	Attorney/Parent	No	2	3,053	7,151	42.7%	No
	11/2/2010	Fullerton Joint Union High ³⁶		Full	Singer	Robert A. "Bob"	Gov Brd Member, Fullerton JUHSD	Yes	5	27,712	118,080	23.5%	Yes
					Hathaway	Robert N. "Bob"	Gov Brd Member, Fullerton JUHSD	Yes	5	27,439	118,080	23.2%	Yes
					Buchi	Marilyn	Gov Brd Member, Fullerton JUHSD	Yes	5	26,778	118,080	22.7%	Yes
					Calhoun	Vicki R.	Educator/Scholarship Administrator	No	5	22,085	118,080	18.7%	No
					Sanchez	Nadia	Student/Care Provider	No	5	14,066	118,080	11.9%	No
		Lowell Joint Elementary37		Full	Barber	Darin W.	Gov Board Member, Lowell JSD	Yes	8	3,728	20,787	17.9%	Yes
		-			Hinz	William "Bill"	Educator/Business Owner	No	8	3,455	20,787	16.6%	Yes
					Shackelford	Anastasia	Mathematics Teacher	No	8	3,199	20,787	15.4%	Yes
					Salinas	Melissa A.	Parent/Local Businesswoman	No	8	3,163	20,787	15.2%	No
					Dunford	Gene N.	Commercial Banker	No	8	2,435	20,787	11.7%	No
					Rockenbach	Patrick G.	Parent/Process Manager	No	8	1,697	20,787	8.2%	No
					De Mera	Kevin M.	Parent/Businessman/Historian	No	8	1,612	20,787	7.8%	No
					Сох	Doug	Programs Manager/Parent	No	8	1,498	20,787	7.2%	No
		North Orange County CC ³⁸	2	Full	Dunsheath	Barbara	Professor/College Trustee	Yes	2	105,913	180,261	58.8%	Yes
					Keenan	Tim	Small Business Owner	No	2	74,348	180,261	41.2%	No
			3	Full	Brown	Jeffrey P.	Trustee, N. Orange County CCD	Yes	2	116,396	170,559	68.2%	Yes
					Barron	Ruben	Retired Deputy Superintendent	No	2	54,163	170,559	31.8%	No
			4	Full	Miller	Donna	Trustee, N. Orange Cnty CCD, #4	Yes	2	114,951	174,148	66.0%	Yes
					Allen	Darlene	Attorney/Business Owner	No	2	59,197	174,148	34.0%	No

³⁶Multi-county school district. Results for Orange county are reported separately.

³⁷Multi-county school district. Results for Orange county are reported separately.

³⁸Multi-county school district. Results for Orange county are reported separately.

			DIS- TRICT/ TERM OF	CANDIDATE'S	Candidate's	Candidate's	IN- CUM-	NUMBER OF CAN-	VOTES FOR CAN-	Total Votes	Per- Cent	Elec-
County	Date	SCHOOL DISTRICT	SEAT OFFICE	LAST NAME	FIRST NAME	BALLOT DESIGNATION	BENT	DIDATES	DIDATE	CAST ¹	OF VOTE	TED ²
LOS ANGELES	11/2/2010	Santa Monica-Malibu Unified	Full	Lieberman	Laurie	Community Volunteer	No	8	17,895	101,267	17.7%	Yes
(continued)				de la Torre	Oscar	School Board Member	Yes	8	15,788	101,267	15.6%	Yes
				Mechur	Ralph	School Board Member	Yes	8	14,271	101,267	14.1%	Yes
				Patel	Nimish	Small Business Owner	No	8	13,019	101,267	12.9%	Yes
				Cady	Patrick	Retired Teacher/Coach	No	8	11,646	101,267	11.5%	No
				Snell	Barry A.	School Board President	Yes	8	11,661	101,267	11.5%	No
				Bley	Chris	Teacher	No	8	10,982	101,267	10.8%	No
				Wachtel	Jake	Producer	No	8	6,005	101,267	5.9%	No
		Snowline Joint Unified39	Full	Coulombe	Steve "Mr. C"	Chemistry Teacher	No	5	5,351	19,759	27.1%	Yes
				LaFever	Karie	Incumbent	Yes	5	3,987	19,759	20.2%	Yes
				Bashaw	Ann	Appointed Incumbent	No	5	3,626	19,759	18.4%	Yes
				Fahrlender	Mary Lou	School Teacher	No	5	3,526	19,759	17.8%	No
				Patterson	Michael G.	Medical Products Consultant	Yes	5	3,269	19,759	16.5%	No
		Victor Valley Community College ⁴⁰	Full	Krause	Michael	Educator	No	9	28,483	154,015	18.5%	Yes
				Denson	Lorrie A.	Teacher	No	9	26,539	154,015	17.2%	Yes
				Henderson	Dennis	Retired Sheriff's Detective	Yes	9	25,032	154,015	16.3%	Yes
				Mollenkamp	Christopher	Appointed Incumbent	No	9	13,861	154,015	9.0%	No
				Nelson	Donald F.	Incumbent	Yes	9	13,339	154,015	8.7%	No
				Gray, Jr.	Roderick Allen	Student	No	9	13,080	154,015	8.5%	No
				Kelly	Michael E.	Community Volunteer	No	9	12,180	154,015	7.9%	No
				Pringle	Willie Davis	Community Volunteer	No	9	11,212	154,015	7.3%	No
				Baumbusch	Craig	Campus Police Officer	No	9	10,289	154,015	6.7%	No
MADERA	11/2/2010	Alview-Dairyland Union Elementary	Full	Bruecker	Kelsey	Bookkeeper/Rancher	Yes	6	170	901	18.9%	Yes
				Fry	Tom	Farmer	Yes	6	169	901	18.8%	Yes
				Schoonhoven	Gary	Farmer	No	6	168	901	18.6%	Yes
				Curutchet	Tim M.	Self Employed Farmer	No	6	164	901	18.2%	No
				Rutledge	Glen A.	Trustee	Yes	6	152	901	16.9%	No
				Fitch	Varley E.	Farmer	No	6	76	901	8.4%	No
		Chawanakee Unified-North Fork	Full	Waltner	Seth	Small Business Owner	No	2	955	1,906	50.1%	Yes
				Hutchens	Jessie W.	Ranch Manager	Yes	2	942	1,906	49.4%	No

³⁹Multi-county school district. Results for San Bernardino county are reported separately.

⁴⁰Multi-county school district. Results for San Bernardino county are reported separately.

County	Date	SCHOOL DISTRICT	Dis- trict/ Seat	Term of Office	Candidate's Last Name	Candidate's First Name	Candidate's Ballot Designation	IN- CUM- BENT	NUMBER OF CAN- DIDATES	VOTES FOR CAN- DIDATE	Total Votes Cast ¹	Per- cent of Vote	Elec ted ²
MADERA	11/2/2010	Chowchilla Elementary		Full	Lasiter	Kenneth N.	Self Employed Farmer	No	6	1,335	6,257	21.3%	Yes
(continued)					Gaunt	Conrad	Retired Teacher	No	6	1,188	6,257	19.0%	Yes
					Rogers	Leslie M.	Appointed Incumbent	Yes	6	1,106	6,257	17.7%	Yes
					Hahn	Bruce L.	Retired Educator	Yes	6	1,022	6,257	16.3%	No
					Grissom	Dee	Preschool Teacher/Owner	No	6	920	6,257	14.7%	No
					Bennett	Michelle	Job Developer/Coach	No	6	676	6,257	10.8%	No
		Fresno County Office of Education ⁴¹	1	Full	Eubanks	Keith	County Board of Education/Farmer	Yes	2	82	106	77.4%	Yes
					Dominguez	Jose	Kerman USD Board Member	No	2	24	106	22.6%	No
		Golden Valley		Full	Crumpton	Kathleen	Vocal Teacher Parent	No	5	2,135	9,209	23.2%	Yes
					Diaz	Mona	Incumbent	Yes	5	1,967	9,209	21.4%	Yes
					Freeman	Brian	Maintenance Mechanic Supervisor	No	5	1,426	9,209	15.5%	Yes
					Grauer	John	Retired General Contractor	No	5	1,390	9,209	15.1%	No
					Moseley	Edward	Prime Films Executive	No	5	987	9,209	10.7%	No
		Madera Unified	2	Full	Cogdill	Lynn	Mental Health Professional	No	2	1,538	2,654	58.0%	Yes
					McIntyre	Ed	Real Estate Broker	No	2	1,101	2,654	41.5%	No
			4	Full	Velarde-Garcia	Maria	Educator	No	2	715	974	73.4%	Yes
					Sanchez	L. Anthony	Machine Operator	No	2	252	974	25.9%	No
			7	Full	Rodriguez	Jose	Small Business Owner	No	2	781	1,515	51.6%	Yes
					Edwards	Loretta	Retired Administrative Assistant	No	2	728	1,515	48.1%	No
MARIN	11/2/2010	Petaluma Joint Union High ⁴²		Full	Baddeley	Michael	Appointed Incumbent	No	5	73	266	27.4%	Yes
					Tennyson	Carolyn H.	Incumbent	Yes	5	65	266	24.4%	Yes
					Kauk	Christina	Incumbent	Yes	5	56	266	21.1%	Yes
					Chlebowski	Sheri N. W.	Attorney/Parent	No	5	38	266	14.3%	No
					Bear	Jaimey Walking	Marketing Pro./ Technologist	No	5	32	266	12.0%	No
MARIPOSA		No School District Contests											
MENDOCINO		No School District Contests											
IERCED	11/2/2010	Dos Palos-Oro Loma Joint Unified43		Full	Hogue	Richard	Farmer	No	6	729	3,721	19.6%	Yes
					Сох	Marilyn	Retired School Secretary	No	6	694	3,721	18.7%	Yes
					Pigg	Thomas	Incumbent	Yes	6	694	3,721	18.7%	Yes
					Miller	Philip	Crop Consultant	No	6	677	3,721	18.2%	No
					Catrina	Albert	Incumbent	Yes	6	548	3,721	14.7%	No
					Davis	Maria	Incumbent	Yes	6	362	3,721	9.7%	No

⁴¹Multi-county school district. Results for Fresno county are reported separately.

⁴²Multi-county school district. Results for Sonoma county are reported separately.

⁴³Multi-county school district. Results for Fresno county are reported separately.

County	Date	School District	Dis- trict/ Seat	TERM OF OFFICE	Candidate's Last Name	Candidate's First Name	Candidate's Ballot Designation	IN- CUM- BENT	NUMBER OF CAN- DIDATES	VOTES FOR CAN- DIDATE	Total Votes Cast ¹	Per- cent of Vote	Elec- ted ²
MERCED	11/2/2010	Los Banos Unified	2	Full	Hurley	Chase	Incumbent	Yes	5	3,146	10,621	29.6%	Yes
(continued)					Soares	Andree	Incumbent	Yes	5	2,933	10,621	27.6%	Yes
					Gonzalez	Susana	Assistant Bank Manager	No	5	1,828	10,621	17.2%	No
					Tennant	Cory	Business Owner	No	5	1,387	10,621	13.1%	No
					Vazquez, Jr.	Francisco	Landscape Supervisor	No	5	1,289	10,621	12.1%	No
			3	Full	Areias	Dennis	Incumbent	Yes	2	3,828	6,965	55.0%	Yes
					Gutierrez	Joe G.	Insurance Agent	No	2	3,117	6,965	44.8%	No
		Merced Community College	1	Full	Lashbrook	Cindy	Agricultural Consultant/Farmer	No	2	2,398	4,552	52.7%	Yes
					de Long	Eva M.	Incumbent	Yes	2	2,137	4,552	46.9%	No
MODOC	11/2/2010	Big Valley Joint Unified44	2	Full	Dahle	Megan E.	Business Owner/Parent	No	2	207	309	67.0%	Yes
					Leventon	Christina	Homemaker	No	2	101	309	32.7%	No
		Lassen Community College45	1	Full	Purdy	Tim	Author/Historian	No	3	109	312	34.9%	Yes
					Wages	Sophia	Incumbent/School Employee	Yes	3	106	312	34.0%	Yes
					Holybee	Thomas	Incumbent/Retired Deputy	Yes	3	97	312	31.1%	No
		Modoc County Office of Education		Full	DuVal	Benjamin	Farmer	No	2	394	609	64.7%	Yes
					Haynes	Marcella	Incumbent	Yes	2	211	609	34.6%	No
		Surprise Valley Joint Unified		Full	Linker	Cynthia	Ballot Designation N/A	No	7	295	1,664	17.7%	Yes
					Hartmann	Bunne	Ballot Designation N/A	No	7	259	1,664	15.6%	Yes
					Laacke	Robert J.	Ballot Designation N/A	No	7	253	1,664	15.2%	No
					Cotton	Sheila	Ballot Designation N/A	No	7	231	1,664	13.9%	No
					Rosendahl	Sandra F.	Ballot Designation N/A	No	7	225	1,664	13.5%	No
					Willett	Carol	Ballot Designation N/A	No	7	197	1,664	11.8%	No
					Macsay	Sonia	Ballot Designation N/A	No	7	193	1,664	11.6%	No
MONO	6/8/2010	Bishop Joint Union High ⁴⁶		Full	Lind	Carl W.	Trustee Bishop Joint Union High School	Yes	7	131	587	22.3%	Yes
					Richman	Eric I.	Optometrist/Parent	No	7	98	587	16.7%	Yes
					Zack	Kathy	Bishop UESDTrustee	No	7	97	587	16.5%	Yes
					Tatum	Jim	Fair Manager	No	7	94	587	16.0%	Yes
					Ellis	John J.	Civil Engineer	Yes	7	66	587	11.2%	Yes
					Orrill	Trina	Trustee of Bishop UESD	No	7	63	587	10.7%	No
					Jason	Jesse E.	Parent	No	7	38	587	6.5%	No

⁴⁴Multi-county school district. Results for Lassen county are reported separately.

⁴⁵Multi-county school district. Results for Lassen county are reported separately.

⁴⁶Multi-county school district. Results for Inyo county are reported separately.

County	Date	School District	Dis- trict/ Seat	Term of Office	Candidate's Last Name	Candidate's First Name	Candidate's Ballot Designation	IN- CUM- BENT	NUMBER OF CAN- DIDATES	VOTES FOR CAN- DIDATE	Total Votes Cast ¹	Per- cent of Vote	Elec- ted ²
MONO	11/2/2010	Eastern Sierra Unified-Antelope		Full	Tems	Bob	Retired Aerospace Manager	No	3	613	1,498	40.9%	Yes
(continued)					Peters	John	Local Business Operator	No	3	452	1,498	30.2%	No
					Gilbert	Randy	Incumbent	Yes	3	433	1,498	28.9%	No
		Eastern Sierra Unified-Chalfant		Full	Baumann	Matthew	Deputy Sherriff/Coroner	No	2	992	1,440	68.9%	Yes
					Aylesworth	Ann	Incumbent	Yes	2	448	1,440	31.1%	No
MONTEREY	6/8/2010	Alisal Union Elementary	4	Full	Lujan	Adella	Retired Community Liaison	No	2	261	417	62.6%	Yes
		-			Salcedo	Alondra	Medical Assistant	No	2	156	417	37.4%	No
	11/2/2010	Aromas-San Juan Unified47		Full	Hancock	Jeffrey Howard	School Board Trustee	Yes	3	577	1,262	45.7%	Yes
					Medina	Magdalena	Parent/Businesswoman	No	3	415	1,262	32.9%	Yes
				_	Fiori	Lou	Incumbent	Yes	3	270	1,262	21.4%	No
				Short	Hunter	Bill	Parent	No	3	346	908	38.1%	Yes
					Springer	Tammy	Parent/Educator	No	3	295	908	32.5%	No
					Rainey	Patricia	Parent/Registered Nurse	No	3	267	908	29.4%	No
		Paso Robles Joint Unified ⁴⁸		Full	Griffin	Katrina	Children's Ministry Director	No	6	32	141	22.7%	Yes
					Gibson	Field R.	Risk Manager	No	6	27	141	19.1%	Yes
					Welty	Robert	Retired Sales Representative	No	6	22	141	15.6%	Yes
					Dugger	Jeanne	Incumbent	Yes	6	21	141	14.9%	No
					Packer	W. Jay	Incumbent	Yes	6	21	141	14.9%	No
					Quiroz	Joe E.	Incumbent	Yes	6	18	141	12.8%	No
		San Luis Obispo Community College49	4	Full	Alexander	Charlotte	Non-Profit Executive Director	No	2	107	189	56.6%	Yes
					Sysak	Peter J.	Retired Police Chief	No	2	82	189	43.4%	No
		Santa Cruz County Office of Education ⁵⁰	7	Full	Chacanaca	Robert	Educator	No	2	765	1,491	51.3%	Yes
					Locatelli	Gina	Bus. woman/Mother/ Fundraiser	No	2	726	1,491	48.7%	No
		Shandon Joint Unified ⁵¹	2	Full	Russell	Amy	No Ballot Designation	No	4	37	110	33.6%	Yes
					Wimmer	Michael	Retail Clerk Supervisor	No	4	29	110	26.4%	Yes
					Cook	Jack	Incumbent	Yes	4	27	110	24.5%	Yes
					Garcia	Ester C.	Bilingual Support Staff	No	4	17	110	15.5%	No
IAPA	11/2/2010	Calistoga Joint Unified52		Full	Maxfield	Jeff	Parent/Business Owner	No	3	1,270	3,150	40.3%	Yes
					Lopez	Indira	Family Services Director	No	3	1,002	3,150	31.8%	Yes
					Hoffman	Susan	Incumbent	Yes	3	878	3,150	27.9%	No

⁴⁷Multi-county school district. Results for San Benito and Santa Cruz counties are reported separately.

⁴⁸Multi-county school district. Results for San Luis Obispo county are reported separately.

⁴⁹Multi-county school district. Results for San Luis Obispo county are reported separately.

⁵⁰Multi-county school district. Results for Santa Cruz county are reported separately.

⁵¹Multi-county school district. Results for San Luis Obispo county are reported separately.

⁵²Multi-county school district. Results for Sonoma county are reported separately.

			DIS- TRICT/	TERM OF	CANDIDATE'S	CANDIDATE'S	Candidate's	IN- CUM-	NUMBER OF CAN-	VOTES FOR CAN-	Total Votes	Per- cent	Elec-
County	Date	SCHOOL DISTRICT	Seat	OFFICE	Last Name	FIRST NAME	BALLOT DESIGNATION	BENT	DIDATES	DIDATE	CAST ¹	OF VOTE	TED ²
NAPA	11/2/2010	Napa Valley Community College	4	Full	Blair	William	Retired College Administrator	No	2	2,740	4,921	55.7%	Yes
(continued)					Ackerman	Lauren	Businesswoman	No	2	2,181	4,921	44.3%	No
		St. Helena Unified		Full	Maher	Sean	Incumbent	Yes	5	2,259	8,960	25.2%	Yes
					Alfaro	Kevin S.	Certified Public Accountant	Yes	5	2,185	8,960	24.4%	Yes
					Smith	Cynthia P.	Attorney	No	5	2,185	8,960	24.4%	Yes
					Miller	Monica	Parent/Businesswoman	No	5	1,632	8,960	18.2%	No
					Clark	Elizabeth K.	No Ballot Designation	No	5	699	8,960	7.8%	No
NEVADA	11/2/2010	Grass Valley Elementary		Full	Michael	Jeanne	Parent	No	5	3,859	15,893	24.3%	Yes
					Taylor	Bonnie	Incumbent	Yes	5	3,298	15,893	20.8%	Yes
					Roediger	Paula	Incumbent	Yes	5	3,297	15,893	20.7%	Yes
					Avery	Rob W.	Incumbent	Yes	5	3,038	15,893	19.1%	No
					Leitherer	Jerald W.	Physical Therapist/Professional	No	5	2,401	15,893	15.1%	No
		Nevada County Office of Education53	1	Full	Slade-Troutman	Marianne	Member, Nevada County Brd of Ed	No	3	15,810	39,147	40.4%	Yes
					Altieri	Robert "Bob"	Nevada County Brd of Ed Trustee	Yes	3	11,945	39,147	30.5%	Yes
					Michael	Trevor	Business Owner	No	3	11,392	39,147	29.1%	No
		Placer County Office of Education54	4	Full	Tokutomi	E. Ken	CPA/Business Owner	Yes	2	2,335	3,765	62.0%	Yes
					Mulsow	Lindsay Dale	College Student	No	2	1,430	3,765	38.0%	No
		Sierra Joint Community College55	1	Full	Rudd	Howard	Small Business Owner	No	2	17,339	31,253	55.5%	Yes
					Gnile	Kelli	Small Businesswoman	No	2	13,914	31,253	44.5%	No
			5	Full	Bartley	Cari Dawson	Small Businesswoman/Editor	No	3	16,763	30,632	54.7%	Yes
					Gardner	Thomas	College Student	No	3	8,529	30,632	27.8%	No
					Plasencia	Gloria E.	Community Volunteer	No	3	5,340	30,632	17.4%	No
ORANGE	6/8/2010	Orange County Office of Education	2	Full	Boyd	David L.	University President	Yes	2	38,419	75,822	50.7%	Yes
					Coronado	Alexandria A. "Alex"	Member, Orange County Board of Ed	No	2	37,403	75,822	49.3%	No
			5	Full	Parker	Elizabeth "Liz" Dorn	Member, Orange County Board of Ed	Yes	3	43,590	90,193	48.3%	Yes
					Miller	Gary V.	Retired Teacher	No	3	25,862	90,193	28.7%	No
					Sellman	Scott	Businessman/Mortgage Broker	No	3	20,741	90,193	23.0%	No
	11/2/2010	Anaheim City		Full	Moreno	Jose F.	Gov Board Member, Anaheim City SD	Yes	5	15,195	59,434	25.6%	Yes
		,			Cole	Jeff	Anaheim Teacher	Yes	5	13,487	59,434	22.7%	Yes
					Blumberg	Sandy	Gov Board Member, Anaheim City SD	Yes	5	13,150	59,434	22.1%	Yes
					Silverman	Jerry	Gov Board Member, Anaheim City SD	No	5	11,715	59,434	19.7%	No
					Everley-Filbeck	Jackie	Anaheim Realtor	No	5	5,887	59,434	9.9%	No

⁵³Multi-county school district. Results for Yuba county are reported separately.

⁵⁴Multi-county school district. Results for El Dorado, Placer, and Sacramento counties are reported separately.

⁵⁵Multi-county school district. Results for El Dorado, Placer, and Sacramento counties are reported separately.

COUNTY	Date	School District	Dis- trict/ Seat	TERM OF OFFICE	Candidate's Last Name	Candidate's First Name	Candidate's Ballot Designation	IN- CUM- BENT	NUMBER OF CAN- DIDATES	VOTES FOR CAN- DIDATE	Total Votes Cast ¹	Per- cent of Vote	Elec- ted ²
ORANGE	11/2/2010	Anaheim Union High		Full	Brandman	Jordan	Gov Board Member, Anaheim UHSD	Yes	5	38,517	144,441	26.7%	Yes
(continued)					Piercy	Anna L.	Gov Board Member, Anaheim UHSD	Yes	5	35,144	144,441	24.3%	Yes
					Domene	Jan	Ed Consultant/Businesswoman	Yes	5	25,289	144,441	17.5%	Yes
					Beckett	Vernon F.	Retired Teacher	No	5	23,845	144,441	16.5%	No
					Moreno	Jose Luis "Joe"	Parent/Eligibility Technician	No	5	21,646	144,441	15.0%	No
		Brea-Olinda Unified		Full	Condiff	Michael	Retired School Teacher	Yes	5	6,248	28,182	22.2%	Yes
					Hall	Bill R.	Gov Board Member, Brea Olinda SD	Yes	5	6,045	28,182	21.4%	Yes
					Rollino	Joe	Gov Board Member, Brea Olinda USD	Yes	5	5,853	28,182	20.8%	Yes
					Hampson	Teresa	Incumbent	Yes	5	5,136	28,182	18.2%	Yes
					Nowers	Sue Anthony	Incumbent	No	5	4,900	28,182	17.4%	No
		Buena Park Elementary		Full	Marshall	Patsy	City Councilwoman/ Bus. woman	Yes	4	4,584	14,863	30.8%	Yes
					Chambers	Brian	Account Manager	Yes	4	3,587	14,863	24.1%	Yes
					Lee	Helen	Businesswoman	Yes	4	3,586	14,863	24.1%	Yes
					Hamblen	Samuel Van	Incumbent	No	4	3,106	14,863	20.9%	No
		Capistrano Unified	3	Short	Alpay	John	San Clemente Commissioner/Bus.man	No	1	69,428	69,428	100.0%	Yes
			4	Full	Bryson	Anna	Gov Board Member, Capistrano USD	Yes	2	55,295	101,260	54.6%	Yes
					Alikhani	Saam	University Student	No	2	45,965	101,260	45.4%	No
			5	Short	Pritchard	Gary	Community College Professor	No	3	43,042	77,306	55.7%	Yes
					Hebbard	Paul	Certified Public Accountant	No	3	19,897	77,306	25.7%	No
					Miller	Gary V.	Retired Teacher	No	3	14,367	77,306	18.6%	No
			6	Full	Addonizio	Ellen	Certified Public Accountant	Yes	2	51,141	95,716	53.4%	Yes
					McNicholas	Martha	Engineering Entrepreneur	No	2	44,575	95,716	46.6%	No
			7	Full	Hatton	Lynn	Small Business Owner	Yes	2	56,375	100,307	56.2%	Yes
					Christensen	Larry	Capistrano USD, Gov Board Member	No	2	43,932	100,307	43.8%	No
		Centralia Elementary		Full	Harding	Megan	Teacher	Yes	7	5,196	26,384	19.7%	Yes
					Trinkle	Irv	Retired Navy Chief	Yes	7	4,324	26,384	16.4%	Yes
					Jordan	Lisa	Businessowner/Consultant/Parent	Yes	7	4,155	26,384	15.7%	Yes
					Montez	Art	Member, Board of Ed, Centralia SD	No	7	4,091	26,384	15.5%	No
					Pellicano	Lisa	School Clerical Employee	No	7	3,439	26,384	13.0%	No
					Sequeira	Kevin	Mechanical Engineer/Parent	No	7	2,657	26,384	10.1%	No
					Torres	Brenda	Office Manager/Parent	No	7	2,522	26,384	9.6%	No
		Coast Community College	1	Full	Moreno	Jim	Trustee Area 1, Coast CCD	Yes	2	101,092	159,160	63.5%	Yes
					Jenkins	Shana Christina	Community Volunteer	No	2	58,068	159,160	36.5%	No

			DIS- TRICT/	TERM OF	CANDIDATE'S	CANDIDATE'S	CANDIDATE'S	IN- CUM-	NUMBER OF CAN-	VOTES FOR CAN-	Total Votes	Per- cent	Ele
COUNTY	Date	SCHOOL DISTRICT	SEAT	OFFICE	LAST NAME	FIRST NAME	BALLOT DESIGNATION	BENT	DIDATES	DIDATE	CAST ¹	OF VOTE	TE
DRANGE	11/2/2010	Coast Community College	5	Full	Grant	David A.	Retired College President	Yes	3	70,071	159,082	44.0%	Ye
continued)					Riddle	Lynne	Retired Federal Judge	No	3	55,511	159,082	34.9%	No
					Mosley	Bob	Educator/Retired Policeman	No	3	33,500	159,082	21.1%	No
		Cypress Elementary		Full	Wagner	Valeri Peters	Incumbent	Yes	4	6,417	24,225	26.5%	Ye
					Blount	Steve	Corporate Controller	Yes	4	6,224	24,225	25.7%	Y
					Giese	David H.	Incumbent	Yes	4	6,142	24,225	25.4%	Y
					Mahony	Michael	Business Owner	No	4	5,442	24,225	22.5%	Ν
		Fountain Valley Elementary		Full	Crandall	Sandra	Retired Educator	Yes	5	9,282	40,230	23.1%	Y
					Edwards	Judy	Gov Brd Mbr, Fountain Valley SD	Yes	5	8,614	40,230	21.4%	Y
					Templin	James "Jimmy"	Public School Administrator	Yes	5	7,817	40,230	19.4%	Y
					Weiss	Nicola	Trustee, Fountain Valley SD	No	5	7,450	40,230	18.5%	Ν
					Giuseffi	Rochelle	Retired Educator	No	5	7,067	40,230	17.6%	Ν
		Fullerton Elementary		Full	Thompson	Chris	Fullerton Businessman/Parent	Yes	4	16,405	58,326	28.1%	Y
					Catlin-Meyer	Janny	Retired Teacher	Yes	4	15,812	58,326	27.1%	Y
					Berryman	Beverly	Incumbent	Yes	4	14,098	58,326	24.2%	Y
					Thakur	Aaruni	Children's Court Attorney	No	4	12,011	58,326	20.6%	Ν
		Fullerton Joint Union High ⁵⁶		Full	Singer	Robert A. "Bob"	Gov Brd Member, Fullerton JUHSD	Yes	5	25,292	107,443	23.5%	Y
					Hathaway	Robert N. "Bob"	Gov Brd Member, Fullerton JUHSD	Yes	5	24,861	107,443	23.1%	Y
					Buchi	Marilyn	Gov Board Member, Fullerton JUHSD	Yes	5	24,404	107,443	22.7%	Y
					Calhoun	Vicki R.	Educator/Scholarship Administrator	No	5	20,199	107,443	18.8%	Ν
					Sanchez	Nadia	Student/Care Provider	No	5	12,687	107,443	11.8%	Ν
		Garden Grove Unified		Full	Harden	Bob	Gov Board Member, Garden Grove USD	Yes	5	29,286	90,313	32.4%	Y
					Nguyen	Lan Quoc	Governing Board Member	Yes	5	23,003	90,313	25.5%	Y
					Nguyen	Bao Quoc	Educator	No	5	18,085	90,313	20.0%	Ν
					Tucker	Bob	Labor Relations Representative	No	5	11,942	90,313	13.2%	Ν
					Curtis	Shaun M.	Municipal Administrative Analyst	No	5	7,997	90,313	8.9%	Ν
		Huntington Beach City Elementary		Full	Carey	Shirley A.	Gov Brd Mbr, Huntington Beach City SD	Yes	4	16,172	55,143	29.3%	Y
					Saylor	Rosemary	Gov Brd Mbr, Huntington Beach City SD	Yes	4	14,777	55,143	26.8%	Y
					Jaffe	Celia	Gov Brd Mbr, Huntington Beach City SD	Yes	4	14,597	55,143	26.5%	Y
					Fishel	Rob	Businessman	No	4	9,597	55,143	17.4%	Ν

⁵⁶Multi-county school district. Results for Los Angeles county are reported separately.

County	Date	SCHOOL DISTRICT	Dis- trict/ Seat	TERM OF OFFICE	Candidate's Last Name	Candidate's First Name	Candidate's Ballot Designation	IN- CUM- BENT	NUMBER OF CAN- DIDATES	VOTES FOR CAN- DIDATE	Total Votes Cast ¹	Per- cent of Vote	Elec- ted ²
ORANGE	11/2/2010	Huntington Beach Union High		Full	Castrey	Bonnie	Gov Brd Mbr, Huntington Beach UHSD	Yes	6	46,147	208,193	22.2%	Yes
(continued)					lverson	Kathleen "Kathy"	Retired Teacher	Yes	6	45,781	208,193	22.0%	Yes
					Garland	Brian	Gov Brd Mbr, Huntington Beach UHSD	Yes	6	43,958	208,193	21.1%	Yes
					Nguyen	Charlie Chi Manh	Engineer/Business Owner	No	6	27,357	208,193	13.1%	No
					Clemens	Anji	Educator/Business Consultant	No	6	25,518	208,193	12.3%	No
					Dern	Tom	Businessman	No	6	19,432	208,193	9.3%	No
		Irvine Unified		Full	Wallin	Sharon	Governing Board Member, Irvine USD	Yes	3	29,673	67,072	44.2%	Yes
					Huntley-Fenner	Gavin	Governing Board Member, Irvine USD	Yes	3	25,366	67,072	37.8%	Yes
					Hoffman	Jodie Lu Stout	Education Evaluation Consultant	No	3	12,033	67,072	17.9%	No
		La Habra City Elementary		Full	Baltes	Sandi	Retired Teacher/Principal	Yes	5	6,867	22,760	30.2%	Yes
					Brown	Sharon H.	Gov Board Member, La Habra City SD	Yes	5	4,833	22,760	21.2%	Yes
					Navarro-Edwards	Linda	Gov Board Member, La Habra City SD	Yes	5	4,319	22,760	19.0%	Yes
					Gould	Amber L.	HR Manager	No	5	4,147	22,760	18.2%	No
					Jacobson	Kevin	Insurance Agent/Parent	No	5	2,594	22,760	11.4%	No
		Lowell Joint Elementary57		Full	Barber	Darin W.	Governing Board Member, Lowell JSD	Yes	8	1,390	8,144	17.1%	Ye
					Hinz	William "Bill"	Educator/Business Owner	No	8	1,354	8,144	16.6%	Yes
					Salinas	Melissa A.	Parent/Local Businesswoman	No	8	1,229	8,144	15.1%	No
					Shackelford	Anastasia	Mathematics Teacher	No	8	1,230	8,144	15.1%	Ye
					Dunford	Gene N.	Commercial Banker	No	8	841	8,144	10.3%	No
					Сох	Doug	Programs Manager/Parent	No	8	742	8,144	9.1%	No
					De Mera	Kevin M.	Parent/Businessman/Historian	No	8	682	8,144	8.4%	No
					Rockenbach	Patrick G.	Parent/Process Manager	No	8	676	8,144	8.3%	No
		Magnolia Elementary		Full	Wallace	Esther H.	Gov Board Member, Magnolia SD	Yes	5	5,064	19,999	25.3%	Yes
					Quintana	Barbara G.	Governing Board Member, Magnolia SD	Yes	5	4,736	19,999	23.7%	Ye
					Breeden, Jr.	Clifford E.	Governing Board Member, Magnolia SD	Yes	5	3,898	19,999	19.5%	Yes
					Alvarez	Olga	Public School Teacher	No	5	3,203	19,999	16.0%	No
					Shields	Gary	Retired Deputy Sheriff	No	5	3,098	19,999	15.5%	No
		Newport-Mesa Unified	2	Full	Foley	Katrina	City Councilmember/ Businesswoman	Yes	2	27,096	49,847	54.4%	Ye
					Collier	Michael B.	Gov Brd Mbr Newport-Mesa USD, #2	No	2	22,751	49,847	45.6%	No
			5	Full	Franco	Judy	Gov Brd Mbr Newport-Mesa USD, #5	Yes	2	30,303	50,721	59.7%	Yes
					Zimmerman	Loretta A.	Retired Municipal Administrator	No	2	20,418	50,721	40.3%	No

County	Date	School District	DIS- TRICT/ SEAT	TERM OF OFFICE	Candidate's Last Name	Candidate's First Name	CANDIDATE'S BALLOT DESIGNATION	IN- CUM- BENT	NUMBER OF CAN- DIDATES	VOTES FOR CAN- DIDATE	Total Votes Cast ¹	Per- cent of Vote	Elec- ted ²
ORANGE	11/2/2010	North Orange County CC58	2	Full	Dunsheath	Barbara	Professor/College Trustee	Yes	2	103,300	175,769	58.8%	Yes
(continued)		0			Keenan	Tim	Small Business Owner	No	2	72,469	175,769	41.2%	No
			3	Full	Brown	Jeffrey P.	Trustee, North Orange County CCD	Yes	2	113,796	166,313	68.4%	Yes
					Barron	Ruben	Retired Deputy Superintendent	No	2	52,517	166,313	31.6%	No
			4	Full	Miller	Donna	Trustee, North Orange County CCD, #4	Yes	2	112,454	169,896	66.2%	Yes
					Allen	Darlene	Attorney/Business Owner	No	2	57,442	169,896	33.8%	No
		Ocean View Elementary		Full	Pellman	Tracy	Gov Board Member, Ocean View SD	Yes	5	15,248	55,837	27.3%	Yes
		,			Briscoe	John	Gov Brd Mbr, Ocean View SD	Yes	5	12,883	55,837	23.1%	Yes
					Ortiz	John	Paraeducator Special Education	Yes	5	10,613	55,837	19.0%	Yes
					Clemens	George W.	Incumbent	No	5	10,089	55,837	18.1%	No
					Rodden	Brian Joseph	Businessman	No	5	7,004	55,837	12.5%	No
		Orange Unified	1	Full	Singer	Diane	Teacher/Businesswoman	Yes	3	30,914	54,527	56.7%	Yes
					Ngyuen	Christopher H.	Education Policy Advisor	No	3	20,668	54,527	37.9%	No
					Persaud	Harry	Lecturer	No	3	2,945	54,527	5.4%	No
			4	Full	Moffat	Kathy	Governing Board Member, Orange USD	Yes	3	24,318	54,137	44.9%	Yes
					Cohn	Larry D.	Orange County Businessman/Parent	No	3	18,423	54,137	34.0%	No
					Todd	Paul	Retired Teacher/Administrator	No	3	11,396	54,137	21.1%	No
			5	Full	Surridge	Timothy L. "Tim"	Orange County Teacher/Businessman	Yes	2	27,480	53,036	51.8%	Yes
					Nichols	Kimberlee	Gov Brd Mbr Orange USD Area 5	No	2	25,556	53,036	48.2%	No
			7	Full	Ledesma	Rick	Gov Brd Mbr Orange USD Area 7	Yes	2	39,413	54,561	72.2%	Yes
					Rocco	Steve	Retired Educator/Caregiver	No	2	15,148	54,561	27.8%	No
		Placentia-Yorba Linda Unified		Full	Freeman	Karin M.	Gov Brd Mbr Placentia-Yorba Linda USD	Yes	4	26,390	69,415	38.0%	Yes
					Buck	Carrie	Special Education Paraprofessional	Yes	4	15,781	69,415	22.7%	Yes
					Palmer	Kim	Appointed Board Member	No	4	15,563	69,415	22.4%	No
					Bullard	Dennis	Retired Educator	No	4	11,681	69,415	16.8%	No
		Placentia-Yorba Linda Unified		Short	Carmona	Judi	Retired Teacher	No	5	17,937	43,367	41.4%	Yes
					Stull	Roni Castillo	Community Volunteer	No	5	10,182	43,367	23.5%	No
					Hellebrand	Janine	Small Business Owner	No	5	6,928	43,367	16.0%	No
					Eckles	Susan M.	Educator/Retired Deputy	No	5	5,751	43,367	13.3%	No
					Brunette	Jim	Systems Consultant	No	5	2,569	43,367	5.9%	No
		Santa Ana Unified		Full	Palacio	John	Member, Board of Ed., Santa Ana USD	Yes	4	16,164	45,516	35.5%	Yes
					Yamagata-Noji	Audrey	Member, Board of Ed., Santa Ana USD	Yes	4	11,913	45,516	26.2%	Yes
					Pedroza	Arturo "Art"	Teacher/Safety Consultant	No	4	10,560	45,516	23.2%	No
					Morris	Jeffrey K.	Pastor/Educator	No	4	6,849	45,516	15.0%	No

⁵⁸Multi-county school district. Results for Los Angeles county are reported separately.

County	Date	School District	Dis- trict/ Seat	TERM OF OFFICE	Candidate's Last Name	Candidate's First Name	Candidate's Ballot Designation	IN- CUM- BENT	NUMBER OF CAN- DIDATES	VOTES FOR CAN- DIDATE	Total Votes Cast ¹	Per- cent of Vote	Elec- ted ²
ORANGE	11/2/2010	South Orange County Community College	2	Full	Prendergast, III	Thomas "T.J."	Teacher/Aquatics Coach	Yes	2	115,304	226,501	50.9%	Yes
(continued)					Muldoon	Kevin M.	South Orange County Businessman	No	2	111,197	226,501	49.1%	No
			4	Full	Padberg	Nancy	Brd Mber, S. Orange County CCD, TA 4	Yes	2	138,903	220,980	62.9%	Yes
					Frost	Jack	Retired Electronics Engineer	No	2	82,077	220,980	37.1%	No
			5	Full	Milchiker	Marcia	Brd Mber, S. Orange County CCD, TA 5	Yes	2	141,110	215,110	65.6%	Yes
					Case	Jill E.	Health Facilities Evaluator	No	2	74,000	215,110	34.4%	No
		Tustin Unified		Full	Davis	Lynn R.	Governing Board Member, Tustin USD	Yes	4	18,178	47,426	38.3%	Yes
					Abelove	Jonathan	Governing Board Member, Tustin USD	Yes	4	17,321	47,426	36.5%	Yes
					Hahn	Kirk O.	Endocrinologist/Patent Agent	No	4	6,637	47,426	14.0%	No
					Estrada	Manny	Labor Relations Representative	No	4	5,290	47,426	11.2%	No
		Westminster Elementary		Full	Mangold	Mary	Gov Board Member, Westminster SD	Yes	4	11,269	40,205	28.0%	Yes
		2			Nguyen	Andrew	Gov Board Member, Westminster SD	Yes	4	10,846	40,205	27.0%	Yes
					Bridgewaters	K. David	Gov Board Member, Westminster SD	Yes	4	9,403	40,205	23.4%	Yes
					Zell	Ronald	Retired Principal	No	4	8,687	40,205	21.6%	No
PLACER	6/8/2010	Sacramento County Office of Education ⁵⁹	2	Full	Gayle	Frederick	Teacher/Management Analyst	No	3	86	203	42.4%	Yes
					Rivas	Brian	Education Policy Advocate	Yes	3	62	203	30.5%	No
					Garcia	Francisco R.	Parent/County Employee	No	3	51	203	25.1%	No
	11/2/2010	Center Joint Unified60		Full	Wilson	Donald E.	Veterans Consultant/Parent	Yes	5	129	522	24.7%	Yes
					Williams	Libby A.	Incumbent	Yes	5	128	522	24.5%	Yes
					Kelley	Kelly	School Finance Secretary	No	5	104	522	19.9%	Yes
					Hunt	Jeremy	Educator	No	5	90	522	17.2%	No
					Blenner	Gary N.	School Board Trustee	Yes	5	71	522	13.6%	No
		Colfax Elementary		Full	Nissen	Bruce J.	Colfax Business Owner	No	4	980	3,093	31.7%	Yes
					Gibbs	Michelle C.	Incumbent	Yes	4	831	3,093	26.9%	Yes
					Ackerman	David	Business Owner	Yes	4	738	3,093	23.9%	Yes
					Held	Troy	Attorney/Administrator	No	4	526	3,093	17.0%	No
				Short	Goodrich	D.	Parent/Recorder Technician	No	2	801	1,601	50.0%	Yes
					LaBrecque	Janelle	Incumbent	Yes	2	792	1,601	49.5%	No
		Eureka Union Elementary		Full	Teed-Bose	Eric J.	BUSINESSMAN	No	4	5,790	18,894	30.6%	Yes
					Sheehy	Andy	Nonprofit Executive Director	No	4	4,839	18,894	25.6%	Yes
					Davis	Jerri L.	EUSD Board Trustee	Yes	4	4,395	18,894	23.3%	Yes
					Brooding	John	Training Manager	No	4	3,799	18,894	20.1%	No

⁵⁹Multi-county school district. Results for Sacramento county are reported separately.

⁶⁰Multi-county school district. Results for Sacramento county are reported separately.

County	Date	School District	DIS- TRICT/ SEAT	TERM OF OFFICE	Candidate's Last Name	Candidate's First Name	Candidate's Ballot Designation	IN- CUM- BENT	NUMBER OF CAN- DIDATES	VOTES FOR CAN- DIDATE	Total Votes Cast ¹	Per- cent of Vote	Elec- ted ²
PLACER	11/2/2010	Foresthill Union Elementary		Full	Rector	Loretta M.	Retired Teacher	No	7	1,140	6,512	17.5%	Yes
(continued)					Fitzgerald	Patty	Incumbent	Yes	7	1,028	6,512	15.8%	Yes
. ,					Linstadt	Eren Mikell	Educator/Parent	No	7	970	6,512	14.9%	Yes
					Wilson	Josh	Governing Board Member	Yes	7	941	6,512	14.5%	No
					Walters	Christopher	Computer Technician	No	7	908	6,512	13.9%	No
					Everett	Karen	Educator/Parent	No	7	801	6,512	12.3%	No
					Del Papa	Roger Todd	Parent/Social Worker	No	7	713	6,512	10.9%	No
		Loomis Union Elementary	5	Full	Baker	Ann R.	Parent	No	2	5,596	8,443	66.3%	Yes
					Rudolph	Tim	Incumbent	Yes	2	2,815	8,443	33.3%	No
		Los Rios Community College61	1	Full	Johnson	Dustin	Apnt. Gov Board Member, Los Rios CCD	No	2	73	126	57.9%	Yes
					Wagner	Jacob	Computer Programmer	No	2	53	126	42.1%	No
		Newcastle Elementary		Full	Leydon	Michael T.	Incumbent	Yes	4	508	1,871	27.2%	Yes
		-			Hansen	Ken W.	Retired School Principal	Yes	4	483	1,871	25.8%	Yes
					Gillmore	Sarah	Civil Engineer	No	4	457	1,871	24.4%	Yes
					Brinkman	Tom	Retired Engineer	No	4	408	1,871	21.8%	No
		Placer County Office of Education62	1	Full	Tomasini	Bob	Retired Educator	Yes	3	16,883	31,040	54.4%	Yes
					Wilder	Mark A.	Retired US Army	No	3	7,765	31,040	25.0%	No
					Mulsow	Desiree Amanda	Parent	No	3	6,280	31,040	20.2%	No
			2	Full	Jones	Suzanne	Businesswoman/Attorney	No	3	6,094	15,347	39.7%	Yes
					Sanders	Trevor H.	Appointed Member Board of Education	No	3	5,279	15,347	34.4%	No
					Euerle	Lorene A.	State Education Consultant	No	3	3,907	15,347	25.5%	No
			4	Full	Tokutomi	E. Ken	CPA/Business Owner	Yes	2	13,574	19,168	70.8%	Yes
					Mulsow	Lindsay Dale	College Student	No	2	5,513	19,168	28.8%	No
		Placer Hills Union Elementary		Full	Gunderson	Cynthia J.	Incumbent	Yes	4	3,142	10,850	29.0%	Yes
					Moore	Patricia J.	Business Owner	No	4	3,056	10,850	28.2%	Yes
					Taylor	Norma J.	Incumbent	Yes	4	2,670	10,850	24.6%	Yes
					Palomino	Tom	No Ballot Designation	No	4	1,904	10,850	17.5%	No
		Placer Union High	3	Full	Wallgren	Charles "Chick"	Retired Teacher	No	2	16,633	29,546	56.3%	Yes
					Hachmeister	Carol J.	Incumbent	Yes	2	12,740	29,546	43.1%	No
		Rocklin Unified		Full	Lang	Wendy	Rocklin Unified School District Trustee	Yes	5	10,042	40,496	24.8%	Yes
					Lowell	Todd	Rocklin Unified School District Trustee	Yes	5	9,186	40,496	22.7%	Yes
					Paul	Steve	Rocklin Unified School District Trustee	Yes	5	8,691	40,496	21.5%	Yes
					Tingler	Amanda "Manndie"	Family Counselor	No	5	6,515	40,496	16.1%	No
					Moeller	Glenn L.	Civil Engineer	No	5	5,871	40,496	14.5%	No

⁶¹Multi-county school district. Results for Sacramento county are reported separately.

⁶²Multi-county school district. Results for El Dorado, Nevada, and Sacramento counties are reported separately.

			DIS- TRICT/	TERM OF	CANDIDATE'S	CANDIDATE'S	Candidate's	IN- CUM-	NUMBER OF CAN-	VOTES FOR CAN-	Total Votes	Per- cent	Elec-
COUNTY	Date	School District	Seat	OFFICE	Last Name	FIRST NAME	BALLOT DESIGNATION	BENT	DIDATES	DIDATE	CAST ¹	OF VOTE	TED ²
PLACER	11/2/2010	Roseville City Elementary		Full	Romero	Hallie H.	Parent	No	5	11,191	47,564	23.5%	Yes
(continued)					Aguilera	Rene	Incumbent	Yes	5	10,321	47,564	21.7%	Yes
					Vlahos	James "Brian"	Business Representative/Parent	No	5	10,010	47,564	21.0%	Yes
					Hickey	Ronald T.	Public School Administrator	No	5	8,603	47,564	18.1%	No
					Premo	Stella	Appointed Incumbent	No	5	7,213	47,564	15.2%	No
		Roseville Joint Union High63		Full	Huber	Scott E.	Board Member	Yes	4	21,582	63,901	33.8%	Yes
					Park	Linda M.	Small Business Owner	No	4	18,919	63,901	29.6%	Yes
					Rojas	Kathleen	Business Attorney	No	4	14,406	63,901	22.5%	No
					Wesp	Daniel	Deputy District Attorney	No	4	8,736	63,901	13.7%	No
		Sierra Joint Community College64	1	Full	Gnile	Kelli	Small Businesswoman	No	2	50,907	100,603	50.6%	Yes
					Rudd	Howard	Small Business Owner	No	2	49,235	100,603	48.9%	No
			5	Full	Bartley	Cari Dawson	Small Businesswoman/Editor	No	3	54,989	99,454	55.3%	Yes
					Gardner	Thomas	College Student	No	3	25,027	99,454	25.2%	No
					Plasencia	Gloria E.	Community Volunteer	No	3	19,058	99,454	19.2%	No
		Western Placer Unified	3	Full	Wyatt	Kris	Retired Teacher	No	4	10,242	24,707	41.5%	Yes
					Armitage	Damian	Auditor	No	4	5,369	24,707	21.7%	Yes
					Gage	Terry O.	Appointed Incumbent	No	4	4,927	24,707	19.9%	No
					Stevenson	Ana P.	Trustee/WPUSD	Yes	4	4,072	24,707	16.5%	No
		Yuba Community College65	2	Full	Wheeler	David	College Professor/Businessman	No	7	12	33	36.4%	Yes
					Basrai	Sarb	Farmer/Businessman	No	7	6	33	18.2%	No
					Garcia	Ernest	Dentist	No	7	5	33	15.2%	No
					De Franco	Michael W.	Student	No	7	4	33	12.1%	No
					Falzett	Bill	Educator	No	7	3	33	9.1%	No
					Chima	Lal	Retired Counselor/Teacher	No	7	2	33	6.1%	No
					Johal	Baldev S.	Chief Business Officer	No	7	1	33	3.0%	No
PLUMAS		No School District Contests											
RIVERSIDE	11/2/2010	Beaumont Unified		Full	Lara	Susan M. "Susie"	Incumbent	Yes	5	5,940	24,453	24.3%	Yes
					De Longchamp	Margaret	Parent/Business Owner	No	5	5,815	24,453	23.8%	Yes
					Poulter	Janelle Wohlmuth	Educator	No	5	4,513	24,453	18.5%	Yes
					Sanchez	David Anthony	Incumbent	Yes	5	4,267	24,453	17.4%	No
					Layte	Thomas "Tom"	Business Owner	No	5	3,918	24,453	16.0%	No

⁶³Multi-county school district. Results for Sacramento are reported separately.

⁶⁴Multi-county school district. Results for El Dorado, Nevada, and Sacramento counties are reported separately.

⁶⁵Multi-county school district. Results for Butte, Colusa, Sutter, Yolo, and Yuba counties are reported separately.

County	Date	School District	Dis- trict/ Seat	TERM OF OFFICE	Candidate's Last Name	Candidate's First Name	Candidate's Ballot Designation	IN- CUM- BENT	NUMBER OF CAN- DIDATES	VOTES FOR CAN- DIDATE	Total Votes Cast ¹	Per- cent of Vote	Elec ted ²
RIVERSIDE	11/2/2010	Coachella Valley Unified66	1	Full	Vargas	Anna Lisa	Non-Profit Director	No	4	3,614	10,104	35.8%	Yes
(continued)		,			Duarte	Juanita	Incumbent	Yes	4	2,859	10,104	28.3%	Yes
					Maldonado	Gloria G.	Incumbent	Yes	4	2,128	10,104	21.1%	No
					Mendoza	Jerardo "Jerry"	Corporate Employee	No	4	1,503	10,104	14.9%	No
			2	Full	Toledo	Elizabeth R.	Incumbent	Yes	2	4,926	7,126	69.1%	Ye
					Wells	Mike	No Ballot Designation	No	2	2,200	7,126	30.9%	No
			3	Full	Kamper	Lowell	Educator/Parent	No	2	4,696	6,918	67.9%	Ye
					Palmer	Shirley Lee M.	Appointed Incumbent	No	2	2,222	6,918	32.1%	No
		Colton Joint Unified67	1	Full	Ceniceros	Randall	Healthcare Supervisor	No	2	152	212	71.7%	Ye
					Mendoza-Ware	Marge	Incumbent	Yes	2	60	212	28.3%	No
			2	Full	Tabera	Pilar	Business Owner	No	3	124	272	45.6%	Ye
					Albiso	Mel	Board Member, Colton Joint USD	Yes	3	79	272	29.0%	Ye
					Armenta, Jr.	Robert D.	Incumbent	Yes	3	69	272	25.4%	No
			3	Full	Kowalski	Roger	Retired Educator	No	3	145	209	69.4%	Y
					Peralta	Sharon	Postal Union Steward	No	3	35	209	16.7%	Ν
					Collins	Ryan	Union Organizer	No	3	29	209	13.9%	N
		Corona-Norco Unified		Full	Zickefoose	John "Mr. Z"	Library/Literacy Coordinator	No	6	20,619	72,746	28.3%	Ye
					Newberry	Bill	School Foundation President	No	6	13,164	72,746	18.1%	Y
					Green	Steven	Teacher	No	6	12,762	72,746	17.5%	N
					Husen	Doug	Pastor/Business Consultant	No	6	10,683	72,746	14.7%	No
					Doughty	Gretchen	Parent	No	6	8,937	72,746	12.3%	N
					Deedrick	Greg	Retired Deputy Sheriff	No	6	6,581	72,746	9.0%	N
		Desert Sands Unified		Full	Griffith	Donald B.	Incumbent	Yes	4	18,718	62,259	30.1%	Ye
					Duran	Michael Alexander	Incumbent	Yes	4	17,182	62,259	27.6%	Ye
					Homer	Nick	Non-Profit Executive/Teacher	No	4	14,648	62,259	23.5%	N
					Harper	Allen	Operating Engineer/Investor	No	4	11,711	62,259	18.8%	No
		Hemet Unified	2	Full	Bakkom	Paul	Retired Teacher	No	2	20,032	29,025	69.0%	Ye
					Petri	Phyllis L.	Incumbent	Yes	2	8,993	29,025	31.0%	Ν
			3	Full	Wojcik	Joe	Parent/Attorney	Yes	4	17,851	42,708	41.8%	Y
					Valenzuela	Horacio "Ross"	Retired Educator/Librarian	No	4	10,907	42,708	25.5%	Y
					Little	Jim	Retired School Employee	No	4	9,921	42,708	23.2%	N
					Sandoval	Jayson D.	Motor Vehicle Representative	No	4	4.029	42,708	9.4%	N

⁶⁶Multi-county school district. Results for Imperial county are reported separately.

⁶⁷Multi-county school district. Results for San Bernardino county are reported separately.

County	Date	School District	Dis- trict/ Seat	Term of Office	Candidate's Last Name	Candidate's First Name	Candidate's Ballot Designation	IN- CUM- BENT	NUMBER OF CAN- DIDATES	VOTES FOR CAN- DIDATE	Total Votes Cast ¹	Per- cent of Vote	ELEC
RIVERSIDE	11/2/2010	Jurupa Unified	1	Full	Schafer	Brian Jon	Entrepreneur	No	2	6,980	13,348	52.3%	Yes
(continued)					Rodriguez	Mike	Incumbent	Yes	2	6,368	13,348	47.7%	No
			3	Full	Burns	Mary L.	Museum Education Director	Yes	4	5,015	12,993	38.6%	Yes
					Cornejo	Руе	Bilingual Elementary Teacher	No	4	3,848	12,993	29.6%	No
					James	Ezell	Retired Businessman	No	4	2,325	12,993	17.9%	No
					Cherry	Johnnie "John"	Substitute Teacher	No	4	1,805	12,993	13.9%	No
		Jurupa Unified	5	Full	Mendez	Erasmo "Memo"	Retired Educator	No	5	3,092	13,046	23.7%	Ye
					Brewer	Dawn	Board Member	Yes	5	2,963	13,046	22.7%	No
					Todd	John M.	Retired Educator	No	5	2,719	13,046	20.8%	No
					Muniz	Armando	Retired Educator	No	5	2,490	13,046	19.1%	No
					Arganda	Melody "Dee Dee"	Middle School Teacher	No	5	1,782	13,046	13.7%	No
		Lake Elsinore Unified		Full	Crippen	Stan	Retired School Teacher	No	6	11,068	46,835	23.6%	Ye
					Dodd	Heidi	Businesswoman	No	6	9,906	46,835	21.2%	Y
					Thomas	Tom	School Board President	Yes	6	9,279	46,835	19.8%	Y
					Hernandez, IV	Ralph	Account Executive/Educator	No	6	6,628	46,835	14.2%	Ν
					Cousins	Kim Joseph	Businessman/Accountant	Yes	6	6,244	46,835	13.3%	Ν
					McMahon	Amy	LVN	No	6	3,710	46,835	7.9%	Ν
		Moreno Valley Unified		Full	Rios	Mike	Embezzlement Fraud Investigator	No	8	9,476	57,089	16.6%	Ye
					Holguin	Jesus M.	Gov Board Member, Moreno Valley USD	Yes	8	9,320	57,089	16.3%	Y
					Johnson, Jr.	Cleveland "C.J."	Church Board Member	No	8	8,673	57,089	15.2%	Y
					Valdepena	Oscar	Parent/Businessman/CEO	No	8	7,244	57,089	12.7%	Ν
					Ashe	Jacqueline "Jackie"	Counselor/School Trustee	Yes	8	7,118	57,089	12.5%	Ν
					Васа	Victoria	Incumbent	Yes	8	5,976	57,089	10.5%	Ν
					Gaynor	Arlen H.	School Assistant Principal	No	8	5,662	57,089	9.9%	Ν
					Schoelles	George	Local Business President	No	8	3,620	57,089	6.3%	N
		Nuview Union Elementary		Full	McCabe	David	Professor of Education	No	5	1,189	4,335	27.4%	Y
					Lauda	Shari S.	Governing Board Member	Yes	5	1,025	4,335	23.6%	Y
					McGinty	Robert "Bob"	Businessman	No	5	862	4,335	19.9%	Y
					Simpson	Robert "Bob"	Incumbent	Yes	5	713	4,335	16.4%	Ν
					Busch	Charlene M.	Incumbent	Yes	5	546	4,335	12.6%	Ν
		Palm Springs Unified		Full	Cornett	Karen	Retired Educator	No	4	17,297	65,202	26.5%	Y
					Jeandron	Gary	Board Member/Teacher	Yes	4	16,881	65,202	25.9%	Y
					Blake	Justin	Board Member/Teacher	Yes	4	16,601	65,202	25.5%	Y
					Borba	Craig	Retired Assistant Superintendent	No	4	14,423	65,202	22.1%	Ν

COUNTY	Date	School District	DIS- TRICT/ TERM OF SEAT OFFICE	Candidate's Last Name	Candidate's First Name	Candidate's Ballot Designation	IN- CUM- BENT	NUMBER OF CAN- DIDATES	VOTES FOR CAN- DIDATE	Total Votes Cast ¹	Per- cent of Vote	Elec- ted ²
RIVERSIDE	11/2/2010	Riverside Community College	Full	Blumenthal	Virginia M.	Riverside CCD Trustee	Yes	8	70,274	331,472	21.2%	Yes
(continued)				Green	Janet Mary	College Trustee/Administrator	Yes	8	49,697	331,472	15.0%	Yes
				Davis	Samuel	Teacher/Educator	No	8	45,221	331,472	13.6%	Yes
				Davidson	lan	Small Business Owner	No	8	40,939	331,472	12.4%	No
				Willis	Gloria	Retired Educator	No	8	39,672	331,472	12.0%	No
				Frandsen	Grey	Chief Executive Officer	No	8	32,148	331,472	9.7%	No
				Anderson	Delorise	Retired Teacher	No	8	30,021	331,472	9.1%	No
				Terrell	Daryl	Sales Associate	No	8	23,500	331,472	7.1%	No
		San Bernardino Community College68	Full	Ramos	James C.	Board Member, San Bernardino CCD	Yes	5	874	3,617	24.2%	Yes
				Ferracone	Donna	Retired Teacher/Nurse	No	5	774	3,617	21.4%	Yes
				Singer	Don	Board Member, San Bernardino CCD	Yes	5	708	3,617	19.6%	Yes
				Boyle	Richard David	President, Education Foundation	No	5	640	3,617	17.7%	No
				Nydam	Don	Business Owner	No	5	621	3,617	17.2%	No
		San Jacinto Unified	Full	Rex	Deborah "Debbi"	Parent	Yes	5	2,964	10,473	28.3%	Yes
				Schouten	John W.	Retired Businessman	Yes	5	2,320	10,473	22.2%	Yes
				Castro	Eloy	Educator	No	5	2,130	10,473	20.3%	No
				Bourbeau	Brett R.	Educator	No	5	1,805	10,473	17.2%	No
				Caldwell	Michael	Professional Land Surveyor	No	5	1,254	10,473	12.0%	No
		Temecula Valley Unified	Full	Shafer	Richard	Incumbent	Yes	4	16,969	60,259	28.2%	Yes
				Brown	Bob	Incumbent	Yes	4	16,752	60,259	27.8%	Yes
				O'Neal	Vincent	Incumbent	Yes	4	16,661	60,259	27.6%	Yes
				Garcia	Angel	College Student	No	4	9,877	60,259	16.4%	No
		Val Verde Unified	Full	Vargas	Michael M.	Police Sergeant	No	6	4,113	18,819	21.9%	Yes
				Sawyerr	Wraymond	School Board President	Yes	6	3,955	18,819	21.0%	Yes
				Yarbrough	D. Shelly	Businesswoman/Board Member	Yes	6	3,117	18,819	16.6%	Yes
				Kirkland	Marla	Infant/Toddler Educator	Yes	6	2,942	18,819	15.6%	No
				Aaron	Casuandra	School District Employee	No	6	2,593	18,819	13.8%	No
				Hiers	Radene Ramos	Community Organizer	No	6	2,099	18,819	11.2%	No
		Yucaipa-Calimesa Joint Unified	Full	Ingram	Patricia "Patty"	Gov Brd Mber, Yucaipa-Calimesa JUSD	Yes	3	1,018	2,610	39.0%	Yes
				Russo	Matt	Educator/Administrator/Parent	No	3	847	2,610	32.5%	Yes
				Brown	Sue	Incumbent	Yes	3	745	2,610	28.5%	No

⁶⁸Multi-county school district. Results for San Bernardino county are reported separately.

County	Date	School District	Dis- trict/ Seat	Term of Office	Candidate's Last Name	Candidate's First Name	Candidate's Ballot Designation	IN- CUM- BENT	NUMBER OF CAN- DIDATES	VOTES FOR CAN- DIDATE	Total Votes Cast ¹	Per- cent of Vote	Elec- ted ²
SACRAMENTO	6/8/2010	Sacramento County Office of Education69	2	Full	Rivas	Brian	Education Policy Advocate	Yes	3	9,015	22,553	40.0%	Yes
					Gayle	Frederick	Teacher/Management Analyst	No	3	8,019	22,553	35.6%	No
					Garcia	Francisco R.	Parent/County Employee	No	3	5,412	22,553	24.0%	No
			3	Full	Levy	Jackie	Educator	Yes	2	16,669	27,655	60.3%	Yes
					Hedges	Matt	Small Business Owner	No	2	10,889	27,655	39.4%	No
	11/2/2010	Arcohe Union Elementary		Full	Stepps	Bobby	Small Business Owner	Yes	7	693	3,287	21.1%	Yes
					Snow	Melissa	Parent	Yes	7	618	3,287	18.8%	Yes
					McCreery	Mindy	Parent	Yes	7	548	3,287	16.7%	Yes
					Ingram	Jennifer	Parent	No	7	381	3,287	11.6%	No
					Plummer	Gena	Construction Company Owner	No	7	365	3,287	11.1%	No
					Celli	Sherri	Parent	No	7	362	3,287	11.0%	No
					Bridge	Richard	Contractor	No	7	317	3,287	9.6%	No
		Center Joint Unified ⁷⁰		Full	Wilson	Donald E.	Veterans Consultant/Parent	Yes	5	2,232	8,378	26.6%	Yes
					Hunt	Jeremy	Educator	No	5	2,025	8,378	24.2%	Yes
					Kelley	Kelly	School Finance Secretary	No	5	1,605	8,378	19.2%	Yes
					Williams	Libby A.	Incumbent	Yes	5	1,513	8,378	18.1%	No
					Blenner	Gary N.	School Board Trustee	Yes	5	984	8,378	11.7%	No
		Folsom-Cordova Unified		Full	Shaw	Richard	Retired School Principal	Yes	6	12,508	61,858	20.2%	Yes
					Ford	Zak	Workforce Education Coordinator	Yes	6	12,288	61,858	19.9%	Yes
					Short	Ed	Gov Brd Member, Folsom Cordova USD	Yes	6	11,634	61,858	18.8%	Yes
					Miklos	Bill	Financial Executive Manager	No	6	9,034	61,858	14.6%	No
					Hill	Vincent	Parent/Business Owner	No	6	8,799	61,858	14.2%	No
					Melchin	Ron	Parent/Business Attorney	No	6	7,474	61,858	12.1%	No
		Galt Joint Union Elementary ⁷¹		Full	Collier	Jennifer	Community Volunteer	Yes	5	2,956	11,640	25.4%	Yes
					Papineau	Kevin	Police Detective	Yes	5	2,952	11,640	25.4%	Yes
					Cagle	Wesley B.	Parent/Longshoreman	Yes	5	2,381	11,640	20.5%	Yes
					Utile	William	Teacher	No	5	2,269	11,640	19.5%	No
					Bachmann, II	Albert E.	Network Administrator	No	5	1,055	11,640	9.1%	No

⁶⁹Multi-county school district. Results for Placer county are reported separately.

⁷⁰Multi- county school district. Results for Placer county are reported separately.

⁷¹Multi-county school district. Results for San Joaquin county are reported separately.

County	Date	SCHOOL DISTRICT	Dis- trict/ Seat	TERM OF OFFICE	Candidate's Last Name	Candidate's First Name	Candidate's Ballot Designation	IN- CUM- BENT	NUMBER OF CAN- DIDATES	VOTES FOR CAN- DIDATE	Total Votes Cast ¹	Per- cent of Vote	Elec- ted ²
SACRAMENTO	11/2/2010	Galt Joint Union High72		Full	Beck	Mark	Retired Educator/Rancher	Yes	7	3,639	16,651	21.9%	Yes
(continued)					Da Prato	Angela M.	Media Operations/Writer	Yes	7	2,784	16,651	16.7%	Yes
					Oelsner	Art	Small Business Manager	Yes	7	2,309	16,651	13.9%	Yes
					Richardson	Dennis	Governing Board Member	No	7	2,305	16,651	13.8%	No
					Maple	Patrick W.	Business Owner	No	7	2,238	16,651	13.4%	No
					Prouty	Gus	Local Businessman	No	7	1,942	16,651	11.7%	No
					Goethel	Frederick S.	Retired Consultant	No	7	1,413	16,651	8.5%	No
		Los Rios Community College73	1	Full	Johnson	Dustin	Appointed Gov Brd Mbr, Los Rios CCD	No	2	26,945	41,865	64.4%	Yes
					Wagner	Jacob	Computer Programmer	No	2	14,695	41,865	35.1%	No
			2	Full	Jones	Robert G.	Gov Board Member, Los Rios CCD	Yes	2	27,295	54,363	50.2%	Yes
					Massey	Charlie	Small Business Owner	No	2	26,932	54,363	49.5%	No
			6	Full	Ortiz	Deborah	Women's Healthcare Executive	Yes	3	29,918	56,215	53.2%	Yes
					Barnes	Ken	Small Business Owner	No	3	16,630	56,215	29.6%	No
					Rytikoff	Andy	Student/Business Owner	No	3	9,539	56,215	17.0%	No
		Natomas Unified		Full	Kaplan	Lisa	School Board Trustee	Yes	6	6,081	21,520	28.3%	Yes
					Burns	Teri	School Board Member	Yes	6	4,258	21,520	19.8%	Yes
					Herche	Ryan	Educator	No	6	4,238	21,520	19.7%	No
					Adams	Patricia A.	Parent	No	6	2,508	21,520	11.7%	No
					Allen	НК	Father/Healthcare Analyst	No	6	2,238	21,520	10.4%	No
					White	C. E.	Parent/Educator	No	6	2,150	21,520	10.0%	No
		Placer County Office of Education ⁷⁴	1	Full	Tomasini	Bob	Retired Educator	Yes	3	1,579	3,733	42.3%	Yes
					Wilder	Mark A.	Retired US Army	No	3	1,351	3,733	36.2%	No
					Muslow	Desiree Amanda	Parent	No	3	793	3,733	21.2%	No
		River Delta Unified ⁷⁵	1	Full	Donnelly	Sarah	Business Owner/Parent	No	2	899	1,328	67.7%	Yes
					Williams	Lee	Incumbent	Yes	2	428	1,328	32.2%	No
		Roseville Joint Union High ⁷⁶		Full	Rojas	Kathleen	Business Attorney	No	4	1,611	4,524	35.6%	Yes
					Park	Linda M.	Small Business Owner	No	4	1,195	4,524	26.4%	Yes
					Huber	Scott E.	Board Member	Yes	4	1,082	4,524	23.9%	No
					Wesp	Daniel	Deputy District Attorney	No	4	623	4,524	13.8%	No

⁷²Multi-county school district. Results for San Joaquin county are reported separately.

⁷³Multi-county school district. Results for Placer county are reported separately.

⁷⁴Multi-county school district. Results for El Dorado, Nevada, and Placer counties are reported separately.

⁷⁵Multi-county school district. Results for Solano and Yolo counties are reported separately.

⁷⁶Multi-county school district. Results for Placer county are reported separately.

County	Date	SCHOOL DISTRICT	Dis- trict/ Seat	TERM OF OFFICE	Candidate's Last Name	Candidate's First Name	Candidate's Ballot Designation	IN- CUM- BENT	NUMBER OF CAN- DIDATES	VOTES FOR CAN- DIDATE	Total Votes Cast ¹	Per- cent of Vote	Elec- ted ²
SACRAMENTO	11/2/2010	Sacramento City Unified	1	Full	Bell	Ellyne	Children's Shelter Director	Yes	3	7,369	14,511	50.8%	Yes
(continued)					Powell	Paige	Teacher/Mother	No	3	4,631	14,511	31.9%	No
					Ross	David	Chief Executive Officer	No	3	2,470	14,511	17.0%	No
			2	Full	Cuneo	Jeff	Parent/Children's Advocate	Yes	4	6,573	16,539	39.7%	Yes
					Corso	Andrea "Andie"	Teacher	No	4	5,752	16,539	34.8%	No
					Hernandez	Mary	Community Organizer	No	4	3,146	16,539	19.0%	No
					Easley	Matthew G.	Youth Athletic Trainer	No	4	1,019	16,539	6.2%	No
			6	Full	Woo	Darrel	Teacher/Parent	Yes	5	8,293	16,767	49.5%	Yes
					Singh	Shane	Community Volunteer/Attorney	No	5	4,688	16,767	28.0%	No
					Bartron	Robert	Retired Naval Commander	No	5	1,819	16,767	10.8%	No
					Thomas	Sharon Owens	Teacher	No	5	1,567	16,767	9.3%	No
					Gunn	Rob	Transportation Engineer	No	5	379	16,767	2.3%	No
		San Joaquin Delta Community College77	7	Full	Turner	Lisa	Local Business Owner	No	2	4,596	7,125	64.5%	Yes
					Wentworth	Frederick	Retired County Superintendent	No	2	2,513	7,125	35.3%	No
		San Juan Unified		Full	Paulo	Greg	Retired Teacher	Yes	3	49,759	114,097	43.6%	Yes
					Masuoka	Larry	Family Dentist/Educator	Yes	3	42,220	114,097	37.0%	Yes
					Wahlquist	Bruce	Community Volunteer	No	3	21,829	114,097	19.1%	No
		Sierra Joint Community College78	1	Full	Gnile	Kelli	Small Businesswoman	No	2	4,109	7,951	51.7%	Yes
					Rudd	Howard	Small Business Owner	No	2	3,804	7,951	47.8%	No
			5	Full	Bartley	Cari Dawson	Small Businesswoman/Editor	No	3	3,888	7,987	48.7%	Yes
					Gardner	Thomas	College Student	No	3	2,051	7,987	25.7%	No
					Plasencia	Gloria E.	Community Volunteer	No	3	2,018	7,987	25.3%	No
SAN BENITO	11/2/2010	Aromas-San Juan Unified79		Full	Medina	Magdalena	Parent/Businesswoman	No	3	998	2,451	40.7%	Yes
					Hancock	Jeffrey Howard	School Board Trustee	Yes	3	836	2,451	34.1%	Yes
					Fiori	Lou	Incumbent	Yes	3	602	2,451	24.6%	No
				Short	Hunter	Bill	Parent	No	3	652	1,628	40.0%	Yes
					Springer	Tammy	Parent/Educator	No	3	489	1,628	30.0%	No
					Rainey	Patricia	Parent/Registered Nurse	No	3	464	1,628	28.5%	No

⁷⁷Multi-county school district. Results for Alameda, Calaveras, San Joaquin, and Solano counties are reported separately.

⁷⁸Multi-county school district. Results for El Dorado, Nevada, and Placer counties are reported separately.

⁷⁹Multi-county school district. Results for Monterey and Santa Cruz counties are reported separately.

County	Date	School District	Dis- trict/ Seat	Term of Office	Candidate's Last Name	Candidate's First Name	Candidate's Ballot Designation	IN- CUM- BENT	NUMBER OF CAN- DIDATES	VOTES FOR CAN- DIDATE	Total Votes Cast ¹	Per- cent of Vote	Elec- ted ²
SAN BENITO	11/2/2010	Gavilan Joint Community College ⁸⁰	1	Full	Glines	Walter A.	Newspaper Circulation Manager	No	2	6,095	11,753	51.9%	Yes
(continued)					Villarreal	Eleanor S.	Realtor	No	2	5,506	11,753	46.8%	No
			3	Full	Child	Kent L.	Retired Community College Educator	Yes	4	6,127	18,365	33.4%	Yes
					Ruiz	Anthony	Retired College Instructor	No	4	5,804	18,365	31.6%	Yes
					Robinson	Elvira Zaragoza	Attorney	Yes	4	3,791	18,365	20.6%	No
					Locci	Stelvio	Instructor/Counselor	No	4	2,530	18,365	13.8%	No
		Hollister Elementary		Full	Query	Michal	Retired Teacher	No	8	3,560	20,649	17.2%	Yes
					Navarro	Joe	Retired Teacher	No	8	3,344	20,649	16.2%	Yes
					Rodriguez	Elsa A.	Retired Educator	No	8	3,055	20,649	14.8%	Yes
					Redman	David	Doctor of Optometry	No	8	2,716	20,649	13.2%	No
					Spandri	Chuck	Parent/Operation Manager	No	8	2,141	20,649	10.4%	No
					Sims	Elizabeth	Parent/Nutritionist	No	8	2,020	20,649	9.8%	No
					Gonzales-Ramirez	Bea	Incumbent	Yes	8	1,949	20,649	9.4%	No
					Navarro	Lupe C.	Retired Fiscal Manager	No	8	1,787	20,649	8.7%	No
		San Benito High ⁸¹		Full	Shellito	Tim	Retired Principal	No	5	6,430	25,738	25.0%	Yes
					Tiffany	Bill	Incumbent	Yes	5	6,300	25,738	24.5%	Yes
					Encinias	Mary	Retired Teacher	Yes	5	4,907	25,738	19.1%	Yes
					De Lay	Steve	Incumbent	Yes	5	4,426	25,738	17.2%	No
					Reynoso	Guille	Parent	No	5	3,589	25,738	13.9%	No
		Southside Elementary		Full	Tiffany	Bob	Incumbent	Yes	4	607	1,565	38.8%	Yes
					Gilbert	Scott	School Board Manager	Yes	4	363	1,565	23.2%	Yes
					Liem	Jeanne	Incumbent	Yes	4	348	1,565	22.2%	Yes
					Jones	Wallace	Retired Corporation Manager	No	4	245	1,565	15.7%	No
		Willow Grove Union Elementary		Full	Greenwald-Aldrich	Carole	Retired Principal	No	3	92	227	40.5%	Yes
					Van Order	Joe	Incumbent	Yes	3	86	227	37.9%	Yes
					Patterson	Sandy	Community Volunteer/Parent	No	3	44	227	19.4%	No

⁸⁰Multi-county school district. Results for Santa Clara county are reported separately.

⁸¹Multi- county school district. Results for Santa Clara county are reported separately.

County	Date	School District	Dis- trict/ Term of Seat Office	Candidate's Last Name	Candidate's First Name	Candidate's Ballot Designation	IN- CUM- BENT	NUMBER OF CAN- DIDATES	VOTES FOR CAN- DIDATE	Total Votes Cast ¹	Per- cent of Vote	Elec- ted ²
SAN BERNARDINO	11/2/2010	Adelanto Elementary	Full	Turner	Christine	Board Member, Adelanto School District	Yes	11	2,186	12,290	17.8%	Yes
				Jones	Debra S.	Community Volunteer	No	11	1,599	12,290	13.0%	Yes
				Gonzales	Elaine M.	Appointed Incumbent	No	11	1,429	12,290	11.6%	Yes
				Bergthold	Mark	Retired School Administrator	No	11	1,385	12,290	11.3%	No
				Estrada	Rodolfo	Business Owner/Contractor	No	11	995	12,290	8.1%	No
				Matuguina	David V.	Child Welfare Liaison	No	11	979	12,290	8.0%	No
				Thomas	Fred D.	Information Technology Manager	No	11	977	12,290	7.9%	No
				Dolberry	Suzanne "Suzie"	Retired	No	11	852	12,290	6.9%	No
				Wilson	Nakia R.	Community Volunteer	No	11	852	12,290	6.9%	No
				Wright, Sr.	Jermaine	Transportation Supervisor	No	11	652	12,290	5.3%	No
				Papiernik	Andy	Inventory Control Analyst	No	11	384	12,290	3.1%	No
		Alta Loma Elementary	Full	Davies	Rebecca	Board Member, Alta Loma SD	Yes	5	9,183	32,790	28.0%	Yes
				Oerly	Sandie	Board Member, Alta Loma SD	Yes	5	7,619	32,790	23.2%	Yes
				Payzant	Caryn	Board Member, Alta Loma SD	Yes	5	6,862	32,790	20.9%	Yes
				Ramirez	David H.	College Police Chief	No	5	5,889	32,790	18.0%	No
				Woore	Andrea	Dental Technician	No	5	3,237	32,790	9.9%	No
		Apple Valley Unified	Full	Lawrence	Lisa	Retired Police Officer	Yes	8	9,535	45,470	21.0%	Yes
				Sauers	Richard L.	Incumbent	Yes	8	7,778	45,470	17.1%	Yes
				So	Wilson F.	Incumbent	Yes	8	7,201	45,470	15.8%	Yes
				Burns	Barbara	Retired School Employee	No	8	6,918	45,470	15.2%	No
				Hoffman	Jim	Teacher/Author	No	8	6,212	45,470	13.7%	No
				Hoffman	Destinie Lee	Full Time Student	No	8	3,278	45,470	7.2%	No
				De Fabiis	Tony	Campus Security Officer	No	8	3,025	45,470	6.7%	No
				Bohanon	Ted	No Ballot Designation	No	8	1,523	45,470	3.3%	No
		Barstow Unified	Full	Perea	Raymond	Retired Educator	No	7	2,599	10,427	24.9%	Yes
				Rosenberg	Ben	Business Owner	No	7	2,119	10,427	20.3%	Yes
				Rose	Barbara Mae	Incumbent	Yes	7	1,544	10,427	14.8%	No
				Stoops	Gene	Retired Maintenance Supervisor	No	7	1,089	10,427	10.4%	No
				Odegaard	Everette	Pastor	No	7	1,060	10,427	10.2%	No
				Myers	Robert D.	Retired	No	7	1,007	10,427	9.7%	No
				Vogt	Ernest M.	Board Member, Barstow USD	Yes	7	1,009	10,427	9.7%	No

County	Date	School District	Dis- trict/ Seat	TERM OF OFFICE	Candidate's Last Name	Candidate's First Name	Candidate's Ballot Designation	IN- CUM- BENT	NUMBER OF CAN- DIDATES	VOTES FOR CAN- DIDATE	Total Votes Cast ¹	Per- cent of Vote	Eleo ted
SAN BERNARDINO	11/2/2010	Bear Valley Unified	-	Full	Waner	Al	Retired Educator	No	7	3,070	9,832	31.2%	Ye
(continued)		,			Turney	Kenneth D.	Incumbent	Yes	7	2,419	9,832	24.6%	Ye
, , , , , , , , , , , , , , , , , , ,					Masse-Rainwater	Belinda	Mother	No	7	1,017	9,832	10.3%	No
					Bonkowski	Mary Beth	Business Owner	No	7	989	9,832	10.1%	No
					Winslow	Lawrence "Larry"	Retired Bank President	No	7	917	9,832	9.3%	No
					Tennity	Elaine L.	Businesswoman	No	7	881	9,832	9.0%	No
					Giddens	Christine	Community Volunteer	No	7	539	9,832	5.5%	No
		Central Elementary		Full	Rich	Barbara M.	Governing Board Member	Yes	6	3,582	15,946	22.5%	Ye
		-			Ducharme	Marc	Teacher	No	6	3,136	15,946	19.7%	Ye
					Jackson	Hugh M.	Astronomy Teacher	Yes	6	2,776	15,946	17.4%	Ye
					Godwin	Steven L.	Governing Board Member	Yes	6	2,475	15,946	15.5%	No
					Schwartz	Cheryl	Small Business Owner	No	6	2,287	15,946	14.3%	No
					Henry	Stacy C.	Insurance Investigator	No	6	1,690	15,946	10.6%	No
		Chaffey Joint Union High		Full	Bustamonte	Arthur R.	Board Member, Chaffey Joint UHSD	Yes	5	42,347	130,181	32.5%	Ye
					Uhalley	Charles J.	Attorney/Board Member	Yes	5	24,431	130,181	18.8%	Y
					Estrada	Josie S.	Businesswoman	No	5	22,953	130,181	17.6%	Y
					Francisco	Clyde C.	Incumbent	Yes	5	21,698	130,181	16.7%	No
					Stephens	Lionel T.	School Construction Inspector	No	5	18,752	130,181	14.4%	No
		Chino Valley Unified		Full	Orozco	Sylvia Cervantez	Governing Board Member	Yes	9	13,369	61,807	21.6%	Ye
					Dickie	Charles E.	Appointed Brd Mbr, Chino Valley USD	No	9	11,228	61,807	18.2%	Ye
					Hernandez-Blair	Irene	Child Services Supervisor	No	9	8,201	61,807	13.3%	Ν
					McDaniel	Eva	Parent/Teacher	No	9	6,991	61,807	11.3%	N
					Pruitt, Jr.	John H.	Human Resource Consultant	No	9	6,423	61,807	10.4%	No
					Keltner	Lisa	Doctor of Optometry	No	9	5,280	61,807	8.5%	N
					Blanchard	Brandon K.	District Sales Manager	No	9	4,124	61,807	6.7%	No
					Vargas	Paul	Businessman	No	9	3,418	61,807	5.5%	No
					Aguilar	Silver	Plant Engineer	No	9	2,773	61,807	4.5%	No
		Colton Joint Unified ⁸²	1	Full	Ceniceros	Randall	Healthcare Supervisor	No	2	11,204	17,175	65.2%	Ye
					Mendoza-Ware	Marge	Incumbent	Yes	2	5,971	17,175	34.8%	N
			2	Full	Armenta, Jr.	Robert D.	Incumbent	Yes	3	8,534	22,893	37.3%	Ye
					Tabera	Pilar	Business Owner	No	3	7,297	22,893	31.9%	Ye
					Albiso	Mel	Board Member, Colton JUSD	Yes	3	7,062	22,893	30.8%	Ν
			3	Full	Kowalski	Roger	Retired Educator	No	3	9,485	15,898	59.7%	Y
					Peralta	Sharon	Postal Union Steward	No	3	3,379	15,898	21.3%	N
					Collins	Ryan	Union Organizer	No	3	3,034	15,898	19.1%	N

⁸²Multi-county school district. Results for Riverside county are reported separately.

COUNTY	Date	SCHOOL DISTRICT	Dis- trict/ Term of Seat Office	Candidate's Last Name	Candidate's First Name	Candidate's Ballot Designation	IN- CUM- BENT	NUMBER OF CAN- DIDATES	VOTES FOR CAN- DIDATE	Total Votes Cast ¹	Per- cent of Vote	Elec- ted ²
SAN BERNARDINO	11/2/2010	Copper Mountain Community College	Full	Kinsman	Eva E.	Board Member, Copper Mountain CCD	Yes	4	8,263	21,132	39.1%	Yes
(continued)				Meyer	Elizabeth "Liz"	Incumbent	Yes	4	7,247	21,132	34.3%	Yes
				Demartino	Diana	Office Administrator	No	4	3,022	21,132	14.3%	No
				Roberts	Rusty	Insurance Agent	No	4	2,600	21,132	12.3%	No
		Cucamonga Elementary	Full	Hendison	Laura L.	Board Member, Cucamonga SD	Yes	5	1,826	6,934	26.3%	Yes
				Reed	Yolanda Strong	Community Volunteer	No	5	1,547	6,934	22.3%	Yes
				Millet	Elsie	Governing Board Member	Yes	5	1,327	6,934	19.1%	Yes
				Cowles	Henry	Incumbent	Yes	5	1,116	6,934	16.1%	No
				Pantenburg	Larry	Retired School Employee	No	5	1,118	6,934	16.1%	No
		Etiwanda Elementary	Full	Cadman	Brynna	Governing Board Member, Etiwanda SD	Yes	6	8,364	35,730	23.4%	Yes
				Solorio	Cecilia	Incumbent	Yes	6	7,344	35,730	20.6%	Yes
				Strom	Margaret "Peggy"	Teacher	No	6	6,482	35,730	18.1%	Yes
				Murphy	Mark H.	Incumbent	Yes	6	6,314	35,730	17.7%	No
				Canjura, Jr.	Guillermo A.	Dentist	No	6	3,819	35,730	10.7%	No
				Georgiou	Taline	Community Volunteer	No	6	3,407	35,730	9.5%	No
		Fontana Unified	Full	Green	Sophia	Teacher/Parent	No	12	6,741	47,124	14.3%	Yes
				Garcia	Leticia	Education Specialist/Parent	No	12	6,628	47,124	14.1%	Yes
				Hawthorn	Gus	School Board Member	Yes	12	6,540	47,124	13.9%	Yes
				Ramos	Julie	Incumbent	Yes	12	6,313	47,124	13.4%	No
				Mancha	Laura Abernathy	School Board Member	Yes	12	6,233	47,124	13.2%	No
				Balogun	Ayanna M.	Teacher	No	12	2,482	47,124	5.3%	No
				Enriquez	Socorro	Teacher	No	12	2,484	47,124	5.3%	No
				Brantley	Matthew	Loan Administration Officer	No	12	2,245	47,124	4.8%	No
				Purther	Carol Aaron	School Teacher	No	12	2,199	47,124	4.7%	No
				Garcia	Otilia	Grandmother	No	12	2,149	47,124	4.6%	No
				Lee	Yungjoo	Missionary	No	12	2,176	47,124	4.6%	No
				Lopez	America	No Ballot Designation	No	12	934	47,124	2.0%	No
		Helendale Elementary	Full	Engelhardt	Herm	Brd Member, Helendale SD, Appointed	No	6	1,040	4,109	25.3%	Yes
				Malone, Jr.	Jesse F.	Business Owner	No	6	943	4,109	22.9%	Yes
				Schneider	Barbara V.	Governing Board Member	Yes	6	871	4,109	21.2%	Yes
				Labadie	Cathy L.	Care Giver/Parent	No	6	568	4,109	13.8%	No
				Couch	Tom	No Ballot Designation	No	6	378	4,109	9.2%	No
				Ferrin	Maria	Realtor	No	6	309	4,109	7.5%	No

County	Date	School District	DIS- TRICT/ SEAT	Term of Office	Candidate's Last Name	Candidate's First Name	Candidate's Ballot Designation	IN- CUM- BENT	NUMBER OF CAN- DIDATES	VOTES FOR CAN- DIDATE	Total Votes Cast ¹	Per- cent of Vote	Elec- ted ²
SAN BERNARDINO	11/2/2010	Hesperia Unified		Full	Childs	Niccole	Parent/Educator	No	14	4,666	40,937	11.4%	Yes
(continued)					Swanson	Eric	Business Owner/Parent	No	14	4,505	40,937	11.0%	Yes
					Black	A. Hardy	Teacher, Counselor	Yes	14	4,247	40,937	10.4%	Yes
					Rogers	Ella M. "Lee"	Incumbent	Yes	14	4,171	40,937	10.2%	No
					Kittinger	Marc M.	Parent	No	14	2,824	40,937	6.9%	No
					O'Brien	Edward	Attorney/Parent	No	14	2,669	40,937	6.5%	No
					Holtz	David E.	Businessman/Contractor	No	14	2,527	40,937	6.2%	No
					Maschek	Rick	Retired School Teacher	No	14	2,493	40,937	6.1%	No
					Heywood	Hal	Education Program Director	No	14	2,469	40,937	6.0%	No
					Lindsay	Christopher "Chris"	Financial Advisor/Parent	No	14	2,431	40,937	5.9%	No
					Hoover	Martin	Teacher	No	14	2,310	40,937	5.6%	No
					Valadez	Frank J.	Parent/Grocery Stocker	No	14	2,297	40,937	5.6%	No
					Weathers	Rosanne	Business Owner	No	14	1,970	40,937	4.8%	No
					Caldwell	Rusty L.	Energy Management Installer	No	14	1,358	40,937	3.3%	No
		Lucerne Valley Unified		Full	Turnbull	Dawn	School Administrative Assistant	No	5	786	3,235	24.3%	Yes
					Harvey	Jim	Small Business Owner	No	5	742	3,235	22.9%	Yes
					Buchanan	John William	Rancher/Cowboy	No	5	631	3,235	19.5%	Yes
					Collingham	Jody	Retired Business Owner	No	5	630	3,235	19.5%	No
					Colangelo	Stephen Anthony	Minister	No	5	446	3,235	13.8%	No
		Morongo Unified		Full	Proudfoot	Chris	Retired Marine	No	5	6,399	22,355	28.6%	Yes
					Munoz	Donna	School Board Member	Yes	5	6,252	22,355	28.0%	Yes
					Avels	Martha "Martie"	School Board Member	Yes	5	4,768	22,355	21.3%	No
					Hargrove	Karalee	Parent/Business Owner	No	5	3,361	22,355	15.0%	No
					Hardin	Zander	Retired Training Administrator	No	5	1,575	22,355	7.0%	No
		Mountain View Elementary		Full	Sweeney	Mike	Incumbent	Yes	6	1,743	8,109	21.5%	Yes
					Newton	Ron	Board Member, Mountain View SD	Yes	6	1,576	8,109	19.4%	Yes
					Coulter	Jill M.	Incumbent	Yes	6	1,441	8,109	17.8%	Yes
					Reasor	Theresa M.	Retired Educator	No	6	1,288	8,109	15.9%	No
					Kee	Gallagher	Community Volunteer	No	6	1,036	8,109	12.8%	No
					Cook	Catherine "Cathy"	Business Woman	No	6	1,025	8,109	12.6%	No
		Needles Unified	2	Full	McKee	Ellen Margot	Incumbent	Yes	4	875	3,142	27.8%	Yes
					Thomas	Steven	Railroad Engineer	No	4	844	3,142	26.9%	Yes
					Smith	Robert B.	Incumbent	Yes	4	716	3,142	22.8%	Yes
					Scully	Edward "Bud"	Incumbent	Yes	4	707	3,142	22.5%	No

County	Date	SCHOOL DISTRICT	DIS- TRICT/ TERM OF SEAT OFFICE	Candidate's Last Name	Candidate's First Name	Candidate's Ballot Designation	IN- CUM- BENT	NUMBER OF CAN- DIDATES	VOTES FOR CAN- DIDATE	Total Votes Cast ¹	Per- cent of Vote	Elec- ted ²
SAN BERNARDINO	11/2/2010	Ontario-Montclair Elementary	Full	Avila	Paul Vincent	Gov Brd Member, Ontario-Montclair SD	Yes	8	7,753	43,282	17.9%	Yes
(continued)				Brake	Kris	Retired School Librarian	No	8	7,595	43,282	17.5%	Yes
				Rivas	Elvia M.	Community Volunteer	No	8	6,899	43,282	15.9%	Yes
				Garcia	J. Steve	Incumbent	Yes	8	6,173	43,282	14.3%	No
				Escamilla	Sandra	Retired School Employee	No	8	4,512	43,282	10.4%	No
				Campio	David	Appointed Incumbent	No	8	4,177	43,282	9.7%	No
				Lopez	Benjamin	Legislative Analyst/Businessman	No	8	4,213	43,282	9.7%	No
				Agrella	Christopher	Businessman	No	8	1,960	43,282	4.5%	No
		Oro Grande Elementary	Full	Ackermann	Carl A.	Brd Member, Oro Grande SD, Appointed	Yes	5	93	300	31.0%	Yes
				Garcia	Josh	Retail Manager	No	5	60	300	20.0%	Yes
				Garcia, Jr.	Roberto	No Ballot Designation	No	5	55	300	18.3%	No
				Lounsbury	J. Peter	Incumbent	Yes	5	54	300	18.0%	No
				Dorgan	Lee	No Ballot Designation	No	5	38	300	12.7%	No
		Redlands Unified	Full	West	Donna	Board Member, Redlands USD	Yes	5	15,546	48,458	32.1%	Yes
				Holohan	Patty S.	Incumbent	Yes	5	13,130	48,458	27.1%	Ye
				Coffing	Barbara	Middle School Teacher	No	5	7,237	48,458	14.9%	No
				McVey	Kirk	High School Teacher	No	5	6,692	48,458	13.8%	No
				Isaac	Amos	Retired Teacher	No	5	5,853	48,458	12.1%	No
		Rialto Unified	Full	Gilbert	Joanne T.	Retired Teacher/Educator	Yes	6	6,065	23,756	25.5%	Ye
				Montes	Edgar	Supervisor/Education Consultant	No	6	5,094	23,756	21.4%	Ye
				Kazalunas	John R.	Incumbent	Yes	6	4,312	23,756	18.2%	Nc
				Kendall	Lacey	Consultant/Broadcaster	No	6	3,074	23,756	12.9%	No
				Garcia	Sara I.	Retired	No	6	2,921	23,756	12.3%	No
				Schruender	Daniel B.	Retired Teacher	No	6	2,290	23,756	9.6%	No
		Rim of the World Unified	1 Full	Markovich	Peter Scott	General Contractor	Yes	2	6,889	9,548	72.2%	Ye
				Gilbert	Jon	Building Inspector	No	2	2,659	9,548	27.8%	No
		San Bernardino Community College ⁸³	Full	Ramos	James C.	Board Member, San Bernardino CCD	Yes	5	71,557	232,136	30.8%	Yes
				Singer	Don	Board Member, San Bernardino CCD	Yes	5	48,725	232,136	21.0%	Ye
				Ferracone	Donna	Retired Teacher/Nurse	Yes	5	47,468	232,136	20.4%	Ye
				Boyle	Richard David	President, Education Foundation	No	5	32,874	232,136	14.2%	No
				Nydam	Don	Business Owner	Yes	5	31,512	232,136	13.6%	No
		San Bernardino County Office of Ed.	A Full	Sumpter	Mark	Retired Educator	Yes	3	37,608	84,406	44.6%	Ye
		,		Reynolds	Mike	Police Officer	No	3	31,454	84,406	37.3%	No
				Smith	Jiles	Fraud Assessment Manager	No	3	15,344	84,406	18.2%	No

⁸³Multi-county school district. Results for Riverside county are reported separately.

County	Date	School District	Dis- trict/ Seat	Term of Office	Candidate's Last Name	Candidate's First Name	Candidate's Ballot Designation	IN- CUM- BENT	NUMBER OF CAN- DIDATES	VOTES FOR CAN- DIDATE	Total Votes Cast ¹	Per- cent of Vote	Elec- ted ²
SAN BERNARDINO	11/2/2010	San Bernardino County Office of Ed.	В	Full	Harrison	Brette	Retired School Superintendent	No	5	34,033	76,271	44.6%	Yes
(continued)		-			Garnett	Sherman R.	Child Welfare Coordinator	No	5	13,776	76,271	18.1%	No
					Baldarelli	A'Lyce	Retired Teacher	No	5	13,716	76,271	18.0%	No
					Avila	Maryanne Margaret	Retried State Counselor	No	5	10,599	76,271	13.9%	No
					Loof	Rita	Environmental Consultant	No	5	4,147	76,271	5.4%	No
			D	Full	Navarro	Gil	Brd Mbr, San Bernardino Brd of Ed.	Yes	4	24,886	49,700	50.1%	Yes
					Jackson	Corey A.	Public Affairs Specialist	No	4	10,378	49,700	20.9%	No
					Tate	James	Businessman	No	4	8,095	49,700	16.3%	No
					Coats	Ronald L. Ron	Senior Account Executive	No	4	6,341	49,700	12.8%	No
		Silver Valley Unified	2	Full	Reid	Heather Rae	Teacher/College Instructor	No	4	453	1,128	40.2%	Yes
		-			Royalty	Rhonda Colleen	Homemaker/Student	No	4	255	1,128	22.6%	No
					O'Byrnes	Fred J.	Retired Teacher	No	4	252	1,128	22.3%	No
					Deluca	Linda	Retired Property Manager	No	4	168	1,128	14.9%	No
		Snowline Joint Unified ⁸⁴		Full	Coulombe	Steve "Mr. C"	Chemistry Teacher	No	5	5,322	19,650	27.1%	Yes
					LaFever	Karie	Incumbent	Yes	5	3,961	19,650	20.2%	Yes
					Bashaw	Ann	Appointed Incumbent	No	5	3,605	19,650	18.3%	Yes
					Fahrlender	Mary Lou	School Teacher	No	5	3,504	19,650	17.8%	No
					Patterson	Michael G.	Medical Products Consultant	Yes	5	3,258	19,650	16.6%	No
		Trona Joint Unified ⁸⁵		Full	Richardson	Ray	Retired Educator	No	5	337	1,152	29.3%	Yes
					Garrison	Deana L.	No Ballot Designation	No	5	270	1,152	23.4%	Yes
					Funke	Trisha	Parent	No	5	214	1,152	18.6%	Yes
					Foster	Daniel J.	Retired Government Employee	No	5	181	1,152	15.7%	No
					Grandell	Franzie M.	Governing Board Member	Yes	5	150	1,152	13.0%	No
		Upland Unified		Full	Fifield	Wes	Board Member, Upland Unified SD	Yes	4	12,599	36,040	35.0%	Yes
					Varela	Michael J.	Incumbent	Yes	4	9,073	36,040	25.2%	Yes
					Lenz	P. Joseph	Incumbent	Yes	4	8,527	36,040	23.7%	Yes
					Bennett	Robert H.	County Manager/Landlord	No	4	5,841	36,040	16.2%	No
		Victor Elementary		Full	Elder	Gary	Teacher	Yes	6	7,137	29,913	23.9%	Yes
					Brown	Elise M.	Retired Educator	No	6	6,390	29,913	21.4%	Yes
					Morgan	Karen S.	Retired Sheriff's Specialist	Yes	6	5,335	29,913	17.8%	Yes
					Passo	Ronald	Police Officer	No	6	4,808	29,913	16.1%	No
					Moran	Ernie	Retired	No	6	3,165	29,913	10.6%	No
					De Bruhl	Michael	Retired Computer Technician	No	6	3,078	29,913	10.3%	No

⁸⁴Multi-county school district. Results for Los Angeles county are reported separately.

⁸⁵Multi-county school district. Results for Inyo county are reported separately.

			Dis- Trict/	TERM OF	CANDIDATE'S	CANDIDATE'S	Candidate's	IN- CUM-	NUMBER OF CAN-	VOTES FOR CAN-	Total Votes	Per- Cent	Elec
County	Date	SCHOOL DISTRICT	SEAT	OFFICE	LAST NAME	FIRST NAME	BALLOT DESIGNATION	BENT	DIDATES	DIDATE	CAST ¹	OF VOTE	TEC
SAN BERNARDINO	11/2/2010	Victor Elementary		Short	Dew	Lionel M.	Retired Military Personnel	No	3	5,098	13,207	38.6%	Ye
(continued)					Hauk	Timothy G.	Teacher	Yes	3	4,810	13,207	36.4%	No
					Williams	Allen G.	Appointed Board Member	No	3	3,299	13,207	25.0%	No
		Victor Valley Community College ⁸⁶		Full	Krause	Michael	Educator	No	9	28,467	153,934	18.5%	Ye
					Denson	Lorrie A.	Teacher	No	9	26,531	153,934	17.2%	Ye
					Henderson	Dennis	Retired Sheriff's Detective	Yes	9	25,023	153,934	16.3%	Ye
					Mollenkamp	Christopher	Appointed Incumbent	No	9	13,855	153,934	9.0%	No
					Nelson	Donald F.	Incumbent	Yes	9	13,331	153,934	8.7%	No
					Gray, Jr.	Roderick Allen	Student	No	9	13,076	153,934	8.5%	No
					Kelly	Michael E.	Community Volunteer	No	9	12,169	153,934	7.9%	No
					Pringle	Willie Davis	Community Volunteer	No	9	11,203	153,934	7.3%	No
					Baumbusch	Craig	Campus Police Officer	No	9	10,279	153,934	6.7%	No
		Victor Valley Union High		Full	Glasper	Evelyn	Retired Teacher	No	6	12,107	46,055	26.3%	Ye
					Mason	Ensen	Business Owner/Accountant	No	6	7,673	46,055	16.7%	Ye
					De Bruhl	Duneen	Educator	No	6	7,624	46,055	16.6%	Y
					Larson	Ken	Incumbent	Yes	6	7,068	46,055	15.3%	N
					Diaz	Felix G.	Incumbent	Yes	6	6,628	46,055	14.4%	No
					Moitoso	James Chief	Appointed Incumbent	No	6	4,955	46,055	10.8%	No
		Yucaipa-Calimesa Joint Unified87		Full	Russo	Matt	Educator/Administrator/Parent	No	3	7,695	20,077	38.3%	Ye
					Ingram	Patricia "Patty"	Gov Brd Mbr, Yucaipa-Calimesa JUSD	Yes	3	7,199	20,077	35.9%	Y
					Brown	Sue	Incumbent	Yes	3	5,183	20,077	25.8%	N
SAN DIEGO	6/8/2010	San Diego City Unified	В	Full	Beiser	Kevin	Teacher	No	3	14,346	36,979	38.8%	Ru
					Rosen	Steve	CEO/Educator/Parent	No	3	11,452	36,979	31.0%	Rı
					Nakamura	Katherine	Trustee, Board of Education	Yes	3	11,181	36,979	30.2%	No
			С	Full	de Beck	John	Retired Teacher	Yes	3	14,700	33,994	43.2%	Ru
					Barnett	Scott	Budget Analyst	No	3	13,835	33,994	40.7%	Rı
					Crisci	Michelle R.	Licensed Educational Psychologist	No	3	5,459	33,994	16.1%	Ν
		San Diego Community College	А	Full	Senour	Maria Nieto	SDSU Professor/Trustee	Yes	1	27,698	27,698	100.0%	Y
			С	Full	Grosch	Rich	Board Member, San Diego CCD	Yes	1	25,963	25,963	100.0%	Y
			 E	Full	Zschiesche	Peter M.	Trustee San Diego CCD	Yes	1	13,194	13,194	100.0%	Ý
		San Diego County Office of Education	3	Full	Jones	Sharon	Member, County Board of Ed., District 3	Yes	1	64,170	64,170	100.0%	Ý
			5	Full	Hartley	Susan	Member, County Board of Education	Yes	1	81,216	81,216	100.0%	Y

⁸⁶Multi-county school district. Results for Los Angeles county are reported separately.

⁸⁷Multi-county school district. Results for Riverside county are reported separately.

CALIFORNIA ELECTION OUTCOMES -

– Page 82

County	Date	School District		Term of Office	Candidate's Last Name	Candidate's First Name	CANDIDATE'S BALLOT DESIGNATION	IN- CUM- BENT	NUMBER OF CAN- DIDATES	VOTES FOR CAN- DIDATE	Total Votes Cast ¹	Per- cent of Vote	Elec- ted ²
SAN DIEGO	11/2/2010	Alpine Union Elementary		Full	Wray	Eric	Board President, Alpine Union SD	Yes	7	3,035	13,388	22.7%	Yes
(continued)					Henke	Gina C.	Board Member/Teacher	Yes	7	1,981	13,388	14.8%	Yes
					Dickie	Glenn	Business Manager/Parent	Yes	7	1,834	13,388	13.7%	Yes
					Zeno	Dana	Alpine Planning Group Member	No	7	1,823	13,388	13.6%	No
					Perricone	Joseph	Local Area Contractor	No	7	1,779	13,388	13.3%	No
					Newcomb	Christopher J.	Appointed Incumbent	No	7	1,555	13,388	11.6%	No
					Archer	Jim	Retired Labor Consultant	No	7	1,381	13,388	10.3%	No
		Bonsall Union Elementary		Full	Riddle	Lou	Governing Board Member	Yes	4	2,691	9,402	28.6%	Yes
					Smith	Richard "Buck"	School Administrator	Yes	4	2,568	9,402	27.3%	Yes
					Coen	Timothy J.	Physician	Yes	4	2,476	9,402	26.3%	Yes
					Ortega	Eric Russell	Archival Researcher	No	4	1,667	9,402	17.7%	No
		Cajon Valley Union Elementary		Full	Barto	Jill D.	Board Member, Cajon Valley Union SD	Yes	4	21,898	63,032	34.7%	Yes
					Otero	Tamara	Community Volunteer	Yes	4	14,562	63,032	23.1%	Yes
					Markle	Deanne	Community Volunteer	Yes	4	14,160	63,032	22.5%	Yes
					Alfano	Jane Cruz	Incumbent	No	4	12,412	63,032	19.7%	No
		Cardiff Elementary		Full	Clark	Dave	Teacher/Business Owner	Yes	4	2,082	7,238	28.8%	Yes
					Whitehouse	Mark	Small Business Owner	Yes	4	1,904	7,238	388 14.8% 388 13.7% 388 13.6% 388 13.3% 388 13.3% 388 11.6% 388 10.3% 402 28.6% 402 27.3% 402 26.3% 402 23.7% 032 23.1% 032 23.1% 032 22.5% 032 23.1% 032 23.1% 032 23.1% 032 23.1% 032 23.1% 032 23.1% 033 26.3% 238 26.3% 238 21.9% 187 24.4% 187 24.4% 187 24.5% 277 42.3% 277 34.2% 277 7.5% 104 52.8% 104 52.6%	Yes
					Coakley	Gail	Incumbent	Yes	4	1,666	7,238		Yes
					Ross	David	Financial Advisor	No	4	1,586	7,238		No
		Carlsbad Unified		Full	Tanner	Ann E.	Social Worker/Parent	Yes	4	11,266	41,187	27.4%	Yes
					Williams	Veronica	Business Owner/Parent	Yes	4	10,210	41,187	24.8%	Yes
					Rodman	Lisa	Incumbent	Yes	4	10,030	41,187	24.4%	Yes
					Pearson	Ray	Businessperson/Parent	No	4	9,681	41,187	23.5%	No
		Chula Vista Elementary	1	Full	Luffborough, III	Douglas E.	Mbr, Chula Vista Elementary School Brd	Yes	4	22,981	54,277	42.3%	Yes
					McAllister	Archie	Retired Navy/Educator	No	4	18,586	54,277	34.2%	No
					Buzzi	John	Retired Military Officer	No	4	8,646	54,277	15.9%	No
					Howard	Willard "Doc"	Administrative Assistant	No	4	4,064	54,277	41,187 27.4% 41,187 24.8% 41,187 24.4% 41,187 23.5% 54,277 42.3% 54,277 34.2% 54,277 15.9% 54,277 7.5%	No
			3	Full	Smith	Pam	Mbr of Chula Vista Elementary Gov Brd	Yes	3	28,583	54,104	52.8%	Yes
					Sevilla	Francisco "Pancho"	Retired Educator	No	3	17,402	54,104	32.2%	No
					Ruacho	Brenda	Community Volunteer	No	3	8,119	54,104	15.0%	No
			5	Full	Cunningham	Larry	Mbr of Chula Vista Elementary Gov Brd	Yes	4	28,649	54,510	52.6%	Yes
					Vargas	Diego	Parent	No	4	11,409	54,510	20.9%	No
					Boman	Patti	Community Volunteer	No	4	7,365	54,510	13.5%	No
					Segura	Nick	Assistant Business Manager	No	4	7,087	54,510	CENT OF VOTE 22.7% 14.8% 13.7% 13.6% 13.3% 11.6% 28.6% 27.3% 26.3% 27.3% 26.3% 23.1% 22.5% 19.7% 28.8% 26.3% 23.0% 21.9% 27.4% 24.4% 23.5% 42.3% 34.2% 15.9% 7.5% 52.8% 32.2%	No

County	Date	School District	Dis- trict/ Seat	Term of Office	Candidate's Last Name	Candidate's First Name	Candidate's Ballot Designation	IN- CUM- BENT	NUMBER OF CAN- DIDATES	VOTES FOR CAN- DIDATE	Total Votes Cast ¹	Per- cent of Vote	Elec- ted ²
SAN DIEGO	11/2/2010	Coronado Unified		Full	Shephard	Bruce P.	Board President, Coronado USD	Yes	4	4,174	12,378	33.7%	Yes
(continued)					Kracht	Brenda M.	Community College Instructor	Yes	4	3,318	12,378	26.8%	Yes
					Hakes	Ledyard B.	Businessman	Yes	4	2,470	12,378	20.0%	Yes
					Barr	Scott L.	College Professor	No	4	2,416	12,378	19.5%	No
		Del Mar Union Elementary		Full	Wooden	Scott	Scientist/Parent	Yes	5	7,491	25,876	28.9%	Yes
					Rafner	Douglas S.	Attorney/Mediator/Parent	Yes	5	6,346	25,876	24.5%	Yes
					Gibson	Kristin	Educational Consultant/Parent	Yes	5	6,269	25,876	24.2%	Yes
					McDowell	Steven	President, Del Mar Union SD/Consultant	No	5	3,919	25,876	15.1%	No
					Maletic	Jason C.	Small Business Owner	No	5	1,851	25,876	7.2%	No
		Encinitas Union Elementary		Full	Strich	Marla	Vice-President, Encinitas Union SD Brd	Yes	8	12,316	55,070	22.4%	Yes
		,			Andrade	Emily	Retired School Administrator	Yes	8	11,165	55,070	20.3%	Yes
					Sonken	Gregg	Retired School Administrator	Yes	8	8,732	55,070	15.9%	Yes
					Gray	Cindy	Community Volunteer	No	8	7,539	55,070	13.7%	No
					McCorkle	Bill	Chief Financial Officer	No	8	6,882	55,070	12.5%	No
					Martorana	Shira	Small Business Owner	No	8	3,797	55,070	6.9%	No
					Lisauskas	Saul	Business Owner/Engineer	No	8	2,636	55,070	4.8%	No
					Juliussen	Allan H.	Retired General Contractor	No	8	2,003	55,070	3.6%	No
		Escondido Union Elementary		Full	Woods	Linda	Board Member/Homemaker	Yes	5	15,931	71,364	22.3%	Yes
					Gardner	Joan	Governing Board Member	Yes	5	15,070	71,364	21.1%	Yes
					Hranek	Marty	Educator/Parent	Yes	5	14,359	71,364	20.1%	Yes
					Fragozo	Jose M.	Parent/Electronic Technician	No	5	14,198	71,364	19.9%	No
					Moore	Royce	Governing Board Member	No	5	11,806	71,364	16.5%	No
		Fallbrook Union Elementary		Full	De Jong	Patty	Gov Board Member, Fallbrook ESD	Yes	4	6,607	21,952	30.1%	Yes
					Rusnell	Patrick	Gov Board Member, Fallbrook ESD	Yes	4	6,274	21,952	28.6%	Yes
					Bernier	Maurice	Gov Board Member, Fallbrook ESD	Yes	4	5,600	21,952	25.5%	Yes
					Lopez	Abel	Businessman	No	4	3,471	21,952	15.8%	No
		Grossmont-Cuyamaca CC	1	Full	Hiel	Edwin	Community College Professor	Yes	3	56,878	109,065	52.2%	Yes
		-			Ping	Leland R.	Preacher/Teacher	No	3	39,204	109,065	35.9%	No
			_		Baker	Ryan Lee	No Ballot Designation	No	3	12,983	109,065	11.9%	No
			2	Full	Justeson	Debbie	College/University Instructor	Yes	2	61,785	110,124	56.1%	Yes
					Kole	Orrin	Law Enforcement Officer	No	2	48,339	110,124	43.9%	No

COUNTY	Date	School District	Dis- trict/ Tef Seat Of	RM OF FICE	Candidate's Last Name	Candidate's First Name	Candidate's Ballot Designation	IN- CUM- BENT	NUMBER OF CAN- DIDATES	VOTES FOR CAN- DIDATE	Total Votes Cast ¹	Per- cent of Vote	Elec- ted ²
SAN DIEGO	11/2/2010	Grossmont Union High		Full	Shield	Robert	Teacher/President, Grossmont UHSD	Yes	6	57,905	240,615	24.1%	Yes
(continued)		-			Kelly	Jim	Gov Board Member, Grossmont UHSD	Yes	6	57,193	240,615	23.8%	Yes
. ,					Hoy	Richard "Dick"	Retired Teacher	Yes	6	44,155	240,615	18.4%	Yes
					Divine	Robert B. "Bob"	Businessman/Teacher/Coach	No	6	31,583	240,615	13.1%	No
					Divine	Robert B. "Brian"	Teacher/Coach	No	6	27,111	240,615	11.3%	No
					Riggins	Dolores T.	Pharmacist	No	6	22,668	240,615	9.4%	No
		Jamul-Dulzura Union Elementary		Full	Dowling	Jim	Business Owner/Parent	Yes	4	1,839	6,359	28.9%	Yes
		5			Spurgeon	Marcia	Incumbent	Yes	4	1,629	6,359	25.6%	Yes
					Hoffmann	Cyndy	Incumbent	Yes	4	1,458	6,359	22.9%	Yes
					Knepper, II	Thomas "Tommy"	Assembly Press Coordinator	No	4	1,433	6,359	22.5%	No
		Julian Union High		Full	Moretti	Katherine "Katy"	Escrow Officer	Yes	4	1,140	3,951	28.9%	Yes
		5			Cantor	Dennis	Parent/Business Owner	Yes	4	1,029	3,951	26.0%	Yes
					Boland	Mark	Construction Superintendent	Yes	4	1,007	3,951	25.5%	Yes
					Skibinski	Tom W.	General Electrical Foreman	No	4	775	3,951	19.6%	No
		La Mesa-Spring Valley		Full	Duff	Bob	Gov Brd Mbr, La Mesa-Spring Valley SD	Yes	4	17,585	65,893	26.7%	Yes
					Winet	Rick	Gov Brd Mbr, La Mesa-Spring Valley SD	Yes	4	17,589	65,893	26.7%	Yes
					Halgren	Penny	Governing Board Member	Yes	4	16,660	65,893	25.3%	Yes
					Steiger	Jay	Parent/Software Analyst	No	4	14,059	65,893	21.3%	No
		Lakeside Union Elementary		Full	Howe	Kevin C.	Retired Firefighter	Yes	4	7,612	22,377	34.0%	Yes
		, ,			La Chappa	Bonnie	Community Relations Director	Yes	4	5,943	22,377	26.6%	Yes
					Cook	Gelia	Business Owner	Yes	4	5,684	22,377	25.4%	Yes
					Botter	Anton	Contractor	No	4	3,138	22,377	14.0%	No
		Lemon Grove Elementary		Full	Shaw	Timothy	Board President, Lemon Grove SD	Yes	4	4,608	14,081	32.7%	Yes
		5			Loschen	Larry	Appointed Member, Lemon Grove SD	Yes	4	3,681	14,081	26.1%	Yes
					Dexter	Katie	Incumbent	Yes	4	3,518	14,081	25.0%	Yes
					McClish	Roy O.	Businessman	No	4	2,274	14,081	16.1%	No
		Miracosta Community College	1	Full	Shannon	Jeanne A.	CPA/Business Owner	Yes	2	48,713	84,730	57.5%	Yes
		, , , , , , , , , , , , , , , , , , , ,		Full	Fernandez	Rudy	Trustee/Retired CPA	No	2	36,017	84,730	42.5%	No
			2	Full	Ruud	Ron	Retired Education Attorney	Yes	2	44,903	82,388	54.5%	Yes
					Post	Gregory M.	Board Member/Attorney	No	2	37,485	82,388	45.5%	No
			7	Full	Fischer	Bill	Appointed Gov Board Member, Area 7	Yes	2	46,716	81,994	57.0%	Yes
					McKinney	Donald A. "Don"	Congressional District Representative	No	2	35,278	81,994	43.0%	No
		Mountain Empire Unified	3	Full	Northcote	Ken	Incumbent	Yes	2	1,926	3,347	57.5%	Yes
			0		Romero	Rob	Tree Service Owner	No	2	1,421	3,347	42.5%	No

DUNTY	Date	School District	Dis- trict/ Seat	Term of Office	Candidate's Last Name	Candidate's First Name	Candidate's Ballot Designation	IN- CUM- BENT	NUMBER OF CAN- DIDATES	VOTES FOR CAN- DIDATE	Total Votes Cast ¹	Per- cent of Vote	Elec Ted
AN DIEGO	11/2/2010	National Elementary		Full	Alvarado	Rosalie "Rosie"	President, Governing Board	Yes	6	3,426	15,376	22.3%	Yes
ontinued)					Sarmiento	Alma	Governing Board Member, National SD	Yes	6	3,024	15,376	19.7%	Yes
					Vazquez	Elizabeth "Liz"	Doctoral Student	Yes	6	2,865	15,376	18.6%	Ye
					Clapper	Brian D.	Retired/Counselor	No	6	2,771	15,376	18.0%	N
					Godshalk	Ted A.	Teacher/Parent	No	6	2,584	15,376	16.8%	N
					Quezada	Francisco R.	Independent Insurance Agent	No	6	706	15,376	4.6%	Ν
		Oceanside City Unified		Full	Wichmann	Emily Ortiz	Board President, Oceanside USD	Yes	4	14,196	46,081	30.8%	Y
					Lacy	Janet Bledsoe	Family Law Attorney	Yes	4	11,716	46,081	25.4%	Y
					Adams	Lillian V.	Retired Educator	Yes	4	11,504	46,081	25.0%	Y
					Abel	Bill	Retired School Administrator	No	4	8,665	46,081	18.8%	Ν
		Palomar Community College		Full	McNamara	Paul "Mac"	Businessman/Retired Military	Yes	3	93,262	239,705	38.9%	١
					Evilsizer	Mark	Governing Board Member, Palomar CCD	Yes	3	83,526	239,705	34.8%	Y
					Nelson	Michele T.	Trustee Board President	No	3	62,917	239,705	26.2%	Ν
		Poway Unified		Full	Davis	Marc	Businessman/Financial Advisor	Yes	8	23,915	128,372	18.6%	١
					Ranftle	Penny	Incumbent	Yes	8	21,772	128,372	17.0%	١
					Gutschow	Todd	Incumbent	Yes	8	19,989	128,372	15.6%	`
					Beatty	Kimberley	PTA Board Member	No	8	18,353	128,372	14.3%	I
					Giles	Tom	Business Owner	No	8	16,458	128,372	12.8%	I
					Rodkin	Stan	Retired Mechanical Engineer	No	8	10,683	128,372	8.3%	I
					Gunderson	John	District Attorney Investigator	No	8	9,097	128,372	7.1%	ſ
					Pierce	Frederick W.	Student Housing Executive	No	8	8,105	128,372	6.3%	1
		Ramona City Unified		Full	Stoody	Bob	Incumbent	Yes	6	5,181	26,835	19.3%	
					Dohm	Rodger	Incumbent	Yes	6	4,867	26,835	18.1%	
					Lasley	Kim R.	Business Owner/Volunteer	Yes	6	4,732	26,835	17.6%	`
					Rajcic	John	Educator	No	6	4,375	26,835	16.3%	
					Rosenberg	David S.	Businessman	No	6	4,349	26,835	16.2%	I
					Thelin	Joe	Parent/Computer Scientist	No	6	3,331	26,835	12.4%	Ν
		San Diego City Unified	В	Full	Beiser	Kevin	Teacher	Yes	2	133,582	233,213	57.3%	`

Steve

Scott

John

Rosen

Barnett

De Beck

С

Full

CEO/Educator/Parent

Retired Teacher

Budget Analyst/Educator

No

Yes

No

2

2

2

97,508

114,727

111,690 226,417

233,213

226,417

41.8% No

50.7% Yes

49.3% No

CALIFORNIA ELECTION OUTCOMES -

County	Date	School District	Dis- trict/ Seat	TERM OF OFFICE	Candidate's Last Name	Candidate's First Name	Candidate's Ballot Designation	IN- CUM- BENT	NUMBER OF CAN- DIDATES	VOTES FOR CAN- DIDATE	Total Votes Cast ¹	Per- cent of Vote	El te
SAN DIEGO	11/2/2010	San Dieguito Union High		Full	Groth	Barbara Switzer	President, San Dieguito UHSD	Yes	6	23,664	100,729	23.5%	Y
(continued)		5 5			Salazar	John	Businessman/Teacher/Parent	Yes	6	20,468	100,729	20.3%	Y
					Herman	Amy	Business Owner/Parent	Yes	6	16,086	100,729	16.0%	Υ
					Timmons	Sandra S.	Community Volunteer	No	6	14,666	100,729	14.6%	Ν
					Brown, III	Andrew J.	Governing Board Member, Cardiff SD	No	6	14,275	100,729	14.2%	Ν
					Shea	Rick	Retired Administrator	No	6	11,570	100,729	11.5%	1
		San Marcos Unified		Full	Jenkins	Sharon	Governing Board Member	Yes	3	15,253	38,990	39.1%	,
					Garrett	Beckie	Governing Board Member	Yes	3	14,858	38,990	38.1%	,
					Ulloa	Carlos	Educator	No	3	8,879	38,990	22.8%	I
		San Pasqual Union Elementary		Full	Burrows	Jennifer	Registered Nurse	Yes	4	731	2,328	31.4%	`
					Keller	Bennett	Management Engineer/Parent	Yes	4	596	2,328	25.6%	
					Jackson	Blaise J.	Governing Board Member	Yes	4	538	2,328	23.1%	
					Hansen	Darlene	Trustee/RN/Educator	No	4	463	2,328	19.9%	
		San Ysidro Elementary		Full	Hernandez	Yolanda M.	Gov Board Member, San Ysidro SD	Yes	5	2,442	7,183	34.0%	
					Romero	Jean A.	Incumbent	Yes	5	1,441	7,183	20.1%	
					Wells	Jason M-B.	Appointed Gov Brd Mbr, San Ysidro SD	Yes	5	1,366	7,183	19.0%	
					Rodriguez	Anthony	Businessman/Parent	No	5	1,156	7,183	16.1%	
					Banuet	Gloria M.	Retired Instructional Assistant	No	5	778	7,183	10.8%	
		Santee Elementary	5	Full	Fox	Ken	Businessman	Yes	2	9,101	15,650	58.2%	
					Pina	Gabriel J.	Self Employed Bookkeeper	No	2	6,549	15,650	41.8%	
		South Bay Union Elementary		Full	Aguilar	Elvia F.	Gov Brd Member, South Bay Union SD	Yes	7	5,070	25,357	20.0%	
					Brown	Chris	Gov Brd Member, South Bay Union SD	Yes	7	4,668	25,357	18.4%	
					Ellsworth	Melanie	Retired Classroom Teacher	Yes	7	3,835	25,357	15.1%	
					McLean	Dee	Retired Teacher	No	7	3,587	25,357	14.1%	I
					Dorado	Josie	Retired School Instructor	No	7	3,046	25,357	12.0%	I
					Howard	B.D.	Independent Marketing Consultant	No	7	2,674	25,357	10.5%	I
					Cook-Ly	Juliann Marie	Clinical Social Worker	No	7	2,477	25,357	9.8%	
		Southwestern Community College	2	Full	Valladolid	Terri	Gov Board Member, Southwestern CCD	Yes	2	43,080	84,528	51.0%	
					Saenz-Gonzalez	Jesseca	Business Owner/CEO	No	2	41,448	84,528	49.0%	
			4	Full	Hernandez	Norma L.	Retired President, Southwestern CCD	Yes	2	45,104	84,254	53.5%	
					Salcido	Yolanda	Board President, Southwestern CCD	No	2	39,150	84,254	46.5%	
			5	Full	Nader	Tim	Deputy Attorney General	Yes	4	30,657	86,143	35.6%	
					Mercado	Jaime	Retired Principal	No	4	24,203	86,143	28.1%	
					McLeroy	William "Bud"	Firefighter/Educator	No	4	19,717	86,143	22.9%	
					Dominguez	Jorge	Incumbent	No	4	11,566	86,143	13.4%	

County	Date	School District	Dis- trict/ Seat	Term of Office	Candidate's Last Name	Candidate's First Name	Candidate's Ballot Designation	IN- CUM- BENT	NUMBER OF CAN- DIDATES	VOTES FOR CAN- DIDATE	Total Votes Cast ¹	Per- cent of Vote	Elec- ted ²
SAN DIEGO	11/2/2010	Sweetwater Union High	1	Full	Cartmill	Jim	Gov Brd Mbr, Sweetwater Union HSD, 1	Yes	2	43,759	80,978	54.0%	Yes
(continued)		5			Janney	Karen	Retired Educator	No	2	37,219	80,978	46.0%	No
			3	Full	McCann	John	Councilmember/Navy Reservist	Yes	3	39,422	82,214	48.0%	Yes
					Provencio	Lorenzo	Retired Teacher	No	3	26,921	82,214	32.7%	No
					Rivera	Hector	Political Consultant	No	3	15,871	82,214	19.3%	No
			5	Full	Ricasa	Arlie	Gov Brd Mbr, Sweetwater Union HSD, 5	Yes	2	45,788	78,266	58.5%	Yes
					Valencia	Andrew "Andy"	Public Relations Director	No	2	32,478	78,266	41.5%	No
		Warner Unified		Full	Taylor	Brandie Summer	Vice-Chairwoman Santa Ysabel Tribe	Yes	4	462	1,716	26.9%	Yes
					Doxey	Gene	Governing Board Member, Warner USD	Yes	4	453	1,716	26.4%	Yes
					McManama	Darrell D.	Automotive Technician	Yes	4	424	1,716	24.7%	Yes
					Bantz	David	Governing Board Member	No	4	377	1,716	22.0%	No
SAN FRANCISCO	11/2/2010	San Francisco Community College		Full	Rizzo	John	Vice President, CC Board	Yes	3	121,219	328,155	36.9%	Yes
					Wong	Lawrence	Member, Community College Board	Yes	3	103,861	328,155	31.6%	Yes
					Grier	Anita	Educator	Yes	3	100,201	328,155	30.5%	Yes
		San Francisco Unified		Full	Mendoza	Hydra	Vice-President, Board of Education	Yes	11	102,173	477,355	21.4%	Yes
					Maufas	Kim-Shree	Member, Board of Education	Yes	11	69,173	477,355	14.5%	Yes
					Murase	Emily	Executive Director/Parent	No	11	68,853	477,355	14.4%	Yes
					Brodkin	Margaret	Education Non-Profit Director	No	11	67,790	477,355	14.2%	No
					Hoehn	Natasha D.	Non-Profit Education Director	No	11	35,831	477,355	7.5%	No
					Chan	Tom	Systems Architect/Parent	No	11	34,897	477,355	7.3%	No
					Barnes	Bill	Education Policy Aide	No	11	24,819	477,355	5.2%	No
					Wolfe	Jamie Rafaela	Teacher	No	11	21,909	477,355	4.6%	No
					Khalif	Omar	Parent/Community Organizer	No	11	18,379	477,355	3.9%	No
					Dajani	Winifred	Teacher/Business Manager	No	11	17,317	477,355	3.6%	No
						Starchild	Erotic Service Provider	No	11	14,551	477,355	3.0%	No
SAN JOAQUIN	6/8/2010	Lammersville Elementary		Full	Balzarini	Matthew	MHCSD Director/Police	No	8	653	3,882	16.8%	Yes
					Pombo	David A.	Farmer/Rancher/Realtor	No	8	551	3,882	14.2%	Yes
					Fobert	Ben	Vice-Principal/Teacher	No	8	546	3,882	14.1%	Yes
					Hiramoto	James	Director/School Psychologist	No	8	547	3,882	14.1%	Yes
					Vergara	Micaela	Teacher	No	8	526	3,882	13.5%	Yes
					Nielson	Shane C.	Paralegal	No	8	416	3,882	10.7%	No
					Khanna	Atul	Physician/Board Member	No	8	387	3,882	10.0%	No
					Johnson	Jake	Business Marketing Manager	No	8	238	3,882	6.1%	No
		Stockton City Unified	7	Short	Smith	Steve	Businessman/Parent	No	3	2,033	3,065	66.3%	Yes
					Griffen	David	Longshoreman	No	3	603	3,065	19.7%	No
					Hailey	Bob	Retired Maintenance Supervisor	No	3	388	3,065	12.7%	No

County	Date	School District		ERM OF	Candidate's Last Name	Candidate's First Name	Candidate's Ballot Designation	IN- CUM- BENT	NUMBER OF CAN- DIDATES	VOTES FOR CAN- DIDATE	Total Votes Cast ¹	Per- cent of Vote	Elec ted ²
SAN JOAQUIN	11/2/2010	Galt Joint Union Elementary ⁸⁸		Full	Collier	Jennifer	Community Volunteer	Yes	5	271	889	30.5%	Yes
continued)					Papineau	Kevin	Police Detective	Yes	5	203	889	22.8%	Yes
					Utile	William	Teacher	No	5	182	889	20.5%	Yes
					Cagle	Wesley B.	Parent/Longshoreman	Yes	5	148	889	16.6%	No
					Bachmann, II	Albert E.	Network Administrator	No	5	76	889	8.5%	No
		Galt Joint Union High89		Full	Beck	Mark	Retired Educator/Rancher	Yes	7	892	3,555	25.1%	Ye
					Oelsner	Art	Small Business Manager	Yes	7	654	3,555	18.4%	Ye
					Prouty	Gus	Local Businessman	No	7	525	3,555	14.8%	Ye
					Richardson	Dennis	Governing Board Member	No	7	488	3,555	13.7%	No
					Maple	Patrick W.	Business Owner	No	7	415	3,555	11.7%	No
					Da Prato	Angela M.	Media Operations/Writer	Yes	7	378	3,555	10.6%	No
					Goethel	Frederick S.	Retired Consultant	No	7	185	3,555	5.2%	No
		Jefferson Elementary		Full	Wells	Daniel	Incumbent	Yes	4	1,720	6,514	26.4%	Y
					Thomas	Jacqueline	Business Owner	Yes	4	1,679	6,514	25.8%	Y
					Jackman	Brian	School Trustee	Yes	4	1,594	6,514	24.5%	Y
					Wetherell	Todd	Incumbent	No	4	1,487	6,514	22.8%	N
		Lincoln Unified		Full	Lenz	Susan	School Trustee/Accountant	Yes	5	7,616	27,791	27.4%	Ye
					Ruhstaller	Donald	Businessman/Parent	Yes	5	7,405	27,791	26.6%	Ye
					Bestolarides	Ted H.	School Trustee/CPA	Yes	5	7,087	27,791	25.5%	Y
					Ramirez	Pedro L.	Professor	No	5	3,343	27,791	12.0%	N
					Burns	Randy E.	Businessman	No	5	2,230	27,791	8.0%	No
		Linden Unified	4	Full	Colombini	Jay	Incumbent	Yes	3	1,960	5,618	34.9%	Ye
					Podesta, III	Fred	Incumbent	Yes	3	1,918	5,618	34.1%	Ye
					Peters	Larry	Private Building Inspector	No	3	1,696	5,618	30.2%	N
		Lodi Unified	1	Full	Cassel	Bonnie	Teacher/Parent/Businesswoman	Yes	3	19,745	38,519	51.3%	Ye
					Silva	Anthony R.	Children's Organization President	No	3	11,124	38,519	28.9%	No
					Schindler	David R.	Teacher	No	3	7,504	38,519	19.5%	No
			3	Full	Neely	George	Teacher/Retired Military	Yes	3	21,560	38,500	56.0%	Ye
					Baker	Dana Ann	Community College Employee	No	3	9,308	38,500	24.2%	N
					Jones	Richard J.	Incumbent	No	3	7,520	38,500	19.5%	Ν
			4	Full	Davis	Ruth	Retired Teacher	Yes	3	15,868	38,173	41.6%	Y
					Young	Calvin	Financial Program Manager	No	3	13,489	38,173	35.3%	N
					Javid	Khydeeja Alam	Education Policy Advocate	No	3	8,715	38,173	22.8%	No

⁸⁸Multi-county school district. Results for Sacramento county are reported separately.

⁸⁹Multi-county school district. Results for Sacramento county are reported separately.

County	Date	School District	Dis- trict/ Seat	Term of Office	Candidate's Last Name	Candidate's First Name	Candidate's Ballot Designation	IN- CUM- BENT	NUMBER OF CAN- DIDATES	VOTES FOR CAN- DIDATE	Total Votes Cast ¹	Per- cent of Vote	Elec- ted ²
SAN JOAQUIN	11/2/2010	Lodi Unified	5	Full	Heberle	Ron	Firefighter/Educator/Businessman	Yes	2	26,258	37,945	69.2%	Yes
(continued)					Staples	Michael	Self-Employed Businessman	No	2	11,573	37,945	30.5%	No
			6	Short	Abdallah	Michael	Retired Mathematics Teacher	No	3	18,992	37,599	50.5%	Yes
					Michael	Frank	Credit Union President	No	3	12,452	37,599	33.1%	No
					Hettervik	Karen	Registered Dental Hygienist	No	3	6,054	37,599	16.1%	No
		Manteca Unified	2	Full	Medeiros	Manuel A.	Farmer	Yes	2	12,245	22,484	54.5%	Yes
					Ermitanio	Joey	School District Treasurer	No	2	10,128	22,484	45.0%	No
			4	Full	Teicheira	Nancy S.	Incumbent	Yes	2	12,589	23,001	54.7%	Yes
					Van Ryn	William J.	Agricultural Professional	No	2	10,318	23,001	44.9%	No
			5	Full	Moore	Evelyn	Incumbent	Yes	3	10,633	28,246	37.6%	Yes
					Scholl	Don	Public Works Superintendent	Yes	3	8,807	28,246	31.2%	Yes
					Carpenter	Chuck	Agribusiness Broker	No	3	8,632	28,246	30.6%	No
		Oak View Union Elementary		Full	Huft	Mark	Incumbent	Yes	6	450	2,335	19.3%	Yes
					Vermeltfoort	John	Business Owner/Contractor	Yes	6	408	2,335	17.5%	Yes
					Pehl	Carol	Incumbent	Yes	6	388	2,335	16.6%	Yes
					Maldonado, Jr.	Joel	Network Engineer Telecommunications	No	6	369	2,335	15.8%	No
					Pearson	Jeanne	Incumbent	No	6	359	2,335	15.4%	No
					Ward-Crummey	Deborah	Rancher/Homemaker	No	6	356	2,335	15.2%	No
		San Joaquin Delta Community College90	7	Full	Turner	Lisa	Local Business Owner	No	2	69,197	127,592	54.2%	Yes
					Wentworth	Frederick	Retired County Superintendent	No	2	57,844	127,592	45.3%	No
		Stockton City Unified	2	Full	Ramirez	Sal	Teacher	Yes	2	1,887	3,531	53.4%	Yes
					Flores	Angelann L.	After School Facilitator	No	2	1,622	3,531	45.9%	No
			5	Full	Varela	David	Construction Superintendent/Parent	Yes	2	2,431	4,643	52.4%	Yes
					Lee	Dan	Businessman/Security Supervisor	No	2	2,179	4,643	46.9%	No
			6	Full	Cazares	Sara L.	Parent/School Volunteer	Yes	3	1,854	4,043	45.9%	Yes
					Ross	William "Bill"	Engineer	No	3	1,222	4,043	30.2%	No
					Phillips	Angela	Parent/Educator	No	3	950	4,043	23.5%	No
			7	Full	Smith	Steve	Businessman/Parent	Yes	2	3,178	4,933	64.4%	Yes
					Kelly, Jr.	Willie K.	Youth Coordinator/Businessman	No	2	1,729	4,933	35.0%	No
		Yosemite Community College ⁹¹	2	Full	Viss	Don	Retired Economics Teacher	No	3	7,373	19,579	37.7%	Yes
		, ,			Youngs	John	Educator	No	3	6,245	19,579	31.9%	No
					Mesenhimer	Sandy	Retired Payroll Supervisor	No	3	5,961	19,579	30.4%	No

⁹⁰Multi-county school district. Results for Alameda, Calaveras, Sacramento, and Solano counties are reported separately.

⁹¹Multi-county school district. Results for Calaveras, Stanislaus, and Tuolumne counties are reported separately.

County	Date	School District	Dis- trict/ Seat	Term of Office	Candidate's Last Name	Candidate's First Name	Candidate's Ballot Designation	IN- CUM- BENT	NUMBER OF CAN- DIDATES	VOTES FOR CAN- DIDATE	Total Votes Cast ¹	Per- cent of Vote	Elec- ted ²
SAN LUIS OBISPO	11/2/2010	Atascadero Unified		Full	Clickard	Donn	Incumbent	Yes	6	8,215	34,655	23.7%	Yes
					Gunther	Tami	Incumbent	Yes	6	6,692	34,655	19.3%	Yes
					Dodge	George B.	Incumbent	Yes	6	5,451	34,655	15.7%	Yes
					Buban	Ray M.	Income Tax Advisor	No	6	5,090	34,655	14.7%	Yes
					West	Gordon	Retired Drywall Contractor	No	6	4,803	34,655	13.9%	No
					Heinemann	Bret	Businessman/Writer	No	6	3,729	34,655	10.8%	No
		Cayucos Elementary		Full	Launchbaugh	Cathy	Incumbent	Yes	6	733	3,351	21.9%	Yes
		5			Wilson	Ronald	Cayucos Elementary School Brd Trustee	Yes	6	640	3,351	19.1%	Yes
					Friend	Kerry	College Chemistry Lecturer	No	6	598	3,351	17.8%	Yes
					Chivens	Dan Parks	Contractor	No	6	506	3,351	15.1%	No
					Foster	Michael Robert	Retired CPA	No	6	433	3,351	12.9%	No
					Ortiz	Ginger T.	Attorney at Law	Yes	6	428	3,351	12.8%	
		Coast Unified		Full	Brooke	Dianne "Lady Tie Di"	Incumbent	Yes	4	2,454	7,885	31.1%	Yes
					Clegg	Delbert	Incumbent	Yes	4	2,274	7,885	28.8%	Ye
					Chamberlain	Lee A.	Business Owner/Parent	No	4	1,862	7,885	23.6%	No
					Ross	Gretchen	Parent	No	4	1,273	7,885	16.1%	No
		Lucia Mar Unified	2	Full	Millis	Mark	Retired Teacher	No	3	14,133	32,275	43.8%	
					Martin	Colleen	Incumbent	Yes	3	11,971	32,275	37.1%	Ye
					Springford	Cathy	Real Estate Agent	No	3	6,010	32,275	18.6%	No
			3	Full	Dahl	Vern	Oceano CSD Director	No	2	12,711	20,138	63.1%	Yes
					Grabiel	Adelena "Nina"	No Ballot Designation	No	2	7,307	20,138	36.3%	No
		Paso Robles Joint Unified92		Full	Griffin	Katrina	Children's Ministry Director	No	6	7,275	33,625	21.6%	Ye
					Packer	W. Jay	Incumbent	Yes	6	5,746	33,625	17.1%	Ye
					Gibson	Field R.	Risk Manager	No	6	5,563	33,625	16.5%	Ye
					Dugger	Jeanne	Incumbent	Yes	6	5,377	33,625	16.0%	No
					Quiroz	Joe E.	Incumbent	Yes	6	5,009	33,625	14.9%	No
					Welty	Robert	Retired Sales Representative	No	6	4,526	33,625	13.5%	
		San Luis Coastal Unified	2	Full	Rodger	Marilyn	Incumbent	Yes	3	13,805	39,799	34.7%	
					Quesenberry	Jim	Retired Teacher	No	3	13,105	39,799	32.9%	Ye
					Rogers	Kathryn Eisendrath	Incumbent	Yes	3	12,696	39,799	31.9%	
		San Luis Obispo Community College93	4	Full	Alexander	Charlotte	Non-Profit Executive Director	No	2	40,772	73,567	55.4%	
			-		Sysak	Peter J.	Retired Police Chief	No	2	32,453	73,567	44.1%	

⁹²Multi-county school district. Results for Monterey county are reported separately.

⁹³Multi-county school district. Results for Monterey county are reported separately.

County	Date	School District	DIS- TRICT/ SEAT	TERM OF OFFICE	Candidate's Last Name	Candidate's First Name	CANDIDATE'S BALLOT DESIGNATION	IN- CUM- BENT	NUMBER OF CAN- DIDATES	VOTES FOR CAN- DIDATE	Total Votes Cast ¹	Per- cent of Vote	Elec- ted ²
SAN LUIS OBISPO	11/2/2010	Santa Maria-Bonita Elementary94		Full	Smith	William "Will"	Teacher	No	3	6,707	19,018	35.3%	Yes
(continued)					Oliver	Jo Ann "Jody"	Incumbent	Yes	3	6,379	19,018	33.5%	Yes
					Brunello	Fidenzio "Bruno"	Incumbent	Yes	3	5,932	19,018	31.2%	No
		Shandon Joint Unified95	2	Full	Cook	Jack	Incumbent	Yes	4	245	849	28.9%	Yes
					Russell	Amy	No Ballot Designation	No	4	239	849	28.2%	Yes
					Garcia	Ester C.	Bilingual Support Staff	No	4	175	849	20.6%	Yes
					Wimmer	Michael	Retail Clerk Supervisor	No	4	174	849	20.5%	No
		Templeton Unified		Full	Yamagata	Nelson	Physician	No	4	2,785	6,732	41.4%	Yes
					Hammond	Lisa	Office Manager	No	4	1,975	6,732	29.3%	Yes
					La Rue	David C.	Financial Advisor	Yes	4	1,163	6,732	17.3%	No
					Stickley	Mark	Business Owner	No	4	784	6,732	11.6%	No
SAN MATEO	11/2/2010	Brisbane Elementary		Full	Walker	Ken	Incumbent	Yes	5	1,193	4,784	24.9%	Yes
					Tingin	Leo	Firefighter	No	5	972	4,784	20.3%	Yes
					Ledda	Thomas P.	Incumbent	Yes	5	917	4,784	19.2%	Yes
					Cutler	Dawn	Tax Attorney/Consultant	No	5	898	4,784	18.8%	No
					Blank	Joseph M.	Incumbent	Yes	5	804	4,784	16.8%	No
		Cabrillo Unified		Full	Riemer	Kirk	Incumbent	Yes	5	4,749	18,971	25.0%	Yes
					McCamant	Freya	Environmental Attorney	No	5	4,380	18,971	23.1%	Yes
					Pappalardo	Rob	Business Person	No	5	4,099	18,971	21.6%	Yes
					Donegan	Charmion M.	Retired Administrative Assistant	No	5	3,369	18,971	17.8%	No
					Jones	Charles	IT Support Technician	No	5	2,374	18,971	12.5%	No
		Las Lomitas Elementary		Full	Jaquith	Ann C.	Educator	No	4	2,733	9,215	29.7%	Yes
					Siegel	Jay	Appointed Incumbent	No	4	2,316	9,215	25.1%	Yes
					Ginn	Richard	Small Business Owner	No	4	2,117	9,215	23.0%	Yes
					Reinstra	Mark	Corporate Lawyer	No	4	2,049	9,215	22.2%	No
		Menlo Park City Elementary		Full	Rich	Laura Linkletter	Incumbent	Yes	4	6,150	19,546	31.5%	Yes
					Thygesen	Terry	Retired Governing Board Member	No	4	5,223	19,546	26.7%	Ye
					Lambert	Joan	Community Volunteer	No	4	5,123	19,546	26.2%	Yes
					Uribe-Ruiz	Ana C.	Mother/Business Owner	No	4	3,050	19,546	15.6%	No
		Pacifica Unified		Full	O'Neill	Mike	Incumbent	Yes	4	7,296	26,456	27.6%	Ye
					Faust	Richard B.	Firefighter/Paramedic	No	4	7,165	26,456	27.1%	Yes
					Weideman	Joan	Incumbent	Yes	4	7,164	26,456	27.1%	Yes
					Salahuddin	Kalimah	Executive Assistant	No	4	4,831	26,456	18.3%	No

⁹⁴Multi-county school district. Results for Santa Barbara county are reported separately.

⁹⁵Multi-county school district. Results for Monterey county are reported separately.

County	Date	School District	DIS- TRICT/ SEAT	TERM OF OFFICE	Candidate's Last Name	Candidate's First Name	CANDIDATE'S BALLOT DESIGNATION	IN- CUM- BENT	NUMBER OF CAN- DIDATES	VOTES FOR CAN- DIDATE	Total Votes Cast ¹	Per- cent of Vote	Elec- ted ²
SANTA BARBARA	11/2/2010	Goleta Union Elementary		Full	Mayer	Richard E.	Incumbent	Yes	4	9,850	36,336	27.1%	Yes
		5			Kushnerov	Valerie J.	Incumbent	Yes	4	9,353	36,336	25.7%	Yes
					Kinsley	Pam	Retired Teacher	Yes	4	8,716	36,336	24.0%	Yes
					Merritt	Tammy	Teacher/Educator/Parent	No	4	8,417	36,336	23.2%	No
		Guadalupe Union Elementary		Full	Rodriguez	David G.	Parent	Yes	6	505	2,111	23.9%	Yes
					Arriola	Diana	Incumbent	Yes	6	455	2,111	21.6%	Yes
					Cedillo	Eva	Parent/School Volunteer	No	6	412	2,111	19.5%	Yes
					Sabedra-Cue	Mary Lou	Incumbent	Yes	6	393	2,111	18.6%	No
					Costa	Eugene Anthony	Parent	No	6	195	2,111	9.2%	No
					Gamino	Jose	Father	No	6	151	2,111	7.2%	No
		Lompoc Unified		Full	Straight	Steve	Community Volunteer	No	3	8,970	18,049	49.7%	Yes
					Doyle	Greg	Appointed Incumbent	No	3	4,918	18,049	27.2%	Yes
					Brown	Eric Paul	Appointed Incumbent	No	3	4,161	18,049	23.1%	No
				Short	Ostini	Ken	Family Programs Director	No	2	8,895	12,508	71.1%	Yes
					Bossert	Anne	School Board Member	Yes	2	3,613	12,508	28.9%	No
		Montecito Union Elementary		Full	Fuss	Deborah	Parent/Retired Executive	No	4	1,758	6,055	29.0%	Yes
					Lurie	Gwyn	Parent/Writer	No	4	1,579	6,055	26.1%	Yes
					Kirkhart	Mary	Parent/Executive/Entrepreneur	No	4	1,411	6,055	23.3%	Yes
					Urschel	Edward "Ted"	Corporate Attorney	No	4	1,307	6,055	21.6%	No
		Orcutt Union Elementary		Full	Buchanan	Rob	Incumbent	Yes	4	7,648	27,612	27.7%	Yes
					Peterson	James E.	Incumbent	Yes	4	7,248	27,612	26.2%	Yes
					Hatch	Robert P.	Incumbent	Yes	4	6,815	27,612	24.7%	Yes
					Phillips	Liz	Coordinator, Human Resources	No	4	5,901	27,612	21.4%	No
		Santa Barbara Community College	1	Full	Haslund	Peter O.	Professor Emeritus	No	2	31,962	57,983	55.1%	Yes
					Green	Sally D.	Incumbent	Yes	2	26,021	57,983	44.9%	No
			3	Full	Blum	Marty	Retired Mayor/Teacher	No	4	33,192	97,355	34.1%	Yes
					Croninger	Marsha	Environmental Attorney	No	4	21,484	97,355	22.1%	Yes
					Dobbs	Joe W.	Incumbent	Yes	4	21,318	97,355	21.9%	No
					O'Neill	Desmond	Incumbent	Yes	4	21,361	97,355	21.9%	No
			4	Full	Macker	Lisa	Accountant/Business Owner	No	2	29,579	56,372	52.5%	Yes
					Alexander	Kathryn	Incumbent	Yes	2	26,793	56,372	47.5%	No
		Santa Barbara School District		Full	Limon	S. Monique	Teacher and Assistant Director at UCSB	No	4	25,165	79,545	31.6%	Yes
					Parker	Kate	School Board Member	Yes	4	23,052	79,545	29.0%	Yes
					Nevins	Dean	Teacher/Board Member	No	4	16,600	79,545	20.9%	No
					Mason	Loren	Independent Businessman	No	4	14,728	79,545	18.5%	No

California	ELECTION	OUTCOMES	

County	Date	School District	DIS- TRICT/ TERM OF SEAT OFFICE	Candidate's Last Name	Candidate's First Name	Candidate's Ballot Designation	IN- CUM- BENT	NUMBER OF CAN- DIDATES	VOTES FOR CAN- DIDATE	Total Votes Cast ¹	Per- cent of Vote	Elec- ted ²
SANTA BARBARA	11/2/2010	Santa Maria-Bonita Elementary%	Full	Smith	William "Will"	Teacher	No	3	6,707	19,018	35.3%	Yes
(continued)		, ,		Oliver	Jo Ann "Jody"	Incumbent	Yes	3	6,379	19,018	33.5%	Yes
,				Brunello	Fidenzio "Bruno"	Incumbent	Yes	3	5,932	19,018	31.2%	No
		Santa Ynez Valley Union	Full	Owens	Marc E.	Tax Professional	No	9	3,900	18,374	21.2%	Yes
		,		Abello	Kyle	No Ballot Designation	No	9	2,925	18,374	15.9%	Yes
				Swanitz	Jerry L.	Retired Teacher/Administrator	No	9	2,532	18,374	13.8%	Yes
				Gnekow	William C.	School Board Member	No	9	2,085	18,374	11.3%	No
				Steele	Sharon	Business Owner	No	9	1,892	18,374	10.3%	No
				Kirchmaier	Ray	Retired School Administrator	No	9	1,592	18,374	8.7%	No
				Smith	Kate	Education Reform Advocate	No	9	1,532	18,374	8.3%	No
				Fischer	Felix L.	No Ballot Designation	No	9	1,171	18,374	6.4%	No
				Alvarado	Henry	No Ballot Designation	No	9	745	18,374	4.1%	No
		Solvang Elementary	Full	Dellinger	Kenneth W.	Parent/Firefighter	No	4	1,044	3,797	27.5%	Yes
		с ,		Haws	Peter K.	School Administrator	Yes	4	1,025	3,797	27.0%	Yes
				Nelson	Richard H.	Retired/Community Volunteer	No	4	973	3,797	25.6%	Yes
				Molina	Echo Marie	Mother	No	4	755	3,797	19.9%	No
		Vista Del Mar Union Elementary	Full	Kamae-Gale	Celeste	Homemaker	Yes	4	137	432	31.7%	Yes
				Conti	Lisa	Scientist/Parent	Yes	4	115	432	26.6%	Yes
				Poett	Bill	Incumbent	Yes	4	108	432	25.0%	Yes
				McNabb	Jenifer	Incumbent	No	4	72	432	16.7%	No
SANTA CLARA	11/2/2010	Alum Rock Union Elementary	Full	Chavez	Frank	Gov Brd Mbr, Alum Rock Union ESD	Yes	9	6,023	32,428	18.6%	Yes
				Green	Darcie	Foundation Board Member	No	9	4,818	32,428	14.9%	Yes
				Pham	Scott Hung	Local College Teacher	No	9	3,737	32,428	11.5%	Yes
				Morales	Lalo	Teacher/Parent	No	9	3,735	32,428	11.5%	No
				Gonzalez	Gustavo	Governing Board Member	Yes	9	3,707	32,428	11.4%	No
				Gutierrez	Marcos	Parent Educator/Counselor	No	9	3,279	32,428	10.1%	No
				Turner	Ray	Business Owner/Parent	No	9	3,039	32,428	9.4%	No
				Baldoni	Miguel	Physics Teacher	No	9	2,381	32,428	7.3%	No
				Resendez	Aaron	Small Business Owner	No	9	1,709	32,428	5.3%	No
		Berryessa Union Elementary	Full	Cohen	David	Gov Brd Member, Berryessa Union SD	Yes	6	10,486	35,509	29.5%	Yes
				Chen	Linda	Incumbent	Yes	6	7,020	35,509	19.8%	Yes
				Neighbors	David J.	Certified Public Accountant	No	6	6,354	35,509	17.9%	Yes
				Nasol	Rudy	College Administrator	No	6	4,288	35,509	12.1%	No
				Hernandez	David S.	Non-Profit Manager	No	6	3,774	35,509	10.6%	No
				Warner	Dale	Retired Attorney	No	6	3,587	35,509	10.1%	No

⁹⁶Multi-county school district. Results for San Luis Obispo county are reported separately.

County	Date	School District	DIS- TRICT/ TERM OF SEAT OFFICE	Candidate's Last Name	Candidate's First Name	Candidate's Ballot Designation	IN- CUM- BENT	NUMBER OF CAN- DIDATES	VOTES FOR CAN- DIDATE	Total Votes Cast ¹	Per- cent of Vote	Elec- ted ²
SANTA CLARA	11/2/2010	Cambrian Elementary	Full	Baker	Alan	Governing Board Member, Cambrian SD	Yes	5	4,747	15,116	31.4%	Yes
(continued)		,		Brown	Stacey	Project Manager	No	5	3,290	15,116	21.8%	Yes
				Scofield	Randy	IT Project Manager	No	5	2,484	15,116	16.4%	Yes
				Cutuli	Jeff	Business Development Executive	No	5	2,316	15,116	15.3%	No
				Chronert	Gary	Engineering Documentation Manager	Yes	5	2,279	15,116	15.1%	No
		Campbell Union Elementary	Full	Constant	Julie	Businesswoman/Parent	No	4	13,491	42,235	31.9%	Yes
				Cohen	Danielle M.S.	Incumbent	Yes	4	10,892	42,235	25.8%	Yes
				Kleinberg	Scott	Incumbent	Yes	4	9,997	42,235	23.7%	Yes
				Arancio	Audrey	Homemaker/Parent	No	4	7,855	42,235	18.6%	No
		East Side Union High	Full	Herrera	J. Manuel	Gov Brd Mbr, East Side Union High SD	Yes	7	39,771	198,645	20.0%	Yes
				Biehl	Frank	Gov Brd Mbr, East Side Union High SD	Yes	7	36,863	198,645	18.6%	Yes
				Le	Van T.	Businesswoman	No	7	30,577	198,645	15.4%	Yes
				Nunez	Robert	Retired School Superintendent	No	7	27,714	198,645	14.0%	No
				Cortez	Leo	University Relations Consultant	No	7	27,032	198,645	13.6%	No
				Grasty	Derek	Educator/Parent	No	7	22,314	198,645	11.2%	No
				Guido	Lupe Arellano	Community Volunteer	No	7	14,374	198,645	7.2%	No
		Evergreen Elementary	Full	Zito	Jim	Parent/Program Manager	No	4	11,837	43,103	27.5%	Yes
				Alvarez	Sylvia	Incumbent	Yes	4	10,500	43,103	24.4%	Yes
				Fischer	Jeff L.	Incumbent	Yes	4	10,456	43,103	24.3%	Yes
				Claverie	Merrilee	Incumbent	Yes	4	10,310	43,103	23.9%	No
		Franklin-McKinley Elementary	Full	Thai	Buu Chau	Gov Brd Mbr, Franklin-McKinley ESD	Yes	4	7,861	24,651	31.9%	Yes
				Nguyen	Keith-Khoa	Governing Board Member	Yes	4	6,242	24,651	25.3%	Yes
				Rodriguez	Rudy J.	Businessman	No	4	6,017	24,651	24.4%	Yes
				Do	Bryan	Small Business Owner	No	4	4,531	24,651	18.4%	No
		Fremont Union High	Full	Wilson	William "Bill"	Incumbent	Yes	7	28,199	124,200	22.7%	Yes
				Nunes	Barbara	Incumbent	Yes	7	27,689	124,200	22.3%	Yes
				Wei	Hung	Incumbent	Yes	7	26,562	124,200	21.4%	Yes
				Goldman	Michael S.	Software Consultant	No	7	11,424	124,200	9.2%	No
				Jain	Pradeep	Program Manager/Parent	No	7	10,912	124,200	8.8%	No
				Goldman	Miyuki Iwata	Software Engineer/Mother	No	7	10,662	124,200	8.6%	No
				Goldman	Monet	College Student	No	7	8,752	124,200	7.0%	No

County	Date	School District	Dis- trict/ Seat	Term of Office	Candidate's Last Name	Candidate's First Name	Candidate's Ballot Designation	IN- CUM- BENT	NUMBER OF CAN- DIDATES	VOTES FOR CAN- DIDATE	Total Votes Cast ¹	Per- cent of Vote	Elec- ted ²
SANTA CLARA	11/2/2010	Gavilan Joint Community College97	1	Full	Glines	Walter A.	Newspaper Circulation Manager	No	2	13,378	24,909	53.7%	Yes
(continued)					Villarreal	Eleanor S.	Realtor	No	2	11,531	24,909	46.3%	No
			3	Full	Child	Kent L.	Retired Community College Educator	Yes	4	13,106	36,143	36.3%	Yes
					Ruiz	Anthony	Retired College Instructor	No	4	10,359	36,143	28.7%	Yes
					Robinson	Elvira Zaragoza	Attorney	Yes	4	8,223	36,143	22.8%	No
					Locci	Stelvio	Instructor/Counselor	No	4	4,455	36,143	12.3%	No
		Gilroy Unified		Full	Rosso	Jaime	Appointed Governing Board Member	No	5	7,289	29,370	24.8%	Yes
					Payne	Dom	College Instructor	No	5	5,626	29,370	19.2%	Yes
					Bundros	Tom	IT Program Manager	Yes	5	5,552	29,370	18.9%	Yes
					Dominguez	Francisco	School Board Member	Yes	5	5,564	29,370	18.9%	Yes
					Apuzzo	Denise	School Board Trustee	Yes	5	5,339	29,370	18.2%	No
		Loma Prieta Joint Union98		Full	Hickock	Shannon	Community Volunteer	No	6	200	932	21.5%	Yes
					Straw	Jennifer	Community Volunteer	No	6	193	932	20.7%	Yes
					Montana	Mario	Incumbent	Yes	6	162	932	17.4%	Yes
					Rothschild	Karen	Community Volunteer	No	6	145	932	15.6%	No
					Boisvert-Khandelwal	Charlotte	President, Non-profit Organization	No	6	136	932	14.6%	No
					Jarnigan	Jeffrey	Football Coach	No	6	96	932	10.3%	No
		Los Gatos-Saratoga Joint99		Full	Chang	Cynthia	Incumbent	Yes	4	10,900	38,092	28.6%	Yes
					Ramezane	Douglas	Retired School Principal	No	4	10,348	38,092	27.2%	Yes
					Van Zuiden	Michele	Incumbent, Business Executive	Yes	4	9,923	38,092	26.1%	Yes
					Green	Neil	Sales Director/Parent	No	4	6,921	38,092	18.2%	No
		Los Gatos Union Elementary		Full	Bays	Kathleen K.	Incumbent	Yes	5	5,276	20,654	25.5%	Yes
					Orsi-Hartigan	Tina	Governing Board Member	Yes	5	4,856	20,654	23.5%	Yes
					Broomfield	Scott R.	Entrepreneur/CEO	No	5	3,908	20,654	18.9%	Yes
					Wold	Marcia E.	Teacher	No	5	3,412	20,654	16.5%	No
					Adamec	Bill	Operations General Manager	No	5	3,202	20,654	15.5%	No

⁹⁷Multi-county school district. Results for San Benito county are reported separately.

⁹⁸Multi-county school district. Results for Santa Cruz county are reported separately.

992Multi-county school district. Results for Santa Cruz county are reported separately.

County	Date	School District	DIS- TRICT/ SEAT	Term of Office	Candidate's Last Name	Candidate's First Name	Candidate's Ballot Designation	IN- CUM- BENT	NUMBER OF CAN- DIDATES	VOTES FOR CAN- DIDATE	Total Votes Cast ¹	Per- cent of Vote	Elec- ted ²
SANTA CLARA	11/2/2010	Luther Burbank Elementary		Full	Garcia	Ramona	Educator	No	7	420	1,667	25.2%	Yes
(continued)		,			Rivera	Francis	Financial Auditor	No	7	343	1,667	20.6%	Yes
					Garcia	Mirna T.	Legal Assistant	No	7	247	1,667	14.8%	Yes
					Carrasco	Lizandro	Gov Board Member, Luther Burbank SD	Yes	7	205	1,667	12.3%	No
					Ortiz	Pamela	Appointed Incumbent	No	7	174	1,667	10.4%	No
					Perez	Kim	Retail Merchandising Representative	Yes	7	139	1,667	8.3%	No
					Vasquez	llda	Staff Specialist	No	7	139	1,667	8.3%	No
		Moreland Elementary		Full	Whipple	Karen	Incumbent	Yes	4	6,534	22,225	29.4%	Yes
					Sutton	Heather	Incumbent	Yes	4	6,267	22,225	28.2%	Yes
					Booroojian	Lori	Incumbent	Yes	4	5,296	22,225	23.8%	Yes
					Vasquez	Hazel S.	Business Woman	No	4	4,128	22,225	18.6%	No
		Morgan Hill Unified		Full	Woolf	Ron	Retired Educator	No	9	8,117	46,985	17.3%	Yes
					Rossi	Claudia M.	Parent/RN	No	9	7,731	46,985	16.5%	Yes
					Thomas	Shelle G.	Gov Board Member, Morgan Hill USD	Yes	9	6,665	46,985	14.2%	Yes
					Moody	Don	Gov Board Member, Morgan Hill USD	Yes	9	6,468	46,985	13.8%	Yes
					Fisher	Bart	Gov Board Member, Morgan Hill USD	Yes	9	4,478	46,985	9.5%	No
					Carr	Kirsten Francis	Community Affairs Director	No	9	4,033	46,985	8.6%	No
					Benevento	Bob	Parent/Businessman	No	9	3,991	46,985	8.5%	No
					Benavides	Armando	Licensed Attorney	No	9	3,346	46,985	7.1%	No
					Cayme	Brenda	Senior Clinical Manager	No	9	2,156	46,985	4.6%	No
		Mt. Pleasant Elementary		Full	Ramirez	Robert A.	Gov Board Member, Mount Pleasant SD	Yes	4	2,520	7,355	34.3%	Yes
					Martinez	Betty	Incumbent	Yes	4	1,953	7,355	26.6%	Yes
					Tremaine	Gail	Incumbent	Yes	4	1,492	7,355	20.3%	Yes
					Lopez	Anthony J.	Small Business Owner	No	4	1,390	7,355	18.9%	No
		Oak Grove Elementary	3	Full	Hawkins	Dennis	Gov Board Member, Oak Grove SD	Yes	2	3,451	4,690	73.6%	Yes
					Joglekar	Kaushik	Scientist	No	2	1,239	4,690	26.4%	No
		San Benito High100		Full	Tiffany	Bill	Incumbent	Yes	5	21	68	30.9%	Yes
					Shellito	Tim	Retired Principal	No	5	16	68	23.5%	Yes
					Encinias	Mary	Retired Teacher	Yes	5	13	68	19.1%	Yes
					De Lay	Steve	Incumbent	Yes	5	12	68	17.6%	No
					Reynoso	Guille	Parent	No	5	6	68	8.8%	No

¹⁰⁰Multi-county school district. Results for San Benito county are reported separately.

County	DATE	School District	Dis- trict/ Seat	TERM OF OFFICE	Candidate's Last Name	Candidate's First Name	Candidate's Ballot Designation	IN- CUM- BENT	NUMBER OF CAN- DIDATES	VOTES FOR CAN- DIDATE	Total Votes Cast ¹	Per- cent of Vote	Elec- ted ²
SANTA CLARA	11/2/2010	San Jose-Evergreen Community College	4	Full	Fuentes	Maria	Gov Brd Mbr, San Jose/Evergreen CCD	Yes	2	13,906	19,895	69.9%	Yes
(continued)					Quintero	Andres	Education Analyst	No	2	5,989	19,895	30.1%	No
			6	Full	Lease	Jeffrey	Educator/Chiropractor/Parent	No	2	14,834	28,850	51.4%	Yes
					Hobbs	Richard	Governing Board Member	Yes	2	14,016	28,850	48.6%	No
		Santa Clara County Office of Education ¹⁰¹	2	Full	Chang	Michael	College Professor	No	3	34,320	67,196	51.1%	Yes
					Tyson	George K.	Biotech Executive	No	3	24,737	67,196	36.8%	No
					Eng	Lynette Lee	Community Volunteer	No	3	8,139	67,196	12.1%	No
			6	Full	Mann	Craig	Mbr, Santa Clara County Brd of Ed., TA 6	Yes	2	35,584	56,874	62.6%	Ye
					Cardoza	Angie M.	Business Woman	No	2	21,290	56,874	37.4%	No
			7	Full	Hover-Smoot	Julia	Gov Board Member, Morgan Hill USD	No	3	20,431	44,448	46.0%	Yes
					Escoto	Adam	Retired Assistant Superintendent	No	3	18,574	44,448	41.8%	No
					Mann	Су	Apnt. Dir. Santa Clara Valley Water Dist.	No	3	5,443	44,448	12.2%	No
		Santa Clara Unified	2	Full	Koltermann	Christine Ellen	Geologist/Parent/Businesswoman	No	6	9,231	44,419	20.8%	Ye
			2	r un	Bendis	Ina K.	Gov Board Member, Santa Clara USD	Yes	6	8,572	44,419	19.3%	Ye
					Smith	Viola	Teacher	No	6	8,251	44,419	18.6%	No
					Flot	Patricia C.	Incumbent	Yes	6	8,129	44,419	18.3%	No
					Strauss	Anna	Community Volunteer	No	6	6,612	44,419	14.9%	No
					Mangla	Ashish	Technologist/Engineer/Parent	No	6	3,624	44,419	8.2%	No
			3	Full	Ratermann	Andrew	Incumbent	Yes	2	16,072	26,353	61.0%	Ye
					Saadat	Adela	Business Owner/Parent	No	2	10,281	26,353	39.0%	No
		Saratoga Union Elementary		Full	Buchanan	Patty	Apnt. Gov Brd Mbr, Saratoga Union SD	No	4	5,192	15,151	34.3%	Ye
		5			Gipe	Michael A.	Gov Brd Member, Saratoga Union SD	Yes	4	4,507	15,151	29.7%	Ye
					Berardo	Paige	Community Volunteer	No	4	3,514	15,151	23.2%	Ye
					Chao	Ashley	No Ballot Designation	No	4	1,938	15,151	12.8%	No
				Short	Nagaraj	Arati	Educator	No	2	3,578	6,031	59.3%	Ye
					Bidel	Alice	Parent/Realtor	No	2	2,453	6,031	40.7%	No
		Union Elementary		Full	Goodsell	Cindy	Certified Public Accountant	Yes	6	8,092	33,190	24.4%	Ye
		5			Billings	Sheila	Incumbent	Yes	6	6,800	33,190	20.5%	Ye
					Hector	Janice	Incumbent	Yes	6	6,666	33,190	20.1%	Ye
					Bierly	Reid	Business Executive	No	6	4,792	33,190	14.4%	No
					Wancewicz	Tim	Community Volunteer	No	6	4,493	33,190	13.5%	No
					Stark	Brian	Spa Supervisor	No	6	2,347	33,190	7.1%	No

¹⁰¹Multi-county school district. Results for Santa Cruz county are reported separately.

County	Date	School District	DIS- TRICT/ SEAT	Term of Office	Candidate's Last Name	Candidate's First Name	Candidate's Ballot Designation	IN- CUM- BENT	NUMBER OF CAN- DIDATES	VOTES FOR CAN- DIDATE	Total Votes Cast ¹	Per- cent of Vote	Elec- ted ²
SANTA CLARA	11/2/2010	West Valley-Mission CC102	1	Full	Walsh	Chad	Incumbent	Yes	3	48,187	134,015	36.0%	Yes
(continued)		,			Lucas	Jack	Incumbent	Yes	3	47,168	134,015	35.2%	Yes
					Pandit	Joe	Retired College Instructor	No	3	38,660	134,015	28.8%	No
			2	Full	Polk	Buck	Incumbent	Yes	3	33,154	86,643	38.3%	Yes
					Wong	Maggie	Education Organizer	No	3	32,524	86,643	37.5%	No
					Little	Mark	Software Product Manager	No	3	20,965	86,643	24.2%	No
			3	Full	Heimlich	Nicholas D.	Apnt Brd Mbr, W. Valley-Mission CCD, 3	No	2	55,819	83,062	67.2%	Yes
					Tran	Kathi N.	Leadership Development Director	No	2	27,243	83,062	32.8%	No
SANTA CRUZ	11/2/2010	Aromas-San Juan Unified ¹⁰³		Full	Medina	Magdalena	Parent/Businesswoman	No	3	8	19	42.1%	Yes
					Fiori	Lou	Incumbent	Yes	3	6	19	31.6%	Yes
					Hancock	Jeffrey Howard	School Board Trustee	Yes	3	5	19	26.3%	No
				Short	Rainey	Patricia	Parent/Registered Nurse	No	3	9	17	52.9%	Yes
					Springer	Tammy	Parent/Educator	No	3	6	17	35.3%	No
					Hunter	Bill	Parent	No	3	2	17	11.8%	No
		Cabrillo Community College	1	Full	Ziel	Donna	Community Volunteer	Yes	2	8,546	12,192	70.1%	Yes
					Tosto	Robert	Homeowners' Association President	No	2	3,495	12,192	28.7%	No
			6	Full	Smith	Alan J.	Incumbent	Yes	2	9,008	12,803	70.4%	Yes
					Avila	Martin	Small Business Owner	No	2	3,702	12,803	28.9%	No
		Live Oak Elementary		Full	Palmer	Karen	Incumbent	Yes	4	3,701	12,136	30.5%	Yes
					Pisenti	Michael J.	Incumbent	Yes	4	2,859	12,136	23.6%	Yes
					Bresnahan	James D.	Retired Contractor/Grandfather	Yes	4	2,819	12,136	23.2%	Yes
					Franklin	Paul	Computer Consultant/Trustee	No	4	2,688	12,136	22.1%	No
		Loma Prieta Joint Union ¹⁰⁴		Full	Straw	Jennifer	Community Volunteer	No	6	759	3,448	22.0%	Yes
					Montana	Mario	Incumbent	Yes	6	749	3,448	21.7%	Yes
					Hickock	Shannon	Community Volunteer	No	6	662	3,448	19.2%	Yes
					Rothschild	Karen	Community Volunteer	No	6	484	3,448	14.0%	No
					Boisvert-Khandelwal	Charlotte	President, Non-profit Organization	No	6	468	3,448	13.6%	No
					Jarnigan	Jeffrey	Football Coach	No	6	316	3,448	9.2%	No
		Los Gatos-Saratoga Joint ¹⁰⁵		Full	Ramezane	Douglas	Retired School Principal	No	4	1,138	3,781	30.1%	Yes
					Van Zuiden	Michele	Incumbent, Business Executive	Yes	4	972	3,781	25.7%	Yes
					Chang	Cynthia	Incumbent	Yes	4	940	3,781	24.9%	Yes
					Green	Neil	Sales Director/Parent	No	4	714	3,781	18.9%	No

¹⁰²Multi-county school district. Results for Santa Cruz county are reported separately.

¹⁰³Multi-county school district. Results for Monterey and San Benito counties are reported separately.

¹⁰⁴Multi-county school district. Results for Santa Clara county are reported separately.

¹⁰⁵Multi-county school district. Results for Santa Clara county are reported separately.

County	Date	School District	Dis- trict/ Seat	Term of Office	Candidate's Last Name	Candidate's First Name	Candidate's Ballot Designation	IN- CUM- BENT	NUMBER OF CAN- DIDATES	VOTES FOR CAN- DIDATE	Total Votes Cast ¹	Per- cent of Vote	Elec- ted ²
SANTA CRUZ	11/2/2010	Pajaro Valley Joint Unified	1	Full	De Serpa	Kimberly A.	Parent/Social Worker	Yes	3	2,655	5,501	48.3%	Yes
(continued)					Edwards	Patrice C.	Mother/Publisher/Rancher	No	3	2,129	5,501	38.7%	No
					Norton	Camille O'Connor	Parent/General Contractor	No	3	683	5,501	12.4%	No
			4	Full	Yahiro	William "Willie"	Incumbent	Yes	2	1,008	1,742	57.9%	Yes
					Sauer	Connie M.	Retired Educator	No	2	710	1,742	40.8%	No
			5	Full	De Rose	Leslie L.	Incumbent	Yes	2	1,333	2,479	53.8%	Yes
					Diaz	Francisco	Day Care Assistant	No	2	1,100	2,479	44.4%	No
		Santa Clara County Office of Education ¹⁰⁶	2	Full	Chang	Michael	College Professor	No	3	707	1,613	43.8%	Yes
		2			Tyson	George K.	Biotech Executive	No	3	616	1,613	38.2%	No
					Eng	Lynette Lee	Community Volunteer	No	3	274	1,613	17.0%	No
			1	Full	Hinde	Aaron B.	Business Owner/Father	Yes	2	6,948	13,844	50.2%	Yes
					Marinez	George L.	Retired Teacher/Businessman	No	2	6,782	13,844	49.0%	No
			7	Full	Locatelli	Gina	Businesswoman/Mother/ Fundraiser	No	2	3,766	6,879	54.7%	Yes
					Chacanaca	Robert	Educator	No	2	3,047	6,879	44.3%	No
		Scotts Valley Unified		Full	Bubb	Art	Retired Educator	Yes	3	4,074	10,646	38.3%	Yes
					Abel	John	Software Executive/Parent	Yes	3	3,933	10,646	36.9%	Yes
					Smith	Steve	College Instructor	No	3	2,585	10,646	24.3%	No
		West Valley-Mission CC ¹⁰⁷	1	Full	Lucas	Jack	Incumbent	Yes	3	840	2,291	36.7%	Yes
					Walsh	Chad	Incumbent	Yes	3	804	2,291	35.1%	Yes
					Pandit	Joe	Retired College Instructor	No	3	627	2,291	27.4%	No
			2	Full	Polk	Buck	Incumbent	Yes	3	571	1,371	41.6%	Yes
					Wong	Maggie	Education Organizer	No	3	424	1,371	30.9%	No
					Little	Mark	Software Product Manager	No	3	365	1,371	26.6%	No
			3	Full	Heimlich	Nicholas D.	Apnt. Brd Mbr W.Valley-Mission CCD, 3	No	2	829	1,301	63.7%	Yes
					Tran	Kathi N.	Leadership Development Director	No	2	461	1,301	35.4%	No
SHASTA	11/2/2010	Red Bluff Joint Union High ¹⁰⁸		Full	Willard	Marianne	Retired Teacher/Orchardist	No	7	56	223	25.1%	Yes
		5			Eubanks	Tom	Business Owner/Contractor	No	7	37	223	16.6%	Yes
					Martinez-Bautista	Elsa	Businesswoman/Parent	No	7	34	223	15.2%	Yes
					McIver	Barbara G.	Retired Non-Profit Director	No	7	30	223	13.5%	No
					Benton	Tim	Incumbent	Yes	7	27	223	12.1%	No
					Sartori	Daniela M.	College Professor	No	7	27	223	12.1%	No
					Etzler	Matthew R.	Incumbent	No	7	12	223	5.4%	No

¹⁰⁶Multi-county school district. Results for Santa Clara county are reported separately.

¹⁰⁷Multi-county school district. Results for Santa Clara county are reported separately.

¹⁰⁸Multi-county school district. Results for Tehama county are reported separately.

County	Date	School District	Dis- trict/ Seat	Term of Office	Candidate's Last Name	Candidate's First Name	Candidate's Ballot Designation	IN- CUM- BENT	NUMBER OF CAN- DIDATES	VOTES FOR CAN- DIDATE	Total Votes Cast ¹	Per- cent of Vote	Elec- ted ²
SHASTA	11/2/2010	Siskiyou Joint Community College ¹⁰⁹	1	Full	Heilman	Penny	Incumbent	Yes	2	65	110	59.1%	Yes
(continued)		, , , , , ,			Lowenthal	Justin	Student	No	2	42	110	38.2%	No
SIERRA		No School District Contests											
SISKIYOU	11/2/2010	Butte Valley Unified	1	Full	Struble	Shannon	No Ballot Designation	No	2	316	565	55.9%	Yes
			_		Criss	Ron	General Manager	No	2	249	565	44.1%	No
			2	Full	Porterfield	Chet	Incumbent	Yes	2	403	572	70.5%	Yes
					Jerde	Walter	Retired Truck Driver	No	2	168	572	29.4%	No
		Scott Valley Unified	1	Full	Downey	Jesse	Small Business Owner	No	2	1,205	2,127	56.7%	Yes
					Finley	Jason	Business Owner	No	2	906	2,127	42.6%	No
		Siskiyou Joint Community College ¹¹⁰	1	Full	Heilman	Penny	Incumbent	Yes	2	9,370	14,446	64.9%	Yes
					Lowenthal	Justin	Student	No	2	4,992	14,446	34.6%	No
		Weed Union Elementary		Full	Anderson	Melissa	Parent	No	3	740	1,784	41.5%	Yes
					Carpine	Michael A.	No Ballot Designation	Yes	3	622	1,784	34.9%	Yes
					Leonard	Cynthia	Eligibility Worker	No	3	406	1,784	22.8%	No
				Short	Repass	Jeff	Incumbent	Yes	3	441	1,087	40.6%	Yes
					Weston	Regina	Program Assistant	No	3	382	1,087	35.1%	No
					Lee	Jeff	No Ballot Designation	No	3	257	1,087	23.6%	No
		Yreka Union High	4	Full	Giannini	Allison	Correctional Deputy	No	4	2,812	10,109	27.8%	Yes
					Barnes	Ken	Incumbent	Yes	4	2,795	10,109	27.6%	Yes
					Harris	Ed	Parent	No	4	2,629	10,109	26.0%	No
					Gillingham	Charles	Businessman	No	4	1,853	10,109	18.3%	No
SOLANO	11/2/2010	Davis Joint Unified ¹¹¹		Full	Daleiden	Gina M.	School Board Member	Yes	4	17	55	30.9%	Yes
					Allen	Sheila	School Board Member	Yes	4	16	55	29.1%	Yes
					Taylor	Tim	School Board President	Yes	4	14	55	25.5%	Yes
					Nolan	Mike	School Site-Council Member	No	4	8	55	14.5%	No
		River Delta Unified ¹¹²	1	Full	Donnelly	Sarah	Business Owner/Parent	No	2	2,230	3,161	70.5%	Yes
					Williams	Lee	Incumbent	Yes	2	922	3,161	29.2%	No
		San Joaquin Delta Community College ¹¹³	7	Full	Turner	Lisa	Local Business Owner	No	2	1,647	2,732	60.3%	Yes
					Wentworth	Frederick	Retired County Superintendent	No	2	1,073	2,732	39.3%	No

¹⁰⁹Multi-county school district. Results for Siskiyou county are reported separately.

¹¹⁰Multi-county school district. Results for Shasta county are reported separately.

¹¹¹Multi-county school district. Results for Yolo county are reported separately.

¹¹²Multi-county school district. Results for Sacramento and Yolo counties are reported separately.

¹¹³Multi-ounty school district. Results for Alameda, Calaveras, Sacramento, and San Joaquin counties are reported separately.

County	Date	School District	Dis- trict/ Seat	Term of Office	Candidate's Last Name	Candidate's First Name	Candidate's Ballot Designation	IN- CUM- BENT	NUMBER OF CAN- DIDATES	VOTES FOR CAN- DIDATE	Total Votes Cast ¹	Per- cent of Vote	Elec- ted ²
SOLANO	11/2/2010	Winters Joint Unified ¹¹⁴	1	Full	Rominger	Robyn	Journalist/Farmer/Parent	Yes	4	237	749	31.6%	Yes
(continued)					Warren	Robert E.	Farmer	No	4	207	749	27.6%	Yes
					Havens	Patricia L.	Bus Driver/Instructor	No	4	155	749	20.7%	Yes
					Olivas	Michael S.	Parent/Coach	Yes	4	140	749	18.7%	No
SONOMA	11/2/2010	Bennett Valley Union Elementary		Full	Frieze	Sandra	Incumbent	Yes	5	2,233	9,536	23.4%	Yes
					Brott	Jeremy N.	Incumbent	Yes	5	2,193	9,536	23.0%	Yes
					Sharpe	Steven J.	Incumbent	Yes	5	1,930	9,536	20.2%	Yes
					Moaveni	Afsi	Mother/Engineer	No	5	1,752	9,536	18.4%	No
					Tyler	Bambi	District Parent/Volunteer	No	5	1,412	9,536	14.8%	No
		Calistoga Joint Unified ¹¹⁵		Full	Maxfield	Jeff	Parent/Business Owner	No	3	152	350	43.4%	Yes
				Hoffman	Susan	Incumbent	Yes	3	103	350	29.4%	Yes	
					Lopez	Indira	Family Services Director	No	3	95	350	27.1%	No
		Cloverdale Unified		Full	Lile	Gene	Retired Educator	No	4	1,732	6,307	27.5%	Yes
					Argyres	Joanne	Retired Teacher	Yes	4	1,683	6,307	26.7%	Yes
					Bowen	Ed	Retired Banker	No	4	1,590	6,307	25.2%	No
					Hemphill	Brian J.	Parent/Businessman	No	4	1,285	6,307	20.4%	No
		Cotati-Rohnert Park Unified		Full	Orloff	Marc	Parent/Claim Director	No	5	7,531	28,870	26.1%	Yes
					Longmire	Andrew	Parent/Retired Engineer	No	5	6,410	28,870	22.2%	Yes
					Brown	Leff	Community Volunteer	Yes	5	5,147	28,870	17.8%	Yes
					Kirchmann	Eric	Educator, Businessman	Yes	5	5,048	28,870	17.5%	No
					Steffensen	George	Apprenticeship Coordinator	Yes	5	4,663	28,870	16.2%	No
		Forestville Union Elementary		Full	Sword	Gaylynne	Parent/Writer	No	5	1,561	6,018	25.9%	Yes
					Abler	Ron	Appointed Incumbent	No	5	1,357	6,018	22.5%	Yes
					Broome	Max	Attorney	No	5	1,200	6,018	19.9%	Yes
					Palmer	Mary Ellen	Parent	No	5	1,166	6,018	19.4%	No
					Barnes	Metullus "Mat"	Consultant	No	5	722	6,018	12.0%	No
		Healdsburg Unified		Full	Pettis	Joseph "Tony"	Retired School Teacher	No	3	3,406	9,058	37.6%	Yes
					Dougherty	Vincent	Small Business Owner	No	3	2,971	9,058	32.8%	Yes
					Rudy	Dorothy	Educator	No	3	2,669	9,058	29.5%	No

¹¹⁴Multi-county school district. Results for Yolo county are reported separately.

¹¹⁵Multi-county school district. Results for Napa county are reported separately.

			Dis- trict/ Term of	CANDIDATE'S	CANDIDATE'S	Candidate's	IN- CUM-	NUMBER OF CAN-	VOTES FOR CAN-	Total Votes	Per- cent	ELE
County	Date	SCHOOL DISTRICT	SEAT OFFICE	LAST NAME	FIRST NAME	BALLOT DESIGNATION	BENT	DIDATES	DIDATE	CAST ¹	OF VOTE	TED
SONOMA	11/2/2010	Petaluma Joint Union High ¹¹⁶	Full	Chlebowksi	Sheri N. W.	Attorney/Parent	No	5	12,184	56,040	21.7%	Ye
continued)				Tennyson	Carolyn H.	Incumbent	Yes	5	11,338	56,040	20.2%	Ye
				Baddeley	Michael	Appointed Incumbent	No	5	11,040	56,040	19.7%	Ye
				Bear	Jaimey Walking	Marketing Professional/Technologist	No	5	10,882	56,040	19.4%	No
				Kauk	Christina	Incumbent	Yes	5	10,506	56,040	18.7%	Nc
		Piner-Olivet Union Elementary	Full	Lau	Albert	Parent/Civil Engineer	No	4	3,013	9,669	31.2%	Ye
				Hinton	Margery "Mardi"	Incumbent	Yes	4	2,235	9,669	23.1%	Ye
				Pryor	Cindy	Appointed Incumbent	No	4	2,220	9,669	23.0%	Ye
				Campbell, III	William J.	Incumbent	Yes	4	2,164	9,669	22.4%	No
		Roseland Elementary	Full	Rosas	David	School Board Trustee	Yes	4	898	3,169	28.3%	Ye
				Siebert	Janice	Board President	Yes	4	794	3,169	25.1%	Ye
				Velasquez	Steven	Incumbent	Yes	4	741	3,169	23.4%	Ye
				Balcerak	Mary Goe	Community Volunteer	No	4	723	3,169	22.8%	Ν
			Short	Krueger	Patricia	Retired Teacher	No	2	910	1,511	60.2%	Ye
				Wilson	Ronnie Jean	Parent/Volunteer	No	2	597	1,511	39.5%	No
		Santa Rosa High	Full	Carle	Bill	Brd Mbr, City of Santa Rosa High SD	Yes	5	36,235	135,723	26.7%	Ye
				Pugh	Frank	Brd Mbr, City of Santa Rosa High SD	Yes	5	33,760	135,723	24.9%	Ye
				Kristof	Ron	Retired Teacher	No	5	27,802	135,723	20.5%	Ye
				Lowry	Wally	Brd Mbr Santa Rosa HSD/Teacher/CPA	Yes	5	23,443	135,723	17.3%	No
				Hawkins	Gilbert R.	Self-Employed Financial Advisor	No	5	14,188	135,723	10.5%	No
		Windsor Unified	Full	Dobbins	Sandra L.	Parent/Board Member	Yes	6	3,852	19,415	19.8%	Ye
				Dillwood	Katy	Board Member/Parent	Yes	6	3,767	19,415	19.4%	Ye
				Forrest	William "Billy"	Parent/Husband/Architect	No	6	3,499	19,415	18.0%	Ye
				Mitchell	Clay	Entrepreneur, Parent	No	6	3,215	19,415	16.6%	No
				Dee	Marta	Teacher, Parent, Volunteer	No	6	2,743	19,415	14.1%	N
				Kirichenko-Egan	Shari	Parent, Volunteer, Accountant	No	6	2,284	19,415	11.8%	N
		Wright Elementary	Full	Dixon	Carolyn	Teacher	Yes	4	2,324	8,325	27.9%	Y
				Greenberg	Stan	Incumbent	Yes	4	2,186	8,325	26.3%	Y
				Jones	Jarred	Parent/School Volunteer	No	4	2,076	8,325	24.9%	Y
				Giffin	Robert	Incumbent	Yes	4	1,698	8,325	20.4%	Ν

¹¹⁶Multi-county school district. Results for Marin county are reported separately.

County	Date	School District	DIS- TRICT/ SEAT	TERM OF OFFICE	Candidate's Last Name	Candidate's First Name	Candidate's Ballot Designation	IN- CUM- BENT	NUMBER OF CAN- DIDATES	VOTES FOR CAN- DIDATE	Total Votes Cast ¹	Per- cent of Vote	Elec- ted ²
STANISLAUS	11/2/2010	Yosemite Community College117	1	Full	York	Richard "Duke"	Registered Civil Engineer	No	4	304	947	32.1%	Yes
					Martin	Lynn C.	Retired Educator	No	4	280	947	29.6%	No
					Morgan	Ted	Retired Principal	No	4	220	947	23.2%	No
					Lott	Carolyn	Public Policy Facilitator	No	4	134	947	14.1%	No
			2	Full	Viss	Don	Retired Economics Teacher	No	3	7,423	19,796	37.5%	Yes
					Youngs	John	Educator	No	3	6,270	19,796	31.7%	No
					Mesenhimer	Sandy	Retired Payroll Supervisor	No	3	5,961	19,796	30.1%	No
SUTTER	6/8/2010	Sutter Union High	1	Full	Davis	Clifton F.	Ag Business Owner	No	1	1,587	1,587	100.0%	Yes
	11/2/2010	Live Oak Unified		Full	Schmidl	David	Incumbent	Yes	4	827	3,072	26.9%	Yes
					Marsh	James	Agricultural Teacher	No	4	799	3,072	26.0%	Yes
					Johnson	Mario	Retired School Administrator	No	4	769	3,072	25.0%	No
					Pamma	Gurvinder	Data Processing Manager	No	4	671	3,072	21.8%	No
		Sutter County Office of Education	2	Full	Richmond	Jim	Small Business Manager	No	2	3,451	6,211	55.6%	Yes
					Ettl	Michael	Incumbent	Yes	2	2,695	6,211	43.4%	No
		Sutter Union High		Full	Smith	Kelly	Local Businessman/Rancher	No	6	1,460	6,578	22.2%	Ye
					Pratt	Carl	Incumbent	Yes	6	1,429	6,578	21.7%	Ye
					Wilhelm	Jill	Incumbent	Yes	6	1,375	6,578	20.9%	Ye
					Cooley, Jr.	Gordon	Farmer	No	6	883	6,578	13.4%	No
					Crabtree	Tim	Agricultural Teacher	No	6	795	6,578	12.1%	No
					Stafford	Regina	Marketing Consultant	No	6	617	6,578	9.4%	No
		Woodland Joint Unified ¹¹⁸	3	Full	Hartley	David	Small Businessman	Yes	5	26	65	40.0%	Ye
					Kirchner	Wyatt	School Site Councilmember	No	5	17	65	26.2%	Ye
					Contreras	Michael Andrew	Legal Records Clerk	No	5	11	65	16.9%	No
					Barajas	Angel	Community Advocate	Yes	5	6	65	9.2%	No
					Huston	Pamela A.	Health Caregiver	No	5	5	65	7.7%	No
		Yuba City Unified	2	Full	Scriven	Steven	Retired Teacher	Yes	2	8,444	16,187	52.2%	Ye
					Berri	Kenneth	Retired Educator	No	2	7,587	16,187	46.9%	No
			3	Full	Hudson	Mike	Police Officer	No	6	8,827	35,189	25.1%	Ye
					Riley	Lonetta	Education Training Coordinator	Yes	6	7,902	35,189	22.5%	Ye
					Northern	Fred	Businessman	Yes	6	5,474	35,189	15.6%	Ye
					Thompson	Brenda L.	Business Person	No	6	4,656	35,189	13.2%	No
					Ball	Teresa	Receptionist	No	6	4,123	35,189	11.7%	No
					Dulay	Hardial	Retired Educator	No	6	4,073	35,189	11.6%	No

¹¹⁷Multi-county school district. Results for Calaveras, San Joaquin, and Tuolumne counties are reported separately.

¹¹⁸Multi-county school district. Results for Yolo county are reported separately.

			DIS-	TERM OF	CANDIDATE'S		Candidate's	IN-	NUMBER OF CAN-	VOTES FOR CAN-	Total Votes	Per- cent	Elec-
County	Date	SCHOOL DISTRICT	TRICT/ SEAT	OFFICE	LAST NAME	Candidate's First Name	BALLOT DESIGNATION	CUM- BENT	DIDATES	DIDATE	CAST ¹	OF VOTE	TED ²
SUTTER	11/2/2010	Yuba Community College119	1	Full	Reveles	Francisco	University Professor	No	4	840	1,990	42.2%	Yes
(continued)					Kennedy	Jim	Retired County Treasurer	No	4	734	1,990	36.9%	No
					Schumacher	Charles W.	Retired Systems Analyst	No	4	206	1,990	10.4%	No
					Spenser	Stephen	IT Specialist	No	4	195	1,990	9.8%	No
			2	Full	Wheeler	David	College Professor/Businessman	No	7	6,427	20,253	31.7%	Yes
					Chima	Lal	Retired Counselor/Teacher	No	7	4,829	20,253	23.8%	No
					Johal	Baldev S.	Chief Business Officer	No	7	2,245	20,253	11.1%	No
					Garcia	Ernest	Dentist	No	7	1,989	20,253	9.8%	No
					De Franco	Michael W.	Student	No	7	1,784	20,253	8.8%	No
					Basrai	Sarb	Farmer/Businessman	No	7	1,651	20,253	8.2%	No
					Falzett	Bill	Educator	No	7	1,232	20,253	6.1%	No
TEHAMA	11/2/2010	Antelope Elementary		Full	Boone	Dan	Building Engineer/Parent	No	6	754	3,627	20.8%	Yes
					Keffer	James	Peace Officer	No	6	671	3,627	18.5%	Yes
					Humphrey	Brian	Biologist/Parent	No	6	650	3,627	17.9%	Yes
					Bohrer	John	Incumbent	Yes	6	642	3,627	17.7%	No
					Graham	Aaron	Incumbent	Yes	6	630	3,627	17.4%	No
					Jesrani	Bharat D. "Barry"	Business Owner	No	6	268	3,627	7.4%	No
				Short	Hickok	James "Jamie"	Elementary School Teacher	No	2	789	1,400	56.4%	Yes
					Brunello	Toni	Appointed Incumbent	No	2	604	1,400	43.1%	No
		Corning Union High		Full	Bingham	James	Retired Schoolteacher/Farmer	No	5	2,252	9,423	23.9%	Yes
					Bray	Pauletta	Parent/Logistics Manager	No	5	2,180	9,423	23.1%	Yes
					Patton	James Scott	Incumbent	Yes	5	1,797	9,423	19.1%	Yes
					Vaughan	Ken	Incumbent	Yes	5	1,634	9,423	17.3%	No
					Harbaugh	Gene	Incumbent	Yes	5	1,536	9,423	16.3%	No
		Lassen View Union Elementary		Full	Crain	William	Farmer	Yes	4	657	2,302	28.5%	Yes
					Lindauer	Bruce E.	Incumbent	Yes	4	606	2,302	26.3%	Yes
					Brandt	Kathy	Small Business Owner	No	4	582	2,302	25.3%	Yes
					Garcia	Kathy	Incumbent	Yes	4	452	2,302	19.6%	No
		Orland Joint Unified ¹²⁰		Full	Pasero	Robert F.	Retired Police Chief	No	4	19	57	33.3%	Yes
					Martin	Jack	Incumbent	Yes	4	16	57	28.1%	Yes
					Burgess	Irene	Parent	No	4	15	57	26.3%	No
					Watson	Buddy	Construction Worker	No	4	7	57	12.3%	No

¹¹⁹Multi-county school district. Results for Butte, Colusa, Placer, Yolo, and Yuba counties are reported separately.

¹²⁰Multi-county school district. Results for Glenn county are reported separately.

County	Date	School District	DIS- TRICT/ SEAT	Term of Office	Candidate's Last Name	Candidate's First Name	CANDIDATE'S BALLOT DESIGNATION	IN- CUM- BENT	NUMBER OF CAN- DIDATES	VOTES FOR CAN- DIDATE	Total Votes Cast ¹	Per- Cent of Vote	Elec- ted ²
TEHAMA	11/2/2010	Red Bluff Joint Union High ¹²¹		Full	Willard	Marianne	Retired Teacher/Orchardist	No	7	5,732	32,105	17.9%	Yes
(continued)		0			Martinez-Bautista	Elsa	Businesswoman/Parent	No	7	4,991	32,105	15.5%	Yes
					McIver	Barbara G.	Retired Non-Profit Director	No	7	4,757	32,105	14.8%	Yes
					Benton	Tim	Incumbent	Yes	7	4,655	32,105	14.5%	No
					Eubanks	Tom	Business Owner/Contractor	No	7	4,620	32,105	14.4%	No
					Etzler	Matthew R.	Incumbent	No	7	4,178	32,105	13.0%	No
					Sartori	Daniela M.	College Professor	No	7	3,092	32,105	9.6%	No
FRINITY		No School District Contests											
TULARE	11/2/2010	Cutler-Orosi Joint Unified	2	Full	Espino	Mary Helen	School Board Member	Yes	4	150	481	31.2%	Yes
					Marquez	Patricia "Patsy"	Retired School Employee	Yes	4	115	481	23.9%	Yes
					Encinas	Leonard R.	Waste-Water Operator	No	4	106	481	22.0%	No
					Hernandez	Javier E.	No Ballot Designation	No	4	99	481	20.6%	No
		Delano Joint Union High ¹²²		Full	Campos	Blanca E.	Account Technician	No	4	501	1,793	27.9%	Yes
					Reyna	Lionel	Teacher	Yes	4	458	1,793	25.5%	Yes
					Armendariz	Art	Trustee	Yes	4	426	1,793	23.8%	Yes
					Flores	Jean	Incumbent	Yes	4	406	1,793	22.6%	No
		Earlimart Elementary		Full	Franks	Monica Lopez	Teacher	No	7	266	1,428	18.6%	Yes
					Franks	Brian E.	School Bus Driver	No	7	252	1,428	17.6%	Yes
					Borunda	Gloria G.	Incumbent	Yes	7	226	1,428	15.8%	Yes
					Lopez	Carmen	Incumbent	Yes	7	203	1,428	14.2%	No
					Valdez	Andres	Appointed Incumbent	No	7	174	1,428	12.2%	No
					Pesina	Gabriel	Store Manager	No	7	169	1,428	11.8%	No
					Vazquez	Maria De La Luz	Retired	No	7	130	1,428	9.1%	No
		Exeter Union Elementary		Full	Hellwig	Mark	Incumbent	Yes	3	2,164	4,953	43.7%	Yes
					Faulkner	Dewayne	Business Owner	No	3	1,540	4,953	31.1%	Yes
					Kleinkramer	Jane	Business Owner	Yes	3	1,221	4,953	24.7%	No
		Exeter Union High		Full	Elam	Jack	Business Owner/Contractor	No	4	2,736	8,684	31.5%	Yes
					Strable	Raymond	Retired	No	4	2,560	8,684	29.5%	Yes
					Petty	Jeremy	Psychiatric Technician Supervisor	No	4	1,746	8,684	20.1%	Yes
					Larson	Lawrence E.	Incumbent	Yes	4	1,597	8,684	18.4%	No
		Hanford Joint Union High123	4	Full	Draxler	Louise	Teacher	No	3	29	47	61.7%	Ye
		J. J			Dawson	Sandra	Educator	No	3	14	47	29.8%	No
					Gomez	Alexandro B.	Corrections Sergeant	No	3	4	47	8.5%	No

¹²¹Multi-county school district. Results for Shasta county are reported separately.

¹²²Multi-county school district. Results for Kern county are reported separately.

¹²³Multi-county school district. Results for Kings county are reported separately.

COUNTY	Date	School District	DIS- TRICT/ TERM OF SEAT OFFICE	Candidate's Last Name	Candidate's First Name	Candidate's Ballot Designation	IN- CUM- BENT	NUMBER OF CAN- DIDATES	VOTES FOR CAN- DIDATE	Total Votes Cast ¹	Per- cent of Vote	Elec- ted ²
TULARE	11/2/2010	Kings River Union Elementary	Full	Moshier	Carolyn	Educational Consultant	No	7	360	1,477	24.4%	Yes
(continued)				Fernandez	Rogelio	Family Medicine Physician	No	7	281	1,477	19.0%	Yes
				Waldner	Daniel N.	Parent/Business Owner	No	7	246	1,477	16.7%	Yes
				Goossen	Bryan	Incumbent	Yes	7	219	1,477	14.8%	No
				Marshall	Tom	Incumbent	Yes	7	164	1,477	11.1%	No
				Abarca	Leon	Incumbent	Yes	7	127	1,477	8.6%	No
				Marquez	Jerry	Bank Associate	No	7	78	1,477	5.3%	No
		Kingsburg Joint Union High124	Full	Swanson	William O. "Bill"	Incumbent	Yes	4	572	1,941	29.5%	Yes
				Lunde	Brent	Incumbent	Yes	4	518	1,941	26.7%	Yes
				Serpa	Michael S.	Businessman	No	4	431	1,941	22.2%	Yes
				Boyd	Orlan	Incumbent	Yes	4	416	1,941	21.4%	No
		Lindsay Unified	Full	Blue	A. Vahnn	Incumbent	Yes	6	950	4,205	22.6%	Yes
				Miller	Patricia "Jean"	Incumbent	Yes	6	743	4,205	17.7%	Yes
				Williams, Jr.	James Robison	Incumbent	Yes	6	718	4,205	17.1%	Yes
				Whitten	Mike	Pastor	No	6	665	4,205	15.8%	No
				Rios	Refugio	Building Contractor	No	6	655	4,205	15.6%	No
				Alfaro	Guadalupe Tony	No Ballot Designation	No	6	462	4,205	11.0%	No
		Pleasant View Elementary	Full	Garcia	Alexander	Incumbent	Yes	4	109	356	30.6%	Yes
				Gobel	Rusty	Incumbent	Yes	4	91	356	25.6%	Yes
				Gobel	Peter	Farmer	No	4	84	356	23.6%	Yes
				Smith	Michael	Incumbent	Yes	4	69	356	19.4%	No
		Porterville Unified	Full	De Paoli	David	Farmer	No	6	7,904	41,870	18.9%	Yes
				Durbin	Lillian	Retired Educator	No	6	7,200	41,870	17.2%	Yes
				Morris	Richard L.	Retired Sheriff's Captain	Yes	6	6,947	41,870	16.6%	Yes
				Lara, Jr.	Pete	Incumbent	Yes	6	6,884	41,870	16.4%	Yes
				Itzenhauser	David F.	Incumbent	Yes	6	6,449	41,870	15.4%	No
				Gillet	Gregory F.	Incumbent	Yes	6	6,345	41,870	15.2%	No
		Richgrove Elementary	Full	Guerrero	Alex	Incumbent	Yes	6	128	506	25.3%	Yes
				Lopez	Marisela	Incumbent	Yes	6	108	506	21.3%	Yes
				Martinez	Martha A.	Housewife	No	6	77	506	15.2%	Yes
				Gonzalez	Fernando Javier	Student	No	6	72	506	14.2%	No
				Gallardo	Ivan	Correctional Officer	No	6	69	506	13.6%	No
				Carrillo	Andrea Santillano	Student	No	6	51	506	10.1%	No

¹²⁴Multi-county school district. Results for Fresno and Kings counties are reported separately.

County	Date	School District	Dis- trict/ Seat	TERM OF OFFICE	Candidate's Last Name	Candidate's First Name	Candidate's Ballot Designation	IN- CUM- BENT	NUMBER OF CAN- DIDATES	VOTES FOR CAN- DIDATE	Total Votes Cast ¹	Per- cent of Vote	Elec- ted ²
TULARE	11/2/2010	Rockford Elementary		Full	Gisler	David E.	Incumbent	Yes	3	140	336	41.7%	Yes
(continued)		-			Borba	Caron	Parent/Educator	No	3	131	336	39.0%	Yes
					Eisner	Ed	Incumbent	Yes	3	65	336	19.3%	No
		Sequoia Union Elementary		Full	McEwen	Matt	Incumbent	Yes	4	480	1,581	30.4%	Yes
					Ward	Bradley J.	Incumbent	Yes	4	394	1,581	24.9%	Yes
					Ayres	Jenny	Incumbent	Yes	4	390	1,581	24.7%	Yes
					Irwin	Kelee	College Instructor	No	4	303	1,581	19.2%	No
		Sequoias Community College	2	Full	Nunes	Kenneth B.	Appointed Incumbent	No	2	12,133	17,840	68.0%	Yes
		1 5 6			Carreno	Sesar	Public School Teacher	No	2	5,618	17,840	31.5%	No
			5	Full	Zumwalt	John A.	Incumbent	Yes	2	2,004	3,510	57.1%	Yes
					Johnson-Hill	Brenda	Educator/Counselor	No	2	1,474	3,510	42.0%	No
		State Center Community College ¹²⁵	4	Full	Nishinaka	Ron	Projects Director	No	2	2,171	4,022	54.0%	Yes
					Garza	Humberto	Retired University Professor	No	2	1,836	4,022	45.6%	No
		Strathmore Union Elementary		Full	Crocker	Patty Vidrio	Incumbent	Yes	5	538	1,990	27.0%	Yes
		-			Shropshire	Jim	Governing Board Member	Yes	5	487	1,990	24.5%	Yes
					Noell	Michael Wakefield	Farmer	Yes	5	473	1,990	23.8%	Yes
					Guajardo	Miguel M.	Small Business Owner	No	5	277	1,990	13.9%	No
					Balderama	Kenneth J.	Construction Technician	No	5	207	1,990	10.4%	No
		Sundale Union Elementary		Full	Fernandes	Greg W.	Incumbent	Yes	4	407	1,320	30.8%	Yes
					Brown	Fred L.	Incumbent	Yes	4	371	1,320	28.1%	Yes
					Jameson	Judy	Incumbent	Yes	4	336	1,320	25.5%	Yes
					Coble	Judy	High School Administrator	No	4	199	1,320	15.1%	No
		Sunnyside Union Elementary		Full	Hilty	Duane	Incumbent	Yes	6	225	922	24.4%	Yes
					Arnold	John A.	Incumbent	Yes	6	201	922	21.8%	Yes
					Stepp	Kim	Incumbent	Yes	6	168	922	18.2%	Yes
					Guerrero	Sylvia	Park Ranger	No	6	118	922	12.8%	No
					Сох	Joshua	Businessman	No	6	105	922	11.4%	No
					Moreno	Raymond	Correctional Officer	No	6	105	922	11.4%	No
		Terra Bella Union Elementary		Full	Lopez	David I.	Incumbent	Yes	4	559	1,765	31.7%	Yes
					Jaggers	Vicki Garcia	Incumbent	Yes	4	525	1,765	29.7%	Yes
					Lujan	Suzanne	Payroll Manager	No	4	422	1,765	23.9%	Yes
					Martinez	Rafael	Receiving Clerk	No	4	251	1,765	14.2%	No

¹²⁵Multi-county school district. Results for Fresno county are reported separately.

County	Date	School District	Dis- trict/ Seat	Term of Office	Candidate's Last Name	Candidate's First Name	Candidate's Ballot Designation	IN- CUM- BENT	NUMBER OF CAN- DIDATES	VOTES FOR CAN- DIDATE	Total Votes Cast ¹	Per- cent of Vote	Elec- ted ²
TULARE	11/2/2010	Three Rivers Union Elementary		Full	Winters	Sue	Educator/Parent	No	5	711	2,731	26.0%	Yes
(continued)		,			Kulick	George	Director of Engineering	No	5	538	2,731	19.7%	Yes
					Sherwood	Scott	Incumbent	Yes	5	539	2,731	19.7%	Yes
					Burke	Robert	Incumbent	Yes	5	512	2,731	18.7%	No
					Carpenter	Chris	Project Manager	No	5	426	2,731	15.6%	No
		Tulare County Office of Education	2	Short	Holguin	Deborah Lynn	Retired	No	2	5,891	11,165	52.8%	Yes
					Burkett	Rod	Pest Control Advisor	Yes	2	5,203	11,165	46.6%	No
		Tulare Joint Union High ¹²⁶		Full	Fonseca	Laura	Retired Financial Controller	No	4	8,882	26,329	33.7%	Yes
					Lessley	Steven	Incumbent	Yes	4	6,900	26,329	26.2%	Yes
					Hamilton	Craig	Incumbent	Yes	4	6,801	26,329	25.8%	Yes
					Aguilar	Alberto L.	Retired	No	4	3,649	26,329	13.9%	No
		Waukena Joint Union Elementary ¹²⁷		Full	Lewis	Jodean	Business Owner/Farmer	No	4	85	312	27.2%	Yes
					Dawes	Keith A.	Retired Educator	Yes	4	83	312	26.6%	Yes
					Dawes	Ken	Incumbent	Yes	4	76	312	24.4%	Yes
					Sanchez	Leandro	Hoof Trimmer	No	4	68	312	21.8%	No
		Woodlake Union Elementary		Full	Baker	Debi	Incumbent	Yes	5	808	3,302	24.5%	Yes
					Hallmeyer	Joe	Incumbent	Yes	5	753	3,302	22.8%	Yes
					Chapman	Ralph M.	Small Business Owner	No	5	668	3,302	20.2%	Yes
					Holdbrooks	Frances Rivas	Incumbent	Yes	5	653	3,302	19.8%	No
					Persall	Jack	Route Supervisor	No	5	414	3,302	12.5%	No
		Woodlake Union High		Full	Pena	Edmund	Incumbent	Yes	4	1,650	5,527	29.9%	Yes
					Mills	Charles	Incumbent	Yes	4	1,525	5,527	27.6%	Yes
					Rochin	Richard	Incumbent	Yes	4	1,364	5,527	24.7%	Yes
					Alley	Ralph	Retired	No	4	958	5,527	17.3%	No
		Woodville Elementary		Full	Hernandez	Maria De Jesus	Substitute Teacher	No	4	104	322	32.3%	Yes
					Romero	Monica	Student/Parent	No	4	87	322	27.0%	Yes
					Dhillon	Jack	Businessman	No	4	68	322	21.1%	No
					Martinez	Pedro "Pete"	Support Counselor	Yes	4	63	322	19.6%	No
				Short	Castaneda	Leticia Luna	Social Worker Supervisor	No	3	101	278	36.3%	Yes
					Guerrero	Fabiola	Housewife	No	3	95	278	34.2%	Yes
					Medina	Amanda	Housewife	No	3	82	278	29.5%	No

¹²⁶Multi-county school district. Results for Kings county are reported separately.

¹²⁷Multi-county school district. Results for Kings county are reported separately.

			Dis- TRICT/	TERM OF	CANDIDATE'S	CANDIDATE'S	Candidate's	IN- CUM-	NUMBER OF CAN-	VOTES FOR CAN-	Total Votes	Per- cent	Elec-
COUNTY	Date	SCHOOL DISTRICT	SEAT	OFFICE	LAST NAME	FIRST NAME	BALLOT DESIGNATION	BENT		DIDATE	CAST ¹	OF VOTE	TED ²
TUOLUMNE	11/2/2010	Big Oak Flat-Groveland Unified		Full	West	Lori	Incumbent	Yes	6	1,240	5,807	21.4%	Yes
					Morcott	lan	Incumbent	Yes	6	951	5,807	16.4%	Yes
					King	Timothy S.	Educator/Contractor	No	6	920	5,807	15.8%	Yes
					Donovan	Christina	Senior Technology Manager	No	6	911	5,807	15.7%	No
					Marler	Gloria	Businesswoman	Yes	6	880	5,807	15.2%	No
					Spring	Paul X.	Incumbent	Yes	6	798	5,807	13.7%	No
		Curtis Creek Elementary		Full	Rowan	David	Science Teacher	No	4	2,020	6,128	33.0%	Yes
					Parks	Dan	Incumbent	Yes	4	1,541	6,128	25.1%	Yes
					Sveum	Joseph	Business Person/Parent	No	4	1,352	6,128	22.1%	Yes
					Jorge	James Lawrence	Incumbent	Yes	4	1,168	6,128	19.1%	No
		Sonora Union High	1	Full	Lyons	Rob	Emergency Department Physician	No	2	3,013	4,611	65.3%	Yes
					McCluskey	Andrew	Correctional Counselor	No	2	1,577	4,611	34.2%	No
		Summerville Union High		Full	Taylor	Bret J.	Business Owner/Parent	No	5	2,163	7,477	28.9%	Yes
		_			Farrell	Cheri	Appointed Incumbent	No	5	1,828	7,477	24.4%	Yes
					Noble	Eric	Camp Director/Parent	No	5	1,374	7,477	18.4%	No
					Richter	Randy	Church Administrator	No	5	1,379	7,477	18.4%	Yes
					Capito	Michael A.	Private Investigator	No	5	687	7,477	9.2%	No
		Yosemite Community College ¹²⁸	1	Full	York	Richard "Duke"	Registered Civil Engineer	No	4	6,440	18,595	34.6%	Yes
					Martin	Lynn C.	Retired Educator	No	4	6,386	18,595	34.3%	No
					Morgan	Ted	Retired Principal	No	4	3,451	18,595	18.6%	No
					Lott	Carolyn	Public Policy Facilitator	No	4	2,224	18,595	12.0%	No
VENTURA	11/2/2010	Briggs Elementary		Full	Alvarez	Charles E.	Governing Board Member	Yes	5	280	1,331	21.0%	Yes
					Schilbrack	Karen	Incumbent	Yes	5	272	1,331	20.4%	Yes
					Stekkinger	Mindee J.	Board Member/Attorney	Yes	5	268	1,331	20.1%	Yes
					Jump	Victoria	Manager/Director	No	5	261	1,331	19.6%	No
					Castillo	Ramon R.	Construction General Contractor	No	5	246	1,331	18.5%	No
		Conejo Valley Unified		Full	Phelps	Pat	Incumbent	Yes	5	22,250	90,760	24.5%	Yes
					Dunn	Michael A. "Mike"	Incumbent	Yes	5	20,644	90,760	22.7%	Yes
					Stephens	Tim	Incumbent	Yes	5	19,540	90,760	21.5%	Yes
					Peterson	Pete	Teacher/Architect	No	5	15,827	90,760	17.4%	No
					Williams	Marlon Delano	Special Education Paraprofessional	No	5	12,052	90,760	13.3%	No
		El Tejon Unified ¹²⁹		Full	Anderson	Anita	Incumbent	Yes	3	51	143	35.7%	Yes
		· · · · ·			Wallace	Cathy	Incumbent	Yes	3	46	143	32.2%	Yes
					Chadwick	Malinda Lee	Retired	No	3	41	143	28.7%	No

¹²⁸Multi-county school district. Results for Calaveras, San Joaquin, and Stanislaus counties are reported separately.

¹²⁹Multi-county school district. Results for Kern county are reported separately.

CALIFORNIA ELECTION OUTCOMES -

County	Date	School District	Dis- trict/ Term of Seat Office	Candidate's Last Name	Candidate's First Name	Candidate's Ballot Designation	IN- CUM- BENT	NUMBER OF CAN- DIDATES	VOTES FOR CAN- DIDATE	Total Votes Cast ¹	Per- cent of Vote	Elec- ted ²
VENTURA	11/2/2010	Fillmore Unified	Full	Rangel	Lucy	Retired Teacher	Yes	5	2,706	8,945	30.3%	Yes
(continued)				Wilde	Dave	Retired Teacher	Yes	5	1,845	8,945	20.6%	Yes
. ,				Prado	Tony	Incumbent	No	5	1,571	8,945	17.6%	Yes
				Rivers	Kimberly	Parent/Childbirth Educator	No	5	1,538	8,945	17.2%	No
				Austin	Mark A.	Environmental Planner	No	5	1,249	8,945	14.0%	No
		Hueneme Elementary	Full	Cenzano	David A.	Parent/Attorney	Yes	4	4,840	13,776	35.1%	Yes
				Bruno	Darlene A.	Incumbent	Yes	4	3,303	13,776	24.0%	Yes
				Swenson	Scott	Appointed Incumbent	Yes	4	3,072	13,776	22.3%	Yes
				Gudino	Shala	Incumbent	Yes	4	2,420	13,776	17.6%	No
		Moorpark Unified	Full	Sweet	Nathan	Firefighter/Paramedic/Parent	Yes	3	6,063	14,031	43.2%	Yes
				Laguardia	Ron	Incumbent	Yes	3	4,693	14,031	33.4%	Yes
				Di Cecco	Kim	No Ballot Designation	No	3	3,189	14,031	22.7%	No
		Oak Park Unified	Full	Panec	Marie	Incumbent	Yes	4	2,388	7,844	30.4%	Yes
				Rosen	Allen	Information Technology Strategist	Yes	4	2,229	7,844	28.4%	Yes
				Pallant	Mary	Small Business Owner	Yes	4	1,763	7,844	22.5%	Yes
				Yeoh	Sepideh	Certified Life Coach	No	4	1,432	7,844	18.3%	No
		Ojai Unified	Full	Smith	Kathi	Board Member, Ojai Unified SD	Yes	4	5,007	15,198	32.9%	Yes
				Horne	Rikki	Incumbent	Yes	4	4,211	15,198	27.7%	Yes
				Mercado	Pauline	Incumbent	Yes	4	2,946	15,198	19.4%	Yes
				Malkin	Susan	No Ballot Designation	No	4	2,937	15,198	19.3%	No
		Oxnard Elementary	Full	Morrison	Ernie "Mo"	Retired School Administrator	Yes	6	9,269	42,539	21.8%	Yes
		-		Robles-Solis	Veronica	Parent/Social Worker	Yes	6	8,950	42,539	21.0%	Yes
				Del Rio-Barba	Ana	Incumbent	Yes	6	6,545	42,539	15.4%	Yes
				Devries	Deborah D.	Incumbent	Yes	6	6,062	42,539	14.3%	No
				Godoy	Carlo	Business Owner/Parent	No	6	5,985	42,539	14.1%	No
				Lopez	Arthur Joe	Incumbent	Yes	6	5,491	42,539	12.9%	No
		Oxnard Union High	Full	Edmonds	Wayne	Retired Principal	Yes	5	34,351	132,045	26.0%	Yes
				Alamillo	John	Contractor/Parent	Yes	5	29,975	132,045	22.7%	Yes
				Hanson	Socorro Lopez	Governing Board Member	Yes	5	28,276	132,045	21.4%	Yes
				Benefield	Kenneth	Appointed Incumbent	No	5	20,719	132,045	15.7%	No
				Valles	Robert Q.	Governing Board Member	Yes	5	17,976	132,045	13.6%	No

County	Date	SCHOOL DISTRICT	Dis- trict/ Seat	Term of Office	Candidate's Last Name	Candidate's First Name	Candidate's Ballot Designation	IN- CUM- BENT	NUMBER OF CAN- DIDATES	VOTES FOR CAN- DIDATE	Total Votes Cast ¹	Per- cent of Vote	Elec ted ²
VENTURA	11/2/2010	Pleasant Valley Elementary		Full	Rust	Bob	Retired Software Engineer	Yes	6	12,688	54,893	23.1%	Yes
(continued)					Kuske	Debra	Parent/Community Volunteer	Yes	6	12,077	54,893	22.0%	Yes
					Speakman	Ron	Incumbent	Yes	6	8,569	54,893	15.6%	Yes
					Miller	Jennifer	Governing Board Member	Yes	6	8,193	54,893	14.9%	No
					Lerner	Patty	Incumbent	Yes	6	8,142	54,893	14.8%	No
					Paroski	Sean	No Ballot Designation	No	6	5,008	54,893	9.1%	No
		Rio Elementary		Full	Rodriguez	Ramon "Ray"	High School Teacher	Yes	6	3,871	11,648	33.2%	Yes
					Torres	Eleanor	Business Owner	Yes	6	2,347	11,648	20.1%	Ye
					Macias	Henrietta "Lu Lu"	Retired Union Organizer	Yes	6	1,721	11,648	14.8%	Yes
					Guillen	Robert W.	Incumbent	Yes	6	1,626	11,648	14.0%	No
					Mosqueda	Ron	Incumbent	Yes	6	998	11,648	8.6%	No
					Amaro	Raymond "Ray"	Landlord	No	6	973	11,648	8.4%	No
				Short	Barber	Mike	President, Water Agency	Yes	5	2,022	5,349	37.8%	Ye
					Sevilla	Mayra S.	Receptionist	No	5	1,021	5,349	19.1%	No
					Loera	Maria	Parent/College Student	No	5	983	5,349	18.4%	No
					Esquivel	Joe	Facilities Supervisor	No	5	797	5,349	14.9%	No
					Vega	Ed	Maintenance Planner/Provisioner	No	5	460	5,349	8.6%	No
		Santa Paula Elementary		Full	Hicks	Tim	Parent/Agriculture Purchaser	Yes	4	2,899	10,452	27.7%	Ye
					Perez	Anthony "Tony"	Incumbent	Yes	4	2,645	10,452	25.3%	Ye
					Kolbeck	Michelle	Incumbent	Yes	4	2,486	10,452	23.8%	Ye
					Robles	Dan	Incumbent	Yes	4	2,356	10,452	22.5%	No
		Simi Valley Unified		Full	Davis	Jeanne	Gov Brd Member, Simi Valley Unified SD	Yes	4	18,034	50,702	35.6%	Ye
					Kidd	Arleigh	Teacher Representative	Yes	4	13,147	50,702	25.9%	Ye
					Hirsch	Josie	Financial Consultant/Parent	No	4	11,463	50,702	22.6%	No
					Penn	Casey J.	Student	No	4	7,749	50,702	15.3%	No
		Somis Union Elementary		Full	Mier	Scott A.	Parent	Yes	4	547	1,911	28.6%	Ye
					Ogne	Jane	Incumbent	Yes	4	513	1,911	26.8%	Ye
					Quintero	Michelle	Parent/Customer Representative	Yes	4	429	1,911	22.4%	Ye
					Bushong	Jim	Governing Board Member	Yes	4	411	1,911	21.5%	No
		Ventura Community College	2	Full	МсКау	Dianne B.	Parent/Education Consultant	Yes	3	22,019	43,819	50.2%	Ye
					Peate	Dan	Businessman/Foundation Trustee	No	3	16,381	43,819	37.4%	No
					Sullivan	Sylvia B.	Custom Home Designer	No	3	5,079	43,819	11.6%	No

			DIS- TRICT/	TERM OF	CANDIDATE'S	CANDIDATE'S	CANDIDATE'S	IN- CUM-	NUMBER OF CAN-	VOTES FOR CAN-	Total Votes	Per- cent	Elec
County	Date	School District	Seat	OFFICE	LAST NAME	FIRST NAME	BALLOT DESIGNATION	BENT	DIDATES	DIDATE	CAST ¹	OF VOTE	TED
VENTURA	11/2/2010	Ventura County Office of Education	1	Full	Ulrich	Rachel	College/University Professor	Yes	3	25,232	41,045	61.5%	Ye
(continued)					Amundson	John C.	College Instructor/Professor	No	3	10,107	41,045	24.6%	No
					Norrdin	Daivd L.	Stock Person	No	3	5,210	41,045	12.7%	No
			2	Full	Bates	Marty	Incumbent	Yes	2	21,144	42,535	49.7%	Yes
					Mullens	Thomas	University Administrative Staff	No	2	20,968	42,535	49.3%	No
			4	Full	Kunicki	Dean	Gov Brd Mbr, Ventura County Brd of Ed.	Yes	2	24,494	43,626	56.1%	Yes
					Trout	David	Educator	No	2	18,679	43,626	42.8%	No
YOLO	11/2/2010	Davis Joint Unified130		Full	Allen	Sheila	School Board Member	Yes	4	12,602	43,301	29.1%	Yes
					Taylor	Tim	School Board President	Yes	4	12,592	43,301	29.1%	Yes
					Daleiden	Gina M.	School Board Member	Yes	4	11,539	43,301	26.6%	Yes
					Nolan	Mike	School Site-Council Member	No	4	6,568	43,301	15.2%	No
		River Delta Unified ¹³¹	1	Full	Donnelly	Sarah	Business Owner/Parent	No	2	265	426	62.2%	Yes
					Williams	Lee	Incumbent	Yes	2	161	426	37.8%	No
		Washington Unified		Full	Vargas	Sandra	School Board Vice-President	Yes	4	5,654	16,700	33.9%	Yes
					Menke	Adam	Parent/Educator/Engineer	Yes	4	4,900	16,700	29.3%	Yes
					Wright	Heather F.	Parent/Legislative Assistant	No	4	4,578	16,700	27.4%	No
					Bowman	Walt R.	Retired Truck Driver	No	4	1,568	16,700	9.4%	No
		Winters Joint Unified ¹³²	1	Full	Rominger	Robyn	Journalist/Farmer/Parent	Yes	4	1,484	3,984	37.2%	Yes
					Warren	Robert E.	Farmer	No	4	1,075	3,984	27.0%	Yes
					Olivas	Michael S.	Parent/Coach	Yes	4	756	3,984	19.0%	Yes
					Havens	Patricia L.	Bus Driver/Instructor	No	4	669	3,984	16.8%	No
			2	Full	Maguire	Dan	Housing Programs Manager	Yes	3	778	1,912	40.7%	Yes
					Muldong	Rudolph	Educator	No	3	590	1,912	30.9%	No
					Orosco	Rodney	Incumbent	No	3	544	1,912	28.5%	No
		Woodland Joint Unified ¹³³	3	Full	Barajas	Angel	Community Advocate	Yes	5	5,599	18,728	29.9%	Yes
					Hartley	David	Small Businessman	Yes	5	4,300	18,728	23.0%	Yes
					Huston	Pamela A.	Health Caregiver	No	5	3,703	18,728	19.8%	No
					Kirchner	Wyatt	School Site Councilmember	No	5	2,820	18,728	15.1%	No
					Contreras	Michael Andrew	Legal Records Clerk	No	5	2,306	18,728	12.3%	No
		Yuba Community College ¹³⁴	3	Full	Sandy	Gary	University Administrator	No	2	10,260	15,644	65.6%	Yes
					Fowler	Kandice Richardson	Nonprofit Advocate/Parent	No	2	5,384	15,644	34.4%	No

¹³⁰Multi-county school district. Results for Solano county are reported separately.

¹³¹Multi-county school district. Results for Sacramento and Solano counties are reported separately.

¹³²Multi-county school district. Results for Solano county are reported separately.

¹³³Multi-county school district. Results for Sutter county are reported separately.

¹³⁴Multi-county school district. Results for Butte, Colusa, Placer, Sutter, and Yuba counties are reported separately.

County	Date	SCHOOL DISTRICT	Dis- trict/ Seat	Term of Office	Candidate's Last Name	Candidate's First Name	Candidate's Ballot Designation	IN- CUM- BENT	NUMBER OF CAN- DIDATES	VOTES FOR CAN- DIDATE	Total Votes Cast ¹	Per- cent of Vote	Elec- ted ²
YUBA	11/2/2010	Marysville Joint Unified	2	Full	Crawford	Frank James	Educator	No	2	1,621	2,624	61.8%	Yes
					Fonley	Sandy	Incumbent	Yes	2	1,003	2,624	38.2%	No
			3	Full	Miller	Philip	Retired School Employee	No	2	1,903	2,904	65.5%	Yes
					Hollis	Catherine Annette	No Ballot Designation	No	2	1,001	2,904	34.5%	No
		Nevada County Office of Education135	1	Full	Michael	Trevor	Business Owner	No	3	76	208	36.5%	Yes
					Slade-Troutman	Marianne	Member, Nevada County Board of Ed.	No	3	72	208	34.6%	Yes
					Altieri	Robert "Bob"	Nevada County Board of Ed.Trustee	No	3	60	208	28.8%	No
		Plumas Lake Elementary		Full	Villanueva	David	Incumbent	Yes	5	402	1,920	20.9%	Yes
					Bratton	Derek Alan	Incumbent	Yes	5	393	1,920	20.5%	Yes
					Buck	Dora L.	No Ballot Designation	No	5	385	1,920	20.1%	Yes
					Duggen	Jeffrey S.	Appointed Incumbent	No	5	377	1,920	19.6%	No
					Russell	John Adam	No Ballot Designation	No	5	363	1,920	18.9%	No
		Wheatland Elementary		Full	O'Connor	Denis Charles	Incumbent	Yes	7	628	3,098	20.3%	Yes
					Bishop	Wayne	Incumbent	Yes	7	615	3,098	19.9%	Yes
					Warren	Barbara Ann	Retired Educator	No	7	540	3,098	17.4%	Yes
					Lamb	Paula L.	Community Volunteer/Parent	No	7	466	3,098	15.0%	No
					Morrill	Michael	Electrician/Coach	No	7	466	3,098	15.0%	No
					Sutton	Gloria Karen	Artist	No	7	235	3,098	7.6%	No
					Stottmann	Joseph P.	Theatre Arts Technician	No	7	148	3,098	4.8%	No
		Wheatland Union High		Full	Bradshaw	Cathi	Incumbent	Yes	4	1,183	3,394	34.9%	Yes
					Webb, Jr.	Frank D.	No Ballot Designation	No	4	935	3,394	27.5%	Yes
					Lopez	Anthony	Director of Operations	No	4	649	3,394	19.1%	No
					Derby	Pam	No Ballot Designation	No	4	627	3,394	18.5%	No
		Yuba Community College136	1	Full	Kennedy	Jim	Retired County Treasurer	No	4	6,133	13,678	44.8%	Yes
					Reveles	Francisco	University Professor	No	4	3,949	13,678	28.9%	No
					Spenser	Stephen	IT Specialist	No	4	2,136	13,678	15.6%	No
					Schumacher	Charles W.	Retired Systems Analyst	No	4	1,460	13,678	10.7%	No

¹³⁵Multi-county school district. Results for Nevada county are reported separately.

¹³⁶Multi-county school district. Results for Butte, Colusa, Placer, Sutter, and Yolo counties are reported separately.

		Percent	Ν
	Win	79.1	784
Incumbent Candidates	Lose	20.9	207
Curranditos	Total	100.0	991
	Win	34.9	535
Non-Incumbent Candidates	Lose	65.1	998
Sundidutos	Total	100.0	1,533
	Incumbent	59.4	784
Winning Candidates	Non-Incumbent	40.6	535
Curranditos	Total	100.0	1,319
	Incumbent	17.2	207
Losing Candidates	Non-Incumbent	82.8	998
Sandidatos	Total	100.0	1,205
	Incumbent	39.3	991
All Candidates	Non-Incumbent	60.7	1,533
Candidates	Total	100.0	2,524

TABLE 2.2 SUMMARY OF ELECTION OUTCOMES FOR SCHOOL BOARD OFFICES, 2010

*Runoffs are excluded from totals.