



# Liberia Ebola Daily Sitrep no. 199 for 30th November 2014

## Ministry of Health and Social Welfare

## **Ebola Case and Death Summary by County**

County	DAILY EMAIL REPORT New <sup>1</sup> suspected and probable cases			Laboratory <sup>2</sup>	Cumulativ	Cumulati			
	Total	Suspect	Probable	Confirmed Cases	Total	Suspect	Probable	Confirmed	ve deaths <sup>2</sup>
Bomi	4	3	1	0	288	84	69	135	158
Bong	5	5	0	0	558	391	32	135	124
Gbarpolu	0	0	0	0	38	25	3	10	10
Grand Bassa	0	0	0	0	146	42	66	38	62
Grand Cape Mount	4	3	1	0	139	45	37	57	74
Grand Gedeh	0	0	0	0	10	8	C	2	5
Grand Kru	0	0	0	0	35	14	17	4	26
Lofa	0	0	0	0	645	171	149	325	384
Margibi	2	2	0	0	1253	415	478	360	549
Maryland	0	0	0	0	21	15	2	4	17
Montserrado	15	7	8	10	4097	1728	774	1595	1648
Nimba	2	2	0	0	322	80	128	114	53
River Gee	0	0	0	0	19	7	5	7	8
River Cess	0	0	0	0	44	9	16	19	25
Sinoe	0	0	0	0	38	17	3	18	14
NATIONAL	32	22	10	10	7653	3051	1779	2823	3157

<sup>1</sup> From daily email county reports of aggregated data for that day

<sup>2</sup>Laboratory confirmed cases of suspects and probable cases identified during the preceding days <sup>3</sup>From individual-level data from the Case Investigation form; cases may be reclassified according to surveillance case definitions

#### New Ebola Cases and Deaths Summarised by County

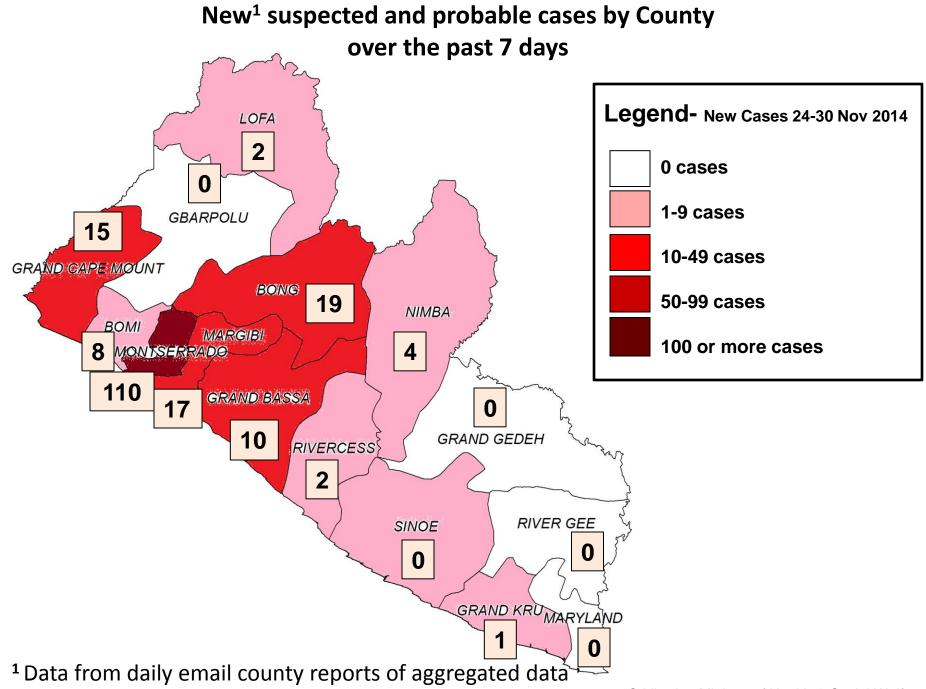
	Alive1		]	Alive <sup>2</sup>	Alive <sup>2</sup> Deaths <sup>1</sup>			Deaths			
County	nty Suspected & probable			Suspected & probable			Dea confi dea comr				
	Total	Susp.	Prob.		Confirmed		Total	Susp.	Prob.	Confirmed <sup>2</sup> deaths in community	Deaths in confirmed patients <sup>3</sup>
Bomi	1	1	0		0		3	2	1	0	2
Bong↑	5	5	0		0		0	0	0	0	0
Gbarpolu	0	0	0		0		0	0	0	0	0
Grand Bassa	0	0	0		0		0	0	0	0	0
Grand Cape Mount	3	2	1		0		1	1	0	0	4
Grand Gedeh	0	0	0		0		0	0	0	0	0
Grand Kru	0	0	0		0		0	0	0	0	0
Lofa	0	0	0		0		0	0	0	0	0
Margibi	1	1	0		0		1	1	0	0	0
Maryland	0	0	0		0		0	0	0	0	0
Montserrado	12	4	8		10		3	3	0	0	3
Nimba	2	2	0		0		0	0	0	0	0
River Gee	0	0	0		0		0	0	0	0	0
River Cess	0	0	0		0		0	0	0	0	0
Sinoe	0	0	0		0		0	0	0	0	0
NATIONAL	24	15	9		10		8	7	1	0	9

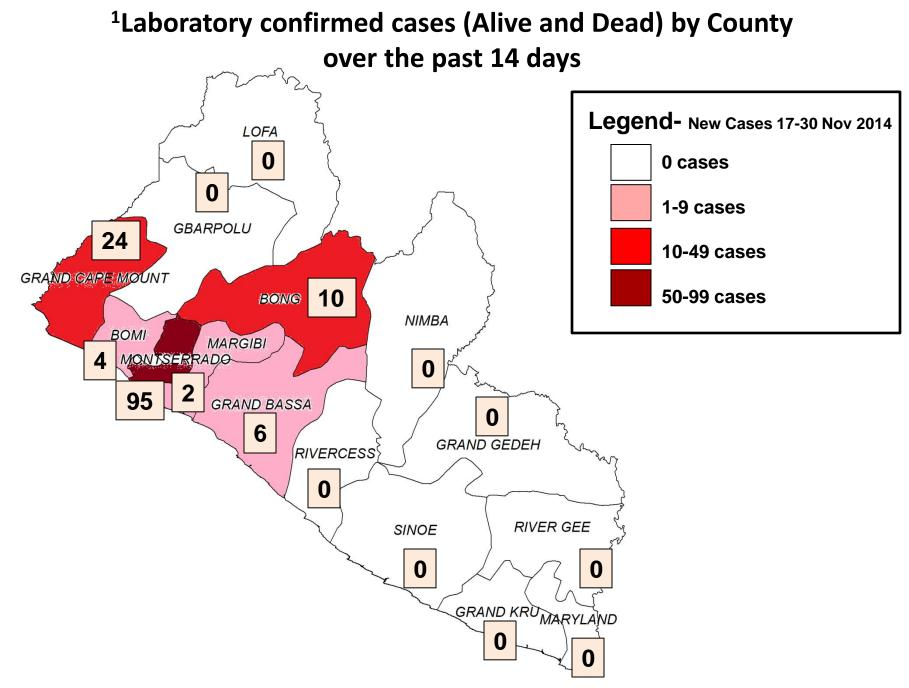
<sup>1</sup> From daily email county reports of aggregated data for that day

<sup>2</sup> Based on laboratory tests of suspects and probable cases identified during the preceding days

<sup>3</sup> Refers to cases confirmed while alive that later died in ETU, or elsewhere

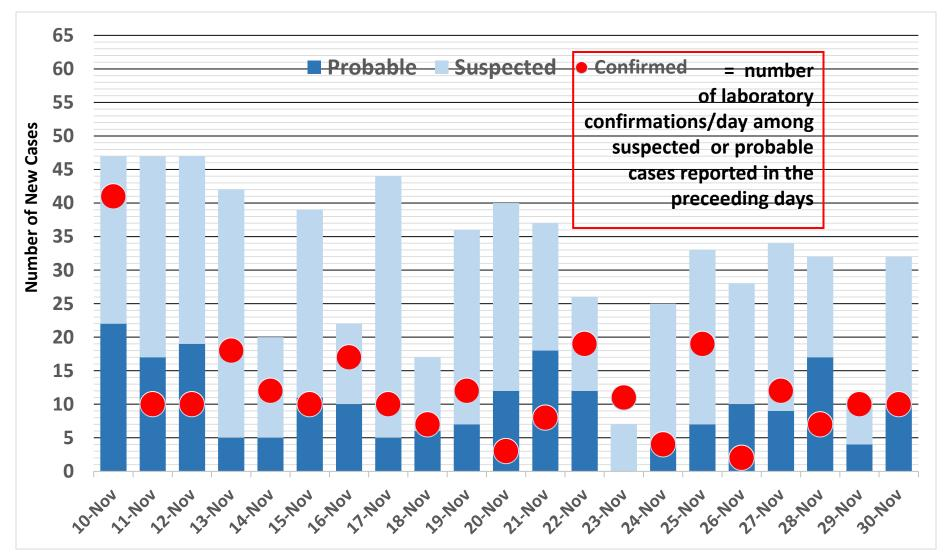
County did not report





<sup>1</sup> Data from daily confirmed cases of laboratory reports of aggregated data by County

### New<sup>1</sup> Cases Reported by Date, Past 21 Days



<sup>1</sup> Data from daily email county reports of aggregated data

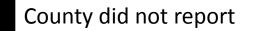
#### Laboratory Confirmed Cases on November 30, 2014

County	New Co	onfirmed Cases
	Alive	Dead
Bomi	0	0
Bong	0	0
Gbarpolu	0	0
Grand Bassa	0	0
Grand Cape Mount	0	0
Grand Gedeh	0	0
Grand Kru	0	0
Lofa	0	0
Margibi	0	0
Maryland	0	0
Montserrado	10	0
Nimba	0	0
Rivergee	0	0
Rivercess	0	0
Sinoe	0	0
National	10	0

## Healthcare Worker (HCW) Cases and Deaths

County	New <sup>1</sup> HCW Cases	New <sup>1</sup> HCW Deaths	Cummulative <sup>2</sup> HCW Cases	Cummulative <sup>2</sup> HCW Deaths
Bomi	0	0	18	14
Bong	0	0	41	16
Garpolu	0	0	0	0
Grand Bassa	0	0	9	4
Grand Cape Mount	0	0	8	4
Grand Gedeh	0	0	0	0
Grand Kru	0	0	0	0
Lofa	0	0	22	16
Margibi	0	0	70	38
Maryland	0	0	1	0
Montserrado	1	0	177	80
Nimba	0	0	12	2
River Gee	0	0	3	0
River Cess	0	0	0	0
Sinoe	0	0	1	0
NATIONAL	1	0	362	174

<sup>1</sup> Data from daily email county reports



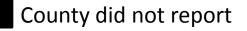
<sup>2</sup> Data from epiinfo VHF database

### Admissions, Currently in Treatment, and Discharges

	CCC	/Holding Cent	ers	Ebola Treatment Units			
	New admissions	Currently in treatment	Discharges (not including transferred)	New admissions	Currently in treatment	Discharges	
Bomi	0	0	0	1	5	2	
Bong	/	/	/	0	11	2	
Gbarpolu	0	0	0	/	/	/	
Grand Bassa	0	18	0	/	/	/	
Grand Cape Mount	/	/	/	/	/	/	
Grand Gedeh	0	0	0	/	/	/	
Grand Kru	0	0	0	/	/	/	
Lofa	/	/	/	0	0	0	
Margibi	0	30	0	1	19	0	
Maryland	0	0	0	/	/	/	
Montserrado	/	/	/	7	105	1	
Nimba	/	/	/	2	8	0	
River Gee	0	0	0	/			
River Cess	/	/	/	/	/	/	
Sinoe	0	1	0	/		/	
NATIONAL	0	49	0	11	148	5	

County without CCC/HC or ETUs

Data from daily email county reports



### Admissions, Currently in Treatment, and Discharges: Montserrado

	Ebola Treatm	Ebola Treatment Units in Montserrado County								
	New admissions	Currently in treatment	Discharges							
ELWA 2	0	19	0							
ELWA 3	0	17	0							
Island Clinic	1	25	1							
MOD1	6	41	0							
UCC	0	3	0							
Total	7	105	1							

## **Laboratory Samples Evaluated**

Laboratory	Total	New Positive	Repeat Positive	Initial Negative	Repeat Test Negative	Indeterminate
	lotai			negutive		
National Reference lab at LIBR	4	0	0	3	1	0
Mobile lab in Bong	8	0	1	3	4	0
Mobile lab in Island	2	0	0	0	2	0
Mobile lab in Lofa	0	0	0	0	0	0
Mobile lab in ELWA	29	10	2	2	15	0
Sanniquelleh Lab	3	0	0	3	0	0
Total	46	10	3	11	22	0

## **Contact Investigation Summary**

County	Newly reported contacts	Currently under follow-up	Contacts seen on day	Contacts who completed 21 days follow-up	Contacts lost to follow-up
Bomi	4	142	142	0	0
Bong	0	202	202	9	0
Gbarpolu	0	8	8	5	27
Grand Bassa	0	62	60	10	2
Grand Cape Mount	8	391	383	7	1
Grand Gedeh	0	1	1	0	0
Grand Kru	0	72	60	0	10
Lofa	0	66	66	0	0
Margibi	7	2145	1913	0	17
Maryland	0	27	27	0	0
Montserrado	106	3226	3222	32	0
Nimba	0	0	0	0	0
River Gee	0	0	0	0	0
River Cess	0	0	0	6	0
Sinoe	0	87	51	0	36
NATIONAL	125	6429	6135	69	93

Data from daily email county reports

