He Gave Us Scripture: Foundations of Interpretation

Study Guide

LESSON EIGHT MODERN APPLICATION & OLD TESTAMENT EPOCHS



Biblical Education. For the World. For Free.

STUDY GUIDE

CONTENTS

Outline	3
Notes	4
Review Questions	15
Application Questions	

How to use this lesson and study guide

- Before you watch the lesson
 - o **Preparation** Complete any recommended readings.
 - O Schedule breaks Review the outline and the time codes to determine where to begin and end your viewing session. IIIM lessons are densely packed with information, so you may want to schedule breaks. Breaks should be scheduled at major divisions in the outline.

While you are watching the lesson

- Notes Use the Notes section to follow the lesson and to take additional notes. Many of the main ideas are already summarized in the notes, but make sure to supplement these with your own notes. You should also add supporting details that will help you to remember, describe, and defend the main ideas.
- Pause/replay portions of the lesson You may find it helpful to pause or replay the video at certain points in order to write additional notes, review difficult concepts, or discuss points of interest.

• After you watch the lesson

- Review Questions Questions on the basic content of the lesson.
 Answer review questions in the space provided. Review questions should be completed individually rather than in a group.
- Application Questions Questions relating the content of the lesson to Christian living, theology, and ministry. Application questions are appropriate for written assignments or as topics for group discussions. For written assignments, it is recommended that answers not exceed one page in length.

Outline

- I. Introduction (0:20)
- II. Epochal Divisions (1:58)
 - A. Variety (3:36)
 - B. Outline (8:09)
 - C. Implications (13:40)
- III. Epochal Developments (22:50)
 - A. Characters (24:00)
 - B. Storyline (30:45)
 - C. Authors (36:07)
 - 1. About the Past (37:35)
 - 2. For the Present (40:05)
 - D. Connections (44:43)
 - 1. Backgrounds (45:31)
 - 2. Models (48:40)
 - 3. Anticipations (54:45)
- IV. Conclusion (57:49)

I. Introduction

When it comes to applying the Old Testament to our day, we should never return to the past, but we should also never forget the past.

II. Epochal Divisions

Significant theological changes are the basis for identifying epochal divisions.

Each epoch is a period of time characterized by substantial and long-lasting transitions in Old Testament theology.

A. Variety

Theologians have found different ways to divide the history recorded in the Old Testament.

Theologians don't always agree on epochal divisions because Old
Testament theology developed in different ways at different times.

B. Outline

A popular way to divide history into epochal divisions is by associating each epoch with one of God's covenants.

Six major divine covenants in the Old Testament:

- Adam (Genesis 1-3; Hosea 6:7)
- Noah (Genesis 6:18; 9:9-17).
- Abraham (Genesis 15:18; 17:2)
- Moses (Exodus 19-24; Numbers 25:13)

•	David	(2 Samuel	7; Psalm	89, 132)	
---	-------	-----------	----------	----------	--

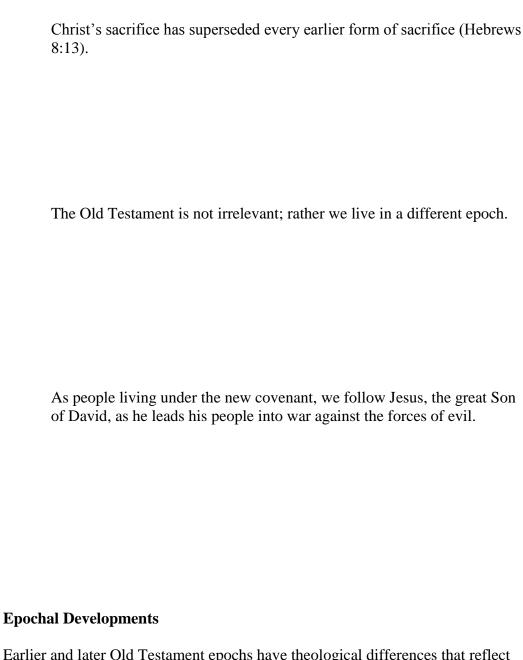
• New Covenant (Jeremiah 31:31; Isaiah 54:10; Ezekiel 34:25; Luke 22:20; Hebrews 8:6-12)

These covenants represent times when God moved mightily in history, and they introduced long-lasting theological emphases.

C. Implications

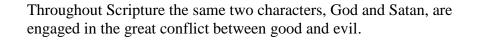
The divisions of the Old Testament make it clear that God wanted his people to apply theological themes in different ways at different times.

Once God commanded a new way for sacrifice in worship, he expected his people never to return to the old ways.



III.

٨	Characters
Α.	Characters



The forces of good are led by God, the supreme Creator-King.

The forces of evil are led by the creature Satan who resists the spread of God's glory.

B. Storyline

The storyline of Scripture is a unified, all-encompassing narrative of how God is spreading his glory in order to obtain endless praise.

	N	I ajor	"chapters"	in the	Bible's	story:
--	---	---------------	------------	--------	---------	--------

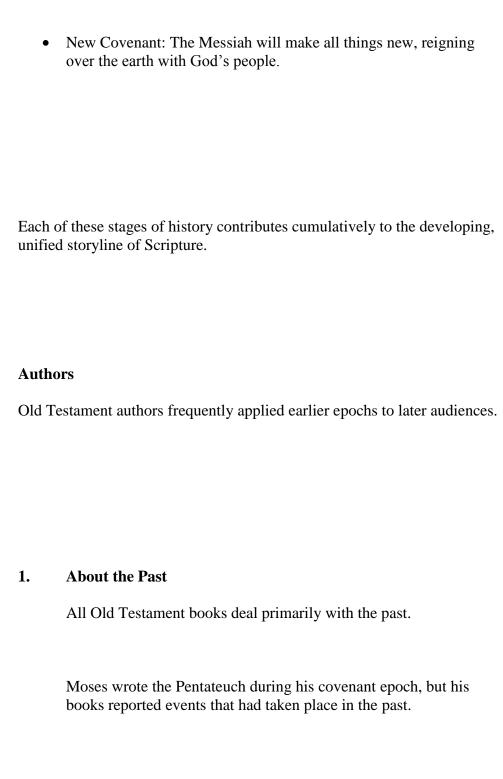
•	Adam: Adam and Eve were to expand the boundaries of God's
	holy garden by filling and subduing the earth.

• Noah: Human beings were to oppose corruption as they filled and subdued the earth.

• Abraham: Abraham's family was to lead humanity into conflict with Satan and his followers.


• Moses: God established Israel and moved them to spread his kingdom throughout the earth.

• David: David's dynasty would rule over God's people and lead them into further conflict with the nations that served Satan.



C.

2.



to ourselves.

D. Connections

1. Backgrounds

Old Testament authors showed the relevance of the past by explaining the background of their audiences' current experiences.

Biblical authors used backgrounds in ways that revealed God's approval or disapproval of historical figures.

2. Models

Old Testament authors presented models for their original audiences to imitate or reject.

Example: battle for Jericho (positive model)

Exai	mple: battle of Ai (negative model)
	connections that the author of Joshua drew to his audience can modern Christians determine details for our own situations.
Anti	icipations
	ical writers frequently pointed out how events from the past every similar to the situations their audiences faced.
	shadowing: An author presents earlier details of a story in s that anticipate later details.
	odern application our task is to extend the bridges built by cal writers for their original audience to our modern lives.

3.

IV. Conclusion

Review Questions

1.	Describe various ways theologians have divided Old Testament history and explain the reasons for this diversity.
2.	List and explain the major divine covenants in the Old Testament.

3.	What are some key reasons why New Testament believers should never apply the
	Scriptures as if they live in earlier periods of history? Include some biblical examples
	with your answer.

4. Describe the two main characters behind the Old Testament epochal developments. Who are they, what are their main purposes, and how are they working to accomplish their goals?

17

Review Questions

Review Questions 18

7. What types of connections did biblical authors draw between the past and the present, and how should modern audiences respond to these connections?

Application Questions

- 1. How does knowledge of the epochal divisions of the Old Testament affect your understanding of Old Testament theology?
- 2. Abraham believed God's covenant promise and remained faithful to God. What are some specific ways you can demonstrate faithfulness to God in your present circumstances?
- 3. How can you apply the teachings of the Old Testament to your life without living as if you were in the past?
- 4. Scripture is essentially the story of the spiritual conflict between God and Satan. How should this reality influence the way we approach the Bible?
- 5. What are some of the challenges you have encountered when interpreting the teachings of the Old Testament? How did you deal with these challenges?
- 6. Should we *always* take into account the Bible's single, unified storyline when we interpret the Bible? Why or why not? Cite some examples to support your position.
- 7. How are the principles of the Old Testament guiding you in your present ministry and circumstances?
- 8. Does knowing the circumstances and struggles of people in the Old Testament help you when you face difficulties in your own life? Explain your answer.
- 9. How can concentrating on what God did in the past help you apply the Scriptures to your present circumstances?
- 10. What ministries are you currently engaged in, and how are you helping others connect the Old Testament writings to our modern world?
- 11. What is the most significant thing you learned in this lesson?