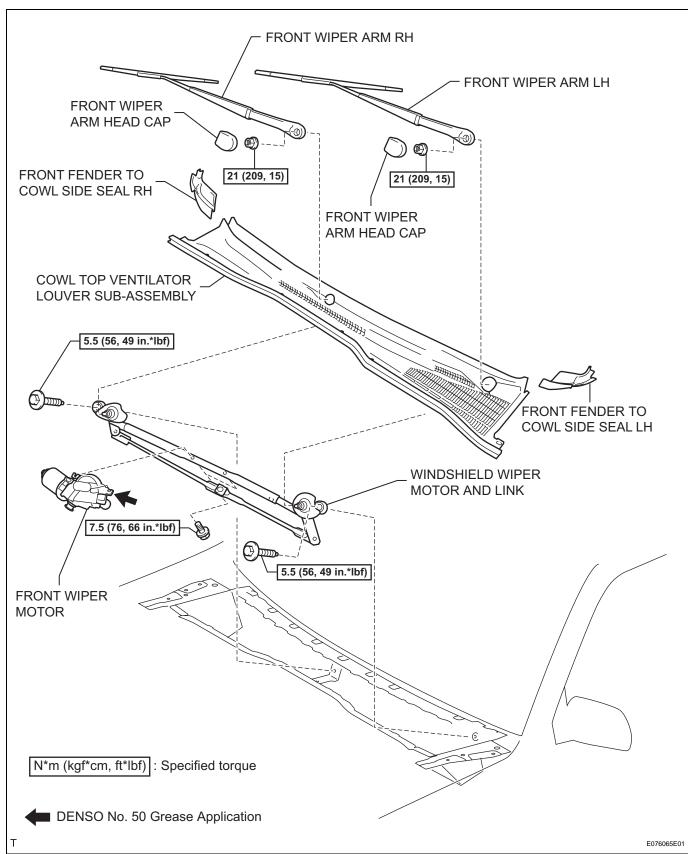
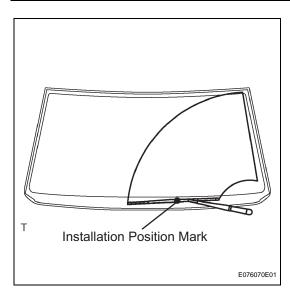
## FRONT WIPER MOTOR

## **COMPONENTS**





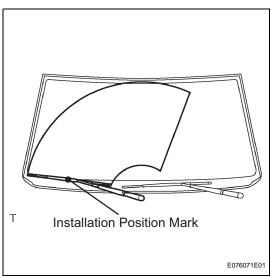


### **ON-VEHICLE INSPECTION**

- 1. INSPECT FRONT WIPER MOTOR (for Driver Side)
  - (a) Check the automatic stop position.
    - (1) Operate the windshield wiper motor assembly, then stop the operation.
    - (2) Check the automatic stop position when stopping the windshield wiper motor assembly operation.

#### Standard:

Front wiper arm stops at the position shown in the illustration.



# 2. INSPECT FRONT WIPER MOTOR (for Front Passenger Side)

- (a) Check the automatic stop position.
  - (1) Operate the windshield wiper motor assembly, then stop the operation.
  - (2) Check the automatic stop position when stopping the windshield wiper motor assembly operation.

#### Standard:

Front wiper arm stops at the position shown in the illustration.

