

### 2015 Media Kit

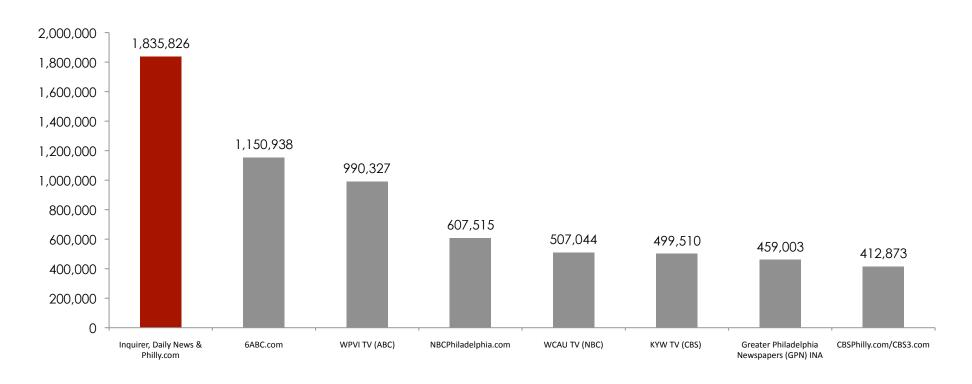


## "Big Philly" reaches a larger audience than any other media property in the region

PHILADELPHIA MEDIA NETWORK

The Inquirer DAILY NEWS philly ocom

### **Average Weekly Reach**



Source: Scarborough, 2015 R1; Base: Philadelphia DMA

Newspaper audience is based on combined 1 week reach for print properties and their websites; Television based on early news 5pm-7pm cume; Greater Philadelphia Newspapers includes Bucks Co Courier Times, Doylestown Intelligencer; Burlington Co Times

### No other property provides the vast reach into the region across multiple platforms

PHILADELPHIA MEDIA NETWORK

The Inquirer DAILY NEWS philly 9com

### 8.41 unduplicated, loyal brana users across each platform each month

### unduplicated, loyal brand users

#### THE INQUIRER AND DAILY NEWS



- 1.1MM read the Sunday Inquirer (570,187 Daily)
- 256,779 read the Daily News
- Avg. Household Income: \$81,910
- Average Age: 51
- **47%** Male / 53% Female

#### PHILLY.COM DESKTOP



- 2.8MM monthly Unique Visitors
- Average Household Income: \$109,522
- Average Age: 42
- 56% Male / 44% Female
- 13.2 Average Minutes per Visitor

#### PHILLY.COM MOBILE



- 3.9MM monthly Unique Visitors
- 23.0MM monthly Page Views
- 64% HHI of \$75,000 or more
- 48% Male / 52% Female
- 38% of Visitors are Age 35 or less

1.9MM **Monthly Readers of** The Inquirer & Daily News

**2.8MM Average Monthly Unique** Visitors on Philly.com

3.9MM **Average Monthly Unique Visitors on Mobile** 



## The Philadelphia Unquirer



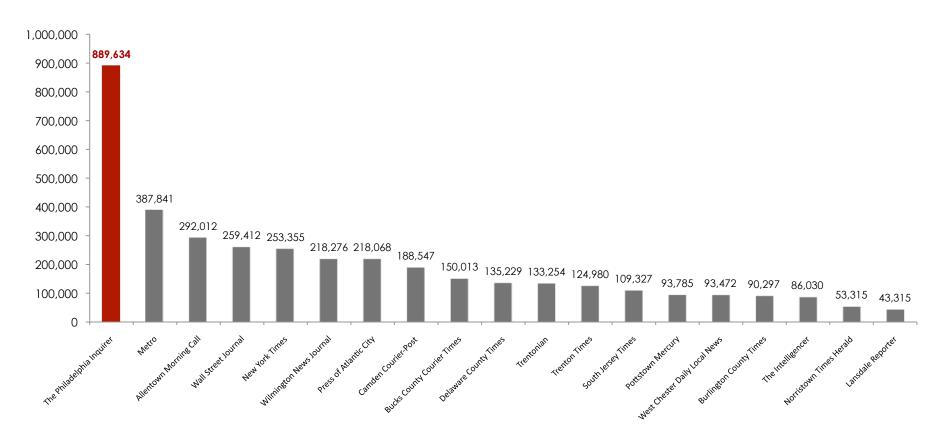


The Philadelphia Inquirer dominates local suburban readership in PA and NJ



The Inquirer DAILY NEWS philly 9com

### **Average Weekly Readership**

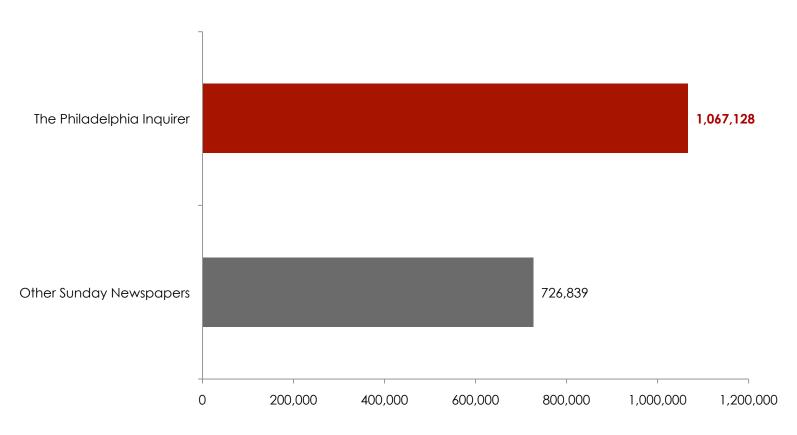


Source: Scarborough, 2015 R1; Base: Philadelphia DMA Newspaper audience is based on the average weekly audience of the daily edition

## More people read the Sunday Inquirer than all other Sunday newspapers combined

The Inquirer DAILY NEWS philly 9com

### **Sunday Readership**



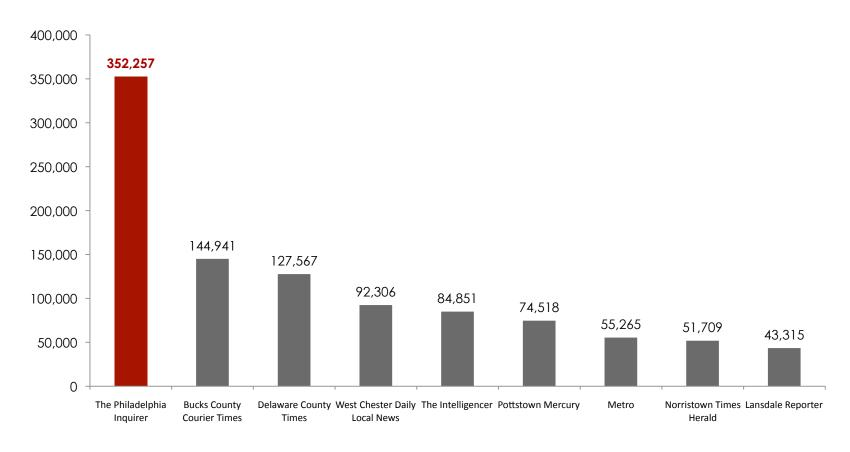
Source: Scarborough, 2015 R1; Base: Philadelphia DMA

Other Sunday newspapers include: Bucks Co Courier Times; Burlington Co Times; Camden Courier Post; Delaware Co Times; The Intelligencer; Lansdale Reporter; Norristown Times Herald; South Jersey Times; Pottstown Mercury; West Chester Daily Local News

## The daily *Inquirer's* readership dwarfs that of its closest competitors in the PA suburbs

The Inquirer DAILY NEWS philly 9com

### **Suburban Daily Readership**

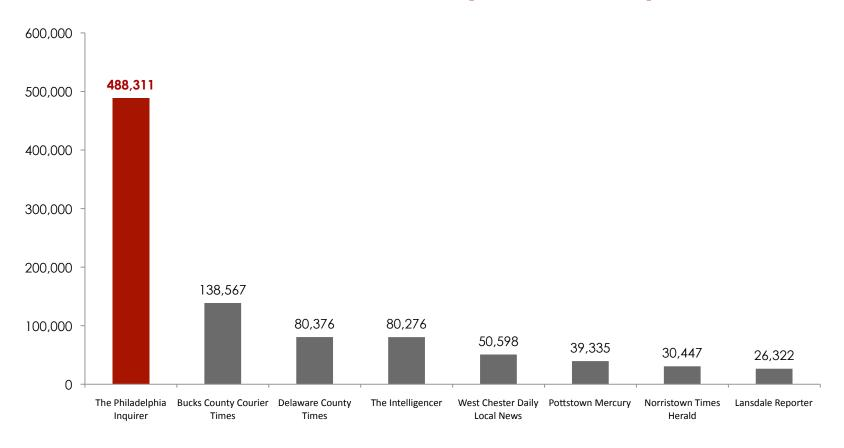


Source: Scarborough, 2015 R1; Base: PA suburban counties (Bucks, Chester, Delaware, Montgomery) Newspaper audience is based on the average weekly audience of the daily edition

# The Sunday *Inquirer* has 3 times more readers than that of its closest competitor in the PA suburbs

The Inquirer DAILY NEWS philly 9com

### Suburban Sunday Readership

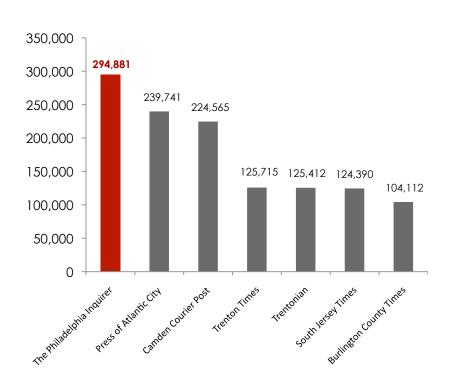


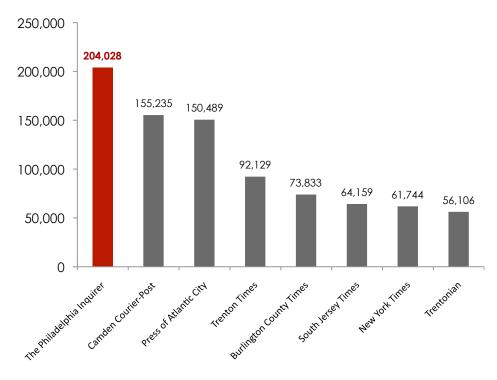
Source: Scarborough, 2015 R1; Base: PA suburban counties (Bucks, Chester, Delaware, Montgomery) Newspaper audience is based on the average issue audience of the Sunday edition

## The Inquirer is the #1 most read paper in South Jersey overall and on Sundays

## South Jersey Overall Readership

### South Jersey Sunday Readership





Source: Scarborough, 2015 R1; Base: South Jersey counties (Atlantic, Burlington, Camden, Cape May, Cumberland, Gloucester, Mercer, Salem)

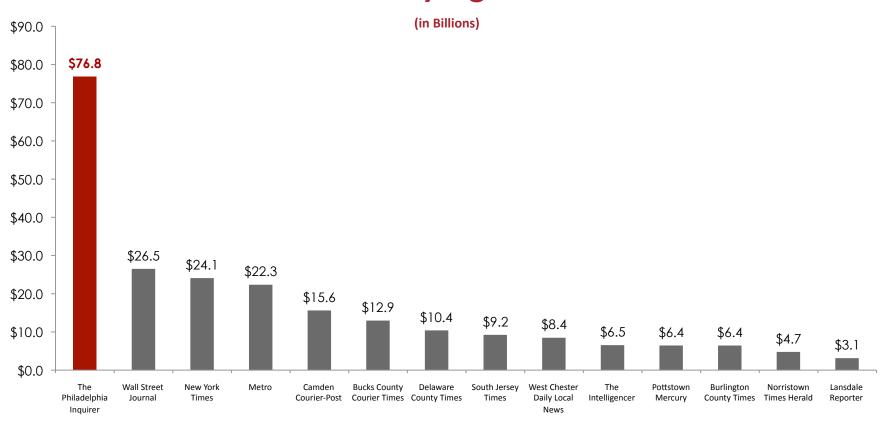
Overall Newspaper audience is based on the Daily & Sunday average week

## Inquirer readers have enormous buying power, more than \$76 billion

PHILADELPHIA MEDIA NETWORK

The Inquirer DAILY NEWS philly 9com

### **Total Buying Power**



Source: Scarborough, 2015 R1; Base: Philadelphia DMA Newspaper audience is based on the average weekly audience of the daily edition

### The long-trusted voice of the region

PHILADELPHIA MEDIA NETWORK

The Inquirer DAILY NEWS philly 9com



	Daily	Sunday
Total Readership	570,187	1,067,128
Pennsylvania	462,980	847,834
New Jersey	102,017	204,028
Men	47.4%	44.8%
Women	52.6%	55.2%
Average Age	52.6	53.8
Average HHI	\$84,892	\$87,301
Married	52.3%	56.7%
Single/Widowed/ Divorced/Separated	47.7%	43.3%
Own home	77.6%	78.3%
College Graduate or more	38.9%	37.5%
Presence of Children: 1+	22.6%	28.8%

Source: Scarborough, 2015 R1; Ba Newspaper audience is based





## PHILADELPHIA

THE PEOPLE PAPER



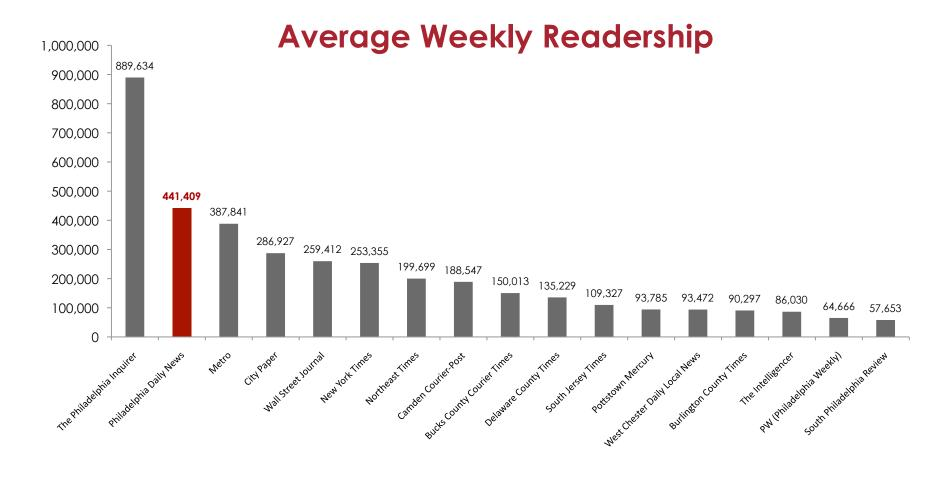


The Daily News is Philadelphia's heartbeat – an unapologetic daily dose of the issues, personalities and passions that animate our city



## The Daily News is the second-largest newspaper in the region

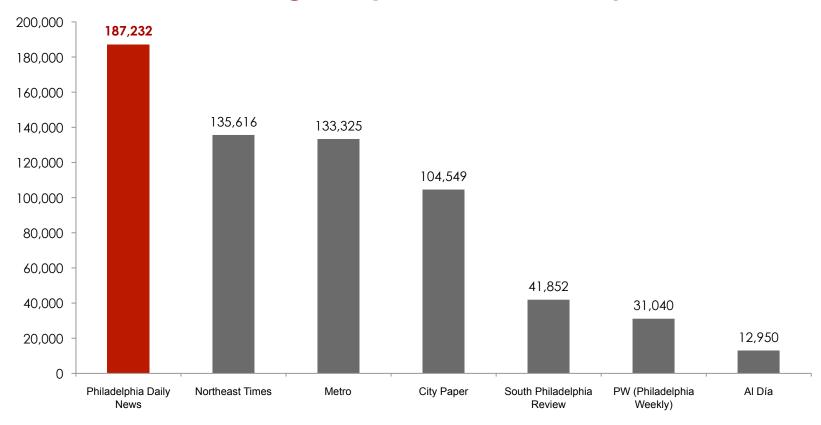
The Juquirer DAILY NEWS philly 9com



## The Daily News is the most read paper in Philadelphia County

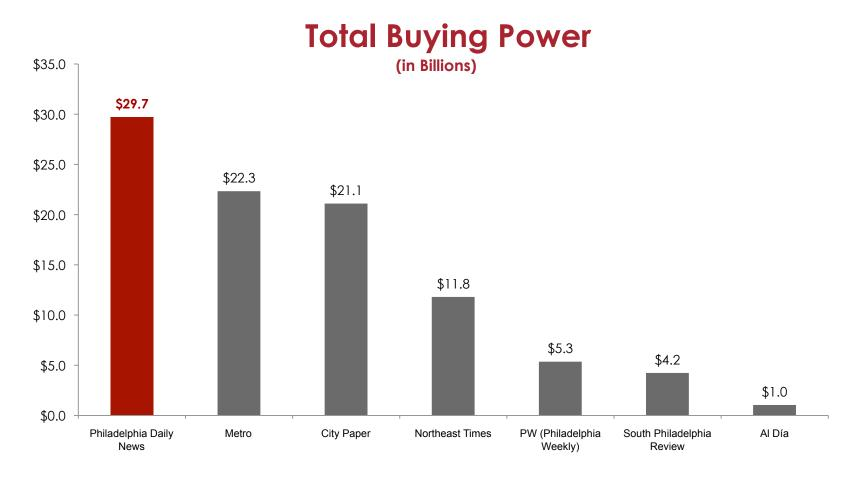
The Inquirer DAILY NEWS philly 9com

### Average Day Issue Readership



## Daily News readers command over \$29 billion in buying power

The Inquirer DAILY NEWS philly 9com



Source: Scarborough, 2015 R1; Base: Philadelphia DMA Newspaper audience is based on the average weekly audience of the daily edition Non-daily publication audience is based on average issue of publication

## Philadelphia's heartbeat with the attitude that makes this city unique

PHILADELPHIA MEDIA NETWORK

The Inquirer DAILY NEWS philly 9com



	Daily
Total Readership	256,779
Pennsylvania	237,730
New Jersey	18,359
Men	64.1%
Women	35.9%
Average Age	46.9
Average HHI	\$64,648
Married	38.0%
Single/Widowed/ Divorced/ Separated	62.0%
Own home	72.1%
College Graduate or more	19.7%
Presence of Children: 1+	45.5%





Philly.com is the **premier online media property** in the region

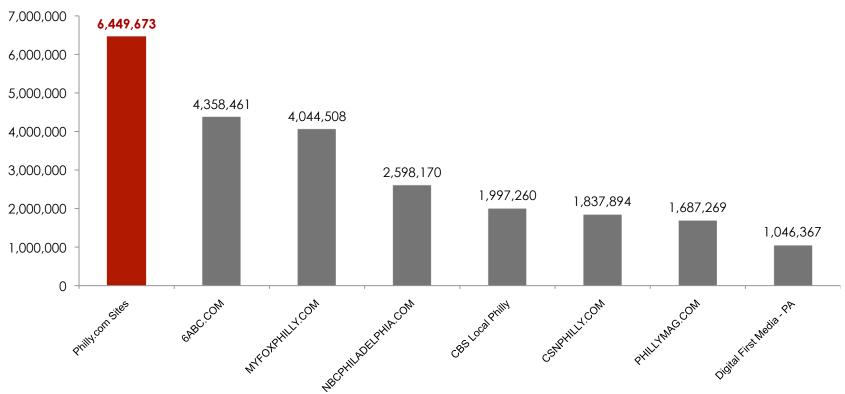


## With more than 6.4 million users, Philly.com is the region's most popular media website

PHILADELPHIA MEDIA NETWORK

The Inquirer DAILY NEWS philly 9com

### National



Source: comScore Media Metrix; multi-platform, Feb – Apr 2015 Digital First Media bought Journal Register Company

## Philly.com has a larger local audience than other top media sites in our region

The Inquirer DAILY NEWS philly 9com



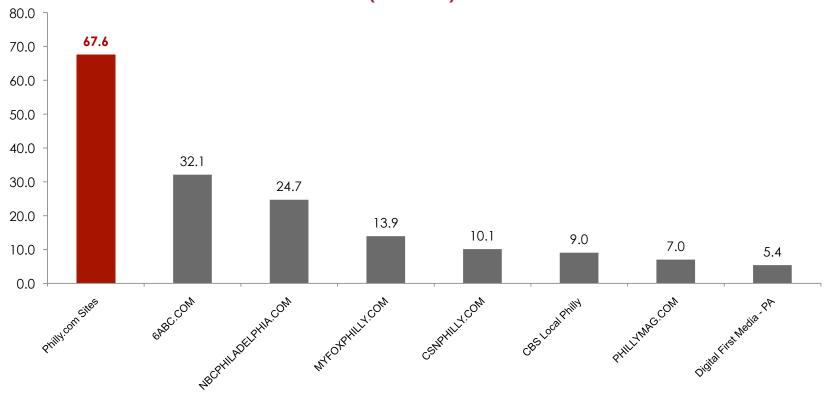
Source: comScore Media Metrix; desktop only, Feb – Apr 2015 Digital First Media bought Journal Register Company

# Total time spent by desktop and mobile visitors on Philly.com is greater than other sites in the region

The Inquirer DAILY NEWS philly 9com

### Philly.com Total Minutes

(in Millions)

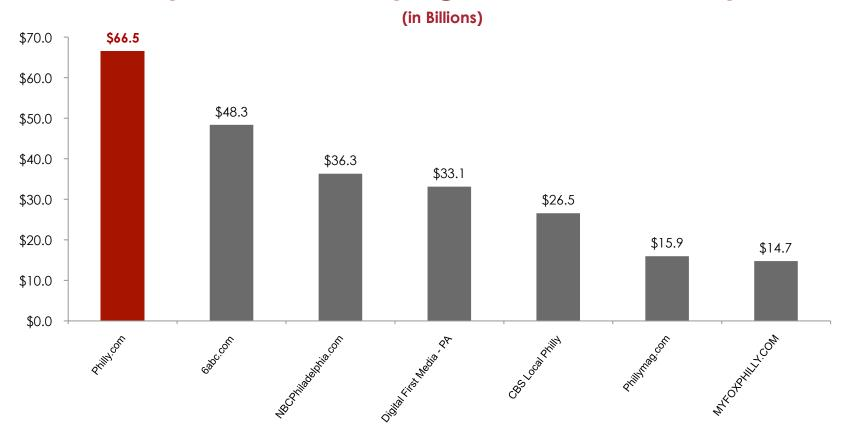


Source: comScore Media Metrix; multi-platform, Feb – Apr 2015 Digital First Media bought Journal Register Company

## Philly.com users command more than \$66 billion in buying power



### Philly.com Total Buying Power in Philadelphia

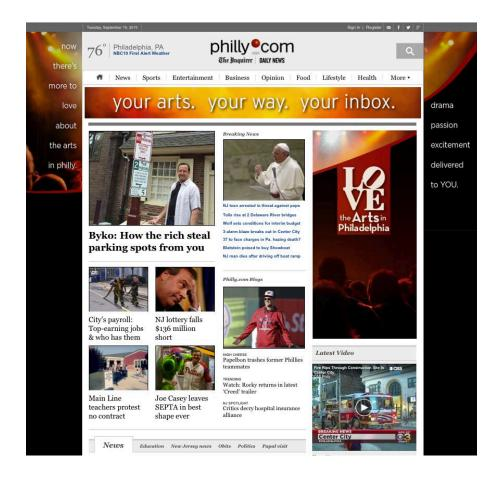


Source: comScore Media Metrix, Feb – Apr 2015; Scarborough, 2015 R1; Base: Philadelphia DMA Digital First Media bought Journal Register Company

#### PHILADELPHIA MEDIA NETWORK

The Inquirer DAILY NEWS philly 9com

## Award-winning news and commentary by leaders in every field



Unique Visitors (Avg. Month)	6.4MM
Page Views (Avg. Month)	65MM
Men	55.6%
Women	44.4%
Average Age	42
Average HHI	\$109,522
Married	60.3%
Single/Widowed/Divorced/ Separated	39.7%
Own home	71.6%
College Graduate or more	49.9%
Presence of Children: 1+	51.2%
-	

Source: Scarborough, 2015 R1; Base: Philadelphia DMA; comScore Media Metrix; multi-platform Feb – Apr 2015

## You can reach an additional 3.8MM<sup>1</sup> unique visitors on Philly.com mobile

### Philly.com Mobile





Expand your reach even further by adding mobile.philly.com – which only has 3% duplication with Philly.com desktop users!

#### **ADVERTISER BENEFITS**

**REACH:** The Philly.com consumers on-the-go

**TARGET:** By channel and location

**HIGH-IMPACT:** With ONLY your ad on the page

TURNKEY: We build mobile landing pages for

advertisers that don't have them

**RESULTS:** Click-through rates on mobile

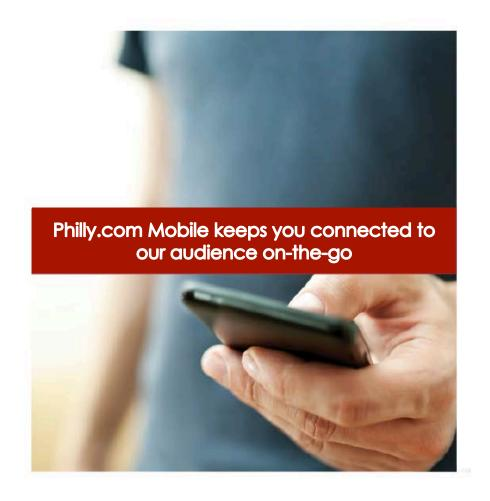
average from **0.15%-0.25%** 

Source: 1comScore Mobile Metrix; Feb – Apr 2015 comScore Media Metrix; multi-platform, Feb – Apr 2015

## The mobile space is exploding with smartphones in every pocket and tablets on the horizon

PHILADELPHIA MEDIA NETWORK

The Inquirer DAILY NEWS philly 9com



Total mobile unique visitors	3.8MM
Page Views	23.0MM
HHI under \$75,000	36.3%
нні \$75,000+	63.7%
Women	52.2%
Men	47.8%
Age under 35	37.5%
Age over 35	62.5%



### Print Advertising Opportunities



#### PHILADELPHIA MEDIA NETWORK

The Juquirer DAILY NEWS philly 9com

## The Inquirer: Impactful advertising opportunities

#### **O SPADEAS**





High-impact ad: front flat and the back outside page. Can be produced in b/w & 4c. Available in Main News and Travel.

#### O DOUBLE TRUCK



Two half-page ads conjoined on two facing pages to create one large ad with content above.

#### **O POLYBAGS**



Store your advertisements in this customized bag to easily catch the interest of potential customers. Must be full-run to qualify.

#### **O UNIQUE AD POSITIONS**



#### PHILADELPHIA MEDIA NETWORK

The Inquirer DAILY NEWS philly 9com

## The Inquirer: Impactful advertising opportunities

#### O FRONT PAGE STRIP AD



Gain maximum exposure with a full-color power strip ad along the bottom of the front section page.

#### **O FRONT PAGE POPPERS**



Custom adhesive ads placed on the front page of the paper. Sturdy enough to be carried in a wallet. Great for coupon offers and as teasers to refer readers to clients campaigns within the paper.

#### O FRONT PAGE JEWELBOX



Unique ad position at the bottom of the front page.

### Daily News: Impactful advertising

### opportunities

PHILADELPHIA MEDIA NETWORK

The Inquirer DAILY NEWS philly 9com

#### O FRONT PAGE STRIP AD



Gain maximum exposure with a full-color strip ad along the bottom of the front page.

#### O POPPER/STOPPER



to clients campaigns within the paper.

Prominent front page placement on the Daily News!

Great for coupon offers and as teasers to refer readers

Popper: A custom, removable adhesive ad (front page only)

Stopper: A custom ad integrated in the cover design (front and back pages)

### O POP-UP



Be seen on every page with a new feature extending your message above the page.

#### **PRE-PRINTS**



Along with your daily dose of issues, personalities and passions, the Daily News will provide readers on Thursdays with various local and national preprints filled with retail savings, coupons and more.

#### O WRAP



Gain maximum visibility with a full-color wrap of the front page.

## Advertorial: Communicate your message to consumers in an informative, in-depth format


PHILADELPHIA MEDIA NETWORK

The Inquirer DAILY NEWS philly ocom









#### SPECIAL ADVERTISING SECTIONS

Unlike traditional editorial content, you can either supply the content or work with our team to shape the content in order to meet your unique needs.

### SPECIAL ADVERTISING SECTIONS

- Bryn Mawr
- Devon Horse Show
- Fall Home Improvement Guide
- Festival of Homes
- Focus on Education
- Focus on Retirement
- Gift Guide
- Living Well
- New Car Model Preview
- Readers' Choice
- Top Workplaces
- 55+ Living

#### PHILADELPHIA MEDIA NETWORK

### Pre-Prints: The Philadelphia Inquirer

The Inquirer DAILY NEWS philly 9com

### The Philadelphia Inquirer

**The Philadelphia Inquirer** offers pre-print distribution on Tuesday, Thursday, Friday and Sunday.



The Daily News provides pre-print distribution weekly on Thursday.



**Philadelphia Media Network** provides a Select Market Coverage (SMC) product weekly, called *Shoppers Express*. The SMC is carrier-delivered to 180,000 homes weekly on Saturday and Sunday. Distribution of the SMC product is non-duplicated and provides a one-stop shop method of executing an extended reach to non-subscribers of *The Philadelphia Inquirer*.

### **Pre-prints**

**Philadelphia Media Network** offers pre-print distribution in *The Philadelphia Inquirer*, *Daily News*, an opt-in Sunday Select and a select market publication. Pre-print distribution varies by product and is available by ZIP code, sub-ZIP and ZIP code clusters in select markets. Quarterly, PMN provides updated estimates of pre-print quantities required for distribution. PMN net pre-print rates are based on the cost per thousand (CPM) of the quantity ordered by the advertiser.



### **Digital Advertising** Opportunities



### Philly.com advertising opportunities overview

The Inquirer DAILY NEWS philly ocom



### STANDARD IAB

**LEADERBOARD:** 728x90 unit displayed on Philly.com header and footer.

MEDIUM RECTANGLE: 300x250 unit displayed right rail, above and below the fold.

**HALF PAGE:** 300x600 ad unit in right rail, above the fold.

**SKYSCRAPER:** 160x600 within article pages only.

#### **HIGH IMPACT**

#### **HOMEPAGE TAKEOVER:**

Surround-sound quality with use of roadblock and rails, creating high impact and visibility. Time frames for such ownerships vary from one day to one month.

PENCIL: 972x75 ad unit displayed beneath the Philly.com navigation bar, above the fold.

**SLIDING BILLBOARD:** 972x30 expands to 972x200 beneath the Philly.com navigation bar, above the fold.

**RAIL:** 200x600 clickable branding placement – typically tied in with sponsorships/takeovers.

IAB RISING STAR AD UNITS: Portrait/filmstrip/billboard/sidekick/pushdown.

PRE-ROLL & CUSTOM VIDEO SPONSORSHIP INTEGRATION OPPORTUNITIES

#### **SPONSORSHIP**

**CHANNEL SPONSORSHIP:** Specific channel sponsorships in an exclusive manner – 100% SOV.

## Natural and relevant sponsorships and integrations





### **BRAND NEW CLASSIFIEDS** (sponsorships available)

- Pets
- Real Estate
- Cars
- Jobs
- Obituaries

#### The Inquirer DAILY NEWS philly 9com

# Philly.com provides the most up-to-date and relevant content





- Content modules around the Homepage allow editors to bring top channel stories to the Homepage, as well as move modules up and down the page.
- Working with visual revenue, editors can update content in real time to better serve our readers.

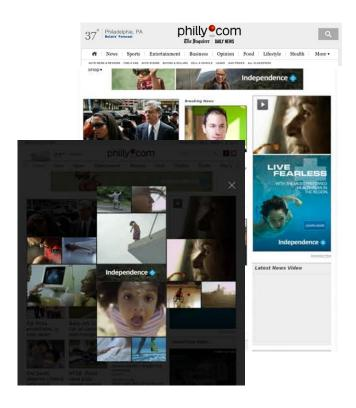
#### The Inquirer DAILY NEWS philly ocom

# Interstitial ads provide a rich experience for your brand

### RISING STAR PORTRAIT



### INTERSTITIAL PAIRED W/ HPTO



#### **INTERSTITIAL**



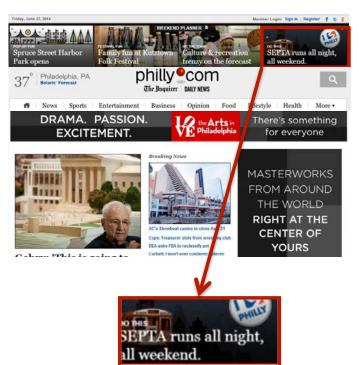
#### **AD CURTAIN**



# Own a Weekend Planner module to drive consumers to your promotion or event







Advertising integrated into the Homepage of Philly.com and the mobile site. Every Thursday through Sunday, Philly.com promotes exciting activities for users to do that weekend.

#### **INTEGRATION:**

• Images: 240x120, 135x68

Transparent logo

• Text: 33 - 37 characters

Click-through URL

#### The Inquirer DAILY NEWS philly 9com

### Get fixed exposure on the Homepage

#### **FULL EVENT LISTINGS**







#### **FULL EVENT LISTINGS:**

- "Sponsored by" Homepage logo placement 50x31
- "Things to Do" and "Event Listings" page ad placements

728x90 ATF and BTF, 300x250 ATF and BTF, 160x600

#### **FEATURED EVENT:**

- Event text and an 88x30 horizontal logo or **44x60 vertical logo** on the "Today in Philly" Homepage Events Calendar
- Featured events on "Find an Event" front page

# Sponsor Philly.com on-demand traffic reports







Real time traffic reports are live Mon - Fri (5:00am - 9:00am & 4:30pm - 6:00pm)

#### **MONTHLY SPONSORSHIP INCLUDES:**

- Logo placement on Homepage and Traffic Pages (desktop + mobile), which is live from 5:00am - 9:00am & 4:30pm - 6:00pm
- 970x90 and 300x250 ad placement on the desktop Traffic Page
- 200x600 wallpaper on desktop Traffic Page

### Philly.com Weather sponsorship



#### **SPONSORSHIP INCLUDES:**

- Logo with weather content widget on header of Philly.com
- Logo on weather page (adjacent to section header)
- 100% SOV to either the 728x90 or 300x250 weather section front

#### The Inquirer DAILY NEWS philly 9com

# Premium mobile advertising opportunities



### Philly.com ad Placements

On Philly.com mobile, you have dynamic options to reach and engage your audience and increase traffic to your website.

#### **IN-CONTENT**

- Graphical
- Ticker

Pull

- Postcard
- Mainstage

Cinemagraph

• Email Capture

- Feature
- CarouselWindow

#### **FOOTER**

- Domino
- The Store

#### **VIDEO**

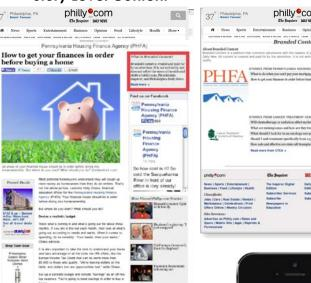
- Hyperscroller
- Hyperscroller to video

#### **WRAPPER 100% SOV**

Sponsorship of header, in-content and footer positions on the page

### Philly.com Native Advertising

#### **Story Level Content**



#### **Brand Content Page**



#### **Homepage Module Placement**



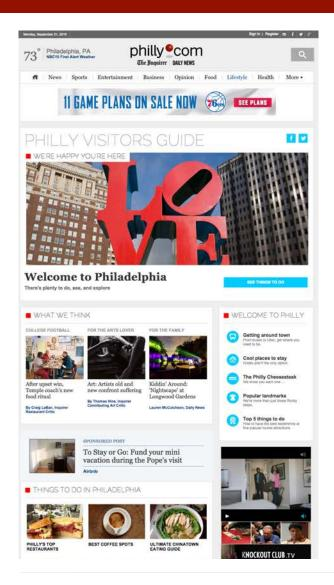
How to get your finances in order before buying a home

Your marketing message will be seen as content on Philadelphia's most popular media website

#### **FEATURES AND BENEFITS**

- Highly visible placement throughout Philly.com (desktop and mobile)
- Searchable via Google, Bing, Yahoo, etc.
- Promotable via social media and display advertising
- Created and curated by journalism school-trained and experienced editors

### Visitors Guide



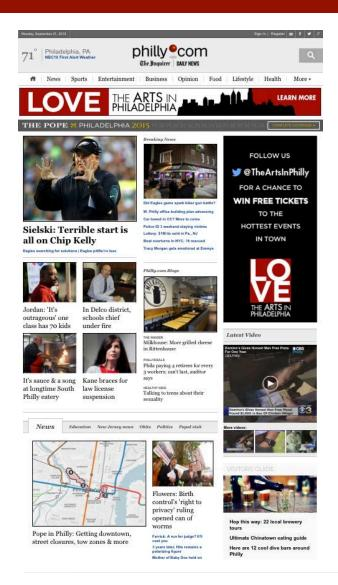
Philly.com's Visitors Guide is the place to find out what's happening now in Philadelphia.

#### SPONSORSHIP OPPORTUNITY

- Linkable logo on Visitor's Guide widget
- Super leaderboard or Half Page
- "Things to Do" in Philadelphia sponsorship

The Inquirer DAILY NEWS philly 9com

## Deliver your message to your desired audience

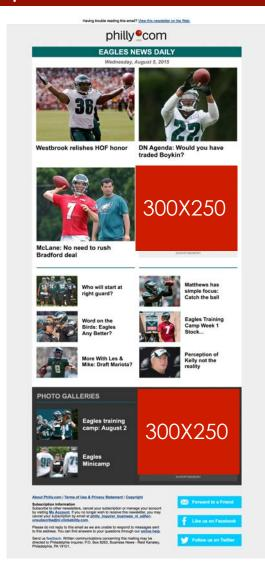


### **Targeting Methods**

- BY CHANNEL: Target users within content that is relevant to your brand: Sports, News, Lifestyle, Entertainment, Business, Food, Health
- BEHAVIORAL: Pinpoint users based on their online behavior (i.e., those that visited the Health section but are somewhere else on the site)
- GEO-TARGETING: Pinpointing users within a desired location down to the ZIP code
- DAY-PART TARGETING: Reach users during the time of day they will be most receptive to your message
- CONTEXTUAL: Target users with an ad that is in direct correlation to the content of the page they are viewing
- RETARGETING: Target users on their previous Internet actions, in situations where these actions did not result in a sale or conversion

# Newsletter sponsorships are an effective way to put your message in front of potential customers

The Inquirer DAILY NEWS philly 9com



#### Align yourself with specific Philly.com content

#### **NEWSLETTERS:**

- This Morning's Headlines
- Sports Wrap-Up
- Phillies Newsletter
- Business Update
- Health (Thursday)
- Dining In & Out (Thursday)
- Weekend Planner (Friday)
- Lifestyle (Wednesday)

## Digital Direct Mail: Lead List generation and Retargeting capabilities



### Reach targeted consumers at home, at work and on mobile devices



#### SAMPLE SELECTS

- Age
- Behavior
- Career
- Family
- Finance
- Gender
- Geographical
- Presence of Child
- Housing
- Income
- Lifestyle
- Ethnicity/Race
- Sports
- Vehicles & Transportation

# Numerous video opportunities are available to drive engagement and brand awareness



#### PRE-ROLL:

Extend your broadcast reach with pre-roll (highest viewed videos are in Sports and Entertainment channels).

#### **SPONSORED VIDEO:**

Sponsorship of an editorial video series, with advertiser's brand seamlessly integrated within content.

#### **CUSTOM IN-BANNER VIDEO:**

Sponsor a custom video programming series that has content relevant to the advertiser and desired by users of Philly.com.

Fully surround this content in an environment that will provide a consistent branding presence, as well as the high engagement and CTRs.



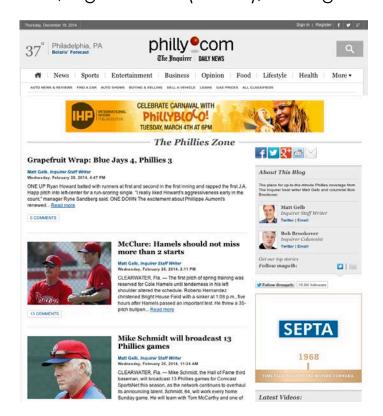




### Chats and blogs



**BLOGS:** With over 21 Million impressions each month, top blogs include: Frequent Flyers, Phillies Zone, High Cheese (Phillies), Moving the Chains.



**CHATS:** Topics cover a variety of content, and can be customized for a client/topic.





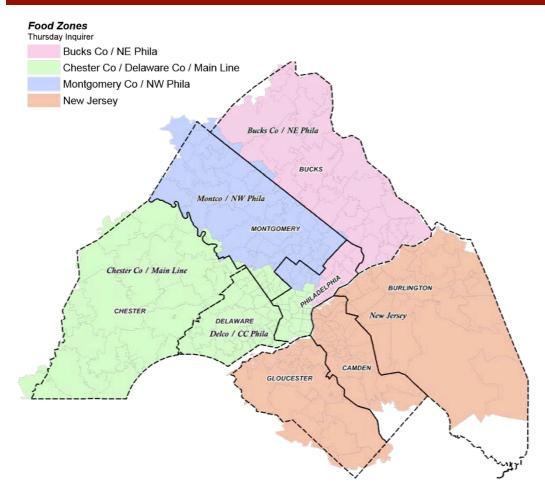
### The Philadelphia Inquirer **Zones**



# The Inquirer's Thursday Food Section is available in four ROP zones

PHILADELPHIA MEDIA NETWORK

The Inquirer DAILY NEWS philly 9com



#### Additional ROP Zoning (Thursday Food Zone)

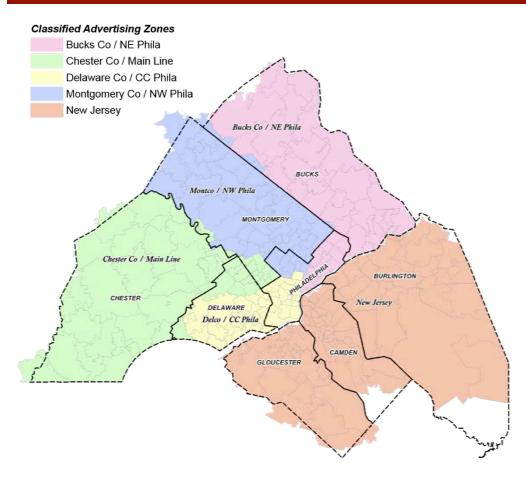
This configuration allows advertisers to micro-target a print campaign specific to the geography that best represents the advertiser's target consumer, adjacent to news and information that our readers turn to week after week.

Thursday Food Zone		
	Circulation	Readership
Bucks Co / NE Philadelphia	31,104	152,196
Chester Co / Delaware Co / Main Line	63,489	165,304
Montgomery Co / NW Philadelphia	40,458	124,443
New Jersey	28,936	85,755

# The Inquirer's Classified Section is available in five ROP zones

PHILADELPHIA MEDIA NETWORK

The Juquirer DAILY NEWS philly 9com



#### **Classified Advertising Zones Daily & Sunday**

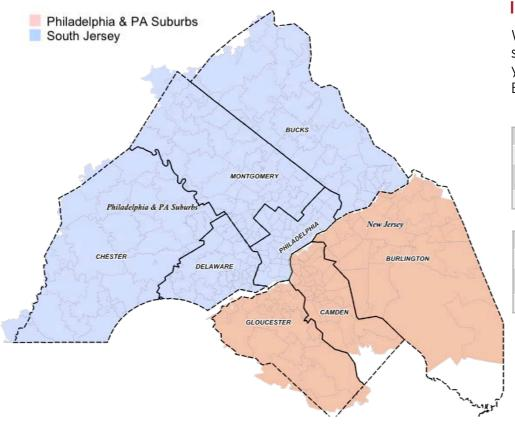
	Circulation	
Classified Zone	Daily Inquirer	Sunday Inquirer
Bucks Co / NE Philadelphia	31,104	64,053
Chester Co / Main Line	32,572	54,417
Delaware Co / Center City Philadelphia	30,917	59,046
Montgomery Co / NW Philadelphia	40,458	76,872
New Jersey	28,936	57,533

	Readership	
Classified Zone	Daily Inquirer	Sunday Inquirer
Bucks Co / NE Philadelphia	152,196	239,945
Chester Co / Main Line	77,891	140,036
Delaware Co / Center City Philadelphia	87,413	212,372
Montgomery Co / NW Philadelphia	124,443	230,082
New Jersey	85,755	162,823

# From regional to neighborhood news, you can connect with these community-minded readers on a personal level every day

PHILADELPHIA MEDIA NETWORK

The Inquirer DAILY NEWS philly 9com



#### Inquirer Local "B" News Section/Weekend Section

With two zones in Pennsylvania and NJ Suburbs, the local "B" section provides flexibility to target potential customers near your store locations, seven days a week. Friday Weekend Entertainment section is also available in these zones.

	Circulation	
Local "B" Zone	Daily Inquirer	Sunday Inquirer
Philadelphia & PA Suburbs	135,051	254,388
New Jersey	28,936	57,533

	Readership	
Local "B" Zone	Daily Inquirer	Sunday Inquirer
Philadelphia & PA Suburbs	446,845	837,200
New Jersey	85,755	162,823



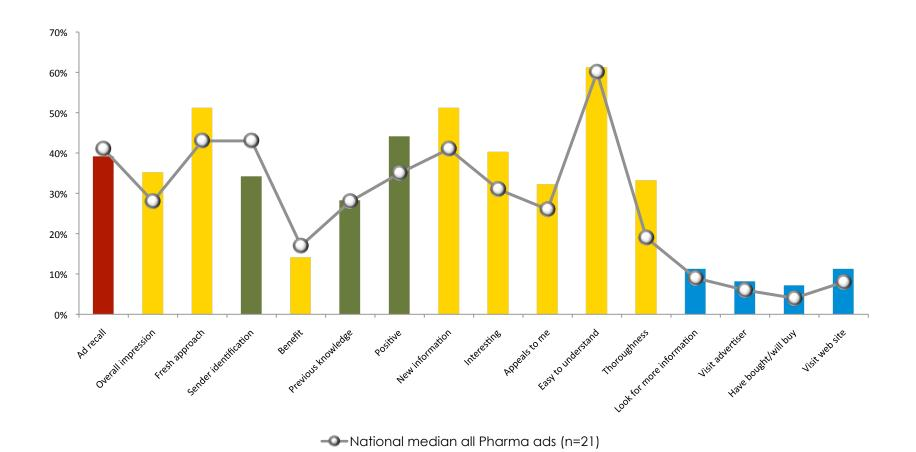
We have the tools to **measure and optimize** your "Big Philly" ad performance



# Our RAM analysis quantitatively gauges and improves your campaign ROI

PHILADELPHIA MEDIA NETWORK

The Inquirer DAILY NEWS philly 9com



Source: We use a third-party media research company, Research and Analysis of Media (RAM), that provides quantitative analysis of advertising for hundreds of media companies throughout the world.



### Additional Information

Regional Readership Overlap, Holiday Shopping, Gift Ideas, Inserts, Black Friday



## The audience is brand-loyal with few *Inquirer* readers reading other regional publications

PHILADELPHIA MEDIA NETWORK

The Inquirer DAILY NEWS philly 9com



ONLY 6%

Also Read

CAMDEN COURIER

POST



ONLY 6%

Also Read
DELAWARE COUNTY
DAILY TIMES



ONLY 3% Also Read
WEST CHESTER DAILY
LOCAL NEWS



ONLY 4% Also Read
BUCKS COUNTY
COURIER TIMES



ONLY 3%

Also Read **DOYLESTOWN INTELLIGENCER** 



ONLY 3%

Also Read
SOUTH JERSEY
TIMES

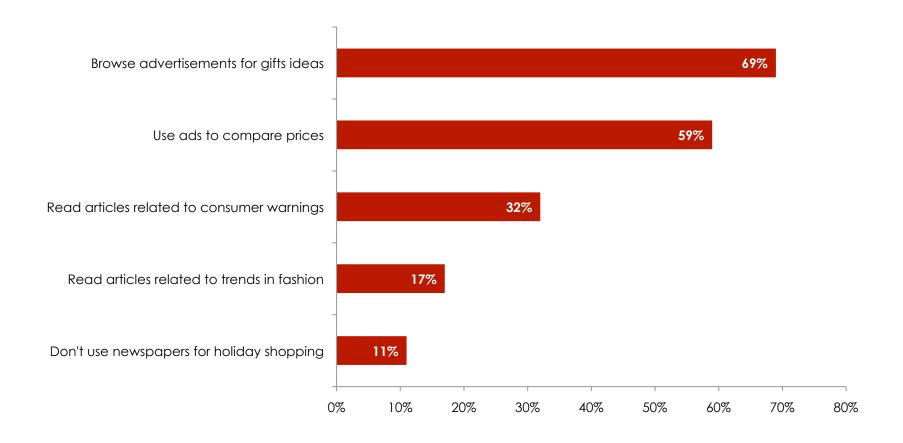


85% of the Philadelphia market will use newspapers when it comes to shopping this holiday season



The Inquirer DAILY NEWS philly 9com

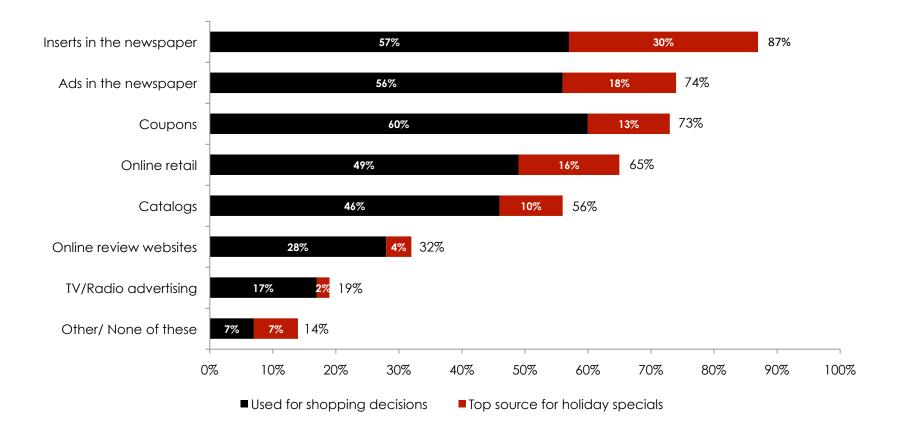
# 69% will use newspaper advertising for gift ideas



Source: 2014 RAM Holiday Survey - Philadelphia; 2014 RAM Holiday Survey - USA Question: In which, if any, of the following ways do you use newspapers for holiday shopping?

# Newspaper inserts outpace other media to drive shopping decisions

The Inquirer DAILY NEWS philly 9com

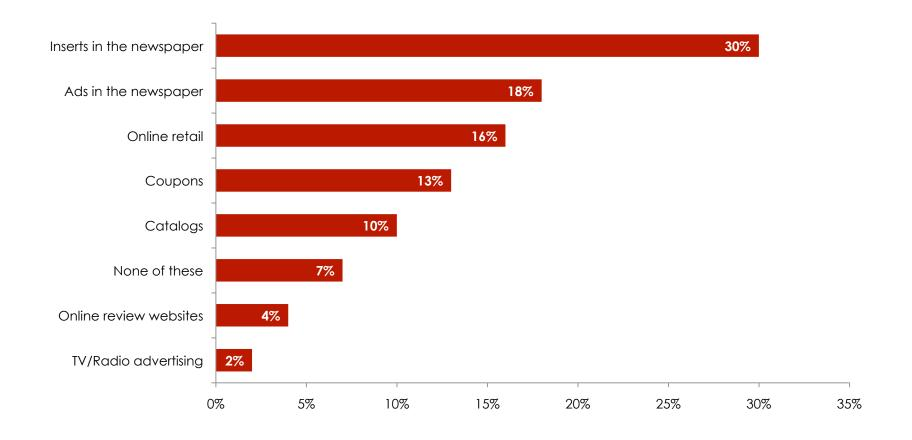


Question: Which of the following do you use to make shopping decisions? Which is your main source (#1 choice) for holiday specials?

Source: 2014 RAM Holiday Survey

#### The Inquirer DAILY NEWS philly ocom

# Newspapers are the #1 source for holiday specials



Question: Which is your main source (#1 choice) for holiday specials? Source: 2014 RAM Holiday Survey

### **Key Contacts**



#### **ADVERTISING CONTACTS**

Fred Groser Sr. Vice President, Sales & Marketing 215.854.5505 FGroser@philly.com Tony Cuffie Vice President, Local Advertising 215.854.5542 TCuffie@philly.com Jeff Stachowski Advertising Director 215.854.2247 JStachowski@philly.com

#### **MARKETING CONTACT**

Matt Broad
Director, Marketing Solutions & Business
Development
215.854.2914
MBroad@philly.com