

GUIDE

2009 MEDIA

F00

UALBANY

SCHEDULE Attin

BANES

0

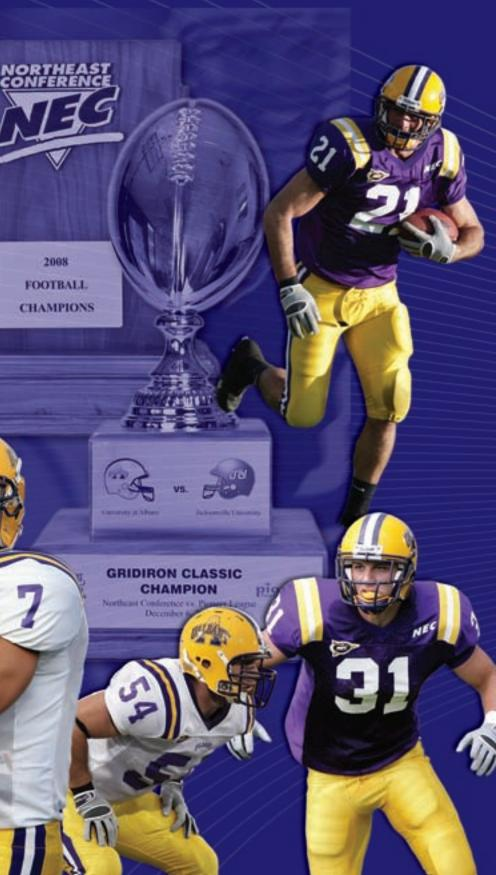
N

| | | the second se | |
|--------------------------------------|--|---|---------------------------------------|
| SEPT. | 5 (SAT.) | AT GEORGIA SOUTHERN | 6:00 |
| SEPT. | 12 (SAL) | AT MASSACHUSETTS | 6:00 |
| SEPT. | 19 (SAT.) | MAINE | 4:00 |
| SEPT. | 26 (SAT.) | SACRED HEART* | 4:00 |
| OCT. | 3 (SAT.) | AT ST. FRANCIS, PA.* | 1:00 |
| OCT. | 10 (SAT.) | DUQUESNE** | 1:00 |
| OCT. | 17 (SAT.) | BRYANT | 1:00 |
| OCT. | 24 (SAT.) | AT MONMOUTH* | 1:00 |
| OCT. | 31 (SAT.) | AT CENTRAL CONN.* | 12:00 |
| NOV. | 7 (SAT.) | ROBERT MORRIS* | 1:00 |
| NOV. | 21 (SAT.) | AT WAGNER | 1:00 |
| OCT. OCT. OCT. OCT. NOV. | 10 (SAT.) 17 (SAT.) 24 (SAT.) 31 (SAT.) 7 (SAT.) | DUQUESNE** BRYANT AT MONMOUTH* AT CENTRAL CONN.* ROBERT MORRIS* | 1:00 1:00 1:00 12:00 1:00 |

NORTHEAST CONFERENCE OPPONENT +HOMECOMING/FAMILY WEEKEND ALL TIMES EASTERN



2002, 2003, 2007, 2008 CHAMPIONS



MEN'S TRACK & FIELD won both the IC4A indoor and outdoor championships for the first time in program history.





FOOTBALL

became the

Conference

Classic by

defeating

Pioneer

winner

Jacksonville.


champion to

win the Gridiron

Football League

first Northeast





37 Conference Championships 15 NCAA Teams 2 IC4A Track & Field Championships



Track & Field's JOE GREENE was one of seven UAlbany athletes to earn All-America recognition in 2008-09 when he finished fourth in the 400meter hurdles at the NCAA outdoor championships.

Football's BOB FORD, a finalist for the Eddie Robinson Award, was one of six UAlbany coaches to be voted as a conference coach of the year.



Softball's MEAGAN BUTSCH and Golf's JESSICA SIGNORELLI were chosen America East Conference scholar-athletes of the year.

FIELD HOCKEY won its first-ever America East Conference title and advanced to the NCAA Tournament for the first time.





VOLLEYBALL captured its fourth America East Conference championship in the last five years and advanced to the NCAA's first round.











Strategically located in the state capital of New York, the University at Albany is an internationally recognized public research university that puts the world within reach for approximately 18,000 students.

Outstanding faculty, an innovative curriculum, and student-centered services provide students with a strong foundation for academic and career success. Students benefit from UAlbany's location and rich diversity, with nearly 200 undergraduate, master's and doctoral degree programs offered through nine schools and colleges.

More than 300 study-abroad programs help prepare students for the global economy, and extensive internship opportunities in New York's bustling capital and surrounding region offer real-world experience. Approximately 40 percent of undergraduates participate in faculty-mentored research. An Honors College offers opportunities for students to work closely with faculty and achieve at the highest levels.

The University boasts academic strengths in sociology, demography, education, anthropology, social work, clinical psychology, creative writing, earth and atmospheric sciences, ethics, public policy, criminal justice and nanoscale science. Majors in public health, journalism, and documentary studies were recent additions to an already comprehensive undergraduate program.

The latest rankings of graduate programs by U.S. News and World Report place 10 programs in the nation's top 30. The School of Criminal Justice is ranked No. 2. Programs in Rockefeller College of Public Affairs and Policy are ranked in the nation's top 10. The School of Social Welfare is ranked 12th. The College of Nanoscale Science and Engineering, located in the most advanced research complex of its kind, is ranked first in the world by Small Times magazine as the leading college for nanotechnology and microtechnology.

Both the UAlbany campus and the region are bustling with extracurricular opportunities. Students participate in more than 150 student clubs, honor societies, and other campus-related groups, and choose from a busy calendar of campus events, including spirited Division I athletic competition in 19 sports and a rich array of cultural activities.

Since its founding in 1844, the University has graduated generations of leaders in all fields. Today, more than two-thirds of undergraduates go on for advanced degrees, and acceptances to law and medical schools are above the national average.

UAlbany plays a major role in the economic development of the Capital Region and New York State, particularly through its programs in nanosciences and biomedical sciences.



UNIVERSITY FACTS

- Enrollment:
 13,246 (undergraduate),
 4,956 (graduate)
- Schools and Colleges:
 College of Arts and Sciences
 School of Business
 College of Computing and Information
 School of Criminal Justice
 School of Education
 College of Nanoscale Science and Engineering
 Nelson A. Rockefeller College of Public Affairs and Policy
 School of Public Health
 School of Social Welfare
- Home to the New York State Writers Institute:

Founded by Pulitzer Prize-winning author and faculty member William Kennedy in 1984, the Institute has brought to campus more than 800 artists, including seven Nobel Laureates in Literature and more than 100 winners of the Pulitzer Prize, National Book Award, and National Book Critics Circle award.

Libraries:

Three libraries boast more than two million volumes and rank among the nation's top research libraries.

- Alumni: More than 145,000 alumni live around the globe.
- Mascot: Great Dane
- School Colors:
 Purple and Gold
- University Web Site: www.albany.edu

UALBANY FOOTBALL

TABLE OF CONTENTS

ALBANY

Athlete Support Services....80 Athletic Department Staff....12-13, 78-79 Athletic Directory....2, 77 City of Albany....88 Department of Athletics....4-5, IFC Directions to Campus....5 Director of Athletics....77 Fact Sheet....2 Great Dane Awards....87 Great Dane Nickname....75 New York Giants Training Camp....87 The University....IBC University Administration....76 University Field....5

COACHING STAFF

Bob Ford, Head Coach....6-8 Ford's Record....7-8 Assistant Coaches....8-11

HISTORY

All-Americans....71 All-Time Captains....72 All-Time Letterwinners....63-67 Athletic Hall of Fame....81 FCS Letterwinners By State....73-75 Season-by-Season....68-71 Record vs. Opponents....72 Team Awards....31 UAlbany in NFL....75

NORTHEAST CONFERENCE

Awards & Statistics....85-86 Composite Schedule....3 Conference Story....83-84 Gridiron Classic....29 UAlbany/NEC Records...84



2008 REVIEW Game-by-Game....42-44 Post-Season Awards....48 Statistics....40-41

MEDIA

Media Information....79 WOFX Radio & TWC-TV....3

OPPONENTS....45-48

2009 SEASON PREVIEW....14

THE PLAYERS


Alphabetical Roster....15-16 Biographies....19-36 Depth Chart....18 Football Notes....39 Newcomers....37-38 Numerical Roster....17 Pronunciation Guide....17

RECORDS

Career and Season....49-58 Individual....49-51 Last Time....44 Longest Plays....61-62 Season Leaders....59-61 Single Game....49-51 Team....51

SCHEDULES

UAlbany Football....3, BC Opponents....45-48



ILB Chris Simpson



OLB Rich Duff



C Kevin Richards



DE Tony Sparano

FOOTBALL MEDIA GUIDE CREDITS: The 2009 UAlbany Football Media Guide is published by the University at Albany athletic media relations office, and has been prepared for use by friends of UAlbany Football and members of the media. PROJECT MANAGER/EDITOR: Brian DePasquale. CONTRIBUTORS: Brianna LaBrecque, Matt Chmura and University Relations. COVER PHOTOGRAPHY: Bob Ewell. PHOTOGRAPHY: Mark Schmidt, Bob Ewell, Art Nicklas, Rob Totaro, Steve Lobel, C.W. Pack Sports and Mark Wimmer. COVER DESIGN: Janet Topal. PRINTING: New York Press & Graphics. ON THE COVER: David McCarty (3), Dave Nicomini (21), Dave Casale (31), Justin Brancaccio (54), Vinny Esposito (7) and 2008 NEC Trophy & Gridiron Classic Trophy are on the front cover. Tim Bush (1), Justin Gannon (26), Jean Juste (2), Kevin Richards (75), Emerson Kinsey (28) and UAlbany head coach Bob Ford are on the back cover.

FACT SHEET & DIRECTORY

UAlbany Quick Facts:

GENERAL

Founded: 1844

Enrollment: 13,246 (undergraduate) 4,956 (graduate)

Nickname: Great Danes

Colors: Purple, Gold

President: George M. Philip

Director of Athletics: Lee McElroy

FOOTBALL

Affiliation: NCAA Division I FCS

> Conference: Northeast (NEC)

Home Field: University Field

Capacity (Surface): 5,000 (Grass)

Head Coach: Bob Ford Springfield '59

Record at UAlbany: 225-143-0 (36 years)

> Career Record: 234-165-1 (40 years)

2008 Record: 9-3

NEC Record: 7-0 (1st)

Lettermen Returning: 45 (O-21, D-23, S-1)

> Lettermen Lost: 18

Starters Returning: 14

> Starters Lost: 8



President George M. Philip



Faculty Representative Dr. Teresa Harrison



Athletics Director Lee McElroy



Football Coach Bob Ford

| DEPARTMENT OF ATHLETICS | |
|--|--|
| Vice President & Director of Athletics | Lee McElroy |
| Faculty Representative | Teresa Harrison |
| | Rick Coe |
| | sCharlie Voelker |
| | e Enrichment & Equity/SWA Jan Brown |
| | nrichment Carl Anderson |
| Assistant Director of Athletics for Facilities, Sche | eduling & Event Management Cara White |
| Assistant Director of Athletics for Equipment & C | Operations Kevin Galuski |
| Assistant Director of Athletics for Athletic Perform | nance Tony Tullock |
| | Sylvia Ulion |
| Assistant to the Director of Athletics | Cathy Probs |
| Director of Compliance | |
| Director of Athletic Development | Don Ostrom |
| Senior Major Gift Officer | Mary Johnson |
| Director of Student-Athlete Support Services | Jennifer Svatik |
| Coordinator of Recreation, Aquatics & Intramura | lsAlisha Hennet |
| Coordinator of Nutrition Education & Wellness | Nina Marinello |
| Assistant Business Manager | |
| Director of Tickets & Customer Service | Dan Trudeau |
| | Jay Geiger |
| | ate Hedderman, Kimberly Doyle, Anthony Benyarko, Joe Tegnander |
| | |
| Secretaries | Karen Mitchell, Jennifer North |
| ATHLETIC MEDIA RELATIONS | |
| | Brian DePasquale |
| | Brianna LaBrecque, Matt Chmura |
| FOOTBALL OFFICE | |
| | Bob Ford, Springfield '59 |
| Defensive Coordinator | Mike Simpson, East Stroudsburg '78 |
| Offensive Coordinator | Ryan McCarthy, Cortland '01 |
| | Drew Christ, Chicago '97 |
| Offensive Line | Mike Morita, Idaho State '98 |
| Defensive Line | Bill Banagan, Albany '83 |
| | Samson Brown, Albany '03 |
| | Eric Evans, DePauw '04 |
| | Jamie Casullo, Buffalo State '02 |
| | Akeem Cedeno, Norwich '07 |
| | Don Mion, Albany '75 |
| | |
| • | Blake Cundifi |
| PHONE NUMBERS | |
| | |
| • | |
| | |
| | |
| | |
| | |
| | |
| | |
| | |
| ADDRESSES | |
| | SEFCU Arena 212, 1400 Washington Avenue, Albany, NY 12222 |
| | PE 312, 1400 Washington Avenue, Albany, NY 12222 |
| | |
| | rford@uamail.albany.edu |
| DePasquale's E-Mail | bdepasquale@uamail.albany.edu |
| | |

2009 SEASON SCHEDULES



Rodger Wyland

FOX SPORTS 980 (WOFX-AM)

University at Albany football games will be aired by Fox Sports 980 (WOFX-AM). Rodger Wyland, the sports anchor at WNYT-TV (NBC-13) and host of WOFX's radio program, "Big Board Sports Talk", will call the action for the 15th consecutive year.

UAlbany football broadcasts begin with a 15-minute pregame show segment that includes head coach Bob Ford and selected guests. Greg Tobben is on the broadcast team providing commentary and play-by-play.



TIME WARNER CABLE

Time Warner Cable will televise two UAlbany football games during the 2009 season. The schedule includes the home opener with NCAA playoff team Maine on Sept. 19 and the Homecoming & Family Weekend game with Northeast Conference opponent Duquesne on Oct. 10.

Time Warner Cable serves more than 320,000 customers in the Capital Region. TWC's Albany Division operates one of the most sophisticated cable systems in the nation and is home to New York's first two-way digital network.

ALBANY SPORTSLINE (518) 442-DANE

For up-to-date and complete information on UAlbany athletics, dial the Albany Sportsline, (518) 442-DANE (3263) and press "1". We're on 24 hours a day.



2009 NORTHEAST CONFERENCE COMPOSITE SCHEDULE

| Saturday, September 5 Central Conn. State @ Lehigh St. Francis, Pa. @ New Hampshire Stonehill @ Wagner Robert Morris @ VMI Monmouth @ Colgate Bucknell @ Duquesne Albany @ Georgia Southern Marist @ Sacred Heart Thursday, September 10 SUNY Maritime @ Wagner Saturday, September 12 Sacred Heart @ Holy Cross Morehead State @ St. Francis, Pa. Duquesne @ Nicholls State Robert Morris @ Bucknell Albany @ Massachusetts Monmouth @ Coastal Carolina Central Conn. State @ William & Mary Saturday, September 19 Dayton @ Robert Morris Duquesne @ Monmouth Maine @ Albany St. Francis, Pa. @ Northern Iowa Wagner @ North Dakota State | 12:30 1:00 1:30 6:00 6:00 6:00 6:00 7:00 7:00 7:00 7:0 | Saturday, October Robert Morris @ Ce St. Francis, Pa. @ S Duquesne @ Albany Wagner @ Monmou Saturday, October Central Conn. State St. Francis, Pa. @ F Bryant @ Albany Sacred Heart @ Mo Saturday, October Central Conn. State Albany @ Monmout Sacred Heart @ Wa Duquesne @ St. Fra Saturday, October Albany @ Central C Sacred Heart @ Ro Wagner @ Duquesr Bryant @ Monmoutl Saturday, Novemb Robert Morris @ Alb Bryant @ Sacred He Monmouth @ St. Fr |
|---|--|---|
| Saturday, September 26 Bryant @ Robert Morris Central Conn. State @ Columbia Duquesne @ Dayton St. Francis, Pa. @ Wagner Sacred Heart @ Albany Monmouth @ Old Dominion Saturday, October 3 Wagner @ Bryant Sacred Heart @ Central Conn. State Robert Morris @ Duquesne Albany @ St. Francis, Pa. | 12:00 12:30 1:00 4:00 6:00 1:00 1:00 1:00 1:00 | Saturday, Novemb St. Francis, Pa. @ E Monmouth @ Centr Wagner @ Robert M Duquesne @ Sacre Saturday, Novemb Bryant @ Duquesne Robert Morris @ Mo Central Conn. State Albany @ Wagner Saturday, Decemb Gridiron Classic NEC Champion @ F |

| 12:30 1:00 1:00 1:30 5:00 5:00 5:00 5:00 | Saturday, October 10 Robert Morris @ Central Conn. State St. Francis, Pa. @ Sacred Heart Duquesne @ Albany Wagner @ Monmouth |
|--|---|
| | Saturday, October 17 Central Conn. State @ Duquesne St. Francis, Pa. @ Robert Morris Bryant @ Albany Sacred Heart @ Monmouth |
| 7:00 1:00 1:00 2:00 | Saturday, October 24 Central Conn. State @ Bryant Albany @ Monmouth Sacred Heart @ Wagner Duquesne @ St. Francis, Pa. |
| 5:00 5:00 7:00 7:00 | Saturday, October 31 Albany @ Central Conn. State Sacred Heart @ Robert Morris Wagner @ Duquesne Bryant @ Monmouth |
| 12:00 1:00 4:00 5:05 7:00 | Saturday, November 7 Robert Morris @ Albany Bryant @ Sacred Heart Monmouth @ St. Francis, Pa. Central Conn. State @ Wagner |
| 12:00 12:30 1:00 4:00 5:00 1:00 1:00 1:00 | Saturday, November 14 St. Francis, Pa. @ Bryant Monmouth @ Central Conn. State Wagner @ Robert Morris Duquesne @ Sacred Heart |
| | Saturday, November 21 Bryant @ Duquesne Robert Morris @ Monmouth Central Conn. State @ St. Francis, Pa. Albany @ Wagner |
| 1:00 | Saturday, December 5 Gridiron Classic NEC Champion @ PFL Champion |

| 2009 UAlbany | Schedule |
|--------------|----------|
| September | |

| | September | | | | | | |
|---|---|--|---|---|--|--|--|
| 12:00 | 5 | (Sat.) | at Georgia Souther | n 6:00 | | | |
| 12:00 | 12 | (Sat.) | at Massachusetts | 6:00 | | | |
| 12.00 | 19 | . , | Maine | 4:00 | | | |
| 1:00 | 26 | (Sat.) | Sacred Heart* | 4:00 | | | |
| 1.00 | | · · · | Sacreu neart | 4.00 | | | |
| October | | | | | | | |
| 12:00 | 3 | () | at St. Francis, Pa.* | 1:00 | | | |
| 12:00 | 10 | (Sat.) | Duquesne*+ | 1:00 | | | |
| 1:00 | 17 | (Sat.) | Bryant | 1:00 | | | |
| 1:00 | 24 | (Sat.) | at Monmouth* | 1:00 | | | |
| | 31 | (Sat.) | at Central Conn.* | | | | |
| | 12:0 | DÒ ÓC | | | | | |
| 1:00 | Nov | vember | | | | | |
| 1:00 | 7 | (Sat.) | Robert Morris* | 1:00 | | | |
| 1:00 | 21 | (Sat.) | | 1:00 | | | |
| 7:00 | | | conference Opponent | 1.00 | | | |
| | | | ng/Family Weekend | | | | |
| 10.00 | | Times Ea | | | | | |
| 12:00 | 7 41 1 | | | | | | |
| 12:00 1:00 | | LISTE | N TO THE GREAT DA | NES | | | |
| | | ON WO | FX-980 AM & WCDB-9 | 0.9 FM | | | |
| 1:00 | | | | | | | |
| 1:00 | | | | | | | |
| 1:00 | | | bany Results | | | | |
| 1:00 | | gust | | | | | |
| | | gust | | 28-16, L | | | |
| 1:00 1:00 1:00 | Aug 30 | gust | at Massachusetts | 28-16, L | | | |
| 1:00 1:00 | Aug 30 | gust (Sat.) otembei | at Massachusetts | 28-16, L 22-16, W | | | |
| 1:00 1:00 1:00 | Aug 30 Sep | gust (Sat.) otember (Sat.) | at Massachusetts at Hofstra (OT) | 22-16, W | | | |
| 1:00 1:00 1:00 1:00 | Aug 30 Sep 13 20 | gust (Sat.) otember (Sat.) (Sat.) | at Massachusetts | 22-16, W 32-24, L | | | |
| 1:00 1:00 1:00 | Aug 30 Sep 13 20 27 | gust (Sat.) otember (Sat.) | at Massachusetts at Hofstra (OT) at New Hampshire | 22-16, W | | | |
| 1:00 1:00 1:00 1:00 1:00 | Aug 30 Sep 13 20 27 Oct | gust (Sat.) otember (Sat.) (Sat.) (Sat.) (Sat.) | at Massachusetts at Hofstra (OT) at New Hampshire at Delaware | 22-16, W 32-24, L 38-7, L | | | |
| 1:00 1:00 1:00 1:00 1:00 | Aug 30 Sep 13 20 27 Oct 4 | gust (Sat.) otember (Sat.) (Sat.) (Sat.) tober (Sat.) | at Massachusetts at Hofstra (OT) at New Hampshire at Delaware at Duquesne* | 22-16, W 32-24, L 38-7, L 33-23, W | | | |
| 1:00 1:00 1:00 1:00 1:00 12:00 12:00 12:00 | Aug 30 Sep 13 20 27 Oct 4 11 | gust (Sat.) (Sat.) (Sat.) (Sat.) (Sat.) (Sat.) (Sat.) (Sat.) | at Massachusetts at Hofstra (OT) at New Hampshire at Delaware at Duquesne* Central Conn.* | 22-16, W 32-24, L 38-7, L 33-23, W 24-22, W | | | |
| 1:00 1:00 1:00 1:00 12:00 12:00 12:00 12:00 | Aug 30 Sep 13 20 27 Oct 4 11 18 | gust (Sat.) (Sat.) (Sat.) (Sat.) (Sat.) (Sat.) (Sat.) (Sat.) (Sat.) | at Massachusetts at Hofstra (OT) at New Hampshire at Delaware at Duquesne* Central Conn. * at Sacred Heart* | 22-16, W 32-24, L 38-7, L 33-23, W 24-22, W 26-21, W | | | |
| 1:00 1:00 1:00 1:00 12:00 12:00 12:00 12:00 | Aug 30 Sep 13 20 27 Oct 4 11 18 25 | gust (Sat.) (Sat.) (Sat.) (Sat.) (Sat.) (Sat.) (Sat.) (Sat.) (Sat.) (Sat.) | at Massachusetts at Hofstra (OT) at New Hampshire at Delaware at Duquesne* Central Conn.* | 22-16, W 32-24, L 38-7, L 33-23, W 24-22, W | | | |
| 1:00 1:00 1:00 1:00 12:00 12:00 12:00 12:00 12:00 | Aug 30 Sep 13 20 27 Oct 4 11 18 25 Nov | gust (Sat.) (Sat.) (Sat.) (Sat.) (Sat.) (Sat.) (Sat.) (Sat.) (Sat.) (Sat.) vember | at Massachusetts at Hofstra (OT) at New Hampshire at Delaware at Duquesne* Central Conn. * at Sacred Heart* St. Francis, Pa. * | 22-16, W 32-24, L 38-7, L 33-23, W 24-22, W 26-21, W 27-3, W | | | |
| 1:00 1:00 1:00 1:00 12:00 12:00 12:00 12:00 12:00 12:00 12:00 | Aug 30 Sep 13 20 27 Oct 4 11 18 25 Nov 1 | gust (Sat.) (Sat.) (Sat.) (Sat.) (Sat.) (Sat.) (Sat.) (Sat.) (Sat.) vember (Sat.) | Ibany Results at Massachusetts at Hofstra (OT) at New Hampshire at Delaware at Duquesne* Central Conn.* at Sacred Heart* St. Francis, Pa.* | 22-16, W 32-24, L 38-7, L 33-23, W 24-22, W 26-21, W 27-3, W 35-17, W | | | |
| 1:00 1:00 1:00 1:00 12:00 12:00 12:00 12:00 12:00 | Aug 30 Sep 13 20 27 Oct 4 11 18 25 Nov 1 8 | gust (Sat.) (Sat.) (Sat.) (Sat.) (Sat.) (Sat.) (Sat.) (Sat.) (Sat.) vember (Sat.) (Sat.) (Sat.) | at Massachusetts at Hofstra (OT) at New Hampshire at Delaware at Duquesne* Central Conn. * at Sacred Heart* St. Francis, Pa. * Monmouth * at Robert Morris* | 22-16, W 32-24, L 38-7, L 33-23, W 24-22, W 26-21, W 27-3, W 35-17, W 41-7, W | | | |
| 1:00 1:00 1:00 1:00 12:00 12:00 12:00 12:00 12:00 12:00 12:00 | Aug 30 Sep 13 20 27 Oct 4 11 18 25 Nov 1 8 15 | gust (Sat.) (Sat.) (Sat.) (Sat.) (Sat.) (Sat.) (Sat.) (Sat.) (Sat.) (Sat.) (Sat.) (Sat.) (Sat.) (Sat.) | Ibany Results at Massachusetts at Hofstra (OT) at New Hampshire at Delaware at Duquesne* Central Conn.* at Sacred Heart* St. Francis, Pa.* | 22-16, W 32-24, L 38-7, L 33-23, W 24-22, W 26-21, W 27-3, W 35-17, W | | | |
| 1:00 1:00 1:00 1:00 12:00 12:00 12:00 12:00 12:00 12:00 12:00 | Aug 30 Sep 13 20 27 Oct 4 11 18 25 Nov 1 8 15 | gust (Sat.) (Sat.) (Sat.) (Sat.) (Sat.) (Sat.) (Sat.) (Sat.) (Sat.) (Sat.) (Sat.) (Sat.) (Sat.) (Sat.) (Sat.) (Sat.) (Sat.) | Ibany Results at Massachusetts at Hofstra (OT) at New Hampshire at Delaware at Duquesne* Central Conn.* at Sacred Heart* St. Francis, Pa.* Monmouth* at Robert Morris* Wagner* | 22-16, W 32-24, L 38-7, L 33-23, W 24-22, W 26-21, W 27-3, W 35-17, W 41-7, W 30-11, W | | | |
| 1:00 1:00 1:00 1:00 12:00 12:00 12:00 12:00 12:00 12:00 12:00 | Aug 30 Sep 13 20 27 Oct 4 11 18 25 Nov 1 8 15 Dec 6 | gust (Sat.) (Sat.) (Sat.) (Sat.) (Sat.) (Sat.) (Sat.) (Sat.) (Sat.) (Sat.) (Sat.) (Sat.) (Sat.) (Sat.) (Sat.) (Sat.) | at Massachusetts at Hofstra (OT) at New Hampshire at Delaware at Duquesne* Central Conn. * at Sacred Heart* St. Francis, Pa. * Monmouth * at Robert Morris* | 22-16, W 32-24, L 38-7, L 33-23, W 24-22, W 26-21, W 27-3, W 35-17, W 41-7, W | | | |

UALBANY ATHLETICS

The University at Albany and its intercollegiate athletics program continue to move forward in the 21st century. UAlbany's athletic teams are beginning their 11th year of competition at the National Collegiate Athletic Association's Division I level. All men's and women's programs play on that tier, while football is in the NCAA Division I Football Championship Subdivision (FCS).

In 2001, UAlbany accepted an invitation to become a full member of the America East Conference.

Seventeen of the school's nineteen varsity teams are eligible through America East play for conference championships and NCAA post-season competition. Football, as a Division I FCS program, is an associate member of the Northeast Conference. Women's Golf begins Metro Atlantic Athletic Conference competition in 2009-10.

UAlbany has won 37 conference championships and produced 15 NCAA Tournament teams in its Division I history. In 2008-09, the Great Danes finished second in the America East Commissioner's Cup standings for the third consecutive year. UAlbany captured conference titles in women's volleyball, women's field hockey, men's indoor track, women's golf, women's outdoor track and men's outdoor track. Football won its fourth Northeast Conference crown and the Gridiron Classic.

The Great Danes had their best year as a Division I program in 2006-07 with conference championships in men's basketball, men's lacrosse, softball, men's and women's outdoor track & field, men's indoor track, women's volleyball and baseball. In the spring of 2007, men's lacrosse and softball became the first UAlbany teams at the Division I level to record victories in NCAA post-season competition.

In 2005-06, men's basketball produced one of the most significant achievements in the school's intercollegiate history with its first-ever NCAA Division I berth. UAlbany won the first of two consecutive league titles. The program's storied turnaround resulted in a strong NCAA showing against No. 2 Connecticut. UAlbany was awarded the 2004-05 Stuart P. Haskell, Jr. Commissioner's Cup, which annually recognizes the strongest athletic program in the America East.

UAlbany has an athletic history that dates back to the late 1890s when the first known intercollegiate teams arrived on campus. Albany competed at the college division level prior to the NCAA's restructuring in 1972. The athletic program moved from Division III to Division II in 1995-96.

The University's intercollegiate program has upgraded its status, but continues to excel in the athletic realm, producing competitive teams, successful coaches, and outstanding studentathletes recognized for their accomplishments both on the field and in the classroom. The University sponsors 19 varsity sports for men and women. Club sports, an intramural program, and recreational opportunities are also offered.

The quality of UAlbany's athletic program is evidenced by some of the finest facilities in the nation. The indoor and outdoor physical education design is among the most comprehensive in the Northeast. In the spring of 1992, the University opened SEFCU Arena (formerly Recreation & Convocation Center), an \$11 million state-of-the-art facility. SEFCU Arena is the home for UAlbany's men's and women's basketball teams, and has an .11



John Fallon Field (right) and Alumni Turf Field (left) were added to the UAlbany complex in 2006.

mile indoor track. The 4,538-seat arena also serves as a major venue for community events such as rock and pop concerts, sporting events and University activities. The playing surface on the arena's three basketball courts and the surrounding track were completely renovated in December 2004.

In addition, SEFCU Arena contains a fitness center with Nautilus and Universal machines, rowing ergometers and exercise bikes; four racquetball/handball courts and four squash courts; athletic training and rehabilitation facilities with three whirlpool baths, a musculoskeletal evaluation device and other therapeutic machines.

Adjacent to SEFCU Arena is the Physical Education Building which houses University Gym; three full-size playing surfaces which can be used for basketball, volleyball, and tennis; four racquetball/handball courts; four squash courts; a swimming pool; a weight training and fitness center with Olympic weights; an aerobic exercise room and a dance studio.

SEFCU Arena and Physical Education Building were airconditioned in March 1996, as the state appropriated funds for renovations and permanent improvements to the University's facilities. The \$2.3 million in funding was prompted by the New York Giants' decision to hold their football training camp on campus. The project brought together the region's community in what has proven to be a successful partnership.

In addition, UAlbany's air-supported structure, fitted with a brand-new covering with minor interior renovations in the spring of 2003, is located to the east of the Physical Education Building, and may be utilized for tennis, basketball, volleyball and indoor football practice.

The indoor complex is complemented by fine outdoor facilities, including University Field, which has football seating for 5,000, plus an all-weather, 400-meter track surrounding a natural grass surface. There are 12 lighted tennis courts and numerous fields for football, soccer, softball, baseball, lacrosse, field hockey, and other events.

The practice fields on the Western Avenue side of campus were renovated in June 1996 with 263,000 square feet of twoinch-thick athletic sod. The irrigation system was refurbished, and the area was surrounded with a 3,100-foot chain-link fence.

UAlbany broke ground on the site of what has become two all-weather athletic fields in May 2005. "John Fallon Field" is the home to the men's and women's lacrosse teams, a sand and rubber infill turf field that stretches 99,450 square feet. An adjacent surface known as "Alumni Turf Field" is used for women's field hockey in addition to serving as a multi-use recreational field for UAlbany students. The second phase of the complex's construction, which includes seating for nearly 2,000 spectators, was completed in the fall of 2008.



UAlbany's facilities include University Fleld, University Gym, SEFCU Arena, and the Bubble. University Field has seating for crowds of 5,000, plus features a grass surface with lighting.

DIRECTIONS TO UNIVERSITY FIELD

FROM THE NORTH

* Take Interstate 87 (Northway) south to Exit 1E

- * Off the exit, proceed to Interstate 90 east (Albany/Boston)
- * Take Exit 2 (Washington Avenue) which leads right into University at Albany

* Follow University Drive (heading south) one mile to SEFCU Arena

* University Field in on the left, and public parking is to the right of SEFCU Arena

FROM THE SOUTH

* Take Interstate 87 (Thruway) north to Exit 24

* After the tollbooths, proceed onto Interstate 90 east towards Boston

* Take Exit 2 (Washington Avenue) which leads right into the University at Albany

* Follow University Drive (heading south) one mile to SEFCU Arena

* University Field is on the left, and public parking is to the right of SEFCU Arena



FROM THE EAST

* Take Interstate 90 west towards Buffalo

* Leave interstate at Exit 2 (Fuller Road)

* Turn left at Fuller Road and then take next left at Washington Avenue.

* The University at Albany is on your right

* Follow University Drive (heading south) one mile to SEFCU Arena

* University Field is on your left, and public parking is to the right of SEFCU Arena

UALBANY'S SPORTS SPONSORSHIP

MEN

Baseball Basketball Cross Country Football Indoor Track Lacrosse Outdoor Track Soccer

WOMEN

Basketball Cross Country Field Hockey Golf Indoor Track Lacrosse Outdoor Track Soccer Softball Tennis Volleyball

FROM THE WEST

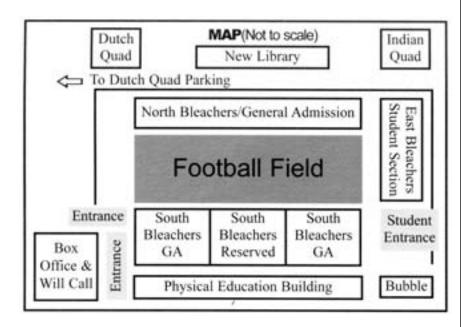
* Take Interstate 90 (Thruway) east to Exit 24

* After the tollbooths, proceed onto Interstate 90 east towards Boston

* Leave interstate at Exit 2 (Washington Avenue) which leads right to the University

* Follow University Drive (heading south) one mile to SEFCU Arena

* University Field is on your left, and public parking is to the right of SEFCU Arena



Bob Ford, Head Coach



The architect of the University at Albany's football program, Bob Ford has established a solid reputation with his positive attitude and a coaching philosophy that instills loyalty among each member of his team and staff.

Ford, who has been UAlbany's only head coach since the program was reinstated after a 46-year absence, was appointed on April 27, 1970. Since then, he has compiled a 36-year varsity record

of 225-143 as the Great Dane mentor, while his 234 career victories ranks first among active NCAA Football Championship Subdivision (formerly Division I-AA) head coaches. His UAlbany teams own a 67-43 mark for a .609 winning percentage over the program's 10 seasons at the FCS level.

In 2008, Ford guided UAlbany to the Northeast Conference championship for the second consecutive year. The Great Danes became the first NEC champion to win the Gridiron Classic in a 28-0 victory over Jacksonville. He was voted NEC Coach of the Year and was a finalist for The Sports Network's Eddie Robinson Award as his squad became the second team in league history to go undefeated in conference play in back-to-back seasons. UAlbany set the program's FCS mark with a 9-3 record.

UAlbany also won the NEC championship in 2007, when Ford was named the conference's top coach. The Great Danes made their fifth postseason appearance in team history when they played Dayton for the FCS mid-major national title in the Gridiron Classic. UAlbany posted an 8-4 record, including a perfect 6-0 mark against league opposition.

Ford, who was honored at the 69th annual Maxwell Awards for recording his 200th career win at UAlbany on Nov. 5, 2005, has produced 12 All-America players and 103 all-conference selections at the FCS level. Offensive tackle Raphael Nguti became the fourth Great Dane to be selected to the AFCA FCS All-America first team last year, joining J.T. Herfurth (2000), Geir Gudmundsen (2004) and Colin Disch (2006).

In 2003, UAlbany shared its second consecutive Northeast Conference crown by finishing in a tie for first place in the conference standings with a 7-4 overall mark. The Great Danes were fourth among the FCS Division I leaders in rushing, while tailback Gary Jones was named to the Associated Press All-America Team for the second time in his career.

The Great Danes put together one of their most celebrated





seasons in 2002 by winning the program's first-ever Northeast Conference title and capping the year with a 24-0 upset of previously unbeaten Duquesne in the ECAC Division I-AA Football Classic. Ford, who directed his team to an 8-4 record, was named the NEC Coach of the Year. UAlbany placed 14 players on the all-conference squad.

Ford, who served as president of the American Football Coaches Association to begin this decade, led UAlbany to a 7-2 record in its inaugural campaign as a I-AA program in 1999. The Great Danes garnered seven wins in 2001, and finished among the conference's top teams for the third straight year.

As a Division II program, Ford led the Great Danes to their second consecutive Eastern Football Conference championship, an EFC Atlantic Division title, and a 10-1 record in 1998. He was named the conference's coach of the year for the second straight season. Ford also received the Gordon White-Herschel Nissenson Division II Coach of the Year Award by the Metropolitan New York Football Writers Association.

Ford coached his 1997 team to a school-record 11-1 mark and an EFC championship. For his efforts, he was named the *Football Gazette* Division II non-scholarship national Coach of the Year, and voted the top Region I coach by GTE and the American Football Coaches Association.

At one time, Ford was the youngest head football coach in the nation, when the 26-year-old took over the reins at St. Lawrence University in 1965. In his first season, he guided the Saints to an Independent Collegiate Athletic Conference (ICAC) title. He arrived in the Capital Region five years later to start the first gridiron squad at the University since 1924.

After three seasons at the club level, the program was upgraded to varsity status in 1973, and finished with a 7-2 record. One year later, the Great Danes completed the school's only undefeated season with a 9-0 mark.

Ford's 1977 team earned a NCAA Division III playoff berth. After a season-opening loss, the Great Danes rebounded with nine consecutive victories. UAlbany defeated Hampden-Sydney in a thrilling 51-45 contest to begin the postseason before losing to eventual national champion Widener in the semifinals.

In 1978, Coach Ford's mystique grew before a national audience on ABC television. His last-minute addition of a field goal kicker direct from the soccer team paid off in a victory over third-ranked Ithaca. Dario Arango kicked a 45-yard field goal in the last two minutes to provide a 9-6 victory.

In 1985, the Great Danes rallied from a three-touchdown deficit for a 33-21 victory over Plymouth State and the Eastern College Athletic Conference (ECAC) North championship. The '85 team, which produced one of the greatest comebacks in Ford's coaching career, boasted offensive and defensive units



which were nationally ranked, and supported by five Pizza Hut and one Associated Press All-America players.


UAlbany's football program is also known for the high standards required of its coaching staff. Ford's "coaching factory" has allowed many of his assistants to earn their master's degrees while working at the collegiate level. According to a recent review, more than 100 coaches, who have started their careers under Ford's tutelage, are currently employed with 60 different high schools, colleges, and professional teams from around the nation and the world.

A starting quarterback in his senior year at Springfield College in Massachusetts, Ford was given the "Greatest Desire to Improve" Award by the school's athletic department. He received an undergraduate degree in physical education from Springfield in 1959, and later would earn his doctorate from the College in the same discipline. He gained a master's degree from St. Lawrence in educational administration in 1960.

Ford's first coaching opportunity came as an assistant at St. Lawrence in the fall of 1959. He then moved to Albright College in Pennsylvania as an assistant for four seasons, where he coached the secondary and offensive backfield, and was part of a program which produced a 21-game winning streak.

At Albright College, Ford also coached the wrestling and golf teams. He returned to Springfield in 1964 as a secondary coach, and later was named defensive coordinator at his alma mater in 1969.

Beginning in 1977, Ford was UAlbany's director of athletics



for five years. During that time, he managed a program which sponsored 25 varsity sports for men and women.

A 1986 inductee into the Wachusett Regional High School Hall of Fame, Ford is presently active in the National Football Foundation & Hall of Fame, and serves as vice president of the NFFCHF's Capital District Chapter. He was honored by that organization in 2000 with its Service to Football Award.

Ford, 71, has been a member of the American Football Coaches Association's Board of Trustees since 1994, and presently is serving on the AFCA's Division I FCS All-America Team Selection Committee. Ford received the New York State Athletic Administrators Distinguished Service Award in 2005.

In June of 2007, Ford was presented by the UAlbany Alumni Association with its Citizen of the University Award which recognizes outstanding contributions to the University by a nonalumnus or alumna through leadership, service or a special gift.

Ford and his wife, Donna, reside in the Capital Region. He has a daughter, Sherri Lee, son-in-law, Kevin, and two grand-children, Aiden and Kyra.

BOB FORD RECORD

Overall Record: 234-165-1 (40 years) **UAlbany Record:** 225-143-0 (36 years)

EDUCATION

Wachusett Regional High School, Holden, Mass. Springfield College, B.S. in physical education, 1959 St. Lawrence University, M.S. in educational administration, 1960

Springfield College, Pe. D. in physical education, 1970


ATHLETIC

Wachusett Regional H.S.: Football, Basketball, Baseball Springfield: Football

COACHING

| 1959 | St. Lawrence University |
|------|-------------------------|
| 1960 | Albright College |
| 1961 | Albright College |
| 1962 | Albright College |
| 1963 | Albright College |
| | |

Runnings Backs, Secondary Secondary, Offensive Backs Secondary, Offensive Backs Secondary, Offensive Backs Secondary, Offensive Backs





| 1964 | Springfield College | Secondary |
|-------|------------------------------|-----------------------|
| 1965 | St. Lawrence University | Head Coach (4-4) |
| 1966 | St. Lawrence University | Head Coach (2-6) |
| 1967 | St. Lawrence University | Head Coach (1-6-1) |
| 1968 | St. Lawrence University | Head Coach (2-6) |
| 1969 | Springfield College | Defensive Coordinator |
| 1970* | University at Albany | Head Coach (2-4) |
| 1971* | University at Albany | Head Coach (4-4) |
| 1972* | University at Albany | Head Coach (6-1-1) |
| 1973 | University at Albany | Head Coach (7-2) |
| 1974 | University at Albany | Head Coach (9-0) |
| 1975 | University at Albany | Head Coach (7-2) |
| 1976 | University at Albany | Head Coach (4-5) |
| 1977 | University at Albany | Head Coach (9-2) |
| 1978 | University at Albany | Head Coach (7-3) |
| 1979 | University at Albany | Head Coach (6-3) |
| 1980 | University at Albany | Head Coach (5-5) |
| 1981 | University at Albany | Head Coach (7-3) |
| 1982 | University at Albany | Head Coach (6-3) |
| 1983 | University at Albany | Head Coach (3-7) |
| 1984 | University at Albany | Head Coach (5-5) |
| 1985 | University at Albany | Head Coach (9-2) |
| 1986 | University at Albany | Head Coach (4-6) |
| 1987 | University at Albany | Head Coach (5-5) |
| 1988 | University at Albany | Head Coach (5-5) |
| 1989 | University at Albany | Head Coach (5-4) |
| 1990 | University at Albany | Head Coach (3-7) |
| 1991 | University at Albany | Head Coach (5-5) |
| 1992 | University at Albany | Head Coach (6-4) |
| 1993 | University at Albany | Head Coach (6-4) |
| 1994 | University at Albany | Head Coach (4-6) |
| 1995 | University at Albany | Head Coach (3-7) |
| 1996 | University at Albany | Head Coach (7-3) |
| 1997 | University at Albany | Head Coach (11-1) |
| 1007 | (Eastern Football Conference | |
| 1998 | University at Albany | Head Coach (10-1) |
| | (Eastern Football Conference | |
| 1999 | University at Albany | Head Coach (7-2) |
| 2000 | University at Albany | Head Coach (5-6) |
| 2001 | University at Albany | Head Coach (7-3) |
| 2002 | University at Albany | Head Coach (8-4) |
| LOOL | (Northeast Conference Cham | |
| 2003 | University at Albany | Head Coach (7-4) |
| 2000 | (Northeast Conference Co-Ch | |
| 2004 | University at Albany | Head Coach (4-7) |
| 2005 | University at Albany | Head Coach (5-6) |
| 2005 | University at Albany | Head Coach (7-4) |
| 2000 | University at Albany | Head Coach (8-4) |
| 2007 | (Northeast Conference Cham) | |
| 2008 | University at Albany | Head Coach (9-3) |
| 2000 | (Northeast Conference Cham) | |
| | (Normeast Comercine Orland | |
| | | |

UAlbany Coaching Staff

MIKE SIMPSON **DEFENSIVE COORDINATOR**



Mike Simpson is in his 24th season as defensive coordinator with the UAlbany football program. Simpson, who also works with the inside linebackers, has nearly three decades of experience as a defensive coach. The Great Danes have won or shared four Northeast Conference

championships (2002, 2003, 2007 & 2008) and captured two Eastern Football Conference titles (1997, 1998) during his tenure.

Defensively, UAlbany ranked first in rushing yards (119.1 ypg) and points allowed (18.2 ppg) among the NEC leaders last year. The Great Danes capped their second consecutive conference championship season with a 28-0 shutout of Jacksonville in the Gridiron Classic. Defensive tackle Tom Pandolf earned honorable mention All-America recognition.

The Great Danes were 17th among NCAA Division I FCS programs in points allowed, 27th in total yards and 29th in rushing defense during the 2007 campaign. UAlbany held NEC opponents to 12.0 points and 87.8 rushing yards en route to winning the conference title. Eight defenders made the allconference first and second teams.

In 2006, UAlbany put together its best defensive campaign since moving to the Division I FCS level. The Great Danes ranked among the top-five nationally in three categories, including points allowed (13.0 ppg), rushing defense (90.2 ypg) and total net yards (240.8 pg). UAlbany recorded back-to-back shutouts for the first time since 1998, and held Wagner to 21 passing yards, the lowest figure by a FCS opponent. The Great Danes also established FCS records for sacks (10) and net rushing yards (minus-51) in a 16-6 victory over Robert Morris.

UAlbany was ranked among the NCAA national leaders in rushing defense (11th), scoring defense (11th) and total defense (15th) in 2005. Linebackers Mike Grever, Josh Bazan and Colin Disch have earned Football Championship Subdivision (formerly I-AA) All-America recognition under his tutelage.

Simpson was one of 25 coaches who participated in the 2006 NCAA Expert Coaches Academy, which addressed the critical shortage of ethnic minorities in head coaching positions in the sport of college football, primarily at the Division I level. The Academy's mission is to assist coaches with career advancement, networking and exposure opportunities.

Prior to his present appointment, Simpson was an assistant defensive line coach at both Columbia University and Williams College, served as a graduate assistant at Norwich University, and had a two-year internship with the National Football League's

FORD FACT: More than 100 of Bob Ford's assistant coaches are currently working in the professional, college and high school ranks. Dave Campo, a UAlbany assistant in 1973, is the secondary coach of the National Football League's Dallas Cowboys. Tony Wise, a former NFL assistant, is on the University of Pittsburgh staff as offensive line coach. College head coaches include Dave Clawson (Bowling Green), Kevin Morris (Massachusetts), Al Bagnoli (Pennsylvania), Dave Cohen (Hofstra), Pete Lembo (Elon), Kevin Callahan (Monmouth), Walt Hameline (Wagner), Chuck Priore (Stony Brook), Pete Rossomando (New Haven), John Audino (Union) and Joe King (Rensselaer). Former UAlbany players Ryan Roeder (Rhode Island) and Ray Priore (Pennsylvania) are members of Football Championship Subdivision (FCS) coaching staffs. Dallas Cowboys. He also interned with the New York Giants in the summer of 2003 and Miami Dolphins in 2002.

Simpson, 54, graduated from East Stroudsburg (Pa.) University in 1978, and as a player helped lead that program to two Pennsylvania State Athletic Conference championships and a 25-game winning streak. As a defensive end, he led the team in quarterback sacks as a senior.

An All-New York City player at Midwood High School in the mid-1970s, Simpson has a master's degree in educational administration.



RYAN McCARTHY OFFENSIVE COORDINATOR

Ryan McCarthy is in his eighth year with the UAlbany football program. He was promoted to the position of offensive coordinator in the spring of 2008.

McCarthy also tutors the quarterbacks for the fifth consecutive season. In 2008, Vinny Esposito put together the second-

best season marks in passing yards and total offense in the program's history. UAlbany's offense led the Northeast Conference in total yards (363.2 ypg). Tailback David McCarty finished second in the nation in rushing among the Division I FCS leaders.

McCarthy worked with the program's wide receivers for two seasons from 2003-04 and the offensive line in the 2002 campaign. His recruiting area includes New Jersey, Maine, New Hampshire, Vermont and Georgia.

McCarthy, 31, was the quarterbacks coach at Siena College prior to arriving on the UAlbany campus. He recruited a fourstate region, including New York and Massachusetts.

An honorable mention All-New Jersey Athletic Conference (NJAC) quarterback at SUNY-Cortland, McCarthy passed for 2,266 yards and 13 touchdowns as a senior and established a school record with 223 completions. He received the ECAC Division III offensive player of the week award.

McCarthy, who hails from Wilder, Vt., earned a B.S. in physical education from Cortland. He received a master's from UAlbany in the spring of 2004. McCarthy was an all-state high school athlete in football, basketball and baseball. He volunteered at the 2009 Lauren's First and Goal Camp, a one-day clinic that raises funds for pediatric brain tumor research.



MIKE MORITA OFFENSIVE LINE

Mike Morita is in his fourth season on the UAlbany staff. He is in his second year as offensive line coach after working with the tight ends and tackles the previous two seasons.

Prior to coming to the UAlbany, Morita was the offensive coordinator and offen-

sive line coach at Shaw University in Raleigh, N.C., a program that won the 2004 Central Intercollegiate Athletic Association (CIAA) championship and the Pioneer Bowl with a 10-2 record.

From 2000-03, Morita worked with the tight ends at Bucknell University. He also instructed the offensive line and running backs, plus coordinated video breakdown and computer analysis of opponents. During that period, he coached an All-Patriot League tight end and recruited current Detroit Lion Sean Conover. His recruiting coverage included New England, Central New York and Western Pennsylvania.

Morita, 34, was an offensive line coach at Santa Barbara City College in 2003. His first coaching position came at Eagle (Idaho) High School as varsity running backs assistant.

Morita was a two-year letterman as a running back at Idaho State University, where he received a B.S. in elementary education in 1998. He was the recipient of the outstanding student achievement award from the School of Education. Additionally, Morita played center on the offensive line at the College of Marin in California for two years.

A native of Mill Valley, Calif., Morita earned his master's of science in education with emphasis as a instructional specialist from Bucknell in July 2004. He and his wife, Ashley, and daughter, Madison, reside in the Capital Region.



ERIC EVANS WIDE RECEIVERS

Eric Evans is in his second year as a member of UAlbany's football staff. He coaches the wide receivers and is responsible for recruiting in Chicago, Central and Southern Ohio, and New York.

Evans comes to the UAlbany program from Northwestern University where he

was a graduate assistant for two years. He assisted with the quarterbacks, wide receivers and tight ends and helped build the Big Ten Conference's top passing offense at 307.9 yards per game. Evans, 28, also coordinated the scout defense and special teams and handled offensive quality control.

Previous to Northwestern, Evans was a graduate assistant coach at the University of Dayton from 2004-05. He coached the tight ends and tackles and helped develop the program's first All-America tight end since 1999. In addition, Evans was responsible for the punt return and field goal units on special teams and recruited in Illinois, Wisconsin and northern states.

As an undergraduate at DePauw University in Indiana, Evans spent four years as a student assistant. He was involved in game preparation and gained experience coaching tight ends, wide receivers and quarterbacks. He was the 2003 recipient of the Kenneth Brooks Holland Memorial Award.

Evans received his B.A. in kinesiology with a minor in history. A native of St. Charles, III., he earned a master's degree in exercise science from Dayton in 2006 and has completed some coursework on another master's in liberal studies. Evans and his wife, Rebecca, reside in Latham, N.Y.



SAMSON BROWN TIGHT ENDS

Samson Brown is in his third season with the UAlbany program. He will move to offense as the tight ends coach after working for two years with the outside linebackers. Brown, who was an intern coach with the NFL's Green Bay Packers in the summer of 2009, recruits in the

areas of Southern New Jersey, Maryland, Washington, D.C. and Long Island.

Brown previously coached the tight ends and assisted with special teams at Hofstra University. He served as an intern coach for two years at Rensselaer Polytechnic Institute and one season at Siena College. At Rensselaer, Brown worked with the defensive backs, wide receivers, and special teams. He also interned with the New York Giants' scouting department.

Brown was a four-time All-Northeast Conference free safety at UAlbany. He totaled 52 tackles, 10 pass break-ups and two interceptions in leading the Great Danes to the 2002 conference championship. Brown, who was named to the All-NEC first team on three occasions, finished his career ranked among the school's all-time tackles leaders with 240. He was named to the *Football Gazette* mid-major All-America squad.

Brown, 29, earned a B.A. in information science and policy from UAlbany in 2003. He has also worked as a professional recruiter for Aerotek Architecture and Engineering in New York. Brown and his wife, Martina, were married last summer.



DREW CHRIST DEFENSIVE BACKS

Drew Christ is in his fourth season as UAlbany's defensive backs coach. He previously was a member of Bob Ford's coaching staff earlier this decade as a graduate assistant, when he worked with the outside linebackers.

Christ's secondary helped the Great

Danes rank first in scoring defense last year. Free safety Dave Casale earned All-ECAC and all-conference honors. Christ recruits in Western Pennsylvania, Northern Ohio and Buffalo.

Christ, 34, previously served as the University of Rochester's defensive coordinator. He spent the prior three years as secondary coach under Al Bagnoli at the University of Pennsylvania. The Quakers won Ivy League championships in 2002 and 2003 during his stay with the program.

In 1998, Christ began his coaching career at Swarthmore College in Pennsylvania, where he handled the defensive backs and placekickers for three seasons and recruited Ohio, Pennsylvania and New Jersey.

A native of Bay Village, Ohio, Christ was an all-conference and honorable mention all-state scholastic defensive player. He went on to star at the University of Chicago, where he was a three-time All-University Athletic Association defensive back and kicker. He was voted special teams MVP for four consecutive years and received the overall most valuable player award as a senior. Christ played in the Professional Indoor Football League with the Madison Maddawgs. He is married to the former Sarah Zaborowski, who was awarded the UAlbany field hockey program's most valuable player award in 2001.



DON MION SECONDARY ASSISTANT

Don Mion, who joined the UAlbany football staff in spring of 1997, is in his 13th season as a defensive coach. He will assist with the secondary, especially the cornerbacks, for the fourth consecutive season. Mion had been a high school head coach for 11 years in the Capital Region.

Mion previously served as UAlbany's defensive line coach over an eight-year period. The unit accounted for 22 sacks and 66 tackles for a loss in 2003. The Great Danes were also ranked eighth nationally in rushing defense at 104.5 yards per game.

Mion, 56, guided Shaker High School in Latham, New York, to four Section II playoff appearances, including the 1986 and 1990 seasons when each club posted a 7-2 record. Prior to being installed as head coach, Mion was an assistant at Shaker for six years. In addition, he was a UAlbany graduate assistant in the mid-1970s and an assistant coach at both Syracuse and Mohonasen high schools.

Mion received his B.A. in social studies with a minor in education from UAlbany in 1975, and went on to earn his master's degree in the same discipline. A two-sport athlete in football and wrestling, Mion was inducted into the University's Athletic Hall of Fame in the fall of 2001. He is among the school's alltime tackles leaders with 271. Mion, a graduate of Colonie Central High School in New York, was a scholastic head wrestling coach at Shaker and Syracuse. He and his wife, Sharon, have three daughters, Katie, Sara and Emily.



BILL BANAGAN DEFENSIVE LINE & RECRUITING COORDINATOR

Bill Banagan returned to the UAlbany football staff in 2006 after coaching on the high school level. His work with the defensive line keyed a unit that ranked nationally among Division I FCS teams. Two members of last year's defensive front

earned All-Northeast Conference recognition.

Banagan previously worked with UAlbany's tight ends from 1999-2002. In his last season, the Great Danes captured the Northeast Conference and ECAC championships.

Coach Banagan also serves as the UAlbany football program's recruiting coordinator, where he will administrates areas of recruitment and work with NCAA compliance and clearinghouse details. Banagan, who has coached several all-conference performers, including mid-major All-America defensive end Andre Coleman, recruits in both Central New York and Northern New Jersey.

Banagan, 48, coached for nine years at Bishop Maginn High in Albany, N.Y., prior to his first stint on Bob Ford's staff. He tutored the offensive line, receivers and tight ends, and served as the program's offensive coordinator in 1998. Banagan later served as Shaker High's offensive coordinator in 2003.

A Capital Region native, Banagan lettered twice for the Great Danes in 1982 and 1983. He earned his undergraduate degree in economics with a minor in business administration.

In addition, Banagan was an all-league tight end for five seasons with the Albany Metro Mallers, a semi-professional team. He earned All-Big Ten League recognition as a scholastic defensive back. He and his wife, Kathy, have three children, Kyle, Liam and Kara.



AKEEM CEDENO OUTSIDE LINEBACKERS

Akeem Cedeno is in his first year as outside linebackers coach. Cedeno was previously an assistant for the last two seasons at Amherst College, a Division III program in Massachusetts.

Cedeno coached the outside linebackers and served as assistant director

of football operations at Amherst. He also assisted with the defensive line and special teams, including the kickoff and punt return units and the field goal and point-after attempt squads. He was responsible for weekly defensive video editing and game breakdowns and worked on scouting reports. His recruiting territory covered California, Colorado, Maine, Vermont and the Southeast. In addition, he was the Lord Jeffs' assistant wrestling coach.

In 2008, Amherst finished with a 5-3 record and placed third in the NESCAC standings. The Lord Jeffs produced a conference-high four defensive players on the All-NESCAC first team, including outside linebackers Guy Matisis and Jake Spadafora. The defense ranked third nationally in rushing yards allowed (60.9 ypg) and 12th in total yards (260.4 ypg).

A native of Lauderhill, Fla., Cedeno was a three-year starter on the defensive line at Division III Norwich University, where he earned a B.S. in criminal justice in 2007. As a captain and defensive tackle, Cedeno was voted to the Empire 8 all-conference second team. Cedeno is currently pursuing a master's degree in business administration at the University of Massachusetts.



JAMIE CASULLO RUNNING BACKS

Jamie Casullo joined Bob Ford's coaching staff as running backs coach in July 2008. He comes to the program from Syracuse University where he served as offensive graduate assistant for two years. Casullo assisted with Syracuse's offensive drills and was in charge of the defense

and special teams scout teams. He had additional duties with developing play books, scouting reports and video coordination.

From 2004-06, Casullo was an assistant to the defensive backs coach at Brown University. The Bears won the 2005 lvy League championship during his tenure. Casullo worked primarily with the free safeties and had recruiting responsibilities in the states of New York, Florida, North Carolina, South Carolina and Alabama.

Prior to his arrival at Brown, Casullo was the wide receivers coach and assisted the special teams coordinator at Union College. He also worked at Buffalo State with the receivers and kick returners from 2002-03.

Casullo was a four-year starting wide receiver at Buffalo State and served as team captain as a senior. The Bengals reached the NCAA Division III playoffs twice and won the 2002 ECAC Northwest championship.

Casullo, 29, earned a B.S. from Buffalo State. He was an All-Central New York selection in football and baseball at Cicero-North Syracuse High School. Casullo's father, Bob, is currently Syracuse University's assistant head coach.



JUAN TORRES OPERATIONS DIRECTOR

Juan Torres was hired as director of football operations in March 2008. He previously worked with the UAlbany program in video operations from 2001-06. Torres handles administrative duties, travel and serves as video coordinator.

Torres, who had been employed by the

Starbucks Corporation, earned a B.A. in Spanish with a minor in mathematics from UAlbany in 2006. He studied abroad with the International Institute in Madrid, Spain as a senior. Torres attended Brentwood High School on Long Island and was a four-year member of the football squad as a wide receiver and defensive back.



TONY TULLOCK ASSISTANT ATHLETIC DIRECTOR

Tony Tullock is in his tenth year as assistant athletic director for athletic performance. He supervises UAlbany's 19-sport intercollegiate athletics program.

Tullock was previously assistant strength and conditioning coach at Colgate University for two years. He designed and

administered strength programs for men's and women's ice hockey, soccer, field hockey, lacrosse and softball, and was active with the football and basketball programs. Tullock also handled daily operations of the University Fitness Center, created off-season workouts for athletes, and used video analysis to correct weightlifting techniques.

Tullock, a certified strength and conditioning specialist, was a graduate assistant at the University of Massachusetts for two years. He received a master's degree in exercise science and physiology from UMass, and earned a B.A. in psychology from Boston College, where he was a student assistant. Tullock and his wife, Sue, have two children.



BLAKE CUNDIFF STRENGTH & CONDITIONING

Blake Cundiff is in his second year as UAlbany's strength and conditioning coach, with specific responsibilities in the sports of football and basketball. He has worked on the college and professional levels for nearly two decades.

Cundiff, who was recently the executive sports performance director at Velocity Sports Performance in Texas, served as associate director of strength and conditioning at the University of Minnesota from 2005-07. He implemented and maintained the Big Ten Conference school's individual and team strength and flexibility programs and coordinated speed training and conditioning in the off-season.

From 1997-2000, Cundiff was assistant strength and conditioning coach for the National Football League's Dallas Cowboys. Dallas advanced to the NFL playoffs twice during his tenure. Cundiff worked at the University of North Texas from 1993-97 as assistant strength coach. He also had a two-year stint with Grapevine Mustang Football as head strength coach.

Cundiff earned a B.S. in kinesiology with emphasis in exercise physiology and injury rehabilitation from North Texas in 1995. He also received as associate's degree in business management from Mountain View College. Cundiff is a member of the National Strength and Conditioning Association.

UNIVERSITY AT ALBANY SPORTS MEDICINE -- Capital Region Orthopaedic Associates works with the University at Albany athletic training staff to provide the more than 440 varsity athletes with full-service health and medical care. Dr. Max Alley, Dr. Shankar Das, Dr. James Schneider, Dr. Rick Alfred and Dr. Jim Striker represent a group of orthopedic doctors who contribute heavily to the surgical and rehabilitative end of the the school's sports medicine program. Dr. Tony Marinello, who specializes in family practice, serves as the school's team physician.





Dr. Max Alley



Dr. Tony Marinello



Dr. Jim Striker



Dr. Shankar Das



Dr. James Schneider

UAlbany Athletic Staff



RICK COE DEPUTY ATHLETIC DIRECTOR

Rick Coe begins his fifth year as UAlbany's deputy director of athletics. He previously served as associate director of athletics since 2002.

Coe, who has also served in the role of University liaison with regard to New York Giants training camp, manages athletic

business operations. He also has administrative oversight for various sports programs and has been a key planner in the master plan for the athletic and recreational complex and the turf fields project. John Fallon Field (lacrosse) and Alumni Turf Field (field hockey) have been built under his direction along with the renovation of SECFU Arena's basketball and indoor track surfaces.

Anative of New Cumberland, W.Va., Coe was an independent consultant in the financial planning and insurance industry prior to joining the UAlbany staff. He administered all business and fiscal affairs and served as chief financial officer for American University's department of athletics from 1989-2000. He was also a member of the NCAA self-study steering committee.

Coe received his M.S. in physical education with emphasis in athletic administration from Western Illinois University in 1984. He has a B.S. in business administration with an accounting specialization from West Liberty State College in West Virginia. Coe and his wife, Mary, have three children, Lindsay, Rachael and Michael.



CHARLIE VOELKER ASSOCIATE ATHLETIC DIRECTOR

Charlie Voelker is in his fifth year as associate director of athletics for external affairs. He came to the UAlbany athletic department in the summer of 2003. He directs the department's marketing and corporate sales division, plus oversees ticket operations and specific sports.

Voelker previously worked for two minor league baseball organizations. He served as director of player personnel for the Berkshire Black Bears, and was vice president and general manager of the Albany-Colonie Diamond Dogs. He was named Northern League General Manager of the Year twice.

A native of Garden City, N.Y., Voelker was a radio color commentator and play-by-play announcer for UAlbany football and basketball broadcasts from 1996-2002. He also worked in the Capital Region as an account executive and commerical producer for Time Warner Cable.

Voelker received his B.A. in rhetoric and communication from the University at Albany in 1987. He has completed the marketing and sales segment of the MBA program at The Sage Colleges. Voelker and his wife, Kim, reside in Delmar. He has one son, Andrew.

Paw Prints: University at Albany Vice President and Director of Athletics Lee McElroy played his college football at UCLA for the legendary Tommy Prothro. McElroy earned three varsity letters as a linebacker from 1967-69. One of his teammates was 1967 Heisman Trophy winner Gary Beban. In 2006-07, McElroy served as president of the National Association of Collegiate Directors of Athletics (NACDA).



JAN BROWN ASSOCIATE ATHLETIC DIRECTOR

Jan Brown serves as associate athletics director of student-life enrichment. Brown, who joined the University at Albany staff in the spring of 2005, oversees academic support, enrichment, sports medicine, compliance and campus affairs. She also serves as the athletic department's senior

women's administrator.

Brown served as the NCAA's Director of Division II and Governance Liaison to the Executive Committee and as Assistant Chief of Staff for Division II for nearly six years prior to her present appointment. In that position, she provided counsel, advice and leadership to the main governing entities of Division II intercollegiate athletics, the NCAA President and other NCAA staff regarding current Division II issues and policies.

From 1994-99, Brown worked for the NCAA as an enforcement representative. She investigated allegations of violations of NCAA legislation committed by member institutions and presented findings to the NCAA Committee on Infractions.

Brown received both a B.A. in economics and a M.A. in urban and enviromental policy from Tufts University in Massachusetts, where she competed in both track and field and soccer. She went on to earn a Juris Doctorate degree from the College of William & Mary's Marshall-Wythe School of Law in 1992.



CARL ANDERSON ASSISTANT ATHLETIC DIRECTOR

Carl Anderson has served as assistant athletics director for student-life enrichment since December 2005. Anderson, who monitors the academic advising and life skills programs for UAlbany's 440 studentathletes, previously worked for more than six years at New York University.

In that period, Anderson served as academic affairs advisor and compliance coordinator for athletics. He was responsible for the eligibility certification and academic progress of nearly 300 student-athletes. From 1997-99, Anderson worked at St. Bonaventure University as the academic coordinator for studentathletes in 14 sports.

Anderson received his B.S. in physical education from Slippery Rock University and a M.S. in athletic administration from Florida State University. He worked extensively as a both a graduate assistant and intern in the school's student-athlete academic support department. A native of Pittsburgh, Pa., Anderson and his wife, Jennifer, have two children.



JENNIFER SVATIK DIRECTOR, SUPPORT SERVICES

Jennifer Svatik is in her fifth year as UAlbany's director of student-athlete support services. She works with academic advising as well as the school's Student-Athlete Advisory Committee (SAAC).

Svatik previously served as an intern in the University of Hartford's athletic depart-

ment. She had duties with the director of ticket operations and director of event management. From 2003-04, Svatik worked with the University of Virginia's CHAMPS/Life-Skills Program. A native of Stratford, Conn., Svatik graduated magna cum laude with a B.A. in psychology from Springfield College and has a master's degree in sport and exercise psychology from Virginia.



TERESA HARRISON FACULTY REPRESENTATIVE

Teresa Harrison, the Chair of the University at Albany's Department of Communication, is in her third year as the school's NCAA Faculty Representative. In her role, she represents the academic interests of the UAlbany faculty and the school's student-athletes. Dr. Harrison is

also serving a three-year term as the Chair of UAlbany's Intercollegiate Athletics Advisory Board (IAAB).

As a professor, Harrison has research and teaching interests that focus on applications of new technologies in community development and issues related to communication and democracy. She was installed as the communication department's chair in September 2001.

Harrison is the managing editor of the *Electronic Journal of Communication*, co-editor of the *State University of New York Press Series on Computer-Mediated Communication in Work, Education, and Society*, and serves on the editorial boards of *New Media and Society*, the *Journal of Computer-Mediated Communication, and Communication Quarterly.* She is also Chair of the Communication and Technology Division of the International Communication.

Dr. Harrison received her Ph.D. and M.A. in communication from Bowling Green State University. She earned a B.S. in political science from Northern Arizona University.



CARA WHITE ASSISTANT ATHLETIC DIRECTOR

Cara White is in her fifth year as assistant athletics director for faclities, scheduling and game management. She manages UAlbany's athletic facilities, including SEFCU Arena, University Field and John Fallon Field, plus handles game-day and event operations. A native of Beamsville,

Ontario, White earned four varsity letters as a member of the UAlbany basketball program from 1998-2002. White and her husband, Josh, and son, Braden, live in the Capital Region.



JAY GEIGER HEAD ATHLETIC TRAINER

Jay Geiger was named head athletic trainer in October 2006. He is responsible for all aspects of the sports medicine program, including preventive training, injury rehabilitation and nutrition counseling. He has a staff of four full-time assistants. Previous to his present appointment,

Geiger served as assistant athletics director and head athletic trainer at the College of Saint Rose since 1996. He began his career as an intern on the athletics training staff at Siena College. In 1994, he went to Saint Rose as a graduate assistant.

A certified athletics trainer according to the NATABOC requirements, Geiger is a member of the National Athletics Trainers Association (NATA) and is a certified sports psychologist in accordance with the American Coaches Effectiveness Program. He has also worked as the head trainer for arenafootball2's Albany Conquest and assistant trainer/equipment manager for the AFL's Albany Firebirds.

Geiger earned his bachelor's degree in sports medicine from Colby-Sawyer College in the spring of 1994 before completing his master's in educational psychology at Saint Rose.



KEVIN GALUSKI ASSISTANT ATHLETIC DIRECTOR

Kevin Galuski was elevated to assistant athletics director for equipment and operations in July 2005.

Galuski came to the University as head equipment manager in August 2000. He took on additional duties the following year as New York Giants Training Camp

liaison. He manages all operational aspects of the NFL summer training camp.

Galuski was previously the head equipment manager with the Arena Football League's Carolina Cobras for one year. He also worked with the AFL's Albany Firebirds from 1995-99. In his duties with both organizations, Galuski handled the supervision and maintenance of equipment and athletic gear along with game-day responsibilities.

Galuski received a B.S. in sports management from Colby-Sawyer College in New Hampshire. He and his wife, Shannon, reside in the Capital Region.



BRIAN DEPASQUALE ASSISTANT ATHLETIC DIRECTOR

Brian DePasquale was appointed as UAlbany's assistant athletics director for media relations in 1994. He is responsible for the publicity and promotion of the school's 19 varsity sports, producing a television and radio package for football and basketball, managing the develop-

ment of the athletic web site, and publicizing New York Giants football training camp.

DePasquale previously served as assistant sports information director at Colgate University (1988-94), sports information director at Drexel University (1985-88), and information director for the East Coast Conference (1983-85).

DePasquale has worked at numerous United States Golf Association (USGA) championships, including the U.S. Open from 1993-2009. He also served as a press officer at the 1992 XVI Winter Olympic Games in Albertville, France. He received a B.A. in journalism and a master's degree in athletic administration from The Ohio State University.



NINA MARINELLO ATHLETICS NUTRITIONIST

Nina Marinello is in her second year as coordinator of nutrition education. She is responsible for working with studentathletes and coaches on nutritional aspects of training and competition and providing dietary education with regard to performance and rehabilitation.

Since 2004, Marinello has been an assistant professor in the department of nutrition science at Russell Sage College. She currently writes a bi-weekly column for the *Albany Times Union* as the "The Healthy Professor." Marinello has also served as an adjunct professor in the department of biomedical sciences at SUNY School of Public Health.

As an administrator, Marinello has worked with the New York State Department of Health since 2001. Marinello recently was an invited speaker on the subject of "DNA and the Dietitian" at the 2007 Nutritional Concerns Conference. Marinello received her Ph.D. in molecular biology from the University at Buffalo in 1983. She also has a master's in natural sciences and two undergraduate degrees in nutrition and biology.

Season Preview

UAlbany put together its most celebrated campaign at the NCAA Division I FCS level last year by winning its second consecutive Northeast Conference title and becoming the first NEC program to be crowned Gridiron Classic champions.

The seasons change, but the goals remain the same. "I thoroughly believe in this bunch," offers UAlbany coach **Bob Ford**, who is first among active FCS head coaches with 234 career victories. "We have solid senior leadership and a good work ethic. They have put to bed the 2008 season and want to get on with 2009."

Ford has 45 letterwinners, including 14 starters, returning from a squad that finished with a 9-3 record, the top win total in the program's FCS history.

"The cupboard is not empty," Ford says. "We have a decent nucleus on both sides of the football. There is better balance between the offense and defense."

The Great Danes, who became just the second conference program to go undefeated in back-to-back seasons against league opponents, open with former national champions Georgia Southern and Massachusetts and last year's NCAA playoff participant Maine in preparation for the NEC schedule.

OFFENSE: All-America tailback **David McCarty** leads an offense that averaged more than 26 points and 363 yards per game. McCarty, a preseason candidate for the Walter Payton Award, rushed for a school-record 1,852 yards and 13 touchdowns. McCarty set another standard with eleven 100-yard efforts, including 271 on the ground in the Gridiron Classic win against Jacksonville. He was second among the FCS rushing leaders (154.3 ypg).

"He has great balance, good vision, the unique ability to stay on his feet, and the great attribute of holding on to the football," Ford offers. "Besides his great work ethic, he is an unselfish kid and that is hard to do at that position."

Justin Gannon, a second-team All-NEC kick returner who works behind McCarty, may see his role increase. The speedy tailback accounted for 973 all-purpose yards as a junior.

Senior quarterback **Vinny Esposito** continued to improve in his second season as a starter. He passed for 1,934 yards, the second-best figure in program history, and 13 touchdowns, plus upped his accuracy to a 60.3 completion percentage. "His ability can't be measured on a film," explains Ford about a quarterback who ran for 10 touchdowns. "He makes as many plays with his feet as with his arm. Although not fast, he has a good feel for the game."

The Great Danes will have to reconfigure their offensive line following the graduation of one All-American and two all-league standouts. **Kevin Richards** (6-2, 270) made his second straight appearance on the All-NEC team. He anchored a line that blocked for a nationally-ranked rushing attack.

Guards Andrew Stevens (6-4, 275) and Andy Sparano (5-11, 270) have starting experience. Sparano has also seen time at center and as a blocking tight end. Help is on the way in the form of guards Matt Faughnan (6-3, 275) and Kyle O'Keefe (6-3, 275) and tackles Keith Peifer (6-4, 280) and Jordan Migliore (6-6, 295).

UAlbany's **Tim Bush** returns after being granted an extra year of eligibility by the NCAA. The first-team allconference receiver caught 67 passes, a school record, for 794 yards and five touchdowns. **Jason Poore**, a 6'6" wideout, grabbed 15 passes for 146 yards and one TD. **Chris Kenneally** and **Justin Petersen** were reliable as H-backs, as the pair combined for 16 receptions. **Paul Booker** represents the future at the tight end position.

DEFENSE: In 2008, the Great Danes led the conference in scoring defense and rushing yards allowed. The unit was dominant in the stretch run, as evidenced in the shutout of Pioneer Football League champion Jacksonville.

Justin Brancaccio, a first-team All-NEC inside linebacker, is one reason why UAlbany allowed 14.9 points per game in conference play. He led the team with 91 tackles. Chris Simpson, who moved back inside last year, made 38 tackles and solidified his spot with a great spring.

"Justin has pretty good instincts, plays the run well and is tough physically," Ford says. "He has that mean streak to go with being mentally tough."

The Great Danes appear to be loaded at outside linebacker. **Dave Nicomini** (6-3, 230) missed all of last season with a knee injury after earning first-team all-conference honors the previous year. He has 169 career tackles. Returning starter **Rich Duff** (46 tackles) is always around the ball. **Chris Blais** (31 tackles) has found a home after working in the secondary.

Trevor Anderson (6-2, 285) may be ready to step in for All-America defensive tackle Tom Pandolf. The junior



TB David McCarty is a Walter Payton Award candidate as the top FCS player.

had 37 tackles and 2.5 sacks. "He has every tool when his motor is running," Ford explains. "He has size and explosiveness."

Mike Kelly (6-2, 235) and **Tony Sparano** (5-11, 245) are both sound and productive defensive ends. Kelly came of age with 52 tackles and 5.5 sacks. Sparano had 18 hits despite playing half the season due to injury. He has appeared in 24 career games.

All-NEC second-team selection **Eddie Delaney** (6-6, 235) was impressive as a redshirt freshman. Delaney, who plays with one hand, totaled 37 tackles and was second on the team with six pass deflections. **Marc Wargo** (6-2, 235) looks like a promising end after switching from outside linebacker.

The defensive backfield is led by All-ECAC performer **Dave Casale**, who recorded the most interceptions by a UAlbany defender since 1990 with seven. Casale, a fierce hitter, was second on the team with 74 tackles.

"He is an excellent football player who has far exceeded my expectations," Ford states. "He is a team kid."

Safeties **Emerson Kinsey** and **Jake Ciccarello** made the change from outside linebacker during the spring. "He (Kinsey) has the speed to play the position and could be the fastest on the team," Ford says. **Ross Bertrand** (36 tackles, 4 PBUs) and **Jean Juste** (27 tackles) are proven cornerbacks. **Daniel Avery**, who was all over the field in the spring game, totaled 17 tackles and two interceptions.

KICKING GAME: Sophomore **Herb Glass** was third on the squad in scoring with 51 points, plus handled kickoffs. Iona transfer **Bobby Woods** and freshman **Paul Layton** will try to replace a record-setting punter.

2009 UNIVERSITY AT ALBANY ALPHABETICAL FOOTBALL ROSTER CL. No. NAME Pos. HT. Wτ. HOMETOWN (HIGH SCHOOL) OG R-Fr. 6-5 280 70 Justin Anderson Clifton Park, N.Y. (Shenendehowa) 91 285 Warnersville, N.Y. (Cobleskill-Richmondville) Trevor Anderson** DT Jr. 6-2 WR 6-2 210 38 Garrett Askew** So. Newark, N.J. (Hudson Catholic) 19 Daniel Avery* CB So. 5-9 165 Cooper City, Fla. (Miramar Everglades) 93 250 Ocieka Bakou DT R-Fr. 6-0 Rochester, N.Y. (Pittsford Sutherland) 79 Anthony Bazzoffi OT R-Fr. 6-3 340 Albany, N.Y. (LaSalle Institute) 27 200 Jeff Benway* FS So. 5-11 Queensbury, N.Y. (Queensbury) Stamford, Conn. (Stamford) 18 **Ross Bertrand**** CB 5-11 185 Jr. 82 Matt Berwager ΤE Fr. 6-3 235 Longwood, Fla. (Lake Brantley) 24 202 Chris Blais** OLB Jr. 6-0 Troy, N.Y. (LaSalle Institute) 9 Frank Blasinsky*** QB Sr. 6-0 195 North Royalton, Ohio (Parma Padua Franciscan) 32 230 Paul Booker ΤE R-Fr. 6-4 Guilderland, N.Y. (Guilderland) 42 205 Chris Bouchard OLB R-Fr. 6-2 Troy, N.Y. (Catholic Central) 90 DE 6-4 240 Syracuse, N.Y. (Solvay) Tom Bradley Fr. 230 54 Justin Brancaccio*** ILB Sr. 6-0 Rockaway, N.J. (Morris Knolls) 41 CB Fr. 5-9 185 Mike Browne Buffalo, N.Y. (Canisius) 98 Corey Bundrage DE Fr. 6-3 215 Liverpool, N.Y. (Liverpool) 5-9 1 Tim Bush** WR Sr. 185 Saratoga Springs, N.Y. (Saratoga Springs) 47 Ben Carl FB R-Fr. 6-1 207 Syracuse, N.Y. (Solvay) 31 Dave Casale*** FS Sr. 6-2 220 Troy, N.Y. (Troy) S 200 Jr. 5-11 Suffern, N.Y. (St. Joseph's Montvale) ---Rob Cervini 4 S 5-11 195 Altamonte Springs, Fla. (Winter Springs) Jake Ciccarello* So. 37 5-9 185 Staten Island, N.Y. (Curtis) Kareem Cooper* CB So. 26 Nick Crockett CB R-Fr. 5-10 170 Loganville, Ga. (Grayson) 300 69 OT 6-5 Ashburn, Va. (Stone Bridge) Matt Custer Fr. 235 96 Eddie Delaney** DE So. 6-6 Holtsville, N.Y. (Sachem East) 12 225 Dan Di Lella** QB So. 6-5 Neshanic Station, N.J. (Somerville) 43 **Raymond Dorcely*** OLB So. 6-0 190 Spring Valley, N.Y. (Spring Valley) 50 Rich Duff** OLB Sr. 6-1 210 Saratoga Springs, N.Y. (Saratoga Springs) 49 185 Powell, Ohio (Olentangy Liberty) Allen Eggleston TΒ Fr. 5-8 33 Quendel Ellison TΒ R-Fr. 5-10 195 Auburn, N.Y. (Trinity-Pawling) 7 210 Vinny Esposito** QB Sr. 6-1 Demarest, N.J. (Northern Valley Regional) 14 Randall Exantus CB Fr. 5-8 160 Greenlawn, N.Y. (Elwood-John Glenn) 66 Matt Faughnan* OG Jr. 6-3 275 Binghamton, N.Y. (Chenango Forks) 67 С 6-2 280 Andy Fendler R-Fr. Morris Plains, N.J. (Parsippany Hills) 94 215 Jahi Fields DE 6-3 Hempstead, N.Y. (Hempstead) Fr. 88 Dan Fruscella FS Fr. 5-11 190 Barneveld, N.Y. (Holland Patent Central) 95 Zach Gallo* DT So. 6-0 245 Sayville, N.Y. (Sayville) 5 Justin Gannon*** TB Sr. 5-6 175 Sussex, N.J. (Vernon Township) 60 285 Adam Geleta С Fr. 6-3 Clifton Park, N.Y. (Shenendehowa) 13 ΡK So. 5-11 180 Herb Glass* Miller Place, N.Y. (Miller Place) 64 Vince Gonzales** OT Jr. 6-4 275 Ballston Spa, N.Y. (Ballston Spa) 6-4 240 84 Matt Goss ΤE Fr. Ledgewood, N.J. (Roxbury) 63 ILB Fr. 6-0 220 Altamonte Springs, Fla. (Trinity Prep) Dan Halperin 5-11 194 34 **Duane Harper*** TΒ So. Brooklyn, N.Y. (Samuel J. Tilden) 22 S R-Fr. 190 Staten Island, N.Y. (Brooklyn Technical) Justin Hassan 6-1 Rashad Head CB R-Fr. 5-10 180 Lawrenceville, Ga. (Collins Hill) ---39 Hilian Hector FS R-Fr. 6-0 195 Brooklyn, N.Y. (Samuel J. Tilden) 36 S 180 Pompton Lakes, N.J. (Pequannock Township) Alex Helmer Fr. 6-1 30 Marc Holloway OLB R-Fr. 6-2 190 Rochester, N.Y. (East) 23 170 Nick Hutcherson WR R-Fr. 5-9 Baltimore, Md. (Mount St. Joseph) 2 CB 5-10 190 Jean Juste*** Sr. Hempstead, N.Y. (Uniondale) 83 Johnny Keane ΤE Fr. 6-3 230 Alpharetta, Ga. (Milton) 53 Mike Kelly** DE Jr. 6-2 235 West Long Branch, N.J. (Red Bank Catholic) 25 Chris Kenneally** TE/FB 6-0 235 Harrington Park, N.J. (Northern Valley Regional) Sr. 72 Sean Kenny Ρ R-Fr. 5-11 190 Ghent, N.Y. (Chatham Central) *Letters Won

| No. 86 28 17 15 16 59 87 92 | Name Bryon King Emerson Kinsey*** Ryan Kirchner Paul Layton Buddy Leathley Michael Longo John Lullen* Bennett Marquis | Pos. WR S WR P/PK QB DT WR DE | CL. R-Fr. Sr. R-Fr. Fr. Fr. R-Fr. So. R-Fr. | Нт. 5-10 6-1 6-1 6-1 6-1 6-2 6-2 6-3 | W т. 165 215 180 210 175 260 195 240 | Нометоwn (Нідн School) Logan Township, N.J. (Kingsway Regional) Syracuse, N.Y. (Henninger) Rumson, N.J. (Rumson-Fair Haven) Ballston Lake, N.Y. (Burnt Hills-Ballston Lake) Manlius, N.Y. (Fayetteville-Manlius) Lawrenceville, Ga. (Central Gwinnett) Wesley Chapel, Fla. (Tampa Gaither) Orchard Park, N.Y. (St. Francis) |
|--|--|---|---|---|---|---|
| 48 | Justinian Mason | S | Fr. | 6-1 | 180 | Mason, Ohio (Cincinnati St. Xavier) |
| 3 | David McCarty*** | TB | Sr. | 6-0 | 215 | Gansevoort, N.Y. (LaSalle Institute) |
| 35 | Dean Mercuris | ILB | R-Fr. | 6-2 | 235 | Staten Island, N.Y. (St. Peter's) |
| 77 | Jordan Migliore | OT | R-Fr. | 6-6 | 295 | Closter, N.J. (Northern Valley Regional) |
| 44 61 | Ben Miseikis Chaz Mitchell* | TB OT | Fr. So. | 5-10 | 185 250 | Amsterdam, N.Y. (Amsterdam) |
| 11 | Jon Morgan | OLB | Su. R-Fr. | 6-3 6-2 | 250 210 | Rochester, N.Y. (East) Copiague, N.Y. (Copiague) |
| 99 | Wil Moushey* | DE | So. | 6-2 6-4 | 235 | Glenshaw, Pa. (Shaler) |
| 21 | Dave Nicomini*** | OLB | Sr. | 6-3 | 230 | Newton, N.J. (Kittatinny Regional) |
| 29 | Chris Ogando | CB | R-Fr. | 5-10 | 170 | Bronx, N.Y. (Mount St. Michael Academy) |
| 55 | Kyle O'Keefe* | OG | So. | 6-3 | 275 | Wappingers Falls, N.Y. (Roy C. Ketcham) |
| 89 | Nate Papso | TE | Fr. | 6-4 | 220 | Binghamton, N.Y. (Binghamton) |
| 71 | Keith Peifer* | OT | So. | 6-4 | 280 | Lewisberry, Pa. (Red Land) |
| 46 | Justin Petersen* | FB | So. | 6-0 | 230 | Palmerton, Pa. (Palmerton Area) |
| 40 | Billy Phillipy | FB | Fr. | 6-2 | 210 | Camp Hill, Pa. (Trinity) |
| 45 | Dave Plungas | ILB | R-Fr. | 6-2 | 230 | Concord Township, Ohio (Mentor Lake Catholic) |
| 85 | Jason Poore** | WR | Jr. | 6-6 | 210 | North Hoosick, N.Y. (Hoosick Falls Central) |
| 65 | Eldred Richards | OG | R-Fr. | 6-3 | 285 | Plainsboro, N.J. (West Windsor-Plainsboro) |
| 75 | Kevin Richards*** | С | Sr. | 6-2 | 270 | Clifton Park, N.Y. (Shenendehowa) |
| 73 | Guy Robichaud | OG | R-Fr. | 6-5 | 290 | Rensselaer, N.Y. (LaSalle Institute) |
| 51 | Chris Simpson*** | ILB | Sr. | 6-0 | 230 | Victor, N.Y. (Victor Central) |
| 10 | Andrew Smith | QB | R-Fr. | 6-2 | 220 | Schenectady, N.Y. (Guilderland) |
| 62 | Andy Sparano** | C/OG | Jr. | 5-11 | 270 | Colleyville, Texas (Grapevine) |
| 97 | Tony Sparano*** | DE | Sr. | 5-11 | 245 | Colleyville, Texas (Grapevine) |
| 78 | Andrew Stevens* | OG | Jr. | 6-4 | 280 | Sarasota, Fla. (Sarasota) |
| 58 | Zach Stocum | DT | Fr. | 6-2 | 240 | Painesville, Ohio (Riverside) |
| 52 | Eddie Tretina | ILB | Fr. | 6-0 | 215 | Cherry Hill, N.J. (Camden Catholic) |
| 6 | Chris Van Zelfden* | ILB | Jr. | 6-0 | 210 | Marietta, Ga. (George Walton) |
| 56 | Marc Wargo* | DE | So. | 6-2 | 235 | East Windsor, N.J. (Hightstown) |
| 80 | Luke Weaver* | WR | So. | 6-4 | 215 | Loudonville, N.Y. (Christian Brothers Academy) |
| 81 57 | Rhakeem Wiggins | WR | Fr. | 5-10 | 175 | Cheektowaga, N.Y. (Cheektowaga) |
| 57 76 | Chris Wilk* Kadeem Williams | ILB OT | So. Fr. | 6-2 6-7 | 230 320 | Philadelphia, Pa. (Archbishop Ryan) Jersey City, N.J. (Hudson Catholic) |
| 76 20 | Tramaine Wilson | TB | Fr. | 6-7 5-10 | 320 180 | Staten Island, N.Y. (Tottenville) |
| 20 68 | Bobby Woods | P | ۲۱. Jr. | 5-10 5-9 | 185 | Savreville, N.J. (Savreville) |
| 8 | Devin Wooten*** | WR | Sr. | 5-9 6-1 | 185 | Saddle Brook, N.J. (Kimball Union Academy) |
| 0 | | | dabint | 01 | 100 | |

*Letters Won

R - Redshirt

UALBANY COACHING STAFF

Head Coach: Bob Ford (Springfield '59) Offensive Coordinator: Ryan McCarthy (Cortland '01) Defensive Coordinator: Mike Simpson (East Stroudsburg '78) Defensive Backs: Drew Christ (Chicago '97) Offensive Line: Mike Morita (Idaho State '98) Wide Receivers: Eric Evans (DePauw '04) Tight Ends: Samson Brown (Albany '03) Defensive Line: Bill Banagan (Albany '83) Cornerbacks: Don Mion (Albany '75) Running Backs: Jamie Casullo (Buffalo State '02) Outside Linebackers: Akeem Cedeno (Norwich '07)

- Captains: Justin Brancaccio Dave Casale Vinny Esposito
- David McCarty Dave Nicomini

UNIVERSITY AT ALBANY 2009 NUMERICAL FOOTBALL ROSTER

| 1 | Tim Bush | WR | |
|----|-------------------|-------|--|
| 2 | Jean Juste | CB | |
| 3 | David McCarty | ТВ | |
| 4 | Jake Ciccarello | S | |
| 5 | Justin Gannon | | |
| 6 | Chris Van Zelfden | ILB | |
| 7 | Vinny Esposito | QB | |
| 8 | Devin Wooten | WR | |
| 9 | Frank Blasinsky | QB | |
| 10 | Andrew Smith | | |
| 11 | Jon Morgan | OLB | |
| 12 | Dan Di Lella | QB | |
| 13 | Herb Glass | PK | |
| 14 | Randall Exantus | CB | |
| 15 | Paul Layton | P/PK | |
| 16 | Buddy Leathley | | |
| 17 | Ryan Kirchner | WR | |
| 18 | Ross Bertrand | | |
| 19 | Daniel Avery | СВ | |
| 20 | Tramaine Wilson | | |
| 21 | Dave Nicomini | OLB | |
| 22 | Justin Hassan | S | |
| 23 | Nick Hutcherson | WR | |
| 24 | Chris Blais | OLB | |
| 25 | Chris Kenneally | TE/FB | |
| 26 | NickCrockett | | |
| 27 | Jeff Benway | FS | |
| 28 | Emerson Kinsey | | |
| 29 | Chris Ogando | | |
| 30 | Marc Holloway | | |
| 31 | Dave Casale | | |
| 32 | Paul Booker | | |
| 33 | Quendel Ellison | | |
| | | | |

Coaching Staff Name

Bob Ford, Springfield '59 Mike Simpson, East Stroudsburg '78 Ryan McCarthy, Cortland '01 Drew Christ, Chicago '97 Bill Banagan, Albany '83 Mike Morita, Idaho State '98 Eric Evans, DePauw '04 Don Mion, Albany '75 Samson Brown, Albany '03 Jamie Casullo, Buffalo State '02 Akeem Cedeno, Norwich '07 Juan Torres, Albany '06

Returning/Lost

Lettermen Returning (offense/defense/special): 45 (21/23/1) Lettermen Lost (offense/defense/special): 18 (8/9/1) Starters Returning (offense/defense): 14 (7/7) Starters Lost (offense/defense): 8 (4/4)

Roster By Class

Freshmen: 25 Redshirt Freshmen: 27 Sophomores: 20 Juniors: 12 Seniors: 16

| 34 | Duane Harper | TB |
|----|-------------------|------|
| 35 | Dean Mercuris | ILB |
| 36 | Alex Helmer | - |
| 37 | Kareen Cooper | CB |
| 38 | Garett Askew | |
| 39 | Hilain Hector | FS |
| 40 | Billy Phillipy | FB |
| 41 | Mike Browne | - |
| 42 | Chris Bouchard | OLB |
| 43 | Raymond Dorcely | |
| 44 | Ben Miseikis | TB |
| 45 | Dave Plungas | ILB |
| 46 | Justin Petersen | |
| 47 | Ben Carl | FB |
| 48 | Justinian Mason | S |
| 49 | Allen Eggleston | TB |
| 50 | Rich Duff | OLB |
| 51 | Chris Simpson | ILB |
| 52 | Eddie Tretina | ILB |
| 53 | Mike Kelly | |
| 54 | Justin Brancaccio | ILB |
| 55 | Kyle O'Keefe | OG |
| 56 | Marc Wargo | DE |
| 57 | Chris Wilk | ILB |
| 58 | Zach Stocum | DT |
| 59 | Michael Longo | DT |
| 60 | Adam Geleta | C |
| 61 | Chaz Mitchell | OT |
| 62 | Andy Sparano | C/OG |
| 63 | Dan Halperin | ILB |
| 64 | Vince Gonzales | OG |
| 65 | Eldred Richards | OG |
| 66 | Matt Faughnan | OG |
| | - | |

Responsibilities

Head Coach Defensive Coordinator Offensive Coordinator/Quarterbacks Defensive Backs Defensive Line Offensive Line Wide Receivers Secondary/Linebackers Tight Ends Running Backs Outside Linebackers Operations Director

Roster By State

Connecticut: 1 Florida: 6 Georgia: 5 Maryland: 1 New Jersey: 20 New York: 54 Ohio: 5 Pennsylvania: 5 Texas: 2 Virginia: 1

| 67 | Andy Fendler | С |
|----|-------------------|---|
| 68 | Bobby Woods | Ρ |
| 69 | Matt CusterO | Т |
| 70 | Justin Anderson | G |
| 71 | Keith PeiferO | |
| 72 | Sean Kenny | Ρ |
| 73 | Guy RobichaudO | G |
| 75 | Kevin Richards | |
| 76 | Kadeem WilliamsO | Т |
| 77 | Jordan MiglioreO | Т |
| 78 | Andrew StevensO | |
| 79 | Anthony BazzoffiO | |
| 80 | Luke WeaverW | R |
| 81 | Rhakeem WigginsW | R |
| 82 | Matt BerwagerT | |
| 83 | Johnny KeaneT | |
| 84 | Matt GossT | Е |
| 85 | Jason PooreW | R |
| 86 | Bryon KingW | |
| 87 | John LullenW | R |
| 88 | Dan FruscellaF | S |
| 89 | Nate PapsoT | Е |
| 90 | Tom BradleyD | Е |
| 91 | Trevor AndersonD | Т |
| 92 | Bennett MarquisD | Е |
| 93 | Ocieka BakouD | Е |
| 94 | Jahi FieldsD | Е |
| 95 | Zach GalloD | Т |
| 96 | Eddie DelaneyD | |
| 97 | Tony SparanoD | Е |
| 98 | Corey BundrageD | |
| 99 | Wil MousheyD | Е |
| | | |

Player Pronunciation Guide

| Flayer Fronunciali | on Guide |
|--------------------|-------------------|
| GarrettAskew | as-cue |
| Ocieka Bakou | |
| Frank Blasinsky | |
| Justin Brancaccio | brawn-kah-she-oh |
| Dave Casale | kah-sal |
| Jake Ciccarello | chick-ah-rell-low |
| Raymond Dorcely | door-sa-lee |
| Vinny Esposito | es-poe-zee-toe |
| Randall Exantus | ex-zan-toose |
| Matt Faughnan | |
| Jean Juste | just |
| Chris Kenneally | |
| Ryan Kirchner | |
| Ryan McCloskey | |
| Jordan Migliore | |
| Wil Moushey | |
| Dave Nicomini | |
| Keith Peifer | |
| Dave Plungas | |
| Andy Sparano | , |
| Tony Sparano | • |
| Coach Casullo | |
| Coach Mion | my-on |
| | |



UNIVERSITY AT ALBANY 2009 Preseason Depth Chart

| OFFE | ENSE | | DEFE | INSE | |
|------|------|---------------------------------------|------|------------|---------------------------------------|
| Pos. | No. | Player (Ht., Wt., Cl.) | Pos. | No. | Player (Ht., Wt., Cl.) |
| TE | 25 | CHRIS KENNEALLY (6-0, 235, Sr.) | DE | 53 | MIKE KELLY (6-2, 235, Jr.) |
| • | 32 | Paul Booker (6-4, 230, R-Fr.) | | 56 | Marc Wargo (6-2, 235, So.) |
| | 52 | 1 au Dooker (0-4, 200, 11-11.) | | 50 | Marc Wargo (0-2, 200, 00.) |
| | 64 | | БТ | 01 | |
| LT | 64 | VINCE GONZALES (6-4, 275, Jr.) | DT | 91 | TREVOR ANDERSON (6-2, 285, Jr.) |
| | 77 | Jordan Migliore (6-6, 295, R-Fr.) | | 95 | Zach Gallo (6-0, 245, So.) |
| | | | | | |
| LG | 55 | KYLE O'KEEFE (6-3, 275, So.) | DE | 97 | TONY SPARANO (5-11, 245, Sr.) |
| | 78 | Andrew Stevens (6-4, 280, Jr.) | | 96 | Eddie Delaney (6-6, 235, So.) |
| | | | | | |
| С | 75 | KEVIN RICHARDS (6-2, 270, Sr.) | OLB | 50 | RICH DUFF (6-1, 210, Sr.) |
| - | 62 | Andy Sparano (5-11, 270, Jr.) | - | 11 | Jon Morgan (6-2, 210, R-Fr.) |
| | 02 | | | •• | |
| RG | 62 | ANDY SPARANO (5-11, 270, Jr.) | ILB | 54 | JUSTIN BRANCACCIO (6-0, 230, Sr.) |
| na | 66 | · · · · · · · · · · · · · · · · · · · | | 45 | |
| | 00 | Matt Faughnan (6-3, 275, Jr.) | | 45 | Dave Plungas (6-2, 230, R-Fr.) |
| рт | 74 | | | F 4 | |
| RT | 71 | KEITH PEIFER (6-4, 280, So.) | ILB | 51 | CHRIS SIMPSON (6-0, 230, Sr.) |
| | 70 | Justin Anderson (6-5, 280, R-Fr.) | | 57 | Chris Wilk (6-2, 230, So.) |
| | | | | | |
| WR | 1 | TIM BUSH (5-9, 185, Sr.) | OLB | 21 | DAVE NICOMINI (6-3, 230, Sr.) |
| | 86 | Bryon King (5-10, 165, R-Fr.) | | 24 | Chris Blais (6-0, 202, Jr.) |
| | | | | | |
| WR | 85 | JASON POORE (6-6, 210, Jr.) | СВ | 18 | ROSS BERTRAND (5-11, 185, Jr.) |
| | 87 | John Lullen (6-2, 195, So.) | | 37 | Kareem Cooper (5-9, 185, So.) |
| | | | | | |
| QB | 7 | VINNY ESPOSITO (6-1, 210, Sr.) | S | 28 | EMERSON KINSEY (6-1, 215, Sr.) |
| | 9 | Frank Blasinsky (6-0, 195, Sr.) | | 22 | Justin Hassan (6-1, 190, R-Fr.) |
| | | | | | · · · · · · · · · · · · · · · · · · · |
| FB | 46 | JUSTIN PETERSEN (6-0, 230, So.) | FS | 31 | DAVE CASALE (6-2, 220, Sr.) |
| | 25 | Chris Kenneally (6-0, 235, Sr.) | - | 27 | Jeff Benway (5-11, 200, So.) |
| | | ee e | | | |
| тв | 3 | DAVID McCARTY (6-0, 215, Sr.) | СВ | 2 | JEAN JUSTE (5-10, 190, Sr.) |
| | 5 | Justin Gannon (5-6, 175, Sr.) | | 19 | Daniel Avery (5-9, 165, So.) |
| | 5 | | | 13 | Dame Avery $(0^{-3}, 100, 00.)$ |

SPECIALISTS

Punter - 68 Bobby Woods, 15 Paul Layton; Placements - 13 Herb Glass, 68 Bobby Woods; Kickoffs - 13 Herb Glass; Snapper - 53 Mike Kelly, 99 Wil Moushey, 9 Frank Blasinsky; Holder - 9 Frank Blasinsky, 17 Ryan Kirchner; Kickoff Returns - 5 Justin Gannon, 86 Bryon King; Punt Returns - 5 Justin Gannon.

OFFENSE

| DEFENSE |
|---------|
|---------|

| Offense | Multiple | Defense | Multiple |
|----------------------|-----------|----------------------|----------|
| Starters Returning | 7 | Starters Returning | 7 |
| Lettermen Returning | 21 | Lettermen Returning | 23 |
| 2008 Rushing Offense | 200.6 (2) | 2008 Rushing Defense | |
| 2008 Passing Offense | | 2008 Passing Defense | |
| 2008 Total Offense | | 2008 Total Defense | |
| 2008 Scoring Offense | | 2008 Scoring Defense | |
| | | | |

Players to Watch: WR Tim Bush, QB Vinny Esposito, TB David McCarty, C Kevin Richards

Players to Watch: DT Trevor Anderson, ILB Justin Brancaccio, FS Dave Casale, OLB Dave Nicomini

() - Northeast Conference Rank

UALBANY Great Danes



NEC & Gridiron Classic 2008 Champions

THE GREAT DANES Returning Lettermen

Trevor Anderson



DT, 6-2, 285, Jr. Cobleskill-Richmondville H.S. Warnersville, N.Y.

UAlbany: Moved to top of depth chart at defensive tackle ... has 5.5 sacks and 12 tackles for a loss in two seasons ... two varsity letters ... all-conference candidate ... missed 2006 campaign with a leg injury

... 2008: Had at least two tackles in 11 of 12 games played ... totaled 37 tackles ... tied for second on team with 2.5 sacks ... equaled career-high six tackles against both nationally-ranked Massachusetts and Central Conn. State ... five tackles vs. New Hampshire ... 2007: Rotated at defensive tackle as a redshirt freshman ... made 28 tackles ... fourth on team in tackles for a loss (7.0) and tied for sixth in sacks (3.0) ... career-best six tackles vs. Saint Francis ... three-plus tackles against six opponents ... two hits for loss versus Sacred Heart and Wagner High School: Class B first-team all-state selection by New York State Sportswriters Association ... first-team All-Area by Albany Times Union and Daily Gazette ... Troy Record All-Area second team ... established school record with seven sacks ... accounted for 57 tackles, two fumble recoveries, two forced fumbles and one interception ... Governor's Bowl participant ... Personal: Major is communication with a minor in business administration ... born 8-19-88 ... father is Victor Reynolds ... mother is Christine Anderson ... has three brothers, Victor, Tyler and Marcus ... has three sisters, Dominica, Adrianna and Shante.

Anderson's Career Statistics

| YEAR | UT | AT | ΤТ | SACKS | FF | RF | TFL | INT | PBU |
|-------|----|----|----|-------|----|----|------|-----|-----|
| 2007 | 12 | 16 | 28 | 3.0 | 0 | 0 | 7.0 | 0 | 0 |
| 2008 | 14 | 23 | 37 | 2.5 | 0 | 0 | 5.0 | 0 | 0 |
| Total | 26 | 39 | 65 | 5.5 | 0 | 0 | 12.0 | 0 | 0 |

Garrett Askew



WR, 6-2, 210, Jr. Hudson Catholic H.S. Newark, N.J.

UAlbany: Moved from free safety to wide receiver during 2009 spring practice ... two varsity letters ... **2008:** Had 10 tackles in 11 games played ... matched career-high with three tackles at New Hampshire ...

38

2007: Made 10 appearances in his first collegiate season and had six tackles ... saw action on kickoff cover, kickoff return and punt cover units ... redshirted during the 2006 campaign ... **High School:** Third-team All-Hudson County as a defensive back and receiver ... first-team all-county in high hurdles four times ... second-team all-county in the 400-meter hurdles and 400-meter dash ... *Hudson Reporter* Male Athlete of the Year as a senior ... team captain in football and track ... **Personal:** Major is sociology with a minor in education ... born 9-2-88 ... parents are Garrett Sr. and Jacqueline Askew ... has one brother, Stephan, and one sister, Kiiana ... UAlbany track team member ... placed in top five in the 55-hurdles (indoor) and 110-hurdles (outdoor) at 2009 America East Conference championships.

Daniel Avery




91

CB, 5-9, 165, So. Miramar Everglades H.S. Cooper City, Fla.

UAlbany: Earned his first varsity letter after appearing in all 12 games as a redshirt freshman ... defensive star of 2009 UAlbany spring game by blocking a field goal to go with an interception and

fumble recovery ... **2008:** Accounted for 17 tackles, including 15 unassisted ... added two interceptions, one forced fumble and four pass break-ups ... scored on a 56-yard interception return against Wagner, the 10th-longest runback in program history ... **2007:** Did not play football as a true freshman ... member of UAlbany track & field team ... qualified for NCAA East Regional in 110-meter high hurdles ... **High School:** Honorable mention 6A-4A All-Broward County cornerback by *Miami Herald* ... totaled 36 tackles, two interceptions, six pass break-ups and two forced fumbles ... Gators finished 7-3 in Class 6A, District 11 ... All-Broward County in 110-meter hurdles and honorable mention in 300-meter hurdles **Personal:** Major is sociology ... born 10-7-88 ... parents are Eric and Sherrenoi Avery ... has one brother, Brandon Ayers, and one sister, Danielle Avery.

Ross Bertrand



CB, 5-11, 185, Jr. Stamford H.S. Stamford, Conn.

UAlbany: Will start at one of the cornerback positions for second straight season ... two varsity letters ... 67 tackles and seven pass break-ups as a collegian ... **2008:** .Tied for fourth on team with four PBUs ...

made 36 tackles ... tied career-high with six tackles at Massachusetts ... five tackles against Hofstra and New Hampshire ... blocked a fourth-guarter punt against UNH ... 2007: Appeared in all 12 games as a true freshman ... accounted for 31 tackles, three pass break-ups and one interception ... career-best six tackles at Dayton in Gridiron Classic ... three or more tackles against five opponents ... picked off his first pass as a collegian against Wagner ... his 36-yard return led to a fourth-quarter touchdown ... High School: Attended Milford (N.Y.) Academy in 2006 ... All-Fairfield County Interscholastic Athletic Conference (FCIAC) at Stamford High School in Connecticut ... made 43 tackles with four forced fumbles and three interceptions as a senior ... two scoring returns ... honorable mention All-FCIAC as a junior ... Personal: Major is communication ... born 11-25-87 ... father is Vilner Bertrand ... has two brothers. Adwins and James. and three sisters, Berline, Kerline and Shelsea ... 2008 and 2009 New York Giants training camp staff member.

Bertrand's Career Statistics

| YEAR | UT | AT | ΤТ | SACKS | FF | RF | TFL | INT | PBU |
|-------|----|----|----|-------|----|----|-----|-----|-----|
| 2007 | 19 | 12 | 31 | 0.0 | 0 | 0 | 1.0 | 1 | 3 |
| 2008 | 20 | 16 | 36 | 0.0 | 1 | 0 | 0.0 | 0 | 4 |
| Total | 39 | 28 | 67 | 0.0 | 1 | 0 | 1.0 | 1 | 7 |

19

Jeff Benway

27




FS, 5-11, 200, So. Queensbury H.S. Queensbury, N.Y.

UAlbany: Second on depth chart at free safety ... earned his first varsity letter last season ... made seven tackles in eight games played ... career-best three tackles against Delaware ... redshirted during the

2007 season ... **High School:** Passed for 507 yards and six touchdowns as a senior quarterback ... ran for three TDs and was second on team in scoring with 37 points ... also positioned at defensive back, kicker and punter ... *Glens Falls Post-Star* second-team All-Area selection ... 2006 Section II Exceptional Senior All-Star Game ... first-team All-Foothills League third baseman ... Class AA all-state seventh-team selection by New York State Sportswriters Association ... three-time All-Area standout ... **Personal:** Major is human biology ... born 3-12-89 ... parents are Jeffrey and Judith Benway ... has three sisters, Jessica, Jamie and Joelle.

Chris Blais



OLB, 6-0, 202, Jr. LaSalle Institute Troy, N.Y.

UAlbany: Played in all 12 games last season after moving to the outside linebacker position ... second on depth chart behind Dave Nicomini ... two varsity letters ... **2008:** Made switch from secondary the

previous spring ... member of kickoff and punt cover units for the second year in a row ... totaled 31 tackles and 1.5 sacks ... career-high eight tackles vs. nationally-ranked New Hampshire ... also had seven tackles in come-from-behind win over Monmouth ... **2007:** Made seven tackles, including two for losses and one sack ... redshirted as a freshman in 2006 ... **High School:** 2005 *Troy Record* Defensive Player of the Year ... first-team all-area selection ... accounted for 81 tackles and six interceptions ... second-team All-Area by *Daily Gazette* ... team captain ... positioned at cornerback and running back ... career stats: 138 tackles, 11 interceptions, nine touchdowns ... also lettered in track and lacrosse ... **Personal:** Major is human biology ... born 5-29-87 ... parents are Donald and Eileen Blais ... has two brothers, Jared and Michael ... 2006 Capital District Student Scholarship recipient.

Blais' Career Statistics

| UT | AT | TΤ | SACKS | FF | RF | TFL | INT | PBU | | | |
|----|---------|--------------|-------------------|---------------------------|-------------------------------|-----------------------------------|--|--|--|--|--|
| 2 | 5 | 7 | 1.0 | 0 | 0 | 2.0 | 0 | 1 | | | |
| 15 | 16 | 31 | 1.5 | 0 | 0 | 2.0 | 0 | 1 | | | |
| 17 | 21 | 38 | 2.5 | 0 | 0 | 4.0 | 0 | 2 | | | |
| | 2 15 | 2 5 15 16 | 2 5 7 15 16 31 | 2 5 7 1.0 15 16 31 1.5 | 2 5 7 1.0 0 15 16 31 1.5 0 | 2 5 7 1.0 0 0 15 16 31 1.5 0 0 | 2 5 7 1.0 0 0 2.0 15 16 31 1.5 0 0 2.0 | UT AT TT SACKS FF RF TFL INT 2 5 7 1.0 0 0 2.0 0 15 16 31 1.5 0 0 2.0 0 17 21 38 2.5 0 0 4.0 0 | | | |

Paw Prints: UAlbany has captured 37 conference championships, including 33 America East titles and four Northeast football crowns, since upgrading to the NCAA Division I level. The Great Danes have had 15 teams qualify for NCAA postseason play. Baseball, softball, men's lacrosse, women's volleyball, field hockey and men's basketball have each advanced. Volleyball, softball and men's lacrosse are the first UAlbany teams to record NCAA Division I tournament wins.

Frank Blasinsky



QB, 6-0, 195, Sr. Parma Padua Franciscan H.S. North Royalton, Ohio

UAlbany: Working behind starter Vinny Esposito on depth chart at quarterback ... holder on PAT/field goal unit and long snapper on punts ... Northeast Conference Fall Academic Honor Roll (2007, 2008) ...

three varsity letters ... 2008: Rushed for 34 yards on six carries ... hit on 3 of 7 pass attempts for 17 yards ... 2007: Appeared in five games as the second-string quarterback ... completed 3 of 7 passes for 33 yards ... 2006: Connected on 25 of 52 attempts for 238 yards with one touchdown and one interception ... rushed for five net yards in nine appearances ... NEC Rookie of the Week when he threw for 108 yards and one TD against Fordham on Sept. 9 ... first true freshman to throw a scoring pass since Nov. 11, 1994 ... first frosh signal-caller to play in a game since 1998 ... made his lone start against Cornell ... High School: All-District Northeast Lakes Division II quarterback ... first-team All-North Coast League ... passed for school-record 1,291 yards and 12 touchdowns ... threw for 182 yards and two TDs in 22-21 upset of unbeaten Mentor Lake Catholic ... scored on an 80-yard run vs. Louisville St. Thomas Aguinas ... 2005 team MVP ... three varsity letters ... Personal: Major is business administration with emphasis in marketing/management ... born 2-2-88 in Memphis, Tenn. ... parents are Mark and Julie Blasinsky ... has two brothers, Scott and Mark Jr. ... 2007 New York Giants training camp staff member.

Blasinsky's Career Passing Statistics

| YEAR | PC | PA | YDS | PCT. | TD LG |
|-------|----|----|-----|------|-------|
| 2006 | 25 | 52 | 238 | .514 | 1 34 |
| 2007 | 3 | 7 | 33 | .429 | 0 18 |
| 2008 | 3 | 7 | 17 | .429 | 0 11 |
| Total | 31 | 66 | 282 | .470 | 1 34 |

Justin Brancaccio



ILB, 6-0, 230, Sr. Morris Knolls H.S. Rockaway, N.J.

UAlbany: Team Captain ... will start for the third consecutive year at inside linebacker ... among the program's career FCS tackles leaders with 167 ... three varsity letters ... **2008:** Named to the All-Northeast Confer-

ence first team ... first on team in tackles with 91 ... spearheaded unit that ranked 13th in scoring defense and 18th in total defense among the national leaders ... career-high 15 tackles in overtime win at Hofstra, the highest total by a UAlbany player since 2006 ... NEC defensive player of the week with 11 tackles and broke up two-point pass in 24-22 victory over Central Conn. State ... eight or more tackles vs. eight opponents ... **2007:** Second on squad in tackles (63) and had 6.5 hits for a loss ... added two forced fumbles and one fumble recovery ... season-high 12 tackles in 24-23 win over Stony Brook ... made 10 tackles against second-ranked Montana ... five-plus tackles against seven opponents ... first interception as a collegian in league victory against Robert Morris ... **2006:** Appeared in 10 games ... played special teams on kickoff and punt teams ... missed the season finale with a broken arm ... accounted for

9

13 tackles, including two for a loss ... two fumble recoveries and one sack ... season-high five tackles vs. Saint Francis ... three tackles and recovered a fumble against Wagner ... set up his team's go-ahead touchdown in the fourth guarter of season opener against Lehigh by recovering a fumble on special teams ... played behind All-America Colin Disch ... High School: New Jersey Group IV second-team selection ... first-team All-Morris County ... made 124 tackles with four forced fumbles and three fumble recoveries ... Newark Star-Ledger Comeback Player of the Year ... member of Group IV and conference championship football squad ... NJSIAA 215-pound wrestling champion with a 33-7 record ... Golden Eagles captured sectional, county and conference titles ... Personal: Major is communication with a minor in business administration ... born 10-1-87 ... parents are Nicholas and Kathy Brancaccio ... has two brothers, Michael and Nick.

Brancaccio's Career Statistics

| YEAR | UT | AT | ΤТ | SACKS | FF | RF | TFL | INT | PBU |
|-------|-----------------|-----|-----|-------|----|----|------|-----|-----|
| 2006 | 5 | 8 | 13 | 1.0 | 0 | 2 | 2.0 | 0 | 0 |
| 2007 | 27 | 36 | 63 | 0.0 | 2 | 1 | 6.5 | 1 | 0 |
| 2008 | 35 | 56 | 91 | 1.0 | 1 | 1 | 4.0 | 1 | 2 |
| Total | 67 ⁻ | 100 | 167 | 2.0 | 3 | 4 | 12.5 | 2 | 2 |

Tim Bush



WR, 5-9, 185, Sr. Saratoga Springs H.S. Saratoga Springs, N.Y.

UAlbany: Received an extra year of eligibility by NCAA due to a medical hardship ... established program's single-season receptions record last year ... two varsity letters ... **2008:** Selected to the All-Northeast

Conference first team ... broke Dan Gmelin's 1997 record with 67 receptions for 794 yards and five touchdowns ... team's top receiver award ... tied program's FCS receptions standard with 10 catches for 141 yards and two TDs against Wagner ... hauled in nine passes for 97 yards in Gridiron Classic vs. Jacksonville ... five or more catches in eight games ... scored on a 17-yard reverse and 6-yard reception in third guarter versus Monmouth ... 2007: Worked his way into the rotation in his first season with the UAlbany program as a Hudson Valley Community College transfer ... caught 17 passes for 225 yards and two touchdowns ... four receptions for 66 yards vs. Sacred Heart ... hauled in a 24-yard TD pass in the second guarter ... scored on a 31-yard pass at Saint Francis ... Hudson Valley C.C.: Played in just four games and had 11 receptions in 2006 due to injury ... NJCAA honorable mention All-American as a freshman ... first-team All-Northeast Football Conference when he caught 31 passes for 340 yards and two touchdowns ... High School: 2004 Class AA second-team all-state by New York State Sportswriters Association ... first-team All-Suburban Council twice ... set single-season record with 38 receptions as a senior ... career stats: 70 receptions, 838 yards and five touchdowns ... member of Section II, Class AA Super Bowl championship squad ... Personal: Major is history with a dual minor in education and psychology ... born 9-20-87 ... parents are Tim and Karen Bush ... 2008 New York Giants training camp staff member.

| Bush's Career Receiving Statistics | | | | | | | | | | |
|------------------------------------|-----|-------|------|----|----|--|--|--|--|--|
| YEAR | REC | YDS | AVG | TD | LG | | | | | |
| 2007 | 17 | 225 | 13.2 | 2 | 41 | | | | | |
| 2008 | 67 | 794 | 11.9 | 5 | 58 | | | | | |
| Total | 84 | 1,019 | 12.1 | 7 | 58 | | | | | |

Dave Casale



FS, 6-2, 220, Sr. Troy H.S. Troy, N.Y.

UAlbany: Team Captain ... recorded most interceptions by UAlbany defender since 1990 last season to establish program's FCS standard ... All-ECAC and All-Northeast Conference selection ... tied

for 10th on school's career interceptions list with nine ... hardhitting defender with 147 career tackles ... three varsity letters ... 2008: Named to ECAC Division I FCS all-star squad and all-conference first team ... second on team in tackles (74) and first in pass break-ups (7) ... third-best single-season mark in school history with seven interceptions ... picked off two passes at Robert Morris and scored on a 23-yard return ... ECAC and NEC defensive player of the week twice ... career-high 13 tackles and blocked a 34-yard field goal with nine seconds left in regulation at Hofstra ... six-plus tackles against eight opponents ... 2007: Fifth on team in tackles with 56 ... led squad in pass break-ups (6), plus had two interceptions, two fumble recoveries and two forced fumbles ... season-best seven tackles vs. Hofstra and Stony Brook ... made four or more tackles in 11 of 12 games ... one interception and two PBUs in conference-clinching win at Central Conn. State ... NEC defensive player of the week against Fordham ... first career interception vs. No. 2 Montana ... 2006: Appeared in all 11 games after redshirting the previous campaign ... made 17 tackles, including nine unassisted ... season-high six tackles against Sacred Heart ... two-plus hits against four opponents ... member of special teams on punt cover/ return and kickoff cover/return units ... High School: Named to the Albany Times Union and Troy Record all-area first team ... made 76 tackles and eight interceptions as a senior captain ... two-time All-Big Ten selection ... played in Section II Senior Bowl ... caught 27 passes for 408 yards and four touchdowns as a wide receiver ... totaled 157 tackles and 10 INTs during his career ... two varsity letters as a baseball infielder ... National Football Foundation Scholar-Athlete Award ... Personal: Major is business administration (marketing/finance) ... born 6-18-87 ... parents are Salvatore and Kathy Casale ... father works as air traffic controller at Albany International Airport ... has two brothers, Anthony and Joe, and two sisters, Alyssa and Natalia ... 2005 Capital District Student Scholarship recipient ... named


to Northeast Conference Fall Academic Honor Roll twice.

Casale's Career Statistics

| YEAR | UT | AT | ΤT | SACKS | FF | RF | TFL | INT | PBU |
|-------|----|----|-----|-------|----|----|-----|-----|-----|
| 2006 | 9 | 8 | 17 | 0.0 | 0 | 0 | 0.0 | 0 | 0 |
| 2007 | 36 | 20 | 56 | 0.0 | 2 | 2 | 2.5 | 2 | 6 |
| 2007 | 40 | 34 | 74 | 0.0 | 1 | 1 | 4.0 | 7 | 7 |
| Total | 85 | 62 | 147 | 0.0 | 3 | 3 | 6.5 | 9 | 13 |



Jake Ciccarello



S, 5-11, 195, So. Winter Springs H.S. Altamonte Springs, Fla.

UAlbany: One of three true freshman to receive a varsity letter last season ... positioned at outside linebacker and played on kickoff return and punt return squads ... made 14 tackles and one sack in his first

Δ

season as a collegian ... career-best six tackles in overtime win at Hofstra ... two solo tackles against Jacksonville in Gridiron Classic ... **High School:** Class 6A honorable mention all-state

... All-Seminole Athletic Conference and first-team all-district ... Central Florida All-Star Game ... accounted for 124 tackles, 14 hits for a loss and four sacks as a senior captain ... honorable mention all-conference as a junior ... 237 career tackles ... won three varsity letters ... **Personal:** Major is communication with a minor in business administration ... born 5-12-90 ... parents are Michael and Michele Ciccarello ... has two brothers, Jared and Justin ... member of 2009 New York Giants training camp staff.

Kareem Cooper



CB, 5-9, 185, So. Curtis H.S. Staten Island, N.Y.

UAlbany: Earned his first varsity as a cornerback and special teams member ... played on kickoff and punt return units ... made seven tackles ... recorded his first interception against Robert Morris ...

redshirted as a freshman in 2007 ... **High School:** Outback Empire Challenge New York City All-Star ... senior captain who played on 12-1 team that competed in PSAL city championship ... rushed for 117 yards and three touchdowns ... averaged 18.2 yards per kickoff return ... 12 tackles and one interception ... 400-meter hurdles competitor on track team ... **Personal:** Major is communication with a minor in business administration ... born 9-12-89 ... mother is Deborah Finney ... has four brothers, Kevin, Kajee, Kasheef and Kaborn, and three sisters, Tameka, Makell and Destiny.

Eddie Delaney



DE, 6-6, 235, So. Sachem East H.S. Holtsville, N.Y.

UAlbany: Named to All-Northeast Conference second team in his first collegiate season ... made 37 tackles and had 1.5 sacks... second on team in pass break-ups (6) ... NEC rookie of the week after account-

96

ing for five tackles and two pass deflections in a 26-21 victory at Sacred Heart ... career-high nine tackles vs. Saint Francis ... seven tackles and deflected two passes in conference-clinching win over Wagner ... redshirted as a freshman and won a letter as a member of scout team ... made squad as a walk-on despite being born without a left hand ... diagnosed with diabetes at age 6 and wears an insulin pump ... **High School:** All-Suffolk County defensive end as a senior when he totaled 76 tackles, 11 sacks, five forced fumbles and three blocked kicks ... Suffolk

www.ualbanysports.com

County 12th Man Award ... first-team All-Division ... team captain ... two varsity letters ... also played offensive guard ... student government vice president ... **Personal:** Major is communication with a minor in business administration ... born 2-15-89 ... parents are Ed and Suzanne Delaney ... father serves as vice president of operations for YES Network ... has two brothers, Ryan and John, and two sisters, Jessica and Julia.

Delaney's Career Statistics

| YEAR | UT | AT | TΤ | SACKS | FF | RF | TFL | INT | PBU |
|------|----|----|----|-------|----|----|-----|-----|-----|
| 2008 | 7 | 30 | 37 | 1.5 | 0 | 0 | 2.0 | 0 | 6 |

Dan Di Lella



QB, 6-5, 225, So. Somerville H.S. Neshanic Station, N.J.

UAlbany: Battling for spot on depth chart at quarterback position ... threw a 23-yard scoring pass with 1:59 left in 2009 spring game ... completed 5 of 11 passes for 71 yards in leading Gold to a 10-3 triumph ...

12

appeared in two games last year ... rushed once for three yards vs. Robert Morris ... received a varsity award for his efforts as a member of the scout team in 2007 ... freshman redshirt ... **High School:** New Jersey Football Coaches Association Top 100 All-State ... passed for 1,502 yards and 15 touchdowns as a senior ... rushed for 245 yards and six TDs ... named third-team all-area by *Courier News* ... threw for 3,049 yards and 29 TDs during his career ... Group II third-team all-state as a junior ... second-team All-Somerset County and second-team all-area ... two-time first-team All-Skyline Conference quarterback ... **Personal:** Major is criminal justice with a minor in business administration ... born 4-14-89 ... parents are George and Karen Di Lella.

Raymond Dorcely




OLB, 6-0, 190, So. Spring Valley H.S. Spring Valley, N.Y.

UAlbany: Received his first varsity letter as an outside linebacker and member of kickoff return unit ... played in 11 games as a redshirt freshman ... made 11 tackles ... career-best three tackles, each unas-

sisted, at Robert Morris ... two tackles against three teams ... **High School:** New York Section I All-Star Game ... positioned at running back, cornerback and safety during his scholastic career ... made 40 tackles and rushed for 200 yards as a senior ... 103 career tackles and four interceptions ... competed in long jump, triple jump, 55-meter dash and relays as member of track team ... **Personal:** Major is business administration with a minor in communication ... born 7-7-89 ... mother is Kettely Jeune ... father is Raymond Dorcely Sr. ... his sister, Lisa, is a 2007 UAlbany graduate.

Paw Prints: The Northeast Conference will gain automatic access into the Division I Football Championship beginning in 2010. NEC Football is also eligible for automatic qualification into the championship bracket in 2009 if its champion meets specifications of a bridge program. The NCAA Division I FCS bracket is expanding for the first time in 21 years.

Rich Duff



OLB, 6-1, 210, Sr. Saratoga Springs H.S. Saratoga Springs, N.Y.

UAlbany: Played in 11 games at outside linebacker and as a member of kickoff cover and kickoff returns units ... two varsity letters ... Hudson Valley Community College transfer ... **2008:** Seventh among


50

UAlbany defenders with 46 tackles, including 18 unassisted ... five hits for a loss, tying for fourth on team ... career-high 10 tackles at Delaware ... nine tackles against #10 New Hampshire ... made four or more tackles against three other opponents ... 2007: Appeared in all 12 games as a sophomore ... played on kickoff cover and return and punt cover and return squads ... made 22 tackles and had one fumble recovery ... season-high three tackles vs. four opponents ... three solo tackles vs. Stony Brook ... High School: Named Glens Falls Post-Star Player of the Year in 2004 ... The Saratogian Defensive Player of the Year ... earned all-area recognition ... accounted for 210 tackles and eight sacks as a senior linebacker ... rushed for 650 yards and nine touchdowns ... played on Section II championship squad ... team MVP twice ... career stats: 360 tackles, 1,150 rushing yards and 16 touchdowns ... Personal: Major is history with a dual minor in education and psychology ... born 3-10-87 ... parents are Richard and Tina Duff ... has one brother, Ryan.

Duff's Career Statistics

| YEAR | UT | AT | ΤТ | SACKS | FF | RF | TFL | INT | PBU |
|-------|----|----|----|-------|----|----|-----|-----|-----|
| 2007 | 13 | 9 | 22 | 0.0 | 0 | 1 | 2.0 | 0 | 0 |
| 2008 | 18 | 28 | 46 | 1.0 | 0 | 0 | 5.0 | 0 | 0 |
| Total | 31 | 37 | 68 | 1.0 | 0 | 1 | 7.0 | 0 | 0 |

Vinny Esposito



QB, 6-1, 210, Sr. Northern Valley Regional H.S. Demarest, N.J.

UAlbany: Team Captain ... ranks second in career passing yards (3,744), tied for second in passing touchdowns (25) and fourth in total offense (4,028) among the school's career leaders ... rushed for 14

career TDs ... two varsity letters ... 2008: Became the first UAlbany passer to throw for 200-plus yards three times in the same FCS season ... second-highest single-season total with 1,934 yards and 13 touchdowns ... completed 60.3 percent of his pass attempts ... ran for 10 touchdowns ... second UAlbany player to account for 2,000-plus yards in total offense in a season ... passed for a career-best 283 yards at New Hampshire ... also toppled the 200-yard passing mark against Central Conn. State (254) and Robert Morris (201) ... career-high three TD passes against Duquesne ... totaled 184 passing yards and a career-best 65 yards on ground at Sacred Heart ... averaged 173.5 total yards per game ... 2007: Received program's most improved award ... passed for 1,810 yards and 12 touchdowns ... rushed for four touchdowns ... threw for 273 yards, the most by a UA player since 2002, at second-ranked Montana ... two touchdowns passes against three opponents ... passed for 236 yards and two scores and reached the end zone on a 4-yard run in a 38-7 homecoming triumph versus Sacred Heart ... Northeast Conference offensive player of the week when he connected on 17 of 26 passes for 173 yards and one TD in

23-20 victory at Fordham ... teamed with Justin Gannon for the third-longest pass play in school history against Monmouth, a 21-3 triumph ... the 87-yard screen pass helped decide the outcome with 6:02 remaining ... 2006: Appeared in one game as a redshirt freshman against Saint Francis ... High School: Associated Press all-state first team ... passed for 2,700 yards and 28 touchdowns ... rushed for 650 yards and six TDs ... named to All-North Jersey, All-Bergen County and Northern Bergen Interscholastic League (NBIL) squads ... New Jersey Super 100 Offensive Player of the Year ... added 55 tackles and seven interceptions as a defender .. threw for 6,150 yards and 58 touchdowns during his career ... ran for nearly 2,000 yards and 16 TDs ... first-team all-county and all-league as a junior ... **Personal:** Major is communication with a minor in psychology ... born 9-17-87 ... parents are Vincent and Judy Esposito ... has two sisters, Zoie and Nikole.

Esposito's Career Passing Statistics

| LG | |
|----|-----------------------|
| | |
| 87 | |
| 72 | |
| 87 | |
| | 87 72 87 |

Matt Faughnan



OG, 6-3, 275, Jr. Chenango Forks H.S. Binghamton, N.Y.

UAlbany: Competing for a starter's role at right guard following spring drills ... earned his first varsity letter after appearing in nine games ... redshirted as a true freshman in 2006 and did not play the following year ...

High School: Class B first-team all-state offensive and defensive tackle by New York State Sportswriters Association as a junior and senior ... two-time *Binghamton Press & Sun Bulletin* Section IV All-Metro selection ... team-high 107 tackles and six sacks as the Blue Devils reached the 2005 state championship game ... played on unbeaten state title teams the previous two years ... 293 career tackles and 11 sacks ... lettered in basketball, track (shot put) and lacrosse (goalkeeper) ... **Personal:** Major is sociology with a dual minor in business administration and education ... born 3-12-88 ... parents are Sean and Ann Marie Faughnan ... has two sisters, Megan and Mackenzie.

Zach Gallo



DT, 6-0, 245, So. Sayville H.S. Sayville, N.Y.

UAlbany: Appeared in all 12 games last season ... made five tackles with 1/2 sack and one pass deflection ... redshirted as freshman in 2007 ... **High School:** Class A first-team all-state by the New York State

Sportswriters Association ... *Newsday* All-Long Island twice ... three-time All-Suffolk County selection ... recorded 54 tackles and six sacks ... led Golden Flashes to 2006 Class III Long Island championship with a 9-2 record ... two-time captain ... totaled 155 tackles, 15 sacks and four fumble recoveries during his career ... Outback Empire Challenge participant ... member of 2004 Long Island title team ... lettered in wrestling ... **Personal:** Major is history with a minor in education ... born 2-28-89 ... parents are Robert and Renate Gallo ... has one sister, Katie.



55

UAlbany Football 2009

Justin Gannon



TB, 5-6, 175, Sr. Vernon Township H.S. Sussex, N.J.

UAlbany: In the rotation at tailback for the fourth straight year ... also returns kicks and punts ... 1,749 career all-purpose yards ... three varsity letters ... scored winning touchdown in 2009 UAlbany spring game

5

... 2008: Chosen to the All-Northeast Conference second team as a return specialist ... second on team with 973 all-purpose yards ... rushed for 200 yards and two touchdowns ... averaged 21.9 yards per kick return, ranking third among the NEC leaders ... established program's FCS single-game record with 183 kickoff return yards against Delaware ... totaled 80 or more all-purpose yards five times ... scored on a 45-yard scamper vs. Saint Francis ... NEC special teams player of the week with 136 all-purpose yards against Monmouth ... 2007: Third on the team in both rushing with 273 yards and all-purpose yards (551)

... 45 or more yards on the ground against five opponents ... career-high 62 yards on 13 carries vs. Sacred Heart ... scored on a 2-yard run versus Robert Morris ... season-high 116 allpurpose yards in 23-20 win at Fordham ... accounted for 102 yards at Saint Francis ... scored on an 87-yard screen pass vs. Monmouth, the third-longest pass play in team history ... 2006: Appeared in five games as a true freshman ... rushed for 123 yards on 22 carries ... caught four passes for 21 yards ... averaged 16.2 yards per kickoff return ... totaled 83 all-purpose yards in his first collegiate game at Stony Brook on Oct. 7 ... ran for a season-high 60 yards vs. Saint Francis ... six carries for 46 yards against Wagner ... High School: New Jersey Group IV second-team selection ... first-team All-West Jersey as a senior ... rushed for 1,412 yards and 18 touchdowns ... All-Sussex County Interscholastic League on two occasions ... New Jersey Football Coaches Association Super 100 ... 2006 North-South All-Star Game ... 2,116 career rushing yards and 31 TDs on the scholastic level ... sectional track champion in the 100-, 200- and 400-meter dashes ... two-time captain in football and track ... Personal: Major is communication with a minor in business administration ... born 6-27-88 ... parents are Daniel and Helene Gannon ... has four sisters, Dana, Nicole, Amanda and Bre Anne.

Gannon's Career Rushing Statistics

| YEAR | тс | YDS | AVG | TD | LG | |
|-------|-----|-----|-----|----|----|--|
| 2006 | 22 | 123 | 5.6 | 0 | 29 | |
| 2007 | 51 | 273 | 5.4 | 1 | 38 | |
| 2008 | 37 | 200 | 5.4 | 2 | 45 | |
| Total | 110 | 596 | 5.4 | 3 | 45 | |

Herb Glass



PK, 5-11, 180, So. Miller Place H.S. Miller Place, N.Y.

UAlbany: Handled all place-kicking duties as a redshirt freshman to earn his first varsity letter ... third on team in scoring with 51 points ... made 33 of 36 PATs and 6 of 13 field goals ... booted the second-

13

longest field goal in school history with a 49-yarder against Wagner ... also kicked a 47-yard field goal at New Hampshire,

the longest since the 1991 season ... made two field goals in 27-3 victory over Saint Francis ... four kickoffs for a touchback ... made three solo tackles on special teams ... **High School:** Earned All-Suffolk County recognition as a free safety and kicker/ punter as a senior ... totaled 23 tackles and three interceptions ... made 4 of 5 field goals with a career-long 49-yarder ... connected on 13 of 14 PATs ... All-Division first-team selection ... Academic All-Division ... converted 7 of 11 field goals and 28 of 30 PATs during his scholastic career ... 2006 team MVP ... top special teams player twice ... also threw two touchdowns as a quarterback ... **Personal:** Dual major in journalism and political science ... born 12-16-88 ... parents are Dave and Mary Glass ... has two sisters, Kathlena and Janine.

Vince Gonzales



OT, 6-4, 275, Jr. Ballston Spa H.S. Ballston Spa, N.Y.

UAlbany: Moved from guard to tackle on the offensive line during spring practice ... listed first on depth chart at left tackle heading into fall camp ... played in three games as a sophomore ... appeared in four

64

games during the 2007 campaign ... redshirted as a freshman ... two varsity letters ... **High School:** Named to the *Albany Times Union* and *Daily Gazette* all-area first team ... second-team All-Area by *Troy Record* ... three-year starter on offensive and defensive lines ... 40 tackles and two sacks as a senior captain ... member of *The Saratogian* Dream Team ... two varsity letters ... top lineman award ... lettered in basketball and track ... **Personal:** Major is history ... born 10-27-87 ... parents are Hector and Patricia Gonzales ... has one sister, Amelia ... 2008 Northeast Conference Fall Academic Honor Roll.

Jean Juste



CB, 5-10, 190, Sr. Uniondale H.S. Hempstead, N.Y.

UAlbany: Made 33 career appearances as a cornerback entering his senior campaign ... member of UAlbany track team ... three varsity letters ... **2008:** Made 27 tackles, including 16 unassisted, and broke


up three passes ... career-best seven tackles in 22-16 overtime win at Hofstra ... also totaled four hits against Duquesne and Sacred Heart ... **2007**: Appeared in 12 games and had 34 tackles and four pass break-ups ... season-best five tackles against Colgate, Hofstra and Montana ... two pass break-ups and two tackles against Robert Morris ... member of punt return squad ... **2006**: Played in nine games as a redshirt freshman ... totaled 13 tackles, including eight unassisted, and had one pass break-up ... five tackles at Cornell in his first start as a collegian

... **High School:** Positioned at wide receiver and defensive back ... 20 receptions for 326 yards and four touchdowns as a senior captain ... academic all-conference squad ... all-county and allconference track performer in 55-meter hurdles, high jump and triple jump ... **Personal:** Major is political science with a minor in philosophy ... born 11-13-87 ... mother is Marie St. Louis ... has one sister, Tanira ... 2008 and 2009 America East Conference outdoor 110-meter hurdles champion ... three-time conference indoor 55h champion ... 2006 USA Junior National qualifier.

Juste's Career Statistics

| YEAR | UT | AT | TΤ | SACKS | FF | RF | TFL | INT | PBU |
|-------|----|----|----|-------|----|----|-----|-----|-----|
| 2006 | 8 | 5 | 13 | 0.0 | 0 | 0 | 0.0 | 0 | 1 |
| 2007 | 22 | 12 | 34 | 0.0 | 1 | 0 | 3.5 | 0 | 4 |
| 2008 | 16 | 11 | 27 | 0.0 | 0 | 0 | 0.5 | 0 | 3 |
| Total | 46 | 28 | 74 | 0.0 | 1 | 0 | 4.0 | 0 | 8 |
| | | | | | | | | | |

Mike Kelly



DE, 6-2, 235, Jr. Red Bank Catholic H.S. West Long Branch, N.J.

UAlbany: Led team in sacks and was fifth in tackles in his first year as a starter at defensive end ... will also work at long snapper ... two varsity letters ... **2008:** Recorded 5.5 sacks, the seventh-highest

53

single-season total at the program's FCS level ... piled up 52 tackles, including 6.5 for a loss, and added two pass deflections ... career-best 10 tackles vs. Hofstra in overtime win ... seven tackles and 1.5 sacks at Duquesne ... four or more tackles against eight teams ... career-high two sacks in Gridiron Classic shutout of Jacksonville ... 2007: Totaled 10 tackles in 11 appearances as a redshirt freshman ... season-high three tackles vs. Dayton in Gridiron Classic ... High School: New Jersey All-Non-Public third team ... second-team All-Shore and All-Monmouth County ... Defensive MVP ... member of 2005 Liberty Division champions ... accounted for 213 tackles, 12 sacks, 18 hits for a loss and five pass deflections during his career ... made 28 catches for 419 yards and five TDs as a tight end ... two-time captain ... lettered twice in lacrosse ... Personal: Major is communication with a minor in theatre ... born 6-12-88 ... parents are Richard and Kathy Kelly ... has one brother, Scott, and one sister, Meghan.

Kelly's Career Statistics

| YEAR | UT | AT | ΤТ | SACKS | FF | RF | TFL | INT | PBU |
|-------|----|----|----|-------|----|----|-----|-----|-----|
| 2007 | 2 | 8 | 10 | 0.0 | 0 | 0 | 0.0 | 0 | 0 |
| 2008 | 24 | 28 | 52 | 5.5 | 1 | 1 | 6.5 | 0 | 2 |
| Total | 26 | 36 | 62 | 5.5 | 1 | 1 | 6.5 | 0 | 2 |

Chris Kenneally



TE/FB, 6-0, 235, Sr. Northern Valley Regional H.S. Harrington Park, N.J.

25

UAlbany: Rotated with Justin Petersen at the fullback position last season ... expected to play at both tight end and fullback this season ... two varsity letters ... **2008:** Caught eight passes for 88 yards and one

touchdown ... career-best three receptions for 43 yards against Wagner ... scored on a 19-yard pass at New Hampshire ... one kickoff return for 17 yards ... played on FG/PAT unit ... **2007**: Played in nine games as a tight end and fullback .. caught two passes for 20 yards ... member of kickoff return squad ... **2006**: Appeared in two games as a redshirt freshman ... three carries for 20 yards against Saint Francis ... **High School**: Honorable mention All-Bergen County as a senior at Northern Valley Regional-Old Tappan High School ... 16 receptions for 400 yards and three touchdowns as a tight end ... rushed for 150 yards ... made 80 tackles and two sacks as a linebacker ... All-North Bergen Interscholastic League (NBIL) on two occasions ... senior captain ... received program's most improved award ... played his first two seasons at Bergen Catholic High ... **Personal:** Major is sociology with a minor in business administration ... born 11-11-86 ... parents are Chris and Nancy Kenneally ... has two sisters, Caitlin and Grace.

Emerson Kinsey



S, 6-1, 215, Sr. Henninger H.S. Syracuse, N.Y.

UAlbany: Switched from outside linebacker to safety during 2009 spring drills ... three varsity letters ... **2008:** Tied for second on squad with six pass break-ups ... added 25 tackles and 2.0 sacks as a

28

linebacker ... recorded his first career interception against Wagner and helped limit the Seahawks to 154 total vards ... three or more tackles vs. five opponents ... Northeast Conference special teams player of the week after blocking a punt that led to a first-quarter touchdown at Robert Morris ... 2007: Made 11 appearances and played on kickoff cover squad ... totaled 29 tackles and 3.5 sacks ... career-high seven tackles, including five unassisted, in Gridrion Classic against Dayton ... five tackles at Monmouth ... four tackles vs. three other opponents ... 2006: Played in 11 contests as a redshirt freshman on defense and special teams ... three solo tackles ... one kickoff return for 14 yards ... High School: All-Central New York by Syracuse Post Standard as offensive utility player ... totaled 500 rushing yards, 200 receiving yards and 300 kick return yards as a senior ... recorded 72 tackles with four interceptions as a strong safety ... scored four touchdowns ... All-Onondaga League twice ... career stats: 210 tackles, six interceptions, three fumble recoveries and 18 TDs ... Personal: Major is communication with a minor in sociology ... born 8-29-87 ... parents are Emerson and Debbie Kinsey ... has one brother, Emery, and one sister, Monique ... 2008 and 2009 New York Giants training camp staff.

Kinsey's Career Statistics

| YEAR | UT | AT | TΤ | SACKS | FF | RF | TFL | INT | PBU | | | |
|-------|----|----|----|-------|----|----|-----|-----|-----|--|--|--|
| 2006 | 3 | 0 | 3 | 0.0 | 0 | 0 | 0.0 | 0 | 0 | | | |
| 2007 | 17 | 12 | 29 | 3.5 | 0 | 2 | 4.0 | 0 | 0 | | | |
| 2008 | 12 | 13 | 25 | 2.0 | 0 | 1 | 3.5 | 1 | 6 | | | |
| Total | 32 | 25 | 57 | 5.5 | 0 | 3 | 7.5 | 1 | 6 | | | |
| | | | | | | | | | | | | |

Duane Harper



TB, 5-11, 194, So. Samuel J. Tilden H.S. Brooklyn, N.Y.

UAlbany: Moved up on depth chart at tailback following 2009 spring practice ... ran for 63 yards on 16 carries in UAlbany spring game ... appeared in eight games as a redshirt freshman in 2008 ... rushed


five times for 23 yards against Robert Morris ... one varsity letter ... **High School:** Positioned at running back and defensive back ... member of track & field squad ... **Personal:** Major is communication with a minor in Africana Studies ... born 5-3-88 ... father is Andrew Harper ... mother is Vanesa Clarke.

John Lullen

87

51

99



WR, 6-2, 195, So. Tampa Gaither H.S. Wesley Chapel, Fla.

UAlbany: Appeared in 11 games as a redshirt freshman ... seven receptions for 61 yards ... made two catches against Delaware and Sacred Heart ... one varsity letter ... **High School:** Caught 13 passes

for 184 yards and one touchdown as a senior ... reached second round of Class 5A, District 5 playoffs with a 7-5 record ... 30 career receptions ... honorable mention All-District 6A-7 in basketball twice ... averaged 14.0 points, 5.0 assists and 2.0 steals as a senior captain ... 2006 team MVP ... played on district title team as a sophomore ... **Personal:** Major is sociology with a minor in communication ... born 12-10-88 ... parents are John and Georgia Lullen ... has two brothers, Phillip and Archie Tolar, and one sister, Kaye Wilson ... 2008 and 2009 New York Giants training camp staff.

Chaz Mitchell



OT, 6-3, 250, So. East H.S. Rochester, N.Y.

UAlbany: Earned his first varsity letter ... played in two games as an offensive tackle ... athletic lineman who redshirted as a freshman in 2007 ... **High School:** Played on both the offensive and defensive

lines ... senior captain ... top offensive lineman award ... member of 2005 Class AAA Section V championship team ... won the Rochester City-Catholic shot put crown with a throw of 42-feet, 6.5-inches ... the Orientals captured the 2007 CCL track title ... also played basketball ... **Personal:** Major is art with a minor in education ... born 7-18-88 ... father is Paris Mitchell ... mother is Bernice Cook ... has two brothers, Paris and Maximilian, and one sister, Tamiyah.

Wil Moushey



DE, 6-4, 235, So. Shaler H.S. Glenshaw, Pa.

UAlbany: Played in 10 games as a redshirt freshman ... made four tackles ... two assisted tackles against New Hampshire ... one varsity letter ... 2007 and 2008 Northeast Conference Fall Academic

Honor Roll ... **High School:** Class AAAA honorable mention all-state by *Pennsylvania Football News* ... *Pittsburgh Post-Gazette* Fabulous 22 North squad ... Northern Area All-Star ... 67 tackles, four sacks, three forced fumbles and three pass deflections as a senior captain ... first-team All-Northern Five Conference ... 138 career tackles, 13 sacks and two fumble recoveries ... second-team all-league as a junior ... three varsity letters in ice hockey (center) and track (field events) ... **Personal:** Major is business administration with a minor in sociology ... born 1-11-89 ... parents are William and Kristine Moushey ... has one sister, Leah.

David McCarty



TB, 6-0, 215, Sr. LaSalle Institute Gansevoort, N.Y.

UAlbany: 2009 Walter Payton Award Watch List ... All-America Candidate ... *Sporting News Yearbook* Northeast Conference preseason offensive player of the year ... team captain for the second

straight year ... nation's second-leading rusher as a junior ... school's career leader in rushing yards (3,353) and all-purpose running yards (3,979) ... first on program's all-time chart in 100yard rushing games (19) ... scored at least one touchdown in 20 consecutive games ... third in career touchdowns (32) and third in scoring with 192 points ... tied for fourth in rushing TDs (26) ... 43 career receptions ... three varsity letters ... 2008: Named to Sports Network Division I FCS All-America third team ... first-team All-NEC ... 2008 team MVP ... shattered school's single-season rushing (1,852) and all-purpose (2,208) standards ... Gridiron Classic MVP when he set the program's single-game FCS mark with 271 rushing yards and four touchdowns ... ran for 100-plus yards in 11 of 12 games ... toppled the 200-yard mark four times, including 230 against Duquesne ... also rushed for 200-plus against Sacred Heart (207) and Monmouth (208) ... tied for fourth nationally in all-purpose yards (184.0 ypg) ... averaged 154.3 rushing vards ... reached end zone on a 72-yard screen pass vs. Central Conn. State ... piled up 178 yards on ground and scored winning TD in overtime at Hofstra ... named College Sporting News national all-star for his performance ... won or shared NEC offensive player of the week five times ... third UAlbany player to score 100-plus points (102) in a season ... 2007: Sports Network honorable mention All-American ... second-team All-NEC ... Sports Network midmajor All-America first team ... ranked 10th among the nation's rushing leaders at 125.3 yards per game ... posted third-highest single-season rushing total in school history with 1,503 yards and 13 touchdowns ... rushed for 100 or more yards in eight contests, including the final six games of the season ... seasonhigh 247 yards against Central Conn. State to record the highest total since Tom DeBlois set the single-game mark in 1975 ... registered fourth-best single-season marks in all-purpose yards (1,634) and scoring with 84 points ... NEC offensive player of the week four times ... program's top offensive back award ... accounted for 228 all-purpose yards and tallied a season-best three touchdowns vs. Robert Morris ... ran for 167 yards and scored on a 61-yard pass ... piled up 170 yards and two TDs on the ground at Saint Francis ... season-high 28 carries and 167 yards at Monmouth ... rushed for 134 yards and two scores against Dayton in Gridiron Classic ... improved greatly during 2007 spring practice after returning to running back from the flanker position ... 2006: Caught four passes for 74 yards and one touchdown as a redshirt freshman ... seven punt returns for 44 yards and two kickoff returns for 21 yards ... grabbed a 31-yard scoring pass in the first quarter against Sacred Heart ... High School: Ran for 2,828 yards and 29 touchdowns during his career ... first-team All-Area by Troy Record ... member of Albany Times Union all-area squad ... holds school records for single-game and single-season rushing yards ... three-time wrestling All-American ... teams won two Big Ten League wrestling championships ... Personal: Major is history with a minor in education ... born 11-19-87 ... parents are Kevin and Deborah McCarty ... has one brother, Matthew, and one sister, Jamie ... will join the U.S. Marine Corps following graduation.

| #3 David McCarty - Rushing B | y Game | | |
|------------------------------|--------|-------|----|
| 2007 Season | No. | Yards | TD |
| Colgate | 7 | 7 | 0 |
| Fordham | 26 | 143 | 0 |
| Hofstra | 16 | 47 | 0 |
| Montana | 10 | 42 | 0 |
| Stony Brook | 18 | 157 | 2 |
| Sacred Heart | 14 | 97 | 1 |
| St. Francis, Pa. | 15 | 170 | 2 |
| Wagner | 23 | 125 | 1 |
| Robert Morris | 27 | 167 | 2 |
| Monmouth | 28 | 167 | 1 |
| Central Conn. State | 19 | 247 | 2 |
| Dayton | 16 | 134 | 2 |
| TOTAL | 219 | 1,503 | 13 |
| 2008 Season | No. | Yards | TD |
| Massachusetts | 24 | 125 | 1 |
| Hofstra | 27 | 178 | 1 |
| New Hampshire | 39 | 130 | 1 |
| Delaware | 22 | 47 | 1 |
| Duquesne | 37 | 230 | 0 |
| Central Conn. State | 28 | 101 | 0 |
| Sacred Heart | 32 | 207 | 1 |
| St. Francis, Pa. | 31 | 122 | 1 |
| Monmouth | 31 | 208 | 1 |
| Robert Morris | 25 | 129 | 1 |
| Wagner | 28 | 104 | 1 |
| Jacksonville | 33 | 271 | 4 |
| TOTAL | 357 | 1,852 | 13 |

2008 NCAA Division I FCS Rushing Leaders

1. Herb Donaldson, Western Illinois, 162.18 yards/game

2. David McCarty, UAlbany, 154.33 yards/game

3. David Sinisi, Monmouth, 152.18 yards/game

4. James Mallory, Central Conn. State, 138.18 yards/game

5. Rashad Jennings, Liberty, 136.36 yards/game

McCarty's Career Rushing Statistics

| YEAR | тс | YDS | AVG | TD | LG |
|-----------|----------|-----------|-----------|----|----|
| 2006 | 1 | -2 | 0.0 | 0 | 0 |
| 2007 | 219 | 1,503 | 6.9 | 13 | 67 |
| 2008 | 357 | 1,852 | 5.2 | 13 | 77 |
| Total | 577 | 3,353 | 5.8 | 26 | 77 |
| McCarty's | Career F | Receiving | Statistic | s | |
| YEAR | REC | YDS | AVG | TD | LG |
| 2006 | 1 | 7/ | 18 5 | 1 | 31 |

| Total | 43 | 561 | 13.0 | 6 | 72 |
|-------|----|-----|------|---|----|
| 2008 | 27 | 356 | 13.2 | 4 | 72 |
| 2007 | 12 | 131 | 10.9 | 1 | 61 |
| 2006 | 4 | 74 | 18.5 | 1 | 31 |

McCarty's UAlbany Record Book

Career Rushing Yards: 3,353 Career All-Purpose Yards: 3,979 Career 100-Yard Rushing Games: 19 Career 200-Yard Rushing Games: 5 Single-Season Rushing Yards: 1,852 Single-Season All-Purpose Yards: 2,208 Single-Season 100-Yard Rushing Games: 11 Single-Season 200-Yard Rushing Games: 4 FCS Single-Game Rushing Yards: 271 FCS Single-Game Touchdowns: 4 FCS Single-Game All-Purpose Yards: 286

Dave Nicomini



OLB, 6-3, 230, Sr. Kittatinny Regional H.S. Newton, N.J.

UAlbany: Received sixth year of eligibility from NCAA due to medical hardship ... injured his knee during 2008 spring practice ... required major reconstructive surgery ... cleared for athletic activities in January

2009 ... appeared in five games as a defensive midfielder and face-off specialist on UAlbany lacrosse team ... football captain for second consecutive year ... big-hitting defender who can play at safety and outside linebacker ... ranks 29th on school's alltime list with 169 career tackles ... played in 30 career games ... recorded double-figure tackles against three opponents ... three varsity letters ... 2008: Did not play due to knee surgery ... 2007: All-Northeast Conference first-team selection ... tied for second on team with 63 tackles ... added two pass break-ups and two fumble recoveries ... season-high 13 tackles in 24-23 non-league win over Stony Brook ... six-plus tackles against seven teams ... seven total hits in back-to-back league games against Wagner and Robert Morris ... missed opening two games due to illness ... key figure on defense that ranked first in rushing yards allowed and second in scoring defense among NEC teams ... 2006: Second on the team in tackles with 51, including 27 unassisted ... career-high 14 tackles against NEC champion Monmouth in final game of the season ... added nine solo tackles and two hits for a loss ... five or more tackles against six opponents ... scored on a 21-yard interception return in the second guarter at Robert Morris ... had five tackles and one PBU as his team held RMU to 79 total yards ... missed opening two games after suffering a fractured thumb in the first preseason scrimmage ... 2005: A starter in all 11 games following a redshirt season ... saw playing time as a outside linebacker and free safety ... recorded 55 tackles, including seven for a loss and 2.5 sacks ... fourth on team in total tackles ... two pass break-ups and one fumble recovery ... season-best 11 tackles against Sacred Heart ... eight tackles vs. Hofstra and Monmouth ... registered two sacks for minus-16 yards against Robert Morris ... High School: First-team All-West Jersey and second-team All-Group II in New Jersey ... two-time All-Sussex County Interscholastic League and all-area free safety ... made 92 tackles to go with two sacks and one interception as a senior ... 27 receptions for 427 yards and nine touchdowns as a wide receiver ... career stats: 157 tackles, four sacks and three interceptions, plus 29 receptions for 563 yards and 11 touchdowns ... senior captain ... three letters as a baseball center fielder ... Personal: Major is communication with a minor in sociology ... born 8-28-86 ... parents are Michael and Patricia Nicomini ... has one brother, Denny, and one sister, Lauren ... member of 2009 New York Giants training camp staff.

Nicomini's Career Statistics

| YEAR | UT | AT | ΤТ | SACKS | FF | RF | TFL | INT | PBU |
|-------|-----|-----|------|----------|----|----|------|-----|-----|
| 2005 | 21 | 34 | 55 | 2.5 | 0 | 1 | 7.0 | 0 | 2 |
| 2006 | 27 | 24 | 51 | 0.0 | 0 | 0 | 3.0 | 2 | 0 |
| 2007 | 25 | 38 | 63 | 0.0 | 0 | 2 | 2.5 | 0 | 2 |
| 2008 | Did | Not | Play | - Injury | | | | | |
| Total | 73 | 96 | 169 | 2.5 | 0 | 3 | 12.5 | 2 | 4 |

Kyle O'Keefe

55



OG, 6-3, 275, So. Roy C. Ketcham H.S. Wappingers Falls, N.Y.

UAlbany: Played in eight games as an offensive guard and center to earn his first varsity letter ... projected starter at left guard ... blocked for a unit that led the conference in total offense ... redshirted as a freshman

in 2007 ... **High School:** Section I All-Star participant at left guard ... started at offensive and defensive tackle in all nine games ... made 12 tackles and three sacks as a senior captain ... Indians finished with a 6-3 record in both 2005 and 2006 ... two varsity letters ... **Personal:** Major is psychology with a minor in criminal justice ... born 4-13-89 ... parents are Kevin and Barbara O'Keefe ... has two brothers, Shane and Kieran ... 2008 New York Giants training camp staff.

Keith Peifer




OT, 6-4, 280, So. Red Land H.S. Lewisberry, Pa.

UAlbany: Expected to start at right tackle ... appeared in all 12 games as a redshirt freshman ... also used as a blocking tight end in short yardage situations ... member of field goal/PAT unit ... 2007 and 2008

Northeast Conference FallAcademic Honor Roll ... **High School:** Named first-team All-Carlisle Sentinel ... first-team Mid-Penn Keystone Conference ... made 34 consecutive starts at offensive tackle ... led Patriots to first-ever District 3-AAA title and PIAA Eastern finals ... program set school standard with 15-2 record ... PSFCA East-West All-Star Game ... team captain ... starting center for conference basketball champions ... earned a combined six varsity letters ... academic scholar-athlete for four years ... **Personal:** Major is business administration ... born 1-14-89 ... parents are M. Keith and Michele Peifer ... has one sister, Tessa ... 2008 and 2009 New York Giants training camp staff.

Justin Petersen



FB, 6-0, 230, So. Palmerton Area H.S. Palmerton, Pa.

UAlbany: Moved into the rotation at fullback as a true freshman ... appeared in all 12 games ... caught eight passes for 58 yards and one touchdown ... three receptions at Robert Morris ... scored on a 2-yard

catch at Duquesne ... member of special teams on kickoff cover, punt cover, kickoff return and PAT/FG squads ... one varsity letter ... **High School:** Associated Press Class 2A all-state first team ... Class AA All-Pennsylvania Football News first team ... *Allentown Morning Call* first-team All-Area ... honorable mention All-Eastern Football.com ... rushed for 900 yards and scored 18 touchdowns as a fullback ... made 112 tackles with six sacks and two interceptions as a linebacker ... three-year captain ... member of 2007 Colonial League championship team ... Lehigh Valley All-Star Classic ... wrestled at 215 pounds and went 43-4 as a senior ... 137-22 career record ... **Personal:** Major is human biology ... born 6-28-89 ... parents are Richard and Jan Petersen ... has one sister, Alexa, and one brother, Joshua.

Jason Poore

85



WR, 6-6, 210, Jr. Hoosick Falls Central H.S. North Hoosick, N.Y.

UAlbany: One of the team's top receivers ... two varsity letters ... **2008:** Third on team with 15 receptions for 146 yards and one touchdown ... scored his first career touchdown on an 11-yard catch with

three seconds left in the first half against Central Conn. State ... career-high four receptions in that same contest ... caught three passes at Sacred Heart ... recovered from shoulder surgery the previous spring ... **2007**: Played in nine games as a redshirt freshman ... six receptions for 38 yards ... two catches against Colgate and Montana ... **High School**: 2005 Class C first-team all-state selection by New York State Sportswriters Association ... hauled in 40 passes for 561 yards and eight touchdowns ... first-team All-Area by *Albany Times Union* and *Troy Record* ... seven interceptions as a defensive back ... senior captain



2009 Gridiron Classic

The Northeast Conference (NEC) and Pioneer Football League (PFL) have an agreement to meet in the Gridiron Classic, an exempted postseason football game that will match the champions of the two NCAA Division I FCS football conferences.

The inaugural Gridiron Classic took place on Saturday, November 18, 2006. The PFL champion will host this year's event on Saturday, December 5.

The NEC began sponsoring football at the I-AA level in 1996, and has since increased its membership from five to eight institutions. UAlbany became the first NEC program to win the Gridiron Classic in last year's victory over Jacksonville. San Diego won the inaugural Gridiron game, while Dayton was a winner in 2007.

The Pioneer Football League is one of three Division I football-only sport conferences. The PFL is about to begin its 17th season, with members Butler, Campbell, Dayton, Davidson, Drake, Jacksonville, Marist, Morehead State, San Diego and Valparaiso.


www.ualbanysports.com



All-ECAC and All-Northeast Conference free safety Dave Casale recorded the most interceptions by a UAlbany defender since 1990.

returned two kickoffs for scores ... Panthers captured Section II, Class C Super Bowl ... senior captain ... member of basketball team ... **Personal:** Major is communication with a dual minor in sociology and business administration ... born 10-3-87 ... mother is Tammy Poore ... has two brothers, Micheal and Zach, and four sisters, Heather, Beth, Zaynalt and Zoe.

Kevin Richards




C, 6-2, 270, Sr. Shenendehowa H.S. Clifton Park, N.Y.

UAlbany: Chosen second-team All-Northeast Conference the last two seasons ... appeared in 29 career games ... three varsity letters ... **2008:** Anchored a line that paved the way for the NEC's top of-

/5

fense (363.2 yards/game) ... started all 12 games ... the Great Danes were 16th among Division I FCS programs in rushing (200.6 ypg) ... reached the 250-yard rushing mark against five opponents ... tailback ranked second nationally in rushing ... 2007: Blocked for an offensive unit that ranked 20th nationally in rushing at 208.9 yards per game ... squad averaged 28.4 points and 362.5 yards per game ... 2006: Appeared in the final six games of the season ... pressed into service on Oct. 7 against Stony Brook when starter Pierce Brennan was sidelined with an injury ... moved up to second on the depth chart at center after redshirting during the 2005 season ... High School: Class AA second-team all-state selection by the New York State Sportswriters Association ... All-Area first team by Albany Times Union, Daily Gazette and Troy Record ... fourth-team all-state choice as a junior ... also played defensive tackle ... earned three letters for a football program that combined for 31 wins during that span ... the Plainsmen garnered the Section II regular-season title in 2004 ... team captured a pair of sectional championships, plus won the 2003 Suburban Council crown ... one basketball letter ... Personal: Earned a B.S. in history with a minor in education in May 2009 ... enrolled in graduate school ... he and his wife, Maria, were wed in July ... born 10-29-86 ... parents are Dave and Cathy Richards ... has one brother, Greg, and two sisters, Emily and Megg ... 2006 NEC Academic Honor Roll.

Chris Simpson



ILB, 6-0, 230, Sr. Victor Central H.S. Victor, N.Y.

UAlbany: Appeared in 35 career games as both an inside and outside linebacker ... performed on special teams for three consecutive seasons ... three varsity letters ... 2008 FCS Athletic Director's Association

Academic All-Star ... Northeast Conference Academic Honor Roll ... 2008: Totaled 38 tackles, including 16 unassisted ... career-high nine tackles vs. Robert Morris ... seven tackles in conference-clinching win over Wagner ... defense finished among the top-20 nationally in scoring against and total yards allowed ... 2007: Played in all 12 games ... made 14 tackles ... season-high five tackles vs. Saint Francis ... three tackles at No. 2 Montana ... 2006: Made seven tackles in 11 appearances ... returned one kickoff for 31 yards ... season-high three tackles vs. Saint Francis ... two tackles against Wagner ... High School: Class A third-team all-state linebacker ... totaled 106 tackles, 3.5 sacks and four pass break-ups ... All-Finger Lakes choice on three occasions ... two-time Messenger Post all-star ... 2006 Eddie Meath All-Star Game ... career stats: 289 tackles, 7.0 sacks, 10 PBUs ... member of two league championship teams ... competed in wrestling, track and baseball ... Personal: Major is physics ... born 10-19-87 ... parents are Bill and Terry Simpson ... has two sisters, Kelly and Lauren ... member of university's 3+2 engineering program ... UAlbany Student-Athlete Advisory Committee (SAAC) Executive Committee ... Presidential Scholar ... research intern, Nanoscale Science & Engineering.

Simpson's Career Statistics

| YEAR | UT | AT | TT | SACKS | FF | RF | TFL | INT | PBU |
|-------|----|----|----|-------|----|----|-----|-----|-----|
| 2006 | 3 | 4 | 7 | 0.0 | 0 | 0 | 0.0 | 0 | 0 |
| 2007 | 4 | 10 | 14 | 0.0 | 0 | 0 | 0.5 | 0 | 0 |
| 2008 | 16 | 22 | 38 | 1.0 | 1 | 0 | 1.5 | 0 | 0 |
| Total | 23 | 36 | 59 | 1.0 | 1 | 0 | 2.0 | 0 | 0 |

Andy Sparano



C/OG, 5-11, 270, Jr. Grapevine H.S. Colleyville, Texas


UAlbany: Seen significant playing time as a center and a blocking tight end on offensive line ... projected as starter at right guard ... two varsity letters ... **2008:** Appeared in all 12 contests ... blocked for

57

an offense that ranked among the Northeast Conference leaders in total offense, rushing and scoring ... **2007**: Played in six games, all in the second half of the season, as a true freshman ... made first start as a collegian against Wagner ... **High School**: Chosen to All-District 5/5A squad as a center and guard by the *Dallas Morning News* and *Fort Worth Star-Telegram* ... secondteam all-district as a defensive tackle and nose guard ... totaled 46 tackles, 5.5 sacks, three forced fumbles and four fumble recoveries as a senior ... senior captain ... co-defensive team MVP ... member of Bi-District championship squad ... **Personal:** Major is history with a minor in political science ... born 8-28-89 ... parents are Tony and Jeanette Sparano ... has one sister, Ryan Leigh ... his brother, Tony, is a senior defensive end on the UAlbany team ... his father is the Miami Dolphins' head coach.

Tony Sparano

97



DE, 5-11, 245, Sr. Grapevine H.S. Colleyville, Texas

UAlbany: First on depth chart at defensive end ... made 24 career appearances ... three varsity letters ... 2008 ESPN The Magazine All-District I Academic Team ... **2008:** A starter in the opening five games

before suffering a broken arm ... returned to play in Gridiron Classic ... career-high six tackles vs. No. 10 New Hampshire ... four tackles at Massachusetts in his first start as a collegian ... three tackles and forced a fumble in the Northeast Conference opener at Duquesne ... 2007: Made 10 tackles in 11 games played ... UAlbany defense held six opponents under 100 rushing yards and ranked 19th nationally among Division I FCS programs in that category ... two tackles against three opponents ... 2006: Member of kickoff cover and punt return units as a redshirt freshman ... had three tackles ... High School: Named to All-District 5/5A squad as a defensive lineman and tight end ... All-Northeast Tarrant County and All-Dallas/Fort Worth Metroplex ... made 62 tackles with seven sacks, two forced fumbles, two fumble recoveries and three pass deflections as a senior captain ... played his first two years of high school football in Florida and Virginia ... Personal: Received a B.A. in history with a minor in political science in May 2009 ... enrolled in graduate school ... born 10-22-86 ... parents are Tony and Jeanette Sparano ... has one sister, Ryan Leigh ... his brother, Andy, is an offensive lineman on the UAlbany team ... his father is the Miami Dolphins' head coach ... NEC Fall Academic Honor Roll (2007, 2008).

Sparano's Career Statistics

| YEAR | UT | AT | ΤТ | SACKS | FF | RF | TFL | INT | PBU |
|-------|----|----|----|-------|----|----|-----|-----|-----|
| 2006 | 1 | 2 | 3 | 0.0 | 0 | 0 | 0.0 | 0 | 0 |
| 2007 | 4 | 6 | 10 | 0.0 | 0 | 0 | 1.0 | 0 | 0 |
| 2008 | 5 | 13 | 18 | 0.0 | 1 | 0 | 1.0 | 0 | 0 |
| Total | 10 | 21 | 31 | 0.0 | 1 | 0 | 2.0 | 0 | 0 |



UALBANY FOOTBALL AWARDS

| Most | Valuable Player |
|-------|-----------------|
| 2008: | David McCarty |
| 2007: | Michael Dungey |
| 2006: | Colin Disch |
| 2005: | Colin Disch |
| 2004: | Nicholas Bazan |
| 2003: | Gary Jones |
| 2002: | Gary Jones |
| 2001: | Chris Phillis |
| 2000: | Ben Kelcey |
| 1999: | Mike Grever |
| 1998: | Eric Williams & |
| | Mike Grever |

1. 1/ 1 . I. I. DI

1997: Joe Savino
1996: Anthony Vitti
1995: Jeff Emerson
1994: Andy Shein
1993: Travis Miller
1992: Jaan Laap
1991: Chris Locci & Walt Chernosky
1990: Tony Gambino
1989: Pat Ryder
1988: Pat Ryder
1987: Pat Ryder
1986: Frank Sarcone

Andrew Stevens



OG, 6-4, 280, Jr. Sarasota H.S. Sarasota, Fla.

UAlbany: Moved from tackle to left guard last season ... a starter in all 12 games for an team that ranked among the Northeast Conference leaders in total offense, rushing yards and scoring ... offense was

among top 20 nationally in rushing (200.6 ypg) ... played in five games as a redshirt freshman in 2007 ... two varsity letters ... **High School:** Received two varsity letters as an offensive tackle ... did not allow a sack as a senior ... participated in Police Athletic League (PAL) Bowl All-Star Game ... member of 2004 5A District championship team ... Sailors finished as 2005 6A District runner-up ... lettered in weightlifting and tennis

... **Personal:** Major is business administration with a minor in economics ... born 1-14-88 ... parents are Kenneth and Terri Stevens ... has one brother, Michael ... 2007 and 2008 NEC Fall Academic Honor Roll.

Chris Van Zelfden



ILB, 6-0, 210, Jr. George Walton H.S. Marietta, Ga.

UAlbany: Missed the entire 2008 campaign due to an injury ... appeared in six games the previous season ... played on special teams ... made two tackles ... one varsity letter ... redshirted as a true fresh-

man in 2006 ... first recruit from the state of Georgia ... **High School:** Recorded 113 tackles, including 11 for a loss, and six sacks as a senior ... four varsity letters as linebacker and running back ... team captain ... the Raiders reached the state semifinals in 2004 and state quarterfinals the following year ... county champion and school record holder in 110-meter hurdles

... **Personal:** Major is history with a minor in education ... born 5-20-88 in Plano, Texas ... parents are Dennis and Terry Van Zelfden ... has one brother, Mitchell, and one sister, Caitlin.

Paw Prints: Rashad Barksdale became the the first UAlbany athlete to play in a NFL regular-season game as a member of the Kansas City Chiefs on Oct. 7, 2007. The former Great Dane defensive back played on special teams against the Jacksonville Jaguars. Barksdale was selected in the sixth round of the 2007 NFL Draft by the Philadelphia Eagles.

Most Improved Player

2008: Jon Leible
2007: Vinny Esposito
2006: Tom Pandolf
2005: Omar Johnson
2004: Colin Disch
2003: Brian Becker
2002: Victor Camacho
2001: Marcus Rotondi
2000: Ryan Roeder
1999: Ryan Tumbry
1998: Fred Daughtry
1997: James Miner

1996: Michael Ettz
1995: Dan Gmelin
1994: Jeremy Kachejian
1993: George Lanese
1992: Kerry Anderson
1991: Chris Locci & Steve Zampino
1990: Bruce Kinisky
1989: Floyd Saunders
1988: Dan Corrado
1987: Rich Rodriguez
1986: Josh Frankl

78

6

Marc Wargo

56 Devin Wooten



DE, 6-2, 235, So. Hightstown H.S. East Windsor, N.J.

UAlbany: Moved from inside linebacker to defensive end as a redshirt freshman ... climbed to second on depth chart after spring practice ... played in seven games ... made 11 tackles with one sack and one

fumble recovery ... named Northeast Conference Rookie of the Week on Oct. 6 ... three tackles and one sack at Duquesne ... career-high four tackles vs. Central Conn. State ... one varsity letter ... **High School:** All-Colonial Valley Conference middle linebacker ... totaled 101 tackles, including 56 unassisted, and five quarterback sacks ... played on two conference champion-ship teams in 2004 and 2006 ... team captain twice ... team MVP as a senior ... three varsity letters ... **Personal:** Major is communication with a minor in business administration ... born 2-28-89 ... parents are Michael and Bettina Kelly Wargo ... has three brothers, Jeff, Andy and Kevin, and one sister, Amy.

Luke Weaver



WR, 6-4, 215, So. Christian Brothers Academy Albany, N.Y.


80

57

UAlbany: Earned his first varsity letter as a redshirt freshman ... played on punt cover, kickoff return and punt return squads ... one reception for three yards vs. Jacksonville in Gridiron Classic ... **High School:**

Class AA third-team all-state selection by the New York State Sportswriters Association ... hauled in 29 passes for 581 yards and eight touchdowns ... consensus first-team All-Area wideout by *Albany Times Union, Daily Gazette* and *Troy Record* ... Big 10 League All-Star ... totaled 50 tackles and five interceptions as a free safety ... CBA captured first Section II championship since 1985 ... played on two sectional basketball title teams ... **Personal:** Major is undeclared ... born 1-18-89 ... parents are Jeffrey and Jean Weaver ... has two brothers, Jake and Max, and one sister, Meara ... 2008 New York Giants training camp staff.

Chris Wilk



ILB, 6-2, 230, So. Archbishop Ryan H.S. Philadelphia, Pa.

UAlbany: One of three true freshman to receive a varsity letter in 2008 ... totaled 12 tackles, including one for a loss, in 12 games played ... special teams member ... career-best three tackles at Robert Morris

... two tackles against three other opponents ... **High School:** Named first-team All-City by *Philadelphia Daily News* as a linebacker, tight end and fullback ... first-team All-Northeast County and second-team All-Catholic League ... made nine tackles and scored a pair of touchdowns in a 28-6 victory over Washington in Turkey Bowl ... third-team All-Catholic League in basketball twice ... **Personal:** Major is actuarial and mathematical science ... born 12-15-89 ... parents are Ted and Norva Wilk ... has two brothers, Matt and Colin, and one sister, Elise.



WR, 6-1, 185, Sr. Kimball Union Academy Saddle Brook, N.J.

UAlbany: Has won three varsity letters as a wide receiver ... appeared in seven contests as a junior ... played in four games the previous season ... five receptions for 37 yards as a collegian ... 19 career appear-

ances ... **High School:** Played at Kimball Union Academy in Connecticut in 2005 ... earned two varsity letters at St. Joseph's Regional in New Jersey ... third-team all-county wide receiver who caught 40 passes for 750 yards and eight touchdowns as a senior ... positioned at safety on defense ... all-league selection on two occasions ... member of three state championship squads ... school record holder in career receptions and receiving yards ... **Personal:** Major is history with a minor in communication ... born 2-9-87 ... mother is Sheri Horton ... stepfather is James Horton ... has one sister, Jazmin Horton.

PLAYER PROFILES Other Key Team Members

Justin Anderson



OG, 6-5, 280, R-Fr. Shenendehowa H.S. Clifton Park, N.Y.

UAlbany: Listed second on depth chart at right tackle on offensive line ... redshirted as a true freshman one year ago ... **High School:** Selected All-Area first team by *Albany Times Union* and *Daily Gazette* ...

Empire Division first team ... Exceptional Senior All-Star ... two varsity letters as an offensive and defensive tackle ... Lou Gerald Award as outstanding lineman ... **Personal:** Major is business administration ... born 8-30-90 ... parents are Carl and Margot Anderson ... has two sisters, Ali and MaryJane.

Ocieka Bakou



DT, 6-0, 250, R-Fr. Pittsford Sutherland H.S. Rochester, N.Y.

UAlbany: Second on two-deep chart at defensive tackle ... redshirted last season as a true freshman ... **High School:** Honorable mention All-Greater Rochester by *Democrat & Chronicle* ... earned All-

92

Monroe County Division I recognition ... positioned at striker on soccer team and played basketball ... **Personal:** Major is business administration ... born 4-28-90 ... parents are Francois and Monica Jachoarm Bakou ... has two sisters, Tiffany and Micheline, and two brothers, Demakaye and Neissom.

Sr.

8

UAlbany Football 2009

Paul Booker

32

26

39



TE, 6-4, 230, R-Fr. Guilderland H.S. Schenectady, N.Y.

UAlbany: Moved to second on depth chart at tight end during spring drills ... redshirted as a true freshman ... **High School:** Member of *Troy Record* All-Area first team ... rushed for 844 yards and 13

touchdowns ... 120 receiving yards and one TD ... second-team All-Area by *Albany Times Union* and *Daily Gazette* ... accounted for 74 tackles and two interceptions ... Empire Division first team ... senior captain on Section II Super Bowl squad ... two varsity basketball letters ... competed in 400-hurdles, relays and long jump on track team ... **Personal:** Major is criminal justice with a minor in sociology ... born 5-8-90 in Atlanta, Ga. ... parents are Paul and Sandra Booker ... has five sisters, LaKida, Kitami, Tenesia, Maryam and Shafia, and one brother, Yusef Summers.

Nick Crockett



CB, 5-10, 170, R-Fr. Grayson H.S. Loganville, Ga.

UAlbany: Listed third on depth chart at cornerback ... redshirted as a true freshman ... **High School:** Received Gwinnett Touchdown Club's Cecil Morris Award that is given to all-county caliber players who

were injured ... missed most of the season with a broken fibula .. had 10 tackles and one interception in two games played ... led Rams to Class AAAA Elite Eight and a 10-3 record ... career stats: 45 tackles, two interceptions, two fumble recoveries ... three varsity letters ... member of track & field team ... **Personal:** Major is communication ... born 12-16-89 ... parents are Willis and Carla Crockett ... has one brother, Chris Clark, and three sisters, Cheslsea Clark, Summer Crockett and Emelia Crockett.


Hilain Hector



FS, 6-0, 195, R-Fr. Samuel J. Tilden H.S. Brooklyn, N.Y.


UAlbany: Moved up on depth chart at free safety in 2009 spring drills after making team as walk-on ... **High School:** All-Brooklyn Borough as a senior captain ... made 50 tackles with one interception

and one fumble recovery from his linebacker position ... caught 13 passes for 148 yards and one touchdown as a tight end ... the Blue Devils played for 2005 divisional title ... member of track team ... competed on 4x400 relay at Penn Relays ... **Personal:** Major is computer science ... born 9-11-89 in Guyana ... parents are Aubrey Hector and Deborah Daniels ... has two brothers, Samuel and Martin, and two sisters, Mellissa Hector and Shenell Bults.



ILB Justin Brancaccio earned first-team All-Northeast Conference honors as a junior when he led the Great Danes in tackles with 91.

Justin Hassan



S, 6-1, 190, R-Fr. Brooklyn Technical H.S. Staten Island, N.Y.

UAlbany: Second on depth chart at safety in defensive secondary ... did not play last season after transferring from the University of Hartford ... **High School:** All-City free safety as a senior captain ... made

36 tackles and rushed for 232 yards ... top defensive player award ... also positioned at quarterback, running back and wide receiver ... totaled 58 tackles and one interception as a junior ... **Personal:** Major is human biology ... born 8-9-89 ... parents are Amir and Janet Hassan ... has two brothers, Jordan and Sean.

Marc Holloway



OLB, 6-2, 190, R-Fr. East H.S. Rochester, N.Y.

UAlbany: Redshirted last season as a freshman ... should also compete on special teams ... **High School:** Honorable mention All-Greater Rochester by *Democrat & Chronicle* ... All-City/Catho-

lic League selection ... totaled 85 tackles and 10 sacks as a linebacker for league champions ... rushed for 635 yards and eight touchdowns as a running back ... team MVP ... honorable mention All-Greater Rochester in basketball ... played on 2008 Section V and league championship squad ... **Personal:** Major is human biology ... born 3-30-90 ... mother is Martha Holloway ... has one sister, Semajia.

Nick Hutcherson

Michael Longo



WR, 5-9, 170, R-Fr. Mount St. Joseph H.S. Baltimore, Md.

UAlbany: Redshirted as a true freshman ... showed improvement during 2009 spring practice ... High School: Named to Baltimore Sun All-City Team ... All-Maryland Interscholastic Athletic

23

86

7

Conference (MIAA) ... caught 12 passes for 237 yards and two touchdowns ... rushed for 239 yards ... 1,200 all-purpose yards ... two-time team captain ... member of track & field squad ... Personal: Major is economics ... born 5-27-90 ... parents are Don and Angela Hutcherson ... has one sister, Jean, and three brothers, Chase, Will and Scott.

Bryon King



WR, 5-10, 165, R-Fr. Kingsway Regional H.S. Logan Township, N.J.

UAlbany: Expected to contribute as a receiver and on special teams after redshirting last year ... High School: Named to Tri-County first team in Royal Division ... rushed for 1,100 yards as a senior captain

... New Jersey Elite 100 selection ... team MVP ... competed at Penn Relays as member of 4x100-meter relay ... averaged 13.6 points and 8.0 assists as a guard on the basketball squad ... Personal: Major is Africana Studies ... born 3-8-90 ... father is Jon Washington ... mother is Tangee King-Morton ... has two brothers, Irving King and Jun Washington.

Ryan Kirchner



WR, 6-1, 180, R-Fr. Rumson-Fair Haven H.S. Rumson, N.J.

UAlbany: Could move into the rotation at wide receiver as a redshirt freshman ... High School: Group 2 all-state first-team selection ... All-Shore first team by Asbury Park Press ... All-Patriot Division ... hauled

in 56 passes for 733 yards and nine touchdowns ... five interceptions as a defensive back ... Shore's co-leading receiver ... played in NJSIAA Central Jersey Group II championship game ... Shore Gridiron Classic MVP ... third-team all-state as a junior ... career stats: 104 receptions, 1,360 yards, 20 touchdowns, nine interceptions ... three varsity letters ... Personal: Major is journalism with a dual minor in business administration and communication ... born 5-30-90 ... parents are Steve and Erin Kirchner ... has one brother, Brendan, and one sister, Shannan.

Paw Prints: The Great Danes have reached the seven-win mark in 10 of the last 13 seasons. UAlbany owns a combined 95-48 record for a .664 winning percentage and has won or shared six conference championships during that period. Head coach Bob Ford has guided the program to seven-plus victories 17 times in the school's history. In 2008, UAlbany established the program's Division I Football Championship Subdivision single-season win standard with a 9-3 record.




DT, 6-2, 260, R-Fr. Central Gwinnett H.S. Lawrenceville, Ga.

UAlbany: Listed second on two-deep at defensive tackle ... redshirted last season ... High School: All-Gwinnett County second-team selection ... accounted for 65 tackles and eight sacks ... Gwinnett All-Star

Game ... county player of the month ... two-time team captain ... three varsity letters as an end and tackle on the defensive line ... Personal: Major is undeclared ... born 5-15-90 ... parents are Joseph and Susan Longo ... has one brother, Kevin.

Bennett Marguis



DE, 6-3, 240, R-Fr. St. Francis H.S. Orchard Park, N.Y.

UAlbany: Moved up to third on the depth chart at defensive end following spring drills ... redshirted last year ... High School: Chosen All-Monsignor Martin AA League first team ... earned three varsity letters as

93

an offensive tackle and defensive end ... participated in track and ice hockey ... Personal: Major is criminal justice with a minor in sociology ... born 4-14-90 ... parents are Keith and Megan Marquis ... has one brother, Adam, and two sisters, Mallory and Gabriella.

Jordan Migliore



OT, 6-6, 295, R-Fr. Northern Valley Regional H.S. Closter, N.J.

UAlbany: Second on two-deep list at left tackle following 2009 spring practice ... redshirted last year ... High School: Honorable mention All-Bergen County ... North Bergen Interscholastic League

(NBIL) first team ... accounted for 32 tackles, four sacks and two fumble recoveries on the defensive line ... one of the state's top shot put competitors with a throw of 52-feet, 6.75-inches ... All-Bergen County and All-NBIL in track & field ... led Norsemen to county and league titles ... played center on basketball squad ... Personal: Major is criminal justice ... born 10-2-90 ... parents

are Joseph and Patricia Migliore ... has one brother, Evan.

Ben Carl



FB. 6-1. 207. R-Fr. Gloversville H.S. Gloversville, N.Y.

UAlbany: Redshirted as a true freshman and is listed as third-string fullback ... High School: Selected to the 2007 New York State Sportswriters Association Class B all-state second team ... All-Central New York second team ... All-Onondaga League West first team ...

earned three letters as a fullback and linebacker for the Bearcats ... ran for 1,060 yards and 12 touchdowns as a senior ... voted team MVP twice ... more than 2,000 career rushing yards and scored 26 TDs ... **Personal:** Intended major is business law ... born 4-26-90 ... parents are Stephen Carl and Susan Armstrong ... has three brothers, Nick Carl, Jake Armstrong and Andrew Armstrong and two sisters, Noel Carl and Georgie Armstrong.

Dean Mercuris



ILB, 6-2, 235, R-Fr. St. Peter's H.S. Staten Island, N.Y.

UAlbany: Redshirted last season after attending Milford Academy the previous year ... totaled 46 tackles, three sacks and two interceptions at the New York prep school ... **High School:** At St. Peter's Boys, he

was selected All-CHSFL and as *Staten Island Advance* All-Star on two occasions ... 2005 Class A third-team all-state linebacker by New York State Sportswriters Association ... led Golden Eagles to CHSFL AA championship game and a 7-4 record ... made 143 tackles with three sacks and four blocked kicks ... **Personal:** Major is business administration (management) ... born 10-3-88 ... parents are Dean Mercuris and Alison Lawler ... has two brothers, James and Ryan.

Jon Morgan

OLB, 6-2, 210, R-Fr. Copiague H.S. Copiague, N.Y.

UAlbany: Second on two-deep chart at outside linebacker ... showed great development during spring drills ... **High School:** All-Suffolk County and All-Division 2 outside linebacker and wide receiver ... three varsity letters ... Suffolk County "Golden 11" Scholar-Athlete ... member of Long Island roster at 2008 Empire Challenge ... eight tackles and two sacks vs. Half Hollow Hills West ... second-team all-division as a junior ... **Personal:** Major is actuarial and mathematical science ... born 12-22-89 ... mother is Valentina Morgan.

Dave Plungas



ILB, 6-2, 230, R-Fr. Mentor Lake Catholic H.S. Concord Township, Ohio

UAlbany: Climbed to second on depth chart at linebacker ... redshirted during the 2008 season ... High School: Associated Press Division III first-team all-state ... first-team All-Northeast Ohio and All-Lake

County ... *Cleveland Plain Dealer* Defensive All-Star ... Big 33 Classic Ohio Roster ... All-North Coast League three times ... made 117 tackles, including 11 for losses and three sacks, in leading team to state semifinals ... set single-game record with 30 tackles ... honorable mention all-state as a junior ... all-district basketball selection ... **Personal:** Major is human biology ... born 1-26-90 ... parents are Peter and Elayne Plungas ... has one brother, Ryan, and three sisters, Kristin, Lauren and Julia.

Eldred Richards



OG, 6-3, 285, R-Fr. West Windsor-Plainsboro H.S. Plainsboro, N.J.

UAlbany: Redshirted during the 2008 campaign ... **High School:** Earned allarea first-team recognition as an offensive lineman ... All-Colonial Valley Conference ... senior captain ... played on three CVC

championship teams ... first-team all-area as a junior ... three varsity letters ... African-American Parent Group Scholarship ... **Personal:** Major is economics with a minor in anthropology ... born 4-12-90 ... parents are Eldred and JoAnn Richards ... has two sisters, Kimberly and Michele.

Andrew Smith



QB, 6-2, 220, R-Fr. Guilderland H.S. Schenectady, N.Y.

UAlbany: Expected to play a role within the offense despite the fact that starting quarterback Vinny Esposito returns ... redshirted last year but has the tools to develop into a productive collegian ... ability

to run and throw as a quarterback ... **High School:** New York State Sportswriters Association Class AA second-team all-state selection ... consensus first-team All-Area choice ... Offensive Player of the Year by *Daily Gazette* ... rushed for 940 yards and passed for 552 while accounting for 17 touchdowns ... Empire Division Player of the Year ... made 74 tackles and tied school standard with six interceptions ... Dutchmen reached Section II championship game ... two-time captain ... three varsity basketball letters ... competed in triple jump as member of track & field team ... **Personal:** Major is business administration with a minor in communication ... born 4-12-90 ... parents are Arel and Merline Smith ... has one sister, Taryne McDonald ... member of 2009 New York Giants training camp staff.

Bobby Woods



45

P, 5-9, 185, Jr. Sayreville H.S. Sayreville, N.J.


UAlbany: Went through 2009 spring practice after transferring from Iona College ... **Iona:** Established program's single-season record by averaging 38.5 yards per punt ... his 78-yard punt in season opener was

the longest in school history ... career-best 45-yard field goal vs. UC Davis ... program's special teams player of the year ... **High School:** Named first-team All-Greater Middlesex Conference for the second consecutive year as a senior ... second-team allarea ... averaged 40 yards per punt ... made 25 of 28 point-after attempts and 3 of 6 field goals ... booted a career-long 42-yarder ... career stats: 56-61 PATs, 7-12 FGs, 77 points ... All-Middlesex County third team as a junior ... lettered in baseball ... **Personal:** Major is accounting with a minor in business administration ... born 11-3-88 ... parents are William and Robin Woods ... has a twin brother, Billy, and one sister, Victoria.


65

www.ualbanysports.com


38




QB Vinny Esposito




DE Mike Kelly




Coach Mike Simpson



TE/FB Chris Kenneally




Coach Ryan McCarthy



OLB Chris Blais



WR Tim Bush



QB Frank Blasinsky



TB Justin Gannon

2009 UALBANY FOOTBALL NEWCOMERS

#82 Matt Berwager

TE, 6-3, 235, Longwood, Fla. (Lake Brantley)

High School: Named second-team All-Seminole Athletic Conference ... member of West roster at Funcoast Football Classic ... named to Central Florida Spring Honor Roll after throwing the discus 131-feet, 3-inches ...

#90 Tom Bradley

DE, 6-4, 240, Syracuse, N.Y. (Solvay)

High School: First-team All-Class B West linebacker last year ... second-team All-Class B West offensive lineman as a junior ... wrestled at 215 pounds and placed third at Section III championship ... member of track & field team ...

#41 Mike Browne

CB, 5-9, 185, Buffalo, N.Y. (Canisius)

High School: All-Western New York honorable mention as a cornerback and receiver ... 37 tackles, seven PBUs, two fumble recoveries and one INT as a senior ... member of the Monsignor Martin League AA runner-up team for the second straight year ... competed on 4x100-meter relay in track & field ...

#98 Corey Bundrage

DE, 6-3, 215, Liverpool, N.Y. (Liverpool)

High School: Named third-team All-Central New York by *Syracuse Post-Standard* ... second-team Class AA-I All-Onondaga League ... member of track & field team ... competes in 55-meter dash and 55m-hurdles (indoors) and 100m-hurdles and 200-meter dash (outdoors) ...

#69 Matt Custer

OL, 6-5, 300, Ashburn, Va. (Stone Bridge)

High School: All-Liberty AAA District ... started all 14 games for an offense that average more than 49 points per game ... Stone Bridge High captured 2008 Northern Region and District championships ... finished 13-1 overall and reached AAA Division 5 state semifinals ... played at Loudon Valley High as a junior ... competes in discus and shot put and advanced to the track & field regionals the last two years ...

#49 Allen Eggleston

TB, 5-8, 185, Powell, Ohio (Olentangy Liberty)

High School: Chosen Associated Press Division II All-Central District honorable mention ... All-Ohio Capital Conference for the second consecutive season ... led team to regional semifinals and an 8-4 record ... rushed for 143 yards and one touchdown in upset of No. 1 Toledo Central Catholic ... accounted for 1,127 all-purpose yards and 14 TDs as a junior ...

#14 Randall Exantus

CB, 5-8, 160, Greenlawn, N.Y. (Elwood-John Glenn)

High School: Earned All-Suffolk County recognition ... team reached county championship game and won Division IV title with a 10-1 record ... 30 tackles and two pass break-ups ... second-team All-Long Island by LIBlitz.com ...

#94 Jahi Fields

DE, 6-3, 215, Hempstead, N.Y. (Hempstead)

High School: Selected to *Newsday* All-Long Island Team ... accounted for 77 tackles, three fumble recoveries and a school-record 10 sacks ... also had 12 receptions for 194 yards and two touchdowns ... program's career sacks leader with 26 ... led team finished 7-3 in Conference I ... blocked for Thorp Award winner Terrell Williams ... member of basketball squad ...

#88 Dan Fruscella

FS, 5-11, 190, Barneveld, N.Y. (Holland Patent Central)

High School: Class B first-team all-state defensive back by New York State Sportswriters Association ... first-team All-Central New York by *Syracuse Post Standard* ... totaled 87 tackles and two interceptions as a senior ... ran for 961 yards and 15 touchdowns ... 14 receptions for 193 yards ... averaged 30 yards per kickoff return ... posted a 40-plus average as a punter ... scored three touchdowns (kickoff return, interception, run) against South Jefferson ...

#60 Adam Geleta

C, 6-3, 285, Clifton Park, N.Y. (Shenendehowa)

High School: Class AA second-team all-state selection by New York State Sportswriters Association ... consensus firstteam All-Area by *Albany Times Union, Daily Gazette* and *Troy Record* ... All-Empire Division ... 2008 Exceptional Senior Game ... team's top offensive lineman ... Class A Section II 285-pound wrestling champion ...

#84 Matt Goss

TE, 6-4, 240, Ledgewood, N.J. (Roxbury)

High School: Selected third-teamAll-Morris County ... honorable mention All-Iron Hills Conference ... team-high 20 receptions for 260 yards and two touchdowns ... also played on defensive line ... Gaels shared 2008 conference championship with an 8-2 record ... won three letters in basketball ...

#63 Dan Halperin

ILB, 6-0, 220, Altamonte Springs, Fla. (Trinity Prep)

High School: Named to Class 2B second-team all-state squad ... made 112 tackles with five sacks as a senior ... Joe Braddy Coaches' Award ... 314 career tackles ...

#36 Alex Helmer

S, 6-1, 180, Pompton Plains, N.J. (Pequannock Township)

High School: Earned All-Morris County recogniton by *Daily Record*... second-team All-Northern Hills Conference - Suburban Division ... made 102 tackles, including 71 unassisted, with five pass break-ups and one fumble recovery ... caught 34 passes for 393 yards and three touchdowns ... returned 22 kickoffs for 538 yards and one score ...

#83 Johnny Keane

TE, 6-3, 230, Alpharetta, Ga. (Milton)

High School: Earned two varsity letters as a tight end ... the Eagles finished with an 8-3 record in his senior season ... caught 16 passes for 186 yards and two touchdowns ...

#15 Paul Layton

PK/P, 6-1, 210, Ballston Lake, N.Y. (Burnt Hills-Ballston Lake)

High School: Selected to Class A first-team all-state by New York State Sportswriters Association as a kicker ... made 68 of 69 PATs and three field goals ... third on all-time Section II kicking list with 77 points ... averaged 42 yards per punt ... 2008 Large School Offensive Player of the Year by the *Albany Times Union* ... also first-team All-Area by *Daily Gazette* and *Troy Record* ... led high school to state championship game as a quarterback ... passed for 1,302 yards and 13 touchdowns ... rushed for 1,186 yards and 20 TDs ... BHBL won second sectional title in last three years ... consensus all-area punter as a junior, when he averaged 41 yards per attempt ... earned third-team all-state honors as a quarterback ...

#16 Buddy Leathley

QB, 6-1, 175, Manlius, N.Y. (Fayetteville-Manlius)

High School: Attended Bridgton Academy in Maine ... enrolled at UAlbany in January 2009 and went through spring practice with Great Danes ... All-Onondaga League twice at Fayetteville-Manlius High ... passed for 2,700 career yards and 23 touchdowns ... rushed for 1,000-plus yards and 11 scores ... lettered in ice hockey and baseball ...

#48 Justinian Mason

S, 6-1, 180, Mason, Ohio (Cincinnati St. Xavier)

High School: All-Greater Catholic League honorable mention selection ... made 50 tackles with three hits for a loss, two blocked punts and one blocked field goal as a senior ... voted top special teams performer ... member of 2007 Division I state champion-ship team that finished a perfect 15-0 overall ... two-time track & field captain ... team MVP as a junior when he competed in the 55- and 400-meter events ...

#44 Ben Miseikis

TB, 5-10, 185, Amsterdam, N.Y. (Amsterdam)

High School: Chosen Class A third-team all-state by the New York State Sportswriters Association ... consensus first-team All-Area by *Daily Gazette, Troy Record* and *Albany Times Union* ... totaled 67 tackles, three interceptions and two fumble recoveries as a safety and cornerback ... rushed for 1,158 yards and 21 touchdowns ... Northwest Division All-Purpose Player of the Year ... MVP of Exceptional Senior Game ...

#89 Nate Papso

TE, 6-4, 220, Binghamton, N.Y. (Binghamton)

High School: Chosen to Class AA first-team all-state by New York State Sportswriters Association ... led Section IV with 51 receptions for 751 yards ... eight catches for 120 yards and one touchdown in state semifinal against Orchard Park ... two-time All-Metro selection ... led Section IV's top scoring offense to No. 6 state ranking ... fourth-team all-state as a junior ... caught 53 passes for 736 yards ... All-Southern Tier Athletic Conference - Metro Division as a member of the basketball team ...

#40 Billy Phillipy

FB, 6-2, 220, Camp Hill, Pa. (Trinity)

High School: Named to Class AA honorable mention all-state by Pennsylvnania Football News ... Mid-Penn Conference -

Patriot Division All-Star ... first-team all-conference as a tight end and honorable mention all-league as a defensive end ... *The Sentinel* All-Region ... 29 receptions for 617 yards and a school-record 11 touchdowns ... five TD catches vs. Palmyra ... made 62 tackles on defense ... PSFAC East/West All-Star Game ... posted 7-4 record and reached District 3 quarterfinals ... PIAA District champion in javelin throw ...

#58 Zach Stocum

DT, 6-2, 240, Painesville, Ohio (Riverside)

High School: Named to Division I Northeast Ohio Lakes All-District Team in honorable mention category ... first-team All-Premier Athletic Conference for the second consecutive season ... made 49 tackles, including 15 for a loss ... totaled 11 quarterback hurries, two sacks and one fumble recovery ... first-team All-Lake County as a junior when he accounted for 53 tackles and eight sacks ... 109 career tackles with 11 sacks, six forced fumbles and three pass break-ups ... ranked No. 16 among the state's top wrestler's in the 285-pound class...

#52 Eddie Tretina

ILB, 6-0, 215, Cherry Hill, N.J. (Camden Catholic)

High School: Recorded more than 100 tackles and had 10 sacks in leading team to the Burlco/Olympic National Conference championship ... Fighting Irish finished with a 9-2 record ... earned All-Parochial and all-conference recognition ... team defensive MVP ... totaled 89 tackles, 10 sacks and one interception as a junior ... 60 tackles as a sophomore ... Brooks Irvine Award as top scholar-athlete in South Jersey ...

#81 Rhakeem Wiggins

WR, 5-10, 175, Cheektowaga, N.Y. (Cleveland Hill)

High School: Selected Class C first-team all-state as a defensive back by the New York State Sportswriters Association ... All-Western New York first team ... Section VI Class C North Division Offensive Co-MVP for the second consecutive year ... first-team All-Erie County Interscholastic Conference ... team reached Class C semifinals and recorded its first undefeated regular season ... rushed for more than 1,000 yards as a junior quarterback ... Division II sectional champion in the 100- and 200-meter dashes ... tied ECIC record in 200-meters (21.7) ...

#76 Kadeem Williams

OT, 6-7, 320, Jersey City, N.J. (Hudson Catholic)

High School: First-team All-Hudson County by *Newark Star-Ledger*... second-team all-county by *Jersey Journal*... Hudson County Interscholastic Athletic Association (HCIAA) American Conference first team ... led team to NJSIAA Group II final with a 7-4 record ... starter on basketball team ... had 11 rebounds and 10 blocks against Hoboken last winter ...

#20 Tramaine Wilson

TB, 5-10, 180, Staten Island, N.Y. (Tottenville)

High School: New York City Coaches Association All-Bourough selection ... PSAL second-team all-city ... All-Staten Island Advance ... rushed for 1,034 yards and 12 touchdowns ... caught 15 passes for 294 yards and two TDs ... 205 rushing yards and two scores against Chistopher Columbus ... ran for 180 yards and four touchdowns vs. Susan Wagner ... 2,365 career rushing yards and 23 touchdowns ...

Football Paw Prints

NORTHEAST CONFERENCE: UAlbany became an associate member of the Northeast Conference in 1999. The NEC's current football-playing membership includes Central Connecticut State, Monmouth, Robert Morris, Sacred Heart, St. Francis, Pa., and Wagner. In 2008, Duquesne became the eighth footballplaying member. Football has been sponsored by the NEC as a conference sport since 1996. The Great Danes have won four NEC titles, including last year's championship.

GRIDIRON CHAMPIONS: In 2008, the Great Danes became the first Northeast Conference champions to win the Gridiron Classic with a 28-0 victory over Jacksonville. Pioneer Football League champions San Diego (2006) and Dayton (2007) won the first two Gridiron Classics, an exempted postseason game.

FORD BUILT: UAlbany's **Bob Ford** is first among active NCAA Division I Football Championship Subdivision (FCS) coaches with 234 career victories. Ford, the architect of the UAlbany program, has a 225-143 career record in 36 varsity seasons as head coach. Under his direction, the Great Danes have moved from the club level in 1970 to its present Division I FCS status.

NEC TITLES: The Great Danes captured their fourth Northeast Conference championship last year and set the program's Division I FCS record with nine wins. UAlbany won the title outright in 2002 and 2007 and shared the NEC crown in 2003.

LEAGUE'S UNDEFEATED: UAlbany became the sixth team in Northeast Conference history to go undefeated in league play. The Great Danes also went unbeaten against conference opponents in 2007. UAlbany (2007, 2008) and Robert Morris (1999, 2000) are the lone NEC programs to not lose against conference opposition in two consecutive seasons.

SEVEN WINS: UAlbany reached the seven-win mark for the tenth time in the last 13 seasons one year ago. The Great Danes set the program's single-season Division I FCS standard with nine victories. The 2002 and 2007 squads posted 8-4 records.

NATIONAL STREAK: The Great Danes finished the 2008 campaign with eight wins in a row, the program's longest FCS streak. UAlbany is tied for third nationally with Harvard heading into the 2009 season. Grambling (10) and Richmond (9) have the longest win streaks. The Great Danes have a 13-game win skein in NEC play, the second longest in conference history.

FOR THE DEFENSE: The Great Danes were among the top defensive units in the nation. UAlbany ranked 13th in scoring (18.2 ppg), 16th in pass efficiency defense (107.9 rating) and 18th in total yards allowed (300.8 ypg). Seven starters return on the unit, including a pair of first-team all-conference performers.

PAYTON CANDIDATE: TB **David McCarty** is a candidate for the Walter Payton Award as the FCS's top player. He has set UAlbany's rushing records for career yards (3,353) and singleseason yards (1,852). McCarty, who was named to the 2008 Sports Network FCS All-America third team, also set school all-purpose running marks for career yards (3,979) and singleseason yards (2,208). McCarty earned first-teamAll-NEC honors.

SIXTH YEAR: Wide receiver **Tim Bush** and outside linebacker **Dave Nicomini** have been a granted an extra year of eligibility by the NCAA due to medical hardships. Bush, a first-team all-league selection, caught 67 passes for 794 yards and five



In 2008, UAlbany won its fourth Northeast Conference championship and defeated Jacksonville in the Gridiron Classic.

touchdowns last year. Nicomini, a 2007 first-team All-NEC defender, missed all of last season with a severe knee injury.

UNDER CENTER: Quarterback **Vinny Esposito** became the second player in the program's history to topple the 2,000-mark in total offense (2,082). Esposito passed for 1,934 yards and 13 touchdowns. He also rushed for 10 scores. Esposito is second on the career passing charts with 3,744 yards and 25 TDs.

ALL-ECAC SAFETY: Free safety Dave Casale was named to the All-ECAC first team in 2008. Casale, an all-conference safety, accounted for 74 tackles and seven interceptions. He picked off his seventh pass of the year in the Gridiron Classic, the most by a UAlbany defender since the 1990 campaign. Casale, who has 154 career tackles, broke an interception record that was previously held by UAlbany assistant Samson Brown.

ALL-STUDY: The Great Danes have eight returning players who made the 2008-09 Northeast Conference Fall Academic Honor Roll. ILB **Chris Simpson**, DE **Tony Sparano** and OG **Andrew Stevens** were among those to earn academic recognition. Simpson was one of 43 nationally chosen to the FCS Athletic Directors Association Academic All-Star Team.

GIANTS CAMP: The NFL's New York Giants have made the University at Albany its summer training camp home since 1996. UAlbany has played host to the longest stint of any Giants' camp with Pace University (1975-87). The Super Bowl XLII champions returned for a record-setting 14th summer in 2009.

ALL-CONFERENCE: UAlbany's **Bob Ford** was voted the 2008 Northeast Conference Coach of the Year and the Great Danes placed a league-high 13 players on the all-conference team. Ford was also the NEC's top coach in 2002 and 2007.

PAW PRINTS: The Great Danes recorded their first postseason win since 2002 in last year's Gridiron Classic victory ... UAlbany received votes in the final Sports Network and FCS Coaches' national polls ... the Great Danes head into the 2009 season with the longest active FCS conference streak with 13 consecutive wins against league opponents ... UAlbany posted nine or more victories in a season for the sixth time since the program moved to varsity status in 1973 ... the Great Danes have a 54-16 record against NEC opposition since joining the league in 1999 ... the Great Danes' defense held six opponents under 300 total yards, including 228 vs. Jacksonville in Gridiron Classic ... DE Tony Sparano and C Andy Sparano are the sons of Miami Dolphins' head coach Tony Sparano ... the Great Danes went undefeated in the months of October and November for the second consecutive year ... DE Eddie Delaney was voted to the All-NEC second team as a redshirt freshman ... Delaney plays with one hand and wears an insulin pump to control diabetes ... the NEC champion receives an automatic NCAA FCS berth in 2010 ...

2008 Season Statistics

| RESULTS (9-3-0 NEC 7-0-0) | | | | | | | | | | |
|----------------------------------|----|----------------------|---------------|--------|--|--|--|--|--|--|
| DATE | | OPPONENT | SCORE | ATTEN. | | | | | | |
| Aug. | 30 | at #5 Massachusetts | 28-16, L | 15,112 | | | | | | |
| Sept. | 13 | at Hofstra | 22-16, W (OT) | 5,111 | | | | | | |
| Sept. | 20 | at #10 New Hampshire | 32-24, L | 7,215 | | | | | | |
| Sept. | 27 | at #17 Delaware | 38-7, L | 22,196 | | | | | | |
| Oct. | 4 | at Duquesne* | 33-23, W | 1,682 | | | | | | |
| Oct. | 11 | Central Conn. State* | 24-22, W | 2,436 | | | | | | |
| Oct. | 18 | at Sacred Heart* | 26-21, W | 3,369 | | | | | | |
| Oct. | 25 | St. Francis, Pa.* | 27-3, W | 5,284 | | | | | | |
| Nov. | 1 | Monmouth* | 35-17, W | 3,526 | | | | | | |
| Nov. | 8 | at Robert Morris* | 41-7, W | 1,021 | | | | | | |
| Nov. | 15 | Wagner* | 30-11, W | 2,317 | | | | | | |
| Dec. | 6 | Jacksonville+ | 28-0, W | 2,264 | | | | | | |
| *Northeast Conference Opponent | | | | | | | | | | |
| +Gridiron Classic (Albany, N.Y.) | | | | | | | | | | |

+Gridiron Classic (Albany, N.Y.) (HC) - Homecoming/Family Weekend

| 2008 TEAM STATISTICS | |
|----------------------|----------|
| ALBANY | OPPONENT |


| Total First Downs | 228 | 203 |
|------------------------------|---------|---------|
| Rushing | 121 | 70 |
| Passing | 94 | 118 |
| Penalty | 13 | 15 |
| Total Offensive Yardage | 4358 | 3610 |
| Plays | 838 | 809 |
| Yards Per Play | 5.20 | 4.46 |
| Yards Per Game | 363.2 | 300.8 |
| Net Yards Rushing | 2407 | 1429 |
| Attempts | 554 | 437 |
| Yards Per Rush | 4.34 | 3.27 |
| Yards Per Game | 200.6 | 119.1 |
| Net Yards Passing | 1951 | 2181 |
| Attempts/Completions | 284/170 | 372/196 |
| Percentage | .559 | .527 |
| Had Intercepted | 10 | 17 |
| Yards Per Game | 162.6 | 181.8 |
| Punts/Average | 55/40.9 | 64/36.9 |
| Punt Returns/Average | 27/5.7 | 11/5.5 |
| Kickoff Returns/Average | 45/19.3 | 54/19.1 |
| Interceptions/Average Return | 17/13.0 | 10/12.9 |
| Penalties/Yards | 76/736 | 52/439 |
| Fumbles/Lost | 14/7 | 21/10 |
| Third-Down Conversions | 73/175 | 82/189 |
| Fourth-Down Conversions | 14/27 | 8/20 |
| Touchdowns | 42 | 27 |
| Rushing | 27 | 9 |
| Passing | 13 | 17 |
| Returns | 2 | 1 |
| PAT-Kick | 36/39 | 22/23 |
| PAT-Pass | 0/1 | 0/3 |
| PAT-Run | 0/1 | 0/1 |
| Field Goals | 7/15 | 10/13 |
| Safeties | 2 | 1 |
| Total Points | 313 | 218 |
| Average | 26.1 | 18.2 |
| | | |

| | SCORE BY QUARTERS | | | | | | |
|----------|-------------------|----|----|----|----|--|--|
| | 1 | 2 | 3 | 4 | ОТ | | |
| ALBANY | 92 | 60 | 82 | 73 | 6 | | |
| OPPONENT | 40 | 80 | 35 | 63 | 0 | | |
| | | DU | | | | | |

313

218

| RUSHING | | | | | | | | |
|-----------------|----|------|------|------|------|------|----|----|
| | GP | Att. | Gain | Lost | Net | Avg. | TD | LG |
| David McCarty | 12 | 357 | 1896 | 44 | 1852 | 5.2 | 13 | 77 |
| Colin Simmons | 12 | 60 | 251 | 11 | 240 | 4.0 | 1 | 22 |
| Justin Gannon | 12 | 37 | 207 | 7 | 200 | 5.4 | 2 | 54 |
| Vinny Esposito | 12 | 74 | 252 | 104 | 148 | 2.0 | 10 | 18 |
| Frank Blasinsky | 5 | 6 | 39 | 5 | 34 | 5.7 | 0 | 17 |
| Duane Harper | 8 | 5 | 23 | 0 | 23 | 4.6 | 0 | 15 |
| Tim Bush | 12 | 1 | 17 | 0 | 17 | 17.0 | 1 | 17 |
| | | | | | | | | |



OT Raphael Nguti became the fourth UAlbany player to be chosen to the AFCA Football Championship Subdivision All-America Team.

| Dan Di Lella | 2 | 1 | 3 | 0 | 3 | 3.0 | 0 | 3 |
|-----------------|----|-----|------|-----|------|-----|----|----|
| Justin Petersen | 12 | 1 | 0 | 0 | 0 | 0.0 | 0 | 0 |
| ALBANY | 12 | 554 | 2688 | 281 | 2407 | 4.3 | 27 | 77 |
| OPPONENTS | 12 | 437 | 1703 | 274 | 1429 | 3.3 | 9 | 64 |
| | | | | | | | | |

| PASSING | | | | | | | | | |
|-----------------|----|-----|-----|------|------|-------|----|----|--------|
| | GP | PA | PC | Int. | Pct. | Yards | TD | LG | Rating |
| Vinny Esposito | 12 | 277 | 167 | 10 | .603 | 1934 | 13 | 72 | 127.2 |
| Frank Blasinsky | 5 | 7 | 3 | 0 | .429 | 17 | 0 | 11 | 63.3 |
| ALBANY | 12 | 284 | 170 | 10 | .599 | 1951 | 13 | 72 | 162.6 |
| OPPONENTS | 12 | 372 | 196 | 17 | .527 | 2181 | 17 | 65 | 181.8 |

| RECEIVING | | | | | | | | |
|------------------|----|-----|-------|------|-------|----|----|--|
| | GP | No. | Yards | Avg. | YPG | TD | LG | |
| Tim Bush | 12 | 67 | 794 | 11.9 | 66.2 | 5 | 58 | |
| David McCarty | 12 | 27 | 356 | 13.2 | 29.7 | 4 | 72 | |
| Jason Poore | 12 | 15 | 146 | 9.7 | 12.2 | 1 | 24 | |
| Daniel Bocanegra | 11 | 12 | 201 | 16.8 | 18.3 | 1 | 41 | |
| Jason Smith | 7 | 11 | 97 | 8.8 | 13.9 | 0 | 16 | |
| Dan Archer | 11 | 9 | 67 | 7.4 | 6.1 | 0 | 11 | |
| Chris Kenneally | 11 | 8 | 88 | 11.0 | 8.0 | 1 | 30 | |
| Justin Petersen | 12 | 8 | 58 | 7.2 | 4.8 | 1 | 18 | |
| John Lullen | 11 | 7 | 61 | 8.7 | 5.5 | 0 | 20 | |
| Marcus Miles | 7 | 4 | 79 | 19.8 | 11.3 | 0 | 43 | |
| Luke Weaver | 12 | 1 | 3 | 3.0 | 0.2 | 0 | 3 | |
| Colin Simmons | 12 | 1 | 1 | 1.0 | 0.1 | 0 | 1 | |
| ALBANY | 12 | 170 | 1951 | 11.5 | 162.6 | 13 | 72 | |
| OPPONENTS | 12 | 196 | 2181 | 11.1 | 181.8 | 17 | 65 | |
| | | | | | | | | |

| ALL-PURPOSE RUNNING | | | | | | | | |
|---------------------|----|------|-----|-----|-----|-------|-------|--|
| | GP | Rush | REC | PR | KOR | Yards | YPG | |
| David McCarty | 12 | 1852 | 356 | 0 | 0 | 2208 | 184.0 | |
| Justin Gannon | 12 | 200 | 0 | 116 | 657 | 973 | 81.8 | |
| Tim Bush | 12 | 17 | 794 | 0 | 0 | 811 | 67.6 | |
| Colin Simmons | 12 | 240 | 1 | 0 | 174 | 415 | 34.6 | |
| Daniel Bocanegra | 11 | 0 | 201 | 17 | 6 | 224 | 20.4 | |
| Vinny Esposito | 12 | 148 | 0 | 0 | 0 | 148 | 12.3 | |
| Jason Poore | 12 | 0 | 146 | 0 | 0 | 146 | 12.2 | |
| Chris Kenneally | 11 | 0 | 88 | 0 | 17 | 105 | 9.5 | |

| Jason Smith | 7 | 0 | 97 | 0 | 0 | 97 | 13.9 |
|--|----|------|------|-----|------|-------|-------|
| Marcus Miles | 7 | 0 | 79 | 0 | 0 | 79 | 11.3 |
| Dan Archer | 11 | 67 | 0 | 0 | 0 | 67 | 6.1 |
| John Lullen | 11 | 0 | 61 | 0 | 0 | 61 | 5.5 |
| Justin Petersen | 12 | 0 | 58 | 0 | 0 | 58 | 4.8 |
| ALBANY | 12 | 2407 | 1951 | 155 | 869 | 5603+ | 466.9 |
| OPPONENTS | 12 | 1429 | 2181 | 60 | 1033 | 4863^ | 405.3 |
| +includes 221 INT return vards and 0 fumble return vards | | | | | | | |

^includes 129 INT return yards and 31 fumble return yards

| TOTAL OFFENSE | | | | | | | | |
|-----------------|----|-------|------|------|-------|-------|--|--|
| | GP | Plays | Rush | Pass | Total | YPG | | |
| Vinny Esposito | 12 | 351 | 148 | 1934 | 2082 | 173.5 | | |
| David McCarty | 12 | 357 | 1852 | 0 | 1852 | 154.3 | | |
| Colin Simmons | 12 | 60 | 240 | 0 | 240 | 20.0 | | |
| Justin Gannon | 12 | 37 | 200 | 0 | 200 | 16.7 | | |
| Frank Blasinsky | 5 | 13 | 34 | 17 | 51 | 10.2 | | |
| Duane Harper | 8 | 5 | 23 | 0 | 23 | 2.9 | | |
| Tim Bush | 12 | 1 | 17 | 0 | 17 | 1.4 | | |
| Dan Di Lella | 2 | 1 | 3 | 0 | 3 | 1.5 | | |
| ALBANY | 12 | 838 | 2407 | 1951 | 4358 | 363.2 | | |
| OPPONENTS | 12 | 809 | 1429 | 2181 | 3610 | 300.8 | | |

KICKOFF RETURNS

| | No. | Yards | Avg. | LG |
|------------------|-----|-------|------|----|
| Justin Gannon | 30 | 657 | 21.9 | 55 |
| Colin Simmons | 11 | 174 | 15.8 | 40 |
| Daniel Bocanegra | 1 | 6 | 6.0 | 6 |
| Chris Kenneally | 1 | 17 | 17.0 | 17 |
| Andy Sparano | 1 | 15 | 15.0 | 15 |
| ALBANY | 45 | 869 | 19.3 | 55 |
| OPPONENTS | 54 | 1033 | 19.1 | 47 |

| PUNTING | | | | | | | |
|-------------|-----|-------|------|----|--|--|--|
| | No. | Yards | Avg. | LG | | | |
| Chris Lynch | 55 | 2251 | 40.9 | 75 | | | |
| ALBANY | 55 | 2251 | 40.9 | 75 | | | |
| OPPONENTS | 64 | 2361 | 36.9 | 66 | | | |

| PUNT RETURNS | | | | | | | | | |
|------------------|-----|-------|------|----|--|--|--|--|--|
| | No. | Yards | Avg. | LG | | | | | |
| Justin Gannon | 22 | 116 | 5.3 | 22 | | | | | |
| Daniel Bocanegra | 3 | 17 | 5.7 | 15 | | | | | |
| Emerson Kinsey | 1 | 13 | 13.0 | 13 | | | | | |
| Ross Bertrand | 1 | 9 | 9.0 | 9 | | | | | |
| ALBANY | 27 | 155 | 5.7 | 22 | | | | | |
| OPPONENTS | 11 | 60 | 5.5 | 19 | | | | | |


| INTERCEPTIONS | | | | | | | | | | | |
|-------------------|-----|-------|------|----|----|--|--|--|--|--|--|
| | No. | Yards | Avg. | TD | LG | | | | | | |
| Dave Casale | 7 | 52 | 7.4 | 1 | 23 | | | | | | |
| Daniel Avery | 2 | 56 | 28.0 | 1 | 56 | | | | | | |
| Erasto Nova | 1 | 1 | 1.0 | 0 | 1 | | | | | | |
| Dave West | 1 | 26 | 26.0 | 0 | 26 | | | | | | |
| Mark Peretore | 1 | 14 | 14.0 | 0 | 14 | | | | | | |
| Emerson Kinsey | 1 | 1 | 1.0 | 0 | 1 | | | | | | |
| Nick Krajacic | 1 | 37 | 37.0 | 0 | 1 | | | | | | |
| L.B. McCloskey | 1 | 34 | 34.0 | 0 | 26 | | | | | | |
| Kareem Cooper | 1 | 0 | 0.0 | 0 | 0 | | | | | | |
| Justin Brancaccio | 1 | 0 | 0.0 | 0 | 0 | | | | | | |
| ALBANY | 17 | 221 | 13.0 | 2 | 56 | | | | | | |
| OPPONENT | 10 | 129 | 12.9 | 1 | 60 | | | | | | |
| | | | | | | | | | | | |

| SCORING | | | | | | | | | |
|-----------------|-------|------|-------|-------|------|-------|-----|-----|--|
| | TDrun | TDps | TDrec | TDret | FG | 1XP | 2XP | TP | |
| David McCarty | 13 | 0 | 4 | 0 | 0 | 0 | 0 | 102 | |
| Vinny Esposito | 10 | 13 | 0 | 0 | 0 | 0 | 0 | 60 | |
| Herb Glass | 0 | 0 | 0 | 0 | 6-13 | 33-36 | 0 | 51 | |
| Tim Bush | 1 | 0 | 5 | 0 | 0 | 0 | 0 | 36 | |
| Justin Gannon | 2 | 0 | 0 | 0 | 0 | 0 | 0 | 12 | |
| Justin Petersen | 0 | 0 | 1 | 0 | 0 | 0 | 0 | 6 | |
| Jason Poore | 0 | 0 | 1 | 0 | 0 | 0 | 0 | 6 | |
| Chris Lynch | 0 | 0 | 0 | 0 | 1-2 | 3-3 | 0 | 6 | |
| Chris Kenneally | 0 | 0 | 1 | 0 | 0 | 0 | 0 | 6 | |

| D. Bocanegra Daniel Avery Colin Simmons Dave Casale ALBANY | 0 0 1 0 27 | 0 0 0 13 | 1 0 0 13 | 0 1 0 1 2 | 0 0 0 7-15 | 0 0 0 0 36-39 | 0 0 0 0-2 | 6 6 6 313 | | | | |
|--|------------------------|-------------------|-------------------|-----------------------|---------------------|---------------------------|--------------------|--------------------|--|--|--|--|
| OPPONENTS | 9 | 17 | 17 | 1 | 10-13 | 22-23 | 0-4 | 218 | | | | |
| TURNOVER RATIO | | | | | | | | | | | | |
| | | | bles | | rcept. | Tot | | | | | | |
| Gained | | 1 | 0 | | 17 | 2 | 27 | | | | | |
| Lost | | 7 | | 1 | 10 | 17 | | | | | | |
| Margin | | + | 3 | - | ⊦7 | + | 10 | | | | | |

+3 +0.3

Per Game



+0.6

+0.8

DT Tom Pandolf earned Sports Network All-America honors.

| 21.10111.4 | DEFENSE | | | | | | | | | | |
|----------------------|----------|----------|-------------|-------|-------------|---------|---------|---------|--------|--|--|
| | UT | AT | TT | SACKS | TFL | FF | RF | PB | вк | | |
| Justin Brancaccio | 35 | 56 | 91 | 1.0 | 4.0 | 1 | 1 | 2 | 0 | | |
| Dave Casale | 40 | 34 | 74 | 0.0 | 4.0 | 1 | 1 | 7 | 1 | | |
| Dave West | 35 | 31 | 66 | 1.5 | 6.0 | 2 | 1 | 2 | 0 | | |
| Tom Pandolf | 22 | 44 | 66 | 2.5 | 6.5 | 2 | 1 | 4 | 0 | | |
| Mike Kelly | 24 | 28 | 52 | 5.5 | 6.5 | 1 | 1 | 2 | 0 | | |
| Mark Peretore | 22 | 29 | 51 | 0.0 | 3.5 | 1 | 1 | 5 | 0 | | |
| Rich Duff | 18 | 28 | 46 | 1.0 | 5.0 | 0 | 0 | 0 | 0 | | |
| Chris Simpson | 16 | 22 | 38 | 1.0 | 1.5 | 1 | 0 | 0 | 0 | | |
| Eddie Delaney | 7 | 30 | 37 | 1.5 | 2.0 | 0 | 0 | 6 | 0 | | |
| Trevor Anderson | 14 | 23 | 37 | 2.5 | 5.0 | 0 | 0 | 0 | 0 | | |
| Ross Bertrand | 20 | 16 | 36 | 0.0 | 0.0 | 1 | 0 | 4 | 1 | | |
| Chris Blais | 15 | 16 | 31 | 1.5 | 2.0 | 0 | 0 | 1 | 0 | | |
| Jean Juste | 16 | 11 | 27 | 0.0 | 0.5 | 0 | 0 | 3 | 0 | | |
| Emerson Kinsey | 12 | 13 | 25 | 2.0 | 3.5 | 0 | 1 | 6 | 1 | | |
| L.B. McCloskey | 15 | 6 | 21 | 0.0 | 0.0 | 0 | 0 | 2 | 0 | | |
| Tony Sparano | 5 | 13 | 18 | 0.0 | 1.0 | 1 | 0 | 0 | 0 | | |
| Daniel Avery | 15 | 2 | 17 | 0.0 | 0.0 | 1 | 0 | 4 | 0 | | |
| Jake Ciccarello | 5 | 9 | 14 | 1.0 | 1.0 | 0 | 0 | 0 | 0 | | |
| Chris Wilk | 5 | 7 | 12 | 0.5 | 1.0 | 0 | 0 | 0 | 0 | | |
| Raymond Dorcely | 9 | 2 | 11 | 0.0 | 1.0 | 0 | 0 | 0 | 0 | | |
| Marc Wargo | 6 | 5 | 11 | 1.0 | 1.0 | 0 | 1 | 1 | 0 | | |
| Garrett Askew | 4 | 6 | 10 | 0.0 | 0.0 | 1 | 0 | 0 | 0 | | |
| Justin Petersen | 2 | 6 | 8 | 0.0 | 0.0 | 1 | 0 | 0 | 0 | | |
| Kyle Hussey | 3 | 5 | 8 | 0.5 | 1.0 | 0 | 0 | 0 | 0 | | |
| Kareem Cooper | 5 | 2 | 7 | 0.0 | 0.0 | 0 | 0 | 0 | 0 | | |
| Jeff Benway | 5 | 2 | 7 | 0.0 | 0.0 | 0 | 0 | 0 | 0 | | |
| Nick Krajacic | 4 | 2 | 6 | 0.5 | 0.5 | 0 | 0 | 1 | 0 | | |
| Zach Gallo | 1 | 4 | 5 | 0.5 | 0.5 | 0 | 0 | 1 | 0 | | |
| Wil Moushey | 2 | 2 | 4 | 0.0 | 0.0 | 0 | 0 | 0 | 0 | | |
| Herb Glass | 3 | 0 | 3 | 0.0 | 0.0 | 0 | 0 | 0 | 0 | | |
| Daniel Bocanegra | 2 | 0 | 2 | 0.0 | 0.0 | 0 | 0 | 0 | 0 | | |
| Alfred Pryor | 1 | 1 | 2 | 0.0 | 0.0 | 0 | 0 | 0 | 0 | | |
| Dan Archer | 2 | 0 | 2 | 0.0 | 0.0 | 0 | 0 | 0 | 0 | | |
| Kyle O'Keefe | 1 1 | 0 0 | 1 1 | 0.0 | 0.0 | 0 0 | 0 | 0 | 0 0 | | |
| Erasto Nova | - | - | | 0.0 | 0.0 | - | 0 | 1 | - | | |
| Others (7) ALBANY | 4 396 | 1 456 | 5 852 | 0.0 | 0.0 57.0 | 2 15 | 1 10 | 0 52 | 2 5 | | |
| | | | 852 1028 | 24.0 | | | | | 5 5 | | |
| OPPONENTS | 406 | 622 | 1028 | 19.0 | 52.0 | 5 | 6 | 28 | 5 | | |

www.ualbanysports.com

2008 Season Review

GAME 1

Albany (0-1)

#5 MASSACHUSETTS 28, UALBANY 16 August 30 @ McGuirk Alumni Stadium, 6:05 p.m.

q

| Massachusetts (1-0) | 0 | 14 | 7 | 7 | - | 28 |
|--|---|--|------------------------------|---|-------------------------|--------------------------------|
| UA - McCarty 52 pass UA - Safety, fumbled p UM - Jorgensen 2 pass UM - Nelson 2 pass fro UM - Nelson 64 run (C UA - McCarty 24 run (C UM - Horne 17 pass fro | unt out s from om Coh uko kic Glass k | : of end : Cohen (nen (Cuł ck) ick) | zone Cuko kic ko kick) | , | 6:48, 11:39 6:38, | 9, 2nd 2nd 1, 3rd 3rd |
| ent neme n pase in | | | | | | -, |

٥

7

0

_

16

INDIVIDUAL LEADERS

RUSHING - Albany: McCarty 24-125, Simmons 8-41, Esposito 8-11, Gannon 3-4. Massachusetts: Nelson 20-171, Coen 3-20, Davis 7-19, White 3-7, Zardas 2-2.

PASSING - Albany: Esposito 30-16-2, 172. Massachusetts: Coen 20-10-0, 92.

RECEIVING - **Albany:** Bush 5-21, McCarty 4-72, Miles 2-48, Smith 2-18, Kenneally 1-7, Poore 1-5, Bocanegra 1-1. **Massachusetts:** Horne 4-27, Nelson 2-12, Jorgensen 1-7, Talley 1-20, Zardas 1-16. ATTENDANCE - 15,112 (Partly Cloudy, 78 degrees).

GAME 2

UALBANY 22, HOFSTRA 16 (OT) September 13 @ Shuart Stadium, 7:07 p.m.

| Albany (1-1) | 7 | 0 | 9 | 0 | 6 | _ | 22 | | |
|--|-----------|-----------|---------|----------|--------|-----------|--------|--|--|
| Hofstra (0-2) | 6 | 3 | 0 | 7 | 0 | — | 16 | | |
| HU - Weaver 13 pass from Christopher (kick blocked) 10:28, 1st | | | | | | | | | |
| UA - Esposito | 1:04, 1st | | | | | | | | |
| • | | <i>,</i> | | | | | | | |
| HU - Hanly 25 | | | | | | 1:24, 2nd | | | |
| UA - Safety, qu | arterba | ick fumb | led sna | ıp in en | d zone | 6:18 | , 3rd | | |
| UA - Esposito | 1 run (C | alass kio | :k) | | | 2:12 | , 3rd | | |
| HU - Jackolski | 3 run (| Hanly ki | ck) | | | 10:3 | 4, 4th | | |
| UA - McCarty 7 run (no kick) OT | | | | | | | | | |

INDIVIDUAL LEADERS

RUSHING - **Albany:** McCarty 27-178, Simmons 8-25, Gannon 3-3, Esposito 6-3. **Hofstra:** Benjamin 19-69, Christopher 19-44, Jackolski 8-19.

PASSING - Albany: Esposito 22-10-0, 102. Hofstra: Christopher 38-27-0, 272.

RECEIVING - Albany: Bush 6-58, Bocanegra 1-17, Lullen 1-10, Archer 1-10, McCarty 1-7. Hofstra: Nelson 9-85, Weaver 7-70, Lewis 3-51, Riley 3-27, Benjamin 3-22, Jackolski 1-13, Brownlee 1-4. ATTENDANCE - 5,111 (Cloudy, 71 degrees).

GAME 3

#10 NEW HAMPSHIRE 32, UALBANY 24 September 20 @ Cowell Stadium, 12:00 p.m.

| Albany (1-2) | 10 | 7 | 7 | 0 | _ | 24 |
|---|---|---|--|-----------------------------|--|--|
| New Hampshire (3-0) | 7 | 7 | 15 | 3 | | 32 |
| NH - Sicko 65 pass from UA - Glass 47 FG UA - McCarty 19 run (G UA - Esposito 11 run (G NH - Kackert 19 pass from NH - Sicko 24 pass from NH - Safety, punt snap UA - Kenneally 19 pass NH - Boyle 24 pass from NH - Manning 45 FG | ilass ki ilass ki rom To m Toma went ti s from I | ck) ck) man (M an (Mar nrough Esposite | anning nning kic end zon o (Glass | kick) k) e ⊧ kick) | 11:40 5:13 10:40 0:03 13:00 10:41 6:16 3:37 | 0, 2nd , 2nd 4, 3rd 5, 3rd , 3rd |

INDIVIDUAL LEADERS

RUSHING - Albany: McCarty 39-130, Esposito 6-22, Simmons 2-2, Gannon 2-2, West 1-(minus 4), Lynch 1-(minus-10). New Hamp-shire: Kackert 16-106, Simpson 13-64, Mangieri 2-11, Jellison 1-7, Toman 6-(minus-22).

PASSING - Albany: Esposito 31-21-0, 283. New Hampshire: Toman 33-21-2, 255.

RECEIVING - Albany: Bush 6-109, Smith 4-38, Bocanegra 3-65, McCarty 3-18, Kenneally 2-28, Poore 2-20, Archer 1-5. New Hampshire: Boyle 7-79, Sicko 5-104, Kackert 4-53, O'Brien 4-11, Jellison 1-8.

ATTENDANCE - 7,215 (Sunny, 65 degrees).

GAME 4

#17 DELAWARE 38, UALBANY 7 September 27 @ Delaware Stadium, 6:00 p.m.

| Albany (1-3) Delaware (2-2) | 0 7 | 7 7 | 0 10 | 0 14 | _ | 7 38 | | | |
|--|--------|--------|---------|---------|---|---------|--|--|--|
| DE - Smith 1 run (Striefsky kick)7:06, 1stUA - McCarty 1 run (Glass kick)14:21, 2ndDE - Grant 60 interception return (Striefsky kick)8:42, 2ndDE - Johnston 20 pass from Schoenhoft (Striefsky kick) | | | | | | | | | |
| DE - Striefsky 43 FG DE - Smith 3 run (Striefsky kick) DE - Smith 3 run (Striefsky kick) DE - Butler 4 run (Striefsky kick) 8:19, 4th | | | | | | | | | |

INDIVIDUAL LEADERS

RUSHING - Albany: McCarty 22-47, Esposito 8-9, Simmons 2-1. Delaware: Michaud 10-65, Smith 17-59, Jabbie 10-38, Ritacco 2-31, Schoenhoft 4-16, Butler 5-11, Duncan 2-7.

PASSING - Albany: Esposito 20-10-1, 99, Blasinsky 2-1-0, 3. Delaware: Schoenhoft 16-10-1, 166, Ritacco 1-1-0, 15.

RECEIVING - **Albany:** Bush 3-17, Miles 2-31, McCarty 2-15, Lullen 2-14, Smith 1-14, Archer 1-2. **Delaware:** Love 4-98, Michaud 3-14, Duncan 1-20, Johnston 1-20, Butler 1-15, Agnone 1-14. ATTENDANCE - 22,196 (Cloudy, 73 degrees, Light Rain).

GAME 5 UALBANY 33, DUQUESNE 23 October 4 @ Rooney Field, 1:00 p.m.

| Albany (2-3) | 7 | 13 | 0 | 13 | _ | 33 |
|---|---|--|----------------------------------|----|---|---|
| Duquesne (2-2) | 7 | 10 | 0 | 6 | | 23 |
| DU - Williams 20 run (Tr UA - Simmons 2 run (Gla UA - Esposito 2 run (Gla DU - Carter 42 pass fron DU - Troyan 20 FG UA - McCarty 24 pass fron UA - Bush 5 pass from E UA - Petersen 2 pass fro DU - Bunevich 41 pass f | ass kic ss kicl n Dixo om Es sposit | k) () n (Troyar posito (ki co (kick fa posito (Gl | ick failed ailed) ass kick | () | 9:59, 2:35, 11:39 10:12 4:09, 0:58, 8:15, 3:54, 2:35, | 1st , 2nd , 2nd 2nd 2nd 4th 4th |

INDIVIDUAL LEADERS

RUSHING - **Albany:** McCarty 37-230, Simmons 7-18, Gannon 7-13, Esposito 7-13. **Duquesne:** Williams 17-65, Hough 4-6, Dixon 8-(minus 17).

PASSING - Albany: Esposito 18-10-0, 38. Duquesne: Dixon 46-21-3, 338.

RECEIVING - Albany: McCarty 3-40, Archer 2-17, Smtih 2-6, Bush 1-5, Petersen 1-2. Duquesne: Bunevich 8-163, Carter 6-98, Roberson 4-51, Roorback 2-22, Rasky 1-4.

ATTENDANCE - 1,682 (Partly Cloudy, 55 degrees).



GAME 6 UALBANY 24, CENTRAL CONNECTICUT STATE 22 October 11 @ University Field, 1:07 p.m.

| Central Conn. (4-2) | 6 | 3 | 0 | 13 | _ | 22 | |
|-------------------------|------------|-----------|-----------|--------|-----------|--------|--|
| Albany (3-3) | 7 | 10 | 7 | 0 | _ | 24 | |
| | | | | | | | |
| CC - Izzo 24 FG | | | | | 10:2 | 9, 1st | |
| UA - Esposito 1 run (Ly | ynch ki | ck) | | | 6:44, 1st | | |
| CC - Izzo 36 FG | 0:30, 1st | | | | | | |
| UA - Lynch 19 FG | 9:32 | , 2nd | | | | | |
| CC - Izzo 26 FG | | | | | 3:45 | , 2nd | |
| UA - Poore 11 pass fro | om Esp | osito (Ly | nch kicł | <) | 0:03 | , 2nd | |
| UA - McCarty 72 pass | from E | sposito | (Lynch k | (ick) | 2:06, 3rd | | |
| CC - Mallory 6 run (Izz | 10:52, 4th | | | | | | |
| CC - Rossnagle 14 pa | ss from | n Wanke | t (pass f | ailed) | 0:55 | , 4th | |

INDIVIDUAL LEADERS

RUSHING - **Central Conn. State:** Mallory 26-109, Richardson 5-20, Wanket 6-17, Norris 6-11, Vargas 1-3. **Albany:** McCarty 28-101, Gannon 2-28, Simmons 4-16, Esposito 6-(minus 6).

PASSING - Central Conn. State: Wanket 24-16-0, 198, Norris 3-2-0, 11. Albany: Esposito 26-17-2, 254.

RECEIVING - **Central Conn. State:** Colagiovanni 5-71, Paul 4-49, Mallory 4-18, Roberts 3-35, Rossnagle 1-14, Gomes 1-8. **Albany:** Bush 6-63, Poore 4-47, McCarty 3-96, Petersen 2-16, Lullen 1-20, Smith 1-12.

ATTENDANCE - 2,436 (Sunny, 62 degrees).

GAME 7

UALBANY 26, SACRED HEART 21 October 18 @ Campus Field, 1:02 p.m.

| Albany (4-3) | 7 | 3 | 7 | 9 | - | 26 | |
|-------------------------|------------|----------|-----------|------|-----------|-------|--|
| Sacred Heart (6-1) | 0 | 14 | 0 | 7 | - | 21 | |
| UA - Esposito 1 run (Gl | 3:08, 1st | | | | | | |
| SH - Jones 2 run (Schr | 14:31, 2nd | | | | | | |
| UA - Glass 22 FG | 9:14, 2nd | | | | | | |
| SH - Kemp 8 pass from | | • | der kick) | | 4:39, 2nd | | |
| UA - McCarty 2 run (Gl | 9:52 | , 3rd | | | | | |
| UA - Glass 34 FG | 14:5 | 5, 4th | | | | | |
| UA - Esposito 18 run (p | 10:1 | 8, 4th | | | | | |
| SH - Tedesco 19 pass | from F | ink (Sch | roeder k | ick) | 4:40 | , 4th | |

INDIVIDUAL LEADERS

RUSHING - Albany: McCarty 32-207, Esposito 8-65, Simmons 6-34, Gannon 5-16. Sacred Heart: Jones 16-46, Friedman 1-6, Fink 1-1.

PASSING - Albany: Esposito 25-17-2, 184. Sacred Heart: Fink 34-25-1, 247.

RECEIVING - Albany: Bush 5-47, McCarty 3-31, Poore 3-24, Bocanegra 2-62, Lullen 2-9, Smith 1-9, Petersen 1-2. Sacred Heart: Tedesco 8-101, Jones 7-70, Patterson 3-28, Coles 3-25, Kemp 3-14, Stripe 1-9.

ATTENDANCE - 3,369 (Sunny, 56 degrees).


GAME 8

UALBANY 27, SAINT FRANCIS, PA. 3 October 25 @ University Field, 4:07 p.m.

| Saint Francis (0-8) | 0 | 3 | 0 | 0 | _ | 3 |
|---|---------------------|------------------|---|---|--------------------------------------|-------------------|
| Albany (5-3) | 21 | 0 | 0 | 6 | | 27 |
| UA - McCarty 22 pass UA - Gannon 45 run (UA - Bush 58 pass fro SF - Campbell 34 FG UA - McCarty 1 run (r | Glass ki om Espo | ck) sito (Gla | | , | 9:49 7:32 0:30 9:22 7:53 | 1st 1st 2nd |

INDIVIDUAL LEADERS

RUSHING - Saint Francis: Yearwood 13-31, Williams 9-19, Sipe 16-18. Albany: McCarty 31-122, Gannon 2-48, Simmons 7-6, Esposito 6-2.



UAlbany averaged 3,156 fans in five games at University Field.

PASSING - Saint Francis: Sipe 23-9-2, 77. Albany: Esposito 11-7-1, 134.

RECEIVING - Saint Francis: Zarnich 3-40, Winston 2-19, Colmer 2-12, Yearwood 1-6, Williams 1-0. Albany: Bush 3-81, Bocanegra 1-22, McCarty 1-22, Petersen 1-5, Poore 1-4.

ATTENDANCE - 5,284 (Cloudy, Rain, Windy, 62 degrees).

GAME 9 UALBANY 35, MONMOUTH 17 November 1 @ University Field, 1:00 p.m.

| Monmouth (5-4) | 7 | 7 | 3 | 0 | — | 17 |
|------------------------|------------|-----------|----|----|---|----|
| Albany (6-3) | 0 | 0 | 14 | 21 | — | 35 |
| | | | | | | |
| MU - Romeo 21 pass f | ick) | 9:46, 1st | | | | |
| MU - Nalbone 15 pass | 10:23, 2nd | | | | | |
| UA - Bush 6 pass from | 10:52, 3rd | | | | | |
| UA - Bush 17 run (Glas | 6:26, 3rd | | | | | |
| MU - Weingart 27 FG | 4:20, 3rd | | | | | |
| UA - Esposito 1 run (G | 14:55, 4th | | | | | |
| UA - McCarty 14 run (C | 6:14 | , 4th | | | | |
| UA - Esposito 1 run (G | 2:00 | , 4th | | | | |

INDIVIDUAL LEADERS

RUSHING - Monmouth: Sinisi 27-118, Giles 4-25, Burke 1-(minus-7). Albany: McCarty 31-208, Esposito 11-37, Bush 1-17, Simmons 3-10, Gannon 1-1. PASSING - Monmouth: Burke 28-17-0, 141. Albany: Esposito 20-13-0, 107. RECEIVING - Monmouth: Kiley 4-37, Yudin 4-27, Nalbone 3-37,

Receiving - Moninoutri: Kiey 4-07, Hudin 4-27, Natione 3-37, Romeo 2-26, Sinisi 2-3, Salomon 1-9, D'Urso 1-2. Albany: Bush 9-83, McCarty 2-10, Archer 1-8, Poore 1-6. ATTENDANCE - 3,526 (Partly Cloudy, 50 degrees).

......

GAME 10 UALBANY 41, ROBERT MORRIS 7 November 8 @ Joe Walton Stadium, 1:00 p.m.

| Albany (7-3) | 14 | 7 | 17 | 3 | _ | 41 |
|--|---|------------------------------------|----|---|------|--|
| Robert Morris (4-6) | 0 | 7 | 0 | 0 | | 7 |
| UA - McCarty 26 run (G UA - Esposito 1 run (Gl RM - Murray 1 run (Cla UA - Bocanegra 16 pas UA - Glass 27 FG UA - Casale 23 intercep UA - Gannon 40 run (G UA - Glass 25 FG | ass kic wson k s from otion re | :k) (ick) Esposi eturn (G | , | , | 0:02 | , 1st 6, 2nd , 2nd 2, 3rd , 3rd , 3rd |

INDIVIDUAL LEADERS

RUSHING - Albany: McCarty 25-129, Gannon 3-53, Simmons 5-43, Harper 5-23, Blasinsky 2-22, Di Lella 1-3, Esposito 7-2. Robert Morris: Russ 19-66, Link 2-9, Johnson 2-7, Kastelic 2-5, Murray 2-1, Cwalinski 7-(minus-29).

PASSING - Albany: Esposito 24-16-0, 201, Blasinsky 1-1-0, 11. Robert Morris: Cwalinski 27-12-3, 156. RECEIVING - Albany: Bush 4-72, Petersen 3-33, McCarty 3-30, Poore 2-33, Archer 2-19, Bocanegra 1-16, Lullen 1-8, Simmons 1-1. Robert Morris: Evers 6-89, Green 2-18, O'Quinn 1-18, Coleman 1-13, King 1-12, Johnson 1-6. ATTENDANCE - 1,021 (Overcast, 51 degrees).

GAME 11 **UALBANY 30, WAGNER 11** November 15 @ University Field, 1:00 p.m.

| Wagner (3-8) Albany (8-3) | 0 3 | 5 13 | 0 7 | 6 7 | _ | 11 30 |
|--|--------------------------------|-----------------------------|----------|--------|------------------------------|-------------------------------------|
| UA - Glass 49 FG WC - Ortiz 31 FG UA - Bush 35 pass froi WC - Joseph defensiv UA - McCarty 11 run ((UA - Avery 56 intercep UA - Bush 27 pass froi | e PAT r Glass k tion ret | return ick) :urn (Gla | ss kick) | 1) | 13:2 13:2 1:16 8:43 | 7, 2nd 6, 2nd 6, 2nd , 2nd |
| WC - Mizell 2 pass from | 3:00 | , | | | | |

INDIVIDUAL LEADERS

RUSHING - Wagner: Young 17-65, Newberry 4-26, Middleton 8-9, Abbey 2-(minus-13). Albany: McCarty 28-104, Simmons 4-29, Blasinsky 2-12, Gannon 3-1, Petersen 1-0.

PASSING - Wagner: Farnsworth 12-2-2, 15; Abbey 7-2-1, 8; Newberry 18-7-0, 46. Albany: Esposito 25-15-0, 197; Blasinsky 1-0-0,

RECEIVING - Wagner: Woods 4-29, O'Reilly 2-15, Middleton 2-14, Collins 2-9, Mizell 1-2. Albany: Bush 10-141, Kenneally 3-43, Poore 1-7, Archer 1-6.

ATTENDANCE - 2,317 (Cloudy, Rain, 61 degrees).

GAME 12 (Gridiron Classic) UALBANY 28. JACKSONVILLE 0 December 6 @ University Field, 1:35 p.m.

| Jacksonville (9-4) | 0 | 0 | 0 | 0 | _ | 0 |
|--|------------------------------|-------|---|----|---|----|
| Dayton (11-1) | 7 | 0 | 7 | 14 | | 28 |
| UA - McCarty 16 run (UA - McCarty 1 run (G UA - McCarty 3 run (G UA - McCarty 3 run (G | 12:2 4:19 8:07 7:25 | , 4th | | | | |

INDIVIDUAL LEADERS

RUSHING - Jacksonville: Small 16-46, Laster 5-15, McGregor 8-14, Philpart 1-4, Kornhauser 1-3, Stepelton 1-3. Albany: McCarty 33-271, Gannon 6-31, Simmons 4-15, Blasinsky 1-5.

PASSING - Jacksonville: McGregor 25-10-1, 113, Stepelton 12-4-1, 31. Albany: Esposito 25-15-2, 141, Blasinsky 3-1-0, 3. RECEIVING - Jacksonville: Bell 3-66, Tribble 3-27, Small 3-3, Philpart 2-11, Sumter 1-18, Finkley 1-11, Laster 1-8. Albany: Bush 9-97, Bocanegra 2-19, McCarty 2-15, Kenneally 2-10, Weaver 1-3. ATTENDANCE - 2,264 (Cloudy, 34 degrees)



THE LAST TIME...

INTERCEPTION FOR TOUCHDOWN

| Albany: | Daniel Avery, 56 yards vs. Wagner, | | | | | |
|---------|---------------------------------------|--|--|--|--|--|
| | University Field, 11-15-08 | | | | | |
| Opp.: | Tyrone Grant of Delaware, 60 yards at | | | | | |
| | Delaware Stadium, 9-27-08 | | | | | |
| | | | | | | |

KICKOFF RETURN FOR TOUCHDOWN

- Albany: Mike Wall, 77 yards vs. St. Francis, Pa., University Field, 10-21-06
- Kareem Huggins of Hofstra, 98 yards at Opp.: University Field, 9-15-07

FUMBLE RETURN FOR TOUCHDOWN

- Albany: George Williams, 37 yards vs. Central Conn. State, Arute Field, 11-17-07
- Cory Giddings of Stony Brook, Opp.: 34 yards at LaValle Stadium, 10-7-06

PUNT RETURN FOR TOUCHDOWN

- Albany: Troy Rhett, 54 yards vs. Stonehill, University Field, 10-31-98
- Opp.: Arel Gordon of Maine, 57 yards at Fitzpatrick Stadium, 10-1-05

BLOCKED PUNT - RETURN FOR TOUCHDOWN

- Albany: Jelani Dandles, 25 yards vs. St. John's,
- DaSilva Memorial Field, 10-13-00 Michael Scott of Sacred Heart, 38 yards at Opp.:
- Campus Field, 10-21-00

100-YARD RUSHING GAME

Albany: David McCarty, 271 yards vs. Jacksonville, University Field, 12-6-08

David Sinisi of Monmouth, 118 yards Opp.: at University Field, 11-1-08

200-YARD RUSHING GAME

- Albany: David McCarty, 271 yards vs. Jacksonville, University Field, 12-6-08
- Conte Cuttino of Stony Brook, 204 yards at Opp.: University Field, 10-6-07

100-YARD RECEIVING GAME

Albany: Tim Bush, 141 yards vs. Wagner, University Field, 11-15-08

Steve Tedesco of Sacred Heart, 101 yards Opp.: at Campus Field, 10-18-08

200-YARD PASSING GAME

- Albany: Vinny Esposito, 201 yards vs. Robert Morris, Joe Walton Stadium, 11-8-08
- Dale Fink of Sacred Heart, 247 yards at Opp.: Campus Field, 10-18-08

300-YARD PASSING GAME

- Albany: Joe Savino, 314 yards vs. American International, Miller Field, 11-22-97
- Connor Dixon of Duquesne, 338 yards at Opp.: Rooney Field, 10-4-08

GEORGIA SOUTHERN MASSACHUSETTS

Game 1

September 5, 6:00 p.m. Paulson Stadium, Statesboro, Ga.



Chris Hatcher

GENERAL INFORMATION

Location: Statesboro, Ga. 30460 Enrollment: 17,764 Colors: Blue, White Nickname: Eagles Conference: Southern Affiliation: NCAA Division I FCS Stadium: Allen E. Paulson Stadium (18,000) Athletic Director: Sam Baker SID/Football Contact: Patrick Osterman Office Phone: (912) 478-0352 SID Fax: (912) 478-0046 E-Mail: prosterman@ georgiasouthern.edu

FOOTBALL FACTS

Head Coach: Chris Hatcher (Valdosta State '95) Record at GSU: 13-9 (2 years) Career Record: 89-21 (9 years) Office Phone: (912) 478-5522 Basic Offense: Multiple Basic Defense: Multiple 2008 Record: 6-5 2008 Conference Record: 4-4 (tie, 4th) Lettermen Returning/Lost: 40/32 Starters Returning: 14 Top Players: Lee Chapple (So., QB), Dion Dubose (So., LB), Trey Dunmon (Sr., OL), Cole Fountain (Sr., OL), J.B. Shippy (So., LB), Derek Heyden (Sr., DB), Adam Urbano (So., RB), Ronnie Wiggins (Sr., DB), Darrel Pasco (Sr., DB)

2009 SCHEDULE

| S5 | Albany | 6:00 |
|-----|-----------------------|------|
| S12 | at South Dakota State | 7:00 |
| S19 | Western Carolina | 1:00 |
| S26 | at Elon | 1:00 |
| O3 | at Wofford | 1:00 |
| O10 | at North Carolina | 1:00 |
| O17 | Chattanooga | 1:00 |
| O24 | at Appalachian State | 1:00 |
| N7 | at Samford | 1:00 |
| N14 | Furman | 1:00 |
| N21 | The Citadel | 1:00 |

2008 RESULTS (6-5)

| at Georgia | Ľ | 21-45 |
|--------------------------|---|-------|
| Austin Peay | W | 34-20 |
| Northeastern (OT) | W | 34-27 |
| at Elon | L | 20-22 |
| Wofford (OT) | L | 37-38 |
| at Chattanooga | W | 52-28 |
| Appalachian State | L | 36-37 |
| at Western Carolina (OT) | W | 38-31 |
| at The Citadel (3OT) | W | 44-41 |
| Samford | L | 17-27 |
| at Furman | W | 17-10 |
| | | |

Series Record: DNP.

Game 2

September 12, 6:00 p.m. McGuirk Stadium, Amherst, Mass.



Kevin Morris

GENERAL INFORMATION

Location: Amherst, Mass. 01003 Enrollment: 23,137 Colors: Maroon, White Nickname: Minutemen Conference: Colonial Athletic Association (CAA) Affiliation: NCAA Division I FCS Stadium: McGuirk Alumni Stadium (17,000) Athletic Director: John McCutcheon SID/Football Contact: Jason Yellin Office Phone: (413) 545-2439 SID Fax: (413) 545-1556 E-Mail: jyellin@admin.umass.edu

FOOTBALL FACTS

Head Coach: Kevin Morris (Williams '86) Record at UM: First Season Career Record: 24-32 (5 years) Office Phone: (413) 545-2000 2008 Record: 7-5 2008 Conference Record: 4-4 (North-3rd) Lettermen Returning/Lost: 53/17 Starters Returning: 15 Top Returnees: Tony Nelson (Sr., TB), Vladimir Ducasse (Sr., OL), Jeromy Miles (Sr., DB), Victor Cruz (Sr., WR), Josh Jennings (Sr., LB), Kyle Harrington (Sr., DL), Jeremy Horne (Sr., WR)

2009 SCHEDULE

| S5 | at Kansas State | 7:10 |
|-----|-----------------|-------|
| S12 | Albany | 6:00 |
| S19 | Rhode Island | 3:30 |
| S26 | Stony Brook | 6:00 |
| O10 | at Delaware | 6:00 |
| 017 | New Hampshire | 3:30 |
| O24 | at Richmond | 3:00 |
| O31 | at Maine | 3:30 |
| N7 | Northeastern | 12:00 |
| N14 | James Madison | 12:00 |
| N21 | at Hofstra | 1:00 |
| | | |

2008 RESULTS (7-5)

| Albany | W | 28-16 |
|------------------|---|-------|
| at Holy Cross | W | 45-42 |
| at James Madison | L | 38-52 |
| at Texas Tech | L | 14-56 |
| Delaware | W | 17-7 |
| at Northeastern | W | 28-24 |
| Richmond | L | 15-30 |
| Bryant | W | 7-42 |
| at Rhode Island | W | 49-0 |
| Maine | L | 20-21 |
| at New Hampshire | L | 21-52 |
| Hofstra | W | 28-14 |
| | | |

Series Record: Massachusetts leads, 2-0.

MAINE Game 3

September 19, 4:00 p.m. University Field, Albany, N.Y.



Jack Cosgrove

GENERAL INFORMATION

Location: Orono. Maine 04469 Enrollment: 12,000 Colors: Navy Blue, Maine 'Sky' Blue & White Nickname: Black Bears Conference: Colonial Athletic Association (CAA) Affiliation: NCAA Division I FCS Stadium: Alfond Stadium (10,000) Athletic Director: Blake James Football Contact: Doug DeBiase Office Phone: (207) 581-3596 SID Fax: (207) 581-3297 E-Mail: doug.debiase@umit.maine.edu

FOOTBALL FACTS

Head Coach: Jack Cosgrove (Maine '78) Record at ME: 88-95 (16 years) Career Record: 88-95 (16 years) Basic Offense: Spread Basic Defense: Multiple 2008 Record: 8-5 (NCAA) 2008 Conference Record: 5-3 (North-2nd) Lettermen Returning/Lost: 39/15 Starters Returning: 15 Top Returnees: Jared Turcotte (So., FB), Matt Barber (Jr., OL), Tyler Eastman (Sr., OL), Jordan Stevens (Sr., DL), Mark Masterson (Sr., LB), Raibonne Charles (So., DL)

2009 SCHEDULE

| S3 | St. Cloud State | 7:00 |
|-----|------------------|-------|
| S12 | at Northeastern | 1:00 |
| S19 | Albany | 4:00 |
| S26 | at Syracuse | TBA |
| O3 | Delaware | 6:00 |
| O10 | at Hofstra | 1:00 |
| 017 | Richmond | 12:00 |
| O31 | Massachusetts | 3:30 |
| N7 | at James Madison | 3:00 |
| N14 | Rhode Island | 12:00 |
| N21 | at New Hampshire | 12:00 |
| | | |

2008 RESULTS (8-5)

| | - (| -, |
|-------------------------|-----|-------|
| at Iowa | Ĺ | 3-46 |
| at Monmouth | W | 21-17 |
| Stony Brook | W | 28-13 |
| at Richmond | L | 17-44 |
| James Madison | L | 10-24 |
| at Delaware | W | 27-10 |
| Hofstra (OT) | W | 41-40 |
| Northeastern | W | 20-0 |
| lona | W | 55-7 |
| at Massachusetts | W | 21-20 |
| at Rhode Island | W | 37-7 |
| New Hampshire | L | 24-28 |
| at Northern Iowa (NCAA) | L | 15-40 |
| | | |

Series Record: Series tied, 1-1.

SACRED HEART

Game 4

September 26, 4:00 p.m. University Field, Albany, N.Y.



Paul Gorham

GENERAL INFORMATION

Location: Fairfield, Conn. 06825 Enrollment: 3,465 Colors: Red, White Nickname: Pioneers Conference: Northeast (NEC) Affiliation: NCAA Division | FCS Stadium: Campus Field (4,000) Athletic Director: C. Donald Cook SID/Football Contact: Bill Peterson Office Phone: (203) 396-8125 SID Fax: (203) 371-7889 E-Mail: petersonb2@sacredheart.edu

FOOTBALL FACTS

Head Coach: Paul Gorham (New Hampshire '84) Record at SHU: 23-30 (5 years) Career Record: 23-30 (5 years) Office Phone: (203) 365-8105 Basic Offense: Multiple Basic Defense: 3-4 2008 Record: 8-3 2008 Conference Record: 4-3 (tie, 3rd) Starters Returning: 16 Top Returnees: Steve Tedesco (Sr., WR), Dale Fink (Jr., QB), Garry Coles (So., RB), Tony Patterson (Jr., WR), Justin Smith (Jr., OG), Bill O'Brien (Sr., DE), Andre Isla (Sr., CB), Brian Flumere (Jr., OLB), Chansler Davis (Sr., OLB)

2009 SCHEDULE

| S5 S12 S26 | Marist at Holy Cross at Albany | 6:00 1:00 4:00 |
|------------------|--------------------------------------|----------------------|
| O3 | at Central Conn. State | 1:00 |
| O10 O17 | St. Francis, Pa. Monmouth | 12:00 1:00 |
| O24 | at Wagner | 1:00 |
| O31 | at Robert Morris | 1:00 |
| N7 | Bryant | 1:00 |
| N14 | Duquesne | 12:00 |

2008 RESULTS (8-3)

| Assumption | W | 42-21 |
|---------------------|---|-------|
| Bentley | W | 21-10 |
| at lona | W | 44-24 |
| at Marist | W | 28-16 |
| Robert Morris | W | 31-28 |
| at St. Francis, Pa. | W | 41-24 |
| Albany | L | 21-26 |
| Duquesne | W | 29-17 |
| Wagner | W | 42-20 |
| at Monmouth | L | 7-19 |
| Central Conn. State | L | 14-49 |
| | | |

Series Record: UAlbany leads, 9-2.

ST. FRANCIS, PA.

Game 5

October 3, 1:00 p.m. DeGol Field, Loretto, Pa.



Dave Opfar

GENERAL INFORMATION Location: Loretto, Pa. 15940 Enrollment: 2,000 Colors: Red, White Nickname: Red Flash Conference: Northeast (NEC) Affiliation: NCAA Division I FCS Stadium: DeGol Field (3,450) Athletic Director: Bob Krimmel Assistant SID/Football Contact: Ashley Bailey Office Phone: (814) 472-3916 SID Fax: (814) 472-3196 E-Mail: abailey@francis.edu

FOOTBALL FACTS

Head Coach: Dave Opfar (Penn State '83) Record at SFU: 15-59 (7 years) Career Record: 15-59 (7 years) Office Phone: (814) 472-3276 Basic Offense: Multiple Sets Basic Defense: 4-3 2008 Record: 0-11 2008 Conference Record: 0-7 (8th) Lettermen Returning/Lost: 41/6 Starters Returning: 20 Top Returnees: Scott Lewis (Jr., LB), Antoine Rivera (Sr., WR), George Little (Sr., QB), Omar Winston (Jr., WR), Matthew Parker (Jr., LB), Ryan Shepard (Jr., LB), Russel Fisher (Sr., DT), Cody Kekipi (Sr., C)

2009 SCHEDULE

| S5 | at New Hampshire | 12:00 |
|-----|---------------------|-------|
| S12 | Morehead State | 1:00 |
| S19 | at Northern Iowa | 5:05 |
| S26 | at Wagner | 1:00 |
| O3 | Albany | 1:00 |
| O10 | at Sacred Heart | 1:00 |
| 017 | at Robert Morris | 1:00 |
| O24 | Duquesne | 7:00 |
| N7 | Monmouth | 1:00 |
| N14 | at Bryant | 12:00 |
| N21 | Central Conn. State | 1:00 |

2008 RESULTS (0-11)

| at VMI | Ĺ | 0-49 |
|------------------------|-----|-------|
| Marist | L | 22-30 |
| at Duquesne | L | 7-21 |
| at Morehead State | L | 21-36 |
| at Monmouth | L | 15-42 |
| Sacred Heart | L | 24-41 |
| Wagner | L | 13-17 |
| at Albany | L | 3-27 |
| at Central Conn. State | e L | 0-36 |
| Robert Morris | L | 20-35 |
| Bryant | L | 0-23 |
| | | |

Series Record: UAlbany leads, 10-0.

DUQUESNE

Game 6 October 10, 1:00 p.m. University Field, Albany, N.Y.



Jerry Schmitt

GENERAL INFORMATION

Location: Pittsburgh, Pa. 15282 Enrollment: 10,160 Colors: Red, Blue Nickname: Dukes Conference: Northeast (NEC) Affiliation: NCAA Division I FCS Stadium: Arthur J. Rooney Athletic Field (4,500) Athletic Director: Greg Amodio SID/Football Contact: Dave Saba Office Phone: (412) 396-5861 SID Fax: (412) 396-6210 E-Mail: saba@dug.edu

FOOTBALL FACTS

Head Coach: Jerry Schmitt (Westminster '83) Record at DU: 23-17 (3 years) Career Record: 51-38 (9 years) Office Phone: (412) 396-1157 Basic Offense: Multiple Basic Defense: 4-3 2008 Record: 3-7 2008 Conference Record: 2-5 (6th) Starters Returning: 15 Top Returnees: Nathan Totino (Jr., OLB), Sean Bunevich (Sr., TE), Connor Dixon (Jr., QB), Kevin Rombach (Sr., QB), Cleodis Williams (Sr., TB), Mykol Gardiner (Sr., DT), Willie Milhouse (Jr., OLB), Aaron Fitzpatrick (So., CB)

2009 SCHEDULE

| S5 | Bucknell | 6:00 |
|-----|---------------------|-------|
| S12 | at Nicholls State | 2:00 |
| S19 | at Monmouth | 1:00 |
| S26 | at Dayton | 1:00 |
| O3 | Robert Morris | 1:00 |
| O10 | at Albany | 1:00 |
| 017 | Central Conn. State | 12:00 |
| O24 | at St. Francis, Pa. | 7:00 |
| O31 | Wagner | 12:00 |
| N14 | at Sacred Heart | 12:00 |
| N21 | Bryant | 12:00 |
| | | |

2008 RESULTS (3-7)

| | | / | |
|----------------------------------|---|-------|--|
| at Bucknell | Ĺ | 42-48 | |
| St. Francis, Pa. | W | 21-7 | |
| Dayton | W | 24-16 | |
| Albany | L | 23-33 | |
| at Robert Morris | L | 27-34 | |
| at Central Conn. State | L | 23-35 | |
| Sacred Heart | L | 17-29 | |
| at Bryant | L | 10-24 | |
| at Wagner | W | 14-0 | |
| Monmouth | L | 14-37 | |
| Series Beerdy UAlberry loads 2.0 | | | |

Series Record: UAlbany leads, 2-0.

BRYANT

Game 7 October 17, 1:00 p.m.

University Field, Albany, N.Y.



Marty Fine

GENERAL INFORMATION

Location: Smithfield, R.I. 02917 Enrollment: 3,200 Colors: Black, Gold, White Nickname: Bulldogs Conference: Independent Affiliation: NCAA Division I FCS Stadium: Bulldog Stadium (3,400) Athletic Director: Bill Smith SID/Football Contact: Jason Sullivan Office Phone: (401) 232-6072 SID Fax: (401) 232-6361 E-Mail: jsulliva@bryant.edu

FOOTBALL FACTS

Head Coach: Marty Fine (Western New Mexico '85) Record at BU: 34-18 (5 years) Career Record: 62-31 (9 years) Office Phone: (401) 232-6808 2008 Record: 7-4 2008 Conference Record: Independent Lettermen Returning/Lost: 56/20 Starters Returning: 17 Top Returnees: Jerell Smith (Sr., RB), Lindsey Gamble (Sr., RB), Ross Giffune (Sr., WR), Paul Polomski (Sr., LB), Andre Whyte (Sr., LB), Don Smith (Sr., DE), Pete Gauthier (Sr., DE), Pete Karafka (Sr., OL), John Tashjian (Sr., OL)

2009 SCHEDULE

| S5 | Southern Conn. State | 3:00 |
|-----|----------------------|-------|
| S12 | Hofstra | 1:00 |
| S26 | at Robert Morris | 1:00 |
| O3 | Wagner | 1:00 |
| O10 | at Fordham | 6:00 |
| O17 | at Albany | 1:00 |
| O24 | Central Conn. State | 1:00 |
| O31 | at Monmouth | 1:00 |
| N7 | at Sacred Heart | 1:00 |
| N14 | St. Francis, Pa. | 12:00 |
| N21 | at Duquesne | 12:00 |

2008 RESULTS (7-4)

| at Central Conn. State | L | 35-42 |
|------------------------|---|-------|
| Southern Conn. State | W | 39-36 |
| Merrimack | W | 20-7 |
| Monmouth | L | 17-30 |
| at Wagner | W | 24-14 |
| at Marist | L | 7-34 |
| Robert Morris | W | 20-7 |
| at Massachusetts | L | 7-42 |
| Duquesne | W | 24-10 |
| at Iona | W | 23-7 |
| at St. Francis, Pa. | W | 23-0 |
| | | |

Series Record: DNP.

MONMOUTH

Game 8

October 24, 1:00 p.m. Kessler Field, West Long Branch, N.J.



Kevin Callahan

GENERAL INFORMATION

Location: West Long Branch, N.J. 07764 Enrollment: 4,501 Colors: Midnight Blue, White Nickname: Hawks Conference: Northeast (NEC) Affiliation: NCAA Division I FCS Stadium: Kessler Field (4,600) Athletic Director: Dr. Marilyn McNeil SID/ Football Contact: Greg Viscomi Office Phone: (732) 571-4447 SID Fax: (732) 571-3535 E-Mail: gviscomi@monmouth.edu

FOOTBALL FACTS

Head Coach: Kevin Callahan (Rochester '77) Record at MU: 96-66 (16 years) Career Record: 96-66 (16 years) Office Phone: (732) 263-5179 Basic Offense: Multiple I Basic Defense: 4-3 2008 Record: 7-4 2008 Conference Record: 6-1 (2nd) Lettermen Returning/Lost: 64/16 Starters Returning: 13 Top Returnees: David Sinisi (Sr., RB), Kevin Sterling (Sr., OL), Shawn Wright (Sr., OL), David Kennedy (Sr., DL), Jose Gumbs (Sr., DB), Joe Cella (Jr., LB), Ken Amsel (Jr., DB), Chris Mastrangelo (So., LB)

2009 SCHEDULE

| LUUU UUIILBULL | | | |
|----------------|------------------------|-------|--|
| S5 | at Colgate | 6:00 | |
| S12 | at Coastal Carolina | 7:00 | |
| S19 | Duquesne | 1:00 | |
| S26 | at Old Dominion | 6:00 | |
| O10 | Wagner | 1:00 | |
| 017 | at Sacred Heart | 1:00 | |
| O24 | Albany | 1:00 | |
| O31 | Bryant | 1:00 | |
| N7 | at St. Francis, Pa. | 1:00 | |
| N14 | at Central Conn. State | 12:00 | |
| N21 | Robert Morris | 12:00 | |
| | | | |

2008 RESULTS (7-4)

| at Rhode Island | Ĺ | 21-24 |
|---------------------|---|-------|
| Maine | L | 17-24 |
| Coastal Carolina | L | 7-26 |
| at Bryant | W | 30-17 |
| at Robert Morris | W | 34-26 |
| St. Francis, Pa. | W | 42-15 |
| at Wagner | W | 31-17 |
| Central Conn. State | W | 30-20 |
| at Albany | L | 17-35 |
| Sacred Heart | W | 19-7 |
| at Duquesne | W | 37-14 |
| | | |

Series Record: UAlbany leads, 7-4.

CENTRAL CONN.

Game 9 October 31, 12:00 p.m. Arute Field, New Britain, Conn.





Jeff McInerney

GENERAL INFORMATION

Location: New Britain, Conn. 06050 Enrollment: 12,000 Colors: Blue, White Nickname: Blue Devils Conference: Northeast (NEC) Affiliation: NCAA Division I FCS Stadium: Arute Field (3,000) Interim Athletic Director: Paul Resetarits SID/Football Contact: Jason Stronz Office Phone: (860) 832-3057 SID Fax: (860) 832-3084 E-Mail: stronzjam@ccsu. edu

FOOTBALL FACTS

Head Coach: Jeff McInerney (Slippery Rock '82) Record at CCSU: 21-12 (3 years) Career Record: 21-12 (3 years) Office Phone: (860) 832-3064 Basic Offense: Multiple Basic Defense: Multiple 2008 Record: 7-4 2008 Conference Record: 4-3 (tie, 3rd) Lettermen Returning/Lost: 45/19 Starters Returning: 18 Top Returnees: James Mallory (Sr., RB), Hunter Wanket (Sr., QB), Ray Saunders (Sr., DE), Alondre Rush (Jr., DB), Jeff Marino (Jr., LB), Nick Colagiovanni (Sr., WR), Josue Paul (Jr., WR)

2009 SCHEDULE

| | LUUU UUIIEBUEE | | | |
|-----|---------------------|-------|--|--|
| S5 | at Lehigh | 12:30 | | |
| S12 | at William & Mary | 7:00 | | |
| S19 | at Columbia | 12:30 | | |
| O3 | Sacred Heart | 1:00 | | |
| O10 | Robert Morris | 12:00 | | |
| 017 | at Duquesne | 12:00 | | |
| O24 | at Bryant | 1:00 | | |
| O31 | Albany | 12:00 | | |
| N7 | at Wagner | 1:00 | | |
| N14 | Monmouth | 12:00 | | |
| N21 | at St. Francis, Pa. | 1:00 | | |

| 2008 RESULTS (7-4) | | | |
|------------------------|---|-------|--|
| Bryant | Ŵ | 42-35 | |
| at North Dakota State | L | 14-50 | |
| North Carolina Central | W | 35-23 | |
| at Delaware State | W | 28-10 | |
| Wagner | W | 35-10 | |
| at Albany | L | 22-24 | |
| Duquesne | W | 35-23 | |
| at Monmouth | L | 20-30 | |
| at Robert Morris | L | 14-27 | |
| St. Francis, Pa. | W | 36-0 | |
| at Sacred Heart | W | 49-14 | |

Series Record: UAlbany leads, 10-3.

ROBERT MORRIS WAGNER

Game 10

November 7, 1:00 p.m. University Field, Albany, N.Y.





Joe Walton

GENERAL INFORMATION

Location: Moon Township, Pa. 15108 Enrollment: 5,000 Colors: Blue, White, Red Nickname: Colonials Conference: Northeast (NEC) Affiliation: NCAA Division I FCS Stadium: Joe Walton Stadium (3,000) Athletic Director: Craig Coleman SID/Football Contact: Jim Duzyk Office Phone: (412) 397-4314 SID Fax: (412) 397-5857 E-Mail: duzyk@rmu.edu

FOOTBALL FACTS

Head Coach: Joe Walton (Pittsburgh '57) Record at RMU: 90-61-1 (15 years) Career Record: 90-61-1 (15 years) Office Phone: (412) 397-3296 Basic Offense: Pro Style Basic Defense: Multiple 2008 Record: 5-6 2008 Conference Record: 4-3 (tie, 3rd) Lettermen Returning/ Lost: 44/10 Starters Returning: 20 Top Returnees: Myles Russ (Jr., RB), Michael Landers (Sr., WR), James O'Quinn (So., FL), Sherrod Evers (Sr., SE), Mark Szymanski (Sr., DE), Alex DiMichele (Jr., ILB), Adam Lawrence (Sr., OLB)

2009 SCHEDULE

| S5 | at VMI | 1:30 |
|-----|------------------------|-------|
| S12 | at Bucknell | 6:00 |
| S19 | Dayton | 1:00 |
| S26 | Bryant | 1:00 |
| O3 | at Duquesne | 1:00 |
| O10 | at Central Conn. State | 12:00 |
| 017 | St. Francis, Pa. | 1:00 |
| O31 | Sacred Heart | 1:00 |
| N7 | at Albany | 1:00 |
| N14 | Wagner | 1:00 |
| N21 | at Monmouth | 12:00 |
| | | |

2008 RESULTS (5-6)

| Morehead State | Ŵ | 27-13 |
|---------------------|---|-------|
| Bucknell | L | 14-17 |
| at Dayton | L | 14-31 |
| Monmouth | L | 26-34 |
| at Sacred Heart | L | 28-31 |
| Duquesne | W | 34-27 |
| at Bryant | L | 7-20 |
| at Wagner | W | 35-3 |
| Central Conn. State | W | 27-14 |
| Albany | L | 7-41 |
| at St. Francis, Pa. | W | 35-20 |

Series Record: UAlbany leads, 6-4.

Game 11 November 21, 1:00 p.m. Wagner Stadium, Staten Island, N.Y.



Walt Hameline

GENERAL INFORMATION

Location: Staten Island, N.Y. 10301 Enrollment: 2,000 Colors: Green, White Nickname: Seahawks Conference: Northeast (NEC) Affiliation: NCAA Division I FCS Stadium: Wagner College Stadium (3,300) Athletic Director: Walt Hameline SID/Football Contact: John Beisser Office Phone: (718) 390-3227 SID Fax: (718) 420-4015 E-Mail: john. beisser@wagner.edu

FOOTBALL FACTS

Head Coach: Walt Hameline (Brockport '75) Record at WC: 191-105-2 (28 years) Career Record: 191-105-2 (28 years) Office Phone: (718) 390-3433 Basic Offense: Multiple Pro Basic Defense: 4-4 2008 Record: 3-8 2008 Conference Record: 1-6 (7th) Lettermen Returning/Lost: 47/22 Starters Returning: 14 Top Returnees: Adam Farnsworth (Sr., QB), Shane Smith (Sr., RB), Lon Woods (Sr., WR), Joseph Harkins (Sr., DL), Jeremy Spinks (Sr., LB), Tavares Lee (Sr., DB), Cleveland Green (Sr., OL)

2009 SCHEDULE

| S5 | Stonehill | 1:00 |
|-----|-----------------------|------|
| S10 | at SUNY-Maritime | 7:00 |
| S19 | at North Dakota State | 7:00 |
| S26 | St. Francis, Pa. | 1:00 |
| O3 | at Bryant | 1:00 |
| O10 | at Monmouth | 1:00 |
| O24 | Sacred Heart | 1:00 |
| O31 | at Duquesne | 1:00 |
| N7 | Central Conn. State | 1:00 |
| N14 | at Robert Morris | 1:00 |
| N21 | Albany | 1:00 |

2008 RESULTS (3-8)

| at Stonehill | Ĺ | 13-14 |
|------------------------|---|-------|
| lona | W | 45-28 |
| at Marist | W | 21-14 |
| Bryant | L | 14-24 |
| at Central Conn. State | L | 10-35 |
| Monmouth | L | 17-31 |
| at St. Francis, Pa. | W | 17-13 |
| Robert Morris | L | 3-35 |
| at Sacred Heart | L | 20-42 |
| Duquesne | L | 0-14 |
| at Albany | L | 11-30 |
| | | |

Series Record: UAlbany leads, 11-1.

2008 UAlbany Post-Season Awards

#54 Justin Brancaccio* --First Team All-Northeast Conference

#1 Tim Bush* --First Team All-Northeast Conference

#31 Dave Casale* --ECAC Division I FCS All-Star First Team All-Northeast Conference

#96 Eddie Delaney* --Second Team All-Northeast Conference

#26 Justin Gannon* --Second Team All-Northeast Conference

#76 Jon Leible --ECAC Division I FCS All-Star Second Team All-Northeast Conference

#4 Chris Lynch --First Team All-Northeast Conference

#3 David McCarty* --

Sports Network Div. I FCS 3rd Team All-American Sports Network Mid-Major 1st Team All-American First Team All-Northeast Conference

#74 Raphael Nguti --

AFCA Division I FCS 1st Team All-American Sports Network Division I FCS HM All-American College Sporting News Fabulous 50 FCS Squad ECAC Division I FCS All-Star First Team All-Northeast Conference

#94 Tom Pandolf --

Sports Network Division I FCS HM All-American First Team All-Northeast Conference

#75 Kevin Richards* --

Second Team All-Northeast Conference

#51 Chris Simpson* --


FCS Athletic Directors Assn. Academic All-Star

#72 Nik Schultz --

Second Team All-Northeast Conference

#22 Dave West --

First Team All-Northeast Conference *returning players



Safety Dave West was twice selected to the All-Northeast Conference squad.

Individual Records

TOTAL OFFENSE

Most Yards Gained

Game: 404, Joe Savino (Sr.) vs. Southern Conn. State, 11-15-97 (6 rushing, 398 passing) Season: 2,752, Joe Savino (Sr.), 1997 (375 rushing, 2,377 passing) Career: 7,660, Joe Savino, 1994-97 (645 rushing, 7,015 passing)

RUSHING

Most Rushes

Game: 39, David McCarty (Jr.) vs. New Hampshire, 9-20-08 (130 yards) 36, Tom DeBlois (Jr.) vs. Springfield, 11-15-75 (286 yards) 36, Gary Jones (Jr.) vs. Duquesne, 11-23-02 (194 yards)

Season: 357, David McCarty (Jr.), 2008 (1,852 yards) Career: 639, Pat Ryder, 1986-89 (2,245 yards)

Most Yards Gained

 Game:
 286, Tom DeBlois (Jr.) vs. Springfield, 11-15-75 (36 rushes)

 Season:
 1,852, David McCarty (Jr.), 2008 (357 rushes)

 Career:
 3,353, David McCarty, 2006- (577 rushes)

Highest Average Gain Per Rush Season:

| oodoonn | |
|---------------------------------------|-------------------------------|
| (min. 125 rushes) | 7.47, Tom DeBlois (So.), 1974 |
| | (135 for 1,009) |
| (min. 175 rushes) | 7.22, Gary Jones (Sr.), 2003 |
| | (211 for 1,524) |
| Career: | |
| (min. 200 rushes) | 6.50, Ben Alston, 1990-92 |
| | (206 for 1,339) |
| (min. 400 rushes) | 6.86, Gary Jones, 2002-03 |
| · · · · · · · · · · · · · · · · · · · | (442 for 3,033) |
| | (|

Most Rushing Yards, Two & Three Consecutive Games

- 2-Game: 453, Gary Jones (Sr.), 2003 (242 vs. Stony Brook, Oct. 25; 211 vs. Wagner, Nov. 1) 452, Nicholas Bazan (Sr.), 2004 (230 vs. Stony Brook, Oct. 23; 222 vs. Wagner, Oct. 30)
 - 414, David McCarty (So.), 2007 (167 vs. Monmouth, Nov. 10; 247 vs. Central Conn., Nov. 17)
 - 375, David McCarty (Jr.), 2008 (104 vs. Wagner, Nov. 15; 271 vs. Jacksonville, Dec. 6)
 - 366, Tom DeBlois (So.), 1974 (153 vs. Nichols, Oct. 19; 213 vs. Brockport, Oct. 26)
- *3-Game:* 648, Gary Jones (Sr.), 2003 (242 vs. Stony Brook, Oct. 25; 211 vs. Wagner, Nov. 1; 195 vs. Robert Morris, Nov. 8)
 - 581, David McCarty (So.), 2007 (167 vs. Robert Morris, Nov. 3; 167 vs. Monmouth, Nov. 10; 247 vs. Central Conn., Nov. 17)
 - 543, Nicholas Bazan (Sr.), 2004 (91 vs. Monmouth, Oct. 16; 230 vs. Stony Brook, Oct. 23; 222 vs. Wagner, Oct. 30)
 - 538, David McCarty (Jr.), 2008 (230 vs. Duquesne, Oct. 4; 101 vs. Central Conn., Oct. 11; 207 vs. Sacred Heart, Oct. 18)

538, David McCarty (Jr.), 2008 (207 vs. Sacred Heart, Oct. 18; 122 vs. St. Francis, Pa., Oct. 25; 208 vs. Monmouth, Nov. 1)
504, Tom DeBlois (So.), 1974 (138 vs. Massachusetts Maritime, Oct. 11; 153 vs. Nichols, Oct. 19; 213 vs. Brockport, Oct. 26)

Most Rushing Touchdowns

Season: 22, Gary Jones (Jr.), 2002 By A Quarterback: 12, Nicholas Bazan (Sr.), 2004

Longest Rushing Play for TD

99 - Sam Haliston (So.) vs. Norwich, 10-22-77 94 - Orin Griffin (Jr.) vs. Brockport, 9-27-75

Longest Rushing Play for TD by an Opponent 89 - Bobby Kane (Stony Brook), 10-19-96

PASSING

Most Passes Completed

- Game: 24, Joe Savino (So.) vs. Stony Brook, 11-19-95 (39 attempted)
- Season: 167, Vinny Esposito (Jr.), 2008 (277 attempted)
- Career: 493, Joe Savino, 1994-97 (946 attempted)

Most Passes Attempted

Game: 40, Joe Savino (Fr.) vs. Brockport, 9-24-94 (20 completed)
40, Joe Savino (Jr.) vs. College of New Jersey, 11-9-96 (13 completed)
40, Vinny Esposito (So.) vs. Montana, 9-22-07 (20 completed)
Season: 277, Vinny Esposito (So.), 2007 (154 completed)

- 277, Vinny Esposito (Jr.), 2008 (167 completed)
- Career: 946, Joe Savino, 1994-97 (493 completed)

Most Yards Gained

- Game: 398, Joe Savino (Sr.) vs. So. Conn. State, 11-15-97
- Season: 2,377, Joe Savino (Sr.), 1997
- *Career:* 7,015, Joe Savino, 1994-97

Most Touchdown Passes

Game: 4, Brad Aldrich (Jr.) vs. Hampden-Sydney, 11-19-77; Joe Savino (Fr.) vs. Norwich, 10-22-94; and Joe Savino (Sr.) vs. Union, 11-8-97 *Season:* 22, Joe Savino (Sr.), 1997

Career: 56, Joe Savino, 1994-97

Most Passes Had Intercepted

- *Game:* 4, Joe Savino (Sr.) vs. Central Connecticut, 9-6-97 3, by seven players
- Season: 14, Joe Savino (So.), 1995 (244 attempted)
- Career: 37, Joe Savino, 1994-97 (946 attempted)

Most Passing Yards, Two & Three Consecutive Games

2-Game: 712, Joe Savino (Sr.), 1997 (398 vs. Southern Conn. State, Nov. 15; 314 vs. American International, Nov. 22)

3-Game: 962, Joe Savino (Sr.), 1997 (250 vs. Union, Nov. 8; 398 vs. Southern Conn. State, Nov. 15; 314 vs. American International, Nov. 22)

Longest Pass Play for TD

94 - Eric Williams to James Miner vs. Southern Conn.State, 11-14-9892 - Pat Ryder to Glenn Carlin vs. Fordham, 10-10-87

www.ualbanysports.com

RECEIVING

Most Passes Caught

| Game: | 13, Andy Shein (Sr.) vs. Brockport, |
|---------|--|
| | 9-24-94 (146 yards) |
| Season: | 67, Tim Bush (Jr.), 2008 (794 yards) |
| Career: | 136, Dan Gmelin, 1994-97 (2,243 yards) |

Most Receiving Yards Gained

Game: 251, Chris Phillis (Jr.) vs. Robert Morris, 11-11-00 (6 catches) *Season:* 1,070, Dan Gmelin (Sr.), 1997 (57 catches) *Career:* 2,243, Dan Gmelin, 1994-97 (136 catches)

Most Touchdown Passes Caught

Game: 3, Ed Sellers (Jr.) vs. Hampden-Sydney, 11-19-77 3, Andy Shein (Sr.) vs. Norwich, 10-22-94 3, Seth Thomas (Jr.) vs. King's, Pa., 11-16-96 *Season:* 10, Dan Gmelin (Sr.), 1997 *Career:* 20, Chris Phillis, 1999-01

Highest Average Gain Per Reception

| Season: | |
|-------------------|---------------------------------|
| (min. 20 catches) | 21.4, Scott Lusher (So.), 1977 |
| | (22 for 470) |
| (min. 30 catches) | 19.2, Chris Phillis (So.), 1999 |
| | (33 for 635) |
| (min. 40 catches) | 18.8, Dan Gmelin (Sr.), 1997 |
| | (57 for 1,070) |
| Career: | |
| (min. 30 catches) | 22.9, Bob Baxter, 1973-75 |
| ```` | (32 for 734) |
| (min. 50 catches) | 18.9, Larry Marin, 1990-93 |
| ```` | (65 for 1,226) |
| (min. 90 catches) | 16.9, Chris Phillis, 1999-01 |
| . , | (124 for 2,100) |

Most Receiving Yards, Two & Three Consecutive Games

 2-Game: 399, Chris Phillis (Jr.), 2000 (251 vs. Robert Morris, Nov. 11; 148 vs. Hofstra, Nov. 18)
 3-Game: 469, Chris Phillis (Jr.), 2000 (70 vs. Monmouth, Nov. 4; 251 vs. Robert Morris, Nov. 11; 148 vs. Hofstra, Nov. 18)

PUNTING

Most Punts

Game: 12, Ed Sellers (Jr.) vs. St. Lawrence, 9-10-77 (325 yards) Andy Shein (Jr.) vs. Salisbury State, 10-30-93

(371 yards) Season: 65, Dave Hardy (Jr.), 1981 (2,089 yards) 64, Chris Lynch (Jr.), 2007 (2,590 yards)

Career: 233, Dave Hardy, 1979-82 (7,733 yards)

Career (Yards): 8,689, Chris Lynch, 2004-08 (227 punts)

Highest Average per Punt

Season: 40.9, Chris Lynch (Sr.), 2008 (55 for 2,551) Career: 38.3, Chris Lynch, 2004-08 (227 for 8,689)

Longest Punt

80 - Mike Marrin (So.) vs. Hofstra, 9-21-74

PUNT RETURNS

Most Punt Returns

Season: 33, Don Bowen (Sr.), 1980 (250 yards) 32, Daniel Bocanegra (Jr.), 2007 (229 yards) Career: 73, Larry Marin, 1990-93 (691 yards)



Most Yards on Punt Returns Season: 368, Dan Gmelin (Sr.), 1997 (24 returns) *Career:* 691, Larry Marin, 1990-93 (73 returns)

Highest Average Gain Per Punt Return

Season: 15.33, Dan Gmelin (Sr.), 1997 (24 for 368) 15.31, Dan Gmelin (Jr.), 1996 (13 for 199) Career: 9.5, Larry Marin, 1990-93 (73 for 691)

Longest Punt Return for TD

84 - Ray Gay (Sr.) vs. Plattsburgh, 11-5-77

KICKOFF RETURNS

Most Kickoff Returns

Season: 31, Ben Alston (So.), 1990 (825 yards) *Career:* 66, Ben Alston, 1990-93 (1,603 yards)

Most Yards on Kickoff Returns

Season: 825, Ben Alston (So.), 1990 (31 returns) Career: 1,603, Ben Alston, 1990-92 (66 returns)

Highest Average Gain Per Kickoff Return

Season: 26.6, Ben Alston (So.), 1990 (31 for 825) Career: 24.3, Ben Alston, 1990-93 (66 for 1,603)

Longest Kickoff Return for TD

97 - Steve McNeil (Fr.) vs. Buffalo, 11-5-88

FIELD GOALS

Most Field Goals Made

Game: 3, Scott Reagan vs. Cortland, 10-19-85 (3 att.)

- 3, Jason Fralicker vs. Lehigh, 9-2-06 (3 att.) 3, Jason Fralicker vs. Robert Morris, 11-4-06
 - (3 attempted)
 - 3, Jason Fralicker vs. Colgate, 9-1-07 (5 att.)
- 3, Jason Fralicker vs. Fordham, 9-8-07 (4 att.)
- Season: 15, Jason Fralicker (Sr.), 2007 (23 attempted)
- Career: 28, Jason Fralicker, 2006-07 (42 attempted)

Most Field Goals Attempted

Game: 5, Jason Fralicker vs. Colgate, 9-1-07 (3 made) *Season:* 23, Jason Fralicker (Sr.), 2007 (15 made)

Career: 42, Jason Fralicker, 2006-07 (28 made)

Longest Field Goal Made

53 - Mike Malvin (Jr.) vs. St. Lawrence, 11-16-91

SCORING

Most Points Scored

Game: 30, Tom DeBlois (Jr.) vs. Springfield, 11-15-75 *Season:* 138, Gary Jones (Jr.), 2002 *Career:* 252, Gary Jones, 2002-03

Most Touchdowns Scored

Game: 5, Tom DeBlois (Jr.) vs. Springfield, 11-15-75

Season: 23, Gary Jones (Jr.), 2002 *Career:* 42, Gary Jones, 2002-03

Most Touchdowns Scored By Rushing

Game: 5, Tom DeBlois (Jr.) vs. Springfield, 11-15-75 *Season:* 22, Gary Jones (Jr.), 2002 *Career:* 40, Gary Jones, 2002-03

Most Extra Points Made by Kicking

Game: 9, Al Martin (Jr.) vs. Massachusetts Maritime, 10-11-74 (11 attempts)

Season: 44, Al Martin (Jr.), 1974 (49 attempts) Career: 101, Deron Regev, 1995-98 (115 attempted) 101, Bryan Bagstad, 1999-01 (114 attempted)

Most Extra Points Attempted by Kicking

Game: 11, Al Martin (Jr.) vs. Massachusetts Maritime, 10-11-74 (9 made)

Season: 49, Al Martin (Jr.), 1974

Career: 115, Deron Regev, 1995-98 (101 made)

ALL-PURPOSE RUNNING

Most Yards Gained

- *Game:* 286, David McCarty (Jr.) vs. Jacksonville, 12-6-08 (271 rushing, 15 receiving, 0 punt/kickoff returns) 286, Tom DeBlois (Jr.) vs. Springfield, 11-15-75 (286 rushing, 0 receiving, 0 punt/kickoff returns) 282, Gary Jones (Jr.) vs. Drake, 10-12-02 (191 rushing, 91 receiving, 0 punt/kickoff returns) 279, Gary Jones (Sr.) vs. Stony Brook, 10-25-03 (242 rushing, 37 receiving, 0 punt/kickoff returns) 273, Dan Gmelin (Sr.) vs. Southern Conn. State, 11-15-97 (1 rushing, 215 receiving, 5 punt returns, 52 kickoff returns)
- Season: 2,208, David McCarty (Jr.), 2008 (1,852 rushing, 356 receiving, 0 punt returns, 0 kickoff returns)
- *Career:* 3,979, David McCarty, 2006- (3,353 rushing, 561 receiving, 44 punt returns, 21 kickoff returns)

INTERCEPTIONS

Game: 3, by eight players. Most Recent: Fred Daughtry (Fr.) vs. Norwich, 10-22-94 & Leon WIlliams (So.) vs. Cortland, 10-13-90 Season: 9, Wayne Anderson (So.), 1984

Career: 19, Wayne Anderson, 1983-86

Longest Interception Return for TD 90 - Chris Pizzo (Sr.) vs. Alfred, 9-16-89

TACKLES

 Game:
 24, Don Mion (Sr.) vs. Alfred, 9-28-74

 Season:
 143, Ken Schoen (Sr.), 1974

 Career:
 416, Colin Disch, 2004-07

SACKS (since 1999)

 Game:
 3.5, Andre Coleman (Sr.) vs. Robert Morris, 11-4-06

 3.0, Mark Sheehan (Sr.) vs. Colgate, 9-1-07

 3.0, John Bolt (So.) vs. St. John's, 9-8-01

 Season:
 7.5, Mark Sheehan (Sr.), 2007

 7.5, Jermaine Lee (Jr.), 2004
 7.5, David Parks (Sr.), 2003

 Career:
 16.5, David Parks, 2000-03

TEAM RECORDS

Most Yards Gained

Game: 635 vs. Salisbury State, 10-31-92 (473 rushing, 162 passing) *By Opp.:* 619, by Cortland, 10-28-78 (175 rushing, 444 passing) 619, by Southern Conn. State, 11-15-97 (253 rushing, 366 passing) *Season:* 5,035, 1997 (814 plays) *By Opp.:* 4,020, 2000 (755 plays)

Most Rushing Yards Gained

Game: 540 vs. Curry, 10-20-73 *By Opp.:* 437, by Springfield, 9-22-90 *Season:* 3,215, 2003 (568 rushes) *By Opp.:* 2,337, 1991 (511 rushes)

Most Passing Yards Gained

Game: 398 vs. Southern Conn. State, 11-15-97 *By Opp.:* 444, by Cortland, 10-28-78 *Season:* 2,651, 1997 (282 attempts) *By Opp.:* 2,588, 2007 (386 attempts)

Scoring Offense

| Game: | 75 vs. Massachusetts Maritime, 10-11-74 |
|----------------|---|
| Half: | 47 vs. Mass. Maritime, 10-11-74 (2nd) |
| Quarter: | 38 vs. C.W. Post, 9-27-97 (1st) |
| Most Season: | 468, 1997 (12 games) |
| Fewest Season: | 133, 1976 (9 games) |

Scoring Defense

| Game: | 65 by Hofstra, 10-27-90 |
|----------------|--|
| Half: | 49 by Northeastern, 9-9-00 (1st) |
| Quarter: | 28 by Springfield, 9-22-90 (2nd) |
| | 28 by Florida International, 11-9-02 (3rd) |
| | 28 by Northeastern, 9-9-00 (2nd) |
| Most Season: | 318, 2000 (11 games) |
| Fewest Season: | 85, 1981 (10 games) |

SEASON - ADDITIONAL

Most Wins 11, 1997 (11-1); 10, 1998 (10-1) **Most Consecutive Wins** 14, 1997-98; 13, 1973-75 Most Consecutive Conference Wins 13, 2007 - present Most Losses 7, 1983 (3-7); 1990 (3-7); 1995 (3-7); 2004 (4-7) **Most Consecutive Losses** 7, 2004-2005; 5, 1990-91 Most Consecutive Games Without Being Shut Out 90, 1994-2003; 38, 1986-90 Most Consecutive Wins at Home 9, 1973-74 and 1984-85 Most Consecutive Wins on Road 15, 1997-99 10, 1973-75 Most Consecutive Losses at Home 5, 1993-94 Most Consecutive Losses on Road 9, 1973-74 and 1984-85 Largest Margin of Victory 69, Massachusetts Maritime, 10-11-74 (75-6) Largest Margin of Defeat 58, by Hofstra, 10-27-90 (65-7)

www.ualbanysports.com

All-Time Leaders

RUSHING

| RUSHING | | | | | |
|--|--------------|------------|----------------|-------------------|----------|
| CAREER | | | | _ | |
| Player | ••• · | Carries | Yards | Avg. | TD |
| David McCarty (20 | | 577 | 3,353 | 5.8 | 26 |
| Gary Jones (2002- | , | 442 | 3,033 | 6.9 4.7 | 40 |
| Greg Garrett (1996 Tom DeBlois (1973 | | 634 439 | 2,958 2,680 | 4.7 6.2 | 28 26 |
| Peter Pedro (1986- | | 439 480 | 2,680 | 6.2 5.4 | 20 |
| Brian Manigault (19 | , | 433 | 2,012 | 5.4 5.2 | 22 |
| Pat Ryder (1986-89 | | 639 | 2,245 | 3.5 | 30 |
| Dave Soldini (1981 | , | 411 | 2,075 | 5.0 | 8 |
| Glenn Sowalskie (1 | | 308 | 1,973 | 6.4 | 19 |
| Chuck Priore (1979 | | 349 | 1,881 | 5.4 | 13 |
| Orin Griffin (1973-7 | , | 288 | 1,812 | 6.3 | 16 |
| Mike Mirabella (197 | | 329 | 1,728 | 5.3 | 15 |
| Levi Louis (1978-8 | 0) | 333 | 1,690 | 5.1 | 14 |
| Mike Imperato (199 | | 283 | 1,609 | 5.7 | 12 |
| Jeremy Kachejian | | 282 | 1,435 | 5.1 | 10 |
| Jon George (2001- | | 235 | 1,432 | 6.1 | 12 |
| Dustin Wilson (200 | | 244 | 1,348 | 5.5 | 10 |
| Rogelio Mitchell (19 | 983-86) | 186 | 1,342 | 7.2 | 11 |
| SINGLE SEASO | N | | | | |
| Player | Year | Carries | Yards | Avg. | TD |
| David McCarty | 2008 | 357 | 1,852 | 5.2 | 13 |
| Gary Jones | 2003 | 211 | 1,524 | 7.2 | 18 |
| Gary Jones | 2002 | 231 | 1,509 | 6.5 | 22 |
| David McCarty | 2007 | 219 | 1,503 | 6.9 | 13 |
| Nicholas Bazan | 2004 | 194 | 1,043 | 5.4 | 12 |
| Brian Manigault | 2000 | 187 | 1,041 | 5.6 | 15 |
| Dave Soldini | 1984 | 173 | 1,022 | 6.0 | 2 |
| Tom DeBlois | 1975 | 135 | 1,009 | 7.5 | 8 |
| Brian Manigault | 2001 | 184 | 946 | 5.1 | 7 |
| Sam Haliston | 1977 | 135 | 940 | 7.0 | 9 |
| Mike Mirabella | 1978 | 148 | 933 | 6.3 | 8 |
| Greg Garrett Chuck Priore | 1997 | 180 | 900 | 5.0 | 11 |
| Glenn Sowalskie | 1980 1977 | 147 151 | 879 866 | 6.0 5.7 | 6 5 |
| Peter Pedro | 1988 | 158 | 829 | 5.2 | 7 |
| Peter Pedro | 1987 | 156 | 815 | 5.2 | 8 |
| Dave Soldini | 1985 | 169 | 810 | 4.8 | 4 |
| Mike Imperato | 1992 | 128 | 735 | 5.7 | 4 |
| Greg Garrett | 1999 | 137 | 725 | 5.3 | 8 |
| Jeremy Kachejian | 1995 | 147 | 724 | 4.9 | 4 |
| Otis Bellamy | 1994 | 103 | 719 | 7.0 | 4 |
| | | | | | |
| By A Freshman: | 1000 | 101 | 000 | 0.0 | 0 |
| Greg Garrett | 1996 | 181 | 696 | 3.8 | 8 |
| | | | | | |
| SINGLE GAME | | | | VDC | тс |
| Player | pringfield - | 11 15 75 | | YDS 286 | 36 |
| Tom DeBlois vs. Sp David McCarty vs. | | | 8 | 200 271 | 33 |
| David McCarty vs. | | | | 247 | 19 |
| Gary Jones vs. Sto | | | 01 | 242 | 27 |
| Orin Griffin vs. Bro | | | | 235 | 11 |
| David McCarty vs. | • | | | 230 | 37 |
| Nicholas Bazan vs. Stony Brook, 10-23-04 | | | | 230 | 28 |
| Glenn Sowalskie vs. Hampden-Sydney, 11-19-77 | | | | 230 | 28 |
| Nicholas Bazan vs. Wagner, 10-30-04 | | | 222 | 26 | |
| Tom DeBlois vs. Br | ockport, 1 | 0-26-74 | | 213 | 15 |
| Dave Duprey vs. P | lattsburgh, | 11-8-75 | | 212 | |
| Gary Jones vs. Wa | gner, 11-1- | -03 | | 211 | 16 |
| Dave Soldini vs. No | | | | 209 | 27 |
| David McCarty vs. | | | | 208 | 31 |
| David McCarty vs. | | | -08 | 207 | 32 |
| Mike Mirabella vs. | • • | | | 206 | 25 |
| Levi Louis vs. Cort | | | | 203 | 27 |
| Gary Jones vs. Sad | | | | 199 195 | 14 28 |
| Gary Jones vs. Rol Gary Jones vs. Due | | | | 195 194 | 28 36 |
| | 4uesne, 11 | 20-02 | | 194 | 50 |



Gary Jones is one of UAlbany's all-time leading rushers with 3,033 yards and the career scoring leader with 252 points.

| Gary Jones vs. Drake, 10-12-02 | 191 | 24 |
|---|-----|----|
| Peter Pedro vs. Norwich, 10-22-88 | 186 | 18 |
| Dave Soldini vs. Hofstra, 11-2-85 | 186 | 25 |
| Sam Haliston vs. Norwich, 10-22-77 | 184 | 16 |
| Chuck Priore vs. Cortland, 10-18-80 | 182 | 13 |
| David McCarty vs. Hofstra, 10-13-08 | 178 | 27 |
| · · · · | | |
| David McCarty vs. St. Francis, Pa., 10-20-07 | 170 | 15 |
| Dustin Wilson vs. Sacred Heart, 9-25-04 | 170 | 14 |
| Tom DeBlois vs. Plattsburgh, 11-6-76 | 168 | 19 |
| David McCarty vs. Monmouth, 11-10-07 | 167 | 28 |
| David McCarty vs. Robert Morris, 11-3-07 | 167 | 27 |
| Brian Manigault vs. Sacred Heart, 10-20-01 | 167 | 18 |
| Gary Jones vs. Sacred Heart, 9-27-03 | 162 | 24 |
| Brian Manigault vs. Sacred Heart, 10-21-00 | 162 | 29 |
| Brad Gerber vs. Cortland, 10-16-93 | 162 | 24 |
| Dave Soldini vs. Marist, 11-10-84 | 162 | 34 |
| Pat Ryder vs. Rensselaer, 10-3-87 | 161 | 26 |
| Jeremy Kachejian vs. Cortland, 10-15-94 | 159 | 26 |
| Pat Ryder vs. Springfield, 9-23-89 | 158 | 23 |
| David McCarty vs. Stony Brook, 10-6-07 | 157 | 18 |
| Gary Jones vs. St. Francis, Pa., 10-11-03 | 157 | 17 |
| Brian Manigault vs. Central Conn. State, 10-28-00 | 157 | 16 |
| Rogelio Mitchell vs. Rensselaer, 9-20-86 | 156 | 7 |
| Gary Jones vs. Central Conn. State, 9-14-02 | 154 | 18 |
| Otis Bellamy vs. Salisbury State, 10-29-94 | 154 | 15 |
| Tom DeBlois vs. Nichols, 10-19-74 | 153 | 26 |
| Tom DeBlois vs. Rensselaer, 11-16-74 | 151 | 24 |
| Gary Jones vs. St. Francis, Pa., 10-26-02 | 150 | 18 |
| Greg Garrett vs. St. Lawrence, 9-21-96 | 150 | 23 |
| Glenn Sowalskie vs. Plattsburgh, 12-9-74 | 150 | 12 |
| Marcus Allen vs. Sacred Heart, 10-14-06 | 149 | 15 |
| Dustin Wilson vs. Monmouth, 10-16-04 | 149 | 15 |
| Brian Manigault vs. Monmouth, 11-3-01 | 148 | 26 |
| Glenn Sowalskie vs. Brockport, 9-24-77 | 148 | 21 |
| Tom DeBlois vs. Curry, 10-20-73 | 148 | |
| Brian Manigault vs. Robert Morris, 11-10-01 | 146 | 28 |
| Dave Soldini vs. Norwich, 10-26-85 | 146 | 20 |
| Peter Pedro vs. Hofstra, 10-29-88 | 145 | 26 |
| Chuck Priore vs. Brockport, 9-26-81 | 144 | 11 |
| Levi Louis vs. Norwich, 10-21-78 | 144 | 18 |
| David McCarty vs. Fordham, 9-8-07 | 143 | 26 |
| Ben Alston vs. Salisbury State, 10-31-92 | 143 | 7 |
| Jeremy Kachejian vs. Central Conn. State, 9-9-95 | 142 | 20 |
| Gary Jones vs. Towson, 11-15-03 | 140 | 26 |
| Peter Pedro vs. Rensselaer, 10-3-87 | 140 | 21 |
| | | =. |

| Sam Haliston vs. Brockport, 9-24-77 140 17 Kevin Adams vs. Hofstra, 10-28-89 139 11 Levi Louis vs. Brockport, 9-30-78 138 19 Tom DeBlois vs. Mass. Maritime, 10-11-74 138 16 Tom DeBlois vs. R.I.T., 10-5-74 138 11 Gary Jones vs. St. Peter's, 10-4-03 137 17 Mike Browne vs. Gannon, 10-26-96 137 18 Omar Johnson vs. Sacred Heart, 10-14-06 135 27 David McCarty vs. Dayton, 12-1-07 134 16 Rogelio Mitchell vs. Buffalo, 11-3-84 133 21 Tom DeBlois vs. Nichols, 9-29-73 133 28 Mike Mirabella vs. Cortland, 10-128-78 131 15 Glenn Sowalskie vs. Cortland, 10-15-77 131 18 David McCarty vs. New Hampshire, 9-20-08 130 39 David McCarty vs. Robert Morris, 11-8-08 129 25 John Bertuzzi vs. Curry, 10-20-73 129 Jack Burger vs. Brockport, 9-29-79 128 8 Sam Haliston vs. Cortland, 11-15-77 128 14 Mike Imperato vs. Union, 10-10-92 127 24 | | | |
|---|--|-----|-----|
| Levi Louis vs. Brockport, 9-30-78 138 19 Tom DeBlois vs. Mass. Maritime, 10-11-74 138 16 Tom DeBlois vs. R.I.T., 10-5-74 138 11 Gary Jones vs. St. Peter's, 10-4-03 137 17 Mike Browne vs. Gannon, 10-26-96 137 18 Pat Ryder vs. Cortland, 10-17-87 137 18 Omar Johnson vs. Sacred Heart, 10-14-06 135 27 David McCarty vs. Dayton, 12-1-07 134 16 Rogelio Mitchell vs. Buffalo, 11-3-84 133 21 Tom DeBlois vs. Nichols, 9-29-73 133 28 Mike Mirabella vs. Cortland, 10-15-77 131 18 David McCarty vs. New Hampshire, 9-20-08 130 39 David McCarty vs. New Hampshire, 9-20-08 130 39 David McCarty vs. Robert Morris, 11-8-08 129 25 John Bertuzzi vs. Curry, 10-20-73 129 Jack Burger vs. Brockport, 9-29-79 128 8 Sam Haliston vs. Cortland, 11-15-77 128 14 Mike Imperato vs. Union, 10-10-92 127 24 | | | |
| Tom DeBlois vs. Mass. Maritime, 10-11-74 138 16 Tom DeBlois vs. R.I.T., 10-5-74 138 11 Gary Jones vs. St. Peter's, 10-4-03 137 17 Mike Browne vs. Gannon, 10-26-96 137 18 Pat Ryder vs. Cortland, 10-17-87 137 18 Omar Johnson vs. Sacred Heart, 10-14-06 135 27 David McCarty vs. Dayton, 12-1-07 134 16 Rogelio Mitchell vs. Buffalo, 11-3-84 134 10 Dave Soldini vs. Hofstra, 10-27-84 133 21 Tom DeBlois vs. Nichols, 9-29-73 133 28 Mike Mirabella vs. Cortland, 10-15-77 131 18 David McCarty vs. New Hampshire, 9-20-08 130 39 David McCarty vs. Robert Morris, 11-8-08 129 25 John Bertuzzi vs. Curry, 10-20-73 129 Jack Burger vs. Brockport, 9-29-79 128 8 Sam Haliston vs. Cortland, 11-15-77 128 14 Mike Imperato vs. Union, 10-10-92 127 24 Chuck Priore vs. Central Florida, 11-8-80 127 21 | , | | |
| Tom DeBlois vs. R.I.T., 10-5-74 138 11 Gary Jones vs. St. Peter's, 10-4-03 137 17 Mike Browne vs. Gannon, 10-26-96 137 18 Pat Ryder vs. Cortland, 10-17-87 137 18 Omar Johnson vs. Sacred Heart, 10-14-06 135 27 David McCarty vs. Dayton, 12-1-07 134 16 Rogelio Mitchell vs. Buffalo, 11-3-84 134 10 Dave Soldini vs. Hofstra, 10-27-84 133 21 Tom DeBlois vs. Nichols, 9-29-73 133 28 Mike Mirabella vs. Cortland, 10-15-77 131 18 David McCarty vs. New Hampshire, 9-20-08 130 39 David McCarty vs. Robert Morris, 11-8-08 129 25 John Bertuzzi vs. Curry, 10-20-73 129 Jack Burger vs. Brockport, 9-29-79 128 8 Sam Haliston vs. Cortland, 11-15-77 128 14 Mike Imperato vs. Union, 10-10-92 127 24 Chuck Priore vs. Central Florida, 11-8-80 127 21 Marvin Perry vs. Curry, 10-20-73 126 David McCarty vs. Wagner, 10-27-07 125 23 | | | |
| Gary Jones vs. St. Peter's, 10-4-03 137 17 Mike Browne vs. Gannon, 10-26-96 137 18 Pat Ryder vs. Cortland, 10-17-87 137 18 Omar Johnson vs. Sacred Heart, 10-14-06 135 27 David McCarty vs. Dayton, 12-1-07 134 16 Rogelio Mitchell vs. Buffalo, 11-3-84 134 10 Dave Soldini vs. Hofstra, 10-27-84 133 21 Tom DeBlois vs. Nichols, 9-29-73 133 28 Mike Mirabella vs. Cortland, 10-15-77 131 18 David McCarty vs. New Hampshire, 9-20-08 130 39 David McCarty vs. Robert Morris, 11-8-08 129 25 John Bertuzzi vs. Curry, 10-20-73 129 Jack Burger vs. Brockport, 9-29-79 128 8 Sam Haliston vs. Cortland, 11-15-77 128 14 Mike Imperato vs. Union, 10-10-92 127 24 Chuck Priore vs. Central Florida, 11-8-80 127 21 Marvin Perry vs. Curry, 10-20-73 126 David McCarty vs. Massachusetts, 8-30-08 125 24 David McCarty vs. Marcyhurst, 9-14-96 125 29 | , | | |
| Mike Browne vs. Gannon, 10-26-96 137 18 Pat Ryder vs. Cortland, 10-17-87 137 18 Omar Johnson vs. Sacred Heart, 10-14-06 135 27 David McCarty vs. Dayton, 12-1-07 134 16 Rogelio Mitchell vs. Buffalo, 11-3-84 133 21 Dave Soldini vs. Hofstra, 10-27-84 133 21 Tom DeBlois vs. Nichols, 9-29-73 133 28 Mike Mirabella vs. Cortland, 10-15-77 131 18 David McCarty vs. New Hampshire, 9-20-08 130 39 David McCarty vs. Robert Morris, 11-8-08 129 25 John Bertuzzi vs. Curry, 10-20-73 129 Jack Burger vs. Brockport, 9-29-79 128 8 Sam Haliston vs. Cortland, 11-15-77 128 14 Mike Imperato vs. Union, 10-10-92 127 24 Chuck Priore vs. Central Florida, 11-8-80 127 21 Marvin Perry vs. Curry, 10-20-73 126 David McCarty vs. Magner, 10-27-07 125 23 Greg Garrett vs. Mercyhurst, 9-14-96 125 29 | , | | |
| Pat Ryder vs. Cortland, 10-17-87 137 18 Omar Johnson vs. Sacred Heart, 10-14-06 135 27 David McCarty vs. Dayton, 12-1-07 134 16 Rogelio Mitchell vs. Buffalo, 11-3-84 134 10 Dave Soldini vs. Hofstra, 10-27-84 133 21 Tom DeBlois vs. Nichols, 9-29-73 133 28 Mike Mirabella vs. Cortland, 10-28-78 131 15 Glenn Sowalskie vs. Cortland, 10-15-77 131 18 David McCarty vs. New Hampshire, 9-20-08 130 39 David McCarty vs. Robert Morris, 11-8-08 129 25 John Bertuzzi vs. Curry, 10-20-73 129 Jack Burger vs. Brockport, 9-29-79 128 8 Sam Haliston vs. Cortland, 11-15-77 128 14 Mike Imperato vs. Union, 10-10-92 127 24 Chuck Priore vs. Central Florida, 11-8-80 127 21 Marvin Perry vs. Curry, 10-20-73 126 David McCarty vs. Massachusetts, 8-30-08 125 24 David McCarty vs. Mercyhurst, 9-14-96 125 29 Dave Soldini vs. Brockport, 9-22-84 125 1 | | | |
| Omar Johnson vs. Sacred Heart, 10-14-06 135 27 David McCarty vs. Dayton, 12-1-07 134 16 Rogelio Mitchell vs. Buffalo, 11-3-84 134 10 Dave Soldini vs. Hofstra, 10-27-84 133 21 Tom DeBlois vs. Nichols, 9-29-73 133 28 Mike Mirabella vs. Cortland, 10-28-78 131 15 Glenn Sowalskie vs. Cortland, 10-15-77 131 18 David McCarty vs. New Hampshire, 9-20-08 130 39 David McCarty vs. Robert Morris, 11-8-08 129 25 John Bertuzzi vs. Curry, 10-20-73 129 Jack Burger vs. Brockport, 9-29-79 128 8 Sam Haliston vs. Cortland, 11-15-77 128 14 Mike Imperato vs. Union, 10-10-92 127 24 Chuck Priore vs. Central Florida, 11-8-80 127 21 Marvin Perry vs. Curry, 10-20-73 126 David McCarty vs. Massachusetts, 8-30-08 125 24 David McCarty vs. Wagner, 10-27-07 125 23 Greg Garrett vs. Mercyhurst, 9-14-96 125 29 | | | |
| David McCarty vs. Dayton, 12-1-07 134 16 Rogelio Mitchell vs. Buffalo, 11-3-84 134 10 Dave Soldini vs. Hofstra, 10-27-84 133 21 Tom DeBlois vs. Nichols, 9-29-73 133 28 Mike Mirabella vs. Cortland, 10-28-78 131 15 Glenn Sowalskie vs. Cortland, 10-15-77 131 18 David McCarty vs. New Hampshire, 9-20-08 130 39 David McCarty vs. Robert Morris, 11-8-08 129 25 John Bertuzzi vs. Curry, 10-20-73 129 Jack Burger vs. Brockport, 9-29-79 128 8 Sam Haliston vs. Cortland, 11-15-77 128 14 Mike Imperato vs. Union, 10-10-92 127 24 Chuck Priore vs. Central Florida, 11-8-80 127 21 Marvin Perry vs. Curry, 10-20-73 126 David McCarty vs. Massachusetts, 8-30-08 125 24 David McCarty vs. Wagner, 10-27-07 125 23 Greg Garrett vs. Mercyhurst, 9-14-96 125 29 Dave Soldini vs. Brockport, 9-22-84 125 14 | Pat Ryder vs. Cortland, 10-17-87 | 137 | 18 |
| Rogelio Mitchell vs. Buffalo, 11-3-84 134 10 Dave Soldini vs. Hofstra, 10-27-84 133 21 Tom DeBlois vs. Nichols, 9-29-73 133 28 Mike Mirabella vs. Cortland, 10-28-78 131 15 Glenn Sowalskie vs. Cortland, 10-15-77 131 18 David McCarty vs. New Hampshire, 9-20-08 130 39 David McCarty vs. Robert Morris, 11-8-08 129 25 John Bertuzzi vs. Curry, 10-20-73 129 Jack Burger vs. Brockport, 9-29-79 128 8 Sam Haliston vs. Cortland, 11-15-77 128 14 Mike Imperato vs. Union, 10-10-92 127 24 Chuck Priore vs. Central Florida, 11-8-80 127 21 Marvin Perry vs. Curry, 10-20-73 126 David McCarty vs. Massachusetts, 8-30-08 125 24 David McCarty vs. Wagner, 10-27-07 125 23 Greg Garrett vs. Mercyhurst, 9-14-96 125 29 Dave Soldini vs. Brockport, 9-22-84 125 14 Mike Mirabella vs. Towson, 10-7-78 125 18 Orin Griffin vs. Alfred, 9-13-75 125 17 <td></td> <td>135</td> <td>27</td> | | 135 | 27 |
| Dave Soldini vs. Hofstra, 10-27-84 133 21 Tom DeBlois vs. Nichols, 9-29-73 133 28 Mike Mirabella vs. Cortland, 10-28-78 131 15 Glenn Sowalskie vs. Cortland, 10-15-77 131 18 David McCarty vs. New Hampshire, 9-20-08 130 39 David McCarty vs. Robert Morris, 11-8-08 129 25 John Bertuzzi vs. Curry, 10-20-73 129 Jack Burger vs. Brockport, 9-29-79 128 8 Sam Haliston vs. Cortland, 11-15-77 128 14 Mike Imperato vs. Union, 10-10-92 127 24 Chuck Priore vs. Central Florida, 11-8-80 127 21 Marvin Perry vs. Curry, 10-20-73 126 David McCarty vs. Massachusetts, 8-30-08 125 24 David McCarty vs. Wagner, 10-27-07 125 23 Greg Garrett vs. Mercyhurst, 9-14-96 125 29 Dave Soldini vs. Brockport, 9-22-84 125 14 Mike Mirabella vs. Towson, 10-7-78 125 18 Orin Griffin vs. Alfred, 9-13-75 125 17 | | 134 | 16 |
| Tom DeBlois vs. Nichols, 9-29-73 133 28 Mike Mirabella vs. Cortland, 10-28-78 131 15 Glenn Sowalskie vs. Cortland, 10-15-77 131 18 David McCarty vs. New Hampshire, 9-20-08 130 39 David McCarty vs. Robert Morris, 11-8-08 129 25 John Bertuzzi vs. Curry, 10-20-73 129 Jack Burger vs. Brockport, 9-29-79 128 8 Sam Haliston vs. Cortland, 11-15-77 128 14 Mike Imperato vs. Union, 10-10-92 127 24 Chuck Priore vs. Central Florida, 11-8-80 127 24 Marvin Perry vs. Curry, 10-20-73 126 David McCarty vs. Massachusetts, 8-30-08 125 24 David McCarty vs. Wagner, 10-27-07 125 23 Greg Garrett vs. Mercyhurst, 9-14-96 125 29 Dave Soldini vs. Brockport, 9-22-84 125 14 Mike Mirabella vs. Towson, 10-7-78 125 18 Orin Griffin vs. Alfred, 9-13-75 125 17 Gary Jones vs. Florida International, 11-9-02 124 12 <td>Rogelio Mitchell vs. Buffalo, 11-3-84</td> <td>134</td> <td>10</td> | Rogelio Mitchell vs. Buffalo, 11-3-84 | 134 | 10 |
| Mike Mirabella vs. Cortland, 10-28-78 131 15 Glenn Sowalskie vs. Cortland, 10-15-77 131 18 David McCarty vs. New Hampshire, 9-20-08 130 39 David McCarty vs. Robert Morris, 11-8-08 129 25 John Bertuzzi vs. Curry, 10-20-73 129 Jack Burger vs. Brockport, 9-29-79 128 8 Sam Haliston vs. Cortland, 11-15-77 128 14 Mike Imperato vs. Union, 10-10-92 127 24 Chuck Priore vs. Central Florida, 11-8-80 127 21 Marvin Perry vs. Curry, 10-20-73 126 David McCarty vs. Massachusetts, 8-30-08 125 24 David McCarty vs. Wagner, 10-27-07 125 23 Greg Garrett vs. Mercyhurst, 9-14-96 125 29 Dave Soldini vs. Brockport, 9-22-84 125 14 Mike Mirabella vs. Towson, 10-7-78 125 18 Orin Griffin vs. Alfred, 9-13-75 125 17 Gary Jones vs. Florida International, 11-9-02 124 12 David McCarty vs. St. Francis, Pa., 10-25-08 122 | Dave Soldini vs. Hofstra, 10-27-84 | 133 | 21 |
| Glenn Sowalskie vs. Cortland, 10-15-77 131 18 David McCarty vs. New Hampshire, 9-20-08 130 39 David McCarty vs. Robert Morris, 11-8-08 129 25 John Bertuzzi vs. Curry, 10-20-73 129 Jack Burger vs. Brockport, 9-29-79 128 8 Sam Haliston vs. Cortland, 11-15-77 128 14 Mike Imperato vs. Union, 10-10-92 127 24 Chuck Priore vs. Central Florida, 11-8-80 127 21 Marvin Perry vs. Curry, 10-20-73 126 David McCarty vs. Massachusetts, 8-30-08 125 24 David McCarty vs. Wagner, 10-27-07 125 23 Greg Garrett vs. Mercyhurst, 9-14-96 125 29 Dave Soldini vs. Brockport, 9-22-84 125 14 Mike Mirabella vs. Towson, 10-7-78 125 18 Orin Griffin vs. Alfred, 9-13-75 125 17 Gary Jones vs. Florida International, 11-9-02 124 18 Brad Gerber vs. Norwich, 10-23-93 124 22 Dave Soldini vs. Plymouth State, 11-23-85 124 16 Levi Louis vs. Cortland, 10-18-80 124 | Tom DeBlois vs. Nichols, 9-29-73 | 133 | 28 |
| David McCarty vs. New Hampshire, 9-20-08 130 39 David McCarty vs. Robert Morris, 11-8-08 129 25 John Bertuzzi vs. Curry, 10-20-73 129 Jack Burger vs. Brockport, 9-29-79 128 8 Sam Haliston vs. Cortland, 11-15-77 128 14 Mike Imperato vs. Union, 10-10-92 127 24 Chuck Priore vs. Central Florida, 11-8-80 127 21 Marvin Perry vs. Curry, 10-20-73 126 David McCarty vs. Massachusetts, 8-30-08 125 24 David McCarty vs. Wagner, 10-27-07 125 23 Greg Garrett vs. Mercyhurst, 9-14-96 125 29 Dave Soldini vs. Brockport, 9-22-84 125 14 Mike Mirabella vs. Towson, 10-7-78 125 18 Orin Griffin vs. Alfred, 9-13-75 125 17 Gary Jones vs. Florida International, 11-9-02 124 18 Brad Gerber vs. Norwich, 10-23-93 124 22 Dave Soldini vs. Plymouth State, 11-23-85 124 16 Levi Louis vs. Cortland, 10-18-80 124 12 <td>Mike Mirabella vs. Cortland, 10-28-78</td> <td>131</td> <td>15</td> | Mike Mirabella vs. Cortland, 10-28-78 | 131 | 15 |
| David McCarty vs. Robert Morris, 11-8-08 129 25 John Bertuzzi vs. Curry, 10-20-73 129 Jack Burger vs. Brockport, 9-29-79 128 8 Sam Haliston vs. Cortland, 11-15-77 128 14 Mike Imperato vs. Union, 10-10-92 127 24 Chuck Priore vs. Central Florida, 11-8-80 127 21 Marvin Perry vs. Curry, 10-20-73 126 David McCarty vs. Massachusetts, 8-30-08 125 24 David McCarty vs. Massachusetts, 8-30-08 125 23 Greg Garrett vs. Mercyhurst, 9-14-96 125 29 Dave Soldini vs. Brockport, 9-22-84 125 14 Mike Mirabella vs. Towson, 10-7-78 125 17 Gary Jones vs. Florida International, 11-9-02 124 18 Brad Gerber vs. Norwich, 10-23-93 124 22 Dave Soldini vs. Plymouth State, 11-23-85 124 16 Levi Louis vs. Cortland, 10-18-80 124 12 Sam Haliston vs. Maine, 10-29-77 123 15 David McCarty vs. St. Francis, Pa., 10-29-05 122 | Glenn Sowalskie vs. Cortland, 10-15-77 | 131 | 18 |
| John Bertuzzi vs. Curry, 10-20-73 129 Jack Burger vs. Brockport, 9-29-79 128 8 Sam Haliston vs. Cortland, 11-15-77 128 14 Mike Imperato vs. Union, 10-10-92 127 24 Chuck Priore vs. Central Florida, 11-8-80 127 21 Marvin Perry vs. Curry, 10-20-73 126 David McCarty vs. Massachusetts, 8-30-08 125 24 David McCarty vs. Wagner, 10-27-07 125 23 Greg Garrett vs. Mercyhurst, 9-14-96 125 29 Dave Soldini vs. Brockport, 9-22-84 125 14 Mike Mirabella vs. Towson, 10-7-78 125 18 Orin Griffin vs. Alfred, 9-13-75 125 17 Gary Jones vs. Florida International, 11-9-02 124 18 Brad Gerber vs. Norwich, 10-23-93 124 22 Dave Soldini vs. Plymouth State, 11-23-85 124 16 Levi Louis vs. Cortland, 10-18-80 124 12 Sam Haliston vs. Maine, 10-29-77 123 15 David McCarty vs. St. Francis, Pa., 10-25-08 122 19 | David McCarty vs. New Hampshire, 9-20-08 | 130 | 39 |
| John Bertuzzi vs. Curry, 10-20-73 129 Jack Burger vs. Brockport, 9-29-79 128 8 Sam Haliston vs. Cortland, 11-15-77 128 14 Mike Imperato vs. Union, 10-10-92 127 24 Chuck Priore vs. Central Florida, 11-8-80 127 21 Marvin Perry vs. Curry, 10-20-73 126 David McCarty vs. Massachusetts, 8-30-08 125 24 David McCarty vs. Wagner, 10-27-07 125 23 Greg Garrett vs. Mercyhurst, 9-14-96 125 29 Dave Soldini vs. Brockport, 9-22-84 125 14 Mike Mirabella vs. Towson, 10-7-78 125 18 Orin Griffin vs. Alfred, 9-13-75 125 17 Gary Jones vs. Florida International, 11-9-02 124 18 Brad Gerber vs. Norwich, 10-23-93 124 22 Dave Soldini vs. Plymouth State, 11-23-85 124 16 Levi Louis vs. Cortland, 10-18-80 124 12 Sam Haliston vs. Maine, 10-29-77 123 15 David McCarty vs. St. Francis, Pa., 10-25-08 122 19 | David McCarty vs. Robert Morris, 11-8-08 | 129 | 25 |
| Sam Haliston vs. Cortland, 11-15-77 128 14 Mike Imperato vs. Union, 10-10-92 127 24 Chuck Priore vs. Central Florida, 11-8-80 127 21 Marvin Perry vs. Curry, 10-20-73 126 David McCarty vs. Massachusetts, 8-30-08 125 24 David McCarty vs. Wagner, 10-27-07 125 23 Greg Garrett vs. Mercyhurst, 9-14-96 125 29 Dave Soldini vs. Brockport, 9-22-84 125 14 Mike Mirabella vs. Towson, 10-7-78 125 18 Orin Griffin vs. Alfred, 9-13-75 125 17 Gary Jones vs. Florida International, 11-9-02 124 18 Brad Gerber vs. Norwich, 10-23-93 124 22 Dave Soldini vs. Plymouth State, 11-23-85 124 16 Levi Louis vs. Cortland, 10-18-80 124 12 Sam Haliston vs. Maine, 10-29-77 123 15 David McCarty vs. St. Francis, Pa., 10-25-08 122 19 Otis Bellamy vs. Norwich, 10-22-94 122 15 David McCarty vs. St. Lawrence, 9-17-94 122 14 </td <td></td> <td>129</td> <td></td> | | 129 | |
| Sam Haliston vs. Cortland, 11-15-77 128 14 Mike Imperato vs. Union, 10-10-92 127 24 Chuck Priore vs. Central Florida, 11-8-80 127 21 Marvin Perry vs. Curry, 10-20-73 126 David McCarty vs. Massachusetts, 8-30-08 125 24 David McCarty vs. Wagner, 10-27-07 125 23 Greg Garrett vs. Mercyhurst, 9-14-96 125 29 Dave Soldini vs. Brockport, 9-22-84 125 14 Mike Mirabella vs. Towson, 10-7-78 125 18 Orin Griffin vs. Alfred, 9-13-75 125 17 Gary Jones vs. Florida International, 11-9-02 124 18 Brad Gerber vs. Norwich, 10-23-93 124 22 Dave Soldini vs. Plymouth State, 11-23-85 124 16 Levi Louis vs. Cortland, 10-18-80 124 12 Sam Haliston vs. Maine, 10-29-77 123 15 David McCarty vs. St. Francis, Pa., 10-25-08 122 19 Otis Bellamy vs. Norwich, 10-22-94 122 15 David McCarty vs. St. Lawrence, 9-17-94 122 14 </td <td>Jack Burger vs. Brockport, 9-29-79</td> <td>128</td> <td>8</td> | Jack Burger vs. Brockport, 9-29-79 | 128 | 8 |
| Mike Imperato vs. Union, 10-10-92 127 24 Chuck Priore vs. Central Florida, 11-8-80 127 21 Marvin Perry vs. Curry, 10-20-73 126 David McCarty vs. Massachusetts, 8-30-08 125 24 David McCarty vs. Wagner, 10-27-07 125 23 Greg Garrett vs. Mercyhurst, 9-14-96 125 29 Dave Soldini vs. Brockport, 9-22-84 125 14 Mike Mirabella vs. Towson, 10-7-78 125 18 Orin Griffin vs. Alfred, 9-13-75 125 17 Gary Jones vs. Florida International, 11-9-02 124 18 Brad Gerber vs. Norwich, 10-23-93 124 22 Dave Soldini vs. Plymouth State, 11-23-85 124 16 Levi Louis vs. Cortland, 10-18-80 124 12 Sam Haliston vs. Maine, 10-29-77 123 15 David McCarty vs. St. Francis, Pa., 10-25-08 122 19 Otis Bellamy vs. Norwich, 10-22-94 122 15 Otis Bellamy vs. St. Lawrence, 9-17-94 122 14 Terry Walsh vs. Buffalo, 10-13-79 122 16 | | 128 | 14 |
| Chuck Priore vs. Central Florida, 11-8-80 127 21 Marvin Perry vs. Curry, 10-20-73 126 David McCarty vs. Massachusetts, 8-30-08 125 24 David McCarty vs. Wagner, 10-27-07 125 23 Greg Garrett vs. Mercyhurst, 9-14-96 125 29 Dave Soldini vs. Brockport, 9-22-84 125 14 Mike Mirabella vs. Towson, 10-7-78 125 18 Orin Griffin vs. Alfred, 9-13-75 125 17 Gary Jones vs. Florida International, 11-9-02 124 18 Brad Gerber vs. Norwich, 10-23-93 124 22 Dave Soldini vs. Plymouth State, 11-23-85 124 16 Levi Louis vs. Cortland, 10-18-80 124 12 Sam Haliston vs. Maine, 10-29-77 123 15 David McCarty vs. St. Francis, Pa., 10-25-08 122 19 Otis Bellamy vs. St. Lawrence, 9-17-94 122 15 Otis Bellamy vs. St. Lawrence, 9-17-94 122 14 Terry Walsh vs. Buffalo, 10-13-79 122 16 John Bertuzzi vs. Curry, 11-2-74 122 12 </td <td>,</td> <td>127</td> <td>24</td> | , | 127 | 24 |
| Marvin Perry vs. Curry, 10-20-73 126 David McCarty vs. Massachusetts, 8-30-08 125 24 David McCarty vs. Wagner, 10-27-07 125 23 Greg Garrett vs. Mercyhurst, 9-14-96 125 29 Dave Soldini vs. Brockport, 9-22-84 125 14 Mike Mirabella vs. Towson, 10-7-78 125 18 Orin Griffin vs. Alfred, 9-13-75 125 17 Gary Jones vs. Florida International, 11-9-02 124 18 Brad Gerber vs. Norwich, 10-23-93 124 22 Dave Soldini vs. Plymouth State, 11-23-85 124 16 Levi Louis vs. Cortland, 10-18-80 124 12 Sam Haliston vs. Maine, 10-29-77 123 15 David McCarty vs. St. Francis, Pa., 10-25-08 122 19 Otis Bellamy vs. St. Erancis, Pa., 10-29-05 122 19 Otis Bellamy vs. St. Lawrence, 9-17-94 122 14 Terry Walsh vs. Buffalo, 10-13-79 122 16 John Bertuzzi vs. Curry, 11-2-74 122 12 Omar Johnson vs. Wagner, 10-29-05 121 20 <td>· · · · · ·</td> <td>127</td> <td>21</td> | · · · · · · | 127 | 21 |
| David McCarty vs. Massachusetts, 8-30-08 125 24 David McCarty vs. Wagner, 10-27-07 125 23 Greg Garrett vs. Mercyhurst, 9-14-96 125 29 Dave Soldini vs. Brockport, 9-22-84 125 14 Mike Mirabella vs. Towson, 10-7-78 125 18 Orin Griffin vs. Alfred, 9-13-75 125 17 Gary Jones vs. Florida International, 11-9-02 124 18 Brad Gerber vs. Norwich, 10-23-93 124 22 Dave Soldini vs. Plymouth State, 11-23-85 124 16 Levi Louis vs. Cortland, 10-18-80 124 12 Sam Haliston vs. Maine, 10-29-77 123 15 David McCarty vs. St. Francis, Pa., 10-25-08 122 19 Otis Bellamy vs. St. Francis, Pa., 10-29-05 122 19 Otis Bellamy vs. St. Lawrence, 9-17-94 122 14 Terry Walsh vs. Buffalo, 10-13-79 122 16 John Bertuzzi vs. Curry, 11-2-74 122 12 Omar Johnson vs. Wagner, 10-29-05 121 20 Peter Pedro vs. Hofstra, 10-30-87 121 20 | , | 126 | |
| David McCarty vs. Wagner, 10-27-07 125 23 Greg Garrett vs. Mercyhurst, 9-14-96 125 29 Dave Soldini vs. Brockport, 9-22-84 125 14 Mike Mirabella vs. Towson, 10-7-78 125 18 Orin Griffin vs. Alfred, 9-13-75 125 17 Gary Jones vs. Florida International, 11-9-02 124 18 Brad Gerber vs. Norwich, 10-23-93 124 22 Dave Soldini vs. Plymouth State, 11-23-85 124 16 Levi Louis vs. Cortland, 10-18-80 124 12 Sam Haliston vs. Maine, 10-29-77 123 15 David McCarty vs. St. Francis, Pa., 10-25-08 122 19 Otis Bellamy vs. St. Francis, Pa., 10-29-05 122 19 Otis Bellamy vs. St. Lawrence, 9-17-94 122 14 Terry Walsh vs. Buffalo, 10-13-79 122 16 John Bertuzzi vs. Curry, 11-2-74 122 12 Omar Johnson vs. Wagner, 10-29-05 121 20 Peter Pedro vs. Hofstra, 10-30-87 121 20 Omar Johnson vs. Robert Morris, 11-5-05 120 34 | | 125 | 24 |
| Greg Garrett vs. Mercyhurst, 9-14-96 125 29 Dave Soldini vs. Brockport, 9-22-84 125 14 Mike Mirabella vs. Towson, 10-7-78 125 18 Orin Griffin vs. Alfred, 9-13-75 125 17 Gary Jones vs. Florida International, 11-9-02 124 18 Brad Gerber vs. Norwich, 10-23-93 124 22 Dave Soldini vs. Plymouth State, 11-23-85 124 16 Levi Louis vs. Cortland, 10-18-80 124 12 Sam Haliston vs. Maine, 10-29-77 123 15 David McCarty vs. St. Francis, Pa., 10-25-08 122 31 Marcus Allen vs. St. Francis, Pa., 10-29-05 122 19 Otis Bellamy vs. Norwich, 10-22-94 122 15 Otis Bellamy vs. St. Lawrence, 9-17-94 122 14 Terry Walsh vs. Buffalo, 10-13-79 122 16 John Bertuzzi vs. Curry, 11-2-74 122 12 Omar Johnson vs. Wagner, 10-29-05 121 20 Peter Pedro vs. Hofstra, 10-30-87 121 20 Omar Johnson vs. Robert Morris, 11-5-05 120 34 | · · · · | 125 | 23 |
| Dave Soldini vs. Brockport, 9-22-84 125 14 Mike Mirabella vs. Towson, 10-7-78 125 18 Orin Griffin vs. Alfred, 9-13-75 125 17 Gary Jones vs. Florida International, 11-9-02 124 18 Brad Gerber vs. Norwich, 10-23-93 124 22 Dave Soldini vs. Plymouth State, 11-23-85 124 16 Levi Louis vs. Cortland, 10-18-80 124 12 Sam Haliston vs. Maine, 10-29-77 123 15 David McCarty vs. St. Francis, Pa., 10-25-08 122 31 Marcus Allen vs. St. Francis, Pa., 10-29-05 122 19 Otis Bellamy vs. Norwich, 10-22-94 122 15 Otis Bellamy vs. St. Lawrence, 9-17-94 122 14 Terry Walsh vs. Buffalo, 10-13-79 122 16 John Bertuzzi vs. Curry, 11-2-74 122 12 Omar Johnson vs. Wagner, 10-29-05 121 20 Peter Pedro vs. Hofstra, 10-30-87 121 20 Omar Johnson vs. Robert Morris, 11-5-05 120 34 | , , | 125 | 29 |
| Mike Mirabella vs. Towson, 10-7-7812518Orin Griffin vs. Alfred, 9-13-7512517Gary Jones vs. Florida International, 11-9-0212418Brad Gerber vs. Norwich, 10-23-9312422Dave Soldini vs. Plymouth State, 11-23-8512416Levi Louis vs. Cortland, 10-18-8012412Sam Haliston vs. Maine, 10-29-7712315David McCarty vs. St. Francis, Pa., 10-25-0812231Marcus Allen vs. St. Francis, Pa., 10-29-0512219Otis Bellamy vs. Norwich, 10-22-9412215Otis Bellamy vs. St. Lawrence, 9-17-9412214Terry Walsh vs. Buffalo, 10-13-7912216John Bertuzzi vs. Curry, 11-2-7412212Omar Johnson vs. Wagner, 10-29-0512120Peter Pedro vs. Hofstra, 10-30-8712120Omar Johnson vs. Robert Morris, 11-5-0512034 | 5 | | |
| Orin Griffin vs. Alfred, 9-13-7512517Gary Jones vs. Florida International, 11-9-0212418Brad Gerber vs. Norwich, 10-23-9312422Dave Soldini vs. Plymouth State, 11-23-8512416Levi Louis vs. Cortland, 10-18-8012412Sam Haliston vs. Maine, 10-29-7712315David McCarty vs. St. Francis, Pa., 10-25-0812231Marcus Allen vs. St. Francis, Pa., 10-29-0512219Otis Bellamy vs. Norwich, 10-22-9412215Otis Bellamy vs. St. Lawrence, 9-17-9412214Terry Walsh vs. Buffalo, 10-13-7912216John Bertuzzi vs. Curry, 11-2-7412212Omar Johnson vs. Hofstra, 10-30-8712120Omar Johnson vs. Robert Morris, 11-5-0512034 | | | |
| Gary Jones vs. Florida International, 11-9-0212418Brad Gerber vs. Norwich, 10-23-9312422Dave Soldini vs. Plymouth State, 11-23-8512416Levi Louis vs. Cortland, 10-18-8012412Sam Haliston vs. Maine, 10-29-7712315David McCarty vs. St. Francis, Pa., 10-25-0812231Marcus Allen vs. St. Francis, Pa., 10-29-0512219Otis Bellamy vs. Norwich, 10-22-9412215Otis Bellamy vs. St. Lawrence, 9-17-9412214Terry Walsh vs. Buffalo, 10-13-7912216John Bertuzzi vs. Curry, 11-2-7412212Omar Johnson vs. Wagner, 10-29-0512120Peter Pedro vs. Hofstra, 10-30-8712120Omar Johnson vs. Robert Morris, 11-5-0512034 | | | |
| Brad Gerber vs. Norwich, 10-23-93 124 22 Dave Soldini vs. Plymouth State, 11-23-85 124 16 Levi Louis vs. Cortland, 10-18-80 124 12 Sam Haliston vs. Maine, 10-29-77 123 15 David McCarty vs. St. Francis, Pa., 10-25-08 122 31 Marcus Allen vs. St. Francis, Pa., 10-29-05 122 19 Otis Bellamy vs. Norwich, 10-22-94 122 15 Otis Bellamy vs. St. Lawrence, 9-17-94 122 14 Terry Walsh vs. Buffalo, 10-13-79 122 16 John Bertuzzi vs. Curry, 11-2-74 122 12 Omar Johnson vs. Wagner, 10-29-05 121 20 Peter Pedro vs. Hofstra, 10-30-87 121 20 Omar Johnson vs. Robert Morris, 11-5-05 120 34 | , | | |
| Dave Soldini vs. Plymouth State, 11-23-85 124 16 Levi Louis vs. Cortland, 10-18-80 124 12 Sam Haliston vs. Maine, 10-29-77 123 15 David McCarty vs. St. Francis, Pa., 10-25-08 122 31 Marcus Allen vs. St. Francis, Pa., 10-29-05 122 19 Otis Bellamy vs. Norwich, 10-22-94 122 15 Otis Bellamy vs. St. Lawrence, 9-17-94 122 14 Terry Walsh vs. Buffalo, 10-13-79 122 16 John Bertuzzi vs. Curry, 11-2-74 122 12 Omar Johnson vs. Wagner, 10-29-05 121 20 Peter Pedro vs. Hofstra, 10-30-87 121 20 Omar Johnson vs. Robert Morris, 11-5-05 120 34 | | | |
| Levi Louis vs. Cortland, 10-18-8012412Sam Haliston vs. Maine, 10-29-7712315David McCarty vs. St. Francis, Pa., 10-25-0812231Marcus Allen vs. St. Francis, Pa., 10-29-0512219Otis Bellamy vs. Norwich, 10-22-9412215Otis Bellamy vs. St. Lawrence, 9-17-9412214Terry Walsh vs. Buffalo, 10-13-7912216John Bertuzzi vs. Curry, 11-2-7412212Omar Johnson vs. Wagner, 10-29-0512120Peter Pedro vs. Hofstra, 10-30-8712120Omar Johnson vs. Robert Morris, 11-5-0512034 | | | |
| Sam Haliston vs. Maine, 10-29-7712315David McCarty vs. St. Francis, Pa., 10-25-0812231Marcus Allen vs. St. Francis, Pa., 10-29-0512219Otis Bellamy vs. Norwich, 10-22-9412215Otis Bellamy vs. St. Lawrence, 9-17-9412214Terry Walsh vs. Buffalo, 10-13-7912216John Bertuzzi vs. Curry, 11-2-7412212Omar Johnson vs. Wagner, 10-29-0512120Peter Pedro vs. Hofstra, 10-30-8712120Omar Johnson vs. Robert Morris, 11-5-0512034 | | | |
| David McCarty vs. St. Francis, Pa., 10-25-0812231Marcus Allen vs. St. Francis, Pa., 10-29-0512219Otis Bellamy vs. Norwich, 10-22-9412215Otis Bellamy vs. St. Lawrence, 9-17-9412214Terry Walsh vs. Buffalo, 10-13-7912216John Bertuzzi vs. Curry, 11-2-7412212Omar Johnson vs. Wagner, 10-29-0512120Peter Pedro vs. Hofstra, 10-30-8712120Omar Johnson vs. Robert Morris, 11-5-0512034 | · | | |
| Marcus Allen vs. St. Francis, Pa., 10-29-05 122 19 Otis Bellamy vs. Norwich, 10-22-94 122 15 Otis Bellamy vs. St. Lawrence, 9-17-94 122 14 Terry Walsh vs. Buffalo, 10-13-79 122 16 John Bertuzzi vs. Curry, 11-2-74 122 12 Omar Johnson vs. Wagner, 10-29-05 121 20 Peter Pedro vs. Hofstra, 10-30-87 121 20 Omar Johnson vs. Robert Morris, 11-5-05 120 34 | | | |
| Otis Bellamy vs. Norwich, 10-22-94 122 15 Otis Bellamy vs. St. Lawrence, 9-17-94 122 14 Terry Walsh vs. Buffalo, 10-13-79 122 16 John Bertuzzi vs. Curry, 11-2-74 122 12 Omar Johnson vs. Wagner, 10-29-05 121 20 Peter Pedro vs. Hofstra, 10-30-87 121 20 Omar Johnson vs. Robert Morris, 11-5-05 120 34 | | | |
| Otis Bellamy vs. St. Lawrence, 9-17-94 122 14 Terry Walsh vs. Buffalo, 10-13-79 122 16 John Bertuzzi vs. Curry, 11-2-74 122 12 Omar Johnson vs. Wagner, 10-29-05 121 20 Peter Pedro vs. Hofstra, 10-30-87 121 20 Omar Johnson vs. Robert Morris, 11-5-05 120 34 | | | |
| Terry Walsh vs. Buffalo, 10-13-7912216John Bertuzzi vs. Curry, 11-2-7412212Omar Johnson vs. Wagner, 10-29-0512120Peter Pedro vs. Hofstra, 10-30-8712120Omar Johnson vs. Robert Morris, 11-5-0512034 | | | |
| John Bertuzzi vs. Curry, 11-2-74 122 12 Omar Johnson vs. Wagner, 10-29-05 121 20 Peter Pedro vs. Hofstra, 10-30-87 121 20 Omar Johnson vs. Robert Morris, 11-5-05 120 34 | | | |
| Omar Johnson vs. Wagner, 10-29-05 121 20 Peter Pedro vs. Hofstra, 10-30-87 121 20 Omar Johnson vs. Robert Morris, 11-5-05 120 34 | | | |
| Peter Pedro vs. Hofstra, 10-30-87 121 20 Omar Johnson vs. Robert Morris, 11-5-05 120 34 | 3 7 | | . — |
| Omar Johnson vs. Robert Morris, 11-5-05 120 34 | 0 | | |
| | , | | |
| Ous Deliamy vs. william Paterson, 11-13-93 120 18 | | | |
| | Ous Deliarity vs. William Paterson, 11-13-93 | 120 | 18 |



Greg Garrett (1996-99) is among the program's career leaders in rushing yards, all-purpose yards, scoring and touchdowns.



J.T. Herfurth (79) was a consensus Division I-AA All-America offensive tackle and played in the 2001 Hula Bowl All-Star Classic.

| Jeremy Kachejian vs. Trenton State, 11-3-95 | 119 | 18 |
|--|-----|----|
| Pat Ryder vs. Norwich, 10-21-89 | 119 | 22 |
| Greg Garrett vs. Sacred Heart, 11-6-99 | 117 | 24 |
| Brad Gerber vs. Alfred, 10-2-93 | 117 | 20 |
| John Norris vs. Rensselaer, 9-20-86 | 117 | 8 |
| Ben Alston vs. St. Lawrence, 11-14-92 | 116 | 10 |
| Pat Ryder vs. Hofstra, 10-28-89 | 116 | 27 |
| Glenn Sowalskie vs. Hofstra, 9-21-74 | 116 | 7 |
| Chuck Priore vs. Brockport, 9-27-80 | 116 | 18 |
| Nick Amodio vs. Brockport, 9-28-85 | 115 | 13 |
| Brian Manigault vs. Wagner, 9-22-01 | 114 | 17 |
| Brian Manigault vs. Monmouth, 11-4-00 | 114 | 19 |
| Orin Griffin vs. Hofstra, 9-21-74 | 114 | 15 |
| Jon George vs. Central Conn. State, 9-13-03 | 113 | 20 |
| Chuck Priore vs. New York Tech, 11-7-81 | 113 | 16 |
| Gary Jones vs. Central Conn. State, 9-13-03 | 112 | 20 |
| Greg Garrett vs. Stony Brook, 10-18-97 | 112 | 27 |
| Peter Pedro vs. Brockport, 9-26-87 | 112 | 17 |
| Orin Griffin vs. Albright, 11-1-75 | 112 | 17 |
| Jon George vs. Robert Morris, 11-2-02 | 111 | 11 |
| Greg Garrett vs. American International, 11-22-9 | | 28 |
| Jeremy Kachejian vs. Dayton, 9-2-95 | 111 | 24 |
| Pat Ryder vs. Ithaca, 9-12-87 | 111 | 23 |
| Jay Ennis vs. Union, 10-3-81 | 110 | 16 |
| Greg Garrett vs. Pace, 10-11-97 | 109 | 13 |
| Pat Ryder vs. Union, 9-30-89 | 109 | 17 |
| Mike Mirabella vs. Plattsburgh, 11-11-78 | 109 | 20 |
| Gary Jones vs. Robert Morris, 11-2-02 | 108 | 17 |
| Brian Manigault vs. Florida Atlantic, 11-17-01 | 108 | 18 |
| Greg Garrett vs. Stony Brook, 10-2-99 | 108 | 18 |
| Dave Soldini vs. Cortland, 10-13-84 | 108 | 17 |
| John Dunham vs. Cortland, 10-15-83 | 108 | 15 |
| Mike Browne vs. King's, Pa., 11-11-95 | 107 | 14 |
| Mike Milano vs. Southern Conn. State, 10-12-85 | | 20 |
| Victor Freeman vs. Salisbury State, 10-29-94 | 106 | 15 |
| Mike Imperato vs. Salisbury State, 10-31-92 | 106 | 14 |
| Mike Imperato vs. Western Connecticut, 10-12-9 | | 16 |
| Pat Ryder vs. Springfield, 9-23-89 | 106 | 22 |
| Dustin Wilson vs. St. Francis, Pa., 10-9-04 | 105 | 12 |
| Ben Alston vs. Norwich, 10-24-92 | 105 | 14 |
| James Fraguela vs. Pace, 11-3-90 | 105 | 12 |
| Pat Ryder vs. Western Connecticut, 10-7-89 | 105 | 12 |
| Pat Ryder vs. New Haven, 11-15-86 | 105 | 22 |
| David McCarty vs. Wagner, 11-15-08 | 104 | 28 |
| Nyamekye Barton vs. MassLowell, 10-25-97 | 104 | 20 |
| | | |

| Mike Imperato vs. Norwich, 10-26-91 | 104 | 12 |
|---|-----|----|
| Kevin Adams vs. St. Lawrence, 11-12-88 | 104 | 16 |
| Gary Jones vs. Monmouth, 11-16-02 | 103 | 23 |
| Brian Manigault vs. Hofstra, 11-18-00 | 103 | 19 |
| Pat Ryder vs. Union, 10-1-88 | 103 | 17 |
| Rogelio Mitchell vs. Norwich, 10-25-86 | 103 | 10 |
| David McCarty vs. Central Conn. State, 10-11-08 | 101 | 28 |
| Gary Jones vs. Canisius, 10-19-02 | 101 | 12 |
| Ed Lemon vs. Alfred, 9-15-90 | 101 | 14 |
| Sam Haliston vs. Springfield, 11-12-77 | 101 | 21 |
| Frank Coluccio vs. Central Conn. State, 9-9-95 | 100 | 13 |
| Mike Mirabella vs. Springfield, 11-18-78 | 100 | 17 |
| | | |

23

150

By A Freshman:

Greg Garrett vs. St. Lawrence, 9-21-96

Career 100-Yard Rushing Games

19, David McCarty, 2006-present 17, Gary Jones, 2002-03 10, Pat Ryder, 1986-89 9, Tom DeBlois, 1973-76 9, Brian Manigault, 1998-01

Season 100-Yard Rushing Games

11, David McCarty, 2008 9, Gary Jones, 2002 9, Gary Jones, 2003 8, David McCarty, 2007

| PASSING - | BY | YARDS |
|-----------|----|-------|
| CAREER | | |

| Player | PA | PC | INT | РСТ | YDS | TD |
|-------------------------|-----|-----|-----|------|-------|----|
| Joe Savino (1994-97) | 946 | 493 | 37 | .521 | 7,015 | 56 |
| Vinny Esposito (2006-) | 554 | 321 | 16 | .579 | 3,744 | 25 |
| Ryan Roeder (1999-02) | 495 | 291 | 16 | .588 | 3,564 | 24 |
| Pat Ryder (1986-89) | 514 | 233 | 24 | .453 | 3,153 | 25 |
| Jaan Laap (1990-93) | 394 | 202 | 16 | .513 | 2,942 | 19 |
| Eric Williams (1995-99) | 310 | 164 | 9 | .529 | 2,518 | 24 |
| Mike Milano (1983-85) | 320 | 141 | 15 | .441 | 2,156 | 25 |
| Michael Oliva (1996-99) | 178 | 109 | 7 | .612 | 1,758 | 23 |
| Tom Pratt (1979-82) | 221 | 102 | 15 | .462 | 1,396 | 13 |
| D. Bocanegra (2005-08) | 268 | 140 | 10 | .522 | 1,377 | 8 |
| Brad Aldrich (1976-78) | 301 | 82 | 17 | .272 | 1,235 | 8 |
| John Bertuzzi (1973-75) | 122 | 43 | 17 | .352 | 1,102 | 13 |
| Jeff Russell (1984-86) | 188 | 79 | 17 | .420 | 1,031 | 7 |

| SINGLE SEASON | | | | | | | | | |
|---------------|------|-----|-----|-----|------|-------|----|--|--|
| Player | YEAR | PA | PC | INT | PCT | YDS | TD | | |
| Joe Savino | 1997 | 256 | 150 | 11 | .586 | 2,377 | 22 | | |



Quarterback Joe Savino (1994-97) is the school's all-time leader in passing yards and touchdowns.

| Vinny Esposito Vinny Esposito Joe Savino Joe Savino Ryan Roeder Eric Williams Jaan Laap Ryan Roeder Michael Oliva Mike Milano Pat Ryder Ryan Roeder Jaan Laap Mike Milano D. Bocanegra Eric Williams Pat Ryder Brad Aldrich Brett Hall Tom Pratt Nicholas Bazan Jeff Russell Pat Ryder Anthony Sciarra | 2008 2007 1994 1995 2002 1998 1992 2000 1999 1983 1988 2001 1993 1985 2006 1999 1987 1997 2004 1987 1977 2004 1982 2004 1984 1989 2003 | 277 277 222 224 244 213 167 130 147 105 146 177 128 138 148 175 106 120 109 152 111 162 133 123 129 | $\begin{array}{c} 167\\ 154\\ 114\\ 114\\ 115\\ 131\\ 87\\ 78\\ 87\\ 64\\ 67\\ 85\\ 68\\ 68\\ 68\\ 68\\ 68\\ 68\\ 68\\ 68\\ 54\\ 75\\ 53\\ 78\\ 55\\ 47\\ 54\\ \end{array}$ | 10 6 5 7 14 5 4 2 7 3 9 6 4 0 6 7 4 3 7 7 6 5 12 7 7 12 7 7 6 5 12 7 7 | .603 .556 .514 .509 .471 .615 .521 .600 .592 .610 .459 .480 .531 .493 .493 .493 .495 .493 .495 .493 .477 .481 .414 .382 .419 | 1,934 1,810 1,742 1,494 1,402 1,366 1,339 1,196 1,132 1,073 1,059 1,054 1,019 982 971 932 922 896 785 739 713 689 679 633 | 13 12 11 11 8 14 9 13 9 10 7 4 5 9 6 7 3 5 1 5 6 5 |
|---|--|---|---|---|--|--|---|
| SINGLE GAME Player YDS PA PC Joe Savino vs. So. Conn. St., 11-15-97 398 36 19 Joe Savino vs. American Int'l, 11-22-97 314 31 200 Ryan Roeder vs. Drake, 10-12-02 292 26 17 Mike Milano vs. Alfred, 10-29-83 290 29 15 Joe Savino vs. Pace, 11-2-96 286 39 23 V. Esposito vs. New Hampshire, 9-20-08 283 31 21 Ryan Roeder vs. Robert Morris, 11-11-00 279 22 13 Vinny Esposito vs. Montana, 9-22-07 273 40 20 Joe Savino vs. St. Lawrence, 9-17-94 272 17 10 Joe Savino vs. Stony Brook, 11-18-95 257 39 24 V. Esposito vs. Central Conn., 10-11-08 254 26 17 Joe Savino vs. Union, 11-8-97 250 23 16 11 Vinny Esposito vs. Sacred Heart, 10-13-07 236 27 17 Michael Oliva vs. Stony Brook, 10-2-99 235 17 14 | | | | | | | |

Career 300-Yard Passing Games 2, Joe Savino, 1994-97

Season 200-Yard Passing Games 2, Joe Savino, 1997



Mike Grever, the 1999 Football Gazette Linebacker of the Year, is third on the school's career tackles list with 351.

Career 200-Yard Passing Games

15, Joe Savino, 1994-97
 5, Ryan Roeder, 1999-02
 5, Vinny Esposito, 1996-present

Season 200-Yard Passing Games

5, Joe Savino, 1997

5, Joe Savino, 1994

3, Vinny Esposito, 2008

3, Joe Savino, 1995

RECEIVING CAREER

| Player | | No. | Yards | Avg. | TD | | |
|----------------------|-----------|-----|-------|------|----|--|--|
| Dan Gmelin (1994- | 97) | 136 | 2,243 | 16.5 | 17 | | |
| Chris Phillis (1999- | 01) | 124 | 2,100 | 16.9 | 20 | | |
| Irani DeAraujo (200 | 04-07) | 95 | 915 | 9.6 | 1 | | |
| Seth Thomas (1994 | 4-97) | 94 | 1,207 | 12.8 | 13 | | |
| Andy Shein (1991-9 | 94) | 93 | 1,537 | 16.5 | 12 | | |
| Michael Ettz (1996- | -99) | 92 | 1,249 | 13.6 | 5 | | |
| Glenn Carlin (1985- | -87) | 86 | 1,392 | 16.2 | 12 | | |
| Tim Bush (2007-) | | 84 | 1,019 | 12.1 | 7 | | |
| John Donnelly (198 | 3-85) | 78 | 1,269 | 16.3 | 13 | | |
| Bob Thorne (1994- | 96) | 72 | 1,086 | 15.1 | 8 | | |
| Bob Brien (1981-83 | 3) | 67 | 1,061 | 15.8 | 13 | | |
| Jay McFarlane (199 | 99-01) | 66 | 942 | 14.3 | 4 | | |
| Larry Marin (1990-9 | 93) | 65 | 1,226 | 18.9 | 8 | | |
| Matt Crudo (2001-0 |)3) | 61 | 749 | 12.3 | 8 | | |
| Greg Butryn (1997- | 98) | 59 | 922 | 16.2 | 11 | | |
| Mike Wall (2004-07 | ') | 56 | 779 | 13.9 | 7 | | |
| Jason Miller (2001- | 04) | 54 | 664 | 12.3 | 2 | | |
| Joe Valerio (1990-9 | 92) | 52 | 673 | 12.9 | 2 | | |
| David McCarty (200 | D6-) | 43 | 561 | 13.1 | 6 | | |
| Pete McGrath (198 | 2-83) | 40 | 821 | 20.5 | 5 | | |
| Eric Hawkins (1990 |)-92) | 39 | 552 | 14.2 | 8 | | |
| Jonathan Garrick (1 | 1997-01) | 39 | 504 | 12.9 | 5 | | |
| Greg Garrett (1996 | -99) | 37 | 403 | 10.9 | 5 | | |
| Greg Sigler (1999-0 | 02) | 37 | 317 | 8.6 | 4 | | |
| Ed Sellers (1976-78 | 3) | 36 | 588 | 16.3 | 6 | | |
| Kevin Adams (1987 | 7-89) | 36 | 201 | 5.6 | 0 | | |
| Steve Checksfield (| (1997-99) | 36 | 731 | 20.3 | 11 | | |
| Bruce Dey (1978-8 | 0) | 35 | 621 | 17.7 | 7 | | |
| SINGLE SEASON | | | | | | | |
| Player | Year | No. | Yards | Avg. | TD | | |
| Tim Bush | 2008 | 67 | 794 | 11.9 | 5 | | |
| Dan Gmelin | 1997 | 57 | 1,070 | 18.8 | 10 | | |
| Andy Shein | 1994 | 53 | 976 | 18.4 | 9 | | |
| ., | | | | | - | | |

| Chris Phillis | 2000 | 49 | 856 | 17.5 | 8 | | | |
|---|--|---|--|--|---|--|--|--|
| | | | | | | | | |
| Glenn Carlin | 1987 | 47 | 755 | 16.1 | 7 | | | |
| Dan Gmelin | 1996 | 46 | 720 | 15.7 | 3 | | | |
| Chris Phillis | 2001 | 42 | 609 | 14.5 | 6 | | | |
| | | | | | | | | |
| Seth Thomas | 1997 | 39 | 656 | 16.8 | 6 | | | |
| Matt Crudo | 2002 | 37 | 478 | 12.9 | 5 | | | |
| Irani DeAraujo | 2005 | 34 | 368 | 10.8 | 0 | | | |
| Chris Phillis | 1999 | 33 | 635 | 19.2 | 6 | | | |
| | | | | | | | | |
| Jay McFarlane | 2001 | 33 | 510 | 15.5 | 1 | | | |
| Michael Ettz | 1999 | 33 | 505 | 15.3 | 3 | | | |
| John Donnelly | 1985 | 32 | 583 | 18.2 | 9 | | | |
| Dan Gmelin | 1995 | 32 | 444 | 13.9 | 4 | | | |
| | | | | | | | | |
| Pete McGrath | 1983 | 31 | 567 | 18.3 | 3 | | | |
| Greg Butryn | 1997 | 31 | 457 | 14.7 | 5 | | | |
| Bob Brien | 1983 | 31 | 421 | 13.6 | 7 | | | |
| Larry Marin | 1993 | 30 | 542 | 18.1 | 2 | | | |
| | | | | | | | | |
| Bob Thorne | 1995 | 29 | 508 | 17.3 | 6 | | | |
| Seth Thomas | 1995 | 29 | 234 | 8.1 | 1 | | | |
| Irani DeAraujo | 2007 | 28 | 233 | 8.3 | 1 | | | |
| Greg Butryn | 1998 | 28 | 465 | 16.6 | 6 | | | |
| | | | | | | | | |
| Irani DeAraujo | 2006 | 28 | 270 | 9.6 | 0 | | | |
| Dimy Cedor | 1998 | 27 | 411 | 15.2 | 6 | | | |
| Andy Shein | 1993 | 27 | 403 | 14.9 | 2 | | | |
| Joe Valerio | 1992 | 27 | 372 | 13.8 | 1 | | | |
| | | | | | | | | |
| David McCarty | 2008 | 27 | 356 | 13.2 | 4 | | | |
| Daniel Bocanegra | 2007 | 26 | 316 | 12.2 | 0 | | | |
| Glenn Carlin | 1986 | 25 | 434 | 17.4 | 2 | | | |
| Bob Brien | 1981 | 25 | 431 | 17.2 | 4 | | | |
| | | | | | | | | |
| Bruce Dey | 1980 | 24 | 423 | 17.6 | 7 | | | |
| Brad Acker | 1989 | 24 | 347 | 14.5 | 2 | | | |
| Bob Thorne | 1994 | 24 | 312 | 13.0 | 0 | | | |
| | 1001 | | 012 | 10.0 | Ũ | | | |
| | | | | | | | | |
| SINGLE GAME | | | | | | | | |
| Player | | | | YDS | REC | | | |
| Chris Phillis vs. Rol | hart Mar | in 11 11 (| 0 | 251 | 6 | | | |
| | | | | | | | | |
| Dan Gmelin vs. So | | | | 215 | 11 | | | |
| Andy Shein vs. Will | liam Pate | erson, 11-1 | Andy Shein vs. William Paterson, 11-11-94 | | | | | |
| | 188 | 8 | | | | | | |
| Dan Gmelin vs. Pa | ce. 11-2- | , | 1-94 | | | | | |
| Dan Gmelin vs. Pa | | 96 | 11-54 | 181 | 11 | | | |
| Chris Phillis vs. Wa | gner, 9-2 | 96 22-01 | | 181 163 | 11 9 | | | |
| Chris Phillis vs. Wa Dan Gmelin vs. Am | igner, 9-2 Ierican In | 96 22-01 it'l, 11-22-9 | | 181 163 160 | 11 9 9 | | | |
| Chris Phillis vs. Wa | igner, 9-2 Ierican In | 96 22-01 it'l, 11-22-9 | | 181 163 | 11 9 | | | |
| Chris Phillis vs. Wa Dan Gmelin vs. Am Chris Phillis vs. Hot | igner, 9-2 ierican In fstra, 11- | 96 22-01 1t'l, 11-22-9 18-00 | | 181 163 160 148 | 11 9 9 10 | | | |
| Chris Phillis vs. Wa Dan Gmelin vs. Am Chris Phillis vs. Ho Andy Shein vs. Bro | igner, 9-2 ierican In fstra, 11- ickport, 9 | 96 22-01 1t'l, 11-22-9 18-00 1-24-94 | | 181 163 160 148 146 | 11 9 9 10 13 | | | |
| Chris Phillis vs. Wa Dan Gmelin vs. Am Chris Phillis vs. Hot Andy Shein vs. Bro Chris Phillis vs. Sto | igner, 9-2 perican In fstra, 11- ockport, 9 ony Brook | 96 22-01 1t'l, 11-22-§ 18-00 -24-94 <, 9-29-01 | | 181 163 160 148 146 145 | 11 9 9 10 13 8 | | | |
| Chris Phillis vs. Wa Dan Gmelin vs. Am Chris Phillis vs. Hot Andy Shein vs. Bro Chris Phillis vs. Sto Bob Brien vs. Alfred | gner, 9-2 lerican In fstra, 11- lockport, 9 ony Brook d, 10-29- | 96 22-01 tt'l, 11-22-5 18-00 -24-94 <, 9-29-01 83 | | 181 163 160 148 146 145 143 | 11 9 9 10 13 8 6 | | | |
| Chris Phillis vs. Wa Dan Gmelin vs. Am Chris Phillis vs. Ho Andy Shein vs. Bro Chris Phillis vs. Sto Bob Brien vs. Alfred Tim Bush vs. Wagn | gner, 9-2 herican In fstra, 11- ickport, 9 ony Brook d, 10-29- her, 11-15 | 96 22-01 ht'l, 11-22-§ -24-94 <, 9-29-01 83 5-08 | 97 | 181 163 160 148 146 145 | 11 9 9 10 13 8 | | | |
| Chris Phillis vs. Wa Dan Gmelin vs. Am Chris Phillis vs. Ho Andy Shein vs. Bro Chris Phillis vs. Sto Bob Brien vs. Alfred Tim Bush vs. Wagn | gner, 9-2 herican In fstra, 11- ickport, 9 ony Brook d, 10-29- her, 11-15 | 96 22-01 ht'l, 11-22-§ -24-94 <, 9-29-01 83 5-08 | 97 | 181 163 160 148 146 145 143 | 11 9 9 10 13 8 6 | | | |
| Chris Phillis vs. Wa Dan Gmelin vs. Am Chris Phillis vs. Hot Andy Shein vs. Bro Chris Phillis vs. Sto Bob Brien vs. Alfred Tim Bush vs. Wagn Andy Shein vs. St. | gner, 9-2 lerican In fstra, 11- ickport, 9 ony Brook d, 10-29- her, 11-15 Lawrenc | 96 22-01 It'l, 11-22-5 18-00 I-24-94 <, 9-29-01 83 5-08 e, 9-17-94 | 97 | 181 163 160 148 146 145 143 141 141 | 11 9 10 13 8 6 10 5 | | | |
| Chris Phillis vs. Wa Dan Gmelin vs. Am Chris Phillis vs. Hot Andy Shein vs. Bro Chris Phillis vs. Sto Bob Brien vs. Alfred Tim Bush vs. Wagn Andy Shein vs. St. Andy Shein vs. Nor | igner, 9-2 lerican In fstra, 11- ickport, 9 ony Brook d, 10-29- her, 11-15 Lawrenc wich, 10 | 96 22-01 tt'l, 11-22-5 18-00 24-94 <, 9-29-01 83 5-08 e, 9-17-94 -22-94 | 97 | 181 163 160 148 146 145 143 141 141 139 | 11 9 10 13 8 6 10 5 6 | | | |
| Chris Phillis vs. Wa Dan Gmelin vs. Am Chris Phillis vs. Hot Andy Shein vs. Bro Chris Phillis vs. Sto Bob Brien vs. Alfred Tim Bush vs. Wagn Andy Shein vs. St. Andy Shein vs. Nor Dan Gmelin vs. Me | gner, 9-2 lerican In fstra, 11- ockport, 9 ony Brook d, 10-29- ler, 11-15 Lawrenc wich, 10 orrimack, | 96 22-01 1t'l, 11-22-§ 18-00 -24-94 <, 9-29-01 83 5-08 e, 9-17-94 -22-94 10-4-97 | 97 | 181 163 160 148 146 145 143 141 141 139 135 | 11 9 10 13 8 6 10 5 6 5 | | | |
| Chris Phillis vs. Wa Dan Gmelin vs. Am Chris Phillis vs. Hot Andy Shein vs. Bro Chris Phillis vs. Sto Bob Brien vs. Alfred Tim Bush vs. Wagn Andy Shein vs. St. Andy Shein vs. Nor | gner, 9-2 lerican In fstra, 11- ockport, 9 ony Brook d, 10-29- ler, 11-15 Lawrenc wich, 10 orrimack, | 96 22-01 1t'l, 11-22-§ 18-00 -24-94 <, 9-29-01 83 5-08 e, 9-17-94 -22-94 10-4-97 | 97 | 181 163 160 148 146 145 143 141 141 139 | 11 9 10 13 8 6 10 5 6 | | | |
| Chris Phillis vs. Wa Dan Gmelin vs. Am Chris Phillis vs. Hot Andy Shein vs. Bro Chris Phillis vs. Sto Bob Brien vs. Alfred Tim Bush vs. Wagn Andy Shein vs. Nor Dan Gmelin vs. Me Andy Shein vs. Alfr | gner, 9-2 lerican In fstra, 11- ockport, 9 ony Brook d, 10-29- ner, 11-15 Lawrenc wich, 10 mrimack, ed, 10-1- | 96 22-01 1t'l, 11-22-§ 18-00 -24-94 <, 9-29-01 83 5-08 e, 9-17-94 -22-94 10-4-97 94 | 97 | 181 163 160 148 146 145 143 141 141 139 135 134 | 11 9 10 13 8 6 10 5 6 5 | | | |
| Chris Phillis vs. Wa Dan Gmelin vs. Am Chris Phillis vs. Hoi Andy Shein vs. Bro Chris Phillis vs. Sto Bob Brien vs. Alfred Tim Bush vs. Wagn Andy Shein vs. Nor Dan Gmelin vs. Me Andy Shein vs. Alfr Dan Gmelin vs. Ga | gner, 9-2 lerican In fstra, 11- ickport, 9 ony Brook d, 10-29- ner, 11-15 Lawrenc wich, 10 orrimack, ed, 10-1- nnon, 10 | 96 22-01 1t'l, 11-22-§ 18-00 -24-94 <, 9-29-01 83 5-08 e, 9-17-94 -22-94 10-4-97 94 -26-96 | 97 | 181 163 160 148 146 145 143 141 141 139 135 134 130 | 11 9 10 13 8 6 10 5 6 5 4 9 | | | |
| Chris Phillis vs. Wa Dan Gmelin vs. Am Chris Phillis vs. Hoi Andy Shein vs. Bro Chris Phillis vs. Sto Bob Brien vs. Alfred Tim Bush vs. Wagn Andy Shein vs. Vor Dan Gmelin vs. Me Andy Shein vs. Alfr Dan Gmelin vs. Ga Bob Thorne vs. Kin | gner, 9-2 erican In fstra, 11- ickport, 9 ony Brook d, 10-29- ner, 11-15 Lawrenc wich, 10 rrimack, ed, 10-1- nnon, 10 g's, Pa., | 96 22-01 1t'l, 11-22-5 18-00 -24-94 <, 9-29-01 83 5-08 e, 9-17-94 -22-94 10-4-97 94 -26-96 11-11-95 | 97 | 181 163 160 148 146 145 143 141 141 139 135 134 130 130 | 11 9 9 10 13 8 6 10 5 6 5 4 9 4 | | | |
| Chris Phillis vs. Wa Dan Gmelin vs. Am Chris Phillis vs. Hoi Andy Shein vs. Bro Chris Phillis vs. Sto Bob Brien vs. Alfred Tim Bush vs. Wagn Andy Shein vs. Vagn Andy Shein vs. Non Dan Gmelin vs. Me Andy Shein vs. Alfr Dan Gmelin vs. Ga Bob Thorne vs. Kin Jay McFarlane vs. | gner, 9-2 erican In fstra, 11- ickport, 9 ony Brook d, 10-29- ner, 11-15 Lawrenc wich, 10 rrimack, ed, 10-1- nnon, 10 g's, Pa., Robert M | 96 22-01 18-00 -24-94 <, 9-29-01 83 5-08 e, 9-17-94 -22-94 10-4-97 94 -26-96 11-11-95 lorris, 11-1 | 97 | 181 163 160 148 146 145 143 141 141 139 135 134 130 130 129 | 11 9 9 10 13 8 6 10 5 6 5 4 9 4 7 | | | |
| Chris Phillis vs. Wa Dan Gmelin vs. Am Chris Phillis vs. Hoi Andy Shein vs. Bro Chris Phillis vs. Sto Bob Brien vs. Alfred Tim Bush vs. Wagn Andy Shein vs. Vor Dan Gmelin vs. Me Andy Shein vs. Alfr Dan Gmelin vs. Ga Bob Thorne vs. Kin | gner, 9-2 erican In fstra, 11- ickport, 9 ony Brook d, 10-29- ner, 11-15 Lawrenc wich, 10 rrimack, ed, 10-1- nnon, 10 g's, Pa., Robert M | 96 22-01 18-00 -24-94 <, 9-29-01 83 5-08 e, 9-17-94 -22-94 10-4-97 94 -26-96 11-11-95 lorris, 11-1 | 97 | 181 163 160 148 146 145 143 141 141 139 135 134 130 130 | 11 9 9 10 13 8 6 10 5 6 5 4 9 4 | | | |
| Chris Phillis vs. Wa Dan Gmelin vs. Am Chris Phillis vs. Hoi Andy Shein vs. Bro Chris Phillis vs. Sto Bob Brien vs. Alfred Tim Bush vs. Wagn Andy Shein vs. Vagn Andy Shein vs. Non Dan Gmelin vs. Me Andy Shein vs. Alfr Dan Gmelin vs. Ga Bob Thorne vs. Kin Jay McFarlane vs. | gner, 9-2 erican In fstra, 11- ickport, 9 ny Brook d, 10-29- ier, 11-15 Lawrenc wich, 10 rrimack, ed, 10-1- nnon, 10 g's, Pa., Robert M Canisius | 96 22-01 18-00 -24-94 <, 9-29-01 83 6-08 e, 9-17-94 -22-94 10-4-97 94 -26-96 11-11-95 Iorris, 11-1 , 10-6-01 | 97 | 181 163 160 148 146 145 143 141 141 139 135 134 130 130 129 | 11 9 9 10 13 8 6 10 5 6 5 4 9 4 7 | | | |
| Chris Phillis vs. Wa Dan Gmelin vs. Am Chris Phillis vs. Hot Andy Shein vs. Bro Chris Phillis vs. Sto Bob Brien vs. Alfred Tim Bush vs. Wagn Andy Shein vs. Wagn Andy Shein vs. St. Andy Shein vs. Nor Dan Gmelin vs. Me Andy Shein vs. Alfr Dan Gmelin vs. Ga Bob Thorne vs. Kin Jay McFarlane vs. Glenn Carlin vs. St | gner, 9-2 erican In fstra, 11- ickport, 9 ny Brook d, 10-29- ter, 11-15 Lawrenc wich, 10 rrimack, ed, 10-1- nnon, 10 g's, Pa., Robert M Canisius . Lawrenc | 96 22-01 1t'l, 11-22-5 18-00 -24-94 <, 9-29-01 83 6-08 e, 9-17-94 -22-94 10-4-97 -94 -26-96 11-11-95 Iorris, 11-1 , 10-6-01 ce, 11-14-1 | 97 10-01 87 | 181 163 160 148 146 145 143 141 141 139 135 134 130 130 129 129 128 | 11 9 10 13 8 6 10 5 6 5 4 9 4 7 6 5 | | | |
| Chris Phillis vs. Wa Dan Gmelin vs. Am Chris Phillis vs. Hot Andy Shein vs. Bro Chris Phillis vs. Sto Bob Brien vs. Alfred Tim Bush vs. Wagn Andy Shein vs. Wagn Andy Shein vs. St. Andy Shein vs. Nor Dan Gmelin vs. Me Andy Shein vs. Alfr Dan Gmelin vs. Ga Bob Thorne vs. Kin Jay McFarlane vs. Jay McFarlane vs. Glenn Carlin vs. St Greg Butryn vs. So | gner, 9-2 erican In fstra, 11- ickport, 9 ny Brook d, 10-29- ier, 11-15 Lawrenc wich, 10 rrimack, ed, 10-1- nnon, 10 g's, Pa., Robert M Canisius . Lawrenc uthern C | 96 22-01 1t'l, 11-22-5 18-00 -24-94 4, 9-29-01 83 5-08 e, 9-17-94 -22-94 10-4-97 -94 -26-96 11-11-95 Iorris, 11-1 , 10-6-01 ce, 11-14-i onn. State | 97 10-01 87 | 181 163 160 148 146 145 143 141 139 135 130 129 128 127 | 11 9 10 13 8 6 10 5 6 5 4 9 4 7 6 5 5 5 | | | |
| Chris Phillis vs. Wa Dan Gmelin vs. Am Chris Phillis vs. Hot Andy Shein vs. Bro Chris Phillis vs. Sto Bob Brien vs. Alfred Tim Bush vs. Wagn Andy Shein vs. Vagn Andy Shein vs. St. Andy Shein vs. Nor Dan Gmelin vs. Me Andy Shein vs. Alfr Dan Gmelin vs. Ga Bob Thorne vs. Kin Jay McFarlane vs. Glenn Carlin vs. St Greg Butryn vs. So Michael Ettz vs. Ro | gner, 9-2 erican In fstra, 11- ickport, 9 ny Brook d, 10-29- ier, 11-15 Lawrenc wich, 10 rrimack, ed, 10-1- nnon, 10 g's, Pa., Robert M Canisius . Lawrenc uthern C wan, 9-1 | 96 22-01 1t'l, 11-22-5 18-00 I-24-94 4, 9-29-01 83 5-08 e, 9-17-94 -22-94 10-4-97 -94 I-26-96 11-11-95 Iorris, 11-1 , 10-6-01 ce, 11-14-i onn. State 8-99 | 97 10-01 87 | 181 163 160 148 145 143 141 139 135 134 130 129 128 127 123 | 11 9 9 10 13 8 6 10 5 6 5 4 9 4 7 6 5 5 7 | | | |
| Chris Phillis vs. Wa Dan Gmelin vs. Am Chris Phillis vs. Hot Andy Shein vs. Bro Chris Phillis vs. Sto Bob Brien vs. Alfred Tim Bush vs. Wagn Andy Shein vs. Vagn Andy Shein vs. St. Andy Shein vs. Nor Dan Gmelin vs. Me Andy Shein vs. Alfr Dan Gmelin vs. Ga Bob Thorne vs. Kin Jay McFarlane vs. Jay McFarlane vs. Glenn Carlin vs. St Greg Butryn vs. So Michael Ettz vs. Ro Seth Thomas vs. U | gner, 9-2 erican In fstra, 11- ickport, 9 ny Brook d, 10-29- ner, 11-15 Lawrenc wich, 10 rrimack, ed, 10-1- nnon, 10 g's, Pa., Robert M Canisius . Lawrenu uthern C wan, 9-1 nion, 11- | 96 22-01 1t'l, 11-22-5 18-00 I-24-94 (, 9-29-01 83 5-08 e, 9-17-94 -22-94 10-4-97 94 I-26-96 11-11-95 Iorris, 11-1 , 10-6-01 (ce, 11-14-i onn. State 8-99 8-97 | 97 10-01 87 9, 11-15-97 | 181 163 160 148 146 145 143 141 139 135 130 129 128 127 | 11 9 10 13 8 6 10 5 6 5 4 9 4 7 6 5 5 5 | | | |
| Chris Phillis vs. Wa Dan Gmelin vs. Am Chris Phillis vs. Hot Andy Shein vs. Bro Chris Phillis vs. Sto Bob Brien vs. Alfred Tim Bush vs. Wagn Andy Shein vs. Vagn Andy Shein vs. St. Andy Shein vs. Nor Dan Gmelin vs. Me Andy Shein vs. Alfr Dan Gmelin vs. Ga Bob Thorne vs. Kin Jay McFarlane vs. Glenn Carlin vs. St Greg Butryn vs. So Michael Ettz vs. Ro | gner, 9-2 erican In fstra, 11- ickport, 9 ny Brook d, 10-29- ner, 11-15 Lawrenc wich, 10 rrimack, ed, 10-1- nnon, 10 g's, Pa., Robert M Canisius . Lawrenu uthern C wan, 9-1 nion, 11- | 96 22-01 1t'l, 11-22-5 18-00 I-24-94 (, 9-29-01 83 5-08 e, 9-17-94 -22-94 10-4-97 94 I-26-96 11-11-95 Iorris, 11-1 , 10-6-01 (ce, 11-14-i onn. State 8-99 8-97 | 97 10-01 87 9, 11-15-97 | 181 163 160 148 145 143 141 139 135 134 130 129 128 127 123 | 11 9 9 10 13 8 6 10 5 6 5 4 9 4 7 6 5 5 7 | | | |
| Chris Phillis vs. Wa Dan Gmelin vs. Am Chris Phillis vs. Hot Andy Shein vs. Bro Chris Phillis vs. Sto Bob Brien vs. Alfred Tim Bush vs. Wagn Andy Shein vs. Nor Dan Gmelin vs. Me Andy Shein vs. Nor Dan Gmelin vs. Me Andy Shein vs. Alfr Dan Gmelin vs. Glo Bob Thorne vs. Kin Jay McFarlane vs. Glenn Carlin vs. St Greg Butryn vs. So Michael Ettz vs. Ro Seth Thomas vs. U Dan Gmelin vs. Ce | gner, 9-2 erican In fstra, 11- ickport, 9 ny Brook d, 10-29- ner, 11-15 Lawrenc wich, 10 rrimack, ed, 10-1- nnon, 10 g's, Pa., Robert M Canisius . Lawrenu uthern C wan, 9-1 nion, 11- ntral Cor | 96 22-01 1t'l, 11-22-5 18-00 1-24-94 (, 9-29-01 83 5-08 e, 9-17-94 -22-94 10-4-97 94 12-26-96 11-11-95 10rris, 11-1 (orris, 11-1 ce, 11-14-1 onn. State 8-99 8-97 nnecticut, § | 97 10-01 87 9, 11-15-97 9-7-96 | 181 163 160 148 145 143 141 139 135 130 129 128 127 123 122 120 | 11 9 9 10 13 8 6 10 5 6 5 4 9 4 7 6 5 5 7 8 3 | | | |
| Chris Phillis vs. Wa Dan Gmelin vs. Am Chris Phillis vs. Hot Andy Shein vs. Bro Chris Phillis vs. Sto Bob Brien vs. Alfred Tim Bush vs. Wagn Andy Shein vs. Nor Dan Gmelin vs. Me Andy Shein vs. Nor Dan Gmelin vs. Me Andy Shein vs. Alfr Dan Gmelin vs. Ga Bob Thorne vs. Kin Jay McFarlane vs. Jay McFarlane vs. Glenn Carlin vs. St Greg Butryn vs. So Michael Ettz vs. Ro Seth Thomas vs. U Dan Gmelin vs. Ce Dan Hodack vs. St. | gner, 9-2 erican In fstra, 11- ickport, 9 ny Brook d, 10-29- ner, 11-15 Lawrenc wich, 10 rrimack, ed, 10-1- nnon, 10 g's, Pa., Robert M Canisius . Lawrenc uthern C wan, 9-1 nion, 11- ntral Cor Lawrenc | 96 22-01 tt'l, 11-22-5 18-00 I-24-94 c, 9-29-01 83 5-08 e, 9-17-94 -22-94 10-4-97 94 I-26-96 11-11-95 Iorris, 11-1 , 10-6-01 ce, 11-14-1 onn. State 8-99 8-97 necticut, 5 ce, 11-12-1 | 97 10-01 87 9, 11-15-97 9-7-96 38 | 181 163 160 148 145 143 141 139 135 134 130 129 128 127 123 122 120 119 | 11 9 9 10 13 8 6 10 5 6 5 4 9 4 7 6 5 5 7 8 3 5 | | | |
| Chris Phillis vs. Wa Dan Gmelin vs. Am Chris Phillis vs. Hot Andy Shein vs. Bro Chris Phillis vs. Sto Bob Brien vs. Alfred Tim Bush vs. Wagn Andy Shein vs. Nor Dan Gmelin vs. Me Andy Shein vs. Nor Dan Gmelin vs. Me Andy Shein vs. Mo Dan Gmelin vs. Ga Bob Thorne vs. Kin Jay McFarlane vs. Jay McFarlane vs. Jay McFarlane vs. Glenn Carlin vs. St Greg Butryn vs. So Michael Ettz vs. Ro Seth Thomas vs. U Dan Gmelin vs. Ce Dan Hodack vs. St. Joe Valerio vs. Wes | gner, 9-2 erican In fstra, 11- ickport, 9 ny Brook d, 10-29- ner, 11-15 Lawrenc wich, 10 rrimack, ed, 10-1- nnon, 10 g's, Pa., Robert M Canisius . Lawrenu uthern C wan, 9-1 nion, 11- ntral Cor . Lawrenc stern Cor | 96 22-01 tt'l, 11-22-5 18-00 I-24-94 <, 9-29-01 83 5-08 e, 9-17-94 -22-94 10-4-97 -94 I0-4-97 -94 I1-11-95 Iorris, 11-1 , 10-6-01 ce, 11-14-i onn. State 8-99 8-97 necticut, 5 ce, 11-12-1 necticut, 5 | 97 10-01 87 9, 11-15-97 9-7-96 88 11-7-92 | 181 163 160 148 145 143 141 139 135 134 130 129 128 127 123 122 120 119 117 | 11 9 9 10 13 8 6 10 5 6 5 4 9 4 7 6 5 5 7 8 3 5 4 | | | |
| Chris Phillis vs. Wa Dan Gmelin vs. Am Chris Phillis vs. Hot Andy Shein vs. Bro Chris Phillis vs. Sto Bob Brien vs. Alfred Tim Bush vs. Wagn Andy Shein vs. Nor Dan Gmelin vs. Me Andy Shein vs. Nor Dan Gmelin vs. Me Andy Shein vs. Alfr Dan Gmelin vs. Glan Bob Thorne vs. Kin Jay McFarlane vs. Jay McFarlane vs. Glenn Carlin vs. St Greg Butryn vs. So Michael Ettz vs. Ro Seth Thomas vs. U Dan Gmelin vs. Ce Dan Hodack vs. St. Joe Valerio vs. Wes John Donnelly vs. F | gner, 9-2 erican In fstra, 11- ickport, 9 my Brool- d, 10-29- ner, 11-15 Lawrenc wich, 10 rrimack, ed, 10-1- mnon, 10 g's, Pa., Robert M Canisius Lawrenc uthern C wan, 9-1 nion, 11- ntral Cor Lawrenc Stern Cor Renssela | 96 22-01 tt'l, 11-22-5 18-00 I-24-94 <, 9-29-01 83 5-08 e, 9-17-94 -22-94 10-4-97 -94 I-26-96 11-11-95 Iorris, 11-1 , 10-6-01 ce, 11-14-i onn. State 8-99 8-97 necticut, 5 ce, 11-12-1 necticut, 1er, 9-21-8 | 97 10-01 87 9, 11-15-97 9-7-96 38 11-7-92 5 | 181 163 160 148 145 143 141 139 135 134 130 129 128 127 123 122 120 119 117 116 | 11 9 9 10 13 8 6 10 5 6 5 4 9 4 7 6 5 5 7 8 3 5 4 6 | | | |
| Chris Phillis vs. Wa Dan Gmelin vs. Am Chris Phillis vs. Hot Andy Shein vs. Bro Chris Phillis vs. Sto Bob Brien vs. Alfred Tim Bush vs. Wagn Andy Shein vs. Nor Dan Gmelin vs. Me Andy Shein vs. Nor Dan Gmelin vs. Me Andy Shein vs. Mo Dan Gmelin vs. Ga Bob Thorne vs. Kin Jay McFarlane vs. Jay McFarlane vs. Jay McFarlane vs. Glenn Carlin vs. St Greg Butryn vs. So Michael Ettz vs. Ro Seth Thomas vs. U Dan Gmelin vs. Ce Dan Hodack vs. St. Joe Valerio vs. Wes | gner, 9-2 erican In fstra, 11- ickport, 9 my Brool- d, 10-29- ner, 11-15 Lawrenc wich, 10 rrimack, ed, 10-1- mnon, 10 g's, Pa., Robert M Canisius Lawrenc uthern C wan, 9-1 nion, 11- ntral Cor Lawrenc Stern Cor Renssela | 96 22-01 tt'l, 11-22-5 18-00 I-24-94 <, 9-29-01 83 5-08 e, 9-17-94 -22-94 10-4-97 -94 I-26-96 11-11-95 Iorris, 11-1 , 10-6-01 ce, 11-14-i onn. State 8-99 8-97 necticut, 5 ce, 11-12-1 necticut, 1er, 9-21-8 | 97 10-01 87 9, 11-15-97 9-7-96 38 11-7-92 5 | 181 163 160 148 145 143 141 139 135 134 130 129 128 127 123 122 120 119 117 | 11 9 9 10 13 8 6 10 5 6 5 4 9 4 7 6 5 5 7 8 3 5 4 | | | |
| Chris Phillis vs. Wa Dan Gmelin vs. Am Chris Phillis vs. Hot Andy Shein vs. Bro Chris Phillis vs. Sto Bob Brien vs. Alfred Tim Bush vs. Wagn Andy Shein vs. Nor Dan Gmelin vs. Me Andy Shein vs. Nor Dan Gmelin vs. Me Andy Shein vs. Alfr Dan Gmelin vs. Ga Bob Thorne vs. Kin Jay McFarlane vs. Jay McFarlane vs. Glenn Carlin vs. St Greg Butryn vs. So Michael Ettz vs. Ro Seth Thomas vs. U Dan Gmelin vs. Ce Dan Hodack vs. St. Joe Valerio vs. Wes John Donnelly vs. F Scott Lusher vs. Ha | gner, 9-2 erican In fstra, 11- ickport, 9 my Brook d, 10-29- ner, 11-15 Lawrenc wich, 10 rrimack, ed, 10-1- mnon, 10 g's, Pa., Robert M Canisius . Lawrenc uthern C Lawrenc stern Cor Renssela ampden-3 | 96 22-01 tt'l, 11-22-5 18-00 I-24-94 4, 9-29-01 83 5-08 e, 9-17-94 -22-94 10-4-97 94 I-26-96 11-11-95 Iorris, 11-1 , 10-6-01 ce, 11-14-5 0nn. State 8-99 8-97 necticut, 5 ce, 11-12-1 necticut, 12-1 necticut, 14-1 22-94 | 97 10-01 87 9, 11-15-97 9-7-96 38 11-7-92 5 1-19-77 | 181 163 160 148 145 143 141 139 135 134 130 129 128 127 123 122 120 119 117 116 | 11 9 9 10 13 8 6 10 5 6 5 4 9 4 7 6 5 5 7 8 3 5 4 6 | | | |
| Chris Phillis vs. Wa Dan Gmelin vs. Am Chris Phillis vs. Hot Andy Shein vs. Bro Chris Phillis vs. Sto Bob Brien vs. Alfred Tim Bush vs. Wagn Andy Shein vs. Nor Dan Gmelin vs. Me Andy Shein vs. Nor Dan Gmelin vs. Me Andy Shein vs. Alfr Dan Gmelin vs. Ga Bob Thorne vs. Kin Jay McFarlane vs. Jay McFarlane vs. Glenn Carlin vs. St Greg Butryn vs. So Michael Ettz vs. Ro Seth Thomas vs. U Dan Gmelin vs. Ce Dan Hodack vs. St. Joe Valerio vs. Wes John Donnelly vs. F Scott Lusher vs. Ha | gner, 9-2 erican In fstra, 11- ickport, 9 my Brook d, 10-29- ner, 11-15 Lawrenc wich, 10 rrimack, ed, 10-1- mnon, 10 g's, Pa., Robert M Canisius . Lawrenc uthern C vwan, 9-1 nion, 11- ntral Cor Renssela ampden-3 ntral Cor | 96 22-01 tt'l, 11-22-5 18-00 -24-94 <, 9-29-01 83 5-08 e, 9-17-94 -22-94 10-4-97 94 -26-96 11-11-95 10rris, 11-1 , 10-6-01 ce, 11-14-1 onn. State 8-99 8-97 nnecticut, § cce, 11-12-4 nnecticut, § sydney, 11 nnecticut, § | 97 10-01 87 9-7-96 38 11-7-92 5 1-19-77 9-6-97 | 181 163 160 148 145 143 141 139 135 134 130 129 128 127 123 122 120 119 117 116 114 | 11 9 9 10 13 8 6 10 5 6 5 4 9 4 7 6 5 5 7 8 3 5 4 6 3 5 4 6 3 5 | | | |
| Chris Phillis vs. Wa Dan Gmelin vs. Am Chris Phillis vs. Hot Andy Shein vs. Bro Chris Phillis vs. Sto Bob Brien vs. Alfree Tim Bush vs. Wagn Andy Shein vs. Wagn Andy Shein vs. St. Andy Shein vs. St. Andy Shein vs. Ma Dan Gmelin vs. Ga Bob Thorne vs. Kin Jay McFarlane vs. Jay McFarlane vs. Jay McFarlane vs. Glenn Carlin vs. St Greg Butryn vs. So Michael Ettz vs. Ro Seth Thomas vs. U Dan Gmelin vs. Ce Dan Hodack vs. St. Joe Valerio vs. Wes John Donnelly vs. Ha Dan Gmelin vs. Ce Chris Phillis vs. San | gner, 9-2 erican In fstra, 11- ickport, 9 ny Brook d, 10-29- ier, 11-15 Lawrenc wich, 10 rrimack, ed, 10-1- nnon, 10 g's, Pa., Robert M Canisius . Lawrenc uthern C wan, 9-1 nion, 11- ntral Cor . Lawrenc stern Cor Renssela ampden-2 ntral Cor cred Hea | 96 22-01 1t'l, 11-22-5 18-00 -24-94 (, 9-29-01 83 5-08 e, 9-17-94 -22-94 10-4-97 -94 -26-96 11-11-95 10rris, 11-1 , 10-6-01 ce, 11-12-6 0nn. State 8-99 8-97 nnecticut, 9 ce, 11-12-1 nnecticut, 9 Sydney, 11 nnecticut, 9 rt, 10-20-0 | 97 10-01 87 9-7-96 88 11-7-92 5 1-19-77 9-6-97 01 | $\begin{array}{c} 181\\ 163\\ 160\\ 148\\ 146\\ 145\\ 143\\ 141\\ 141\\ 139\\ 135\\ 134\\ 130\\ 129\\ 129\\ 128\\ 127\\ 123\\ 122\\ 120\\ 119\\ 117\\ 116\\ 116\\ 114\\ 113 \end{array}$ | 11 9 9 10 13 8 6 10 5 6 5 4 9 4 7 6 5 5 7 8 3 5 4 6 3 5 9 | | | |
| Chris Phillis vs. Wa Dan Gmelin vs. Am Chris Phillis vs. Hot Andy Shein vs. Bro Chris Phillis vs. Sto Bob Brien vs. Alfree Tim Bush vs. Wagr Andy Shein vs. Nugr Andy Shein vs. Nugr Dan Gmelin vs. Me Andy Shein vs. Alfr Dan Gmelin vs. Ga Bob Thorne vs. Kin Jay McFarlane vs. Jay McFarlane vs. Glenn Carlin vs. St Greg Butryn vs. So Michael Ettz vs. Ro Seth Thomas vs. U Dan Gmelin vs. Ce Dan Hodack vs. St. Joe Valerio vs. Wes John Donnelly vs. F Scott Lusher vs. Ha Dan Gmelin vs. Ce Chris Phillis vs. Saa | gner, 9-2 erican In fstra, 11- ickport, 9 ny Brook d, 10-29- ier, 11-15 Lawrenc wich, 10 rrimack, ed, 10-1- nnon, 10 g's, Pa., Robert M Canisius Lawrenc uthern C wan, 9-1 nion, 11- nion, 11- nion, 11- stern Cor Renssela ampden-1 ntral Cor cred Hea my Brook | 96 22-01 1t'l, 11-22-5 18-00 -24-94 <, 9-29-01 83 5-08 e, 9-17-94 10-4-97 94 -22-94 10-4-97 94 -26-96 11-11-95 10rris, 11-1 , 10-6-01 ce, 11-14-6 onn. State 8-99 8-97 onecticut, 9 ce, 11-12-1 er, 9-21-8 Sydney, 11 onecticut, 10-20-0 (, 11-18-95 | 97 10-01 87 9-7-96 88 11-7-92 5 5 1-19-77 9-6-97 01 5 | $\begin{array}{c} 181\\ 163\\ 160\\ 148\\ 146\\ 145\\ 143\\ 141\\ 141\\ 139\\ 135\\ 134\\ 130\\ 129\\ 129\\ 128\\ 127\\ 123\\ 122\\ 120\\ 119\\ 117\\ 116\\ 116\\ 114\\ 113\\ 113 \end{array}$ | 11 9 9 10 13 8 6 10 5 6 5 4 9 4 7 6 5 5 7 8 3 5 4 6 3 5 9 8 | | | |
| Chris Phillis vs. Wa Dan Gmelin vs. Am Chris Phillis vs. Hot Andy Shein vs. Bro Chris Phillis vs. Sto Bob Brien vs. Alfree Tim Bush vs. Wagn Andy Shein vs. Wagn Andy Shein vs. St. Andy Shein vs. St. Andy Shein vs. Ma Dan Gmelin vs. Ga Bob Thorne vs. Kin Jay McFarlane vs. Jay McFarlane vs. Jay McFarlane vs. Glenn Carlin vs. St Greg Butryn vs. So Michael Ettz vs. Ro Seth Thomas vs. U Dan Gmelin vs. Ce Dan Hodack vs. St. Joe Valerio vs. Wes John Donnelly vs. Ha Dan Gmelin vs. Ce Chris Phillis vs. San | gner, 9-2 erican In fstra, 11- ickport, 9 ny Brook d, 10-29- ier, 11-15 Lawrenc wich, 10 rrimack, ed, 10-1- nnon, 10 g's, Pa., Robert M Canisius Lawrenc uthern C wan, 9-1 nion, 11- nion, 11- nion, 11- stern Cor Renssela ampden-1 ntral Cor cred Hea my Brook | 96 22-01 1t'l, 11-22-5 18-00 -24-94 <, 9-29-01 83 5-08 e, 9-17-94 10-4-97 94 -22-94 10-4-97 94 -26-96 11-11-95 10rris, 11-1 , 10-6-01 ce, 11-14-6 onn. State 8-99 8-97 onecticut, 9 ce, 11-12-1 er, 9-21-8 Sydney, 11 onecticut, 10-20-0 (, 11-18-95 | 97 10-01 87 9-7-96 88 11-7-92 5 5 1-19-77 9-6-97 01 5 | $\begin{array}{c} 181\\ 163\\ 160\\ 148\\ 146\\ 145\\ 143\\ 141\\ 141\\ 139\\ 135\\ 134\\ 130\\ 129\\ 129\\ 128\\ 127\\ 123\\ 122\\ 120\\ 119\\ 117\\ 116\\ 116\\ 114\\ 113 \end{array}$ | 11 9 9 10 13 8 6 10 5 6 5 4 9 4 7 6 5 5 7 8 3 5 4 6 3 5 9 | | | |
| Chris Phillis vs. Wa Dan Gmelin vs. Am Chris Phillis vs. Hot Andy Shein vs. Bro Chris Phillis vs. Sto Bob Brien vs. Alfree Tim Bush vs. Wagr Andy Shein vs. Nugr Andy Shein vs. Nugr Dan Gmelin vs. Me Andy Shein vs. Alfr Dan Gmelin vs. Ga Bob Thorne vs. Kin Jay McFarlane vs. Jay McFarlane vs. Glenn Carlin vs. St Greg Butryn vs. So Michael Ettz vs. Ro Seth Thomas vs. U Dan Gmelin vs. Ce Dan Hodack vs. St. Joe Valerio vs. Wes John Donnelly vs. F Scott Lusher vs. Ha Dan Gmelin vs. Ce Chris Phillis vs. Saa | gner, 9-2 erican In fstra, 11- ickport, 9 ny Brook d, 10-29- ner, 11-15 Lawrenc wich, 10 rrimack, ed, 10-1- nnon, 10 g's, Pa., Robert M Canisius . Lawrenc uthern C wan, 9-1 nion, 11- ntral Cor . Lawrenc stern Cor Renssela ampden-2 ntral Cor cred Hea my Brook Southern | 96 22-01 1t'l, 11-22-5 18-00 -24-94 <, 9-29-01 83 5-08 e, 9-17-94 -22-94 10-4-97 -94 -26-96 11-11-95 forris, 11-1 , 10-6-01 ce, 11-14-6 onn. State 8-99 8-97 nnecticut, 9 ce, 11-12-1 nnecticut, 9 Sydney, 11 nnecticut, 9 cr, 10-20-0 (, 11-18-95 Connecticut, 9 rt, 10-20-0 | 97 10-01 87 9-7-96 38 11-7-92 5 1-19-77 9-6-97 01 5 sut, 10-8-83 | $\begin{array}{c} 181\\ 163\\ 160\\ 148\\ 146\\ 145\\ 143\\ 141\\ 141\\ 139\\ 135\\ 134\\ 130\\ 129\\ 129\\ 128\\ 127\\ 123\\ 122\\ 120\\ 119\\ 117\\ 116\\ 116\\ 114\\ 113\\ 113 \end{array}$ | 11 9 9 10 13 8 6 10 5 6 5 4 9 4 7 6 5 5 7 8 3 5 4 6 3 5 9 8 | | | |
| Chris Phillis vs. Wa Dan Gmelin vs. Am Chris Phillis vs. Hot Andy Shein vs. Bro Chris Phillis vs. Sto Bob Brien vs. Alfred Tim Bush vs. Wagn Andy Shein vs. Wagn Andy Shein vs. St. Andy Shein vs. St. Andy Shein vs. Nor Dan Gmelin vs. Me Andy Shein vs. Alfr Dan Gmelin vs. Ga Bob Thorne vs. Kin Jay McFarlane vs. Jay McFarlane vs. Jay McFarlane vs. Glenn Carlin vs. St Greg Butryn vs. So Michael Ettz vs. Ro Seth Thomas vs. U Dan Gmelin vs. Ce Dan Hodack vs. St. Joe Valerio vs. Wes John Donnelly vs. F Scott Lusher vs. Ha Dan Gmelin vs. Ce Chris Phillis vs. Sat Bob Thorne vs. Sto Pete McGrath vs. St | gner, 9-2 erican In fstra, 11- ickport, 9 ny Brook d, 10-29- ier, 11-15 Lawrenc wich, 10 rrimack, ed, 10-1- nnon, 10 g's, Pa., Robert M Canisius . Lawrenc uthern C wan, 9-1 nion, 11- ntral Cor . Lawrenc stern Cor Renssela ampden-3 ntral Cor cred Hea ony Brook Southern Hampshi | 96 22-01 1t'l, 11-22-5 18-00 -24-94 5, 9-29-01 83 5-08 e, 9-17-94 -22-94 10-4-97 -94 -26-96 11-11-95 10rris, 11-1 , 10-6-01 ce, 11-14-0 0nn. State 8-99 8-97 nnecticut, 5 ce, 11-12-1 nnecticut, 5 Sydney, 11 nnecticut, 5 sydney, 11 nnecticut, 5 cr, 10-20-0 cr, 11-18-95 Connectic | 97 10-01 87 9-7-96 88 11-7-92 5 1-19-77 9-6-97 91 5 10-01 10 | $\begin{array}{c} 181\\ 163\\ 160\\ 148\\ 146\\ 145\\ 143\\ 141\\ 141\\ 139\\ 135\\ 134\\ 130\\ 129\\ 129\\ 128\\ 127\\ 123\\ 122\\ 120\\ 119\\ 117\\ 116\\ 116\\ 114\\ 113\\ 112\\ 109 \end{array}$ | 11 9 9 10 13 8 6 10 5 6 5 4 9 4 7 6 5 5 7 8 3 5 4 6 3 5 9 8 5 6 | | | |
| Chris Phillis vs. Wa Dan Gmelin vs. Am Chris Phillis vs. Hot Andy Shein vs. Bro Chris Phillis vs. Sto Bob Brien vs. Alfred Tim Bush vs. Wagn Andy Shein vs. Wagn Andy Shein vs. St. Andy Shein vs. St. Andy Shein vs. Wagn Dan Gmelin vs. Me Andy Shein vs. Alfr Dan Gmelin vs. Ga Bob Thorne vs. Kin Jay McFarlane vs. Jay McFarlane vs. Jay McFarlane vs. Glenn Carlin vs. St Greg Butryn vs. So Michael Ettz vs. Ro Seth Thomas vs. U Dan Gmelin vs. Ce Dan Hodack vs. St. Joe Valerio vs. Wes John Donnelly vs. F Scott Lusher vs. Ha Dan Gmelin vs. Ce Chris Phillis vs. Sau Bob Thorne vs. Sto Tim Bush vs. New I | gner, 9-2 berican In fstra, 11- ickport, 9 ny Brook d, 10-29- ber, 11-15 Lawrenc wich, 10 rrimack, ed, 10-1- nnon, 10 g's, Pa., Robert M Canisius . Lawrenc uthern C wan, 9-1 nion, 11- ntral Cor Lawrenc stern Cor Renssela ampden- stran Cor Renssela ampden- stran Cor Renssela ampden- Southern Hampshi Francis, | 96 22-01 tt'l, 11-22-5 18-00 -24-94 <, 9-29-01 83 5-08 e, 9-17-94 -22-94 10-4-97 -94 -26-96 11-11-95 forris, 11-1 , 10-6-01 ce, 11-14-6 onn. State 8-99 8-97 nnecticut, 5 ce, 11-12-1 nnecticut, 9 ce, 11-12-1 nnecticut, 9 ce, 11-18-95 Connecticut, 5 cr, 10-20-0 c, 11-18-95 Connecticut, 9 crt, 10-20-0 c, 11-18-95 Connecticut, 9 crt, 10-20-0 c, 11-18-95 Connecticut, 9 connecticut, 9 | 97 10-01 87 9-7-96 88 11-7-92 5 1-19-77 9-6-97 01 5 sut, 10-8-83 8 00 | $\begin{array}{c} 181\\ 163\\ 160\\ 148\\ 146\\ 145\\ 143\\ 141\\ 141\\ 139\\ 135\\ 134\\ 130\\ 129\\ 129\\ 128\\ 127\\ 123\\ 122\\ 120\\ 119\\ 117\\ 116\\ 116\\ 114\\ 113\\ 112\\ 109\\ 109\\ \end{array}$ | 11 9 9 10 13 8 6 10 5 6 5 4 9 4 7 6 5 5 7 8 3 5 4 6 3 5 9 8 5 6 9 8 5 6 9 8 5 6 9 8 5 6 9 8 5 6 9 8 5 6 9 8 5 6 9 8 5 6 9 8 5 9 8 5 9 8 5 9 8 5 7 8 9 8 5 7 8 9 8 9 8 9 10 13 8 6 10 5 9 8 5 7 8 9 10 10 8 9 10 10 10 10 10 10 10 10 10 10 10 10 10 | | | |
| Chris Phillis vs. Wa Dan Gmelin vs. Am Chris Phillis vs. Hot Andy Shein vs. Bro Chris Phillis vs. Sto Bob Brien vs. Alfred Tim Bush vs. Wagn Andy Shein vs. Sto Andy Shein vs. Sto Dan Gmelin vs. Me Andy Shein vs. Ma May Shein vs. Alfr Dan Gmelin vs. Ga Bob Thorne vs. Kin Jay McFarlane vs. Jay McFarlane vs. Jay McFarlane vs. Glenn Carlin vs. St Greg Butryn vs. So Michael Ettz vs. Ro Seth Thomas vs. U Dan Gmelin vs. Ce Dan Hodack vs. St. Joe Valerio vs. Wes John Donnelly vs. F Scott Lusher vs. Ha Dan Gmelin vs. Ce Chris Phillis vs. Sat Bob Thorne vs. Sto Tim Bush vs. New Chris Phillis vs. St. Jay McFarlane vs. | gner, 9-2 berican In fstra, 11- ickport, 9 ny Brook d, 10-29- ber, 11-15 Lawrenc wich, 10 rrimack, ed, 10-1- nunon, 10 g's, Pa., Robert M Canisius . Lawrenc uthern C bwan, 9-1 nion, 11- ntral Cor tawrenc Stern Cor Renssela ampden-3 ntral Cor cred Hea ny Brook Southern Hampshi Francis, Stony Br | 96 22-01 tt'l, 11-22-5 18-00 -24-94 x, 9-29-01 83 5-08 e, 9-17-94 -22-94 10-4-97 -94 -26-96 11-11-95 forris, 11-1 , 10-6-01 ce, 11-14-9 7 98 8-97 nnecticut, 9 ce, 11-12-1 nnecticut, 9 ce, 11-12-8 Sydney, 11 nnecticut, 5 cr, 11-18-95 Connecticut, 5 rt, 10-20-0 x, 11-18-95 Connecticut, 9 rt, 10-20-0 x, 11-18-95 Connecticut, 9 rt, 10-20-0 x, 11-18-95 Connecticut, 9 rt, 10-20-0 x, 11-18-95 Connecticut, 9 rt, 10-20-0 re, 9-20-00 Pa., 10-7-00 ook, 9-29-0 | 97 10-01 87 9.7-96 38 11-7-92 5 1-19-77 9-6-97 01 5 10,10-8-83 8 00 01 | $\begin{array}{c} 181\\ 163\\ 160\\ 148\\ 146\\ 145\\ 143\\ 141\\ 141\\ 139\\ 135\\ 134\\ 130\\ 129\\ 129\\ 128\\ 127\\ 123\\ 122\\ 120\\ 119\\ 117\\ 116\\ 114\\ 113\\ 112\\ 109\\ 109\\ 108 \end{array}$ | 11 9 9 10 13 8 6 10 5 6 5 4 9 4 7 6 5 5 7 8 3 5 4 6 3 5 9 8 5 6 9 4 7 8 5 7 8 3 5 4 6 3 5 9 8 5 6 9 4 7 6 5 7 8 3 5 4 8 3 5 9 8 5 6 9 8 5 9 8 5 9 8 5 9 8 5 9 8 5 9 8 5 9 8 5 9 8 5 7 8 9 8 5 7 8 9 8 9 8 9 8 9 8 9 8 9 8 9 8 9 8 9 8 | | | |
| Chris Phillis vs. Wa Dan Gmelin vs. Am Chris Phillis vs. Hot Andy Shein vs. Bro Chris Phillis vs. Sto Bob Brien vs. Alfred Tim Bush vs. Wagn Andy Shein vs. Sto Andy Shein vs. St. Andy Shein vs. St. Andy Shein vs. Me Andy Shein vs. Me Andy Shein vs. Me Andy Shein vs. Me Andy Shein vs. Alfr Dan Gmelin vs. Ga Bob Thorne vs. Kin Jay McFarlane vs. Jay McFarlane vs. Glenn Carlin vs. St Greg Butryn vs. So Michael Ettz vs. Ro Seth Thomas vs. U Dan Gmelin vs. Ce Dan Hodack vs. St. Joe Valerio vs. Wes John Donnelly vs. F Scott Lusher vs. Ha Dan Gmelin vs. Ce Chris Phillis vs. Sat Bob Thorne vs. Sto Pete McGrath vs. St Jay McFarlane vs. Irani DeAraujo vs. F | gner, 9-2 berican In fstra, 11- ickport, 9 ny Brook d, 10-29- ber, 11-15 Lawrenc wich, 10 rrimack, ed, 10-1- nnon, 10 g's, Pa., Robert M Canisius . Lawrenc uthern C bwan, 9-1 nion, 11- ntral Cor classela ampden-s ntral Cor cred Hea ampden-s tern Cor cred Hea ampden-s tern Cor cred Hea my Brook Southern Hampshi Francis, Stony Br Robert M | 96 22-01 tt'l, 11-22-5 18-00 -24-94 4, 9-29-01 83 5-08 e, 9-17-94 -22-94 10-4-97 -94 -26-96 11-11-95 10rris, 11-1 , 10-6-01 ce, 11-14-97 94 -26-96 11-11-95 10rris, 11-1 ce, 11-14-1 ce, 11-14-1 ce, 11-12-1 ce, 11-12-1 ce, 11-18-95 Ce, 11-18-95 Connecticut, 5 cit, 11-18-95 Connecticut, 5 cit, 11-18-95 Connecticut, 5 cit, 11-18-95 Connecticut, 5 cit, 11-18-95 Connecticut, 5 connecticut, 5 connecticut, 5 connecticut, 5 connecticut, 5 connecticut, 5 connecticut, 5 connecticut, 6 connecticut, 9-20-00 Pa., 10-7- 00k, 9-29- 10rris, 11-5 | 97 10-01 87 9.7-96 88 11-7-92 5 1-19-77 9-6-97 01 5 5 1.19-77 9-6-97 01 5 5 1.10-8-83 8 00 01 -05 | $\begin{array}{c} 181\\ 163\\ 160\\ 148\\ 146\\ 145\\ 143\\ 141\\ 141\\ 139\\ 135\\ 134\\ 130\\ 129\\ 129\\ 128\\ 127\\ 123\\ 122\\ 120\\ 119\\ 117\\ 116\\ 116\\ 114\\ 113\\ 112\\ 109\\ 109\\ \end{array}$ | 11 9 9 10 13 8 6 10 5 6 5 4 9 4 7 6 5 5 7 8 3 5 4 6 3 5 9 8 5 6 9 4 7 | | | |
| Chris Phillis vs. Wa Dan Gmelin vs. Am Chris Phillis vs. Hot Andy Shein vs. Bro Chris Phillis vs. Sto Bob Brien vs. Alfred Tim Bush vs. Wagn Andy Shein vs. Sto Andy Shein vs. Sto Dan Gmelin vs. Me Andy Shein vs. Mor Dan Gmelin vs. Ga Bob Thorne vs. Kin Jay McFarlane vs. Jay McFarlane vs. Glenn Carlin vs. St Greg Butryn vs. So Michael Ettz vs. Ro Seth Thomas vs. U Dan Gmelin vs. Ce Dan Hodack vs. St. Joe Valerio vs. Wes John Donnelly vs. F Scott Lusher vs. Ha Dan Gmelin vs. Ce Chris Phillis vs. Sat Bob Thorne vs. Sto Tim Bush vs. New Chris Phillis vs. St. Jay McFarlane vs. | gner, 9-2 berican In fstra, 11- ickport, 9 ny Brook d, 10-29- ber, 11-15 Lawrenc wich, 10 rrimack, ed, 10-1- nnon, 10 g's, Pa., Robert M Canisius . Lawrenc uthern C bwan, 9-1 nion, 11- ntral Cor classela ampden-s ntral Cor cred Hea ampden-s tern Cor cred Hea ampden-s tern Cor cred Hea my Brook Southern Hampshi Francis, Stony Br Robert M | 96 22-01 tt'l, 11-22-5 18-00 -24-94 4, 9-29-01 83 5-08 e, 9-17-94 -22-94 10-4-97 -94 -26-96 11-11-95 10rris, 11-1 , 10-6-01 ce, 11-14-97 94 -26-96 11-11-95 10rris, 11-1 ce, 11-14-1 ce, 11-14-1 ce, 11-12-1 ce, 11-12-1 ce, 11-18-95 Ce, 11-18-95 Connecticut, 5 cit, 11-18-95 Connecticut, 5 cit, 11-18-95 Connecticut, 5 cit, 11-18-95 Connecticut, 5 cit, 11-18-95 Connecticut, 5 connecticut, 5 connecticut, 5 connecticut, 5 connecticut, 5 connecticut, 5 connecticut, 5 connecticut, 6 connecticut, 9-20-00 Pa., 10-7- 00k, 9-29- 10rris, 11-5 | 97 10-01 87 9.7-96 88 11-7-92 5 1-19-77 9-6-97 01 5 5 1.19-77 9-6-97 01 5 5 1.10-8-83 8 00 01 -05 | $\begin{array}{c} 181\\ 163\\ 160\\ 148\\ 146\\ 145\\ 143\\ 141\\ 141\\ 139\\ 135\\ 134\\ 130\\ 129\\ 129\\ 128\\ 127\\ 123\\ 122\\ 120\\ 119\\ 117\\ 116\\ 114\\ 113\\ 112\\ 109\\ 109\\ 108 \end{array}$ | 11 9 9 10 13 8 6 10 5 6 5 4 9 4 7 6 5 5 7 8 3 5 4 6 3 5 9 8 5 6 9 4 7 8 5 7 8 3 5 4 6 3 5 9 8 5 6 9 4 7 6 5 7 8 3 5 4 8 3 5 9 8 5 6 9 8 5 9 8 5 9 8 5 9 8 5 9 8 5 9 8 5 9 8 5 9 8 5 7 8 9 8 5 7 8 9 8 9 8 9 8 9 8 9 8 9 8 9 8 9 8 9 8 | | | |
| Chris Phillis vs. Wa Dan Gmelin vs. Am Chris Phillis vs. Hot Andy Shein vs. Bro Chris Phillis vs. Sto Bob Brien vs. Alfred Tim Bush vs. Wagn Andy Shein vs. Sto Andy Shein vs. St. Andy Shein vs. Mor Dan Gmelin vs. Me Andy Shein vs. Alfr Dan Gmelin vs. Ga Bob Thorne vs. Kin Jay McFarlane vs. Jay McFarlane vs. Glenn Carlin vs. St Greg Butryn vs. So Michael Ettz vs. Ro Seth Thomas vs. U Dan Gmelin vs. Ce Dan Hodack vs. St. Joe Valerio vs. Wes John Donnelly vs. F Scott Lusher vs. Ha Dan Gmelin vs. Ce Chris Phillis vs. Sta Im Bush vs. New I Chris Phillis vs. St. Jay McFarlane vs. Irani DeAraujo vs. F | gner, 9-2 berican In fstra, 11- ickport, 9 ny Brook d, 10-29- uer, 11-15 Lawrenc wich, 10 rrimack, ed, 10-1- nnon, 10 g's, Pa., Robert M Canisius . Lawrenc uthern C g's, Pa., Robert M Canisius . Lawrenc uthern Cor cred Hea ampden-3 ntral Cor cred Hea ampden-4 Southern Hampshi Francis, Stony Br Robert M ntral Con | 96 22-01 tt'l, 11-22-5 18-00 -24-94 4, 9-29-01 83 5-08 e, 9-17-94 -22-94 10-4-97 -94 -26-96 11-11-95 10rris, 11-1 , 10-6-01 ce, 11-14-97 94 -26-96 11-11-95 10rris, 11-1 ce, 11-14-1 ce, 11-14-1 ce, 11-12-1 ce, 11-12-1 necticut, § ce, 11-12-8 Sydney, 11 necticut, § rt, 10-20-0 c, 11-18-95 Connectic re, 9-20-00 Pa., 10-7- ook, 9-29- lorris, 11-5 inecticut, § | 97 10-01 87 9.7-96 38 11-7-92 5 1-19-77 9-6-97 01 5 5 1.19-77 9-6-97 01 5 5 1.19-77 9-6-97 01 5 5 -01 5 -01 -05 9-4-99 | $\begin{array}{c} 181\\ 163\\ 160\\ 148\\ 146\\ 145\\ 143\\ 141\\ 141\\ 139\\ 135\\ 134\\ 130\\ 129\\ 129\\ 128\\ 127\\ 123\\ 122\\ 120\\ 119\\ 117\\ 116\\ 114\\ 113\\ 112\\ 109\\ 109\\ 108\\ 107\\ 107 \end{array}$ | 11 9 9 10 13 8 6 10 5 6 5 4 9 4 7 6 5 5 7 8 3 5 4 6 3 5 9 8 5 6 9 4 7 3 | | | |
| Chris Phillis vs. Wa Dan Gmelin vs. Am Chris Phillis vs. Hot Andy Shein vs. Bro Chris Phillis vs. Sto Bob Brien vs. Alfred Tim Bush vs. Wagn Andy Shein vs. St. Andy Shein vs. St. Andy Shein vs. Wagn Andy Shein vs. Wagn Andy Shein vs. Wagn Andy Shein vs. Mo Dan Gmelin vs. Ma Bob Thorne vs. Alfr Dan Gmelin vs. Ga Bob Thorne vs. Kin Jay McFarlane vs. Glenn Carlin vs. St Greg Butryn vs. So Michael Ettz vs. Ro Seth Thomas vs. U Dan Gmelin vs. Ce Dan Hodack vs. St. Joe Valerio vs. Wes John Donnelly vs. F Scott Lusher vs. Ha Dan Gmelin vs. Ce Chris Phillis vs. Sta Bob Thorne vs. Sto Pete McGrath vs. St Jay McFarlane vs. Irani DeAraujo vs. F | gner, 9-2 berican In fstra, 11- ickport, 9 ny Brook d, 10-29- ier, 11-15 Lawrenc wich, 10 rrimack, ed, 10-1- nnon, 10 g's, Pa., Robert M Canisius . Lawrenc uthern C g's, Pa., Robert M Canisius . Lawrenc uthern Cor cred Hea ampden- ntral Cor cred Hea my Brook Southern Hampshi Francis, Stony Br Robert M ntral Con ws. Robe | 96 22-01 tt'l, 11-22-5 18-00 -24-94 4, 9-29-01 83 5-08 e, 9-17-94 -22-94 10-4-97 -94 -26-96 11-11-95 10rris, 11-1 , 10-6-01 ce, 11-14-97 -94 8-99 8-97 nnecticut, 9 ce, 11-12-4 nnecticut, 9 ce, 11-12-4 nnecticut, 9 ce, 11-18-95 Connecticut, 9 rt, 10-20-00 Pa., 10-7- 0ok, 9-29- lorris, 11-5 nnecticut, 9 rt Morris, 11-5 | 97 10-01 87 9.7-96 38 11-7-92 5 1-19-77 9-6-97 01 5 5 1.19-77 9-6-97 01 5 5 1.19-77 9-6-97 01 5 5 -01 5 -01 -05 9-4-99 | $\begin{array}{c} 181\\ 163\\ 160\\ 148\\ 146\\ 145\\ 143\\ 141\\ 141\\ 139\\ 135\\ 134\\ 130\\ 129\\ 129\\ 128\\ 127\\ 123\\ 129\\ 129\\ 128\\ 127\\ 123\\ 122\\ 120\\ 119\\ 117\\ 116\\ 116\\ 114\\ 113\\ 112\\ 109\\ 108\\ 107\\ 107\\ 104 \end{array}$ | 11 9 9 10 13 8 6 10 5 6 5 4 9 4 7 6 5 5 7 8 3 5 4 6 3 5 9 8 5 6 9 4 7 3 3 | | | |
| Chris Phillis vs. Wa Dan Gmelin vs. Am Chris Phillis vs. Hot Andy Shein vs. Bro Chris Phillis vs. Sto Bob Brien vs. Alfred Tim Bush vs. Wagn Andy Shein vs. Sto Andy Shein vs. Sto Andy Shein vs. Nor Dan Gmelin vs. Me Andy Shein vs. Alfr Dan Gmelin vs. Ga Bob Thorne vs. Kin Jay McFarlane vs. Glenn Carlin vs. St Greg Butryn vs. So Michael Ettz vs. Ro Seth Thomas vs. U Dan Gmelin vs. Ce Dan Hodack vs. St. Joe Valerio vs. Wes John Donnelly vs. F Scott Lusher vs. Ha Dan Gmelin vs. Ce Chris Phillis vs. Sat Bob Thorne vs. Sto Pete McGrath vs. St Jay McFarlane vs. Irani DeAraujo vs. F Chris Phillis vs. Cel Steve Checksfield v Larry Marin vs. Nor | gner, 9-2 erican In fstra, 11- ickport, 9 ny Brook d, 10-29- ier, 11-15 Lawrenc wich, 10 rrimack, ed, 10-1- nnon, 10 g's, Pa., Robert M Canisius . Lawrenc uthern C wan, 9-1 nion, 11- ntral Cor cred Hea ampden-1 ntral Cor cred Hea ampden-5 Southern Hampshi Francis, Stony Br Robert M ntral Con ws. Robe Montal Con ws. Robe | 96 22-01 tt'l, 11-22-5 18-00 -24-94 (, 9-29-01 83 5-08 e, 9-17-94 -22-94 10-4-97 -94 -26-96 11-11-95 lorris, 11-1 (, 10-6-01 ce, 11-14-6 onn. State 8-99 8-97 nnecticut, § ce, 11-12-6 nnecticut, § ce, 11-12-8 Sydney, 11 nnecticut, § rt, 10-20-00 (c, 11-18-95 Connectic re, 9-20-00 Pa., 10-7- ook, 9-29- lorris, 11-5 nnecticut, § rt Morris, 1-5 nnecticut, § | 97 10-01 87 9.7-96 38 11-7-92 5 1-19-77 9-6-97 01 5 5 1.19-77 9-6-97 01 5 5 1.19-77 9-6-97 01 5 5 -01 5 -01 -05 9-4-99 | $\begin{array}{c} 181\\ 163\\ 160\\ 148\\ 146\\ 145\\ 143\\ 141\\ 141\\ 139\\ 135\\ 134\\ 130\\ 129\\ 129\\ 129\\ 129\\ 129\\ 129\\ 129\\ 129$ | 11 9 9 10 13 8 6 10 5 6 5 4 9 4 7 6 5 5 7 8 3 5 4 6 3 5 9 8 5 6 9 4 7 3 3 3 3 | | | |
| Chris Phillis vs. Wa Dan Gmelin vs. Am Chris Phillis vs. Hot Andy Shein vs. Bro Chris Phillis vs. Sto Bob Brien vs. Alfred Tim Bush vs. Wagn Andy Shein vs. St. Andy Shein vs. St. Andy Shein vs. Wagn Andy Shein vs. Wagn Andy Shein vs. Wagn Andy Shein vs. Mo Dan Gmelin vs. Ma Bob Thorne vs. Alfr Dan Gmelin vs. Ga Bob Thorne vs. Kin Jay McFarlane vs. Glenn Carlin vs. St Greg Butryn vs. So Michael Ettz vs. Ro Seth Thomas vs. U Dan Gmelin vs. Ce Dan Hodack vs. St. Joe Valerio vs. Wes John Donnelly vs. F Scott Lusher vs. Ha Dan Gmelin vs. Ce Chris Phillis vs. Sta Bob Thorne vs. Sto Pete McGrath vs. St Jay McFarlane vs. Irani DeAraujo vs. F | gner, 9-2 erican In fstra, 11- ickport, 9 ny Brook d, 10-29- ner, 11-15 Lawrenc wich, 10 rrimack, ed, 10-1- nnon, 10 g's, Pa., Robert M Canisius Lawrenc uthern C wan, 9-1 nica, 11- nitral Cor cred Hea ampden-1 nitral Cor cred Hea ampden-5 Southern Hampshi Francis, Stony Br Robert M ntral Con southern M hampshi Francis, Stony Br Robert M ntral Con ys. Robe | 96 22-01 tt'l, 11-22-5 18-00 I-24-94 (, 9-29-01 83 5-08 e, 9-17-94 -22-94 10-4-97 -94 I-26-96 11-11-95 Iorris, 11-1 , 10-6-01 ce, 11-14-97 00rris, 11-1 ce, 11-14-1 onn. State 8-99 8-97 nnecticut, § ce, 11-12-8 nnecticut, § rt, 10-20-0 (c, 11-18-95 Connectic re, 9-21-8 Sydney, 11 nnecticut, § rt, 10-20-0 (c, 11-18-95 Connectic Connectic re, 9-20-00 Fa., 10-7- ook, 9-29- orris, 11-5 nnecticut, § rt Morris, 1-5 ore, 9-20-00 re, 9-20-00 r | 97 10-01 87 9.7-96 38 11-7-92 5 1-19-77 9-6-97 01 5 5 1.19-77 9-6-97 01 5 5 1.19-77 9-6-97 01 5 5 -01 5 -01 -05 9-4-99 | $\begin{array}{c} 181\\ 163\\ 160\\ 148\\ 146\\ 145\\ 143\\ 141\\ 141\\ 139\\ 135\\ 134\\ 130\\ 129\\ 129\\ 128\\ 127\\ 123\\ 129\\ 129\\ 128\\ 127\\ 123\\ 122\\ 120\\ 119\\ 117\\ 116\\ 116\\ 114\\ 113\\ 112\\ 109\\ 108\\ 107\\ 107\\ 104 \end{array}$ | 11 9 9 10 13 8 6 10 5 6 5 4 9 4 7 6 5 5 7 8 3 5 4 6 3 5 9 8 5 6 9 4 7 3 3 | | | |

Michael Ettz vs. Union, 10-12-96

www.ualbanysports.com

5

103

| Larry Marin vs. Norwich, 10-24-92 | 103 | |
|---|-----|--|
| Steve McNeil vs. Hofstra, 10-29-88 | 103 | |
| Glenn Carlin vs. Western Connecticut, 9-18-87 | 103 | |
| Pete McGrath vs. Buffalo, 11-5-83 | 103 | |
| Jason Miller vs. St. Peter's, 10-4-03 | 100 | |
| Michael Ettz vs. MassLowell, 10-16-99 | 100 | |

Mike Mirabella

Career 200-Yard Receiving Games

1, Dan Gmelin, 1994-97

1, Chris Phillis, 1999-01

Career 100-Yard Passing Games

- 7, Dan Gmelin, 1994-97 7, Chris Phillis, 1999-01 5, Andy Shein, 1991-94 3, Glenn Carlin, 1985-87 3, Jay McFarlane, 1999-01
- 3, Michael Ettz, 1996-99

Season 100-Yard Receiving Games

- 5, Andy Shein, 1994
- 4, Dan Gmeline, 1997
- 3, Dan Gmelin, 1996
- 3, Chris Phillis, 2000
- 3, Jay McFarlane, 2001
- 3, Chris Phillis, 2001

ALL-PURPOSE RUNNING CAREER

| | RUSH | REC | PR | KOR | TOTAL |
|-------|--|--|---|---|--|
|) | 3,353 | 561 | 44 | 21 | 3,979 |
| | 3,033 | 227 | 0 | 379 | 3,639 |
|) | 2,958 | 403 | 0 | 201 | 3,562 |
| | 43 | 2,243 | 567 | 332 | 2 3,185 |
| | 1,339 | 47 | 0 | 1,603 | 3 2,989 |
| 4) | 1,348 | 53 | 28 | 1,388 | 8 2,817 |
| | 99 | 2,100 | 477 | 97 | 2,773 |
| | 135 | 1,226 | 691 | 672 | 2,724 |
|) | 2,680 | 0 | 0 | C | 2,680 |
| | 2,612 | 6 | 0 | C | 2,618 |
| -01) | 2,251 | 141 | 0 | 30 |) 2,422 |
|) | 2,075 | 155 | 0 | 113 | 2,343 |
| 3-76) | 1,973 | 81 | 0 | 264 | 2,318 |
| -86) | 1,342 | 274 | 0 | 694 | 2,310 |
| | 1,812 | 103 | 44 | 336 | 5 2,295 |
| | 2,245 | 0 | 0 | C |) 2,245 |
| 78) | 1,727 | 28 | 0 | 326 | 6 2,081 |
| 3) | 843 | 332 | 255 | 646 | 5 2,076 |
|) | 1,881 | 113 | 0 | 48 | 3 2,042 |
| | 20 | 1,537 | 308 | 168 | 2,033 |
| | | | | | |
| | | | | | |
| YEAR | RUSH | REC | PR P | (OR | TOTAL |
| 2008 | 1,852 | 356 | 0 | 0 | 2,208 |
| 2002 | 1,509 | 163 | 0 | 277 | 1,949 |
| 1997 | 42 | 1,070 | 368 | 225 | 1,705 |
| 2003 | 1,524 | 64 | 0 | 102 | 1,690 |
| 2007 | 1,503 | 131 | 0 | 177 | 1,634 |
| 1994 | 21 | 976 | 285 | 159 | 1,441 |
| 1994 | 719 | 107 | 0 | 512 | 1,338 |
| | 4) (-01) (-01) (|) 3,353 3,033) 2,958 43 1,339 4) 1,348 99 135) 2,680 2,612 01) 2,251) 2,075 3-76) 1,973 -86) 1,342 1,812 2,245 78) 1,727 3) 843) 1,881 200 YEAR RUSH 2008 1,852 2002 1,509 1997 42 2003 1,524 2007 1,503 1994 21 |) 3,353 561 3,033 227) 2,958 403 43 2,243 1,339 47 4) 1,348 53 99 2,100 135 1,226) 2,680 0 2,612 6 01) 2,251 141) 2,075 155 3-76) 1,973 81 -86) 1,342 274 1,812 103 2,245 0 78) 1,727 28 3) 843 332) 1,881 113 20 1,537 YEAR RUSH REC 2008 1,852 356 2002 1,509 163 1997 42 1,070 2003 1,524 64 2007 1,503 131 1994 21 976 |) 3,353 561 44 3,033 227 0) 2,958 403 0 43 2,243 567 1,339 47 0 4) 1,348 53 28 99 2,100 477 135 1,226 691) 2,680 0 0 2,612 6 0 0 2,612 6 0 0 2,612 6 0 0 2,612 6 0 0 2,612 6 0 0 2,75 155 0 3-76) 1,973 81 0 8 1,727 28 0 1,812 103 44 2,245 0 20 1,537 308 20 1,537 YEAR RUSH REC PR P 2008 1,852 356 0 0 2002 1,509 163 0 1997 <td>) $3,353$ 561 44 21 3,033 227 0 379) 2,958 403 0 201 43 2,243 567 332 1,339 47 0 1,603 4) 1,348 53 28 1,386 99 2,100 477 97 135 1,226 691 672) 2,680 0 0 0 2,612 6 0 0 0,2,612 141 0 30) 2,075 155 0 113 3-76) 1,973 81 0 264 -86) 1,342 274 0 694 1,812 103 44 336 2,245 0 0 0 78) 1,727 28 0 326 3) 843 332 255 646) 1,881 113 0 48 20 1,537 308 168 YEAR RUSH REC PR KOR 2008 1,852 356 0 0 2002 1,509 163 0 277 1997 42 1,070 368 225 2003 1,524 64 0 102 2007 1,503 131 0 177 1994 21 976 285 159</td> |) $3,353$ 561 44 21 3,033 227 0 379) 2,958 403 0 201 43 2,243 567 332 1,339 47 0 1,603 4) 1,348 53 28 1,386 99 2,100 477 97 135 1,226 691 672) 2,680 0 0 0 2,612 6 0 0 0,2,612 141 0 30) 2,075 155 0 113 3-76) 1,973 81 0 264 -86) 1,342 274 0 694 1,812 103 44 336 2,245 0 0 0 78) 1,727 28 0 326 3) 843 332 255 646) 1,881 113 0 48 20 1,537 308 168 YEAR RUSH REC PR KOR 2008 1,852 356 0 0 2002 1,509 163 0 277 1997 42 1,070 368 225 2003 1,524 64 0 102 2007 1,503 131 0 177 1994 21 976 285 159 |

0 116

1,133

1,082

1,078

1,072

1,054

1,043

1,039

1,032

1,012

1,009

542 268

720 199

| Big Gaireit 1992 300 43 0 0 935 Ben Alston 1992 628 24 0 270 922 Chris Phillis 1999 23 635 204 40 9922 Greg Garrett 1998 637 114 0 148 899 TOTAL OFFENSE CAREER Player Player Rush Pass Yards Joc Savino (1994-97) 1,325 643 7,015 7,660 Pat Ryder (1986-89) 1,153 2,245 3,153 5,383 0 3,333 Gary Jones (2006-) 777 3,353 0 3,333 0 3,333 Gary Jones (2002-03) 442 3,033 0 3,333 Gary Jones (2006-) 577 3,353 0 3,353 Gary Jones (2006-) 577 3,353 0 3,353 Gary Jones (2002-03) 446 2,156 2,642 David MicCarly (2006-) 577 3,55 1,256 | Mike Mirabella Greg Garrett | 1978 | 933 | 28 | 0 0 | 961 |
|--|--------------------------------|---------|------------|-------------|-------|------------|
| Ben Alston 1992 637 24 0 270 922 Chris Phillis 1999 23 635 204 40 902 Chris Phillis 1998 637 114 0 148 899 TOTAL OFFENSE CAREER Player Plays Rush Pass Yards Joe Savino (1994-97) 1,325 645 7,015 7,660 Pat Ryder (1986-89) 1,153 2,245 3,153 5,398 Ryan Roeder (1999-02) 738 475 3,564 4,029 Jaan Laap (1990-93) 724 662 2,942 3,033 Eric Williams (1995-99) 453 333 2,518 2,861 0 2,680 Mike Miano (1983-85) 603 466 2,156 2,642 2,015 Gienn Sowalskie (1973-77) 311 2,075 0 2,075 Gienn Sowalskie (1973-77) 315 1,881 15 1,892 Drin Griffin (1973-76) 288 1,812 | • | 1997 | 900 334 | 45 227 1 | 0 0 | 945 935 |
| Chris Phillis 1999 23 635 204 40 902 Greg Garrett 1998 637 114 0 148 899 CAREER Player Plays Rush Pass Yards Joe Savino (1994-97) 1,325 645 7,015 7,660 Pat Ryder (1986-89) 1,153 2,245 3,153 5,398 Ryan Roeder (1999-02) 738 475 3,564 4,039 Vinny Esposito (2006-) 777 3,353 0 3,033 Gary Jones (2002-03) 442 3,033 0 3,033 Gary Jones (2002-03) 442 3,033 0 2,680 David McCarty (2006-) 577 3,353 0 2,681 Tom DeBlois (1973-76) 439 2,680 0 2,642 Peter Pedro (1986-89) 411 2,075 0 2,075 Gienn Sowalskie (1973-77) 311 1,738 2,015 Michael Uiva (197-78) 478 594 | | | | | | |
| Construction Plays Fush Pass Yards Joe Savino (1994-97) 1,325 645 7,015 7,660 Pat Ryder (1986-89) 1,153 2,245 3,153 5,398 Ryan Roeder (1999-02) 738 475 3,564 4,028 Jaan Laap (1990-93) 724 662 2,942 3,033 Eric Williams (1995-99) 453 333 2,518 2,861 Tom DeBlois (1973-76) 439 2,860 0 2,662 Pater Pedro (1986-89) 480 2,612 0 2,612 Dave Soldini (1981-85) 411 2,075 Glenn Sowalskie (1973-77) 311 1,973 42 2,015 Michael Oliva (1996-99) 297 256 1,758 2,014 Chuck Priore (1979-78) 478 594 1,235 1,829 Orin Griffin (1977-76) 288 1,812 0 1,812 SinCLE SEASON Pase Yards 1,848 1,841 1,944 Die Savino 1997 | | | | | | |
| CAREER Plays Rush Pass Yards Joe Savino (1994-97) 1,325 645 7,015 7,660 Pat Ryder (1988-69) 1,153 2,245 3,153 5,398 Ryan Roeder (1999-02) 738 475 3,564 4,039 Vinny Esposito (2006-) 7745 284 3,744 4,028 Jaan Laap (1990-93) 724 662 2,942 3,604 David McCarty (2006-) 577 3,353 0 3,353 Gary Jones (2002-03) 442 3,033 0 3,033 Eric Williams (1995-99) 453 333 2,518 2,851 Tom Debiois (1977-76) 439 2,660 0 2,660 Michael Oliva (1996-99) 297 256 1,758 2,014 Chuck Priore (1979-81) 351 1,881 15 1,899 Joe Savino 1997 352 377 2,752 Vinny Esposito 2008 351 148 1,934 2,082 | Greg Garrett | 1998 | 637 | 114 | 0 148 | 899 |
| CAREER Plays Rush Pass Yards Joe Savino (1994-97) 1,325 645 7,015 7,660 Pat Ryder (1988-69) 1,153 2,245 3,153 5,398 Ryan Roeder (1999-02) 738 475 3,564 4,039 Vinny Esposito (2006-) 7745 284 3,744 4,028 Jaan Laap (1990-93) 724 662 2,942 3,604 David McCarty (2006-) 577 3,353 0 3,353 Gary Jones (2002-03) 442 3,033 0 3,033 Eric Williams (1995-99) 453 333 2,518 2,851 Tom Debiois (1977-76) 439 2,660 0 2,660 Michael Oliva (1996-99) 297 256 1,758 2,014 Chuck Priore (1979-81) 351 1,881 15 1,899 Joe Savino 1997 352 377 2,752 Vinny Esposito 2008 351 148 1,934 2,082 | | | | | | |
| Player Plays Rush Pass Yards Joe Savino (1994-97) 1,325 645 7,015 7,660 Pat Ryder (1986-89) 1,153 2,244 3,153 5,398 Ryan Roeder (1999-02) 738 475 3,564 4,028 Jaan Laap (1990-93) 724 662 2,942 3,033 Gary Jones (2002-03) 442 3,033 0 3,033 Gary Jones (2002-03) 442 3,033 0 2,680 0 2,681 Dave Soldinia (1981-85) 411 2,075 0 2,075 0 2,075 Glenn Sowalskie (1973-77) 11 1,973 42 2,015 Michael Oliva (1996-99) 297 256 1,758 2,014 Chuck Priore (1979-81) 351 1,881 15 1,896 1,812 0 1,812 Drin Griffin (1973-76) 288 1,812 0 1,812 1,822 1,822 Vinny Esposito 2008 351 1,881 1,833 | | VSE | | | | |
| Joe ⁵ Savino (1994-97) 1,25 645 7,015 7,660 Pat Ryder (1996-89) 1,153 2,245 3,153 5,398 Ryan Roeder (1999-02) 738 475 284 3,744 4,029 Jaan Laap (1990-93) 724 662 2,942 3,604 David McCarty (2006-) 577 3,353 0 3,333 Gary Jones (2002-03) 442 3,033 0 3,033 Eric Williams (1993-85) 603 486 2,156 2,642 Dave Soldini (1981-85) 411 2,075 0 2,675 Glenn Sowalskie (1973-77) 311 1,973 42 2,015 Michael Oliva (1996-99) 297 256 1,758 2,014 Chuck Priore (1979-81) 351 1,881 15 1,899 Nicholas Bazan (2001-04) 374 1,149 689 1,832 Joe Savino 1997 352 375 2,377 2,752 Vinny Esposito 2008 351 148 1,394 2,082 Joe Savino 1996 314 < | | | | | | |
| Pat Ryder (1989-02) 738 2,245 3,153 5,398 Ryan Roeder (1999-02) 738 475 3,564 4,039 Vinny Esposito (2006-) 7745 284 3,744 4,028 David McCarty (2006-) 577 3,353 0 3,333 Eric Williams (1995-99) 453 333 2,518 2,860 Tom Deblois (1973-76) 439 2,860 0 2,680 Mike Milano (1983-85) 603 486 2,156 2,642 Peter Pedro (1986-89) 480 2,612 0 2,612 Dave Soldini (1981-85) 411 2,075 Glenn Sowalskie (1973-77) 311 1,973 42 2,014 Chuck Priore (1979-81) 351 1,881 15 1,886 Nicholas Bazan (2001-04) 374 1,149 689 1,832 Joe Savino 1997 352 3,75 2,377 2,752 Vinny Esposito 2007 394 136 1,811 1,812 0 1,852 Vinny Esposito 2007 394 136 1,812 0 < | • | | | | | |
| Ryan Roeder (1999-02) 738 475 3,564 4,028 Jaan Laap (190-93) 724 662 2,942 3,604 David McCarty (2006-) 577 3,353 0 3,353 Gary Jones (2002-03) 442 3,033 0 3,033 Eric Williams (1995-99) 453 333 2,518 2,680 0 2,680 Mike Milano (1983-85) 603 486 2,156 2,642 Peter Pedro (1966-89) 480 2,612 0 2,075 Glenn Sowalskie (1973-77) 111 1,973 42 2,015 Michael Bazan (2001-04) 374 1,149 689 1,838 Brad Aldrich (1976-78) 478 594 1,235 1,829 Orin Griffin (1973-76) 288 1,812 0 1,812 SINGL E SEASON Yards 1,841 1,934 2,062 Joe Savino 1997 352 377 2,852 0 1,852 Joe Savino 1994 333 | | | | | | |
| Vinny Esposito (2006 -) 745 284 3,744 4,028 Jaan Laap (1990-93) 724 662 2,942 3,604 David McCarty (2006 -) 77 3,533 0 3,033 Eric Williams (1995-99) 453 333 2,518 2,851 Tom DeBiols (1973-76) 439 2,680 0 2,680 Mike Milano (1983-85) 603 486 2,156 2,642 Peter Pedro (1986-89) 480 2,612 0 2,075 Glenn Sowalskie (1973-77) 311 1,973 42 2,014 Chuck Priore (1979-81) 351 1,881 15 1,889 Orin Griffin (1976-78) 278 5,2377 2,772 1,812 Joe Savino 1997 352 375 2,377 2,752 Vinny Esposito 2008 357 1,852 0 1,852 Joe Savino 1994 333 59 1,742 1,861 David McCarty 2008 357 1,862 | | | , | , | , | |
| Jaan Laap (1900-93) 724 662 2,942 3,604 David McCarty (2006-) 577 3,53 0 3,353 Gary Jones (2002-03) 442 3,033 2,518 2,851 Tom DeBlois (1973-76) 439 2,680 0 2,680 Mike Milano (1983-85) 603 486 2,156 2,642 Peter Pedro (1986-89) 480 2,612 0 2,612 Dave Soldini (1981-85) 411 2,075 0 2,075 Glenn Sowalskie (1973-77) 11 1,973 42 2,015 Michael Oliva (1996-99) 297 256 1,758 2,014 Chuck Priore (1979-81) 351 1,881 15 1,896 Nicholas Bazan (2001-04) 374 1,149 689 1,832 Joe Savino 1997 352 375 2,377 2,752 Vinny Esposito 2008 351 1,48 1,934 2,082 Vinny Esposito 2008 351 1,852 0 1,852 Joe Savino 1996 314 194 | • | , | | | | |
| David McCarty (2006-) 577 3,553 0 3,533 Gary Jones (2002-03) 442 3,033 0 3,033 Eric Williams (1995-99) 453 333 2,518 2,680 Mike Milano (1983-85) 603 486 2,156 2,642 Peter Pedro (1986-89) 480 2,612 0 2,612 Dave Soldini (1981-85) 411 2,075 0 2,075 Glenn Sowalskie (1973-77) 311 1,973 42 2,015 Michael Oliva (1996-99) 297 256 1,758 2,014 Chuck Priore (1979-81) 351 1,881 15 1,896 Nicholas Bazan (2001-04) 374 1,149 689 1,838 Brad Aldrich (1976-78) 478 594 1,235 1,822 Orin Griffin (1973-76) 288 1,812 0 1,812 Vinny Esposito 2007 394 136 1,810 1,946 David McCarty 2008 357 1,852 0 | | | | | | |
| Eric Williams (1995-99) 453 333 2,518 2,851 Tom DeBlois (1973-76) 439 2,680 0 2,680 Mike Milano (1983-85) 603 486 2,156 2,642 Peter Pedro (1986-89) 480 2,612 0 2,612 Dave Soldini (1981-85) 411 2,075 0 2,075 Glenn Sowalskie (1973-77) 311 1,973 42 2,015 Michael Oliva (1996-99) 297 256 1,758 2,014 Chuck Priore (1979-81) 351 1,881 1,53 1,896 Nicholas Bazan (2001-04) 374 1,149 689 1,838 Brad Aldrich (1976-78) 478 594 1,235 1,829 Orin Griffin (1973-76) 288 1,812 0 1,812 Vinny Esposito 2008 351 148 1,934 2,082 Vinny Esposito 2008 357 1,852 0 1,852 Joe Savino 1994 333 59 <td< td=""><td></td><td></td><td></td><td></td><td></td><td></td></td<> | | | | | | |
| Tom DeBlois (1973-76) 439 2,680 0 2,680 Mike Milano (1983-85) 603 486 2,156 2,642 Peter Pedro (1986-89) 480 2,612 0 2,075 Glenn Sowalskie (1973-77) 11 1,973 42 2,015 Michael Oliva (1996-99) 297 256 1,758 2,014 Chuck Priore (1979-81) 351 1,881 15 1,896 Nicholas Bazan (2001-04) 374 1,149 689 1,833 Brad Aldrich (1973-76) 288 1,812 0 1,812 Orin Griffin (1973-76) 288 1,812 0 1,812 Vinny Esposito 2003 351 148 1,934 2,082 Vinny Esposito 2003 351 1,852 0 1,852 Joe Savino 1994 333 59 1,742 1,861 Nicholas Bazan 2004 356 1,043 689 1,524 Joe Savino 1996 314 | Gary Jones (2002- | -03) | 442 | 3,033 | 0 | 3,033 |
| Mike Milano (1983-85) 603 486 2,156 2,642 Peter Pedro (1986-89) 480 2,612 0 2,612 Dave Soldini (1981-85) 411 2,075 0 2,075 Glenn Sowalskie (1973-77) 311 1,973 42 2,015 Michael Oliva (1996-99) 297 256 1,758 2,014 Chuck Priore (1979-81) 351 1,881 15 1,896 Nicholas Bazan (2001-04) 374 1,149 689 1,832 Orin Griffin (1973-76) 288 1,812 0 1,812 SINGL E SEASON Player Year Plays Rush Pass Yards Joe Savino 1997 352 375 2,377 2,752 Vinny Esposito 2008 351 148 1,934 2,082 Vinny Esposito 2008 357 1,852 0 1,852 Joe Savino 1994 333 59 1,742 1,801 David McCarty | • | , | | | | |
| Peter Pedro (1986-89) 480 2,612 0 2,612 Dave Soldini (1981-85) 411 2,075 0 2,075 Glenn Sowalskie (1973-77) 311 1,973 42 2,015 Michael Oliva (1996-99) 297 256 1,758 2,014 Chuck Priore (1973-71) 351 1,881 15 1,896 Nicholas Bazan (2001-04) 374 1,149 689 1,833 Brad Aldrich (1973-76) 288 1,812 0 1,812 SINGLE SEASON Player Year Plays Rush Pass Yards Joe Savino 1997 352 375 2,377 2,752 Vinny Esposito 2007 394 136 1,810 1,946 David McCarty 2008 357 1,852 0 1,852 Joe Savino 1996 314 194 1,494 1,688 Ryan Roeder 2002 310 717 866 1,625 Pat Ryder | | | | | | |
| Dave Soldini (1981-85) 411 2.075 0 2.075 Glenn Sowalskie (1973-77) 311 1.973 42 2.015 Michael Oliva (1996-99) 297 256 1.758 2.014 Chuck Priore (1979-81) 351 1.881 15 1.896 Nicholas Bazan (2001-04) 374 1.149 689 1.838 Brad Aldrich (1976-78) 478 594 1.235 1.829 Orin Griffin (1973-76) 288 1.812 0 1.812 SINGLE SEASON Player Year Plays Rush Pass Yards Joe Savino 1997 352 375 2.377 2.752 Vinny Esposito 2008 357 1.852 0 1.852 Joe Savino 1994 333 59 1.742 1.801 Nicholas Bazan 2004 356 1.043 689 1.732 Joe Savino 1996 314 194 1.468 1.524 Gary Jones | | | | | | |
| Glenn Sowalskie (1973-77) 311 1,973 42 2,015 Michael Oliva (1996-99) 297 256 1,758 2,014 Chuck Priore (1979-81) 351 1,881 15 1,896 Nicholas Bazan (2001-04) 374 1,149 689 1,838 Brad Aldrich (1976-78) 478 594 1,235 1,829 Orin Griffin (1973-76) 288 1,812 0 1,812 SINGLE SEASON Player Year Plays Rush Pass Yards Joe Savino 1997 352 375 2,377 2,752 Vinny Esposito 2007 394 136 1,810 1,946 David McCarty 2008 357 1,852 0 1,852 Joe Savino 1996 314 194 1,494 1,688 Ryan Roeder 2002 310 259 1,366 1,625 Pat Ryder 1987 301 717 896 1,613 Gary Jon | | | | | | |
| Michael Oliva (1996-99) 297 256 1,758 2,014 Chuck Priore (1979-81) 351 1,881 15 1,896 Nicholas Bazan (2001-04) 374 1,149 689 1,838 Brad Aldrich (1976-78) 478 594 1,235 1,829 Orin Griffin (1973-76) 288 1,812 0 1,812 SINGLE SEASON Player Year Plays Rush Pass Yards Joe Savino 1997 352 375 2,377 2,752 Vinny Esposito 2008 357 1,852 0 1,852 Joe Savino 1994 333 59 1,742 1,801 Nicholas Bazan 2004 356 1,043 689 1,732 Joe Savino 1996 314 194 1,494 1,688 Ryan Roeder 2002 231 1,509 1,509 Pat Ryder 1988 361 452 1,054 1,509 David McCarty | | | | | | , |
| Chuck Priore (1979-81) 351 1,881 15 1,896 Nicholas Bazan (2001-04) 374 1,149 689 1,838 Brad Aldrich (1976-78) 478 594 1,235 1,829 Orin Griffin (1973-76) 288 1,812 0 1,812 SINGLE SEASON Player Year Plays Rush Pass Yards Joe Savino 1997 352 375 2,377 2,752 Vinny Esposito 2008 351 148 1,934 2,082 Vinny Esposito 2008 357 1,852 0 1,852 Joe Savino 1994 333 59 1,742 1,801 Nicholas Bazan 2004 356 1,043 689 1,732 Joe Savino 1996 314 194 1,468 Ryan Roeder 2002 231 1,509 0 1,550 David McCarty 2007 219 1,503 0 1,550 David McCarty | , | , | | | | |
| Nicholas Bazan (2001-04) 374 1,149 689 1,838 Brad Aldrich (1976-78) 478 594 1,235 1,829 Orin Griffin (1973-76) 288 1,812 0 1,812 SINGLE SEASON Plays Rush Pass Yards Joe Savino 1997 352 375 2,377 2,752 Vinny Esposito 2007 394 136 1,810 1,946 David McCarty 2008 357 1,852 0 1,852 Joe Savino 1994 333 59 1,742 1,801 Nicholas Bazan 2004 356 1,043 689 1,625 Joe Savino 1996 314 194 1,484 1,688 Ryan Roeder 2002 231 1,509 0 1,524 Gary Jones 2002 231 1,509 0 1,503 Joa Laap 1992 229 242 1,164 1,438 Joe Savino <t< td=""><td></td><td></td><td></td><td></td><td></td><td></td></t<> | | | | | | |
| Orin Griffin (1973-76) 288 1,812 0 1,812 SINGLE SEASON Player Year Plays Rush Pass Yards Joe Savino 1997 352 375 2,377 2,752 Vinny Esposito 2008 351 148 1,934 2,082 Vinny Esposito 2008 357 1,852 0 1,852 Joe Savino 1994 333 59 1,742 1,801 Nicholas Bazan 2004 356 1,043 689 1,732 Joe Savino 1996 314 194 1,494 1,688 Ryan Roeder 2002 2310 259 1,366 1,613 Gary Jones 2002 231 1,509 0 1,509 Pat Ryder 1988 361 452 1,054 1,506 David McCarty 2007 219 1,503 0 1,503 Jaan Laap 1992 229 242 1,196 <td< td=""><td>Nicholas Bazan (2</td><td>001-04)</td><td>374</td><td>1,149</td><td>689</td><td>1,838</td></td<> | Nicholas Bazan (2 | 001-04) | 374 | 1,149 | 689 | 1,838 |
| SINGLE SEASON Player Year Plays Rush Pass Yards Joe Savino 1997 352 375 2,377 2,752 Vinny Esposito 2008 351 148 1,934 2,082 Vinny Esposito 2007 394 136 1,810 1,946 David McCarty 2008 357 1,852 0 1,852 Joe Savino 1994 333 59 1,742 1,801 Nicholas Bazan 2004 356 1,043 689 1,732 Joe Savino 1996 314 194 1,494 1,688 Ryan Roeder 2002 310 259 1,366 1,625 Pat Ryder 1988 361 452 1,054 1,506 David McCarty 2007 219 1,503 0 1,503 Jaan Laap 1992 229 242 1,196 1,438 Joe Savino 1995 326 17 | | | | | | , |
| Player Year Plays Rush Pass Yards Joe Savino 1997 352 375 2,377 2,752 Vinny Esposito 2008 351 148 1,934 2,082 Vinny Esposito 2007 394 136 1,810 1,946 David McCarty 2008 357 1,852 0 1,852 Joe Savino 1994 333 59 1,742 1,801 Nicholas Bazan 2004 356 1,043 689 1,732 Joe Savino 1996 314 194 1,494 1,688 Ryan Roeder 2002 310 259 1,366 1,613 Gary Jones 2002 231 1,509 0 1,503 David McCarty 2007 219 1,503 0 1,503 Jaan Laap 1992 229 242 1,196 1,438 Joe Savino 1995 326 17 1,402 1,419 < | Orin Griffin (1973- | 76) | 288 | 1,812 | 0 | 1,812 |
| Player Year Plays Rush Pass Yards Joe Savino 1997 352 375 2,377 2,752 Vinny Esposito 2008 351 148 1,934 2,082 Vinny Esposito 2007 394 136 1,810 1,946 David McCarty 2008 357 1,852 0 1,852 Joe Savino 1994 333 59 1,742 1,801 Nicholas Bazan 2004 356 1,043 689 1,732 Joe Savino 1996 314 194 1,494 1,688 Ryan Roeder 2002 310 259 1,366 1,613 Gary Jones 2002 231 1,509 0 1,503 David McCarty 2007 219 1,503 0 1,503 Jaan Laap 1992 229 242 1,196 1,438 Joe Savino 1995 326 17 1,402 1,419 < | | | | | | |
| Joe Savino 1997 352 375 2,377 2,752 Vinny Esposito 2008 351 148 1,934 2,082 Vinny Esposito 2007 394 136 1,810 1,946 David McCarty 2008 357 1,852 0 1,852 Joe Savino 1994 333 59 1,742 1,801 Nicholas Bazan 2004 356 1,043 689 1,732 Joe Savino 1996 314 194 1,494 1,688 Ryan Roeder 2002 231 1,509 0 1,524 Gary Jones 2002 231 1,509 0 1,503 Pat Ryder 1988 361 452 1,054 1,506 David McCarty 2007 219 1,423 1,353 1,343 Jaan Laap 1995 326 17 1,402 1,419 Eric Williams 1999 170 198 1,073 1,271 | | | Plave | Rush | Pass | Varde |
| Vinny Esposito 2008 351 148 1,934 2,082 Vinny Esposito 2007 394 136 1,810 1,946 David McCarty 2008 357 1,852 0 1,852 Joe Savino 1994 333 59 1,742 1,801 Nicholas Bazan 2004 356 1,043 689 1,732 Joe Savino 1996 314 194 1,494 1,688 Ryan Roeder 2002 310 259 1,366 1,625 Pat Ryder 1987 301 717 896 1,613 Gary Jones 2003 211 1,524 0 1,524 Gary Jones 2003 211 1,503 0 1,503 Jaan Laap 1992 229 242 1,196 1,439 Joe Savino 1995 326 17 1,402 1,419 Eric Williams 1998 243 47 1,339 1,221 <td></td> <td></td> <td>-</td> <td></td> <td></td> <td></td> | | | - | | | |
| Vinny Esposito 2007 394 136 1,810 1,946 David McCarty 2008 357 1,852 0 1,852 Joe Savino 1994 333 59 1,742 1,801 Nicholas Bazan 2004 356 1,043 689 1,732 Joe Savino 1996 314 194 1,494 1,688 Ryan Roeder 2002 310 259 1,366 1,625 Pat Ryder 1987 301 717 896 1,613 Gary Jones 2003 211 1,524 0 1,524 Gary Jones 2007 219 1,503 0 1,503 Jaan Laap 1992 229 242 1,196 1,438 Joe Savino 1995 326 17 1,402 1,419 Eric Williams 1998 243 47 1,339 1,322 Ryan Roeder 2000 225 181 1,132 1,313 | | | | | | |
| Joe Savino 1994 333 59 1,742 1,801 Nicholas Bazan 2004 356 1,043 689 1,732 Joe Savino 1996 314 194 1,494 1,688 Ryan Roeder 2002 310 259 1,366 1,613 Gary Jones 2002 231 1,509 0 1,524 Gary Jones 2002 231 1,509 0 1,503 Jaan Laap 1992 229 242 1,964 1,438 Joe Savino 1995 326 17 1,402 1,419 Eric Williams 1998 243 47 1,339 1,386 Pat Ryder 1989 283 685 637 1,322 Ryan Roeder 2000 225 181 1,132 1,313 Michael Oliva 1999 170 198 1,073 1,271 Mike Milano 1983 269 185 1,059 1,244 Jaan Laap 1993 232 157 982 1,139 < | | 2007 | 394 | 136 | | |
| Nicholas Bazan 2004 356 1,043 689 1,732 Joe Savino 1996 314 194 1,494 1,688 Ryan Roeder 2002 310 259 1,366 1,625 Pat Ryder 1987 301 717 896 1,613 Gary Jones 2002 231 1,509 0 1,509 Pat Ryder 1988 361 452 1,054 1,503 David McCarty 2007 219 1,503 0 1,503 Jaan Laap 1992 229 242 1,196 1,438 Joe Savino 1995 326 17 1,402 1,419 Eric Williams 1998 243 47 1,339 1,386 Pat Ryder 1989 283 685 637 1,322 Ryan Roeder 2000 225 181 1,132 1,313 Michael Oliva 1999 170 198 1,073 1,271 | David McCarty | 2008 | 357 | 1,852 | 0 | 1,852 |
| Joe Savino 1996 314 194 1,494 1,688 Ryan Roeder 2002 310 259 1,366 1,625 Pat Ryder 1987 301 717 896 1,613 Gary Jones 2003 211 1,524 0 1,524 Gary Jones 2002 231 1,509 0 1,503 Pat Ryder 1988 361 452 1,054 1,503 David McCarty 2007 219 1,503 0 1,503 Jaan Laap 1992 229 242 1,140 1,419 Eric Williams 1998 243 47 1,339 1,386 Pat Ryder 1989 283 685 637 1,322 Ryan Roeder 2000 225 181 1,132 1,313 Michael Oliva 1999 170 198 1,073 1,271 Mike Milano 1983 269 185 1,059 1,244 Mike Milano 1985 286 271 971 1,242 | | | | | | |
| Ryan Roeder 2002 310 259 1,366 1,625 Pat Ryder 1987 301 717 896 1,613 Gary Jones 2003 211 1,524 0 1,524 Gary Jones 2002 231 1,509 0 1,503 Pat Ryder 1988 361 452 1,054 1,503 Jaan Laap 1992 229 242 1,196 1,438 Joe Savino 1995 326 17 1,402 1,419 Eric Williams 1998 243 47 1,339 1,386 Pat Ryder 1989 283 685 637 1,322 Ryan Roeder 2000 225 181 1,132 1,313 Michael Oliva 1999 170 198 1,073 1,221 Mike Milano 1983 269 185 1,059 1,244 Mike Milano 1985 286 271 971 1,242 | | | | | | |
| Pat Ryder 1987 301 717 896 1,613 Gary Jones 2003 211 1,524 0 1,524 Gary Jones 2002 231 1,509 0 1,509 Pat Ryder 1988 361 452 1,054 1,503 David McCarty 2007 219 1,503 0 1,503 Jaan Laap 1992 229 242 1,196 1,438 Joe Savino 1995 326 17 1,402 1,419 Eric Williams 1998 243 47 1,339 1,386 Pat Ryder 1989 283 685 637 1,322 Ryan Roeder 2000 225 181 1,132 1,313 Michael Oliva 1999 170 198 1,073 1,271 Mike Milano 1983 269 185 1,059 1,244 Mike Milano 1983 232 157 982 1,139 Eric Williams 1999 151 199 922 1,121 | | | | | | |
| Gary Jones 2003 211 1,524 0 1,524 Gary Jones 2002 231 1,509 0 1,509 Pat Ryder 1988 361 452 1,054 1,506 David McCarty 2007 219 1,503 0 1,503 Jaan Laap 1992 229 242 1,196 1,438 Joe Savino 1995 326 17 1,402 1,419 Eric Williams 1998 243 47 1,339 1,322 Ryan Roeder 2000 225 181 1,132 1,313 Michael Oliva 1999 170 198 1,073 1,271 Mike Milano 1983 269 185 1,059 1,244 Mike Milano 1985 286 271 971 1,242 Jaan Laap 1993 232 157 982 1,139 Eric Williams 1999 151 199 922 1,211 D. Bocanegra 2006 258 165 932 1,097 <t< td=""><td>•</td><td></td><td></td><td></td><td></td><td></td></t<> | • | | | | | |
| Gary Jones 2002 231 1,509 0 1,509 Pat Ryder 1988 361 452 1,054 1,506 David McCarty 2007 219 1,503 0 1,503 Jaan Laap 1992 229 242 1,196 1,438 Joe Savino 1995 326 17 1,402 1,419 Eric Williams 1998 243 47 1,339 1,386 Pat Ryder 1989 283 685 637 1,322 Ryan Roeder 2000 225 181 1,132 1,313 Michael Oliva 1999 170 198 1,073 1,271 Mike Milano 1983 269 185 1,059 1,244 Mike Milano 1983 232 157 982 1,139 Eric Williams 1999 151 199 922 1,121 D. Bocanegra 2006 258 165 932 1,097 Ryan Roeder 2001 187 1,041 0 1,022 < | • | | | | | |
| Pat Ryder 1988 361 452 1,054 1,506 David McCarty 2007 219 1,503 0 1,503 Jaan Laap 1992 229 242 1,196 1,438 Joe Savino 1995 326 17 1,402 1,419 Eric Williams 1998 243 47 1,339 1,386 Pat Ryder 1989 283 685 637 1,322 Ryan Roeder 2000 225 181 1,132 1,313 Michael Oliva 1999 170 198 1,073 1,271 Mike Milano 1983 269 185 1,059 1,244 Mike Milano 1985 286 271 971 1,242 Jaan Laap 1993 232 157 982 1,139 Eric Williams 1999 151 199 922 1,121 D. Bocanegra 2006 258 165 932 1,097 Ryan Roeder 2001 181 42 1,019 1,061 < | • | | | | | |
| Jaan Laap 1992 229 242 1,196 1,438 Joe Savino 1995 326 17 1,402 1,419 Eric Williams 1998 243 47 1,339 1,386 Pat Ryder 1989 283 685 637 1,322 Ryan Roeder 2000 225 181 1,132 1,313 Michael Oliva 1999 170 198 1,073 1,271 Mike Milano 1983 269 185 1,059 1,244 Mike Milano 1985 286 271 971 1,242 Jaan Laap 1993 232 157 982 1,139 Eric Williams 1999 151 199 922 1,121 D. Bocanegra 2006 258 165 932 1,097 Ryan Roeder 2001 181 42 1,019 1,061 Brian Manigault 2000 187 1,041 0 1,022 Tom DeBlois 1974 135 1,009 0 1,009 | - | | | | 1,054 | |
| Joe Savino 1995 326 17 1,402 1,419 Eric Williams 1998 243 47 1,339 1,386 Pat Ryder 1989 283 685 637 1,322 Ryan Roeder 2000 225 181 1,132 1,313 Michael Oliva 1999 170 198 1,073 1,271 Mike Milano 1983 269 185 1,059 1,244 Mike Milano 1985 286 271 971 1,242 Jaan Laap 1993 232 157 982 1,139 Eric Williams 1999 151 199 922 1,121 D. Bocanegra 2006 258 165 932 1,097 Ryan Roeder 2001 181 42 1,019 1,061 Brian Manigault 2000 187 1,041 0 1,022 Tom DeBlois 1974 135 1,009 0 1,009 Brad Aldrich 1977 230 183 785 968 | | 2007 | 219 | 1,503 | 0 | 1,503 |
| Eric Williams 1998 243 47 1,339 1,386 Pat Ryder 1989 283 685 637 1,322 Ryan Roeder 2000 225 181 1,132 1,313 Michael Oliva 1999 170 198 1,073 1,271 Mike Milano 1983 269 185 1,059 1,244 Mike Milano 1985 286 271 971 1,242 Jaan Laap 1993 232 157 982 1,139 Eric Williams 1999 151 199 922 1,121 D. Bocanegra 2006 258 165 932 1,097 Ryan Roeder 2001 181 42 1,019 1,061 Brian Manigault 2000 187 1,041 0 1,022 Tom DeBlois 1974 135 1,009 0 1,009 Brad Aldrich 1977 230 183 785 968 TACKLES CAREER Player UT AT | • | | | | , | |
| Pat Ryder 1989 283 685 637 1,322 Ryan Roeder 2000 225 181 1,132 1,313 Michael Oliva 1999 170 198 1,073 1,271 Mike Milano 1983 269 185 1,059 1,244 Mike Milano 1985 286 271 971 1,242 Jaan Laap 1993 232 157 982 1,139 Eric Williams 1999 151 199 922 1,121 D. Bocanegra 2006 258 165 932 1,097 Ryan Roeder 2001 181 42 1,019 1,061 Brian Manigault 2000 187 1,041 0 1,041 Dave Soldini 1984 173 1,022 0 1,022 Tom DeBlois 1974 135 1,009 0 1,009 Brad Aldrich 1977 230 183 785 968 TACKLES CAREER Player UT AT < | | | | | | |
| Ryan Roeder 2000 225 181 1,132 1,313 Michael Oliva 1999 170 198 1,073 1,271 Mike Milano 1983 269 185 1,059 1,244 Mike Milano 1985 286 271 971 1,242 Jaan Laap 1993 232 157 982 1,139 Eric Williams 1999 151 199 922 1,121 D. Bocanegra 2006 258 165 932 1,097 Ryan Roeder 2001 181 42 1,019 1,061 Brian Manigault 2000 187 1,041 0 1,041 Dave Soldini 1984 173 1,022 0 1,022 Tom DeBlois 1974 135 1,009 0 1,009 Brad Aldrich 1977 230 183 785 968 TACKLES CAREER VIT AT Total Player UT AT Total Colin Disch (2004-07)< | | | | | | |
| Michael Oliva 1999 170 198 1,073 1,271 Mike Milano 1983 269 185 1,059 1,244 Mike Milano 1985 286 271 971 1,242 Jaan Laap 1993 232 157 982 1,139 Eric Williams 1999 151 199 922 1,121 D. Bocanegra 2006 258 165 932 1,097 Ryan Roeder 2001 181 42 1,019 1,061 Brian Manigault 2000 187 1,041 0 1,041 Dave Soldini 1984 173 1,022 0 1,022 Tom DeBlois 1974 135 1,009 0 1,009 Brad Aldrich 1977 230 183 785 968 TACKLES CAREER Player UT AT Total Colin Disch (2004-07) 175 176 351 Frank Sarcone (1984-87) 98 246 344 <t< td=""><td></td><td></td><td></td><td></td><td></td><td></td></t<> | | | | | | |
| Mike Milano 1983 269 185 1,059 1,244 Mike Milano 1985 286 271 971 1,242 Jaan Laap 1993 232 157 982 1,139 Eric Williams 1999 151 199 922 1,121 D. Bocanegra 2006 258 165 932 1,097 Ryan Roeder 2001 181 42 1,019 1,061 Brian Manigault 2000 187 1,041 0 1,041 Dave Soldini 1984 173 1,022 0 1,022 Tom DeBlois 1974 135 1,009 0 1,009 Brad Aldrich 1977 230 183 785 968 TACKLES CAREER VIT AT Total Player UT AT Total Colin Disch (2004-07) 175 241 416 Josh Bazan (1999-02) 225 129 354 Mike Grever (1996-99) 175 176 351 <td>•</td> <td></td> <td></td> <td></td> <td></td> <td></td> | • | | | | | |
| Jaan Laap 1993 232 157 982 1,139 Eric Williams 1999 151 199 922 1,121 D. Bocanegra 2006 258 165 932 1,097 Ryan Roeder 2001 181 42 1,019 1,061 Brian Manigault 2000 187 1,041 0 1,041 Dave Soldini 1984 173 1,022 0 1,022 Tom DeBlois 1974 135 1,009 0 1,009 Brad Aldrich 1977 230 183 785 968 TACKLES CAREER Player UT AT Total Colin Disch (2004-07) 175 241 416 Josh Bazan (1999-02) 225 129 354 Mike Grever (1996-99) 175 176 351 Frank Sarcone (1984-87) 98 246 344 Chris Locci (1991-94) 125 173 298 Frank Villanova (1973-75) 296 <td< td=""><td></td><td></td><td></td><td></td><td>,</td><td></td></td<> | | | | | , | |
| Eric Williams 1999 151 199 922 1,121 D. Bocanegra 2006 258 165 932 1,097 Ryan Roeder 2001 181 42 1,019 1,061 Brian Manigault 2000 187 1,041 0 1,041 Dave Soldini 1984 173 1,022 0 1,022 Tom DeBlois 1974 135 1,009 0 1,009 Brad Aldrich 1977 230 183 785 968 TACKLES CAREER Player UT AT Total Colin Disch (2004-07) 175 241 416 Josh Bazan (1999-02) 225 129 354 Mike Grever (1996-99) 175 176 351 Frank Sarcone (1984-87) 98 246 344 Chris Locci (1991-94) 125 173 298 Frank Villanova (1973-75) 296 Don Mion (1973-74) 271 306 Pirreca (1985-88) 104 <t< td=""><td>Mike Milano</td><td>1985</td><td>286</td><td>271</td><td>971</td><td>1,242</td></t<> | Mike Milano | 1985 | 286 | 271 | 971 | 1,242 |
| D. Bocanegra 2006 258 165 932 1,097 Ryan Roeder 2001 181 42 1,019 1,061 Brian Manigault 2000 187 1,041 0 1,041 Dave Soldini 1984 173 1,022 0 1,022 Tom DeBlois 1974 135 1,009 0 1,009 Brad Aldrich 1977 230 183 785 968 TACKLES UT AT Total Colin Disch (2004-07) 175 241 416 Josh Bazan (1999-02) 225 129 354 Mike Grever (1996-99) 175 176 351 Frank Sarcone (1984-87) 98 246 344 Chris Locci (1991-94) 125 173 298 Frank Villanova (1973-75) 296 Don Mion (1973-74) 271 Joe Pirreca (1985-88) 104 149 253 Brian Becker (2002-05) 106 145 251 | | | | | | |
| Ryan Roeder 2001 181 42 1,019 1,061 Brian Manigault 2000 187 1,041 0 1,041 Dave Soldini 1984 173 1,022 0 1,022 Tom DeBlois 1974 135 1,009 0 1,009 Brad Aldrich 1977 230 183 785 968 TACKLES UT AT Total Colin Disch (2004-07) 175 241 416 Josh Bazan (1999-02) 225 129 354 Mike Grever (1996-99) 175 176 351 Frank Sarcone (1984-87) 98 246 344 Chris Locci (1991-94) 125 173 298 Frank Villanova (1973-75) 296 Don Mion (1973-74) 271 Joe Pirreca (1985-88) 104 149 253 Brian Becker (2002-05) 106 145 251 | | | | | | |
| Brian Manigault 2000 187 1,041 0 1,041 Dave Soldini 1984 173 1,022 0 1,022 Tom DeBlois 1974 135 1,009 0 1,009 Brad Aldrich 1977 230 183 785 968 TACKLES CAREER Player UT AT Total Colin Disch (2004-07) 175 241 416 Josh Bazan (1999-02) 225 129 354 Mike Grever (1996-99) 175 176 351 Frank Sarcone (1984-87) 98 246 344 Chris Locci (1991-94) 125 173 298 Frank Villanova (1973-75) 296 Don Mion (1973-74) 271 Joe Pirreca (1985-88) 104 149 253 Brian Becker (2002-05) 106 145 251 | | | | | | |
| Dave Soldini 1984 173 1,022 0 1,022 Tom DeBlois 1974 135 1,009 0 1,009 Brad Aldrich 1977 230 183 785 968 TACKLES CAREER Player UT AT Total Colin Disch (2004-07) 175 241 416 Josh Bazan (1999-02) 225 129 354 Mike Grever (1996-99) 175 176 351 Frank Sarcone (1984-87) 98 246 344 Chris Locci (1991-94) 125 173 298 Frank Villanova (1973-75) 271 Joe Pirreca (1985-88) 104 149 253 Brian Becker (2002-05) 106 145 251 | | | | | | |
| Tom DeBlois 1974 135 1,009 0 1,009 Brad Aldrich 1977 230 183 785 968 TACKLES CAREER Player UT AT Total Colin Disch (2004-07) 175 241 416 Josh Bazan (1999-02) 225 129 354 Mike Grever (1996-99) 175 176 351 Frank Sarcone (1984-87) 98 246 344 Chris Locci (1991-94) 125 173 298 Frank Villanova (1973-75) 271 Joe Pirreca (1985-88) 104 149 253 Brian Becker (2002-05) 106 145 251 | • | | | | | , |
| Brad Aldrich 1977 230 183 785 968 TACKLES CAREER Player UT AT Total Colin Disch (2004-07) 175 241 416 Josh Bazan (1999-02) 225 129 354 Mike Grever (1996-99) 175 176 351 Frank Sarcone (1984-87) 98 246 344 Chris Locci (1991-94) 125 173 298 Frank Villanova (1973-75) 271 Joe Pirreca (1985-88) 104 149 253 Brian Becker (2002-05) 106 145 251 | | | | | | |
| CAREERPlayerUTATTotalColin Disch (2004-07)175241416Josh Bazan (1999-02)225129354Mike Grever (1996-99)175176351Frank Sarcone (1984-87)98246344Chris Locci (1991-94)125173298Frank Villanova (1973-75)296Don Mion (1973-74)271Joe Pirreca (1985-88)104149253Brian Becker (2002-05)106145251 | | | | | 785 | |
| CAREERPlayerUTATTotalColin Disch (2004-07)175241416Josh Bazan (1999-02)225129354Mike Grever (1996-99)175176351Frank Sarcone (1984-87)98246344Chris Locci (1991-94)125173298Frank Villanova (1973-75)296Don Mion (1973-74)271Joe Pirreca (1985-88)104149253Brian Becker (2002-05)106145251 | | | | | | |
| CAREERPlayerUTATTotalColin Disch (2004-07)175241416Josh Bazan (1999-02)225129354Mike Grever (1996-99)175176351Frank Sarcone (1984-87)98246344Chris Locci (1991-94)125173298Frank Villanova (1973-75)296Don Mion (1973-74)271Joe Pirreca (1985-88)104149253Brian Becker (2002-05)106145251 | TACKLES | | | | | |
| Colin Disch (2004-07)175241416Josh Bazan (1999-02)225129354Mike Grever (1996-99)175176351Frank Sarcone (1984-87)98246344Chris Locci (1991-94)125173298Frank Villanova (1973-75)296Don Mion (1973-74)271Joe Pirreca (1985-88)104149253Brian Becker (2002-05)106145251 | | | | | | |
| Josh Bazan (1999-02)225129354Mike Grever (1996-99)175176351Frank Sarcone (1984-87)98246344Chris Locci (1991-94)125173298Frank Villanova (1973-75)296Don Mion (1973-74)271Joe Pirreca (1985-88)104149253Brian Becker (2002-05)106145251 | Player | | | UT | AT | Total |
| Mike Grever (1996-99)175176351Frank Sarcone (1984-87)98246344Chris Locci (1991-94)125173298Frank Villanova (1973-75)296Don Mion (1973-74)271Joe Pirreca (1985-88)104149253Brian Becker (2002-05)106145251 | | | | | | |
| Frank Sarcone (1984-87)98246344Chris Locci (1991-94)125173298Frank Villanova (1973-75)296Don Mion (1973-74)271Joe Pirreca (1985-88)104149253Brian Becker (2002-05)106145251 | | | | | | |
| Chris Locci (1991-94)125173298Frank Villanova (1973-75)296Don Mion (1973-74)271Joe Pirreca (1985-88)104149253Brian Becker (2002-05)106145251 | | | | | | |
| Frank Villanova (1973-75)296Don Mion (1973-74)271Joe Pirreca (1985-88)104149253Brian Becker (2002-05)106145251 | | , | | | | |
| Don Mion (1973-74)271Joe Pirreca (1985-88)104149253Brian Becker (2002-05)106145251 | | | | | | |
| Joe Pirreca (1985-88)104149253Brian Becker (2002-05)106145251 | , | , | | | | |
| Brian Becker (2002-05) 106 145 251 | | | | | | |
| Ryan MacLean (1999-02) 153 90 243 | Brian Becker (200 | 2-05) | | | | 251 |
| | Ryan MacLean (19 | 999-02) | | 153 | 90 | 243 |

Brian Manigault

Dave Soldini

Ben Alston

Larry Marin

Chris Phillis

Dan Gmelin

Tom DeBlois

Sam Halliston

Brian Manigault

Justin Gannon

Glenn Sowalskie

Ben Alston

Dustin Wilson

Nicholas Bazan

Rogelio Mitchell

1,041

1,022

1,043

-5

1,009

| Samson Brown (1999-02) George Iacobaccio (1983-86) Jeff Emerson (1992-95) Anthony Vitti (1993-96) Travis Miller (1990-93) A'Rehema Leach (1995-98) Jeff Davis (1986-89) Mike Neibuhr (1988-91) Fred Daughtry (1994-97) Greg Green (1994-97) Greg Green (1996-99) Eric Coleman (1990-92) Ryan Chrobak (2003-06) Ted Bearor (1993-96) Rudy Vido (1973-75) Matt Caliandro (1995-98) Tim Campe (1998-01) Chris Wilgosz (1996-99) Dave Nicomini (2004-) Mike Cerminaro (1986-89) Justin Brancaccio (2006-) Chad Hotaling (1991-95) Dave West (2005-08) Mark Peretore (2005-08) Steve Flood (1993-96) Gino Ciaschetti (1990-93) Victor Camacho (2000-03) Ken Breland (1989-92) | $ 154 \\ 111 \\ 85 \\ 111 \\ 87 \\ 63 \\ 89 \\ 90 \\ 96 \\ 80 \\ 81 \\ 122 \\ 81 \\ \\ 80 \\ 99 \\ 73 \\ 73 \\ 75 \\ 67 \\ 66 \\ 102 \\ 74 \\ 57 \\ 86 \\ 93 \\ 88 $ | 86 121 146 119 125 149 106 104 95 110 108 66 106 105 78 104 96 92 100 101 64 92 109 79 68 70 | $\begin{array}{c} 240\\ 236\\ 232\\ 231\\ 230\\ 212\\ 212\\ 195\\ 194\\ 191\\ 190\\ 189\\ 188\\ 187\\ 185\\ 185\\ 185\\ 177\\ 169\\ 167\\ 167\\ 167\\ 166\\ 166\\ 166\\ 166\\ 166$ |
|--|---|---|---|
| SINGLE SEASON Player Ken Schoen (1974) Don Mion (1974) Colin Disch (2004) Frank Sarcone (1987) Ed Eastman (1981) Don Mion (1973) Mike Grever (1998) Ed Eastman (1982) Josh Bazan (2002) Scott Dmitrenko (1985) Mike Grever (1997) Frank Sarcone (1986) Bob Cohen (1982) Colin Disch (2005) Chris Locci (1994) Jim Canfield (1981) Josh Bazan (2000) Joe Pirreca (1987) Ed Rague (1981) Frank Villanova (1973) Josh Bazan (2001) Colin Disch (2006) Bill Brown (1975) Brian Becker (2005) Bob Cohen (1981) Shcree Lewis (1998) Frank Villanova (1974) Eric Coleman (1992) Frank Sarcone (1985) Victor Camacho (2003) Ted Bearor (1996) Chris Locci (1991) | UT 59 38 34 46 74 82 34 76 41 67 37 50 33 70 33 70 33 29 63 47 63 47 32 23 34 45 19 52 32 32 | AT 72 93 97 83 54 42 89 46 77 49 75 62 77 39 75 78 40 56 69 78 66 50 74 42 62 62 | $\begin{array}{c} \textbf{Total} \\ 143 \\ 140 \\ 131 \\ 131 \\ 131 \\ 131 \\ 129 \\ 128 \\ 124 \\ 123 \\ 122 \\ 118 \\ 116 \\ 112 \\ 112 \\ 110 \\ 109 \\ 108 \\ 107 \\ 106 \\ 105 \\ 103 \\ 102 \\ 101 \\ 100 \\ 100 \\ 95 \\ 94 \\ 94 \\ 94 \\ 94 \end{array}$ |
| INTERCEPTIONS CAREER Player Wayne Anderson (1983-86) Skip Scurry (1974-77) Dave Hardy (1980-83) Rich Heimerle (1975-78) Daryl Haynor (1976-79) Don Hyde (1976-79) | | No. 19 17 13 13 12 11 | |



DE Andre Coleman had 3.5 sacks, the highest total in the program's FCS history, against Robert Morris in 2006.

| Ray Gay (1974-77) Troy Rhett (1996-98) Chris Robertson (1992-95) Dave Casale (2006-) Mike Grever (1996-99) Ted Bearor (1993-96) Mike Cerminaro (1986-89) Brad Kehlenbeck (1973-76) | 11 10 9 9 9 9 9 |
|--|--|
| SEASON Player Wayne Anderson (1984) Skip Scurry (1974) Dave Casale (2008) Leon Williams (1990) Rich Heimerle (1978) Mike Cerminaro (1988) Wayne Anderson (1985) Cal Flint (1978) Don Hyde (1978) Ray Gay (1977) | No. 9 8 7 7 7 6 6 6 6 6 |
| SACKS (since 1999) CAREER Player David Parks (2000-03) Jermaine Lee (2002-05) Josh Bazan (1999-02) Andre Coleman (2003-06) John Bolt (2000-03) Mark Sheehan (2004-07) Matt Kryzak (2001-04) Tom Pandolf (2005-08) Colin Disch (2004-07) Michael Dungey (2004-07) | No. 16.5 16.0 14.5 14.0 14.0 13.0 12.5 12.0 12.0 11.5 |
| SEASON Player Mark Sheehan (2007) Jermaine Lee (2004) David Parks (2003) Josh MacAnn (2002) Andre Coleman (2006) Josh Bazan (2000) | No. 7.5 7.5 6.5 6.0 6.0 |

www.ualbanysports.com

| Mike Kelly (2008) Michael Dungey (200 John Bolt (2022) |)7) | | | 5.5 5.5 5.5 | 5 | | DIVISION I FCS SINGLE-GAME HIGHS TEAM 1999-Present Rushing Yards |
|--|--------------|----------|----------|-------------------|---------|------------|--|
| Matt Kryzak (2002) David Parks (2002) | | | | 5.5 5.5 | | | 468 vs. Wagner, 11-1-03 Passing Yards |
| . , | | | | 0.0 | , | | 319 vs. Robert Morris, 11-11-00 |
| SCORING | | | | | | | Total Yards |
| CAREER | | | | | | | 600 vs. Drake, 10-12-02 |
| Player | • | TD | 1XP | 2XP | FG | PTS | First Downs |
| Gary Jones (2002-03 Greg Garrett (1996-9 | , | 42 33 | 0 0 | 0 3 | 0 0 | 252 204 | 30 vs Canisius, 10-19-02 & Fordham, 9-9-07 Low Rushing Yards Allowed |
| David McCarty (2006 | , | 32 | Ő | 0 | Ő | 192 | minus-51 vs. Robert Morris, 11-4-06 |
| Pat Ryder (1986-89) | , | 30 | 0 | 3 | 0 | 186 | Low Passing Yards Allowed |
| Bryan Bagstad (1999 | | 0 | 101 | 0 | 22 | 167 | 21 vs. Wagner, 10-28-06 |
| Omar Johnson (2004 Tom DeBlois (1973-7 | , | 26 26 | 0 0 | 0 0 | 0 0 | 156 156 | Low Total Yards Allowed 74 vs. Central Conn. State, 9-13-03 |
| Deron Regev (1995- | | 0 | 101 | 0 | 18 | 155 | Fewest First Downs Allowed |
| Brian Manigault (199 | | 25 | 0 | 1 | 0 | 152 | 6 vs. Monmouth, 11-16-02 & Central Conn. State, 9-13-03 |
| Jason Fralicker (200 | | 0 | 62 | 0 | 28 | 146 | Turnovers Forced |
| Tony Chechile (1986 | , | 0 | 85 | 0 | 20 | 145 | 6 vs. Stony Brook, 10-2-99 & Towson, 9-1-01 |
| Peter Pedro (1986-89 Chris Phillis (1999-01 | | 22 21 | 0 0 | 0 0 | 0 0 | 132 126 | Points (Game) 64 vs. St. Peter's, 10-4-03 |
| Ben Kelcey (1997-00 | | 20 | Õ | Õ | Õ | 120 | Points (Half) |
| Dan Gmelin (1994-97 | , | 20 | 0 | 0 | 0 | 120 | 37 vs. Canisius (first), 10-19-02 |
| Glenn Sowalskie (19 | , | 19 | 0 | 1 | 0 | 116 | Points (Quarter) |
| Joe Savino (1994-97 | · . | 18 0 | 0 76 | 0 0 | 0 9 | 108 103 | 26 vs. St. Peter's (second), 10-4-03 |
| Stan Zylinski (2000-0 Jaan Laap (1990-93) | , | 16 | 0 | 1 | 9 | 98 | Victory Margin 55 vs. St. Peter's (64-9), 10-4-03 |
| Orin Griffin (1973-76) | | 16 | Õ | 0 | Õ | 96 | Loss Margin |
| Scott Reagan (1983- | | 6 | 20 | 1 | 12 | 94 | 51 vs. Northeastern (51-0), 9-6-03 |
| Mike Mirabella (1975 | , | 15 | 0 | 0 | 0 | 90 | INDIVIDUAL 1999-Present |
| Levi Louis (1978-80) | | 14 | 0 | 2 | 0 | 88 | Rushing Yards |
| SINGLE SEASON | | | | | | | 271, David McCarty vs. Jacksonville, 12-6-08 |
| Player | YEAR | TD | 1XP | 2XP | FG | PTS | Rushing Touchdowns |
| Gary Jones | 2002 | 23 | 0 | 0 | 0 | 138 | 4, Gary Jones vs. Wagner, 11-1-03 4, David McCarty vs. Jacksonville, 12-6-08 |
| Gary Jones | 2003 | 19 | 0 | 0 | 0 | 114 | Touchdowns Scored |
| David McCarty | 2008 | 17 | 0 | 0 | 0 | 102 | 4, Gary Jones vs. Wagner, 11-1-03 |
| Brian Manigault David McCarty | 2000 2007 | 15 14 | 0 0 | 0 0 | 0 0 | 90 84 | 4, David McCarty vs. Jacksonville, 12-6-08 |
| Jason Fralicker | 2007 | 0 | 37 | Ő | 15 | 82 | Passing Yards 292, Ryan Roeder vs. Drake, 10-12-02 |
| Nicholas Bazan | 2004 | 12 | 0 | 0 | 0 | 72 | Touchdown Passes |
| Dan Gmelin | 1997 | 12 | 0 | 0 | 0 | 72 | 3, Michael Oliva vs. Stony Brook, 10-2-99 |
| Greg Garrett Scott Reagan | 1997 1985 | 11 2 | 0 20 | 2 1 | 0 12 | 70 70 | 3, Ryan Roeder vs. Robert Morris, 11-11-00 |
| Greg Garrett | 1999 | 11 | 0 | 0 | 0 | 66 | 3, Marcus Rotondi vs. St. John's, 9-8-01 |
| Jason Fralicker | 2006 | 0 | 25 | 0 | 13 | 64 | 3, Ryan Roeder vs. Wagner, 9-22-01 3, Vinny Esposito vs. Duquesne, 10-4-08 |
| Vinny Esposito | 2008 | 10 | 0 | 0 | 0 | 60 | Receiving Yards |
| Omar Johnson | 2005 | 10 | 0 | 0 | 0 | 60 60 | 251, Chris Phillis vs. Robert Morris, 11-11-00 |
| Joe Savino Andy Shein | 1997 1994 | 10 10 | 0 0 | 0 0 | 0 0 | 60 60 | Receptions |
| John Dunham | 1982 | 10 | 0 | 0 | 0 | 60 | 10, Chris Phillis vs. Hofstra, 11-18-00 10, Tim Bush vs. Wagner, 11-15-08 |
| Tom DeBlois | 1975 | 10 | 0 | 0 | 0 | 60 | Touchdown Receptions |
| Bryan Bagstad | 2000 | 0 | 40 | 0 | 6 | 58 | 2, Chris Phillis vs. Wagner, 10-9-99 |
| Stan Zylinski | 2002 1989 | 0 | 40 0 | 0 1 | 6 0 | 58 56 | 2, Chris Phillis vs. Wagner, 9-23-00 |
| Pat Ryder Bryan Bagstad | 1989 | 9 0 | 0 34 | 0 | 0 7 | 55 | 2, Chris Phillis vs. Robert Morris, 11-11-00 |
| Bryan Bagstad | 2001 | Ő | 27 | Ő | 9 | 54 | 2, Jonathan Garrick vs. St. John's, 9-8-01 2, Chris Phillis vs. Wagner, 9-22-01 |
| Chris Phillis | 2000 | 9 | 0 | 0 | 0 | 54 | 2, Tim Bush vs. Wagner, 11-15-08 |
| John Donnelly | 1985 | 9 | 0 | 0 | 0 | 54 | All-Purpose Yards |
| Sam Haliston | 1977 | 9 | 0 | 0 0 | 0 0 | 54 | 286, David McCarty vs. Jacksonville, 12-6-08 |
| Glenn Sowalskie Deron Regev | 1974 1998 | 9 0 | 0 32 | 0 | 0 7 | 54 53 | Tackles |
| Deron Regev | 1997 | 0 | 38 | 0 | 5 | 53 | 18, Josh Bazan vs. Drake, 10-12-02 18, Colin Disch vs. Central Conn. State, 9-24-05 |
| Al Martin | 1974 | 0 | 44 | 0 | 3 | 53 | Interceptions |
| Steve Checksfield | 1998 | 7 | 4 | 0 | 2 | 52 | 2, David Cross vs. Central Conn. State, 9-4-99 |
| Larry Leibowitz Herb Glass | 1977 2008 | 0 | 25 33 | 0 0 | 9 6 | 52 51 | 2, Mike Grever vs. Wagner, 10-9-99 |
| Brian Manigault | 2008 2001 | 0 8 | 33 0 | 1 | 0 | 51 50 | 2, Samson Brown vs. Towson, 9-1-01 |
| Pat Ryder | 1988 | 8 | Ő | 1 | Ő | 50 | 2, Samson Brown vs. Wagner, 9-22-01 2, Kamar Elliott vs. St. Francis, Pa., 10-26-02 |
| Levi Louis | 1978 | 8 | 0 | 1 | 0 | 50 | 2, Ryan MacLean vs. Duguesne, 11-23-02 |
| | | | | | | | 2, Eric Neugebauer vs. Wagner, 10-29-05 |
| | | | | | | | 2, Rashad Barksdale vs. Delaware, 9-16-06 |
| | | | | | | | 2, Dave Casale vs. Robert Morris, 11-8-08 |

Season Leaders

| SCOR | ING | | | | | |
|--------------|-----------------------------|---------|--------------|----------|-------------|----------|
| YEAR | Player | TD | 1XP | 2XP | FG | PTS |
| 1973 | Tom DeBlois | 8 | 0-0 | 0 | 0-0 | 48 |
| 1974 | Glenn Sowalskie | 9 | 0-0 | 0 | 0-0 | 54 |
| 1975 | Tom DeBlois | 10 | 0-0 | 0 | 0-0 | 60 |
| 1976 | Larry Leibowitz | 0 | 10 | 0 | 5 | 25 |
| 1977 | Sam Haliston | 9 | 0-0 | 0 | 0-0 | 54 |
| 1978 | Levi Louis | 8 | 0-0 | 1 | 0-0 | 50 |
| 1979 | Terry Walsh | 8 | 0-0 | 0 | 0-0 | 48 |
| 1980 | Bruce Dey | 7 | 0-0 | 0 | 0-0 | 42 |
| 1981 | Tom Lincoln | 0 | 24 | 0 | 4 | 36 |
| 1982 | John Dunham | 10 | 0-0 | 0 | 0-0 | 60 |
| 1983 | Bob Brien | 7 | 0-0 | 0 | 0-0 | 42 |
| 1984 | Jeff Russell | 6 | 0-0 | 0 | 0-0 | 36 |
| 1985 | Scott Reagan | 2 | 20-31 | 1 | 12-16 | 70 |
| 1986 | Tony Chechile | 0 | 27-28 | 0 | 6-10 | 45 |
| 1987 | Peter Pedro | 8 | 0-0 | 0 | 0-0 | 48 |
| 1988 | Pat Ryder | 8 | 0-0 | 1 | 0-0 | 50 |
| 1989 | Pat Ryder | 9 | 0-0 | 1 | 0-0 | 56 |
| 1990 | James Fraguela | 6 | 0-0 | 0 | 0-0 | 36 |
| 1991 | Mike Malvin | 0 | 22-23 | 0 | 5-9 | 37 |
| 1992 | Chris Rosello | 7 | 0-0 | 0 | 0-0 | 42 |
| 1993 | David Coston | 6 | 0-0 | 0 | 0-0 | 36 |
| 1994 | Andy Shein | 10 | 0-0 | 0 | 0-0 | 60 |
| 1995 | Bob Thorne | 6 | 0-0 | 0 | 0-0 | 36 |
| 1996 | Greg Garrett Dan Gmelin | 8 12 | 0-0 | 0 | 0-0 | 48 72 |
| 1997 | | | 0-0 | 0 0 | 0-0 7-10 | |
| 1998 1999 | Deron Regev Greg Garrett | 0 11 | 32-36 0-0 | 0 | 0-0 | 53 66 |
| 2000 | Brian Manigault | 15 | 0-0 | 0 | 0-0 | 90 |
| 2000 | Bryan Bagstad | 0 | 27-29 | 0 | 9-14 | 90 54 |
| 2002 | Gary Jones | 23 | 0-0 | Ő | 0-0 | 138 |
| 2002 | Gary Jones | 19 | 0-0 | Ő | 0-0 | 114 |
| 2000 | Nicholas Bazan | 12 | 0-0 | ŏ | 0-0 | 72 |
| 2005 | Omar Johnson | 10 | 0-0 | Ő | 0-0 | 60 |
| 2006 | Jason Fralicker | 0 | 25-25 | õ | 13-19 | 64 |
| 2007 | David McCarty | 14 | 0-0 | Õ | 0-0 | 84 |
| 2008 | David McCarty | 17 | 0-0 | 0 | 0-0 | 102 |
| RUSH | ING | | | | | |
| YEAR | Player | Carries | Yard | s | Avg. | TD |
| 1973 | Marvin Perry | 86 | 686 | | 8.0 | 6 |
| 1974 | Tom DeBlois | 135 | 1,009 | | 7.5 | 8 |
| 1975 | Tom DeBlois | 131 | 711 | | 5.4 | 10 |
| 1976 | Tom DeBlois | 94 | 530 | | 5.6 | 4 |
| 1977 | Sam Haliston | 135 | 940 | - | 7.0 | 9 |
| 1978 | Mike Mirabella | 148 | 933 | | 6.3 | 8 |
| 1979 | Terry Walsh | 133 | 484 | | 3.6 | 8 |
| 1980 | Chuck Priore | 147 | 879 | | 6.0 | 6 |
| 1981 | Chuck Priore | 142 | 690 | | 4.9 | 5 |
| 1982 | Pat Harrison | 112 | 504 | | 4.5 | 2 |
| 1983 | John Dunham | 72 | 324 | | 4.5 | 4 |
| 1984 | Dave Soldini | 173 | 1,022 | | 5.9 | 2 |
| 1005 | Davia Caldini | 100 | 01/ | ` | 4.0 | 4 |

1,041

1,509

4.8

7.1

5.2

5.2

4.3

6.0

5.8

5.7

5.5

7.0

4.9

3.8

5.0


4.7

5.3

5.6

5.1

6.5



Division I FCS All-America inside linebacker Colin Disch is the school's all-time leader with 416 tackles from 2004-07.

| 2003 2004 2005 2006 | Gary Jones Nicholas Bazan Marcus Allen Marcus Allen David MaCasty | 211 194 132 125 210 | 1,524 1,043 594 667 | 7.2 5.4 4.5 5.3 | 18 12 2 3 |
|------------------------------|---|---------------------------------|------------------------------|--------------------------|--------------------|
| 2007 2008 | David McCarty David McCarty | 219 357 | 1,503 1,852 | 6.9 5.2 | 13 13 |
| | | | | | |

| PASSI | NG | | | | | | |
|-------|--|--|---|--|---|---|--|
| YEAR | Player | PA | PC | Pct. | Yards | INT | TD |
| 1973 | John Bertuzzi | 53 | 25 | .472 | 461 | 4 | 6 |
| 1974 | John Bertuzzi | 38 | 16 | .421 | 412 | 5 | 7 |
| 1975 | John Bertuzzi | 45 | 15 | .333 | 350 | 8 | 3 |
| 1976 | Fred Brewington | 42 | 13 | .310 | 214 | 1 | 2 |
| 1977 | Brad Aldrich | 109 | 54 | .495 | 785 | 7 | 7 |
| 1978 | Terry Walsh | 46 | 21 | .456 | 373 | 4 | 2 |
| 1979 | Terry Walsh | 66 | 25 | .379 | 330 | 6 | 4 |
| 1980 | Mike Fiorito | 101 | 40 | .396 | 513 | 5 | 5 |
| 1981 | Tom Pratt | 84 | 44 | .524 | 572 | 4 | 6 |
| 1982 | Tom Pratt | 111 | 53 | .477 | 713 | 6 | 5 |
| 1983 | Mike Milano | 146 | 67 | .459 | 1,059 | 9 | 9 |
| 1984 | Jeff Russell | 133 | 55 | .414 | 679 | 12 | 5 |
| 1985 | Mike Milano | 148 | 68 | .459 | 971 | 6 | 15 |
| 1986 | Pat Ryder | 94 | 37 | .394 | 566 | 8 | 3 |
| 1987 | Pat Ryder | 120 | 64 | .533 | 896 | 3 | 6 |
| 1988 | Pat Ryder | 177 | 85 | .480 | 1,054 | 6 | 10 |
| 1989 | Pat Ryder | 123 | 47 | .382 | 637 | 7 | 6 |
| 1990 | Martin Gordon | 93 | 33 | .355 | 528 | 8 | 6 |
| 1991 | Jaan Laap | 87 | 40 | .460 | | 3 | 1 |
| | Jaan Laap | | | | | | 12 |
| 1993 | Jaan Laap | 138 | 68 | .493 | 982 | 10 | 4 |
| 1994 | | 222 | | .514 | 1,742 | 5 | 12 |
| 1995 | | 244 | 115 | .471 | 1,402 | 14 | 11 |
| 1996 | | 224 | 114 | .509 | 1,494 | 7 | 11 |
| 1997 | | 256 | | .586 | 2,377 | 11 | 22 |
| 1998 | | | | | 1,339 | 4 | 14 |
| 1999 | | 105 | | | , | | 13 |
| | , | 147 | | | , | 7 | 9 |
| 2001 | Ryan Roeder | 128 | 68 | .531 | 1,019 | 4 | 7 |
| | , | | | | | | 8 |
| 2003 | Anthony Sciarra | 129 | 54 | .419 | 633 | 7 | 5 |
| | YEAR 1973 1974 1975 1976 1977 1978 1979 1980 1981 1982 1983 1984 1985 1986 1987 1988 1989 1990 1991 1992 1993 1994 1995 1996 1997 1998 1999 2000 2001 2002 | 1973John Bertuzzi1974John Bertuzzi1975John Bertuzzi1976Fred Brewington1977Brad Aldrich1978Terry Walsh1979Terry Walsh1979Terry Walsh1980Mike Fiorito1981Tom Pratt1982Tom Pratt1983Mike Milano1984Jeff Russell1985Mike Milano1986Pat Ryder1987Pat Ryder1988Pat Ryder1989Pat Ryder1990Martin Gordon1991Jaan Laap1992Jaan Laap1993Joe Savino1995Joe Savino1996Joe Savino1997Joe Savino1998Eric Williams1999Michael Oliva2000Ryan Roeder2001Ryan Roeder | YEAR Player PA 1973 John Bertuzzi 53 1974 John Bertuzzi 38 1975 John Bertuzzi 45 1976 Fred Brewington 42 1977 Brad Aldrich 109 1978 Terry Walsh 46 1979 Terry Walsh 66 1980 Mike Fiorito 101 1981 Tom Pratt 84 1982 Tom Pratt 111 1983 Mike Milano 146 1984 Jeff Russell 133 1985 Mike Milano 148 1986 Pat Ryder 120 1988 Pat Ryder 123 1990 Martin Gordon 93 1991 Jaan Laap 138 1992 Jaan Laap 138 1993 Jaan Laap 138 1994 Joe Savino 224 1995 Joe Savino 224 1997 Joe Savino <td>YEAR Player PA PC 1973 John Bertuzzi 53 25 1974 John Bertuzzi 38 16 1975 John Bertuzzi 45 15 1976 Fred Brewington 42 13 1977 Brad Aldrich 109 54 1978 Terry Walsh 46 21 1979 Terry Walsh 66 25 1980 Mike Fiorito 101 40 1981 Tom Pratt 84 44 1982 Tom Pratt 111 53 1983 Mike Milano 146 67 1984 Jeff Russell 133 55 1985 Mike Milano 148 68 1986 Pat Ryder 94 37 1987 Pat Ryder 120 64 1988 Pat Ryder 123 47 1990 Martin Gordon 93 33 1991 Jaan Laap<td>YEARPlayerPAPCPct.1973John Bertuzzi5325.4721974John Bertuzzi3816.4211975John Bertuzzi4515.3331976Fred Brewington4213.3101977Brad Aldrich10954.4951978Terry Walsh4621.4561979Terry Walsh6625.3791980Mike Fiorito10140.3961981Tom Pratt8444.5241982Tom Pratt11153.4771983Mike Milano14667.4591986Pat Ryder94.37.3941987Pat Ryder12064.5331988Pat Ryder123.47.3821990Martin Gordon93.33.3551991Jaan Laap13078.6001992Jaan Laap13868.4931994Joe Savino222114.5141995Joe Savino224114.5091997Joe Savino256150.5861998Eric Williams167.87.5211999Michael Oliva10564.6122000Ryan Roeder14787.5922001Ryan Roeder14788.5312002Ryan Roeder12868.531</td><td>YEARPlayerPAPCPct.Yards1973John Bertuzzi5325.4724611974John Bertuzzi3816.4214121975John Bertuzzi4515.3333501976Fred Brewington4213.3102141977Brad Aldrich10954.4957851978Terry Walsh4621.456.3731979Terry Walsh6625.379.3301980Mike Fiorito10140.396.5131981Tom Pratt8444.524.5721982Tom Pratt111.53.477.7131983Mike Milano14667.459.1,0591984Jeff Russell133.55.414.6791985Mike Milano14868.459.9711986Pat Ryder12064.533.8961987Pat Ryder123.47.382.6371990Martin Gordon.93.33.355.5281991Jaan Laap.30.78.600.1,1961992Jaan Laap.30.78.600.1,1961993Jaan Laap.22.14.514.1,7421995Joe Savino.224.14.509.4,941994Joe Savino.226.50.586.3,771998Eric William</td><td>YEARPlayerPAPCPct.YardsINT1973John Bertuzzi5325.47246141974John Bertuzzi3816.42141251975John Bertuzzi4515.33335081976Fred Brewington4213.31021411977Brad Aldrich10954.495.78571978Terry Walsh4621.456.37341979Terry Walsh6625.379.33061980Mike Fiorito10140.39651351981Tom Pratt8444.524.57241982Tom Pratt11153.477.71361983Mike Milano14667.4591,05991984Jeff Russell13355.440.66.81985Mike Milano14868.459.97161986Pat Ryder12064.533.896.31988Pat Ryder177.85.4801,05461989Pat Ryder123.47.382637.71990Martin Gordon.93.33.355.52881991Jaan Laap.138.68.493.982101994Joe Savino.224.114.509.1,402141995</td></td> | YEAR Player PA PC 1973 John Bertuzzi 53 25 1974 John Bertuzzi 38 16 1975 John Bertuzzi 45 15 1976 Fred Brewington 42 13 1977 Brad Aldrich 109 54 1978 Terry Walsh 46 21 1979 Terry Walsh 66 25 1980 Mike Fiorito 101 40 1981 Tom Pratt 84 44 1982 Tom Pratt 111 53 1983 Mike Milano 146 67 1984 Jeff Russell 133 55 1985 Mike Milano 148 68 1986 Pat Ryder 94 37 1987 Pat Ryder 120 64 1988 Pat Ryder 123 47 1990 Martin Gordon 93 33 1991 Jaan Laap <td>YEARPlayerPAPCPct.1973John Bertuzzi5325.4721974John Bertuzzi3816.4211975John Bertuzzi4515.3331976Fred Brewington4213.3101977Brad Aldrich10954.4951978Terry Walsh4621.4561979Terry Walsh6625.3791980Mike Fiorito10140.3961981Tom Pratt8444.5241982Tom Pratt11153.4771983Mike Milano14667.4591986Pat Ryder94.37.3941987Pat Ryder12064.5331988Pat Ryder123.47.3821990Martin Gordon93.33.3551991Jaan Laap13078.6001992Jaan Laap13868.4931994Joe Savino222114.5141995Joe Savino224114.5091997Joe Savino256150.5861998Eric Williams167.87.5211999Michael Oliva10564.6122000Ryan Roeder14787.5922001Ryan Roeder14788.5312002Ryan Roeder12868.531</td> <td>YEARPlayerPAPCPct.Yards1973John Bertuzzi5325.4724611974John Bertuzzi3816.4214121975John Bertuzzi4515.3333501976Fred Brewington4213.3102141977Brad Aldrich10954.4957851978Terry Walsh4621.456.3731979Terry Walsh6625.379.3301980Mike Fiorito10140.396.5131981Tom Pratt8444.524.5721982Tom Pratt111.53.477.7131983Mike Milano14667.459.1,0591984Jeff Russell133.55.414.6791985Mike Milano14868.459.9711986Pat Ryder12064.533.8961987Pat Ryder123.47.382.6371990Martin Gordon.93.33.355.5281991Jaan Laap.30.78.600.1,1961992Jaan Laap.30.78.600.1,1961993Jaan Laap.22.14.514.1,7421995Joe Savino.224.14.509.4,941994Joe Savino.226.50.586.3,771998Eric William</td> <td>YEARPlayerPAPCPct.YardsINT1973John Bertuzzi5325.47246141974John Bertuzzi3816.42141251975John Bertuzzi4515.33335081976Fred Brewington4213.31021411977Brad Aldrich10954.495.78571978Terry Walsh4621.456.37341979Terry Walsh6625.379.33061980Mike Fiorito10140.39651351981Tom Pratt8444.524.57241982Tom Pratt11153.477.71361983Mike Milano14667.4591,05991984Jeff Russell13355.440.66.81985Mike Milano14868.459.97161986Pat Ryder12064.533.896.31988Pat Ryder177.85.4801,05461989Pat Ryder123.47.382637.71990Martin Gordon.93.33.355.52881991Jaan Laap.138.68.493.982101994Joe Savino.224.114.509.1,402141995</td> | YEARPlayerPAPCPct.1973John Bertuzzi5325.4721974John Bertuzzi3816.4211975John Bertuzzi4515.3331976Fred Brewington4213.3101977Brad Aldrich10954.4951978Terry Walsh4621.4561979Terry Walsh6625.3791980Mike Fiorito10140.3961981Tom Pratt8444.5241982Tom Pratt11153.4771983Mike Milano14667.4591986Pat Ryder94.37.3941987Pat Ryder12064.5331988Pat Ryder123.47.3821990Martin Gordon93.33.3551991Jaan Laap13078.6001992Jaan Laap13868.4931994Joe Savino222114.5141995Joe Savino224114.5091997Joe Savino256150.5861998Eric Williams167.87.5211999Michael Oliva10564.6122000Ryan Roeder14787.5922001Ryan Roeder14788.5312002Ryan Roeder12868.531 | YEARPlayerPAPCPct.Yards1973John Bertuzzi5325.4724611974John Bertuzzi3816.4214121975John Bertuzzi4515.3333501976Fred Brewington4213.3102141977Brad Aldrich10954.4957851978Terry Walsh4621.456.3731979Terry Walsh6625.379.3301980Mike Fiorito10140.396.5131981Tom Pratt8444.524.5721982Tom Pratt111.53.477.7131983Mike Milano14667.459.1,0591984Jeff Russell133.55.414.6791985Mike Milano14868.459.9711986Pat Ryder12064.533.8961987Pat Ryder123.47.382.6371990Martin Gordon.93.33.355.5281991Jaan Laap.30.78.600.1,1961992Jaan Laap.30.78.600.1,1961993Jaan Laap.22.14.514.1,7421995Joe Savino.224.14.509.4,941994Joe Savino.226.50.586.3,771998Eric William | YEARPlayerPAPCPct.YardsINT1973John Bertuzzi5325.47246141974John Bertuzzi3816.42141251975John Bertuzzi4515.33335081976Fred Brewington4213.31021411977Brad Aldrich10954.495.78571978Terry Walsh4621.456.37341979Terry Walsh6625.379.33061980Mike Fiorito10140.39651351981Tom Pratt8444.524.57241982Tom Pratt11153.477.71361983Mike Milano14667.4591,05991984Jeff Russell13355.440.66.81985Mike Milano14868.459.97161986Pat Ryder12064.533.896.31988Pat Ryder177.85.4801,05461989Pat Ryder123.47.382637.71990Martin Gordon.93.33.355.52881991Jaan Laap.138.68.493.982101994Joe Savino.224.114.509.1,402141995 |

www.ualbanysports.com

Dave Soldini

Peter Pedro

Peter Pedro

Pat Ryder

Ed Lemon

Mike Imperato

Mike Imperato

Brad Gerber

Otis Bellamy

Greg Garrett

Greg Garrett

Greg Garrett

Greg Garrett

Gary Jones

Brian Manigault


Brian Manigault

Jeremy Kachejian

Rogelio Mitchell

| 2007 2008 RECE | Vinny Esposito | | | | 1,810 1,934 | 6 10 | 12 13 |
|-----------------------------|--------------------------------|------------|----|--------------|----------------|---------|----------|
| 2005 2006 | Brett Hall Daniel Bocanegra | 152 175 | | .493 .514 | 739 932 | 7 | 3 5 |
| 2004 | Nicholas Bazan | 162 | 78 | .481 | 689 | 5 | 1 |

| RECEI | | | | | |
|--|--|---|---|--|--|
| YEAR | Player | No. | Yards | Avg. | TD |
| 1973 | Bob Baxter | 18 | 314 | 17.4 | 5 |
| 1974 | Bob Baxter | 10 | 269 | 26.9 | 6 |
| 1975 | Bob Baxter | 9 | 203 | 22.6 | 1 |
| | | | | | |
| 1976 | Lynn Pinkston | 10 | 252 | 25.2 | 2 |
| 1977 | Scott Lusher | 22 | 470 | 21.4 | 2 |
| 1978 | Ed Sellers | 13 | 224 | 17.2 | 1 |
| 1979 | Bruce Dey | 9 | 156 | 17.3 | 1 |
| 1980 | Bruce Dey | 24 | 423 | 17.6 | 7 |
| | • | 25 | 431 | | 4 |
| 1981 | Bob Brien | | | 17.2 | |
| 1982 | Jay Ennis | 17 | 317 | 18.6 | 4 |
| 1983 | Pete McGrath | 31 | 567 | 18.3 | 3 |
| | Bob Brien | 31 | 421 | 13.6 | 7 |
| 1984 | John Donnelly | 24 | 318 | 13.3 | 3 |
| 1985 | John Donnelly | 32 | 583 | 18.2 | 9 |
| 1986 | Glenn Carlin | 25 | 434 | 17.4 | 2 |
| | | | | | |
| 1987 | Glenn Carlin | 47 | 755 | 16.1 | 7 |
| 1988 | Steve McNeil | 20 | 230 | 11.5 | 2 |
| 1989 | Brad Acker | 24 | 347 | 14.5 | 2 |
| 1990 | Chris Davis | 10 | 150 | 15.0 | 2 |
| 1991 | Joe Valerio | 17 | 208 | 12.2 | 1 |
| 1992 | Joe Valerio | 27 | 372 | 13.8 | 1 |
| | | | | | |
| 1993 | Larry Marin | 30 | 542 | 18.1 | 2 |
| 1994 | Andy Shein | 53 | 976 | 18.4 | 9 |
| 1995 | Dan Gmelin | 32 | 444 | 13.9 | 4 |
| | Bob Thorne | 29 | 508 | 17.3 | 6 |
| 1996 | Dan Gmelin | 46 | 720 | 15.7 | 3 |
| 1997 | Dan Gmelin | 57 | 1,070 | 18.8 | 10 |
| | | | | | |
| 1998 | Greg Butryn | 28 | 465 | 16.6 | 6 |
| 1999 | Chris Phillis | 33 | 635 | 19.2 | 6 |
| | Michael Ettz | 33 | 505 | 15.3 | 3 |
| 2000 | Chris Phillis | 49 | 856 | 17.5 | 8 |
| 2001 | Chris Phillis | 42 | 609 | 14.5 | 6 |
| | Matt Crudo | | | | |
| 2002 | | 37 | 478 | 12.9 | 5 |
| 2003 | Jason Miller | 15 | 321 | 21.4 | 2 |
| 2004 | Jason Miller | 16 | 116 | 7.2 | 0 |
| 2005 | Irani DeAraujo | 34 | 368 | 10.8 | 0 |
| 2006 | Irani DeAraujo | 28 | 270 | 9.6 | 0 |
| 2007 | Irani DeAraujo | 28 | 233 | 8.3 | 1 |
| | | | | | |
| 2008 | Tim Bush | 67 | 794 | 11.9 | 5 |
| τοτλι | OFFENSE | | | | |
| | | Diama | Durch | Dese | Manual a |
| YEAR | Player | Plays | Rush | Pass | Yards |
| 1973 | John Bertuzzi | 173 | 376 | 461 | 837 |
| 1974 | Tom DeBlois | 135 | 1,009 | 0 | 1,009 |
| 1975 | Tom DeBlois | 131 | 711 | 0 | 711 |
| 1976 | Dave Ahonen | 103 | 426 | 157 | 583 |
| 1977 | Brad Aldrich | 230 | 183 | 785 | 968 |
| | | | | | |
| 1978 | Mike Mirabella | 148 | 933 | 0 | 933 |
| 1979 | Terry Walsh | 199 | 484 | 330 | 814 |
| 1980 | Chuck Priore | 147 | 879 | 0 | 879 |
| | | | | | |
| 1981 | Tom Pratt | 211 | | 572 | 763 |
| 1981 | Tom Pratt | 211 185 | 191 | 572 713 | 763 715 |
| 1982 | Tom Pratt | 185 | 191 2 | 713 | 715 |
| 1982 1983 | Tom Pratt Mike Milano | 185 269 | 191 2 185 | 713 1,059 | 715 1,244 |
| 1982 1983 1984 | Tom Pratt Mike Milano Dave Soldini | 185 269 173 | 191 2 185 1,022 | 713 1,059 0 | 715 1,244 1,022 |
| 1982 1983 | Tom Pratt Mike Milano | 185 269 | 191 2 185 | 713 1,059 0 971 | 715 1,244 |
| 1982 1983 1984 | Tom Pratt Mike Milano Dave Soldini | 185 269 173 | 191 2 185 1,022 | 713 1,059 0 | 715 1,244 1,022 |
| 1982 1983 1984 1985 1986 | Tom Pratt Mike Milano Dave Soldini Mike Milano Pat Ryder | 185 269 173 286 208 | 191 2 185 1,022 271 391 | 713 1,059 0 971 566 | 715 1,244 1,022 1,242 957 |
| 1982 1983 1984 1985 1986 1987 | Tom Pratt Mike Milano Dave Soldini Mike Milano Pat Ryder Pat Ryder | 185 269 173 286 208 301 | 191 2 185 1,022 271 391 717 | 713 1,059 0 971 566 896 | 715 1,244 1,022 1,242 957 1,613 |
| 1982 1983 1984 1985 1986 1987 1988 | Tom Pratt Mike Milano Dave Soldini Mike Milano Pat Ryder Pat Ryder Pat Ryder | 185 269 173 286 208 301 361 | 191 2 185 1,022 271 391 717 452 | 713 1,059 0 971 566 896 1,054 | 715 1,244 1,022 1,242 957 1,613 1,506 |
| 1982 1983 1984 1985 1986 1987 1988 1989 | Tom Pratt Mike Milano Dave Soldini Mike Milano Pat Ryder Pat Ryder Pat Ryder Pat Ryder | 185 269 173 286 208 301 361 283 | 191 2 185 1,022 271 391 717 452 685 | 713 1,059 0 971 566 896 1,054 637 | 715 1,244 1,022 1,242 957 1,613 1,506 1,322 |
| 1982 1983 1984 1985 1986 1987 1988 1989 1990 | Tom Pratt Mike Milano Dave Soldini Mike Milano Pat Ryder Pat Ryder Pat Ryder Pat Ryder Ed Lemon | 185 269 173 286 208 301 361 283 91 | 191 2 185 1,022 271 391 717 452 685 546 | 713 1,059 0 971 566 896 1,054 637 0 | 715 1,244 1,022 1,242 957 1,613 1,506 1,322 546 |
| 1982 1983 1984 1985 1986 1987 1988 1989 | Tom Pratt Mike Milano Dave Soldini Mike Milano Pat Ryder Pat Ryder Pat Ryder Pat Ryder | 185 269 173 286 208 301 361 283 | 191 2 185 1,022 271 391 717 452 685 | 713 1,059 0 971 566 896 1,054 637 | 715 1,244 1,022 1,242 957 1,613 1,506 1,322 |
| 1982 1983 1984 1985 1986 1987 1988 1989 1990 | Tom Pratt Mike Milano Dave Soldini Mike Milano Pat Ryder Pat Ryder Pat Ryder Pat Ryder Ed Lemon | 185 269 173 286 208 301 361 283 91 | 191 2 185 1,022 271 391 717 452 685 546 | 713 1,059 0 971 566 896 1,054 637 0 510 | 715 1,244 1,022 1,242 957 1,613 1,506 1,322 546 |
| 1982 1983 1984 1985 1986 1987 1988 1989 1990 1991 | Tom Pratt Mike Milano Dave Soldini Mike Milano Pat Ryder Pat Ryder Pat Ryder Pat Ryder Ed Lemon Jaan Laap | 185 269 173 286 208 301 361 283 91 178 | 191 2 185 1,022 271 391 717 452 685 546 257 | 713 1,059 0 971 566 896 1,054 637 0 | 715 1,244 1,022 1,242 957 1,613 1,506 1,322 546 767 |



Offensive tackle Geir Gudmundsen was named to the 2004 American Football Coaches Association All-America Team.

| 1998 | Eric Williams | 243 | 47 | 1,399 | 1,386 |
|------|------------------|-----|-------|-------|-------|
| 1999 | Michael Oliva | 170 | 198 | 1,073 | 1,271 |
| 2000 | Ryan Roeder | 225 | 181 | 1,132 | 1,313 |
| 2001 | Ryan Roeder | 181 | 42 | 1,019 | 1,061 |
| 2002 | Ryan Roeder | 310 | 259 | 1,366 | 1,625 |
| 2003 | Gary Jones | 211 | 1,524 | 0 | 1,524 |
| 2004 | Nicholas Bazan | 356 | 1,043 | 696 | 1,732 |
| 2005 | Brett Hall | 187 | 28 | 739 | 767 |
| 2006 | Daniel Bocanegra | 258 | 165 | 932 | 1,097 |
| 2007 | Vinny Esposito | 394 | 136 | 1,810 | 1,946 |
| 2008 | Vinny Esposito | 351 | 148 | 1,934 | 2,082 |
| | | | | | |

ALL-PURPOSE RUNNING

| YEAR | Player | Rush | Rec | PR | KOR | Yards | YPG |
|------|------------------|-------|-------|-----|-----|-------|-------|
| 1973 | Marvin Perry | 686 | 95 | 0 | 0 | 781 | 86.6 |
| 1974 | Tom DeBlois | 1,009 | 0 | 0 | 0 | 1,009 | 100.9 |
| 1975 | Tom DeBlois | 711 | 0 | 0 | 0 | 711 | 79.0 |
| 1976 | Tom DeBlois | 530 | 0 | 0 | 0 | 530 | 58.9 |
| 1977 | Sam Halliston | 940 | 57 | 0 | 0 | 997 | 90.6 |
| 1978 | Mike Mirabella | 933 | 28 | 0 | 0 | 961 | 96.1 |
| 1979 | Jack Burger | 410 | 36 | 0 | 276 | 722 | 72.2 |
| 1980 | Chuck Priore | 879 | 11 | 0 | 7 | 897 | 89.7 |
| 1981 | Chuck Priore | 690 | 102 | 0 | 0 | 792 | 79.2 |
| 1982 | John Dunham | 334 | 227 | 150 | 224 | 935 | 103.9 |
| 1983 | John Dunham | 324 | 99 | 105 | 95 | 623 | 62.3 |
| 1984 | Dave Soldini | 1,022 | 60 | 0 | 0 | 1,082 | 108.2 |
| 1985 | Dave Soldini | 810 | 0 | 0 | 0 | 810 | 81.0 |
| 1986 | Rogelio Mitchell | 635 | 147 | 0 | 230 | 1,012 | 101.2 |
| 1987 | Peter Pedro | 815 | 0 | 0 | 0 | 815 | 90.6 |
| 1988 | Peter Pedro | 829 | 6 | 0 | 0 | 835 | 83.5 |
| 1989 | Steve McNeil | 243 | 52 | 33 | 292 | 620 | 77.5 |
| 1990 | Ben Alston | 147 | 23 | 0 | 825 | 995 | 99.5 |
| 1991 | Ben Alston | 564 | 0 | 0 | 508 | 1,072 | 107.2 |
| 1992 | Ben Alston | 628 | 24 | 0 | 270 | 922 | 115.2 |
| 1993 | Larry Marin | -5 | 542 | 268 | 249 | 1,054 | 117.1 |
| 1994 | Andy Shein | 21 | 976 | 285 | 159 | 1,441 | 144.1 |
| 1995 | Paul Hudson | 327 | 30 | 36 | 353 | 746 | 93.3 |
| 1996 | Dan Gmelin | 6 | 720 | 199 | 107 | 1,032 | 103.2 |
| 1997 | Dan Gmelin | 42 | 1,070 | | 225 | 1,705 | 142.1 |
| 1998 | Greg Garrett | 637 | 114 | 0 | 148 | 899 | 81.7 |
| 1999 | Chris Phillis | 23 | 635 | 204 | 40 | 902 | 100.2 |
| 2000 | Chris Phillis | 76 | 856 | 60 | 47 | 1,039 | 103.9 |
| 2001 | Brian Manigault | 946 | 47 | 0 | 0 | 993 | 99.3 |
| 2002 | Gary Jones | 1,509 | 163 | 0 | 277 | 1,949 | 162.4 |
| 2003 | Gary Jones | 1,524 | 64 | 0 | 102 | 1,690 | 153.6 |
| 2004 | Dustin Wilson | 696 | 20 | 11 | 351 | 1,078 | 98.0 |
| 2005 | Marcus Allen | 594 | 76 | 0 | 132 | 802 | 80.2 |
| 2006 | Marcus Allen | 667 | 59 | 0 | 49 | 777 | 70.5 |
| 2007 | David McCarty | 1,503 | 131 | 0 | 177 | 1,634 | 136.2 |
| 2008 | David McCarty | 1,852 | 356 | 0 | 0 | 2,208 | 184.0 |

1994

1995

1996

1997

Joe Savino

Joe Savino

Joe Savino

Joe Savino

333

326

314

352

59

17

194

375

1,742

1,402

1,494

2,377

1,801

1,419

1,688

2,752

| ΤΑϹΚ | LES | | | |
|------|-------------------|----|----------|-------|
| YEAR | Player | UT | AT | Total |
| 1973 | Don Mion | | | 131 |
| 1974 | Ken Schoen | | | 143 |
| 1975 | Bill Brown | | | 102 |
| 1976 | No Data | | | |
| 1977 | No Data | | | |
| 1978 | No Data | | | |
| 1979 | No Data | | | |
| 1980 | No Data | | | |
| 1981 | Ed Eastman | 34 | 97 | 131 |
| 1982 | Ed Eastman | 74 | 54 | 128 |
| 1983 | No Data | | | |
| 1984 | No Data | | | |
| 1985 | Scott Dmitrenko | 34 | 89 | 123 |
| 1986 | Frank Sarcone | 41 | 77 | 118 |
| 1987 | Frank Sarcone | 38 | 93 | 131 |
| 1988 | Joe Pirreca | 54 | 39 | 93 |
| 1989 | Dan Hershkowitz | 24 | 42 | 66 |
| 1990 | Mike Niebuhr | 35 | 45 | 80 |
| 1991 | Chris Locci | 32 | 62 | 94 |
| 1992 | Eric Coleman | 45 | 50 | 95 |
| 1993 | Gino Ciaschetti | 39 | 37 | 76 |
| 1994 | Chris Locci | 50 | 62 | 112 |
| 1995 | Anthony Vitti | 33 | 39 | 72 |
| 1996 | Ted Bearor | 32 | 62 | 94 |
| 1997 | Mike Grever | 76 | 46 | 122 |
| 1998 | Mike Grever | 46 | 83 | 129 |
| 1999 | Mike Grever | 51 | 37 | 88 |
| 2000 | Josh Bazan | 70 | 39 | 109 |
| 2001 | Josh Bazan | 63 | 40 | 103 |
| 2002 | Josh Bazan | 82 | 42 | 124 |
| 2003 | Victor Camacho | 52 | 42 | 94 |
| 2004 | Colin Disch | 59 | 72 | 131 |
| 2005 | Colin Disch | 37 | 75 | 112 |
| 2006 | Colin Disch | 47 | 56 | 103 |
| 2007 | Colin Disch | 32 | 38 56 | 70 |
| 2008 | Justin Brancaccio | 35 | 56 | 91 |
| | | | | |

All-Time Longest Plays

LONGEST RUN

| LONG | ESTRUN | |
|-------|--|------|
| Yards | Player, Opponent | Year |
| 99 | Sam Haliston vs. Norwich (TD) | 1977 |
| 94 | Orin Griffin vs. Brockport (TD) | 1975 |
| 91 | Dave Soldini vs. Norwich (TD) | 1984 |
| 83 | Orin Griffin vs. Brockport (TD) | 1975 |
| 83 | Ben Alston vs. St. Lawrence (TD) | 1992 |
| 81 | Jack Burger vs. Brockport (TD) | 1979 |
| 80 | Glenn Sowalskie vs. Hampden-Sydney (TD) | 1977 |
| 80 | Brian Manigault vs. Wagner (TD) | 2001 |
| 80 | Gary Jones vs. Wagner | 2003 |
| 78 | Rogelio Mitchell vs. Rensselaer (TD) | 1986 |
| 78 | Peter Pedro vs. Western Connecticut (TD) | 1989 |
| 77 | David McCarty vs. Jacksonville (TD) | 2008 |
| 76 | Otis Bellamy vs. Dayton | 1995 |
| 75 | Tom DeBlois vs. Brockport (TD) | 1974 |
| 74 | Rogelio Mitchell vs. Springfield (TD) | 1985 |
| 74 | Marcus Rotondi vs. Central Conn. State (TD) | 1998 |
| 73 | Rogelio Mitchell vs. Buffalo (TD) | 1984 |
| 73 | Ben Alston vs. Salisbury State (TD) | 1982 |
| 72 | Brian Manigault vs. Central Conn. State (TD) | 2000 |
| 71 | Glenn Sowalskie vs. Brockport | 1974 |
| 71 | Sam Haliston vs. Buffalo | 1979 |
| 70 | Orin Griffin vs. Curry (TD) | 1974 |
| 70 | Tom DeBlois vs. Plattsburgh (TD) | 1976 |
| 70 | Chuck Priore vs. Brockport (TD) | 1981 |
| 70 | Dustin Wilson vs. Stony Brook (TD) | 2000 |
| 70 | Jon George vs. Robert Morris (TD) | 2002 |
| LONG | EST PASS | |
| Yards | Player, Opponent | Year |

| Yards | Player, Opponent | Year |
|-------|--|------|
| 94 | James Miner-Eric Williams vs. So. Conn. St. (TD) | 1998 |



Dustin Wilson reached paydirt on a 70-yard touchdown run in 2000.

| 92 | Glenn Carlin-Pat Ryder vs. Fordham (TD) | 1987 |
|--------------------|---|------|
| 87 | Justin Gannon-Vinny Esposito vs. Monmouth (TD) | |
| 80 | Jay Ennis-Tom Roth vs. Norwich (TD) | 1982 |
| 80 | Greg Butryn-Joe Savino vs. So. Conn. State (TD) | 1997 |
| 79 | Joe Valerio-Jaan Laap vs. Western Connecticut | 1992 |
| 76 | Jonathan Garrick-M. Rotondi vs. St. John's (TD) | 2001 |
| 75 | John Donnelly-Bob Brien vs. Southern Conn. (TD) | 1983 |
| 75 | Bob Brien-Mike Milano vs. Alfred (TD) | 1983 |
| 75 | Michael Ettz-Eric Williams vs. So. Conn. State | 1998 |
| 74 | Ed Lemon-Martin Gordon vs. Cortland (TD) | 1990 |
| 74 | Chris Phillis-Ryan Roeder vs. Robert Morris (TD) | 2000 |
| 73 | Dan Gmelin-Joe Savino vs. Central Conn. (TD) | 1996 |
| 73 | Chris Phillis-Ryan Roeder vs. Robert Morris (TD) | 2000 |
| 72 | Steve Donnelly-Pat Ryder vs. Rensselaer (TD) | 1988 |
| 72 | Larry Marin-Martin Gordon vs. Norwich (TD) | 1990 |
| 72 | Larry Marin-Jaan Laap vs. Norwich (TD) | 1992 |
| 72 | D. McCarty-V. Esposito vs. Central Conn. (TD) | 2008 |
| 71 | Scott Lusher-Terry Walsh vs. Plattsburgh (TD) | 1977 |
| 70 | Andy Shein-Joe Savino vs. St. Lawrence (TD) | 1994 |
| 69 | Steve Checksfield-M. Oliva vs. Robert Morris (TD) | 1999 |
| 66 | Floyd Saunders-Pat Ryder vs. Ithaca (TD) | 1989 |
| 66 | Ed Lemon-Martin Gordon vs. Springfield (TD) | 1990 |
| 65 | Seth Thomas-Dan Gmelin vs. C.W. Post (TD) | 1997 |
| 65 | Greg Garrett-Eric Williams vs. Merrimack (TD) | 1998 |
| 64 | Chuck Priore-Tom Pratt vs. Buffalo (TD) | 1981 |
| 63 | Bruce Dey-Mike Fiorito vs. Springfield | 1980 |
| 63 | Chris Phillis-Eric Williams vs. Wagner (TD) | 1999 |
| 61 | D. McCarty-V. Esposito vs. Robert Morris (TD) | 2007 |
| 61 | Ed Richard-Joe Savino vs. St. Lawrence (TD) | 1994 |
| 60 | Joe Soares-Dom DeMatteo vs. Pace | 1990 |
| 60 | Andy Shein-Joe Savino vs. William Paterson (TD) | 1994 |
| 60 | Jason Miller-Anthony Sciarra vs. Wagner | 2003 |
| LONGEST FIELD GOAL | | |
| Yards | Player, Opponent | Year |

| Yards | Player, Opponent | Year |
|-------|--|------|
| 53 | Mike Malvin vs. St. Lawrence | 1991 |
| 49 | Herb Glass vs. Wagner | 2008 |
| 48 | Dario Arango vs. Buffalo | 1980 |
| 47 | Dave Lincoln vs. Hofstra | 1984 |
| 47 | Scott Reagan vs. Cortland | 1985 |
| 47 | Tony Chechile vs. Western Connecticut | 1989 |
| 47 | Herb Glass vs. New Hampshire | 2008 |
| 46 | Jason Fralicker vs. St. Francis, Pa. | 2006 |
| 45 | Al Martin vs. Hofstra | 1974 |
| 45 | Dario Arango vs. Ithaca | 1978 |
| 45 | Dave Lincoln vs. Ithaca | 1984 |
| 45 | Tony Chechile vs. Cortland | 1989 |
| 45 | Bryan Bagstad vs. Wagner | 2000 |
| 45 | Bryan Bagstad vs. Stony Brook | 2000 |
| 45 | Jason Fralicker vs. Colgate | 2007 |
| 44 | Jayson Skowronek vs. Western Connecticut | 1993 |
| | | |

| 73 | Don Bowen vs. Southern Connecticut State (TD) | 1979 |
|----------|--|--------------|
| 84 | Ray Gay vs. Plattsburgh (TD) | 1977 |
| Yards | Player, Opponent | Year |
| LONG | EST PUNT RETURN | |
| 74 | Barry Benjamin vs. Norwich | 1983 |
| 75 | Ryan MacLean vs. Wagner | 2000 |
| 75 | Jack Burger vs. Springfield | 1980 |
| 77 | Mike Wall vs. St. Francis, Pa. (TD) | 2006 |
| 80 | Ben Alston vs. Alfred | 1990 |
| 80 | Rogelio Mitchell vs. New Haven (TD) | 1986 |
| 82 | Kenny Williams vs. Central Conn. State | 2004 |
| 90 85 | Glenn Sowalskie vs. Plattsburgh (TD) | 1985 |
| 93 90 | Wayne Anderson vs. Springlieid (TD) Wayne Anderson vs. Plymouth State (TD) | 1985 |
| 94 93 | Wayne Anderson vs. Springfield (TD) | 1979 1985 |
| 95 94 | Rogelio Mitchell vs. Hofstra (TD) Jack Burger vs. Southern Conn. State (TD) | 1984 1979 |
| 97 05 | Steve McNeil vs. Buffalo (TD-reverse) | 1988 |
| Yards | Player, Opponent | Year |
| | EST KICKOFF RETURN | |
| | | |
| 58 | Marc Pallozzi vs. Sacred Heart | 2005 |
| 58 | Stan Zylinski vs. Central Connecticut State | 2003 |
| 59 59 | Stan Zylinski vs. Central Connecticut State | 2003 |
| 59 59 | Stan Zylinski vs. Wagner | 2002 2003 |
| 59 59 | Billy Pike vs. Sacred Heart Billy Pike vs. Montana | 2002 2002 |
| 59 50 | Michael Tecklenburg vs. Sacred Heart | 1999 |
| 59 50 | Tommy Starr vs. Union | 1997 |
| 60 | Chris Lynch vs. Robert Morris | 2006 |
| 60 | Marc Pallozzi vs. Sacred Heart | 2005 |
| 60 | Jeremy Klimow vs. Alfred | 1991 |
| 60 | Jeremy Klimow | 1990 |
| 61 | Chris Lynch vs. Monmouth | 2006 |
| 61 | Chris Lynch vs. Stony Brook | 2004 |
| 62 | Chris Lynch vs. Hofstra | 2007 |
| 62 | Marc Pallozzi vs. Wagner | 2005 |
| 62 | Stan Zylinski vs. Wagner | 2003 |
| 62 | Brian Cafalone vs. Southern Connecticut State | 1995 |
| 64 | Chris Lynch vs. Monmouth | 2007 |
| 64 | Chris Wall vs. Montana | 2007 |
| 65 | Chris Lynch vs. Stony Brook | 2001 |
| 65 | Stan Zylinski vs. St. John's | 2007 2001 |
| 68 66 | Chris Lynch vs. Duqueshe Chris Lynch vs. Colgate | 2008 2007 |
| 69 68 | Chris Lynch vs. Monmouth Chris Lynch vs. Duquesne | 2007 2008 |
| 70 69 | Chris Lynch vs. St. Francis, Pa. Chris Lynch vs. Monmouth | 2008 |
| 70 70 | Chris Lynch vs. Lehigh | 2006 |
| 70 70 | Billy Pike vs. Stony Brook | 2002 |
| 70 70 | Stan Zylinski vs. Canisius | 2001 |
| 70 | Stan Zylinski vs. St. John's | 2000 |
| 70 | Tommy Starr vs. St. Lawrence | 1996 |
| 73 | Billy Pike vs. St. Francis, Pa. | 2001 |
| 73 | Dave Hardy vs. Ithaca | 1981 |
| 75 | Chris Lynch vs. Jacksonville | 2008 |
| 75 | Chris Lynch vs. Wagner | 2008 |
| 80 | Mike Marrin vs. Hofstra | 1974 |
| Yards | Player, Opponent | Year |
| LONG | EST PUNT | |
| 40 | Jason Fralicker vs. Monmouth | 2007 |
| 40 | Jason Fralicker vs. Robert Morris | 2006 |
| 40 | Stan Zylinski vs. Stony Brook | 2002 |
| 40 | Bryan Bagstad vs. Rowan | 2000 |
| 40 | Scott Reagan vs. Cortland | 1985 |
| 41 | Jason Fralicker vs. Hofstra | 2007 |
| 41 | Jason Fralicker vs. Colgate | 2007 |
| 41 | Bryan Bagstad vs. Stony Brook | 2001 |
| 41 41 | Scott Reagan vs. Springfield Mike Malvin vs. Salisbury State | 1985 1991 |
| 43 | Jason Fralicker vs. Robert Morris | 2006 |
| 43 | Tony Chechile vs. Rensselaer | 1986 |
| 43 | Tony Chechile vs. Rensselaer | 1985 |
| 43 | Dave Lincoln vs. Norwich | 1984 |



OG Alex Argulewicz twice received FCS All-America recognition.

| 68 | Don Bowen vs. Southern Connecticut State (TD) | 1978 |
|----------|--|--------------|
| 65 | Dan Gmelin vs. King's, Pa. (TD) | 1996 |
| 63 | Dan Gmelin vs. Pace (TD) | 1997 |
| 62 | Larry Marin vs. Norwich | 1990 |
| 60 | Ray Gay vs. Brockport | 1977 |
| 60 | John Dunham vs. Buffalo (TD) | 1981 |
| 54 | Troy Rhett vs. Stonehill (TD) | 1998 |
| 54 | Chris Phillis vs. MassLowell | 1999 |
| 53 | Don Bowen vs. Brockport (TD) | 1980 |
| 53 | Larry Marin vs. Pace | 1990 |
| 53 | Daniel Bocanegra vs. St. Francis, Pa. | 2007 |
| 49 | Don Bowen vs. Plattsburgh (TD) | 1978 |
| 44 | John Dunham vs. Brockport | 1983 |
| 44 | Matt Crudo vs. Duquesne | 2002 |
| 42 | Brad Acker vs. Western Connecticut | 1987 |
| 41 | Andy Shein vs. Salisbury State (TD) | 1994 |
| 41 | Dan Gmelin vs. Union | 1996 |
| | EST INTERCEPTION RETURN | |
| Yards | Player, Opponent | Year |
| 90 | Chris Pizzo vs. Alfred (TD) | 1989 |
| 86 | Don Hyde vs. Southern Connecticut State (TD) | 1979 |
| 86 | Samson Brown vs. Montana (TD) | 2002 |
| 75 | Tim Campe vs. St. John's | 2000 |
| 72 | Ron Washington vs. New Haven (TD) | 1984 |
| 71 | Troy Rhett vs. Merrimack (TD) | 1997 |
| 67 | Wayne Anderson vs. Springfield (TD) | 1984 |
| 59 | Troy Rhett vs. Gannon (TD) | 1996 |
| 57 | Chris Kelly vs. Western Connecticut (TD) | 1993 |
| 56 | Daniel Avery vs. Wagner (TD) | 2008 |
| 55 | Brian Becker vs. St. Peter's (TD) | 2003 |
| 55 | Steve Sheehan vs. Cornell (TD) | 2006 |
| 52 | Wayne Anderson vs. Marist | 1984 |
| 52 | Leon Williams vs. Norwich (TD) | 1990 |
| 48 | Greg Green vs. Pace (TD) | 1997 |
| 47 | Mark Galuski vs. Union (TD) | 1983 |
| 47 | Travis Miller vs. Brockport | 1992 |
| 46 | Bill Allison vs. Plattsburgh (TD) | 1975 |
| 46 | Matt Brancato vs. Brockport (TD) | 1981 |
| 44 44 | Jon Carvin vs. St. Francis, Pa. (TD) Trevor DuPont vs. St. Francis, Pa. | 2003 2004 |
| 44 43 | Troy Rhett vs. Union (TD) | 2004 1997 |
| 43 43 | Troy Rhett vs. Stonehill | 1997 |
| 43 41 | Mike Grever vs. Wagner | 1998 |
| 41 | Brian Becker vs. Sacred Heart | 2005 |
| τu | Bran Booker vs. Gabred Healt | 2005 |

FOOTBALL Letterwinners

A

| A | |
|-------------------|---------------|
| Abramovich, Steve | |
| Acker, Brad | 1987-88-89 |
| Adams, Bill | 1973 |
| Adams, Dan | 1978-79 |
| Adams, Kevin | 1986-87-88-89 |
| Adams, Jon | 1995 |
| Adamson, John | 1974-75-76 |
| Agyeman, Osei | |
| Ahonen, Dave | 1973-74-75-76 |
| Alberici, Jason | |
| Alberici, John | 1986-87-89 |
| Aldrich, Brad | 1976-77-78 |
| Allen, Marcus | |
| Allison, Bill | 1974-75-76-77 |
| Alston, Ben | 1990-91-92 |
| Althardt, Eric | |
| Amar, Dan | |
| Amarante, Tony | |
| Amedore, Joseph | 1973 |
| Ameduri, Sam | |
| Anderson, Jacob | 2003-04-05-06 |
| Anderson, Kerry | 1991-92-93 |
| Anderson, Robert | 1997-98-99 |
| Anderson, Trevor | 2007-08 |
| Anderson, Wayne | 1983-84-85-86 |
| Angelillo, Marc | 2003-04-05 |
| Archer, Dan | |
| Argulewicz, Alex | |
| Arango, Dario | 1978-79-80 |
| Arcuri, Mike | 1978-79-80 |
| Arroyo, Artie | 1993-94-95 |
| Arzenis, Will | |
| Askew, Garrett | 2007-08 |
| Avery, Daniel | 2008 |
| Aufiero, Rich | 1976-77-78 |
| Austin, Jay | |
| Awofeso, Olubunmi | 2002-03-04-05 |

В

| Bagstad, Bryan | 1999-00-01 |
|----------------|------------|
| Bailey, Brian | 1997-98 |
| Bailey, Mike | |
| Baker, David | 1989 |
| Baker, Josh | 1999-00 |
| Baker, Loren | 1995-96-97 |
| Baldauf, Kevin | 1990-91-93 |
| Ball, Keith | 1995-96 |
| Ballard, Matt | 1988-89 |
| Banach, Tom | 2003-04 |



RB Ben Alston (1990-92)

| Banagan, Bill | |
|--------------------|---------------|
| Banks, Randy | 1987 |
| Baranska, David | 1994-95-96 |
| Baribault, Scott | 1973 |
| Barker, Scott | |
| Barksdale, Rashad | |
| | |
| Barnes, Dan | |
| Barra, Jason | |
| Barton, Nyamekye | |
| Bass, Matt | 1993-94-95 |
| Basla, Mike | 1973-74 |
| Bauza, Nelson | |
| Baxter, Bob | |
| Bayer, Ben | |
| | |
| Bazan, Josh | |
| Bazan, Nicholas | |
| Bearor, Ted | |
| Becker, Brian | |
| Beigel, Dan | 2004-05-06-07 |
| Bellamy, Otis | |
| Belony, Stan | |
| Benjamin, Barry | |
| Bennett, Brian | |
| | |
| Bennett, Gerry | |
| Benway, Jeff | |
| Berman, Gary | |
| Bernard, Joe | 2004 |
| Berndt, Steve | |
| Berquist, Jim | |
| Bertrand, Ross | |
| Bertuzzi, John | |
| | |
| Blais, Chris | |
| Blasinsky, Frank | |
| Bleasdale, Don | |
| Bocanegra, Daniel | |
| Bock, George | 1988-89 |
| Boissy, Bob. | |
| Bolduc, Mike | |
| Bolt, John | 2000-01-02-03 |
| Bonet, Carlos | |
| Boone, Will | 2002 02 04 05 |
| | |
| Bowen, Don | |
| Brancato, Matt | |
| Brennan, Pierce | 2004-05-06 |
| Baribault, Scott | 1973 |
| Brancaccio, Justin | 2006-07-08 |
| Brewington, Fred | |
| Brien, Bob | |
| Briggs, Bruce | |
| Bright, Chris | |
| | |
| Brodeur, George | |
| Brown, Bill | |
| Brown, Gerry | |
| Brown, Peter | |
| Brown, Samson | 1999-00-01-02 |
| Browne, Mike | |
| , | |




OLB Robert Anderson (1997-99)

| Brunelle, Fran | 1974-75 |
|-----------------|------------|
| Buchmeier, Mike | 1984-85 |
| Burger, Jack | 1978-79-80 |
| Burkart, Tom | 2003-04 |
| Burton, Andre | 1997 |
| Bush, Tim | |
| Butch, Garrett | 1992 |
| Butler, Paul | |
| Butryn, Greg | 1997-98 |
| Butts, Lou | 1996-97 |
| Byrnes, Luke | 1996-97 |

С

| C | |
|--------------------|---------------|
| Cafalone, Brian | |
| Caliandro, Matt | 1995-96-97-98 |
| Callahan, Bill | 1974 |
| Camacho, Victor | 2000-01-02-03 |
| Cameron, Harry | 1988 |
| Camp, Pat | |
| Campbell, Brian | |
| Campbell, Kurt | |
| Campbell, Joe | |
| Campe, Brian | |
| Campe, Tim | |
| Canfield, Jim, Jr | |
| Canfield, Jim, Sr | |
| Carden, Ryan | |
| Carello, Joe | |
| Carley, Kevin | |
| Carlin, Glenn | |
| Caroll, Kerry | 1984-85-86-87 |
| Carollo, Matt | |
| Carone, Jeff | |
| Caroprese, Keith | |
| Carpentiere, Frank | |
| Carrabus, Wayne | |
| Carraturo, Anthony | |
| Carvin, Jon | |
| Casale, Dave | |
| Cauchi, Manny | 1981-82 |
| Cavazza, Larry | 1982-83 |
| Cawley, John | |
| Cedor, Dimy | 1997-98 |
| Center, Joe | 1989-90 |
| Cerminaro, Mike | 1986-87-88-89 |
| Cerra, Tom | |
| Chase, Pat | |
| Chechile, Tony | 1986-87-88-89 |
| Checksfield, Steve | |
| Chernosky, Walt | 1989-90-91 |
| Chrobak, Ryan | 2003-04-05-06 |
| Churchwell, Bruce | 1976-77-78-79 |
| Ciaschetti, Gino | 1991-92-93 |
| Ciccarello, Jake | |
| Clair, Ryan | 1999-00-01 |
| Clark, George | |
| - | |



OT Jason Barra (1997-99)

| Clark, Pat | |
|-----------------|---------------|
| Clark, Tom | |
| Cleary, Tom | |
| Cohen, Bob | |
| Cohen, Dan | |
| Cohen, Matt | |
| Coleman, Andre | |
| Coleman, Eric | |
| Collins, Bruce | |
| Collins, Jim | |
| Coluccio, Frank | |
| Cooper, Kareem | |
| Copelli, Tom | |
| Corbitt, Dennis | |
| Cordell, Don | |
| Corey, Michael | |
| Corrado, Dan | |
| Coston, David | |
| Court, Bruce | |
| Courtney, Tom | |
| Cremona, Nick | 1992-93-94-95 |
| Cross, David | |
| Crudo, Matt | |
| Cruz, Ralph | |
| Cummings, Bruce | |
| Cuozzo, Tom | 2001-02-03-04 |
| Curran, Ty | |

D

| D'Anna, John | 1976-77-78 |
|------------------|---------------|
| DaProcida, Joe | |
| Dalton, Tom | 1980 |
| Dandles, Jelani | 1999-00 |
| Darling, Duane | |
| Dattero, Anthony | |
| Daughtry, Fred | 1994-95-97-98 |
| Davey, Topher | 2004 |
| Davis, Chris | 1990 |
| Davis, Jeff | |
| DeAraujo, Irani | 2004-05-06-07 |
| DeBellis, Scotty | 1998 |
| DeBlois, Tom | 1973-74-75-76 |
| DeLibero, Mike | 1987 |
| Degen, Bob | 1975-76 |
| Delaney, Eddie | |
| Delgado, Uli | |
| Del Monaco, Pat | 1997-98-99 |
| Delpozzo, Mike | 1986 |
| DeMatteo, Dom | 1990-91 |
| Demchak, Michael | |
| Demchak, Robert | |
| Denberg, Seth | 1983 |
| Denson, Bryant | 1990 |
| DePalma, Tom | |
| Dey, Bruce | 1978-79-80 |
| Dey, Steve | 1978-79-80-81 |



WR Glenn Carlin (1985-87)

| | 0007.00 |
|------------------|---------------|
| DiLella, Dan | |
| Diamond, Ryan | |
| Dieter, Tim | |
| Dignan, Jim | |
| Dillman, Brian | |
| Disch, Colin | 2004-05-06-07 |
| DiBari, John | 1980-81 |
| DiNoto, Greg | |
| DiTota, Joe | |
| Dmitrenko, Scott | |
| Dolan, John | |
| Donnelly, John | |
| Donnelly, Steve | |
| Dorcely, Raymond | |
| Dougherty, Kevin | |
| Downes, Ryan | |
| Doyle, Ross | 1991-92 |
| Ducharme, James | |
| Duclos, Tom | |
| Duff, Rich | |
| Duffy, Jim | |
| Duncan, Greg | |
| Dungey, Michael | |
| Dunham, John | |
| Dunlavey, Bob | |
| Duprey, Dave | |
| DuPont, Trevor | 2004-05-06-07 |
| Durant, John | |
| | |

Е

| Eagan, Jerry | |
|-----------------|---------------|
| Eastman, Ed | 1981-82-83 |
| Eidens, Brian | 1999-00-01-02 |
| Elliott, Kamar | 2002-03-04-05 |
| Emerson, Jeff | 1992-93-94-95 |
| Ennis, Jay | 1981-82 |
| Erle, Steve | 1993-94-95 |
| Esposito, Chris | 1984-85 |
| Esposito, Jim | 1979-80 |
| Esposito, Vinny | |
| Ettz, Michael | 1996-97-98-99 |

F

| • | |
|---------------------|---------------|
| Faddoul, Gus | 1976 |
| Fagan, Oji | 1996-97-98-99 |
| Fantell, David | 2003-04 |
| Faseun, Phil | |
| Faughnan, Matt | |
| Favacho, Matt | |
| Fenelon, Joe | |
| Fields, William | 1997-98-99 |
| Figueroa, Alex | |
| Fiorito, Mike | 1978-79-80 |
| Fischer, Michael | 1998 |
| Fitzpatrick, Andrew | |
| Fitzsimmons, Kevin | |



FB Jon George (2001-03)

| Flanagan, Mark | |
|------------------|---------------|
| Flint, Calvin | 1976-77-78 |
| Flood, Steve | 1994-95-96 |
| Fogarty, Tom | 1980-81-82-83 |
| Follis, Matt | |
| Ford, Mike | 1987-88-89 |
| Foster, Greg | |
| Fousek, Gary | |
| Fraguela, James | |
| Fralicker, Jason | |
| Frankl, Josh | |
| Franzen, Scott | |
| Freeman, Victor | |
| Frese, Fred | 2000-01-02-03 |
| Furnas, Josh | |
| Fuschetto, Vinny | |

G

| | 1007.00 |
|-------------------|---------------|
| Gacek, John | |
| Gagnon, Justin | |
| Gallo, Frank | |
| Gallo, Zach | |
| Gallucci, Gabe | |
| Galuski, Mark | |
| Gambino, Tony | 1987-88-89-90 |
| Gannon, Justin | |
| Gardner, Gabe | |
| Garrett, Dan | |
| Garrett, Greg | 1996-97-98-99 |
| Garrick, Jonathan | 1997-99-00-01 |
| Gatto, Ken | |
| Gay, Ray | 1974-75-76-77 |
| Genovesi, Tommy | 2005-06-07 |
| Gentile, Evan | |
| George, Jon | |
| Gerber, Brad | |
| Giacone, Jim | |
| Giknis, Charles | |
| Gill, Charles | 1998-99-00-01 |
| Giordano, Jamie | |
| Giroux, Michael | |
| Glass, Herb | |
| Gleit, Dennis | |
| Gmelin, Dan | 1994-95-96-97 |
| Gonzales, Victor | |
| Gonzales, Vince | |
| Gordon, Martin | |
| Green, Brian | 1999-00-01 |
| Green, Greg | 1997-98-99 |
| Grever, Mike | |
| Gribbin, Kevin | 2000-01-02-03 |
| Griffin, Orin | |
| Guddemi, Charlie | 1984-85-86-87 |
| Gudmundsen, Geir | |
| Guihan, Lawrence | 1973 |
| Gusmano, Bill | |
| | |



SE Dan Gmelin (1994-97)

н

| н | |
|------------------|---------------|
| Haag, Chris | 1986-88 |
| Haliston, Sam | |
| Hall, Brett | 2005 |
| Halloran, Jim | 1980 |
| Hammond, Mike | |
| Hardy, Dave | 1979-80-81-82 |
| Harper, Duane | 2008 |
| Harris, Mark | 1991 |
| Harrison, Pat | 1982 |
| Hart, Greg | 1985 |
| Haviland, Chuck | 1984 |
| Hawkins, Eric | |
| Haynor, Chris | 1984-85 |
| Haynor, Daryl | |
| Heimerle, Rich | 1975-76-77-78 |
| Helly, Charles | |
| Herfurth, J.T | |
| Herman, Rick | |
| Hershkowitz, Dan | 1988-89-90 |
| Higgins, Tom | |
| Hillman, John | 2001-02-03 |
| Hobbs, Jacob | |
| Hodack, Dan | |
| Hoke, Charles | 1977 |
| Holloway, Jim | 1973-74-75 |
| Holzer, Eric | |
| Hoss, Rob | 1993 |
| Hotaling, Chad | 1991-92-94-95 |
| Howard, Ryan | 2003 |
| Howarth, Joel | |
| Hudson, Paul | |
| Hussey, Kyle | |
| Hyde, Don | 1977-78-79 |
| | |

L

| lacobaccio, George | 1984-85-86 |
|--------------------|------------|
| Iller, Erik | |
| Imperato, Mike | 1990-91-92 |
| Indelicato, Sal | 1979 |
| Isernia, Jon | 1993-94-95 |

J

| Jacobs, Tom | 1981-82-83-84 |
|-----------------|---------------|
| Jamin, Matt | |
| Jatkola, Ross | |
| Jendras, Doug | |
| Jenks, Kelsey | |
| Johnson, Dana | 1990-91 |
| Johnson, Eugene | |
| Johnson, James | |
| Johnson, Omar | 2004-05-06-07 |
| Joiner, Art | 1974-75 |
| Jojo, Bob | 1980-81-82-83 |
| Jones, Davon | |
| Jones, Gary | |



FB Ben Kelcey (1997-2000)


| Jones, Larry | |
|------------------|------------|
| Jones, Regan | |
| Jones, Rick | |
| Jones, William | 1979 |
| Jordan, Earl | |
| Joseph, Dieuseul | |
| Juste, Jean | 2006-07-08 |

Κ

| IX | |
|-----------------------|---------------|
| Kachejian, Jeremy | |
| Kaczmarek, Anthony | |
| Kakely, John | 1983 |
| Karl, Matt | |
| Karlund, Erik | 1990 |
| Kehlenbeck, Brad | 1974-75-76-77 |
| Kelcey, Ben | |
| Kelly, Chris | 1991-92-93 |
| Kelly, Mike | |
| Kenneally, Chris | |
| Kianka, Jay | 1973 |
| Kimball, Aaron | 2002-03-04-05 |
| King, Sean | |
| Kinisky, Bruce | 1989-90-91 |
| Kinsey, Emerson | |
| Kirisits, Bob | |
| Klein, Kevin | |
| Klimow, Jeremy | |
| Korutz, Steve | |
| Kostick, Jared | |
| Kozack, Rich | |
| Koziarz, Kevin | |
| Kozlowski, Justin | |
| Krafchek, Christopher | |
| Krajacic, Nick | |
| Kreczko, Dave | |
| Krevtak, Tim | |
| Kruspe, Matthew | |
| Kryzak, Matt | |
| Kurtz, Lucas | |
| Kush, Ted | |
| | |

L Li

| L | |
|------------------|---------------|
| Laap, Jaan | 1990-91-92-93 |
| Labanowski, Kurt | 1988-89 |
| Lane, Bobby | |
| Lanese, George | 1992-93 |
| Larkin, Nick | |
| Laroche, Mike | 2000-01-02-03 |
| Lassard, Rich | 1989-90 |
| Lavelle, Mike | |
| Lawler, Ed | |
| Lawrence, John | 1976 |
| Leach, A'Rehema | 1995-96-97-98 |
| Leader, Frank | |
| Lee, Andy | |
| Lee, Jermaine | |
| | |



QB Mike Milano (1983-85)

| Lindsley, Brian |
|-------------------------------|
| Lewis, Shcree |
| Lincoln, Dave1984 |
| |
| Lincoln, Tom |
| |
| Lindsley, Brian1988-89 |
| |
| Locci, Chris1991-92-93-94 |
| Loch, Scott1982 |
| London, Peter1994-95-96-97 |
| Lore, Chris2006 |
| Louis, Levi1978-79-80 |
| Louks, Dana1986 |
| Lullen, John |
| Lusher, Scott |
| Lynch, Chris2004 & 2006-07-08 |

Μ

| IVI | |
|-------------------|---------------|
| MacAnn, Josh | |
| MacLean, Ryan | 1999-00-01-02 |
| Macchi, Rich | 1982-83 |
| Machado, Bill | 1980 |
| Madrak, Joe | |
| Magrane, Glenn | 1979-81 |
| Maisch, Wayne | 1979 |
| Malvin, Mike | |
| Manigault, Brian | |
| Manilenko, Gary | 1974-75-76-77 |
| Manipole, Lou | |
| Mansberger, James | |
| Marin, Larry | 1990-91-92-93 |
| Marlo, Pete | |
| Marrin, Mike | 1974-75-76-77 |
| Martin, Al | |
| Martin, Jason | 1999-00 |
| Marzano, Vince | |
| Massaroni, Dave | |
| Mathis, Dave | 1976-77-78 |
| Matroni, Andy | |
| Matyszczyk, Tony | 1975-76-77 |
| May, Cliff | |
| McCaffrey, Mike | |
| McCarty, David | |
| McCloskey, L.B | |
| McCullough, Pat | |
| McDonough, Harry | |
| McFarlane, Jay | |
| McGrath, Pete | |
| McGuinness, Matt | |
| McGuire, Mike | |
| | |



QB Michael Oliva (1996-99)

| McLaughlin, Seamus | 2005-06 |
|--------------------|---------------|
| McLean, Doug | |
| McNamara, Dan | |
| McNeil, Steve | |
| McTiernan, Sonny | |
| Melvin, Dana | |
| Mezzoprete, Dan | |
| Michaels, Scott | |
| Miesegaes, Brian | |
| Milano, Mike | |
| Miles, Marcus | |
| Miller, Jason | |
| Miller, Mark | |
| Miller, Travis | |
| Miner, James | |
| Mion, Don | |
| Mirabella, Mike | 1975-76-77-78 |
| Mitchell, Chaz | 2008 |
| Mitchell, Rogelio | |
| Modica, Rob | |
| Monroe, Mike | 1975 |
| Montanaro, Chris | 1986 |
| Monteleone, Mike | |
| Moran, James | 1991 |
| Morfea, Joe | |
| Moriarty, Mike | 1984-85-86 |
| Morris, Dan | |
| Moschella, Mike | |
| Moskov, Dave | |
| Moskov, John | 1994-95-96 |
| Moskov, Matt | |
| Moulton, John | 1986-87 |
| Moushey, Wil | |
| Murphy, Bo | |
| Murphy, Denis | |
| Murphy, Pat | |
| Muscatello, Frank | |
| Myers, Tim | |
| Myers, Vince | 1986 |
| | |

Ν


| Nagrane, Glenn | 1980 |
|------------------|---------------|
| Naples, Ralph | 1974 |
| Nearing, Rob | |
| Nelson, Josh | |
| Neugebauer, Eric | 2003-04-05-06 |
| Newton, Eric | |
| Ngbokoli, Max | 1990-91-92-93 |
| Nguti, Raphael | 2005-06-07-08 |
| Nicomini, Dave | |
| Niebuhr, Mike | |
| Nitschke, Jim | |
| Norris, John | |
| Nova, Erasto | |
| Nozzi, Anthony | |
| Nutter, Brian | |

0

| O'Bryan, Howard | 1976 |
|------------------|---------------|
| O'Connell, Kevin | 1976 |
| O'Connor, Paul | |
| O'Keefe, Kyle | |
| O'Neil, Pat | 1975 |
| Oliva, Michael | 1996-97-98-99 |
| Ornstein, Dan | |
| Oyewo, Abraham | 2001-02 |
| | |

Ρ

| - Paeglow, Bob | 1973-74-75 |
|-------------------|---------------|
| Pagan, Chris | |
| Pagano, Dom | |
| Pagano, Sam | 2004-05-06-07 |
| Paladino, Frank | 1991 |
| Paliseno, Joe | |
| Pallozzi, Marc | |
| Pandolf, Tom | |
| Pardi, Luke | |
| Parks, David | |
| Paulo, Ken | |
| | |
| Pawliczak, Jay | |
| Pawluk, Mitch | |
| Pearson, Larry | |
| Pechenko, Eric | |
| Pedley, Alan | |
| Pedro, Peter | |
| Peifer, Keith | |
| Peoples, Mike | |
| Pepper, Tim | |
| Peretore, Mark | |
| Perry, Marvin | |
| Petersen, Justin | |
| Philbrook, Roy | |
| Phillis, Chris | |
| Pierce, Terry | |
| Piersimoni, Mark | |
| Pike, Billy | |
| Pinkston, Lynn | 1976 |
| Pinto, Tom | 1980-81 |
| Pirreca, Joe | |
| Pizzo, Chris | |
| Pnini, Mark | 1995-96-97-98 |
| Pol, Ed | |
| Pollard, Jim | |
| Poore, Jason | |
| Pratt, Tom | |
| Prince, Cliff | |
| Priore, Chuck | |
| Priore, Ray | |
| Pryor, Alfred | |
| Punzone, Rick | |
| Putelo, Ron | |
| | |



DT David Parks (2000-03)



FB Peter Pedro (1986-89)

Q Qui Qui

| Quinn, | Frank | 1981-82 |
|--------|--------|---------|
| Quinn, | Tyrone | |

R

| R | |
|-----------------------------------|---------------|
| Ragule, Ed | 1978-79-80-81 |
| Rajczak, Joe | |
| Rankins, Tim | 1989-91 |
| Ratner, Brett | |
| Reader, Jay | |
| Reagan, Scott | 1983-84-85 |
| Redmond, John | |
| Regev, Deron | 1995-96-97-98 |
| Revano, Caesar | |
| Rhett, Troy | |
| Richard, Ed | |
| Richards, Kevin | 2006-07-08 |
| Richards, Mark | |
| Richardson, John | |
| Rieger, Mike | 1984-85-86-87 |
| Riley, Monte | |
| Rinaldo, Joe | |
| Rissland, Chad | 2003-04 |
| Riullano, Derek | |
| Robertson, Chris Robinson, Ted | 1993-94-95 |
| Robinson, Ted | 1973-74 |
| Robison, William | |
| Rodriguez, Rich | |
| Rodulfo, Damien | 1996-97-98 |
| Roeder, Ryan | 1999-00-01-02 |
| Rollins, Laverne | |
| Roncone, Dom | 1973-74-75-76 |
| Rosello, Chris | |
| Roth, Tom | 1981-82 |
| Rotondi, Marcus | 1998-99-00-01 |
| Roulier, Pierre | |
| Rowan, Jeff | 1994 |
| Ruggles, Bill | 1975-76-77 |
| Rule, Mike | 1984-85-86 |
| Russell, Jeff | 1984-85-86 |
| Russell, John | 1974-75-76 |
| Russo, Joe | 1986-87-88 |
| Ryder, Pat | 1986-87-88-89 |
| | |


S

| Salisbury, Mike | |
|-----------------|---------------|
| Samora, Joe | |
| Sanders, Rodney | 1996 |
| Sands, Justin | 2002-03-04-05 |
| Sanford, Owen | |
| Saravis, Phil | |
| Sarcone, Frank | 1984-85-86-87 |
| Sargeant, Todd | |
| Saunders, Floyd | 1989-90-92 |
| Savino, Joe | 1994-95-96-97 |
| Sawchuk, John | 1983-84 |



QB Pat Ryder (1986-89)

| | 0004.05 |
|----------------------|------------------|
| St. Fleur, Mike | |
| St. Nicholas, Adam | |
| Scarpinato, Tom | |
| Schaller, John | |
| Schoen, Ken | 1973-74-75 |
| Schultz, Nik | |
| Sciarra, Anthony | |
| Scott, Aaron | |
| Scully, Mike | |
| Scurry, Skip | |
| Sealy, Craig | |
| Seidenstein, Rich | |
| Sellers, Ed | |
| , | |
| Setlow, Ross | |
| Shairs, Pat | |
| Shattuck, John | 1981 |
| Shaw, Brandon | |
| Sheehan, Mark | |
| Shein, Andy | 1991-92-93-94 |
| Sheuchenko, Bob | 1973-74-75-76 |
| Shields, Joe | |
| Shields, Tom | |
| Shoen, Steve | |
| Sibblies, Winston | |
| Siederman, Jim | |
| Sigler, Greg | 1000 00 01 02 |
| Signer, Greg | |
| | |
| Simpson, Chris | |
| Simpson, Dackri | |
| Singletary, Eric | |
| Singleton, Darryl | 1985-86 |
| Skelton, Jeff | |
| Skowronek, Jayson | |
| Slugh, Mark | 1982 |
| Smith, George | 1977 |
| Smith, Jason | |
| Smith, Steve | |
| Smith, Tom | |
| Soares, Joseph | |
| Soldini, Dave | 1081-82-83-84-85 |
| Sowalskie, Glenn | 1072 74 76 77 |
| | |
| Sparano, Andy | |
| Sparano, Tony | |
| Sprauve, Jean-Pierre | |
| Starr, Tommy | |
| Starzyk, Stephen | |
| Stellato, Chris | |
| Stern, Steven | 2004-05 |
| Stevens, Andrew | |
| Story, Apollo | |
| Strachan, Rich | |
| Stracher, Kurt | |
| Sullivan, Dave | |
| Sutkin, Steve | |
| Sutter, Mark | |
| | |
| Sweet, Brian | |
| Swicicki, Tom | 2000-01-02-03 |



LB Frank Sarcone (1984-87)


| т | |
|----------------------|---------------|
| Talarico, Steve | |
| Tallarico, Rich | 1993-94-95 |
| Tarnowski, Zach | |
| Tecklenburg, Michael | |
| Teetz, Bill | |
| Telford, Trevon | |
| Thomas, Howard | 1984 |
| Thomas, Sean | |
| Thomas, Seth | 1994-95-96-97 |
| Thompson, John | |
| Thompson, Marty | |
| Thorne, Bob | 1994-95-96 |
| Tirella, Mike | 1976 |
| Todd, Alan | |
| Tolan, Kevin | 2003-04-05 |
| Tomaszewski, Ike | |
| Tougas, Justin | 2007 |
| Tracy, Mike | |
| Tracy, Pete | |
| Tranholm, Ed | |
| Treankler, Craig | |
| Trezza, Mark | |
| Tumbry, Ryan | |
| Turner, Will | |
| Turrin, Scott | 1991-92-94 |

U

| Ullrich, Jeff | |
|------------------|--|
| Unverzagt, Eddie | |
| Usher, Jason | |

v

| Valachovic, Tony | 1993-94 |
|------------------------|---------------|
| Valentino, Jim | 1982-83-84 |
| Valerio, Joe | |
| Valestin, Harold | 1995-96-97 |
| Valverde, Hans | 2000-01 |
| Van Jura, Billy | 1997-98-99 |
| Van Zelfden, Chris | 2007 |
| Vazquez, Ray | |
| Veruto, John | 1976-77-78-79 |
| Vidal, Rohann | 2001-02-03-04 |
| Vido, Rudy | 1973-74 |
| Villanova, Frank | 1973-74-75 |
| Vitti, Anthony | |
| Vives, Andres | 2004-05 |
| Vizethann, Jeff | 1985-86-87 |
| Voliton, Mike | 1976 |
| Volpe, Jon | 2004-05-06-07 |
| von Berlepsch, Henning | |
| Votraw, Tim | 1979-80 |



OG/C Brandon Shaw (2001-04)

w

| vv | |
|-------------------|---------------|
| Wagner, David | |
| Wagner, Kevin | 2005 |
| Walker, Wayman | 2001 |
| Wall, Mike | 2004-05-06-07 |
| Wallace, Tony | 1983 |
| Walsh, Terry | |
| Wangler, Todd | |
| Wargo, Marc | |
| Warheit, David | |
| Waring, Damin | |
| Warner, John | 1997 |
| Washington, Ron | 1982-83-84-86 |
| Watson, James | |
| Watson, Jay | 1994 |
| Watson, Kyle | |
| Weaver, Luke | |
| Weese, Don | |
| Weldon, Tim | |
| Wentzell, Jeff | 2004-05-06-07 |
| West, Dave | |
| West, Shawn | |
| Whaelan, Ken | |
| White, Rob | 1991-92-93 |
| Whitely, Don | |
| Wild, Alex | |
| Wierzbicki, Gerry | |
| Wilgosz, Chris | |
| Wilhelm, Denny | |
| Wilk, Chris | |
| Will, Arnie | |
| Williams, Eddie | 1993-94-95 |
| Williams, Eric | 1996-97-98-99 |
| Williams, George | 2007-08 |
| Williams, Kenny | |
| Williams, Lamar | |
| Williams, Leon | |
| Wilson, Dustin | 2000-01-03-04 |
| Wilson, Teroy | |
| Winget, Dane | |
| Wittneben, Eric | |
| Wood, Rob | |
| Woods, Mike | |
| Wooten, Devin | 2006-07-08 |
| | |

| Y | |
|-----------------|---------|
| Yates, Nigel | |
| Yehudah, Miciah | |
| Yelich, Mike | 1981-82 |

z

| - | |
|-----------------|---------------|
| Zampino, Steve | |
| Zardezed, Frank | |
| Ziemann, Bill | |
| Zoller, Mark | |
| Zuniga, Zeth | |
| Zylinski, Stan | 2000-01-02-03 |
| | |



| | OOTBALL ear-By-Year | |
|--|---|---|
| FRANCIS 1922-24 | BOGGS SNAVELY 1-12-3 (Club) | |
| T Ro L Re T Alu | 3-2 ion (freshmen) chester Optometry nsselaer (freshmen) mni Stephens | 6-16 0-0 0-39 0-0 0-21 |
| Record: 1-5 L St. L Wo L Wil W U.S L Un | Lawrence vrcester liams (freshmen) S.S. Destroyer Breck ion (freshmen) nsselaer (freshmen) | 0-81 0-39 0-34 12-0 0-27 0-7 |
| L Co T Re L Un | -1 ircester lgate (freshmen) nsselaer (freshmen) ion (freshmen) ringfield | 0-7 0-33 6-6 0-34 0-31 |
| BOB FOR 1970-72 1973-2008 | D 12-9-1 (Club) 225-143-0 (Varsity) | |
| 1970 (Club) Record: 2-4 10/10 W 10/17 W 10/24 L 10/31 L 11/7 L 11/14 L | R.I.T. Siena at Towson State at Marist at Plattsburgh Hudson Valley C.C. | 30-21 25-24 14-69 6-45 0-28 8-61 |
| 1971 (Club) Record: 4-4 9/25 W 10/2 L 10/9 W 10/16 L 10/30 W 11/6 L 11/3 L 11/20 W | Utica at R.I.T. Niagara at Adelphi at Siena Plattsburgh at Hudson Valley C.C. Pace | 35-6 21-41 35-20 8-28 31-20 6-7 0-3 28-0 |
| 1972 (Club) Record: 6-1 9/23 W 9/30 W 10/7 W 10/14 W 10/21 T 10/28 W 11/4 W 11/11 L | -1 at Stony Brook R.I.T. at Niagara Hudson Valley CC Brockport (HC) at Pace Siena at Plattsburgh | 14-0 28-7 43-0 16-14 13-13 26-0 36-21 7-14 |




| | | SION III arsity Season) | |
|-----------------|----------|----------------------------|-----------------------|
| • | | arsity Season) | |
| Record: | 7-2 W | Otomic Drask | <u> </u> |
| 9/22 | | Stony Brook | 69-6 |
| 9/29 | L | at Nichols | 7-14 |
| 10/6 | W | Niagara | 75-9 |
| 10/13 | W | at Siena | 71-8 |
| 10/20 | w | Curry (HC) | 28-20 |
| 10/27 | L | at Brockport | 14-17 |
| 11/3 | W | at R.I.T. | 19-0 |
| 11/10 | W | Plattsburgh | 32-0 |
| 11/17 | W | at Rensselaer | 28-3 |
| 1974 Record: | 9-0 | | |
| 9/21 | W | at Hofstra | 33-7 |
| 9/28 | Ŵ | Alfred | 7-6 |
| 10/5 | ŵ | R.I.T. (HC) | 49-7 |
| 10/11 | Ŵ | at Mass. Maritime | 75-6 |
| 10/19 | ŵ | Nichols | 32-8 |
| 10/26 | Ŵ | Brockport | 35-14 |
| 11/2 | Ŵ | at Curry | 50-23 |
| 11/2 | Ŵ | at Plattsburgh | 49-8 |
| 11/16 | Ŵ | Rensselaer | 4 <u>9</u> -0 37-7 |
| 1975 | | | |
| Record: | 7-2 | | |
| 9/13 | W | at Alfred | 19-13 |
| 9/20 | L | Ithaca | 0-33 |
| 9/27 | W | Brockport (HC) | 45-9 |
| 10/4 | W | at R.I.T. | 24-0 |
| 10/18 | W | at So. Connecticut | 19-17 |
| 10/25 | W | Norwich | 19-12 |
| 11/1 | L | Albright | 8-28 |
| 11/8 | W | Plattsburgh | 66-12 |
| 11/15 | W | at Springfield | 43-22 |
| 1976 | | | |
| Record: | | | |
| 9/11 | L | So. Connecticut | 0-10 |
| 9/18 | L | at Ithaca | 0-24 |
| 9/25 | W | at Brockport | 37-3 |
| 10/2 | W | R.I.T. | 17-7 |
| 10/16 | w | Cortland (HC) | 25-14 |
| 10/23 | L | at Norwich | 20-24 |
| 10/30 | L | at Albright | 7-28 |
| 11/6 | w | at Plattsburgh | 27-0 |
| 11/13 | L | Springfield | 0-24 |
| 1977 (N | | | |
| Record: | | | |
| 9/10 | L | St. Lawrence | 7-30 |
| 9/17 | W | at So. Connecticut | 18-3 |
| 9/24 | W | Brockport | 40-14 |
| 10/1 | W | at R.I.T. | 13-3 |
| 10/15 | W | at Cortland | 18-15 |
| 10/22 | W | Norwich (HC) | 21-7 |
| 10/29 | W | at Maine | 42-39 |
| 11/5 | W | Plattsburgh | 47-19 |
| 11/12 | W | at Springfield | 10-7 |
| 11/19 | W | at Hampden-Sydney* | 51-45 |
| 11/26 | _L | at Widener* | 15-33 |
| *NCAA Divi | sion III | Playoffs | |

Francis Boggs Snavely coached Albany's first intercollegiate football game on October 14, 1922, when he led a 17-player club team against Union. The first attempt to place an Albany football team on the field came in 1917, but the entire season was cancelled due to a polio outbreak.

| 7-3 | | |
|--------|---|---|
| L | at U.S. Mer. Marine | 8-14 |
| W | So. Connecticut+ | 28-12 |
| w | at Brockport | 42-28 |
| | | 37-28 |
| | () | 8-15 |
| | | 19-14 |
| | | 41-31 |
| | | |
| | | 9-6 |
| | • | 32-7 |
| _ | | 27-34 |
| | | |
| 6-3 | | |
| | at Hobart | 10-0 |
| | | 20-0 |
| | | 38-6 |
| | | 40-12 |
| | | |
| | | 56-0 |
| | | 28-25 |
| | | 6-46 |
| - | | 28-35 |
| L | at Springfield | 0-31 |
| | | |
| oruna | | |
| 5-5 | | |
| | Ithooo | 01 40 |
| | | 21-40 |
| _ | | 2-6 |
| | • | 42-13 |
| | | 17-14 |
| | | 27-24 |
| | | 41-7 |
| L | | 0-13 |
| L | at Alfred | 6-24 |
| W | at Central Florida | 28-27 |
| L | Springfield | 17-28 |
| | | |
| 7-3 | | |
| W | at Ithaca | 17-7 |
| W | at So. Connecticut | 13-12 |
| | | 36-7 |
| | | 7-10 |
| Ŵ | Buffalo | 32-0 |
| L | at Cortland | 14-20 |
| | ai Uulianu | 14-20 |
| | Norwich (UO) | |
| W | Norwich (HC) | |
| W L | Alfred | 7-0 0-16 |
| W | · · / | |
| | W W W W W W G-3 W W W Baddium 5-5 L W W W Stadium 5-55 L W W W V L L T Stadium T Fordha T Stadium T W W L W W W L W W W L T Stadium T | L at U.S. Mer. Marine W So. Connecticut+ W at Brockport W Towson State (HC) L at Buffalo W at Norwich W at Cortland W Ithaca W at Plattsburgh L Springfield Stadium 6-3 W at Hobart W at So. Connecticut W Brockport+ W Buffalo (HC) W Brockport+ W Buffalo (HC) W Brockport L at Ithaca L Fordham^ L at Springfield Stadium Fordham - used ineligible player 5-5 L Ithaca L So. Connecticut W at Bockport W at Brockport W at Buffalo W Cortland (HC) L at Alfred W at Central Florida L Springfield T-3 W at Ithaca W at So. Connecticut W at So. Connecticut W at Sortand (HC) L at Alfred W at Central Florida L Springfield |



QB Eric Williams was a captain on UAIbany's first Division I-AA team in 1999.



DE Matt Caliandro played on the 1997 and 1998 EFC championship teams.

1982 Decord: 6-3

| l | Record: | 6-3 | | |
|---|---------|--------|--------------------|-------|
| | 9/11 | W | Ithaca | 30-7 |
| | 9/25 | W | at Brockport | 30-0 |
| | 10/2 | W | Union | 17-7 |
| | 10/9 | L | So. Connecticut | 13-16 |
| | 10/16 | Ŵ | Cortland (HC) | 27-20 |
| | 10/10 | L | at Norwich | 7-21 |
| | | Ŵ | | |
| | 10/30 | | at Alfred | 10-7 |
| | 11/6 | L W | Buffalo | 14-42 |
| | 11/13 | VV | Marist | 48-0 |
| | 1983 | | | |
| | Record: | 3-7 | | |
| | 9/10 | L | at Ithaca | 0-23 |
| | 9/16 | L | at Hofstra | 3-20 |
| | 9/24 | W | Brockport | 28-0 |
| | 10/1 | L | at Union | 7-24 |
| | 10/8 | w | at So. Connecticut | 22-12 |
| | 10/15 | Ĺ | at Cortland | 7-14 |
| | 10/22 | Ē | Norwich (HC) | 27-31 |
| | 10/29 | Ē | Alfred | 21-22 |
| | 11/5 | Ĺ | at Buffalo | 13-15 |
| | 11/12 | Ŵ | at Marist | 48-7 |
| | 11/12 | ** | at Manst | 40-7 |
| | 1984 | | | |
| | Record: | 5-5 | | |
| | 9/8 | W | Ithaca | 10-6 |
| | 9/15 | L | at New Haven | 7-24 |
| | 9/22 | W | at Brockport | 33-6 |
| | 9/28 | L | at Springfield | 13-27 |
| | 10/6 | L | So. Connecticut | 0-39 |
| | 10/13 | W | Cortland (HC) | 28-0 |
| | 10/20 | L | at Norwich | 17-27 |
| | 10/27 | L | at Hofstra | 32-35 |
| | 11/3 | W | Buffalo | 33-10 |
| | 11/10 | W | Marist | 43-0 |
| | 1985 (E | CAC | North Champions) | |
| | Record: | | . , | |
| | 9/14 | L | at Ithaca | 10-15 |
| | 9/21 | W | Rensselaer# | 40-7 |
| | 9/29 | W | Brockport# | 50-9 |
| | 10/5 | W | Springfield | 33-15 |
| | 10/12 | Ŵ | at So. Connecticut | 20-16 |
| | 10/19 | L | at Cortland | 16-21 |
| | 10/26 | w | Norwich (HC) | 20-0 |
| | 11/2 | Ŵ | Hofstra | 35-27 |
| | 11/9 | w | at Buffalo | 20-0 |
| | 11/16 | Ŵ | at Wagner | 15-0 |
| | 11/23 | Ŵ | at Plymouth State+ | 33-21 |
| ļ | | •• | a | 00 21 |

| #Heritage P +ECAC Div | | North Championship | |
|--|--|---|---|
| 1986 Record: 9/13 9/20 9/27 10/3 10/11 10/18 10/25 11/1 11/8 11/15 | 4-6 L W L L W L L L | Ithaca Rensselaer at Brockport at Springfield So. Connecticut Cortland (HC) at Norwich at Hofstra Buffalo New Haven | 7-28 54-20 34-7 0-6 2-28 45-24 29-8 14-30 10-11 28-45 |
| 1987 Record: 9/12 9/19 9/26 10/3 10/10 10/16 10/24 10/30 11/7 11/14 | 5-5 W W L W W L L L W L | at Ithaca at W. Connecticut Brockport at Rensselaer Fordham at Cortland Norwich (HC) Hofstra at Buffalo St. Lawrence | 15-14 13-12 7-13 30-17 20-14 35-37 16-24 13-24 22-21 21-24 |
| 1988 Record: 9/10 9/17 9/24 10/1 10/8 10/15 10/22 10/29 11/5 11/12 | 5-5 L W W L L W L W L | Ithaca W. Connecticut Rensselaer Union at Fordham Cortland (HC) at Norwich at Hofstra Buffalo at St. Lawrence | 3-17 15-14 20-16 28-12 29-43 14-31 35-19 22-31 28-20 29-41 |
| 1989 Record: 9/9 9/16 9/23 9/30 10/7 10/14 10/21 10/28 11/11 | 5-4 L W L W L W L W | at Ithaca at Alfred Springfield at Union W. Connecticut at Cortland Norwich Hofstra (HC) St. Lawrence | 7-17 35-31 28-14 22-36 34-10 6-24 27-19 21-25 34-32 |
| 1990 Record: 9/8 9/15 9/22 9/29 10/6 10/13 10/20 10/27 11/3 11/10 | 3-7 L U L L U W L W | Ithaca Alfred at Springfield Union W. Connecticut Cortland (HC) at Norwich at Hofstra Pace at St. Lawrence | 6-16 24-8 24-51 0-10 0-13 19-50 49-21 7-65 47-3 12-17 |
| 1991 Record: 9/7 9/14 9/21 9/28 10/12 10/19 10/26 | 5-5 L L L W L W | Springfield at Alfred at Ithaca at Union W. Connecticut at Cortland Norwich (HC) | 3-21 14-17 7-38 7-47 45-3 21-34 21-14 |

| | 11/2 11/9 11/16 | W W W | at Salisbury State Wagner St. Lawrence | | 20-1 29-1 39-1 | 9 |
|---|--|---|--|---|--|---|
| 7-28 54-20 34-7 0-6 2-28 45-24 29-8 14-30 10-11 28-45 | 1992 Record: 9/12 9/18 9/26 10/3 10/10 10/17 10/24 10/31 11/7 11/14 | 6-4 L W W L W U L | Ithaca at Springfield at Brockport Alfred Union Cortland (HC) at Norwich Salisbury State at W. Connecticut at St. Lawrence | | 7-5 14-2 41-3 49-2 23-1 0-3 35-3 48- 50- 19-2 | 8 3 1 7 5 2 7 0 |
| 15-14 13-12 7-13 30-17 20-14 35-37 16-24 13-24 22-21 21-24 | 1993 Record: 9/11 9/18 9/25 10/2 10/9 10/16 10/23 10/30 11/6 11/13 | 6-4 L W L W W W L | at Ithaca St. Lawrence Brockport at Alfred at Union at Cortland Norwich (HC) at Salisbury State W. Connecticut William Paterson | | 7-4 32- 10-1 17-1 14-2 20-1 19-1 7- 50- 6-2 | 9 3 6 1 3 6 6 6 |
| 3-17 15-14 20-16 28-12 29-43 14-31 35-19 22-31 28-20 29-41 | 1994 Record: 9/10 9/17 9/24 10/1 10/8 10/15 10/22 10/29 11/5 11/11 | 4-6 L U L L W U W | Ithaca at St. Lawrence at Brockport Alfred Union Cortland (HC) at Norwich Salisbury State Springfield at William Paterson | | 11-2 39-1 13-2 19-2 29-3 45-2 44-2 13-2 41-2 | 2501000 |
| 7-17 35-31 | The | UA | Ibany Record | | | |
| 28-14 22-36 34-10 6-24 27-19 21-25 34-32 6-16 24-8 | Clui NC/ NC/ Hon Awa Neu Play | o Re AA D AA D AA D AA D ne | cord 13 Div. I FCS 67 Div. II 31 Div. III 127 112 108 Site 5 6 | L 143 21 43 12 88 61 81 1 2 1 | T 0 4 0 0 0 0 0 0 0 0 0 0 0 | |
| 24-51 0-10 0-13 19-50 49-21 7-65 47-3 12-17 3-21 | | | | | | A COLORED OF THE OWNER OWNER OF THE OWNER OWNER OWNER |
| 3-21 14-17 | Carilla Carilla | 1 | | | | |

TB Brian Manigault rushed for 2,251 career yards at the Division II and I-AA levels.

www.ualbanysports.com

NCAA DIVISION II

1995

| Record: | 3-7 | | |
|---------------|-------|--------------------------|-------|
| 9/2 | L | at Dayton | 14-40 |
| 9/9 | W | at Central Connecticut^ | 17-10 |
| 9/16 | L | at C.W. Post | 21-27 |
| 9/23 | L | Rensselaer | 7-41 |
| 10/7 | L | at Union | 6-20 |
| 10/14 | L | So. Connecticut State | 14-35 |
| 10/28 | W | Pace (HC)^ | 38-20 |
| 11/3 | L | at New Jersey | 30-43 |
| 11/11 | W | King's, Pa.^ | 50-0 |
| 11/18 | L | Stony Brook | 21-40 |
| ^Forfeit by A | lbany | - used ineligible player | |


1996

| Record: | 7-3 | | |
|---------|-----|---------------------|-------|
| 9/7 | W | Central Connecticut | 21-16 |
| 9/14 | W | Mercyhurst | 20-10 |
| 9/21 | W | at St. Lawrence | 14-8 |
| 9/28 | W | at Rensselaer | 17-7 |
| 10/12 | L | Union (HC) | 6-23 |
| 10/19 | W | at Stony Brook | 19-12 |
| 10/26 | W | Gannon | 40-29 |
| 11/2 | L | at Pace | 5-17 |
| 11/9 | L | New Jersey | 18-38 |
| 11/16 | W | at King's, Pa. | 49-21 |


1997

Record: 11-1 (EFC 8-0) EFC Champions

| ELC OI | ampi | 0115 | |
|---------|-------|----------------------------|-------|
| 9/6 | L | at Central Connecticut | 26-33 |
| 9/13 | W | Sacred Heart* | 42-0 |
| 9/20 | W | St. Lawrence | 49-0 |
| 9/27 | W | at C.W. Post* | 44-7 |
| 10/4 | W | Merrimack* | 42-3 |
| 10/11 | W | at Pace* | 48-14 |
| 10/18 | W | Stony Brook* (HC) | 30-23 |
| 10/25 | W | at MassLowell* | 22-6 |
| 11/1 | W | at Stonehill* | 42-26 |
| 11/8 | W | at Union | 54-0 |
| 11/15 | W | So. Connecticut* | 42-40 |
| 11/22 | W | at American Int'l+ | 27-20 |
| | | all Conference Opponent | |
| +EFC Ch | ampio | nship (Springfield, Mass.) | |



LB Josh Bazan (1999-2002) was a threetime Football Gazette All-American.



Ryan Roeder was the starting quarterback on the 2002 Northeast Conference and ECAC championship team.

| 1998 | | | | | | |
|---------------------------------------|--------|-------------------------|-------|--|--|--|
| Record | : 10-1 | (EFC 7-1) | | | | |
| EFC Champions | | | | | | |
| 9/4 | W | Central Conn. State | 49-10 | | | |
| 9/12 | W | at American Int'l* | 38-26 | | | |
| 9/19 | W | Monmouth | 31-28 | | | |
| 9/26 | L | C.W. Post* | 16-24 | | | |
| 10/10 | W | #Merrimack* | 24-6 | | | |
| 10/17 | W | at Stony Brook* | 42-16 | | | |
| 10/24 | W | MassLowell* (HC) | 35-0 | | | |
| 10/31 | W | Stonehill* | 52-0 | | | |
| 11/7 | W | Pace* | 17-0 | | | |
| 11/14 | W | at So. Connecticut* | 24-14 | | | |
| 11/21 | W | American International+ | 25-24 | | | |
| *Eastern Football Conference Opponent | | | | | | |
| #Waltham, Mass. | | | | | | |
| +EFC Championship (Albany, N.Y.) | | | | | | |
| | | | | | | |
| NCAA DIVISION I FCS | | | | | | |

28-35

42-19

37-10

1999 Re

| Record: 7-2 (NEC 6-1) | | | | | | |
|--------------------------------|---|-------------------------|-------|--|--|--|
| 9/4 | W | at Central Conn. State* | 35-13 | | | |
| 9/11 | W | at Monmouth* | 24-16 | | | |
| 9/18 | L | Rowan | 37-38 | | | |
| 10/2 | W | Stony Brook* | 44-21 | | | |
| 10/9 | W | at Wagner* | 37-21 | | | |
| 10/16 | W | at MassLowell | 40-0 | | | |
| 10/23 | W | at St. Francis, Pa.* | 55-17 | | | |
| 10/30 | L | Robert Morris* (HC) | 20-30 | | | |
| 11/6 | W | Sacred Heart* | 41-0 | | | |
| *Northeast Conference Opponent | | | | | | |
| | | | | | | |
| 2000 | | | | | | |
| Record: 5-6 (NEC 5-3) | | | | | | |
| 9/9 | L | at Northeastern | 14-63 | | | |
| 9/16 | L | at Rowan | 3-31 | | | |
| 9/23 | L | Wagner* | 30-38 | | | |
| 9/30 | W | at Stony Brook* | 47-14 | | | |
| 10/7 | W | St. Francis, Pa.* | 52-7 | | | |
| 10/13 | W | at St. John's* | 27-3 | | | |
| | | | | | | |

L at Sacred Heart* (OT) W Central Conn. St.* (HC)

Monmouth* W

10/21

10/28

11/4

| | | at Dahart Marria* | 04.40 |
|---|--|---|---|
| 11/11 | L | at Robert Morris* | 34-43 |
| 11/18 | L | at Hofstra | 28-55 |
| northeas | t Cont | erence Opponent | |
| | | | |
| 2001 | | | |
| Record: | | (NEC 5-2) | |
| 9/1 | W | Towson | 14-10 |
| 9/8 | W | St. John's* | 31-6 |
| 9/22 | W | at Wagner* | 35-30 |
| 9/29 | W | Stony Brook* | 28-18 |
| 10/6 | W | at Canisius | 28-6 |
| 10/20 | L | Sacred Heart* (HC) | 17-32 |
| 10/27 | W | at St. Francis, Pa.* | 24-14 |
| 11/3 | W | at Monmouth* | 19-10 |
| 11/10 | L | Robert Morris* | 31-42 |
| 11/17 | L | at Florida Atlantic | 9-27 |
| *Northeas | t Conf | erence Opponent | |
| | | | |
| 2002 | | | |
| Record: | 8-4 | (NEC 6-1) | |
| NEC & E | CAC | Champions | |
| 9/7 | L | at Montana | 7-45 |
| 9/14 | W | Central Conn. State* | 21-12 |
| 9/21 | W | at Sacred Heart* | 38-17 |
| 9/28 | L | at Stony Brook* | 20-24 |
| 10/5 | W | Wagner* | 35-14 |
| 10/12 | L | at Drake (2OT) | 42-49 |
| 10/19 | W | Canisius (HC) | 44-14 |
| 10/26 | W | St. Francis, Pa.* | 49-21 |
| 11/2 | W | at Robert Morris* | 32-7 |
| 11/9 | L | at Florida International | 26-35 |
| 11/16 | W | Monmouth* | 19-7 |
| 11/23 | W | Duquesne+ | 24-0 |
| | | erence Opponent | |
| | | | |
| +ECAC D | vision | I-AA Football Classic (Albany | , N.Y.) |
| | vision | I I-AA Football Classic (Albany | r, N.Y.) |
| +ECAC D | vision | I-AA Football Classic (Albany | γ, Ν.Υ.) |
| 2003 Record: | 7-4 (| (NEC 6-1) | ′, N.Y.) |
| 2003 Record: NEC Co- | 7-4 (| (NEC 6-1) mpions | r, N.Y.) |
| 2003 Record: NEC Co- 9/6 | 7-4 (Chai⊥ ∟ | (NEC 6-1) npions at Northeastern | 0-51 |
| 2003 Record: NEC Co- | 7-4 (∙Chai | (NEC 6-1) mpions | |
| 2003 Record: NEC Co- 9/6 | 7-4 (Chai L W L | (NEC 6-1) npions at Northeastern | 0-51 28-10 3-21 |
| 2003 Record: NEC Co- 9/6 9/13 9/20 9/27 | 7-4 (Char U W L W | (NEC 6-1) mpions at Northeastern at Central Conn. State* Brown Sacred Heart* | 0-51 28-10 3-21 42-7 |
| 2003 Record: NEC Co- 9/6 9/13 9/20 9/27 10/4 | 7-4 (Char L W L W | (NEC 6-1) mpions at Northeastern at Central Conn. State* Brown Sacred Heart* St. Peter's | 0-51 28-10 3-21 42-7 64-9 |
| 2003 Record: NEC Co- 9/6 9/13 9/20 9/27 10/4 10/11 | 7-4 Char L W L W W | (NEC 6-1) mpions at Northeastern at Central Conn. State* Brown Sacred Heart* St. Peter's at St. Francis, Pa.* | 0-51 28-10 3-21 42-7 64-9 44-21 |
| 2003 Record: NEC Co- 9/6 9/13 9/20 9/27 10/4 10/11 10/18 | 7-4 (Char W L W W W U | (NEC 6-1) mpions at Northeastern at Central Conn. State* Brown Sacred Heart* St. Peter's at St. Francis, Pa.* at Monmouth* | 0-51 28-10 3-21 42-7 64-9 44-21 7-10 |
| 2003 Record: NEC Co- 9/6 9/13 9/20 9/27 10/4 10/11 10/18 10/25 | 7-4 (Char W L W W W L W | (NEC 6-1) mpions at Northeastern at Central Conn. State* Brown Sacred Heart* St. Peter's at St. Francis, Pa.* at Monmouth* Stony Brook* (HC) | 0-51 28-10 3-21 42-7 64-9 44-21 7-10 40-7 |
| 2003 Record: NEC Co- 9/6 9/13 9/20 9/27 10/4 10/11 10/18 10/25 11/1 | 7-4 (Char W L W W W L W | (NEC 6-1) mpions at Northeastern at Central Conn. State* Brown Sacred Heart* St. Peter's at St. Francis, Pa.* at Monmouth* Stony Brook* (HC) at Wagner* | 0-51 28-10 3-21 42-7 64-9 44-21 7-10 40-7 28-7 |
| 2003 Record: 9/6 9/13 9/20 9/27 10/4 10/11 10/18 10/25 11/1 11/8 | 7-4 (Char W L W W W U W W W W | (NEC 6-1) mpions at Northeastern at Central Conn. State* Brown Sacred Heart* St. Peter's at St. Francis, Pa.* at Monmouth* Stony Brook* (HC) at Wagner* Robert Morris* | 0-51 28-10 3-21 42-7 64-9 44-21 7-10 40-7 28-7 27-7 |
| 2003 Record: NEC Co- 9/6 9/13 9/20 9/27 10/4 10/11 10/18 10/25 11/1 11/8 11/15 | 7-4 (Char W L W W W L W U L | (NEC 6-1) mpions at Northeastern at Central Conn. State* Brown Sacred Heart* St. Peter's at St. Francis, Pa.* at Monmouth* Stony Brook* (HC) at Wagner* Robert Morris* at Towson | 0-51 28-10 3-21 42-7 64-9 44-21 7-10 40-7 28-7 |
| 2003 Record: NEC Co- 9/6 9/13 9/20 9/27 10/4 10/11 10/18 10/25 11/1 11/8 11/15 | 7-4 (Char W L W W W L W U L | (NEC 6-1) mpions at Northeastern at Central Conn. State* Brown Sacred Heart* St. Peter's at St. Francis, Pa.* at Monmouth* Stony Brook* (HC) at Wagner* Robert Morris* | 0-51 28-10 3-21 42-7 64-9 44-21 7-10 40-7 28-7 27-7 |
| 2003 Record: NEC Co- 9/6 9/13 9/20 9/27 10/4 10/11 10/18 10/25 11/1 11/8 11/15 | 7-4 (Char W L W W W L W U L | (NEC 6-1) mpions at Northeastern at Central Conn. State* Brown Sacred Heart* St. Peter's at St. Francis, Pa.* at Monmouth* Stony Brook* (HC) at Wagner* Robert Morris* at Towson | 0-51 28-10 3-21 42-7 64-9 44-21 7-10 40-7 28-7 27-7 |
| 2003 Record: NEC Co- 9/6 9/13 9/20 9/27 10/4 10/11 10/18 10/25 11/1 11/8 11/15 | 7-4 (Char W L W W W L W U L | (NEC 6-1) mpions at Northeastern at Central Conn. State* Brown Sacred Heart* St. Peter's at St. Francis, Pa.* at Monmouth* Stony Brook* (HC) at Wagner* Robert Morris* at Towson | 0-51 28-10 3-21 42-7 64-9 44-21 7-10 40-7 28-7 27-7 |
| 2003 Record: NEC Co- 9/6 9/13 9/20 9/27 10/4 10/11 10/18 10/25 11/1 11/8 11/15 *Northeas 2004 | 7-4 (Chan L W W W W W W L Conf | (NEC 6-1) mpions at Northeastern at Central Conn. State* Brown Sacred Heart* St. Peter's at St. Francis, Pa.* at Monmouth* Stony Brook* (HC) at Wagner* Robert Morris* at Towson | 0-51 28-10 3-21 42-7 64-9 44-21 7-10 40-7 28-7 27-7 |
| 2003 Record: NEC Co- 9/6 9/13 9/20 9/27 10/4 10/11 10/18 10/25 11/1 11/8 11/15 *Northeas 2004 | 7-4 (Chan L W W W W W W L Conf | (NEC 6-1) mpions at Northeastern at Central Conn. State* Brown Sacred Heart* St. Peter's at St. Francis, Pa.* at Monmouth* Stony Brook* (HC) at Wagner* Robert Morris* at Towson rerence Opponent | 0-51 28-10 3-21 42-7 64-9 44-21 7-10 40-7 28-7 27-7 |
| 2003 Record: NEC Co 9/6 9/13 9/20 9/27 10/4 10/11 10/18 10/25 11/1 11/8 11/15 *Northeas 2004 Record: | 7-4 (Char L W W W W W L L Conf | (NEC 6-1) mpions at Northeastern at Central Conn. State* Brown Sacred Heart* St. Peter's at St. Francis, Pa.* at Monmouth* Stony Brook* (HC) at Wagner* Robert Morris* at Towson rerence Opponent | 0-51 28-10 3-21 42-7 64-9 44-21 7-10 40-7 28-7 27-7 16-35 |
| 2003 Record: NEC Co- 9/6 9/13 9/20 9/27 10/4 10/11 10/18 10/25 11/1 11/8 11/15 *Northeas 2004 Record: 9/2 | 7-4 (Char W W W W U U Conf 4-7 (L | (NEC 6-1) mpions at Northeastern at Central Conn. State* Brown Sacred Heart* St. Peter's at St. Francis, Pa.* at Monmouth* Stony Brook* (HC) at Wagner* Robert Morris* at Towson erence Opponent (NEC 4-3) at Hofstra | 0-51 28-10 3-21 42-7 64-9 44-21 7-10 40-7 28-7 27-7 16-35 |
| 2003 Record: NEC Co- 9/6 9/13 9/20 9/27 10/4 10/11 10/18 10/25 11/1 11/8 11/15 *Northeas 2004 Record: 9/2 9/11 | 7-4 (Char W W W W U W W U Conf t Conf | (NEC 6-1) mpions at Northeastern at Central Conn. State* Brown Sacred Heart* St. Peter's at St. Francis, Pa.* at Monmouth* Stony Brook* (HC) at Wagner* Robert Morris* at Towson erence Opponent (NEC 4-3) at Hofstra Fordham | 0-51 28-10 3-21 42-7 64-9 44-21 7-10 40-7 28-7 27-7 16-35 0-45 0-14 |
| 2003 Record: NEC Co- 9/6 9/13 9/20 9/27 10/4 10/11 10/18 10/25 11/1 11/8 11/15 *Northeas 2004 Record: 9/2 9/11 9/18 9/25 10/2 | 7-4 (Char L W W W W W W U L Conf t Conf L L | (NEC 6-1) mpions at Northeastern at Central Conn. State* Brown Sacred Heart* St. Peter's at St. Francis, Pa.* at St. Francis, Pa.* at Stony Brook* (HC) at Wagner* Robert Morris* at Towson ference Opponent (NEC 4-3) at Hofstra Fordham at Brown | 0-51 28-10 3-21 42-7 64-9 44-21 7-10 40-7 28-7 27-7 16-35 0-45 0-14 7-35 |
| 2003 Record: NEC Co- 9/6 9/13 9/20 9/27 10/4 10/11 10/18 10/25 11/1 11/8 11/15 *Northeas 2004 Record: 9/2 9/11 9/18 9/25 | 7-4 (Char L W W W W W U Conf t Conf L L L | (NEC 6-1) mpions at Northeastern at Central Conn. State* Brown Sacred Heart* St. Peter's at St. Francis, Pa.* at Monmouth* Stony Brook* (HC) at Wagner* Robert Morris* at Towson rerence Opponent (NEC 4-3) at Hofstra Fordham at Brown at Sacred Heart* | 0-51 28-10 3-21 42-7 64-9 44-21 7-10 40-7 28-7 27-7 16-35 0-45 0-14 7-35 23-6 |
| 2003 Record: NEC Co- 9/6 9/13 9/20 9/27 10/4 10/11 10/18 10/25 11/1 11/8 11/15 *Northeas 2004 Record: 9/2 9/11 9/18 9/25 10/2 | 7-4 (Char L W W W W W U Conf L Conf L L L L L | (NEC 6-1) mpions at Northeastern at Central Conn. State* Brown Sacred Heart* St. Peter's at St. Francis, Pa.* at Monmouth* Stony Brook* (HC) at Wagner* Robert Morris* at Towson erence Opponent (NEC 4-3) at Hofstra Fordham at Brown at Sacred Heart* at Lehigh | 0-51 28-10 3-21 42-7 64-9 44-21 7-10 40-7 28-7 27-7 16-35 0-45 0-14 7-35 23-6 14-44 |
| 2003 Record: NEC Co- 9/6 9/13 9/20 9/27 10/4 10/11 10/18 10/25 11/1 11/8 11/15 *Northeas 2004 Record: 9/2 9/11 9/18 9/25 10/2 10/9 | 7-4 (Char W W W W W W U Conf L Conf L L L W L W | (NEC 6-1) mpions at Northeastern at Central Conn. State* Brown Sacred Heart* St. Peter's at St. Francis, Pa.* at Monmouth* Stony Brook* (HC) at Wagner* Robert Morris* at Towson erence Opponent (NEC 4-3) at Hofstra Fordham at Brown at Sacred Heart* at Lehigh St. Francis, Pa.* (HC) | 0-51 28-10 3-21 42-7 64-9 44-21 7-10 40-7 28-7 27-7 16-35 0-45 0-14 7-35 23-6 14-44 38-0 |
| 2003 Record: NEC Co- 9/6 9/13 9/20 9/27 10/4 10/11 10/18 10/25 11/1 11/8 11/15 *Northeas 2004 Record: 9/2 9/11 9/18 9/25 10/2 10/9 10/16 | 7-4 (Char W W W W W W U U Conf L L L W L L W L | (NEC 6-1) mpions at Northeastern at Central Conn. State* Brown Sacred Heart* St. Peter's at St. Francis, Pa.* at Monmouth* Stony Brook* (HC) at Wagner* Robert Morris* at Towson erence Opponent (NEC 4-3) at Hofstra Fordham at Brown at Sacred Heart* at Lehigh St. Francis, Pa.* (HC) Monmouth* | 0-51 28-10 3-21 42-7 64-9 44-21 7-10 40-7 28-7 27-7 16-35 0-45 0-14 7-35 23-6 14-44 38-0 24-25 |
| 2003 Record: NEC Co- 9/6 9/13 9/20 9/27 10/4 10/11 10/18 10/25 11/1 11/8 11/15 *Northeas 2004 Record: 9/2 9/11 9/18 9/25 10/2 10/9 10/16 10/23 | 7-4 (Char W W W W W W U U U Conf L L L W L W L W L W L W | (NEC 6-1) mpions at Northeastern at Central Conn. State* Brown Sacred Heart* St. Peter's at St. Francis, Pa.* at Monmouth* Stony Brook* (HC) at Wagner* Robert Morris* at Towson * erence Opponent (NEC 4-3) at Hofstra Fordham at Brown at Sacred Heart* at Lehigh St. Francis, Pa.* (HC) Monmouth* at Stony Brook* | 0-51 28-10 3-21 42-7 64-9 44-21 7-10 40-7 28-7 27-7 16-35 0-45 0-14 7-35 23-6 14-44 38-0 24-25 27-22 |
| 2003 Record: NEC Co- 9/6 9/13 9/20 9/27 10/4 10/11 10/18 10/25 11/1 11/8 11/15 *Northeas 2004 Record: 9/2 9/11 9/18 9/25 10/2 10/9 10/16 10/23 10/30 11/6 11/13 | 7-4 (Char L W W W W W U W W U L Conf L L L W U L W U L W U L U U L U U L | (NEC 6-1) mpions at Northeastern at Central Conn. State* Brown Sacred Heart* St. Peter's at St. Francis, Pa.* at Monmouth* Stony Brook* (HC) at Wagner* Robert Morris* at Towson berence Opponent (NEC 4-3) at Hofstra Fordham at Brown at Sacred Heart* at Lehigh St. Francis, Pa.* (HC) Monmouth* at Stony Brook* Wagner* at Robert Morris* Central Conn. State* | 0-51 28-10 3-21 42-7 64-9 44-21 7-10 40-7 28-7 27-7 16-35 0-45 0-14 7-35 23-6 14-44 38-0 24-25 27-22 35-27 |
| 2003 Record: NEC Co- 9/6 9/13 9/20 9/27 10/4 10/11 10/18 10/25 11/1 11/8 11/15 *Northeas 2004 Record: 9/2 9/11 9/18 9/25 10/2 10/9 10/16 10/23 10/30 11/6 11/13 | 7-4 (Char L W W W W W U W W U L Conf L L L W U L W U L W U L U U L U U L | (NEC 6-1) mpions at Northeastern at Central Conn. State* Brown Sacred Heart* St. Peter's at St. Francis, Pa.* at Monmouth* Stony Brook* (HC) at Wagner* Robert Morris* at Towson ference Opponent (NEC 4-3) at Hofstra Fordham at Brown at Sacred Heart* at Lehigh St. Francis, Pa.* (HC) Monmouth* at Stony Brook* Wagner* at Robert Morris* | 0-51 28-10 3-21 42-7 64-9 44-21 7-10 40-7 28-7 27-7 16-35 0-45 0-14 7-35 23-6 14-44 38-0 24-25 27-22 35-27 7-34 |
| 2003 Record: NEC Co- 9/6 9/13 9/20 9/27 10/4 10/11 10/18 10/25 11/1 11/8 11/15 *Northeas 2004 Record: 9/2 9/11 9/18 9/25 10/2 10/9 10/16 10/23 10/30 11/6 11/13 | 7-4 (Char L W W W W W U W W U L Conf L L L W U L W U L W U L U U L U U L | (NEC 6-1) mpions at Northeastern at Central Conn. State* Brown Sacred Heart* St. Peter's at St. Francis, Pa.* at Monmouth* Stony Brook* (HC) at Wagner* Robert Morris* at Towson berence Opponent (NEC 4-3) at Hofstra Fordham at Brown at Sacred Heart* at Lehigh St. Francis, Pa.* (HC) Monmouth* at Stony Brook* Wagner* at Robert Morris* Central Conn. State* | 0-51 28-10 3-21 42-7 64-9 44-21 7-10 40-7 28-7 27-7 16-35 0-45 0-14 7-35 23-6 14-44 38-0 24-25 27-22 35-27 7-34 |
| 2003 Record: NEC Co- 9/6 9/13 9/20 9/27 10/4 10/11 10/18 10/25 11/1 11/8 11/15 *Northeas 2004 Record: 9/2 9/11 9/18 9/25 10/2 10/9 10/16 10/23 10/30 11/6 11/13 | 7-4 (Char L W W W W W U W W U L Conf L L L W U L W U L W U L U U L U U L | (NEC 6-1) mpions at Northeastern at Central Conn. State* Brown Sacred Heart* St. Peter's at St. Francis, Pa.* at Monmouth* Stony Brook* (HC) at Wagner* Robert Morris* at Towson berence Opponent (NEC 4-3) at Hofstra Fordham at Brown at Sacred Heart* at Lehigh St. Francis, Pa.* (HC) Monmouth* at Stony Brook* Wagner* at Robert Morris* Central Conn. State* | 0-51 28-10 3-21 42-7 64-9 44-21 7-10 40-7 28-7 27-7 16-35 0-45 0-14 7-35 23-6 14-44 38-0 24-25 27-22 35-27 7-34 |
| 2003 Record: NEC Co- 9/6 9/13 9/20 9/27 10/4 10/11 10/18 10/25 11/1 11/8 11/15 *Northeas 2004 Record: 9/2 9/11 9/18 9/25 10/2 10/9 10/16 10/23 10/30 11/6 11/13 *Northeas 2005 | 7-4 (Char L W W W W W U U W W U L L L W W L L Conf t Conf t Conf | (NEC 6-1) mpions at Northeastern at Central Conn. State* Brown Sacred Heart* St. Peter's at St. Francis, Pa.* at Monmouth* Stony Brook* (HC) at Wagner* Robert Morris* at Towson berence Opponent (NEC 4-3) at Hofstra Fordham at Brown at Sacred Heart* at Lehigh St. Francis, Pa.* (HC) Monmouth* at Stony Brook* Wagner* at Robert Morris* Central Conn. State* | 0-51 28-10 3-21 42-7 64-9 44-21 7-10 40-7 28-7 27-7 16-35 0-45 0-14 7-35 23-6 14-44 38-0 24-25 27-22 35-27 7-34 |

| Recora: | 5-0 | (NEC 4-3) | |
|--------------|--------|-----------------------------------|--------------|
| 9/10 | L | Hofstra | 7-36 |
| 9/17 | L | at Massachusetts | 0-40 |
| 9/24 | L | at Central Conn. State* | 13-14 |
| 10/1 | L | Maine+ | 7-31 |
| 10/8 | L | Stony Brook* (HC) | 3-7 |
| 9/24 10/1 | L L | at Central Conn. State* Maine+ | 13-14 7-3 |

| | | Sacred Heart* at St. Francis, Pa.* at Wagner* Robert Morris* at Monmouth* at Fordham dium (Portland, Maine) ference Opponent | 21-7 25-16 38-10 20-17 13-16 41-0 |
|----------------------------------|--------|---|--|
| 2006 Record: | 7-4 | (NEC 5-2) | |
| 9/2 | W | at Lehigh | 17-16 |
| 9/9 | L | Fordham | 7-9 |
| 9/16 | W | at Delaware | 17-10 |
| 9/23 | W | Central Conn. State* | 19-14 |
| 9/30 | L | at Cornell | 21-23 |
| 10/7 | L | at Stony Brook* | 21-33 |
| 10/14 | W | at Sacred Heart* | 24-13 |
| 10/21 | W | St. Francis, Pa.* (HC) | 48-0 |
| 10/28 | W | Wagner* | 34-0 |
| 11/4 | W | at Robert Morris* | 16-6 |
| 11/11 | L | Monmouth* | 0-19 |
| *Northeast | t Conf | ference Opponent | |
| 2007 | | | |
| | | (NEC 6-0) | |
| NEC Cha | | | |
| 9/1 | L | at Colgate | 11-13 |
| 9/9 | W | at Fordham | 23-20 |
| 9/15 | L | Hofstra | 13-28 |
| 9/22 | L | at Montana | 14-35 |
| 10/6 | W | Stony Brook | 24-23 |
| 10/13 | W | Sacred Heart* (HC) | 38-7 |
| 10/20 10/27 | W W | at St. Francis, Pa.* | 58-21 |
| 10/27 | W | at Wagner* Robert Morris* | 24-10 45-17 |
| 11/3 | W | at Monmouth* | 45-17 21-3 |
| 11/17 | Ŵ | at Central Conn. State* | 49-14 |
| 12/1 | L | at Dayton+ | 21-42 |
| | _ | ference Opponent | 21 72 |
| +Gridiron | Classi | ic (Dayton, Ohio) | |
| 2008 | | | |
| | | (NEC 7-0) | |
| | | on Classic Champions | |
| 8/30 | L | at Massachusetts | 16-28 |
| 9/13 | w | at Hofstra (OT) | 22-16 |
| 9/20 | L | at New Hampshire | 24-32 |
| 9/27 | L W | at Delaware | 7-38 |
| 10/4 10/11 | W | at Duquesne* Central Conn. State* | 33-23 24-22 |
| 10/18 | Ŵ | at Sacred Heart* | 26-21 |
| 10/18 | W | St. Francis, Pa.* | 20-21 |
| 10/25 | Ŵ | Monmouth* | 35-17 |
| 11/8 | Ŵ | at Robert Morris* | 41-7 |
| 11/15 | w | Wagner* | 30-11 |
| 12/6 | w | Jacksonville+ | 28-0 |
| *Northeast | | ference Opponent | |
| +Gridiron Classic (Albany, N.Y.) | | | |
| | 1 | 11 | 1- |
| | 4 | | 6 |



Jacob Anderson was a Football Gazette All-American.

Division I FCS All-Americans


| 2008: | OT Raphael Nguti (AFCA 1st team) |
|-------|---|
| | (Sports Network HM) |
| | TB David McCarty (Sports Network 3rd team) |
| | DT Tom Pandolf (Sports Network HM) |
| 2007: | DT Michael Dungey (Sports Network 1st team) |
| | (College Sporting News 1st team) |
| | TB David McCarty (Sports Network 1st team) |
| | OG Sam Pagano (Sports Network 1st team) |
| | LB Colin Disch (Sports Network 2nd team) |
| 2006: | LB Colin Disch (AFCA 1st team) |
| | (Sports Network 1st team) |
| | (Football Gazette 1st team) |
| | DE Andre Coleman (Sports Network 1st team) |
| | (Football Gazette 1st team) |
| | OT Jacob Anderson (Football Gazette 1st team) |
| | P Chris Lynch (Football Gazette 1st team) |
| | DT Michael Dungey (Football Gazette 2nd team) |
| | |
| | OG Jacob Hobbs (Football Gazette 2nd team) |
| | OG Sam Pagano (Football Gazette 2nd team) |
| | KR Mike Wall (Football Gazette 2nd team) |
| 2005: | LB Colin Disch (Football Gazette 1st team) |
| | (Sports Network 1st team) |
| | OG Aaron Kimball (Football Gazette 1st team) |
| | OT Jacob Anderson (Football Gazette 2nd team) |
| | DT Michael Dungey (Football Gazette 2nd team) |
| 2004: | OT Geir Gudmundsen (AFCA 1st team) |
| | (Sports Network 1st team) |
| | (Football Gazette 1st team) |
| | LB Colin Disch (Football Gazette 1st team) |
| | OG/C Brandon Shaw (Football Gazette 2nd team) |
| 2003: | TB Gary Jones (Associated Press 3rd team) |
| | (Sports Network 1st team) |
| | (Football Gazette 2nd team) |
| | OT Geir Gudmundsen (Sports Network 1st team) |
| | (Football Gazette 2nd team) |
| | LB Victor Camacho (Football Gazette 2nd team) |
| | OT Mike Laroche (Sports Network 1st team) |
| | (Football Gazette 1st team) |
| 2002: | TB Gary Jones (Associated Press 2nd team) |
| 2002. | (Sports Network 1st team) |
| | (Football Gazette 1st team) |
| | OG Alex Argulewicz (Sports Network 1st team) |
| | |
| | LB Josh Bazan (Sports Network 1st team) (Football Gazette 1st team) |
| | |
| | OT Mike Laroche (Football Gazette 2nd team) |
| | DT David Parks (Football Gazette 2nd team) |
| | P Billy Pike (Football Gazette 2nd team) |
| 2001: | LB Josh Bazan (Sports Network 1st team) |
| | (Football Gazette 1st team) |
| | OG Alex Argulewicz (Sports Network 1st team) |
| | SE Chris Phillis (Football Gazette 2nd team) |
| | PK Bryan Bagstad (Football Gazette 2nd team) |
| 2000: | OT J.T. Herfurth (AFCA 1st team) |
| | (Associated Press 1st team) |
| | (Football Gazette 1st team) |
| | LB Josh Bazan (Football Gazette 1st team) |
| | SE Chris Phillis (Football Gazette 2nd team) |
| | OG Rafael Cruz (Football Gazette 2nd team) |
| 1999: | LB Mike Grever (Football Gazette 1st team) |
| | |

UALBANY CAPTAINS (1973-2009)

- 1973 Bill Adams, Arnie Will 1974 - John Bertuzzi, Arnie Will 1975 - John Bertuzzi, Arnie Will 1976 - Harry McDonough, Dom Roncone 1977 - Fred Brewington, Ray Gay 1978 - Brad Aldrich, Ken Paulo 1979 - Joe Rajczak, John Veruto, Terry Walsh 1980 - Jack Burger, Steve Shoen 1981 - Chuck Priore, Gerry Wierzbecki 1982 - Jim Canfield, Dave Hardy, Tom Pratt 1983 - John Dunham, Ed Eastman, Tom Jacobs 1984 - Tom Jacobs, Ray Priore, Jim Valentino 1985 - Denis Murphy, Dave Soldini, Frank Sarcone 1986 - Wayne Anderson, Mike Moriarty, Frank Sarcone
- 1987 Josh Frankel, Charlie Guddemi, Frank Sarcone



WR Chris Phillis



OLB Kurt Campbell

| 1988 - Joe Pirreca, Pat Ryder, Tom Shield, Erik Wittneben |
|---|
| 1989 - Kevin Adams, John Alberici, Mike Cerminaro, Peter Pedro |
| 1990 - Joe Center, Tony Gambino, Dan Mezzoprete, |
| Francis McTiernan 1991 - Walt Chernosky, Bruce Kinisky, Dan McNamara, |
| Mike Neibuhr 1992 - Ken Breland, Gino Ciaschetti, Eric Coleman, Joe Valerio |
| 1993 - Gino Ciaschetti, Chris Kelly, Jaan Laap, Travis Miller |
| 1994 - Christopher Krafchek, Chris Locci, Scott Turrin |
| 1995 - Nick Cremona, Steve Erle, Chris Robertson |
| 1996 - Ted Bearor, Jamie Giordano, John Moskov, Bob Thorne, Anthony Vitti |
| 1997 - Loren Baker, Luke Byrnes, Peter London, Joe Savino, |
| Seth Thomas 1998 - Nelson Bauza, Matt Caliandro, Shcree Lewis, Shawn West |
| 1999 - Pat Del Monaco, Michael Ettz, Greg Green, Mike Grever, |
| Damin Waring, Eric Williams 2000 - J.T. Herfurth, Ben Kelcey, |
| Jason Martin, Chris Phillis 2001 - Brian Green, Brian Manigault, |
| Chris Phillis, Josh Bazan 2002 - Josh Bazan, Samson Brown, |
| Ryan Roeder, Jon George 2003 - Jon George, Gary Jones, David Parks |
| 2004 - Kurt Campbell, Geir Gudmundsen, Lucas Kurtz, Brandon Shaw |
| 2005 - Brian Becker, Aaron Kimball, Colin Disch |
| 2006 - Pierce Brennan, Ryan Chrobak, Dan Barnes, Dan Beigel, Colin Disch |
| 2007 - Colin Disch, Michael Dungey, Sam Pagano |
| 2008 - Dave Nicomini, Justin Brancaccio, Nik Schultz, David McCarty |
| 2009 - Dave Nicomini, Justin Brancaccio, Dave Casale, Vinny Esposito, David McCarty |
| |
| |
| |
| |

ILB Brian Becker

| UALBANY VS. | VAR | SITY OPPONENTS |
|------------------------------|--------|--|
| OPPONENT | W | L LAST MEETING |
| Albright | 0 | 2 1976 (28-7, L) |
| Alfred | 7 | 5 1994 (20-19, L) |
| American Int'l | 3 | 0 1998 (25-24, W) |
| Brockport | 14 | 4 1994 (25-13, L) |
| Brooklyn Brown | 1 0 | 0 1979 (56-0, W) 2 2004 (35-7, L) |
| Buffalo | 7 | 4 1988 (28-20, W) |
| Canisius | 2 | 0 2002 (24-22, W) |
| Central Conn. | 10 | 3 2008 (49-14, W) |
| Central Florida | 1 | 0 1980 (28-17, W) |
| Colgate | 0 | 1 2007 (13-11, L) |
| Cortland | 8 | 10 1994 (30-29, L) |
| Cornell | 0 | 1 2006 (23-21, L) |
| Curry C.W. Post | 2 1 | 0 1974 (50-23, W) 2 1998 (24-16, L) |
| Dayton | 0 | 2 2007 (42-21, L) |
| Delaware | 1 | 1 2008 (38-7, L) |
| Drake | 0 | 1 2002 (49-42, L) |
| Duquesne | 2 | 0 2008 (33-23, W) |
| Florida Atlantic | 0 | 1 2001 (27-9, L) |
| Florida Int'l | 0 | 1 2002 (35-26, L) |
| Fordham | 4 | 4 2007 (23-20, W) |
| Gannon | 1 | 0 1996 (40-29, W) |
| Hampden-Sydney Hobart | 1 1 | 0 1977 (51-45, W) 0 1979 (10-0, W) |
| Hofstra | 3 | 11 2008 (22-16, W) |
| Ithaca | 5 | 14 1994 (22-11, L) |
| Jacksonville | 1 | 0 2008 (28-0, W) |
| King's (Pa.) | 2 | 0 1996 (49-21, W) |
| Lehigh | 1 | 1 2006 (17-16, W) |
| Maine | 1 | 1 2005 (31-7, L) |
| Marist | 3 | 0 1984 (43-0, W) |
| Massachusetts | 0 | 2 2008 (28-16, L) |
| MassLowell Mass. Maritime | 3 1 | 0 1999 (40-0, W) 0 1974 (75-6, W) |
| Mercyhurst | 1 | 0 1996 (20-10, W) |
| Merrimack | 2 | 0 1998 (24-6, W) |
| Monmouth | 7 | 4 2008 (35-17, W) |
| Montana | 0 | 2 2007 (35-14, L) |
| New Hampshire | 0 | 1 2008 (32-24, L) |
| New Haven | 1 | 2 1986 (45-28, L) |
| New York Tech | 1 1 | 0 1981 (41-7, W) |
| Niagara Nichols | 1 | 0 1973 (75-9, W) 1 1974 (32-8, W) |
| Northeastern | 0 | 1 1974 (32-8, W) 2 2003 (51-0, L) |
| Norwich | 14 | 6 1994 (45-20, W) |
| Pace | 4 | 1 1998 (17-0, W) |
| Plattsburgh | 6 | 0 1978 (32-7, W) |
| Plymouth State | 1 | 0 1985 (33-21, W) |
| R.I.T. | 5 | 0 1977 (13-3, W) |
| Rensselaer | 7 | 1 1996 (17-7, W) 4 2008 (41-7, W) |
| Robert Morris Rowan | 6 0 | 4 2008 (41-7, W) 2 2000 (31-3, L) |
| Sacred Heart | 9 | 2 2008 (26-21, W) |
| Salisbury State | 4 | 0 1994 (44-20, W) |
| Siena | 1 | 0 1973 (71-8, W) |
| Southern Conn. | 9 | 6 1998 (24-14, W) |
| Springfield | 4 | 10 1994 (24-13, L) |
| St. Francis, Pa. | 10 | 0 2008 (27-3, W) |
| St. John's | 2 | 0 2001 (31-6, W) |
| St. Lawrence St. Peter's | 6 1 | 5 1997 (49-0, W) 0 2003 (64-9, W) |
| Stonehill | 2 | 0 2003 (64-9, W) 0 1998 (52-0, W) |
| Stony Brook | 10 | 4 2007 (24-23, W) |
| New Jersey | 0 | 2 1996 (38-18, L) |
| Towson | 2 | 1 2003 (35-16, L) |
| Union | 4 | 9 1997 (54-0, W) |
| U.S. Mer. Marine | 0 | 1 1978 (14-8, L) |
| Wagner | 11 | 1 2008 (30-11, W) |
| W. Connecticut | 6 | 1 1993 (50-6, W) |
| Widener William Paterson | 0 | 1 1977 (33-15, L) 1 1994 (41-25, L) |
| William Paterson | 1 | 1 1994 (41-25, L) |

UAlbany Football 2009

Letterwinners


DIV. I FCS - State/High School

| California Junipero Serra Daniel Bocanegra2005-06-07-08 |
|---|
| Connecticut Choate-Rosemary Hall Irani DeAraujo2004-05-06-07 Stamford Ross Bertrand2007-08 Wethersfield |
| Seamus McLaughlin2005-06 |
| Florida Coral Springs Christian David Fantell2003-04 Lake Worth |
| Matthew Kruspe1999 |
| Jonathan Garrick1997 & 1999-00-01 Miramar Everglades |
| Daniel Avery2008 Palm Beach Gardens |
| Kurt Campbell2001-02-03-04 Sarasota |
| Andrew Stevens2007-08 South Fork |
| Mike Lavelle2003-04 Tampa Gaither |
| John Lullen2008 Tampa Robinson |
| Aaron Scott2005-06-07 Vero Beach Regan Jones |
| Greg Sigler |
| Jake Ciccarello2008 |
| Germany |
| Schiller-Gymansium Hof Henning von Berlepsch2005 |
| |
| Henning von Berlepsch2005 Georgia George Walton |
| Henning von Berlepsch2005 Georgia George Walton Chris Van Zelfden2007 Illinois Lake Forest |
| Henning von Berlepsch2005 Georgia George Walton Chris Van Zelfden2007 Illinois Lake Forest Brett Hall2005 Maine Sanford |
| Henning von Berlepsch2005 Georgia George Walton Chris Van Zelfden2007 Illinois Lake Forest Brett Hall2005 Maine Sanford Pat Shairs2002-03 Massachusetts |
| Henning von Berlepsch |

| Hasbrouck Heights Billy Van Jura1997-98-99 | |
|---|--|
| Hightstown | |
| Marc Wargo | |
| Hudson Catholic | |
| Garrett Askew2007-08 | |
| Kittatinny Regional | |
| Dave Nicomini2005-06-07 | |
| Michael Ettz | |
| Mainland Regional | |
| Joel Howarth2002-03 | |
| Morris Knolls | |
| Justin Brancaccio2006-07-08 | |
| North Bergen Bobby Lane2004 | |
| North Plainfield | |
| Colin Disch2004-05-06-07 | |
| Northern Valley Regional-Demarest | |
| Vinny Esposito | |
| Chris Kenneally2007-08 Northern Valley Regional-Old Tappan | |
| Will Arzenis | |
| Park Ridge | |
| Luke Pardi1997-98-99 | |
| Piscataway | |
| George Williams2007-08 Randolph | |
| Dan Morris | |
| Red Bank Catholic | |
| Mike Kelly2007-08 | |
| St. Joseph's Regional | |
| Devin Wooten2006-07-08 Somerville | |
| Dan Di Lella | |
| Toms River East | |
| Gabe Gardner2005 | |
| Toms River North | |
| Dave West2005-06-07-08 Vernon Township | |
| Justin Gannon | |
| | |
| New Mexico Highland | |
| Dane Winget | |
| - | |
| New York Albany | |
| Davon Jones1999-00 | |
| Erasto Nova | |
| Will Turner2004 | |
| Albany Academy | |
| Matt Kryzak2001-02-03-04 Allegany-Limestone | |
| Eric Althardt | |
| Amsterdam | |
| Topher Davey2004 | |
| Aquinas Institute | |
| Brian Campe1997-98-99 Tim Campe1999-00-01 | |
| Archbisop Stepanic | |
| Dan Archer | |
| | |
| Eric Holzer2001-02-03 | |
| Auburn | |
| Auburn Brian Green1999-00-01 | |
| Auburn | |
| Auburn Brian Green | |

| Bellport | |
|---|---------------|
| Wayne Carrabus | |
| Bishop Maginn Jelani Dandles | 1000.00 |
| Phil Faseun | |
| Brighton | 0005 00 07 00 |
| Raphael Nguti Brooklyn Technical | |
| Alex Figueroa | |
| Burgard Andre Coleman | 0000 04 05 00 |
| Burnt Hills-Ballston La | |
| Brian Eidens | |
| Jon George Nik Schultz | |
| Canarsie | |
| Teroy Wilson | 1997 & 1999 |
| Cardinal Spellman Josh Bazan | 1999-00-01-02 |
| Nicholas Bazan | 2001-02-03-04 |
| Samson Brown | |
| Stan Zylinski | 2000-01-02-03 |
| Evan Gentile | |
| Mark Sheehan Chenango Forks | |
| Matt Faughnan | |
| Kelsey Jenks | |
| Zach Tarnowski Christian Brothers Aca | |
| Tom DePalma | |
| Ryan Downes | |
| Luke Weaver Christopher Columbus | |
| Kenny Williams | 2003-04-05 |
| Cicero-North Syracuse Justin Kozlowski | |
| Jason Martin | |
| Clarence Central | 0000 |
| Ben Bayer Lucas Kurtz | |
| Clinton Central | |
| Dan Beigel Ryan Chrobak | |
| Cobleskill-Richmondv | |
| Trevor Anderson | |
| Cold Spring Harbor Mike Grever | 1996-97-98-99 |
| Colonie Central | |
| Sam Pagano Columbia | |
| Tommy Genovesi | |
| Commack | |
| Jon Leible Connetquot | 2006-07-08 |
| Adam St. Nicholas | |
| Curtis | 0004 |
| Joe Bernard Kareem Cooper | |
| Division Avenue | |
| Jim Siederman Tom Swicicki | |
| East Meadow | |
| Chris Bright | |
| Mike Tracy Elmira Free Academy | 2007 |
| Josh Furnas | 2005-06 |
| Evander Childs Alfred Pryor | 2000 |
| Fairport | |
| Ryan Clair | |
| Jason Miller Fayetteville-Manlius | 2002-03-04 |
| Colin Simmons | |
| | |

| Fonda-Fultonville | |
|----------------------------------|-----------------|
| Aaron Kimball | 2002-03-04-05 |
| Fordham Prep | |
| Olubunmi Awofeso | 2002-03-04-05 |
| Justin Tougas | 2007 |
| Denny Wilhelm | 2008 |
| Gloversville Uli Delgado | |
| L.B. McCloskey | |
| Greece Athena Josh MacAnn | 1000 00 01 00 |
| Greenwich Central | 1999-00-01-02 |
| Josh Nelson | |
| Guilderland Kyle Hussey | 2008 |
| Harborfields | 2008 |
| Kevin Gribbin | 2000-01-02-03 |
| Hauppauge Rob Wood | 2005 |
| Henninger | |
| Kamar Elliott | |
| Emerson Kinsey Holy Cross | 2006-07-08 |
| Rohann Vidal | 2001-02-03-04 |
| Holy Trinity | |
| Andrew Fitzpatrick | 1998-99 |
| Jason Poore | |
| Hudson | 0000 |
| Rashad Barksdale | |
| Michael Oliva | 1996-97-98-99 |
| Irondequoit Michael Dungey | 0004 05 06 07 |
| Ithaca | 2004-05-06-07 |
| Gabe Gallucci | 2004-05-06 |
| James Madison Nyamekye Barton | 1007 09 00 |
| Charles Gill | |
| Jericho | |
| James Mansberger | 2000-01-02 |
| J.T. Herfurth | 1998-99-00 |
| Kellenberg Memorial | 0000 04 05 |
| Jermaine Lee | |
| Dan Barnes | |
| Steve Checksfield | 1997-98-99 |
| Lansingburgh Marc Pallozzi | |
| Lafayette | |
| Oji Fagan | 1996-97-98-99 |
| Chris Blais | |
| Matt Crudo | |
| David McCarty | |
| Billy Pike | 2000-01-02 |
| Lehman | |
| Jason Smith | |
| Chris Lynch20 | 04 & 2006-07-08 |
| Liverpool | 1007 00 00 |
| Joe DiTota Mamaroneck | 1997-98-99 |
| Lamar Williams | 2002 & 2004 |
| Marcellus | 0005 |
| Nick Larkin | 2005 |
| Vince Marzano | |
| Miller Place Herb Glass | 2000 |
| Minisink Valley | 2008 |
| John Hillman | 2001-02-03 |



FS Samson Brown (1999-2002)

| Monroe-Woodbury | |
|-------------------------------------|---------------|
| Eddie Unverzagt | 2002-03-04-05 |
| Monsignor Farrell | |
| Tom Cuozzo | 2001-02-03-04 |
| Mount St. Michael Academ | |
| Victor Camacho | |
| Abraham Oyewo | 2001-02 |
| Newburgh Free Academy | |
| Sean Thomas | |
| New Rochelle | |
| Miciah Yehudah | |
| Niskayuna | 1000 |
| David Cross | |
| North Babylon | 0005 |
| Apollo Story | |
| North Rockland | 0001.00 |
| James Ducharme | |
| North Tonawanda | |
| Jason Barra | |
| Jason Fralicker | 2006-07 |
| Notre Dame | 0000 |
| Brian Sweet | |
| Olean | |
| Mark Sutter | 1996-97-98-99 |
| Oswego | |
| Ryan Tumbry | 1996-97-98-99 |
| Peekskill | 1000 0 0001 |
| Trevon Telford | 1999 & 2001 |
| Pelham Memorial Ryan Carden | 0004 |
| | |
| Keith Caroprese Penfield Central | |
| Eric Williams | 1006 07 08 00 |
| Pine Bush | 1990-97-98-99 |
| Jeff Wentzell | 0004 05 06 07 |
| Port Jervis | 2004-05-06-07 |
| Chris Stellato | 2002 02 04 |
| | 2002-03-04 |
| Queensbury Jeff Benway | 0000 |
| 2 | |
| Mike Laroche | 2000-01-02-03 |
| Ramapo Duane Darling | 1000 |
| Mike St. Fleur | |
| Ravena-Coeymans-Selkirk | |
| Gary Jones | |
| Bochester East | 2002-03 |
| Chaz Mitchell | 2009 |
| | 2008 |

Roy C. Ketcham Kyle O'Keefe......2008 Rush-Henrietta Sachem Pierce Brennan.....2004-05-06 Ryan Howard......2003 Brian Nutter......2004 Tom Pandolf......2005-06-07-08 Sachem East Eddie Delaney.....2008 Schuylerville Central Mike Hammond......1999-00 St. Francis-Athol Springs Ryan MacLean.....1999-00-01-02 St. Francis Prep Cliff Prince.....2001-02 St. Peter's Boys Samuel J. Tilden Saratoga Springs Tim Bush......2007-08 Chris Phillis.....1999-00-01 Saugerties Geir Gudmundsen......2001-02-03-04 Savville Zach Gallo......2008 Eric Neugebauer......2003-04-05-06 Schenectady Jacob Hobbs......2004-05-06 Scotia-Glenville Shaker Tom Duclos......2007 Shenendehowa Bryan Bagstad.....1999-00-01 Kevin Richards......2006-07-08 Marcus Rotondi......1998-99-00-01 Andres Vives......2004-05 Sidney Skaneateles Sleepy Hollow Pat Del Monaco.....1997-98-99 Solvav South Shore Dieuseul Joseph......2006-07 Spring Valley Raymond Dorcely......2008 Susquehanna Valley Tottenville Will Boone......2002-03-04-05 Trinity-Pawling Chris Lore.....2006 Trov Kevin Carley......2000 Dave Casale.....2006-07-08 Wayman Walker......2001 Uniondale Mike Browne......1996-97-98-99 Brian Manigault.....1998-99-00-01 Jean Juste......2006-07-08 Damin Waring......1996-97-98-99 Valley Stream South Kevin Tolan......2003-04-05 Vestal Mark Peretore......2005-06-07-08

| Victor Central | |
|--|------------------------|
| Michael Corey | |
| Trevor DuPont | |
| Nick Krajacic | |
| Chris Simpson | |
| Wallkill Central | |
| Alex Argulewicz | 1999-00-01-02 |
| Walt Whitman | |
| Chris Wilgosz | 1996-97-98-99 |
| Walter Panas | |
| Steven Stern | 2004-05 |
| Warrensburg | |
| Josh Baker | 1999-00 |
| Warwick Valley | 0001 00 00 |
| Anthony Sciarra | |
| Washingtonville | 1000 |
| Michael Tecklenburg | |
| Marcus Miles | 2006.07 |
| Watervliet | 2000-07 |
| John Bolt | 2000-01-02-03 |
| Webster Schroeder | |
| Mitch Pawluk | 2004 |
| West Seneca West | 2004 |
| Jacob Anderson | 2003-04-05-06 |
| Ben Kelcey | |
| Westlake | |
| Vinny Fuschetto | |
| Whitesboro | |
| Greg Garrett | 1996-97-98-99 |
| Joe Madrak | 1997-98 & 2000 |
| William Floyd | |
| Chad Rissland | 2003-04 |
| Yorktown | |
| | |
| Robert Anderson | |
| Jay McFarlane | 1999-00-01 |
| | 1999-00-01 |
| Jay McFarlane Don Weese | 1999-00-01 |
| Jay McFarlane Don Weese North Carolina | 1999-00-01 |
| Jay McFarlane Don Weese | 1999-00-01 1999 |
| Jay McFarlane Don Weese North Carolina Seventy-First Marcus Allen | 1999-00-01 1999 |
| Jay McFarlane Don Weese North Carolina Seventy-First Marcus Allen Ohio | 1999-00-01 1999 |
| Jay McFarlane Don Weese North Carolina Seventy-First Marcus Allen Ohio Parma Padua Franciscan | 1999-00-01 1999 |
| Jay McFarlane Don Weese North Carolina Seventy-First Marcus Allen Ohio | 1999-00-01 1999 |
| Jay McFarlane Don Weese North Carolina Seventy-First Marcus Allen Ohio Parma Padua Franciscan | 1999-00-01 1999 |
| Jay McFarlane Don Weese North Carolina Seventy-First Marcus Allen Ohio Parma Padua Franciscan Frank Blasinsky Pennsylvania Archbishop Ryan | 1999-00-01 |
| Jay McFarlane Don Weese North Carolina Seventy-First Marcus Allen Ohio Parma Padua Franciscan Frank Blasinsky Pennsylvania Archbishop Ryan Chris Wilk | 1999-00-01 |
| Jay McFarlane Don Weese North Carolina Seventy-First Marcus Allen Ohio Parma Padua Franciscan Frank Blasinsky Pennsylvania Archbishop Ryan Chris Wilk Bethlehem Catholic | |
| Jay McFarlane Don Weese North Carolina Seventy-First Marcus Allen Ohio Parma Padua Franciscan Frank Blasinsky Pennsylvania Archbishop Ryan Chris Wilk Bethlehem Catholic Ryan Roeder | |
| Jay McFarlane Don Weese North Carolina Seventy-First Marcus Allen Ohio Parma Padua Franciscan Frank Blasinsky Pennsylvania Archbishop Ryan Chris Wilk Bethlehem Catholic Ryan Roeder Bishop O'Hara | |
| Jay McFarlane Don Weese North Carolina Seventy-First Marcus Allen Ohio Parma Padua Franciscan Frank Blasinsky Pennsylvania Archbishop Ryan Chris Wilk Bethlehem Catholic Ryan Roeder Bishop O'Hara Steve Talarico | |
| Jay McFarlane Don Weese North Carolina Seventy-First Marcus Allen Ohio Parma Padua Franciscan Frank Blasinsky Pennsylvania Archbishop Ryan Chris Wilk Bethlehem Catholic Ryan Roeder Bishop O'Hara Steve Talarico Hill School | |
| Jay McFarlane Don Weese North Carolina Seventy-First Marcus Allen Ohio Parma Padua Franciscan Frank Blasinsky Pennsylvania Archbishop Ryan Chris Wilk Bethlehem Catholic Ryan Roeder Bishop O'Hara Steve Talarico Hill School Justin Sands | |
| Jay McFarlane Don Weese North Carolina Seventy-First Marcus Allen Ohio Parma Padua Franciscan Frank Blasinsky Pennsylvania Archbishop Ryan Chris Wilk Bethlehem Catholic Ryan Roeder Bishop O'Hara Steve Talarico Hill School Justin Sands Palmerton Area | |
| Jay McFarlane Don Weese North Carolina Seventy-First Marcus Allen Ohio Parma Padua Franciscan Frank Blasinsky Pennsylvania Archbishop Ryan Chris Wilk Bethlehem Catholic Ryan Roeder Bishop O'Hara Steve Talarico Hill School Justin Sands Palmerton Area Justin Petersen | |
| Jay McFarlane Don Weese North Carolina Seventy-First Marcus Allen Ohio Parma Padua Franciscan Frank Blasinsky Pennsylvania Archbishop Ryan Chris Wilk Bethlehem Catholic Ryan Roeder Bishop O'Hara Steve Talarico Hill School Justin Sands Palmerton Area Justin Petersen Reading Memorial | |
| Jay McFarlane Don Weese North Carolina Seventy-First Marcus Allen Ohio Parma Padua Franciscan Frank Blasinsky Pennsylvania Archbishop Ryan Chris Wilk Bethlehem Catholic Ryan Roeder Bishop O'Hara Steve Talarico Hill School Justin Sands Palmerton Area Justin Petersen Reading Memorial Matt Cohen | |
| Jay McFarlane Don Weese North Carolina Seventy-First Marcus Allen Ohio Parma Padua Franciscan Frank Blasinsky Pennsylvania Archbishop Ryan Chris Wilk Bethlehem Catholic Ryan Roeder Bishop O'Hara Steve Talarico Hill School Justin Sands Palmerton Area Justin Petersen Reading Memorial Matt Cohen Red Land | |
| Jay McFarlane Don Weese North Carolina Seventy-First Marcus Allen Ohio Parma Padua Franciscan Frank Blasinsky Pennsylvania Archbishop Ryan Chris Wilk Bethlehem Catholic Ryan Roeder Bishop O'Hara Steve Talarico Hill School Justin Sands Palmerton Area Justin Petersen Reading Memorial Matt Cohen | |
| Jay McFarlane Don Weese North Carolina Seventy-First Marcus Allen Ohio Parma Padua Franciscan Frank Blasinsky Pennsylvania Archbishop Ryan Chris Wilk Bethlehem Catholic Ryan Roeder Bishop O'Hara Steve Talarico Hill School Justin Sands Palmerton Area Justin Petersen Reading Memorial Matt Cohen Red Land Keith Peifer Shaler | |
| Jay McFarlane Don Weese North Carolina Seventy-First Marcus Allen Ohio Parma Padua Franciscan Frank Blasinsky Pennsylvania Archbishop Ryan Chris Wilk Bethlehem Catholic Ryan Roeder Bishop O'Hara Steve Talarico Hill School Justin Sands Palmerton Area Justin Petersen Reading Memorial Matt Cohen Red Land Keith Peifer Shaler Will Moushey | |
| Jay McFarlane Don Weese North Carolina Seventy-First Marcus Allen Ohio Parma Padua Franciscan Frank Blasinsky Pennsylvania Archbishop Ryan Chris Wilk Bethlehem Catholic Ryan Roeder Bishop O'Hara Steve Talarico Hill School Justin Sands Palmerton Area Justin Petersen Reading Memorial Matt Cohen Red Land Keith Peifer Shaler Wil Moushey | |
| Jay McFarlane Don Weese North Carolina Seventy-First Marcus Allen Ohio Parma Padua Franciscan Frank Blasinsky Pennsylvania Archbishop Ryan Chris Wilk Bethlehem Catholic Ryan Roeder Bishop O'Hara Steve Talarico Hill School Justin Sands Palmerton Area Justin Petersen Reading Memorial Matt Cohen Red Land Keith Peifer Shaler Wil Moushey Texas Grapevine | |
| Jay McFarlane Don Weese North Carolina Seventy-First Marcus Allen Ohio Parma Padua Franciscan Frank Blasinsky Pennsylvania Archbishop Ryan Chris Wilk Bethlehem Catholic Ryan Roeder Bishop O'Hara Steve Talarico Hill School Justin Sands Palmerton Area Justin Petersen Reading Memorial Matt Cohen Red Land Keith Peifer Shaler Wil Moushey Texas Grapevine Andy Sparano | |
| Jay McFarlane Don Weese North Carolina Seventy-First Marcus Allen Ohio Parma Padua Franciscan Frank Blasinsky Pennsylvania Archbishop Ryan Chris Wilk Bethlehem Catholic Ryan Roeder Bishop O'Hara Steve Talarico Hill School Justin Sands Palmerton Area Justin Petersen Reading Memorial Matt Cohen Red Land Keith Peifer Shaler Wil Moushey Texas Grapevine | |

Virginia

| South Lakes | |
|-------------|---------------|
| Ion Volne | 2004-05-06-07 |

UAlbany In The NFL




University at Albany's **Rashad Barksdale** (left) was taken in the sixth round of the National Football League Draft by the Philadelphia Eagles in 2007. Barksdale, who was the 201st player selected, is the second UAlbany football player to be chosen in the NFL Draft. He was released by the Eagles and immediately signed by the Kansas City Chiefs off waivers.

Barksdale became the first Great Dane to play in an NFL regular-season game on Oct. 7,

2007 against Jacksonville. Barksdale, who started the 2009 season on the New York Jets roster, played just one season for the Great Danes as a cornerback. He came to the program as a walk-on prior to the 2006 campaign after earning two varsity letters as an outfielder on the UAlbany baseball squad. Barksdale, who was named to the *Football Gazette* mid-major All-America team, accounted for 39 tackles, three interceptions and three pass break-ups.

In 2007, Andre Coleman (left) and Jacob Hobbs (below) signed as






free agents with the San Diego Chargers and Philadelphia Eagles, respectively. Coleman, who spent all of the 2007 and 2008 seasons on the Chargers' practice squad, was a consensus first-team mid-major All-America defensive end. Hobbs earned second-team mid-major honors as an offensive tackle.

Previously, offensive tackle **Geir Gudmundsen** joined the Buffalo Bills as a free agent in 2005. Split end **Dan Gmelin** (San Diego Chargers) and tight end **Seth Thomas** (Carolina Panthers) signed as free agents in

1997. Defensive end **Matt Caliandro** also inked a freeagent deal with the Carolina Panthers the following year.

Kurt Campbell (right) was the first UAIbany player taken in the NFL Draft. He went in the seventh round



to the Green Bay Packers in 2005. Campbell was also the first Northeast Conference football player to be drafted since 2002. Campbell, who also spent time with Oakland and Tennessee, was signed by the CFL's Calgary Stampeders in May 2009.

What is a Great Dane?



UAlbany adopted the nickname "Great Danes" in the spring of 1965. UAlbany's mascot was founded in a contest on campus for a \$25 savings bond. The judging committee made the choice as, "The Great Dane is noted for its grandeur, its alertness, and its intelligence. It is an animal whose prowess and strength are easily recognizable and readily admired." Contest winner Kathy Earle explained the Great Dane was renown for its "size,

weight, strength, character, courage, speed, and stamina." In the 1960s, UAlbany grew from a college for teachers to a top research university. The old school mascot, "Pierre the Pedguin," representing the Pedagogues, seemed inappropriate as the University's mascot and nickname.

George M. Philip

University at Albany President



George M. Philip was installed as the 18th president of the University at Albany on June 16, 2009 after serving 18 months as interim president. He was appointed by the State University of New York (SUNY) Board of Trustees after being unanimously recommended as permanent president to SUNY Chancellor Nancy L. Zimpher by the school's University Council and Presidential Search Committee.

"Convincing George to remain at

UAlbany and lead the campus into the future is clearly best for students, faculty, staff and the entire campus community, as well as SUNY as a whole," SUNY Chancellor Zimpher said. "This selection was made following a careful and thorough review of many fine candidates and in light of George's superb leadership and outstanding accomplishments at UAlbany."

Philip was appointed the University's interim president in November 2007. During his tenure, the University has realized a record level of research funding of \$392 million. For the first time in University history, undergraduate and graduate student enrollment exceeded 18,000 students. Fourteen of the University's graduate programs were ranked in the Top 25 according to U.S. News & World Report. The University had one of its most successful SUNY capital advocacy efforts ever, resulting in support for a new School of Business building, campus center expansion and vital critical maintenance.

Philip is also leading the University through its decennial accreditation process with the Middle States Commission on Higher Education (MSCHE). He continues to steer the campus through one of the most challenging budget environments the University at Albany has experienced. Recognized for his concern and affection for students, Philip is highly regarded across the campus community by the student body, faculty, staff, and alumni.

"As Interim President, George has demonstrated exemplary leadership in advancing the University's academic and research mission while showing a deep interest in our students and their success," said Daniel Tomson, member of the University at Albany Council and Chair of the Presidential Search Committee. "For this reason, we knew it was necessary to convince George to stay on and lead the campus. We are confident that, under his leadership, the institution will achieve its aspirations to ascend in the ranks of the nation's top research universities."

Philip is a graduate of UAlbany where he earned bachelor's and master's degrees and also holds a juris doctor degree from



Western New England Law School in Springfield, Massachusetts. Following graduation from UAlbany, Philip served as a teacher in Linton High School in Schenectady. He joined the staff of the New York State Teachers' Retirement System as an information representative in 1971.

During his 36-year tenure at the System, he received numerous promotions at the management/executive staff level and has gained extensive knowledge and experience in investments, pension fund administration, actuarial concepts and member services and benefits.

Between 1986 and 1995, he held the executive staff positions of director of budget and investor relations, chief real estate investment officer and assistant executive director/chiefinvestment officer. In February 1995, he was named executive director of the teachers' retirement system.

Philip continued to serve as the System's chief investment officer. With a total membership of more than 400,000 people, the New York State Retirement System is one of the 10 largest public retirement funds in the nation and manages assets of \$105 billion.

Philip is a member of the numerous professional organizations and governing bodies involved in financial, educational and community activities. Philip and his wife, Sandra, reside in Burnt Hills, N.Y. They have three children.



UNIVERSITY COUNCIL Daniel C. Tomson, Esq., Vice Chairman Pierre L. Alric Robert P. Balachandran, Esq. Kevin M. Bronner, Ph.D. Patricia A. Caldwell John R. Fallon Jr., Esq. Michael A. Montario Michael R. Stein Joshua Sussman (student representative) William J. McCann Jr., Esq. (alumni representative) Professor Eric Lifshin (faculty representative) Glenn Pichardo (graduate student)

UAlbany Football 2009

Lee McElroy, Vice President & Director of Athletics



Dr. Lee A. McElroy Jr. is in his tenth year as the University at Albany's Vice President and Director of Athletics. McElroy provides leadership for UAlbany's NCAADivision I 19-sport intercollegiate athletics program for men and women and is a member of the University's Executive Committee. He continues to lead the development of a master plan to upgrade the school's athletic and recreational complex.

In 2008-09, he was recognized as the Under Armour Division I Football Championship Subdivision (FCS) Northeast Region Athletic Director of the Year. He was also among ten current athletics directors named by the

NCAA to a new program called the NCAA Champions Forum in an effort to bring minority football coaches closer to the mindset of athletic directors with regard to the hiring process.

During his tenure, UAlbany has won 37 conference championships, two IC4A track titles and made 15 NCAA appearances in men's basketball, men's lacrosse, softball, women's volleyball, baseball, women's field hockey and men's and women's track and field. In 2004-05, the Great Danes were awarded the Commissioner's Cup as the America East Conference's top athletic program.

McElroy, who served as president of the National Association of Collegiate Directors of Athletics (NACDA) in 2006-07, was a key figure when the University successfully completed the NCAA's second cycle of Division I athletics certification. He was honored with the 2004 General Robert R. Neyland Outstanding Athletic Director Award by the All-American Football Foundation.

McElroy, who played football at UCLA in the late 1960s, was previously American University's director of athletics for four years. American, a Division I school in Washington, D.C., competed in the Colonial Athletic Association. In that period, the AU athletic department upgraded to 19 sports, expanded corporate partners by 400 percent, and planned capital projects for a fitness facility, intramural field and soccer stadium. McElroy founded the Eagle Club, the department's fundraising arm, and developed a program rated as one of the top ten in the nation in its compliance with NCAA gender equity requirements.

Dr. McElroy served as president of the America East Conference Executive Committee in the 2003-04 academic year, and has gained national prominence for his roles with numerous professional organizations and NCAA committees. He served a three-year term on the NCAA Division I Management Council as one of four at-large representatives from I-AA or I-AAA conferences. McElroy previously worked on four prestigious NCAA Committees: Athletics Certification, Financial Aid, Degree Completion Program, and the NCAA Special Committee on Agents and Amateurism.

In 1998, McElroy was named to the NACDA Executive Committee for the University Division, and chair of the Sears Directors Cup Committee. The Sears Directors Cup is the only national award and academic scholarship program to recognize all NCAA and NAIA championship sports for women and men.

From 1989-96, McElroy was the director of athletics at California State University-Sacramento. He led the program's transition to Division I and engineered a move to the Big Sky and Big West conferences. He also implemented a strategic plan that developed a corporate partners plan, created an effective fundraising and marketing program, redesigned academic support services, improved athletic facilities, and provided for campus and community outreach programs.

McElroy also worked at the University of Houston from 1981 to 1988 as an assistant director of men's and women's sports and as an associate director of athletics, and for one year as the director of athletics at The University of the District of Columbia. Before joining the Houston staff, he taught in the public school systems of Santa Monica, California and Beaumont, Texas, and was a high school principal in Beaumont.

Along with his duties for the NCAA, McElroy has testified before congressional committees on issues in college athletics, such as gender equity, the welfare of the minority student-athlete, and the academic/athletic balance. McElroy serves on the boards of the National Consortium of Academics and Sports, *Athletic Business* magazine, and the National Minority Golf Association. He is also a fellow at the Institute of Ethics and Sportsmanship at the University of Rhode Island.

McElroy, who resides with his wife, Karen, in Slingerlands, earned his B.S. in political science and history from UCLA in 1970. He later received a M.Ed. from the University of Southern California, and an Ed.D. from the University of Houston.

ATHLETIC DIRECTORY Area Code (518)

FOOTBALL

| Head Coach: | |
|--------------------------|----------|
| Bob Ford | 442-3052 |
| Defensive Coordinator: | |
| Mike Simpson | 442-3066 |
| Offensive Coordinator: | |
| Ryan McCarthy | 442-3051 |
| Assistant Coaches: | |
| Bill Banagan | 442-3011 |
| Samson Brown | 442-3075 |
| Jamie Casullo | 442-3075 |
| Akeem Cedeno | 442-3011 |
| Drew Christ | 442-3510 |
| Eric Evans | 442-3179 |
| Don Mion | 442-3510 |
| Mike Morita | 442-3179 |
| Juan Torres (Operations) | 442-3097 |
| , | |

ATHLETIC ADMINISTRATION

| ATHLETIC ADMINISTR | - |
|--------------------------------------|------------|
| Vice President & Director of | Athletics: |
| Lee McElroy | 442-2562 |
| Deputy Director of Athletics: | |
| Rick Coe | 591-8566 |
| Assoc. Athletics Director/Ext | ternal: |
| Charlie Voelker | 442-3310 |
| Assoc. Athletics Director/SW | /A: |
| Jan Brown | 442-4107 |
| Asst. Athletics Director/Stud | ent Life: |
| Carl Anderson | 437-3788 |
| Asst. Athletics Director/Even | nt Mgt.: |
| Cara White | 442-3336 |
| Asst. Athletics Director/Equi | pment: |
| Kevin Galuski | 442-3059 |
| Director of Compliance: | |
| Katie Bishop | 442-3047 |
| Director of Athletics Develop | oment: |
| Don Ostrom | 437-4416 |
| Assistant to Director of Athle | etics: |
| Cathy Probst | 442-2562 |
| Director of Student-Athlete S | Services: |
| Jennifer Svatik | 442-3361 |
| Coordinator, Recreation & In | tramurals |
| Alisha Hennet | 442-3067 |
| Chair, Intercollegiate Athletic | s Board: |
| Teresa Harrison | 442-4883 |
| Asst. Athletics Dir./Media Re | lations: |
| Brian DePasquale | 442-3072 |
| DEPARTMENT PERSO | |
| Strength and Conditioning: | |
| Tony Tullock, Blake Cundiff | 112 2019 |
| Business Manager/Accounta | |
| Sylvia Ulion | 442-3044 |
| Facilities Assistant: | 442-0044 |
| Facilities Assistant. | |

| Facilities Assistant: | |
|-----------------------|----------|
| Anthony Pettograsso | 442-3074 |
| Grounds Manager: | |
| Shaun Lynch | 442-4350 |

SPORTS MEDICINE

| Head Athletic Trainer: | |
|------------------------------------|--------------|
| Jay Geiger | 442-3725 |
| Assistant Athletic Trainers | : |
| Mary Kate Hedderman, Kiml | perly Doyle, |
| Anthony Benyarko, Joe Tegr | nander |

UNIVERSITY AT ALBANY ATHLETIC STAFF



Rick Coe Deputy Athletics Director



Carl Anderson Asst. Athletics Dir./ Student Enrichment



Sylvia Ulion Asst. Athletics Dir./ Business



Bob Ford Football Head Coach



Johan Aarnio Men's Soccer Head Coach



Jon Mueller Baseball Head Coach



Charlie Voelker Associate Athletics Director



Cara White Asst. Athletics Dir./ Facilities & Event Mgt.



Katie Bishop Director of Compliance



Will Brown Men's Basketball Head Coach



Mary-Frances Monroe Women's Soccer Head Coach



MJ Engstrom Women's Volleyball Head Coach



Associate Athletics Director



Kevin Galuski Asst. Athletics Dir./ Equipment/Operations



Jennifer Svatik Director of Athlete Support Services



Trina Patterson Women's Basketball Head Coach



Roberto Vives Track & Field Head Coach



Chris Cannata Softball Head Coach



Tony Tullock Asst. Athletics Dir./ Athletic Performance



Cathy Probst Assistant to Director of Athletics



Don Ostrom Director of Athletic Development



Scott Marr Men's Lacrosse Head Coach



Craig McVey Cross Country Head Coach



Richard Sauers Women's Golf Head Coach



Dr. Teresa Harrison Chair, Intercollegiate Athletics Board



Alisha Hennet Coordinator, Recreation/Intramurals



Mary Johnson Senior Major Gift Officer



Lindsey Hart Women's Lacrosse Head Coach



Phil Sykes Field Hockey Head Coach



Elissa Kinard Women's Tennis Head Coach

UNIVERSITY AT ALBANY ATHLETIC STAFF



Blake Cundiff Strength and Conditioning Coach



Karen Mitchell Secretary



Patty Palmer Spirit Coordinator



Brianna LaBrecque Assistant Director, Media Relations



Jennifer North Secretary



Dan Trudeau Athletic Ticket Director

MEDIA INFORMATION

CREDENTIALS: All requests for working press credentials, scouting passes, and parking should be made through the athletic media relations office at least one week prior to any given game. All press box seats are assigned. Passes not picked up in advance will be held at Media Will Call, located in the Physical Education Building's South Lobby.

RADIO/TELEPHONES: Radio lines are available in the football press box for visiting stations (collect calls or "800" numbers are required). Requests will be honored as space permits. There are also outside telephone lines available in the press box for use by print and electronic media. The football press box phone is 518-442-5895 (game day only). A high-speed wireless broadband internet network will also be available.

INTERVIEWS: Post-game interviews will take place in the coaches' meeting room in the basement of the Physical Education Building. The area is accessible from a tunnel just off University Field's playing surface. On non-game days, please contact the athletic media relations office (518-442-3072 or send an e-mail to bdepasquale@uamail.albany.edu) in advance for all interviews with coach Bob Ford, his staff, and UAlbany players. Home & Cell numbers will not be given out.

WEEKLY FOOTBALL UPDATES: A weekly football release is available for distribution on Mondays during the season. An online version (PDF Format) is also available at the following address: http://www.ualbanysports.com. The release will be placed on a PDF format for downloading.



Matt Chmura Assistant Director. Media Relations



Matt Roche Assistant Director, Internal Operations



Eric Jeremias Marketing Assistant

Nina Marinello Coordinator of Nutrition & Wellness



Joe Tegnander Asst. Athletic Trainer



Rvan Boisvert Equipment Assistant

Primary Media Outlets **WOFX-AM 980**

Riverhill Center 1203 Troy-Schenectady Rd. Latham, NY 12110 Phone: (518) 452-4896 Fax: (518) 452-4832

Albany Times Union Box 15000 Albany, NY 12212 Phone: (518) 454-5413 Fax: (518) 454-5819 Mark Singelais (Beat)

Daily Gazette

2345 Maxon Road Schenectady, NY 12301 Phone: (518) 395-3070 Fax: (518) 395-3072 Bob Weiner (Beat)

Troy Record

501 Broadway Troy, NY 12180 Phone: (518) 270-1295 Fax: (518) 270-1202 Andrew Santillo (Beat)

Associated Press

P.O. Box 11010 Albany, NY 12201 Phone: (518) 458-7821 Fax: (518) 438-5891 Rik Stevens (Bureau)



Mary Kate Hedderman Asst. Athletic Trainer



Kimberly Doyle Asst. Athletic Trainer



Anthony Pettograsso Facilities Assistant

Marek Boczniak **Facilities Assistant**

Shaun Lynch

Grounds Manager

Anthony Benyarko

Asst. Athletic Trainer

WNYT-TV (NBC) 15 North Pearl Street Menands, NY 12204 Phone: (518) 436-8477 Fax: (518) 434-0659 Rodger Wyland (Director)

WRGB-TV (CBS) 1400 Balltown Road Niskayuna, NY 12309 Phone: (518) 381-4970 Fax: (518) 346-6249 Doug Sherman (Director)

WTEN-TV (ABC) 341 Northern Boulevard Albany, NY 12204 Phone: (518) 436-0771 Fax: (518) 433-4296 Jamie Seh (Director)

WXXA-TV (FOX)

28 Corporate Circle Albany, NY 12203 Phone: (518) 862-0995 Fax: (518) 862-0930 Rich Becker (Director)

Capital News 9 104 Watervliet Ave. Ext. Albany, NY 12206 Phone: (518) 641-7388 Fax: (518) 641-7023 Joe Calderone (Director)

Student-Athlete Support Services

The University at Albany is committed to providing the highest quality education to all of its students as undergraduates and graduates. With that commitment in mind, UAlbany's Department of Athletics offers the Office of Student-Athlete Support Services to help develop today's student-athletes and tomorrow's leaders.

Assistant Athletics Director Carl Anderson and Director of Student-Athlete Support Services Jennifer Svatik lead an area whose mission is to enhance collegiate experience by providing an environment that assists them in developing transferable skills so that may be better prepared to compete in the classroom, the athletic arena, as well as life.

What services are available?

*<u>Academic Services</u> -- Academic Skill Development, Supervised Study, STAAR Program, Priority Registration, Monitoring of Academic Progress, Peer Tutoring

*Community Service -- Paw Pals Program, School Visits, Sport Clinics, Adopt-A-Highway

*<u>Career Services</u> -- Resume Writing, Interviewing Skills, Job Search Network

*<u>Personal Development</u> -- Awareness Programs, Alcohol & Drug Abuse, Nutrition, Gambling, Financial Planning, Communication Skills, Life After Athletics

What are the benefits of these services?

By partaking in these services, the student-athlete will notice -- improved academic performance, improved potential for graduation, improved personal development, accomodations for learning disabilities that enable success, understanding & instruction outside of the classroom to reinforce learning, interaction with professors & other campus resources to encourage the development of positive relationships, improved interaction between teams to create support and friendships.

How can I become involved?

Individual & Team Projects -- Build your resume & help your team win the Dane Dish by earning points for your involvement. Give back to the community that supports you by participating in programs such as: Paw Pals, the Student

Compliance Guidelines for Boosters


For the benefit of the many alumni, fans and booster club members who are so active in supporting and assisting the the Great Danes throughout the year, UAlbany Athletic Compliance would like to remind everyone of a few definitions and rules that apply to all athletic representatives and boosters.

UAlbany is committed to observing the NCAA guidelines concerning representatives of athletic interests (also known as boosters) and institutional control. Our institutional responsibility to rules compliance includes responsibility for actions of all individuals and organizations engaged in activities promoting UAlbany's athletics interests.

Institutional Control -- It is the responsibility of UAlbany to control its intercollegiate athletics program in compliance with the rules and regulations of the NCAA.

Responsibility -- UAlbany's responsibility for the conduct of its program includes the responsibility for the actions of its staff members and for the actions of any other individual, booster or organization engaged in activities promoting the athletic interests of the institution.

Compliance -- UAlbany must monitor its program to assure compliance and to identify and report to the NCAA such instances



Athlete Advisory Board, the Great Danes Reading Program & local school visits, among others.

<u>Serve As A Resource</u> -- Help support UAlbany Athletics by serving as a resource for community service, career development or other programming activity.

Available Resources -- Financial Aid/Scholarship Materials, Graduate School Information, Individualized Counseling, Career Fairs, Computer Lab Access, Internship & Job Postings

Student-Athlete Advisory Committee -- The purpose of the Student-Athlete Advisory Committee (SAAC) is to serve as liaisons between the athletic administration and studentathletes. The members of SAAC act as the "voice" of the student-athletes and disseminate information given to them, by administrators, to their respective teams. SAAC is a vehicle for student-athletes to improve upon student-athlete welfare, as well as help coordinate community service, life skills and various other activities for the athletic department.

in which compliance has not been achieved. An institution found to have violated NCAA rules is subject to disciplinary and corrective actions as determined by the NCAA.

Athletic Representative/Booster -- You are considered to be a UAlbany athletic representative if you are a present or past member of a UAlbany booster club or agency that promotes the intercollegiate athletics program; have made financial contributions to the athletic department or to an athletic booster organization; are, or have been providing benefits (e.g., summer jobs, meals, etc.) to enrolled student-athletes, their family members or friends; are, or have been involved in any manner of promoting the UAlbany intercollegiate athletics program.

Prospective Student-Athlete -- A prospective studentathlete is a student who has started classes for the ninth grade or above, including students in prep schools and junior colleges as well as students who have officially withdrawn from a fouryear institution and plan to transfer to another institution. In addition, a student who has not started classes for the ninth grade becomes a prospective student-athlete if the institution or a booster provides the individual or the individual's relatives or friends with any financial assistance or benefits that the institution does not provide to prospective students in general.



State Oniversity of New 1011





Director of Athletics Lee McElroy joined Tom Alexander '98, Kelly Paolino '99, Afrim Nezaj '82 and Andre Duncan '99 at the 2008 UAlbany Athletic Hall of Fame Enshrinement Ceremony.

University at Albany Athletic Hall of Fame Enshrinees

1984: Gerald Amyot '36 (Basketball/Baseball), Edith Cobane (Athletic Staff), Merlin Hathaway (Athletic Staff), Gary Holway '59 (Basketball), Peter Telfer '53 (Basketball/Soccer).

1985: Donald Cohen '61 (Basketball/Tennis), Warren Crow '67 (Wrestling), Joseph Garcia (Athletic Staff), Carlton Maxson '58 (Soccer), Thomas Robinson '65 (Cross Country).

1986: Clem Crow '62 (Wrestling), Karl Gerstenberger '62 (Soccer), Richard Margison '69 (Basketball), Joseph Pizzillo '66 (Baseball/Cross Country), J. Ralph Tibbetts (Honorary).

1987: Carlo Cherubino '76 (Cross Country/Track), Richard Crossett '65 (Basketball), Charles Kruzan (Athletic Staff), William Lindberg '54 (Soccer), Larry Mims '75 (Wrestling).

1988: John Bertuzzi '76 (Football), Eugene Monaco '65 (Wrestling), James Shrader '80 (Track & Field), Leslie Siegel (Athletic Staff).

1989: Deborah Rohrmiller-Baranowski '79 (Cross Country/ Track), Robert Burlingame (Athletic Staff), Thomas Hesiter '72 (Lacrosse/Football), Victor Herman '83 (Wrestling), John Leahy '73 (Baseball), Vincent Reda '74 (Cross Country), Suzanne Stern '82 (Track & Field).

1990: Paul Feldman '79 (Tennis), Vernita McCormick '78 (Track & Field), Richard Odorizzi '65 (Baseball), James Oppedisano '63 (Basketball), Arnold Will '76 (Football).

1991: David Averill '85 (Wrestling), Barry Cavanaugh '79 (Basketball), Lisa Denenmark '81 (Tennis), John Dieckelman '83 (Basketball), Thomas Jacobs '85 (Football), Andrew Seras '86 (Wrestling).

1992: David Cerny '86 (Lacrosse), Elizabeth Rosentel-Insley '83 (Volleyball), Terrance Kenny '74 (Baseball), Wilhelmena Lesane Gooney '87 (Basketball), Peggy L. Mann (Athletic Staff), Gary Penfield '63 (Soccer), Thomas Schmitz '86 (Tennis), Philip Van Orden, M.D. (Honorary).

1993: Daniel Croutier '85 (Basketball), John Donnelly '86 (Football), Scott James '82 (Cross Country/Track), Marc Mercurio '85 (Track & Field), Peter Spina '61 (Baseball).

1994: Thomas DeBlois '77 (Football), Heidi Grunwald '88 (Volleyball), Byron Miller '74 (Basketball), Roger Plantier '79 (Baseball), Adam Ursprung '87 (Basketball).

1995: Carlos Arango '78 (Soccer), Winsome Foderingham-Herard '88 (Track & Field), Johnny Rolando '77 (Soccer), Karen Smiley '90 (Softball), George Webb '69 (Baseball).

1996: Jim Canfield '83 (Football), Kevin Quinn '74 (Baseball), Regina Richardson '90 (Basketball), Morrison Teague '89 (Basketball), Dr. William Moore (Athletic Administrator), Howard Woodruff '63 (honorary).

1997: Glenn Carlin '88 (Football), Jeff O'Donnell '74 (Lacrosse, Football, Soccer), John Quattrocchi '73 (Basketball).

1998: Nick Ascienzo '73 (Baseball), Frank Sarcone '88 (Football), Frank Selca '79 (Soccer), David Theleman '86 (Baseball).

1999: Rob Clune '81 (Basketball), Jason Graber '94 (Basketball), Frank Villanova '76 (Football), Wendy Williams '86 (Softball).

2000: Jack Jordan '72 (Basketball), Pat Ryder '90 (Football), Jeffrey York '96 (Track & Field).

2001: Debbie August '96 (Lacrosse), Don Mion '75 (Football, Wrestling), Lynda Nealis '94 (Basketball), Wilfredo Rodriguez '92 (Track & Field).

2002: Tonya Dodge '97 (Cross Country/Track), Meredith Jackel '97 (Field Hockey), Blake Kim '92 (Lacrosse), Cort Kim '92 (Lacrosse), Rudy Vido '78 (Football, Wrestling, Track).

2003: Scott Carroll '93 (Cross Country/Track), Patty Munhall-Blacklock '87 (Volleyball), Richard " Doc" Sauers (Basketball Coach, 1955-97), Chris Tironi '89 (Wrestling), Scott Turrin '94 (Football).


2004: Xiomara Davila Diaz (Track & Field '99), Peter Pedro (Football '90), Kimberly Toone (Track & Field '95, posthumous-ly), Bill Vanos (Cross Country/Track '94).

2005: Dan Gmelin (Football '98), Rafaela Nikas (Lacrosse, Volleyball '98), Joe Rajczak (Football '80), Joe Savino (Football '98), Dr. Richard Hall (Honorary).

2006: Dawn Di Micco (Lacrosse, Basketball '00), Scott Price (Basketball '69), Steve Shoen (Football '81).

2007: Alan Cornfield (Lacrosse '85, posthumously), Mike Grever (Football '99), Kelly Poynton (Softball '99).


2008: Tom Alexander (Lacrosse '98), Andre Duncan (Basketball '99), Afrim Nezaj (Soccer '82), Kelly Paolino (Basketball '99), Liz Peck (Field Hockey '97).




CB Ross Bertrand




WR Jason Poore




DT Trevor Anderson




C/OG Andy Sparano




WR John Lullen




OT Keith Peifer



FB Justin Petersen



OG Andrew Stevens



OG Matt Faughnan

NORTHEAST CONFERENCE

FOOTBALL MEMBERS

Albany (Albany, N.Y.) Central Conn. State (New Britain, Conn.) Duquesne (Pittsburgh, Pa.) Monmouth (West Long Branch, N.J.) **Robert Morris** (Moon Township, Pa.) Sacred Heart (Fairfield, Conn.) St. Francis, Pa. (Loretto, Pa.) Wagner (Staten Island, N.Y.) Bryant - 2012 (Smithfield, R.I.)

STAFF DIRECTORY

Interim Commissioner/ Communications & TV: Ron Ratner

Asst. Comm./Services: Michelle Boone

Asst. Comm./Marketing: Andrew Alia

Asst. Comm./Compliance: Joyce Bell

Director/Sports Services: Benjamin Shove

Asst. Dir./Communications: Ralph Ventre

Coordinator of Officials: Milton Halstead

CONTACTING THE CONFERENCE

Mailing Address: 399 Campus Drive Vantage Court North Somerset, N.J. 08873

Phone Number: (732) 469-0440

Fax Number: (732) 469-0744

Ratner's E-Mail: rratner@northeast conference.org

Ventre's E-Mail: rventre@northeast conference.org

Web Site Address: www.northeast conference.org

NEC History

As it strives toward becoming a NCAA Division I leader for athletic achievement, academic integrity, and sportsmanship, the Northeast Conference continues to ensure that the personal development of its studentathletes is its highest priority. Now in its 29th year of service, the NEC aims for a greater national presence while remaining committed to the local communities of its member institutions.

The NEC can trace its roots back to 1981, when the league was first established as the men's basketballonly ECAC-Metro Conference. A single-sport entity at its inception, even the league's most ardent supporters during its formative years could not have envisioned a transformation into a burgeoning 12-member, 22-sport conference. The remarkable success story of the conference began to unfold in 1985, when the league began sponsoring additional sports. Three years later, a change of name was in order and the Northeast Conference as we know it today was born. With membership and sport sponsorship continuing to grow over the next decade and beyond, the NEC now enjoys qualification or play-in access to 13 different NCAA Championships (baseball, men's and women's basketball, field hockey, men's and women's golf, women's lacrosse, men's and women's soccer, softball, men's and women's tennis and women's volleyball).

Though the NEC has featured various looks since its inception, charter members Fairleigh Dickinson, Long Island, Robert Morris, St. Francis (NY), Saint Francis (PA) and Wagner remain part of the current 12-school alignment. They are joined by Monmouth (admitted in 1985), Mount St. Mary's (1989), Central Connecticut State (1997), Quinnipiac (1998) and Sacred Heart (1999). NEC expansion continues with the addition of Bryant University in 2012 as the league's 12th member, which will give the league a six-state geographic footprint with access to such major media markets as New York City, Baltimore, Pittsburgh, Hartford and Providence.

NEC member institutions now compete in 22 championship sports: baseball, men's and women's basketball, women's bowling, men's and women's cross country, field hockey, football, men's and women's golf, men's and women's indoor track and field, women's lacrosse, men's and women's outdoor track and field, men's and women's soccer, softball, women's swimming, men's and women's tennis, and women's volleyball. Men's lacrosse will become the league's 23rd sport in 2010-11.

NEC Website/Television

More widely-recognized than ever, the NEC is providing a number of new ways in which its growing fan base can follow the action.

The Conference began by fulfilling its strategic plandriven new media initiatives in 2008-09 when it launched its own YouTube channel, created NEC On The Run podcast segments, and added NEC Flashbacks, a video on-demand archive, to its website. More recently, the league dove into the social media arena by launching a Facebook page and offering periodic news updates via Twitter.

To supplement one of the premier regional basketball television packages in the country, the conference also produces a football package and a preseason basketball show entitled NEC Countdown to Tipoff. Over the last five years, the Conference has televised nearly 150 events, as the league's coverage area expanded to 40 million homes plus coverage internationally. Along with flagship station MSG Network, other regional television partners include MSG Plus (formerly FSN-New York), FSN-Pittsburgh, MASN, Fox College Sports, Cox Cable



and the Connecticut Sports Network. In 2009, ESPN broadcast the men's basketball championship game for the 22nd straight year, while ESPNU carried the women's championship game, marking the second time in as many years that the women's

contest reached a nationwide audience.

Further enhancing its multimedia efforts, the league will begin webstreaming a women's basketball game of the week in 2009-10, and raise the number of NEC championship webcasts from five to eight.

Academic Success

The Northeast Conference's commitment to academic excellence translated into national recognition for both individual student-athletes and the league's member institutions as a whole. NEC student-athletes graduated at an 83.8 percent rate, which is well above the national average of 78 percent according to NCAA Graduation Success Rate (GSR) data. Likewise, a total of 19 NEC teams garnered public recognition from the NCAA for their latest Academic Progress Rate (APR) scores. The league placed 42 representatives on ESPN The Magazine Academic All-District teams, five of whom went on to garner Academic All-America Honors. The first team honorees were Fairleigh Dickinson's Matt Maher (baseball), who was a third team recipient in 2008, and Wagner's Andrea Lazzari (softball). Saint Francis (PA)'s Eric Reifsteck (field hockey, second team), Monmouth's Ben Evenden (tennis, third team) and CCSU's Yan Klukowski (soccer, third team) were also honored for their academic and athletic performance. Evenden was a nominee for the prestigious Rhodes Scholar Award, while Wagner swimmer Alexandra Tomlinson was awarded an NCAA Postgraduate Scholarship. On a conference-wide level, there were over 2,000 student-athletes who gualified for the NEC Academic Honor Roll, nearly a 25 percent increase from the previous year. Saint Francis (PA) posted the highest GPA in the conference to claim the NEC Institutional Academic Award for the first time ever.

Athletic Success

Reinforcing its presence on a national stage, the Northeast Conference sent representatives to NCAA Championship events in 14 different team sports while NEC studentathletes individually qualified to compete for an NCAA title in men's outdoor track & field and women's swimming. In its longstanding effort to increase student-athlete opportunities, the Conference began sponsoring women's bowling as a championship sport and immediately grabbed national headlines for its successful inaugural season. Five of the league's seven bowling members occupied a spot in the final regular season edition of the NTCA Top-20 Poll with No. 2 Fairleigh Dickinson defeating top-seeded Nebraska to advance all the way to the semifinal round of the NCAA Women's Bowling Championship. Lock Haven found itself ranked amongst the nation's Top-25 as it marched toward its third consecutive NEC field hockey title.

In football, Albany became the first NEC team in nearly a decade to post back-to-back undefeated seasons within league play. In a game televised nationally on the YES Network, the Great Danes blanked Pioneer Football League champion Jacksonville, 28-0, to win the third annual Gridiron Classic. Robert Morris men's basketball, which has won 50 games and two NEC regular season crowns in two years under head coach Mike Rice, captured its league-best sixth NEC title with a 48-46 last-second victory over Mount St. Mary's before a nationwide ESPN2 television audience and a school-record crowd at the Charles L. Sewall Center. On the heels of its perfect (18-0) run through the NEC women's basketball schedule and second NEC Tournament title in four years, Sacred Heart gave third-seeded Ohio State all it could handle in NCAA first round play.

Individually, 13 NEC student-athletes received All-America honors in their respective sports. Lock Haven's Blair Wynne, the only threetime Player of the Year in NEC field hockey history, was named to the Longstreth/NFHCA Division I All-America Second Team for the second consecutive season. NEC men's soccer has its most successful year since 1987 with three players acknowledged at year's end for their play. Quinnipiac's Graciano Brito earned his second straight NSCAA/adidas All-America honor, and was joined by FDU junior forward Samson Malijani on the third team. Brito and Monmouth's Angelo Amato were third team College Soccer News honorees. In addition to five football All-Americans, Monmouth's John Nalbone became the latest NEC player to reach the NFL when he was selected by the Miami Dolphins in the fifth round of the 2009 Draft. Former Wagner pitching great Andrew Bailey, a 2006 draft pick, broke into the big leagues in a big way during 2009. A non-roster Spring Training invitee, Bailey won a place in Oakland's bullpen before earning a spot in the MLB All-Star Game three months later. Hoping to someday follow Bailey's rise up the professional ranks, five of the NEC's finest were taken in the 2009 MLB Draft - Long Island's James Jones (Mariners), Monmouth's Ryan Buch (White Sox) and Brett Brach (Indians), Quinnipiac's Chris Gloor (Giants), and Wagner's Kyle Morrison (Nationals).

For the second straight year, Sacred Heart captured the Northeast Conference Commissioner's Cup, recently renamed in honor of NEC Commissioner Brenda Weare, who passed away in June. The Pioneers claimed the women's cup for the third year in a row while earning the men's cup for the first time ever to complete a clean sweep. The Pioneers established new Cup records for overall and women's points in the process.

In The Community

The NEC, its member institutions and student-athletes have made community involvement an important piece of its mission. In 2008-09, the NEC Student-Athlete Advisory Committee made its annual visit to the Cancer Recovery Foundation in Hershey, PA in February. That same month, conference members participated in "Think Pink" Day, a global effort organized by the Women's Basketball Coaches Association to assist in raising breast cancer awareness on the court, across campuses, in communities and beyond. The NEC made efficient use of the \$75,000 it received from the NCAA Division I Women's Basketball Grant Program last season. Expanding its base deeper into local communities, the Conference saw its women's basketball attendance increase by 20 percent to establish a new league record.

Evolving and Expanding

The past half decade has seen the Northeast Conference take aim at upgrading the caliber of the league's championship sports and enhancing the opportunities and experiences for the more than 4,000 student-athletes that compete in the conference. Set to become the NEC's 12th full-time member, Bryant has begun competition within the conference as it moves through the NCAA reclassification process. The Conference has also secured automatic access to the NCAA Division I Football Championship playoffs beginning in 2010, making football the 14th team sport in which NEC student-athletes are guaranteed a chance to compete for the NCAA crown. New sport sponsorship in women's bowling and men's lacrosse (2010-11) will create further opportunities for NEC student-athletes. Set to embark on a number of branding, sportsmanship and community initiatives as part of the league's Strategic Plan, the NEC and its member institutions are committed to the future growth of the Conference.

UALBANY RECORDS IN NORTHEAST CONFERENCE GAMES

INDIVIDUAL

Rushing Attempts: 37, David McCarty vs. Duquesne, 10-4-08 Rushing Yards: 247, David McCarty vs. Central Conn., 11-17-07 Rushing TDs: 4, Gary Jones vs. Wagner, 11-1-03 Passing Attempts: 36, Brett Hall vs. Monmouth, 11-12-05 Passing Completions: 17, Vinny Esposito vs. three opponents Passing Yards: 279, Ryan Roeder vs. Robert Morris, 11-11-00 Passing TDs: 3, Vinny Esposito vs. Duquesne, 10-4-08 3. Ryan Roeder vs. Wagner. 9-22-01

- 3, Ryan Roeder Vs. Wagner, 9-22-01
- 3, Marcus Rotondi vs. St. John's, 9-08-01,
- 3, Ryan Roeder vs. Robert Morris, 11-11-00
- 3, Michael Oliva vs. Stony Brook, 10-2-99

Total Offense: 323, Michael Oliva vs. Stony Brook, 10-2-99 (235 pass, 88 rush) Receptions: 10, Tim Bush vs. Wagner, 11-15-08

Receiving Yards: 251, Chris Phillis vs. Robert Morris, 11-11-00

- TD Receptions: 2, Chris Phillis vs. four opponents
 - 2, Jonathan Garrick vs. St. John's, 9-8-01
- 2, Tim Bush vs. Wagner, 11-15-08
- Points: 24, Gary Jones vs. Wagner, 11-1-03 Field Goals: 3, Jason Fralicker vs. Robert Morris, 11-4-06
- Extra Points: 7, Bryan Bagstad vs. two opponents
 - 7, Jason Fralicker vs. two opponents

Tackles: 18, Colin Disch vs. Central Conn., 9-24-05 Interceptions: 2, Samson Brown vs. Wagner, 9-22-01,

2, David Cross vs. Central Conn., 9-4-99

- 2, Mike Grever vs. Wagner, 10-9-99
- 2, Kamar Elliott vs. St. Francis, Pa., 10-26-02
- 2, Eric Neugebauer vs. Wagner, 10-29-05,
- 2, Dave Casale vs. Robert Morris, 11-8-08

Kick Return Yards: 155, Ryan MacLean vs. Robert Morris, 11-10-01 Punt Return Yards: 80, Daniel Bocanegra vs. St. Francis, Pa., 10-20-07 All-Purpose Yards: 279, Gary Jones vs. Stony Brook, 10-25-03





Gary Jones

TEAM OFFENSE

Points: 58 vs. St. Francis, Pa, 10-20-07 Fewest Points: 0 vs. Monmouth, 11-11-06 First Downs: 26 vs. five opponents Rushing Attempts: 73 vs. Central Conn., 9-13-03 Rushing Yards: 468 vs. Wagner, 11-1-03 Passing Attempts: 37 vs. Sacred Heart, 10-20-01 Passing Completions: 21 vs. St. Francis, 10-7-00 Passing Yards: 319 vs. Robert Morris, 11-11-00 Total Offense: 591 vs. Wagner, 11-1-03 Touchdowns: 9 vs. St. Francis, Pa., 10-20-07 Field Goals: 3 vs. Robert Morris, 11-4-06

TEAM DEFENSE

Points: 0 vs. Sacred Heart, 11-6-99, 0 vs. St. Francis, Pa., 10-9-04 0 vs. St. Francis, Pa. 10-21-06 0 vs. Wagner, 10-28-06 Most Points: 43 vs. Robert Morris, 11-11-00

First Downs: 6 vs. Monmouth, 11-16-02 6 vs. Central Conn., 9-13-03

Rushing Yards: minus-51 vs. Robert Morris, 11-4-06

Passing Yards: 21 vs. Wagner, 10-28-06 Total Offense: 74 vs. Central Conn., 9-13-03 Turnovers Forced: 6 vs. Stony Brook, 10-2-99 Interceptions: 5 vs. Central Conn., 9-4-99

| 2008 NEC | Season | Review |
|----------|--------|--------|
|----------|--------|--------|

| FINAL STANDING | S | | | | | | | | | | | | |
|-------------------|----|------|-------|-------|-----|------|---------|------------|-----|------|--------|------|-------|
| School | | NEC | C Pct | . PF | = P | PA . | ALL | Pct. | PF | PA | ۱ | | |
| Albany | | 7-0 | 1.0 | 0 21 | 6 1 | 04 | 9-3 | .750 | 313 | 21 | 8 | | |
| Monmouth | | 6-1 | .85 | 7 21 | 0 1 | 34 | 7-4 | .636 | 288 | 22 | 5 | | |
| Sacred Heart | | 4-3 | .57 | 1 18 | 5 1 | 83 | 8-3 | .727 | 253 | 25 | 4 | | |
| Central Conn. Sta | te | 4-3 | .57 | 1 21 | 1 1 | 28 | 7-4 | .636 | 330 | 24 | 6 | | |
| Robert Morris | | 4-3 | .57 | 1 19 | 2 1 | 70 | 5-6 | .455 | 254 | 25 | | | |
| Duquesne | | 2-5 | .28 | 5 13 | 9 1 | 75 | 3-7 | .300 | 215 | 26 | 3 | | |
| Wagner | | 1-6 | .14 | | | 00 | 3-8 | .273 | 171 | 28 | | | |
| St. Francis, Pa. | | 0-7 | .00 | 8 0 | 2 2 | 19 | 0-11 | .000 | 125 | 35 | 7 | | |
| Scoring Offense | | | | | | | Passir | ng Offens | е | | | | |
| School | GP | Pts. | Avç | | | | Schoo | l | GF | Cor | n-Att. | Yds. | P/GP |
| Central Conn. | 11 | 330 | 30. |) | | | Duque | sne | 10 | 168 | -318 | 2167 | 216.7 |
| Sacred Heart | 11 | 320 | 29. | 1 | | | Sacreo | d Heart | 11 | 236 | -353 | 2347 | 213.4 |
| Monmouth | 11 | 288 | 26. | 2 | | | Robert | t Morris | 11 | | -300 | 2281 | 207.4 |
| Albany | 12 | 313 | 26. | 1 | | | St. Fra | incis, Pa. | 11 | 167 | -341 | 1897 | 172.5 |
| Robert Morris | 11 | 254 | 23. | 1 | | | Monme | outh | 11 | 177 | -274 | 1819 | 165.4 |
| Scoring Defense | | | | | | | Passir | ng Defens | se | | | | |
| School | GP | Pts. | Avg | l. | | | Schoo | | GF | Cor | n-Att. | Yds. | P/GP |
| Albany | 12 | 218 | | | | | Wagne | | 11 | | -253 | 1468 | 133.5 |
| Monmouth | 11 | 225 | 20. | 5 | | | • | incis, Pa. | 11 | 134 | -241 | 1739 | 158.1 |
| Central Conn. | 11 | 246 | 22. | 4 | | | Robert | Morris | 11 | 172 | -316 | 1999 | 181.7 |
| Robert Morris | 11 | 251 | 22. | 3 | | | Albany | / | 12 | 196 | -372 | 2181 | 181.8 |
| Sacred Heart | 11 | 254 | 23. | 1 | | | Duque | sne | 10 | 158 | -266 | 1887 | 188.7 |
| Rushing Offense | | | | | | | Total (| Offense | | | | | |
| School | GP | Att. | Yds. | P/GP | | | Schoo | | GP | Rush | Pass | Yds. | P/GP |
| Central Conn. | 11 | 546 | 2631 | 239.2 | | | Albany | | 12 | 2407 | 1951 | 4358 | 363.2 |
| Albany | 12 | 554 | 2407 | 200.6 | | | Monme | | 11 | 2120 | 1819 | 3939 | 358.1 |
| Monmouth | 11 | 409 | 2120 | 192.7 | | | Centra | l Conn. | 11 | 2631 | 1305 | 3936 | 357.8 |
| Sacred Heart | 11 | 332 | 1416 | 128.7 | | | Sacreo | d Heart | 11 | 1416 | 2347 | 3763 | 342.1 |
| Robert Morris | 10 | 369 | 1346 | 122.4 | | | Robert | t Morris | 11 | 1346 | 2281 | 3627 | 329.7 |
| Rushing Defense | | | | | | | Total [| Defense | | | | | |
| School | GP | Att. | Yds. | P/GP | | | Schoo | | GP | Rush | Pass | Yds. | P/GP |
| Albany | 12 | 437 | 1429 | 119.1 | | | Wagne | | 11 | 1687 | 1468 | 3155 | 286.8 |
| Monmouth | 11 | 359 | 1392 | 126.5 | | | Albany | | 12 | 1429 | 3610 | 3610 | 300.8 |
| Central Conn. | 11 | 341 | 1595 | 145.0 | | | Monme | | 11 | 1392 | 2087 | 3479 | 316.3 |
| Sacred Heart | 11 | 396 | 1633 | 148.5 | | | | t Morris | 11 | 1803 | 1999 | 3802 | 345.6 |
| Wagner | 11 | 427 | 1687 | 153.4 | | | | incis, Pa. | 11 | 2131 | 1739 | 3870 | 351.8 |
| . agnor | | / | | 100.4 | | | 0 | , i u. | •• | | ., | 00.0 | 001.0 |



UAlbany captured the 2007 Northeast Conference championship and earned its first Gridiron Classic berth.

NEC STAT LEADERS & AWARDS

| 2008 Individual Lea |
|---------------------|
|---------------------|

| 2008 Individua | al Lead | ers | | | | |
|-------------------|---------|-----|---------|----------|-------|-----------|
| Passing | Team | GP | Com-Att | . TD/Int | Yds. | Yd/G |
| Connor Dixon | DUQ | 9 | 139-267 | 20/10 | 1899 | 211.0 |
| Erik Cwalinski | RMU | 11 | 144-291 | 18/12 | 2206 | 200.5 |
| Dale Fink | SHU | 11 | 215-317 | 24/13 | 2102 | 191.1 |
| George Little | SFP | 10 | 151-292 | 9/12 | 1734 | 173.4 |
| Vinny Esposito | ALB | 12 | 167-277 | 13/10 | 1934 | 161.2 |
| Rushing | Team | GP | Att. | TD | Yds. | Yd/G |
| David McCarty | ALB | 12 | 357 | 13 | 1852 | 154.3 |
| David Sinisi | MON | 11 | 286 | 22 | 1674 | 152.2 |
| James Mallory | CCS | 11 | 288 | 15 | 1520 | 138.2 |
| Myles Russ | RMU | 11 | 215 | 6 | 1255 | 114.1 |
| Evin Jones | SHU | 11 | 234 | 12 | 1174 | 106.7 |
| Total Offense | Team | GP | Rush | Pass | Yds. | Yd/G |
| Connor Dixon | DUQ | 9 | 29 | 1899 | 1928 | 214.2 |
| Dale Fink | SHU | 11 | 4 | 2102 | 2106 | 191.5 |
| Erik Cwalinski | RMU | 11 | -136 | 2206 | 2070 | 188.2 |
| Vinny Esposito | ALB | 12 | 148 | 1934 | 2082 | 173.5 |
| George Little | SFP | 10 | -126 | 1734 | 1608 | 160.8 |
| All Purpose | Team (| ЗP | Rush R | ec. PR | KR Y | ds. Yd/G |
| David McCarty | ALB 1 | 12 | 1852 3 | 56 0 | 0 22 | 208 184.0 |
| David Sinsi | MON 1 | 11 | 1674 1 | 03 0 | 12 17 | 789 162.6 |
| James Mallory | CCS 1 | 11 | 1520 | 85 0 | 0 16 | 605 145.9 |
| Evin Jones | SFP 1 | 11 | 1174 2 | 27 0 | 70 14 | 471 133.7 |
| Myles Russ | RMU 1 | 11 | 1255 | 83 0 | 0 13 | 338 121.6 |
| Punting | Team | GP | Att. | Yds. | Avg. | |
| Bobby Fuller | SFP | 11 | 71 | 2906 | 40.9 | |
| Chris Lynch | ALB | 12 | 55 | 2251 | 40.9 | |
| Nick Schirtzinger | RMU | 11 | 53 | 2125 | 40.1 | |
| Josh Brisk | DUQ | 10 | 41 | 1626 | 39.7 | |

| Scoring David Sinisi David McCarty James Mallory Evin Jones Steve Tedesco Fred Weingart | Team MON ALB CCS SHU SFP MON | GP 11 12 11 11 11 11 | TD 22 17 15 14 10 0 | XPT 0 0 0 0 33 | FG 0 0 0 0 8 | Pts. 132 102 90 84 60 57 | Pts/G 12.0 8.5 8.2 7.6 5.5 5.2 |
|---|--|--|---------------------------------------|---------------------------------|--|---|--|
| Punt Returns Nick Romeo Tyrone Collins Justin Gannon Chris Kozak | Team MON WAG ALB RMU | GP 11 11 12 11 | Re 20 10 21 14 | 0 6 2 | Yds. 215 118 116 45 | TD 0 0 0 0 | Avg. 10.8 7.4 5.3 3.2 |
| Kickoff Returns Garry Coles Willie Milhouse Justin Gannon Josue Paul Tyrone Collins | Team SHU DUQ ALB CCS WAG | GP 11 10 12 10 11 | Re 2: 3: 2: 2: 2: | 5 3 0 9 | Yds. 624 511 657 589 446 | TD 0 0 1 1 | Avg. 25.0 22.2 21.9 20.3 20.3 |
| Interceptions Dave Casale Michael Landers Andre Isla Dominique Rose Akeem Moore | Team ALB RMU SHU CCS DUQ | GP 12 11 10 11 10 | - | t. 7 5 4 4 3 | Yds. 52 41 6 90 111 | TD 1 0 1 1 0 | Int/G 0.58 0.45 0.40 0.36 0.30 |
| Tackles Scott Lewis Nathan Totino Alex DiMichele Matthew Parker Jason Haskins | Team SFP DUQ RMU SFP WAG | GP 11 10 10 11 11 | 5 6 7 4 | A 53 50 71 13 22 | Total 142 110 116 122 102 | Avg. 12.9 12.2 11.6 11.1 9.3 | |

2008 NEC All-Conference Selections

WAG 11

2236

58

38.6

First Team Offense

Kyle Muir

| QB | Dale Fink, Sacred Heart |
|----|-------------------------------|
| RB | David McCarty, Albany |
| RB | David Sinisi, Monmouth |
| WR | Tim Bush, Albany |
| WR | Steve Tedesco, Sacred Heart |
| TE | John Nalbone, Monmouth |
| OL | Cody Kekipi, St. Francis, Pa. |
| OL | Nick LoCastro, Monmouth |
| OL | Raphael Nguti, Albany |
| OL | Kevin Sterling, Monmouth |
| OL | Shawn Wright, Monmouth |
| | |

First Team Defense

| DL | Robert Brown, Wagner | | | |
|--------------------------|-----------------------------------|--|--|--|
| DL | Tom Pandolf, Albany | | | |
| DL | Ray Saunders, Central Conn. State | | | |
| DL | Kevin Walsh, Monmouth | | | |
| LB | Justin Brancaccio, Albany | | | |
| LB | Scott Lewis, St. Francis, Pa. | | | |
| LB | Nathan Totino, Duquesne | | | |
| DB | Dave Casale, Albany | | | |
| DB | Michael Landers, Robert Morris | | | |
| DB | Alondre Rush, Central Conn. State | | | |
| DB | Dave West, Albany | | | |
| | | | | |
| First Team Special Teams | | | | |
| PK | Fred Weingert, Monmouth | | | |

...

- Р Chris Lynch, Albany
- RS Garry Coles, Sacred Heart

Second Team Offense

Brett Burke, Monmouth QB

- RB James Mallory, Central Conn. State RB
 - Myles Russ, Robert Morris Sherrod Evers, Robert Morris
- WR WR Omar Winston, St. Francis, Pa.
- ΤE Sean Bunevich, Duquesne
- OL Ryan Arroyo, Sacred Heart
- OL Jon Leible, Albany
- OL Kevin Richards, Albany
- OL Nik Schultz, Albany
- OL Justin Smith, Sacred Heart

Second Team Defense

- DL Eddie Delaney, Albany DL Ernie Greywacz, Central Conn. State DL Bill O'Brien, Sacred Heart
- DL Mark Szymanski, Robert Morris
- LB Mike Cooke, Central Conn. State
- LB Alex DiMichele, Robert Morris LB
- Matthew Parker, St. Francis, Pa.
- DB Ayo Falae, Monmouth DB
- Stefen Gage, Wagner DB
- Andre Isla, Sacred Heart
- Dominique Rose, Central Conn. State DB

Second Team Special Teams

- Joe Schroeder, Sacred Heart PΚ
- Р Bobby Fuller, St. Francis, Pa.
- RS Justin Gannon, Albany



Raphael Nguti **POSTSEASON AWARDS**

Offensive Player of the Year: RB David Sinisi, Monmouth

Defensive Player of the Year: DT Kevin Walsh, Monmouth


Offensive Rookie of the Year: WR James O'Quinn, Robert Morris

Defensive Rookie of the Year: S Jose Gumbs, Monmouth

> Coach of the Year: Bob Ford, Albany

AP Division I FCS All-America: David Sinisi, Monmouth (third team) Kevin Walsh, Monmouth (third team)

AFCA Division I FCS All-America: Raphael Nguti, Albany John Nalbone, Monmouth





DE Marc Wargo



S Jake Ciccarello

Great Dane Awards

The University at Albany's Department of Athletics hosts the Great Dane Awards every May as a celebration of the current academic year's athletic achievements. The most valuable players on each of the 19 intercollegiate teams for men and women are recognized, along with members of the UAlbany Athletic Director's and Athletic Academic Honor Rolls and the Student-Athlete Advisory Committee. Featured award presentations include the Presidential Scholar-Athlete Awards and ECAC Merit Medal recipients.

Baseball's Chris Ott, lacrosse's Renee Levitin and field hockey's Vanessa Walter received the 2008-09 Presidential Scholar-Athlete Awards as the senior male and female athletes with the highest cumulative grade point average. Soccer's Steward Ceus and field hockey's Ashley Ross were given ECAC Merit Medals which are awarded to the school's top senior male and female student-athletes who have shown classroom excellence and as competitive athletes.




UAlbany's 2009 senior class was recognized prior to the eighth annual Great Dane Awards, an annual celebration of the current academic year's athletic achievements.





The National Football League's New York Giants made the University at Albany their summer training camp home in March 1996. UAlbany has played host to the second longest stint of any Giants' training camp. New York Giants training camp, which is averaging more than 32,000 fans per year, begins in July and continues for a four-week period. The camp attendance record of 45,040 was established in 2004.



• A skyline view of downtown Albany

ALBANY NEW YORK'S CAPITAL

Albany, the state capital of New York, offers something for everyone, and is the center of a region remarkable for its natural and cultural resources.

The Capital District area represents the cities of Albany, Schenectady and Troy, and has a population of approximately 875,000. Within a short distance are the Berkshires, the Catskills and the Adirondacks, the largest wilderness area east of the Mississippi River.

Major ski areas such as Killington, Gore, Hunter, Bromley, Stratton and Mt. Snow are within easy commuting distance. Saratoga Springs, 25 miles to the north, is internationally known as a sports, concert, and cultural center, and features outstanding thoroughbred and harness racing at Saratoga Race Track.

Geographically, the city of Albany is only 150 miles from New York City, 175 miles from Boston, and 225 miles from Montreal in Canada. The New York State Thruway and two major interstate highways intersect one mile from the main campus. Bus, rail, and air terminals are all within ten minutes of the University.

Designated an All-America City by the National Civic League in 1991, Albany is dominated by the Nelson A. Rockefeller Empire State Plaza, a billion-dollar complex. It includes government buildings, a convention center, the state museum, and the state library.

Directly across from the Plaza stands the State Capitol Building. This majestic five-story structure, in existence since 1879, houses the governor's offices and the chambers of the State Senate and Assembly.

The Plaza has spurred the renovation of a large portion of historic downtown Albany. You will enjoy exploring the cosmopolitan area of old townhouses, boutiques and restaurants, or attending major sports, entertainment or cultural events at the Times Union Center, the host site for the 2001 NCAA Division I Ice Hockey Frozen Four, 2002 NCAA Division I Wrestling Championships, and 2003 NCAA Division I Men's Basketball East Regional.

This \$65.4 million arena seats approximately 17,500 with a 1,700-car parking facility. Times Union Center hosts nearly 200 events a year including professional basketball and hockey games, arena football, rock concerts, trade shows, and conventions. The arena previously hosted UAlbany's spring commencement.

The City of Albany has experienced unprecedented progress and development during the past fifteen years. Over \$1 billion in economic development projects have been implemented. The historic link between downtown Albany and the Hudson River was restored with the opening of the Hudson River Way Pedestrian Bridge and the construction of a multi-purpose amphitheatre at the Corning Park. The restoration of the historic Palace Theatre now provides a venue that complements the Times Union Center as a host to world class entertainers and cultural events.

Four major malls and shopping centers, including Crossgates, Stuyvesant Plaza and Colonie Center, fall within one mile of campus. Nightlife in Albany is lively with concerts, movies, theatre, dancing, and just about every kind of restaurant or eatery you can imagine. Most attractions or activities are a short walk or accessible through the local bus system.

88