

GENERAL INFORMATION • Quick Facts/Team Preview	2-3 4-5 4-15
COACHES/STAFF • Head Coach Aaron Johnston • Assistant Coaches Katie Falco and Emilee Gusso • Assistant Coaches Chad Oletzke and Deb Remmerde • Support Staff/Administration	18-20 21 22
JACKRABBIT PLAYERS • Alison Anderson • Maria Boever • Ketty Cornemann • Macie Michelson • Kristin Rotert • Jennifer Schuttloffel • Vanessa Johnson • Jennie Sunnarborg • Jill Young • Cala Westergard, Leah Dietel • Ashley Eide, Tara Heiser • Katie Lingle, Stephanie Paluch	28-29 30-31 34-35 36-37 38-39 40-41 42-43 44-45 46
2009-10 OPPONENTS • Opponent Information • Series Records • The Summit League • Preseason Polls	50-56 57
2008-09 SEASON REVIEW • Season Recap • Game-By-Game Results • Statistics • Box Scores • Summit League Championship Recap • NCAA Tournament Recap • Departed Seniors • Summit League Statistics • Summit League Awards	64 65 67-71 72-73 74-75 76-77
HISTORY • Year-By-Year Scores • Postseason History • Record Book • Season-By-Season Leaders • 1,000-Point Club • Letterwinners • All-Time Award Winners • Academic Awards	82-86 87 88-89 90-92 93-97 98

200 copies of the 2008-09 SDSU Women's Basketball Media Guide were produced by Jason Hove and the Jackrabbit Sports Information Service at a cost of \$x.xx per copy. Photos credited to Eric Landwehr, South Dakota State University Relations, and Ty Carlson, student photographer.

2009-10 PREVIEW

SOUTH DAKOTA STATE UNIVERSITY INFORMATION

LOCATION: Brookings, S.D.
ENROLLMENT: 12,376 (fall 2009)
COLORS: Yellow and Blue
NICKNAME: Jackrabbits
AFFILIATION: NCAA Division I
CONFERENCE: The Summit League
ARENA: Frost Arena (6,500 capacity)

ADMINISTRATION

PRESIDENT: Dr. David Chicoine ALMA MATER: South Dakota State, 1969

ATHLETIC DIRECTOR: Justin Sell
ALMA MATER: Bowling Green (Ohio), 1991

OFFICE PHONE: (605) 688-6388 ASSOCIATE AD-COMPLIANCE/SENIOR WOMAN ADMINISTRATOR: Kathy Heylens OFFICE PHONE: (605) 688-5308

ASSOCIATE AD-DEVELOPMENT: Mike Burgers

OFFICE PHONE: (605) 697-7475
ASSOCIATE AD-INTERNAL: Rob Peterson
OFFICE PHONE: (605) 688-6287
NCAA FACULTY REP.: Mylo Hellickson

TEAM INFORMATION

2008-09 OVERALL RECORD: 32-3 SUMMIT LEAGUE RECORD: 17-1

Home Record: 14-0 Away Record: 12-1

NEUTRAL-COURT RECORD: 6-2

LETTERWINNERS RETURNING/Lost: 9/4

STARTERS RETURNING: 4/1
ALL-TIME RECORD: 751-333
NCAA DIVISION I TOURNAMENT
APPEARANCES: One/2009

Women's NIT Appearances: Two/2007,

2008

The South Dakota State University women's basketball team enters the 2009-10 season with high expectations as it attempts to repeat as champions of The Summit League.

The Jackrabbits return four starters from the 2008-09 squad that won both the regular season and postseason league titles en route to a 32-3 overall record and a berth in the NCAA Tournament for the first time at the Division I level. SDSU also attained its first national ranking as a D-I squad, climbing as high as 14th in the *USA Today*/ESPN Coaches' Poll.

The past success led the Jackrabbits to be a near-unanimous pick to repeat as Summit League champions, as selected by the annual preseason poll of league coaches, sports information directors and media, which was released in October. The Jackrabbits received 25 of the 27 first-place votes.

Although South Dakota State does not have a player on the preseason all-Summit League First Team, four Jackrabbit players received preseason accolades by being named to the second team: senior forwards Maria Boever and Ketty Cornemann, junior guard/forward Kristin Rotert and sophomore guard Jill Young.

Boever, a 6-foot-1 senior forward from Worthington, Minn., earned honorable mention all-Summit League honors last season after averaging 10.0 points and 6.0 rebounds per game, while shooting 51.1 percent from the field. A starter in 25 of the 30 games in which she played, Boever scored in double figures 14 times and added a pair of double-digit rebounding performances.

Boever is poised to become the 27th member of the Jackrabbit 1,000-Point Club as she enters the season with 891 points.

A 5-11 senior forward, Cornemann earned all-Summit League second-team recognition during the 2008-09 season. One of only two Jackrabbits to start all 35 games, she reached double figures 13 times en route to averaging 8.2 points and 3.1 rebounds per game.

Rotert, a 6-foot junior wing, was another honorable mention all-league performer after averaging 10.1 points and 3.0 rebounds per game in 30 starts. She ranked second on the team with 60 three-pointers and had the tendency to rise to the occasion in big games, posting double figures for scoring 17 times.

Young, a 5-7 sophomore guard, earned Summit League Sixth Woman of the Year honors and a spot on the Summit League All-Newcomer Team after ranking second on the team in scoring at 10.2 points per game. The Mitchell native established a Jackrabbit freshman record with 82 three-pointers. She also ranked third among NCAA Division I players in three-point shooting, connecting on 46.1 percent of her attempts.

The other returning starter is junior point guard Macie Michelson, who led the team to a 16-1 record when she was in the starting lineup last season. Despite missing 10 games with a hand injury, Michelson still ranked third on the team with 64 assists and finished fifth with 31 steals, while averaging 5.6 points per game.

While the Jackrabbits had the luxury of bringing a number of seasoned veterans off the bench last season, SDSU will rely on a number of underclassmen to fill reserve roles this season.

Of the 15 players on the roster, five are true freshmen, one is a redshirt freshman, three are sophomores, three are juniors and three are seniors.

Should Young move into a starting role, the top returning scorer off the bench would be sophomore forward Jennie Sunnarborg, who averaged 3.3 points per game in 24 appearances.

The Jackrabbits will look for an expanded role for sophomore guard Vanessa Johnson, who

2009-10 ROSTER

No.	PLAYER	YEAR	Неіднт	Pos.	Hometown
2	Macie Michelson **	Jr.	5-6	G	Lynd, Minn. (Marshall High School)
4	Tara Heiser	Fr.	5-9	G	Watertown, S.D. (Watertown High School)
5	Vanessa Johnson *	So.	5-9	G	Hartford, S.D. (West Central High School)
10	Jill Young *	So.	5-7	G	Mitchell, S.D. (Mitchell Christian High School)
12	Alison Anderson ***	Sr.	5-7	G	New Richland, Minn. (NRHEG High School)
14	Kristin Rotert **	Jr.	6-0	G/F	Salem, S.D. (McCook Central High School)
15	Steph Paulch	Fr.	5-9	G	Pierre, S.D. (T.F. Riggs High School)
20	Jennifer Schuttloffel **	Jr.	5-11	F	Sioux Falls, S.D. (Roosevelt High School)
21	Leah Dietel	Fr.	6-1	F	Jordan, Minn. (Jordan High School)
22	Ketty Cornemann ***	Sr.	5-11	F	Yankton, S.D. (Yankton High School)
30	Ashley Eide	Fr.	5-9	G/F	Sioux Falls, S.D. (Washington High School)
31	Jennie Sunnarborg *	So.	6-2	C	Osseo, Minn (Osseo High School)
33	Cala Westergard	R-Fr.	6-3	C	Charles City, Iowa (Charles City High School)
40	Maria Boever ***	Sr.	6-1	F	Worthington, Minn. (Worthington High School)
42	Katie Lingle	Fr.	6-2	C	Pierre, S.D. (T.F. Riggs High School)
	*indicates number of letters earned				

missed nearly half the season due to injury. Johnson averaged only 0.6 points per game during the 2008-09 season, but will provide the Jackrabbits with another perimeter shooting threat.

As a team, the Jackrabbits set a school record with 291 three-pointers, finishing fifth in Division I with an average of 8.3 per game.

Other returning bench players include senior point guard Alison Anderson (1.1 ppg) and junior forward Jennifer Schuttloffel (1.7 ppg).

Of the six players in the freshman class, four are from the state of South Dakota. Ashley Eide (Sioux Falls), Tara Heiser (Watertown) and Steph Paluch (Pierre) will fill guard slots, while Katie Lingle (Pierre) will back up in the post. Rounding out the freshman class are Jordan, Minn., native Leah Dietel at forward and redshirt freshman post player Cala Westergard.

Eide and Heiser each played on state championship teams in high school, while Dietel, Paluch and Lingle led their respective high school squads to runner-up finishes.

A native of Charles City, Iowa, Westergard has not played in anything but an exhibition game since her junior year of high school as she missed her senior year of high school due to injury.

The Jackrabbits will again play a difficult slate of non-conference games in preparation for the Summit League schedule.

Of SDSU's first nine non-conference games, eight will be against an opponent that played in the postseason a year ago, starting with the Nov.

13 season opener against fellow NCAA Tournament qualifier Gonzaga (Wash.). Six more games would be against NCAA Tournament teams should the Jackrabbits meet Virginia in the second round of the Junkanoo Jam Nov. 27 in the Bahamas.

Three of SDSU's opponents are ranked in the top 25 of either the Associated Press or ESPN/USA Today preseason poll: Arizona State (16/11), Virginia (14/18) and Middle Tennessee State (24/RV).

The Jackrabbits will begin defense of their Summit League crown Dec. 5 at Western Illinois. SDSU has dominated Summit League play since joining the 10-member conference at the start of the 2007-08 season. In winning back-to-back outright regular season titles, the Jackrabbits have compiled a 33-3 record against league foes, including a perfect 18-0 mark at home.

Overall, the Jackrabbits have won 14 consecutive games after posting the first undefeated home season in program history during the 2008-09 campaign. SDSU has won 34 consecutive regular season home games, while turning in a 106-7 record at Frost Arena since the start of the 2001-02 season.

In all, SDSU is scheduled to play 14 home games during the 2009-10 season, including the renewal of the rivalry with the University of South Dakota on Feb. 15. The two in-state programs have not met since the 2003-04 season — SDSU's last at the Division I level.

The Summit League Championship returns to Sioux Falls March 6-9.

RETURNING STATISTICAL LEADERS

STATISTICAL LEADERS				
SCORING AVERAGE				
• Jill Young (2)	10.2			
• Kristin Rotert (3)	10.1			
• Maria Boever (4)	10.0			
REBOUNDING AVERAGE				
• Maria Boever (2)	6.0			
• Ketty Cornemann (4)	3.1			
• Kristin Rotert (5)	3.0			
FIELD GOAL PERCENTAGE				
• Maria Boever (2)	.511			
• Jill Young (5)	.438			
• Ketty Cornemann (6)	.376			
THREE-POINTERS				
• Jill Young (1)	82			
• Kristin Rotert (2)	60			
• Ketty Cornemann (4)	32			
FREE THROW PERCENTAGE				
• Kristin Rotert (2)	.794			
• Jill Young (3)	.769			
• Ketty Cornemann (4)	.700			
Assists				
• Macie Michelson (3)	67			
• Kristin Rotert (4)	63			
• Jill Young (T-5)	51			
STEALS				
• Maria Boever (2)	37			
• Macie Michelson (5)	31			
BLOCKED SHOTS				
• Maria Boever (2)	22			
• Jennie Sunnarborg (3)	14			
Note: Rank on team during 2008-09 season in parentheses				

2009-10 SCHEDULE

*ORAL ROBERTS (Okla.)

NOVEMBER			JANUARY (cont.)			
1	WAYNE STATE (Neb.) [exhibition]	3 p.m.	9	*at Southern Utah	5 p.m. MT	
5	MINN. STATE, MANKATO [exhibition] 7 p.m.	11	*at UMKC	7 p.m.	
13	GONZAGA (Wash.) [Shrine Game]	7 p.m.	16	*at North Dakota State	7 p.m.	
15	at Arizona State	2 p.m. MT	23	*OAKLAND (Mich.)	5 p.m.	
19	at Illinois State	7:05 p.m.	25	*IPFW	7 p.m.	
22	WESTERN KENTUCKY	2 p.m.	30	*at Oral Roberts (Okla.)	2:05 p.m.	
26-27	at Junkanoo Jam; Grand Bahama Isla	and				
26	vs. Charlotte (N.C.)	noon ET	FEBR	UARY		
27	vs. Indiana or Virginia	5:45/8 p.m. ET	1	*at Centenary (La.)	7 p.m.	
			6	*UMKC [Pork Classic]	5 p.m.	
DECE	MBER		8	*SOUTHERN UTAH	7 p.m.	
5	*at Western Illinois	4:30 p.m.	13	*NORTH DAKOTA STATE	5 p.m.	
7	*at IUPUI	7 p.m. ET	15	SOUTH DAKOTA	7 p.m.	
13	MIDDLE TENNESSEE STATE	noon	20	*at IPFW	noon ET	
19	at Utah	1 p.m.	22	*at Oakland (Mich.)	6:30 p.m. ET	
22	at Iowa	7 p.m.	27	*IUPUI [Corduroy Classic]	5 p.m.	
28	NORTHERN IOWA	7 p.m.				
			MAR	CH		
JANUARY			1	*WESTERN ILLINOIS	7 p.m.	
2	*CENTENARY (La.) [Lamb Bonanza]	5 p.m.	6-9	Summit League Championship; S	Sioux Falls	

7 p.m.

*Summit League game; all times Central unless noted

2009-10 JACKRABBIT BASKETBALL

FACILITIES





As the South Dakota State University women's basketball team has grown into a championship-caliber team at the Division I level, so have the team's facilities.

Recent improvements included moving the team into a new locker room during the 2007-08 season as part of a Stanley J. Marshall HPER Center expansion project that included the addition of locker rooms for volleyball and women's swimming.

In the fall of 2008, a new team room and lounge opened on the lower level of the HPER Center, adjacent to Frost Arena. Team rooms play a vital role in allowing space to prepare for upcoming games, study between classes and to also gather as a team to form the bond that allows them to be champions on and off the court.

Student-athlete facilities will be further enhanced later this fall with the completion of the Dykhouse Student-Athlete Center. Located in the north end zone of Coughlin-Alumni Stadium, the Dykhouse Student-Athlete Center will house an academic center for use by all Jackrabbit student-athletes, as well as new locker room and training facilities for the SDSU football team.

Construction on the Dykhouse Student-Athlete Center marks the first stage of a master plan to dramatically modernize athletic facilities at SDSU.

The \$6 million donated by Sioux Falls bankers Dana Dykhouse and T. Denny Sanford in the fall of 2007 set in motion the construction of the first major athletic building on campus since Frost Arena in 1973.

Top: A new women's basketball team room and team lounge were completed in time for the 2008-09 season on the lower level of the Stanley J. Marshall HPER Center. Bottom: An academic center for all Jackrabbit student-athletes will be included in the Dykhouse Student-Athlete Center, which is scheduled to be completed later this fall.



2009-10 JACKRABBIT BASKETBALI

The Jackrabbit women's basketball team holds a decisive home-court advantage in Frost Arena, named after former Jackrabbit coach and athletic director R.B. "Jack" Frost.

Frost served as athletic director and professor and head of the physical education department from 1947 until 1960. He also was an international leader in recreation, health and physical education

Frost Arena, which is part of the Stanley J. Marshall HPER Center, now seats approximately 6,500 fans for basketball. The addition of chair-back lower-level seating prior to the 1992-93 season, as well as the addition of chair-back seating in the lower level end zones and new student bleachers in the summer of 2004, have reduced seating from the original all-bleacher capacity of 9,500.

In the fall of 2005, Frost Arena was included with Coughlin-Alumni Stadium in a \$3 million Daktronics scoreboard project. The Frost Arena portion includes a four-sided scoreboard with four ProStar® video screens measuring 12 feet by seven feet, two ProAd® displays measuring 60 feet long by four feet high and a new full-color digital ProTable® scorers table.

Widely regarded as the finest arena with the best athletics atmosphere in the state, Frost Arena also is home to the Jackrabbit men's basketball, volleyball and wrestling teams. It was the site of the 2003 NCAA Division II North Central Regional women's basketball tournament. Postseason basketball returned to Frost Arena in 2007 as two rounds of the Women's NIT were played in front of capacity crowds.

Frost Arena also has been the site of six North Central Regional men's basketball tournaments, four NCAA Division II Wrestling National Championships, as well as the South Dakota Class AA Girls' Basketball State Tournament in 2006 and 2009.

In addition, Frost Arena is the site of SDSU graduation ceremonies, the annual Wacipi pow-wow, concerts and numerous other campus events.

FROST ARENA



Ground was broken Sept. 22, 1970, with the cornerstone placed by Gov. Richard Kneip on Oct. 2, 1971. Final cost of the building was \$3,685,000, with the difference made up by gifts and donated items.

JACKRABBITS AT FROST ARENA

15-1

2000-01

2001-02

JACKRA	BBIIS F	KI FRUSI	AREIVA	•	
1976-77	12-3	1989-90	10-4	2002-03	18-1
1977-78	5-3	1990-91	9-4	2003-04	13-1
1978-79	8-3	1991-92	12-2	2004-05	10-1
1979-80	10-3	1992-93	10-4	2005-06	9-1
1980-81	7-3	1993-94	10-4	2006-07	14-1
1981-82	9-6	1994-95	12-2	2007-08	14-1
1982-83	8-3	1995-96	13-1	2008-09	14-0
1983-84	4-6	1996-97	9-4	Totals	349-92
1984-85	10-4	1997-98	10-5	N. CDCIII	1
1985-86	7-5	1998-99	11-2	Note: SDSU bega Arena in February	
1986-87	11-4	1999-2000	9-4		which games were

1987-88

1988-89

played at home or on the road prior to

the 1976-77 season.

14-1



EXCELLENCE



With a record enrollment of 12,376 students in the fall of 2009, South Dakota State University is the state's largest institution of higher education. Students from all 50 states and more than 40 nations attend SDSU, which is a public, land-grant institution.

Nearly 70,000 degrees have been granted since the college was chartered in 1881. Degrees are offered through these nine colleges:

- Agriculture and Biological Sciences
- Arts and Sciences
- Education and Counseling
- Engineering
- Family and Consumer Sciences
- General Studies
- Nursing
- Pharmacy
- Graduate School

SDSU also offers degree programs through the University Center in Sioux Falls. Evening, RDTN, Internet and off-campus courses are coordinated through the Office of Continuing and Extended Education.

More than 200 majors, minors and options are available at SDSU with more than 2,500 different course offerings. Students also have the ability to choose from more than 200 clubs and organizations active on campus.

Master's degrees are offered in more than 30 areas and doctorates are available in eight fields.

SDSU maintains a student-faculty ratio of 18:1.

More than 2,000 people are employees of SDSU, and the University's total operating budget was nearly \$208 million in Fiscal Year 2008.

The Coughlin Campanile pictured in the foreground is South Dakota State University's most recognizable landmark. The university is undergoing rapid growth both in terms of enrollment and building projects.





South Dakota State University is experiencing unprecedented growth, both in enrollment and building projects.

Projects recently completed or currently under way include:

- The \$48 million, 144,000-square-foot Avera Health and Science Center;
- Harding Hall South, a 30,000-square-foot building that will house an expansion within the College of Engineering;
 - The \$6 million Dykhouse Student-Athlete Center;
- Caldwell Hall, with work beginning on additional suite-style residence halls;
 - A \$7.8 million campus wellness center.

Additional facility projects and enhancements to academic programs are being identified through the SDSU Foundation's "It Starts With State" campaign, a comprehensive fund-raising inititative designed to raise \$190 million over the next several years.

Below: An artist's rendering of a new suite-style residence hall complex under construction near the Rotunda Green. Above Right: The new Community Wellness Center opened in the fall of 2008. Below Right: The Avera Health and Science Center is currently under construction.




PROGRESSIVE





INNOVATIVE



The Innovation Campus at South Dakota State University is the state's first and only university-affiliated research park. Located on 125 acres just east of campus, it provides an environment that will foster partnerships among the University, business, government and the community to grow the sciences and technology-based economy.

SDSU has the highest percentage of undergraduates involved in research of any South Dakota public university. SDSU is large enough to offer competitive research opportunities, yet small enough to foster student-faculty learning opportunities.

Major areas of research at SDSU include:

- Engineering and technology research into photovoltaic devices, nanotechnology, materials science, wind power, surface transportation systems, signal and image processing, water treatment, computer sciences, software engineering and computational science and statistics.
- Agricultural sciences research on crops and livestock, including food manufacturing, bio-based energy, economics and horticulture.
- Management and conservation of natural resources.
- Health sciences, nutritional sciences and wellness research programs in pharmaceutical sciences, nutrition and exercise physiology.
- Renewable energy research is developing bio-based energy technologies, while promoting diversification and environmental sustainability of America's agriculture.
- Over the next five years, \$69 million in federal funds is to be awarded to SDSU and six other universities to serve as Vanguard centers for the National Children's Study. The NCS will study more than 100,000 children across the country from conception to age 21.

Top: The first building of the Innovation Campus at South Dakota State University opened in 2008 and ground was broken on a second building in the spring of 2009. Bottom: SDSU offers more undergraduate research opportunities than any other university in the state



South Dakota State University currently offers 21 varsity sports with Jackrabbit teams competing at the NCAA Division I level. Football competes in the Division I Football Championship Subdivision Missouri Valley Football Conference, with 18 sports competing in The Summit League. Wrestling competes in the Western Wrestling Conference, while equestrian currently does not have conference affiliation. Following is a listing of sports currently offered at SDSU:

Women's Sports Men's Sports Basketball Baseball Cross Country Basketball Cross Country Equestrian Golf Football Indoor Track and Field Golf Outdoor Track and Field Indoor Track and Field Outdoor Track and Field Soccer Softball Swimming and Diving Swimming and Diving Tennis Tennis Wrestling Volleyball

EVOLUTION OF A NICKNAME

There are two theories as to how and why the Jackrabbit nickname evolved. The most common belief is that the name "Jackrabbits" came from a story and cartoon sketch that appeared in a Minneapolis newspaper following a 1905 football game between the University of Minnesota and South Dakota State College, as the university was then known. A reporter for the newspaper, knowing of the preponderance of jackrabbits in the Brookings area, was believed to have written that the SDSC team was as quick as jackrabbits. Many people believe that the school adopted the Jackrabbits as its official nickname from that beginning.

The other theory about the origin of the nickname is given in *The Jackrabbit*, SDSU's yearbook. There is a poem in the 1907 yearbook that puts forth the idea that the yearbook is called *The Jackrabbit* because a group of juniors wished to immortalize themselves by changing the name of the yearbook. Athletic teams followed suit, adopting the nickname.

Prior to the adoption of the Jackrabbit nickname, school athletic teams were known as the Barn Yard Cadets as SDSU was known as South Dakota State College of Agriculture and Mechanic Arts in 1907.

JACKRABBITS





2009-10 JACKRABBIT BASKETBALL

5. Dana (Neb.) (NAIA)3.585

6. Colorado College (III)......3.577

ACADEMIC EXCELLENCE

2005-06 DIVISION I TOP 10 HONOR ROLL 1. South Dakota State3.730 6. New Mexico3.424 7. Oakland (Mich.)3.402 3. Eastern Washington.....3.474 4. Valparaiso (Ind.)3.468 9. Northern Arizona......3.364 5. Montana State3.459 10. Wisconsin-Green Bay3.362 **ALL DIVISIONS** 1. South Dakota State (I)3.730 6. Westminster (Utah) (NAIA)3.577 2. Nebraska-Kearney (II)3.663 7. Pittsburg State (Kan.) (II)3.568 8. Millikin (Ill.) (III)3.560 3. Drury (Mo.) (II)......3.626 York (Neb.) (III)3.560

2006-07 DIVISION I TOP 10 HONOR ROLL

10. Indiana Wesleyan (NAIA)3.554

Note: Classification denoted in parentheses

5009-0/ DIVISION I	TOP TO HUNDR RULL
1. South Dakota State3.693	6. Oakland (Mich.)3.515
2. Northern Iowa3.624	7. Liberty (Va.)3.508
3. Saint Bonaventure (N.Y.)3.594	8. Eastern Washington3.471
4. Montana State3.557	9. Niagara (N.Y.)3.457
5. Brown (R.I.)3.517	10. Eastern Illinois
ALL DI	/ISIONS
1. South Dakota State (I)3.693	6. Indiana Wesleyan (NAIA)3.598
2. Hardin-Simmons (III)3.664	7. Saint Bonaventure (N.Y.) (I)3.594
3. McDaniel (Md.) (III)3.625	8. Oklahoma Christian (NAIA)3.591
4. Northern Iowa (I)3.624	9. Iowa Lakes (JUCO)3.590
5. Dana (Neb.) (NAIA)3.617	10. Lake Superior St. (Mich.) (II) 3.588
	Note: Classification denoted in parentheses

The South Dakota State University women's basketball team has set a standard of excellence both on the court and in the classroom in recent years.

The Jackrabbits began a string of three consecutive team grade-point average titles — not only in Division I but across all levels of women's college basketball — in 2005-06 with a 3.730 team GPA. SDSU repeated with a mark of 3.693 in 2006-07 and claimed its third title with a 3.669 team GPA during the 2007-08 academic year. In addition, the Jackrabbits finished second among Division I programs during the 2004-05 season with a 3.567 team GPA.

SDSU's team GPA streak came to an end as it was overtaken for the top spot in the Women's Basketball Coaches Association Academic Top 25 Team Honor Roll during the 2008-09 season.

The Jackrabbits still managed a third-place showing in the NCAA Division I rankings with a 3.571 team GPA and ranked 16th among all divisions, which includes NCAA Division I, Division II, Division III, NAIA and junior colleges. Indiana State took over the No. 1 spot in Division I with a 3.645 team GPA, earning the top ranking for the third time (also in 2002-03 and 2004-05). The University of North Dakota ranked second at 3.580.

SDSU was one of seven Division I teams in the WBCA's honor roll to make an NCAA Tournament appearance during the 2008-09 campaign. Only the Jackrabbits, who finished the season with a 32-3 overall record, and Kansas State advanced past the first round.

The Jackrabbits also received recognition on the WBCA Academic Top 25 Team Honor Roll during the 1999-2000 and 2003-04 seasons while competing at the NCAA Division II level.



2009-10 JACKRABBIT BASKETBALL

South Dakota State University seniors Ashlea Muckenhirn and Jennifer Warkenthien were named to the *ESPN The Magazine* Academic All-District VII Women's Basketball First Team during the 2008-09 season.

A native of Osceola, Wis., Muckenhirn was selected to the sevenmember first team with a perfect 4.0 grade-point average in sociology, while Warkenthien was honored on the first team with a 3.89 GPA in early childhood education. Warkenthien was later honored on the *ESPN The Magazine* Academic All-America Second Team and was named Summit League Scholar Athlete of the Year.

Muckenhirn and Warkenthien were two of 15 Jackrabbit student-athletes to earn *ESPN The Magazine* Academic All-District recognition during the 2008-09 academic year.

Others honored included:

- Ryan Berry, football;
- Kellyn Farrell, women's soccer;
- Amanda Frohling, women's track and field;
- Chelsea Goosen, women's soccer;
- Stacy Huss, women's track and field;
- Ben Jasinski, men's track and field;
- Erin Kasmarik, women's soccer (Academic All-America Second Team);
- Conrad Kjerstad, football;
- Kelly Larson, women's soccer;
- Kyle Minett, football (Academic All-America First Team);
- Trent Peterson, men's golf;
- Kevin Robling, football (Academic All-America Second Team);
- Jason Stripling, wrestling

In the most recent census conducted by the NCAA, Jackrabbit student-athletes registered a 79 percent academic success rate. Nearly 60 percent of SDSU's 480 student-athletes maintained a cumulative grade-point average of 3.0 or higher. Of those 286 student-athletes, 132 compiled GPAs between 3.50 and 4.0.

ACADEMIC EXCELLENCE

2007-08 DIVISION I	TOP 10 HONOR ROLL			
1. South Dakota State3.669	6. Northern Iowa3.535			
2. Kansas State3.652	7. Eastern Illinois3.475			
3. Indiana State3.591	8. Manhattan (N.Y 3.430			
4. Eastern Washington3.584	9. Utah Valley State3.419			
5. Western Carolina3.543	10. Northern Colorado3.414			
ALL DIVISIONS				
1. South Dakota State (I)3.669	6. Michigan Tech (II)			
2. Concordia (Neb.) (NAIA) 3.667	7. Concordia (Wis.) (III) 3.637			
3. Westminster (Utah) (NAIA)3.653	8. Messiah (Pa.) (III)			
4. Kansas State (I)	9. Oklahoma Christian (NAIA)3.623			
5. South Dakota (II)	10. Blue Mountain (Miss.) (NAIA)3.60			
	Note: Classification denoted in parentheses			

2	2008-09	DIVISION	ΙT	OP	10	HONOR	ROLL
1	Indiana State	3 64	5	6 N	Northern	Iowa	3 437

2.	North Dakota	3.580	7.	Manhattan (N.Y.)	3.432
3.	South Dakota State	3.571	8.	Western Carolina	3.428
4.	Montana State	3.501	9.	Eastern Washington	3.422
5	Rowling Green (Ohio)	3 470	10	New Mexico	3 414

ALL DIVISIONS						
1. Dana (Neb.) (NAIA)3.763	9. Michigan Tech (II)3.635					
2. Oklahoma Christian (NAIA)3.762	10. Maryville (Mo. (III)3.625					
3. St. Thomas Aquinas (N.Y.) (II)3.694	11. York (Pa.) (III)3.624					
4. Davenport (Mich.) (NAIA)3.663	12. Valley City St. (N.D.) (NAIA) 3.610					
5. Saint Martin's (Wash.) (II)3.668	13. Finlandia (Mich.) (III)3.592					
6. Concordia (Neb.) (NAIA)3.652	14. North Dakota (I)3.580					
7. Ashland (Ohio) (II)	14. Abilene Christian (Texas) (II)3.580					
8. Indiana State (I)	16. South Dakota State (I)3.571					



ACADEMIC OFFERINGS

ACADEMIC OVERVIEW

Following is a listing of the more than 200 majors, minors and options available in the classroom at South Dakota State University:

COLLEGE OF GENERAL STUDIES AND OUTREACH PROGRAMS

General Registration — the most popular freshman option

Liberal Studies (B.S.)

General Studies (A.A.)

Applied Technical Science (B.A.T.S.)

Applied Agriculture

General Supervision

General Technology

Industrial Sales

Industrial Supervision

Pre-Professional Programs

Pre-Chiropractic

Pre-Dental

Pre-Law

Pre-Medicine

Pre-Ministerial

Pre-Mortuary Science

Pre-Optometry

Pre-Physical Therapy

Pre-Physician's Assistant

Pre-Veterinary Medicine

COLLEGE OF AGRICULTURE AND BIOLOGICAL SCIENCES

Ag Business (B.S., Minor)

Ag & Resources Economics (B.S.)

Ag Education (B.S.) Ag Journalism (B.S.)

• Environmental Economics

Ag Marketing (Minor)

Ag Systems Technology (B.S., Minor)

- Business
- Environmental Systems
- Processing
- Production

Agronomy (B.S., M.S., Ph.D., Minor)

- Business
- Production
- Science

Animal Sciences (B.S., M.S., Ph.D., Minor)

- Business and Production
- Science

Atmospheric, Environmental and Water

Resources (Ph.D.)

Biology (B.S., Minor)

- Ecology
- Molecular/Cellular
- Organismal
- Pre-Professional

Biological Sciences (M.S., Ph.D.)

Botany (Minor)

Business Area Studies

Dairy Manufacturing (B.S.)

Dairy Production (B.S.)

- Business
- Science

Dairy Science (M.S.)

Entomology

Environmental Management (B.S.)

General Agriculture (A.S., B.S.)

Horticulture (B.S.)

- Business
- Production
- Science

International Agricultural Specialization

Landscape Architecture (B.S.)

Microbiology (B.S., Minor)

- Applied/Environmental
- Infectious Disease
- Molecular Biology

Park Management (B.S.)

Pest Management (Minor)

Plant Pathology (M.S.)

Pre-Veterinary Medicine

Range Science (B.S., Minor)

- Range Livestock Production
- Rangeland Ecology & Habitat Management
- Rangeland Resource Conservation

Rural Sociology (M.S., Minor)

Zoology (Minor)

COLLEGE OF ARTS AND SCIENCE

Accounting (Minor)

Aerospace Studies (Minor)

American Indian Studies (Minor)

Art (B.A., B.S., Minor)

- Art Education
- Fine Arts
- Painting/Printmaking
- Ceramics/Sculpture

Athletic Training (B.S.)

Biology (B.S., M.S., Minor)

- Ecology
- Molecular/Cellular
- Organismal
- · Pre-Professional

Business (Minor)

Chemistry (B.S., M.S., Ph.D., Minor)

Clinical Lab Technology

Communication Studies and Theatre

(B.A., B.S., Minor)

- Radio, TV and Film
- Speech Communications
- Speech Education
- Theatre

Communication Studies and

Journalism (M.S.)

Criminal Justice (Minor)

Economics (B.A., B.S., M.S., Minor)

Business Economics

English (B.A., M.A., Minor)

European Studies Program

French (B.A., Minor)

Geographic Information Systems (B.S.,

Minor)

Geography (B.S., M.S., Minor)

- Environmental Planning & Management
- Technical Geography Science

German (B.A., Minor)

Global Studies

Graphic Design (B.A., B.S.)

Health Education (Minor)

Health, Physical Education and Recreation

(B.S., M.S., Minor)

Health Promotion (B.S.)

History (B.A., B.S., Minor)

Journalism (B.A., B.S., Minor)

- Advertising
- Broadcast Journalism
- News-Editorial

Latin America Area Studies

Mathematics (B.S., M.S., Minor)

Microbiology (B.S., M.S., Minor)

Military Science (Minor)

Modern Language Business-Economics

Specialization Music (B.A., Minor)

- Choral Music
- Instrumental Music

Music Education (B.M.E.)

Music Merchandising (B.S.)

Philosophy (Minor)

Political Science (B.A., B.S., Minor)

Pre-Occupational Therapy





COLLEGE OF ARTS AND SCIENCE (cont.)

Pre-Physical Therapy Psychology (B.A., Minor)

- Applied Option
- Pre-Professional
- Psychological Services
- Teaching

Public Recreation (B.S., Minor)

Religion (Minor)

Sociology (B.A., B.S., Ph.D., Minor)

- Human Services
- Human Resources
- Social Work

Spanish (B.A., Minor)

Women's Studies (Minor)

COLLEGE OF EDUCATION AND COUNSELING

Career and Technical Education (B.S.)

Aviation

Counseling and Human Resource

Development (M.S.)

Curriculum and Instruction (M.Ed.)

Educational Administration (M.Ed.)

Career and Technical Education (B.S.)

Secondary Education Certification

Agriculture

Art (K-12)

Biology

Career and Technical Education

Chemistry

Computer Science

Economics

English

Family and Consumer Sciences

French

Geography

German (K-12)

Health, Physical Education and

Recreation (K-12)

History

Journalism

Mathematics

Music (K-12)

Physics

Political Science

Psychology

Sociology

Spanish (K-12)

Speech (Speech/Debate, Drama/

Theatre)

COLLEGE OF ENGINEERING

College of Engineering Agricultural and Biosystems Engineering (B.S.)

- Food and Bio-Materials
- Power and Machinery
- Structures and Environment
- Water and Natural Resources

Civil and Environmental Engineering (B.S.)

Computer Science (B.S., Minor)

Construction Management (B.S.)

Electrical Engineering (B.S.)

- Biomedical Engineering
- · Communications and Advanced Electronics
- Computers-Digital Hardware
- Image Processing
- Power Systems

Electronics Engineering Technology (B.S.)

Engineering (M.S.)

Engineering Physics (B.S.)

- Electrical Engineering
- Mechanical Engineering

Industrial Management (M.S.)

Manufacturing Engineering Technology (B.S.)

ACADEMIC OFFERINGS Mechanical Engineering (B.S.)

Physics (B.S., Minor)

- Professional Physics
- Science Education

Safety Management (B.S.)

Software Engineering (B.S.)

COLLEGE OF FAMILY AND CONSUMER SCIENCES

College of Family and Consumer Sciences Apparel Merchandising (B.S., Minor) Consumer Affairs (B.S., Minor)

Early Childhood Education (B.S.)

- Birth to age 8
- Cooperative programs in elementary education

Family and Consumer Sciences (M.S.)

Gerontology (Minor)

Hotel and Food Service Management (B.S.)

- Food Service Management
- Hotel and Hospitality Management

Human Development and Family

Studies (B.S.)

Human Development, Child and

Family Studies (Minor) Interior Design (B.S., Minor)

Nutrition, Food Science (B.S., Minor)

- Dietetics
- Food Science
- Nutrition

COLLEGE OF NURSING

College of Nursing Nursing (B.S., M.S.)

- · Accelerated Program
- RN Upward Mobility

Health Science (Minor)

Gerontology (Minor)

COLLEGE OF PHARMACY

Pharmacy (Pharm.D.)

For more information about South Dakota State University academic programs, call the Admissions Office at 1-800-952-3541, or (605) 688-6891.

ADMISSIONS E-MAIL

SDSU.Admissions@sdstate.edu

UNIVERSITY WEB SITE

www.sdstate.edu

ATHLETICS WEB SITE

www.GoJacks.com





2009-10 JACKRABBIT BASKETBALL

COMMUNITY-MINDED



Throughout the school year, the Jackrabbit women's basketball team takes an active role in Brookings and surrounding communities.

The team's recent community service activities include:

- Doing yard work, scraping and painting a house in Brookings as part of a Habitat for Humanity project;
- Participating in the Jackrabbit Caravan by visiting hospitals and nursing homes in Sioux Falls;
- Conducting the annual youth basketball Fast Break Clinic;
- Operating a skills booth at the annual Halloween Penny Carnival, with proceeds going to the Brookings D.A.R.E program;

In addition, the team hosts annual Shrine and Pink Zone™ games, which raise funds and awareness for Shriners Hospitals and breast cancer research, respectively. This season, the team also will hold a game jersey raffle with proceeds benefitting South Dakota Special Olympics.

Many other community service activities are organized through the SDSU Student-Athlete Advisory Committee (SAAC), whose mission is to enhance the total student-athlete experience by promoting opportunity for all student-athletes, protecting student-athlete welfare and fostering a positive student-athlete image.

People associated with Jackrabbit Athletics understand the important role South Dakota State University plays in the city of Brookings, as well as in the state of South Dakota. Because the athletics program and its student-athletes derive so much support — both financial and emotional — from the residents of the city, state, and region, importance is placed on giving back to the community through service projects, volunteering, and fund-raising for charitable organizations.

The entire Jackrabbit women's basketball team spent a Saturday at the start of the school year doing yard work and painting a house as part of a Habitat for Humanity project in Brookings.



2009-10 JACKRABBIT BASKETBALL

South Dakota State University boasts one of the most loyal basketball fan bases in the Upper Midwest.

During its memorable 2008-09 season in which it attained a national ranking at the Division I level for the first time, SDSU ranked 44th among D-I schools in home attendance with a school-record average home crowd of 2,803 fans. It marked the third consecutive season and sixth time in the last eight years that the Jackrabbits averaged more than 2,000 fans per home game at Frost Arena.

SDSU has led The Summit League in women's basketball attendance by a wide margin each of its first two seasons in the league. During the 2007-08 season, the Jackrabbits drew nearly 800 more fans per night than the nearest league schoool. That margin grew to more than 1,100 fans as the Jackrabbits compiled a 32-3 overall record en route to the league title.

Home attendance surged to a then-record 2,753 fans during the 2006-07 season in large part due to the Jackrabbits hosting a pair of games in the postseason Women's NIT. Both those matchups were played before capacity crowds — 5,719 versus Illinois State and 6,053 against Indiana.

Saturday doubleheaders return during Summit League play. SDSU will host five twinbills at Frost Arena this season with women's games beginning at 5 p.m., followed by men's contests at 7:30 p.m. Last season, three of the doubleheaders drew 4,000-plus fans, including a season-high 5,637 against Oakland in a game that decided the league regular season title.

SDSU completed its run at the NCAA Division II level during the 2003-04 season by leading the division with an average home attendance of 2,484 fans. That capped a string of nine straight seasons ranked in the top five for home attendance in Division II.

The Jackrabbit women's basketball team played before two capacity crowds during its 2007 Women's NIT posteason run. SDSU has led the Summit League in women's basketball attendance each of its first two seasons in the league and ranked in the top 50nationally during the 2008-09 season with a record average of 2,803 fans.

ATMOSPHERE



CROWDS OF 4,000 OR MORE

ATT.	OPPONENT	DATE	ATT.	OPPONENT	DATE
7,814	South Dakota	Jan. 16, 2003	4,596*	North Dakota State	Feb. 4, 2006
7,802	South Dakota	Jan. 9, 2004	4,590	South Dakota	Jan. 21, 1995
7,128	South Dakota	Feb. 20, 1998	4,491*	North Dakota State	Jan. 24, 2009
7,031	South Dakota	Feb. 16, 1996	4,377*	North Dakota State	Feb. 23, 2008
6,553	Augustana	Jan. 12, 2002	4,281	Augustana	Feb. 1, 1997
6,416	South Dakota	Jan. 25, 2002	4,237*	South Dakota	Mar. 17, 2003
6,053*	Indiana	Mar. 22, 2007	4,214	Northern State	Dec. 4, 1999
5,719*	Illinois State	Mar. 17, 2007	4,201	South Dakota	Feb. 26, 1999
5,637	Oakland	Jan. 31, 2009	4,162	Augustana	Jan. 29, 1994
5,444	South Dakota	Jan. 25, 1997	4,144	North Dakota State	Jan. 13, 1996
5,151	South Dakota	Feb. 11, 1994	4,132*	North Dakota State	Feb. 23, 2007
4,739*	North Dakota State	Jan. 22, 2005	4,062	Augustana	Feb. 6, 1999
4,699*	Creighton (Neb.)	Mar. 20, 2008	4,008	UMKC	Feb. 14, 2009
4,674	North Dakota State	Feb. 8, 2003	*Women's	game only — not part of o	loubleheader

MEDIA INFORMATION

CREDENTIALS

All requests for media credentials for SDSU women's basketball home games should be directed to sports information director Jason Hove at least 24 hours prior to the event.

Credentials will be mailed if requests are received a week or more in advance. Otherwise, credentials may be picked up at the Jackrabbit Ticket Office inside the Stanley J. Marshall HPER Center weekdays from 9 a.m. to 5 p.m., or at the Frost Arena will-call window one hour prior to the start of the event.

Only working media will be allowed access to press row at Frost Arena. Media requiring access to phone lines and Internet for photo or story transmission should contact the SDSU sports information office in advance of gameday to assist in seating assignments, etc.

All credentials are non-transferable.

The following guidelines apply specifically to Internet sites:

- No more than two people working for the official Web site of the opponent and/or its official conference site will be issued credentials.
- Web sites whose content centers around message boards and chat rooms where users can post anonymous information and/or rumors are ineligible for any consideration for credentials or access.
- Credentials will not be granted to any agency operating sites that are in any way affiliated with gambling, or to freelance or fan-based sites that are not affiliated with a legitimate news-gathering organization.

The final decision for credentials remains at the sole discretion of SDSU sports information personnel. Failure to abide by the guidelines outlined on this page may result in revocation of credentials.

BROADCASTS

All Jackrabbit women's basketball games during the 2009-10 season are scheduled to be broadcast live on KJJQ 910 AM and WNAX 570 AM, with Tyler Merriam calling the playby-play and Laurie Melum providing color commentary during home games. Select radio broadcasts also can be heard on KRKI 99.5 FM in Rapid City and KGFX 1060 AM in Pierre.

In addition, all radio broadcasts will be streamed to the Jackrabbit Extra subscription

CONTACT INFORMATION

Media inquiries for South Dakota State University women's basketball should be directed to Jason Hove, sports information director.

Office Phone: (605) 688-4623 Cell Phone: (605) 695-1827 Home Phone: (605) 692-1484 E-Mail: Jason.Hove@sdstate.edu Sports Info Fax: (605) 688-5999 service online at www.GoJacks.com.

Broadcasts begin approximately 30 minutes prior to the scheduled tipoff.

Coach Johnston will conduct a short postgame radio interview before meeting with other members of the media.

One complimentary phone line for visiting teams' radio broadcasts will be available at press row inside Frost Arena.

Video broadcasts of all Jackrabbit home games and select road games will be available via the Jackrabbit Extra at www.GoJacks.com. In addition, broadcasts of all home games and select road games will be aired on a tape-delay basis by cable providers Mediacom and Midcontinent Communications.

PHOTOGRAPHERS

Photographers (live and still) are asked to not interfere with the sight lines of spectators. By giving prior notification, a camera platform can be installed in the the upper level at mid-court behind the team benchesa. At court level, photographers must remain even with or behind the basket standards.

STATISTICS

The South Dakota State University Sports Information Office will keep official statistics and will distribute final statistics to teams and members of the media within 15 minutes after the conclusion of the game.

PRESS CONFERENCES

A post-game press conference will be held after home games in the Ginn Trophy Room located on the second floor of the Stanley J. Marshall HPER Center. The visiting team will go first, followed by SDSU players and coaches.

Press conferences also can be viewed on the Coughlin-Alumni Stadium video board.

ON THE WEB

The latest Jackrabbit news and updates can be viewed on the Internet at www.GoJacks.com, the official site of South Dakota State University athletics. Box scores, updated season statistics and a game recap will be posted within an hour after each game.

Live stats of all Jackrabbit home games also will be available through GoJacks.com.

ARENA DIRECTIONS

From North: From I-29, take Exit 133 west (right) onto the U.S. Highway 14 Bypass. Turn left (south) on 22nd Avenue. Continue on 22nd Avenue until 11th Street. Turn west (right) onto 11th. Frost Arena is inside the Stanley J. Marshall HPER Center, which is located at the intersection of 11th Street and 16th Avenue. General parking is located at the Performing Arts Center, Coughlin-Alumni Stadium and the lots directly south of the Warren E. Williamson Intramural Fields.

From South: From I-29, take Exit 132 west (left) on U.S. Highway 14 (Sixth Street). Turn



INTERVIEW POLICY

The South Dakota State University Sports Information Office will strive to comply with all legitimate interview requests for Jackrabbit coaches, student-athletes and administrators in a timely fashion.

Interview times for Coach Johnston and student-athletes can be arranged through the SDSU Sports Information Office, but must be arranged 24 hours in advance Monday through Thursday.

Media members should not contact student-athletes directly without prior approval — phone numbers of SDSU student-athletes will not be released. Media members should understand that all return calls will be made collect or via a toll-free number, unless the student-athlete does the interview from the sports information office.

Jackrabbit student-athletes will not be available for interviews prior to a contest the day of the game, but will be available for post-game interviews 10 minutes after the conclusion of contests by contacting a member of the sports information staff or coaching staff.

north (right) on 22nd Avenue. Continue on 22nd Avenue until 11th Street. Turn west (left) onto 11th Street. Turn west (right) onto 11th and proceed to 16th Avenue.

From East: Continue on U.S. Highway 14 (Sixth Street) to 22nd Avenue. Turn north (right) onto 22nd Avenue and continue until 11th Street. Turn west (right) onto 11th and proceed to 16th Avenue.

From West: From U.S Highway 14, proceed east on Highway 14 Bypass. Turn south (right) onto Medary Avenue. Turn east (left) onto North Campus Drive. At 16th Aveune, turn south (right) and proceed to designated parking areas.





10th Full Season Alma Mater: Gustavus Adolphus (Minn.), 1996

YEAR-BY-YEAR RECORD

SEASON	OVERALL	CONF
1999-2000	*4-2	4-2
2000-01	15-12	9-9
2001-02	28-9	12-6
2002-03	32-3	14-2
2003-04	26-7	11-3
2004-05	21-7	N/A
2006-06	19-9	N/A
2006-07	25-6	N/A
2007-08	23-7	16-2
2008-09	32-3	17-1
TOTALS	225-65	83-25
# NT 11 / 1		c c 1 ·

- * Named interim head coach for final six games of season
- 2003 Molten/Women's Division II Bulletin National Coach of the Year after leading SDSU to national championship
- 2006 and 2007 Division I Independent Coach of the Year
- 2008 and 2009 Summit League Coach of the Year
- Enters 2009 season second on SDSU career victories list with a 225-65 record
- Posted a 13-2 record in NCAA Division II postseason games
- Has compiled a 3-3 record in Division I postseason games, making two WNIT appearances (2007, 2008) and one NCAA Tournament appearance (2009)

AARON JOHNSTON

Head Coach

Entering his 10th season as head coach of the South Dakota State University women's basketball team, Aaron Johnston has taken the Jackrabbit program to the top of NCAA Division II and is leading SDSU to national prominence at the Division I level.

Johnston enters the 2009-10 season with a career record of 225-65 (.776 winning percentage), ranking second on the SDSU career victories list behind his predecessor, Nancy Neiber, who compiled a 301-140 record in 16 seasons from 1985-2000. Johnston posted his 200th career victory on Dec. 4, 2008, against Centenary (La.) His career totals have included a 33-3 record (.917 winning percentage) in Summit League regular season games and a 16-5 mark (.762 winning percentage) in postseason games.

The Summit League Coach of the Year in each of the Jackrabbits' first two seasons in the 10-team league, Johnston was named a finalist for the 2009 Naismith Award as the nation's top coach. SDSU tied a school record for victories in a season with 32 during the 2008-09 campaign and gained national attention by vaulting into the top 25 in December after non-conference victories over the likes of Wisconsin, Utah, Minnesota and Gonzaga (Wash.). The Jackrabbits were ranked in the final 13 *USA Today*/ESPN regular season coaches' polls, climbing as high as 14th in the coaches' poll and 16th in the Associated Press poll. SDSU finished the 2008-09 season ranked 19th in the coaches' poll.

Along the way to a 32-3 overall record, the Jackrabbits received national media coverage from CBS Sports, *USA Today*, ESPN.com and *The New York Times*.

Johnston laid the foundation to a successful transition to Division I by leading SDSU to three consecutive NCAA Division II Elite Eight appearances, including the first national championship in the program's history during the 2002-03 season.

During their championship run, which culminated with a 65-50 victory over Northern Kentucky in the NCAA Division II championship game in St. Joseph, Mo., the Jackrabbits compiled a school-record 32 wins against just three losses. SDSU also earned a share of its first-ever North Central Conference title with a 14-2 record in league play. After leading SDSU to unprecedented success, Johnston was named the 2003 Molten/Women's Division II Bulletin Coach of the Year.

The Jackrabbits attained much of the same success in the 2003-04 season, earning a share of their second consecutive North Central Conference title and winning the North Central Regional for the third consecutive year. SDSU finished the 2003-04 season with a 26-7 mark, falling to eventual national champion California (Pa.) in the first round of the NCAA Division II Elite Eight.

With South Dakota State moving up to NCAA Division I during the 2004-05 season, the Johnston-led Jackrabbits posted their fourth consecutive 20-win season, finishing with a 21-7 record. That mark included an 8-7 record against Division I opponents, highlighted by victories over NCAA Tournament qualifier Middle Tennessee State and Southeastern Conference opponents Alabama and Kentucky.

The Jackrabbits continued their rise in the Division I ranks with a 19-9 record in 2005-06, then put together a breakthrough campaign during the 2006-07 season by posting a 25-6 overall record and becoming the first team in transition to reach the postseason, reaching the quarterfinals of the Women's NIT. SDSU won WNIT home games against Illinois State and Indiana before falling at Wyoming.

Johnston led the Jackrabbits into another new era as South Dakota State began play in The Summit League during the 2007-08 season. SDSU continued its run of success by winning the Summit League regular season title — the program's first outright conference championship. The Jackrabbits completed a 16-2 mark in league play and 23-7 overall record for their sixth 20-win season in Johnston's eight years as head coach. The Jackrabbits posted a 12-game winning streak to conclude conference play and earn their second consecutive berth in the WNIT. However, SDSU's home-court advantage was not enough as the Jackrabbits fell to a hot-shooting Creighton (Neb.) squad, 76-69, in the tournament's first round.

SDSU repeated as Summit League regular season champions during the 2008-09 season, improving by one game to a 17-1 record in league play. The Jackrabbits went into the Summit League Championships as the No. 1 seed and lived up to their billing by winning the conference tournament in Sioux Falls, S.D., with three double-digit victories. SDSU overcame a 14-point halftime deficit in the championship game, rallying for a 79-69 victory over Oakland (Mich.).

With their conference tournament victory, the Jackrabbits became only the second team to earn a berth in the NCAA Women's Basketball Tournament in its first year of eligibility. Seventh-seeded SDSU opened NCAA

COACH JOHNSTON

Tournament play in Lubbock, Texas, with a 90-55 victory over Texas Christian, tying a school and tournament record with 16 three-pointers. The Jackrabbits were on the verge on reaching the Sweet 16 before falling in the final seconds to second-seeded Baylor (Texas), 60-58.

During their first three seasons at the Division I level, the Jackrabbits dominated the independent ranks by posting a 19-2 overall record against fellow D-I independents, including an 18-0 record the last two seasons. In both the 2005-06 and 2006-07 seasons Johnston was honored as the Division I Independent Women's Basketball Coach of the Year.

Johnston first became associated with the Jackrabbit women's basketball team when he spent the 1999-2000 season as assistant coach under Nancy Neiber. After Neiber took a leave of absence late in the season, Johnston coached the Jackrabbits to a 4-2 record in the final six games of the season as as SDSU finished the season with a 19-8 overall record, 11-7 in NCC play. One of the Jackrabbits' victories was over second-ranked and eventual national runner-up North Dakota State.


When the interim label was removed from his title on June 30, 2000, Johnston became the seventh head coach in the modern era of South Dakota State University women's basketball, which began in 1967.

In the 2000-01 season, his first full season as Jackrabbit head coach, Johnston led SDSU to a 15-12 overall record. That mark included a North Central Conference record of 9-9, which earned the Jackrabbits a berth in the seven-team Wells Fargo Finals conference postseason tournament.

During the 2001-02 season, Johnston led a Jackrabbit squad which included just two seniors and nine freshmen to SDSU's first-ever appearance in the NCAA Division II Elite Eight. The Jackrabbits compiled a 28-9 record, setting a then-school record for wins in a season.

Not only have Johnston's teams performed well on the court, they have excelled in the classroom. The Jackrabbits have finished no worse than third among Division I programs in the Women's Basketball Coaches Association's Academic Top 25 Team Honor Roll the past five seasons, and led all

divisions of women's basketball in team grade-point average three consecutive seasons (2005-06, 2006-07 and 2007-08).



A native of Pine Island, Minn., "A.J." earned a bachelor's degree in health and physical education from Gustavus Adolphus College in St. Peter, Minn. After serving one year as an assistant coach at North Dakota State College of Science in Wahpeton, he moved on to SDSU as a graduate assistant for the Jackrabbit men's basketball team for two seasons before becoming assistant women's coach. He also coached the SDSU golf teams one year.



2009-10 Jackrabbit Women's Basketball Media Guide

COACH JOHNSTON VERSUS THE OPPOSITION

	COACH	JOHNSTON VE	RSUS THE O
OPPONENT	RECORD	LAST MEETING	To the Control of
Alabama	3-0	2006-07 (W, 65-54)	
Arkansas State	1-1	2007-08 (77-67)	
Augustana (S.D.)	6-2	2003-04 (W, 107-64)	
Baylor (Texas)	0-2	2008-09 (L, 58-60)	PARIL AND
Bemidji State (Minn.)	4-0	2003-04 (W, 88-46)	
Bentley (Mass.)	1-0	2002-03 (W, 69-62 OT)	
Black Hills State	1-0	2000-01 (W, 98-76)	
Briar Cliff (Iowa)	2-0	2004-05 (W, 75-37)	1 1 1 1 1 1 1 1 1 1 1 1 1 1 1 1 1 1 1 1
Brown (R.I.)	0-1	2005-06 (L, 64-72)	
California (Pa.)	0-1	2003-04 (L, 79-96)	
UC Davis	2-0	2008-09 (W, 59-47)	
UC Irvine	1-0	2005-06 (W, 81-56)	
UC Riverside	1-1	2007-08 (W, 93-90 2OT)	
Cal State Bakersfield	2-0	2004-05 (W, 77-61)	
Cal State Stanislaus	1-0	2004-05 (W, 96-32)	
Centenary (La.)	4-0	2008-09 (W, 97-52)	
Central State (Ohio)	1-0	2005-06 (W, 86-31)	
Chadron State (Neb.)	1-0	2002-03 (W, 110-60)	
Colorado	1-1	2006-07 (W, 80-58)	
Colorado State	1-0	2005-06 (W, 82-75)	
Columbus State (Ga.)	1-0	2001-02 (W, 94-80)	E
Concordia-St. Paul (Minn.)	3-2	2004-05 (W, 79-62)	Tr. Was
Creighton (Neb.)	0-1	2007-08 (L, 69-76)	OPPONENT
Dakota Wesleyan	2-0	2003-04 (W, 89-65)	Northern Iowa
Doane (Neb.)	1-0 0-1	2004-05 (W, 86-48)	Northern Kentucky
Drake (Iowa) Ferris State (Mich.)	0-1 1-0	2005-06 (L, 52-54)	Northern State
Florida International	1-0 1-0	2004-05 (W, 100-48) 2005-06 (W, 60-56)	Oakland (Mich.) Oklahoma State
Fort Valley State (Ga.)	1-0	2001-02 (W, 75-56)	Oral Roberts
Grand Canyon (Ariz.)	1-0	2004-05 (W, 91-43)	Oregon
George Washington	0-1	2007-08 (L, 60-65)	Oregon State
Gonzaga (Wash.)	1-0	2008-09 (W, 78-64)	Purdue (Ind.)
Idaho State	1-0	2005-06 (W, 82-70)	Regis (Colo.)
Illinois	1-0	2008-09 (W, 62-60)	Rutgers (N.J.)
Illinois State	1-0	2006-07 (W, 61-48)	St. Cloud State (Minn.)
Incarnate Word (Texas)	1-0	2003-04 (W, 90-64)	San Jose State (Calif.)
Indiana	1-0	2006-07 (W, 60-53)	Sioux Falls
IPFW	9-0	2008-09 (W, 83-56)	Si Tanka-Huron
IUPUI	5-0	2008-09 (W, 68-53)	South Dakota
Kansas	1-0	2006-07 (W, 53-48)	Southeastern Oklahoma
Kennesaw State (Ga.)	1-0	2005-06 (W, 92-44)	Southern California
Kentucky	1-0	2004-05 (W, 57-55)	Southern Illinois
Long Beach State (Calif.) Loras (Iowa)	1-1 1-0	2006-07 (W, 85-41)	Southern Indiana
, ,		2004-05 (W, 93-45)	Southern Utah
Marquette (Wis.) Maryland	0-2 0-1	2006-07 (L, 63-80) 2008-09 (L, 56-68)	Southwest Minnesota St Texas A&M-Corpus Ch
Mesa State (Colo.)	1-0	2001-02 (W, 76-63)	Texas A&M-Internation
Metro State (Colo.)	1-0	2000-01 (W, 95-62)	Texas A&M-Kingsville
Middle Tennessee State	2-1	2006-07 (W, 72-61)	Texas Christian
Minnesota	2-0	2008-09 (W, 65-55)	Texas-Pan American
Minnesota-Crookston	1-0	2001-02 (W, 109-78)	Texas State
Minnesota-Duluth	3-1	2007-08 (W, 91-57)	UMKC
Minnesota-Morris	1-0	2001-02 (W, 106-31)	Upper Iowa
Minnesota State, Mankato	9-0	2003-04 (W, 96-53)	Utah
Minnesota State, Moorhead	3-0	2003-04 (W, 86-63)	Utah Valley State
Missouri	2-1	2008-09 (W, 55-50)	Valparaiso (Ind.)
Montana	1-0	2008-09 (W, 64-59)	Virginia
Morningside (Iowa)	4-1	2001-02 (W, 97-62)	Western Illinois
Nebraska	1-0	2005-06 (W, 68-49)	Western Kentucky
Nebraska-Kearney	3-0	2003-04 (W, 67-56)	Winona State (Minn.)
Nebraska-Omaha	7-2	2003-04 (W, 97-61)	Wisconsin
New Jersey Tech (NJIT)	2-0	2006-07 (W, 72-47)	Wisconsin-Eau Claire
North Dakota	4-10	2003-04 (W, 72-70 OT)	Wisconsin-Green Bay
NI 4 D 1 4 C4 4	14-6	2008-09 (W, 70-36)	Wisconsin-Milwaukee
North Dakota State			
North Dakota State Northern Colorado Northern Illinois	5-2 1-0	2002-03 (W, 77-59) 2004-05 (W, 67-42)	Wyoming TOTAL



OPPONENT	RECORD	LAST MEETING
Northern Iowa	2-0	2008-09 (W, 82-69)
Northern Kentucky	3-0	2003-04 (W, 73-58)
Northern State	4-1	2004-05 (W, 82-50)
Oakland (Mich.)	4-1	2008-09 (W, 79-69)
Oklahoma State	1-0	2004-05 (W, 89-61)
Oral Roberts	4-1	2008-09 (W, 77-49)
Oregon	2-0	2008-09 (W, 80-63)
Oregon State	0-1	2004-05 (L, 65-68)
Purdue (Ind.)	0-1	2004-05 (L, 50-57)
Regis (Colo.)	2-0	2002-03 (W, 107-71)
Rutgers (N.J.)	0-1	2004-05 (L, 50-68)
St. Cloud State (Minn.)	7-3	2002-03 (W, 101-86)
San Jose State (Calif.)	1-1	2006-07 (W, 98-63)
Sioux Falls	4-0	2004-05 (W, 102-47)
Si Tanka-Huron	1-0	2004-05 (W, 94-59)
South Dakota	9-2	2003-04 (W, 61-58)
Southeastern Oklahoma	0-1	2001-02 (L, 67-77)
Southern California	1-1	2006-07 (W, 67-63)
Southern Illinois	2-1	2007-08 (W, 62-53)
Southern Indiana	1-0	2001-02 (W, 106-104 OT)
Southern Utah	4-0	2007-08 (W, 87-42)
Southwest Minnesota State	5-0	2006-07 (W, 85-51)
Texas A&M-Corpus Christi	2-0	2005-06 (W, 71-48)
Texas A&M-International	1-0	2003-04 (W, 119-45)
Texas A&M-Kingsville	1-0	2003-04 (W, 90-52)
Texas Christian	1-0	2008-09 (W, 90-55)
Texas-Pan American	3-0	2006-07 (W, 78-55)
Texas State	2-0	2005-06 (W, 67-51)
UMKC	4-0	2008-09 (W, 93-61)
Upper Iowa	1-0	2004-05 (W, 97-55)
Utah	1-1	2008-09 (W, 70-58)
Utah Valley State	2-0	2006-07 (W, 61-59)
Valparaiso (Ind.)	1-1	2008-09 (W, 74-58)
Virginia	1-0	2006-07 (W, 62-55)
Western Illinois	3-1	2008-09 (W, 52-31)
Western Kentucky	0-1	2006-07 (L, 61-67)
Winona State (Minn.)	3-1	2003-04 (L, 49-62)
Wisconsin	2-1	2008-09 (W, 64-44)
Wisconsin-Eau Claire	2-0	2004-05 (W, 77-62)
Wisconsin-Green Bay	0-1	2004-05 (L, 52-86)
Wisconsin-Milwaukee	2-0	2005-06 (W, 70-55)
Wyoming	0-1	2006-07 (L, 59-70)
TOTAL	225-65	



Second Season Alma Mater:Northern Iowa, 2003

KATIE FALCO

Assistant Coach

K atie (Miller) Falco returns for her second season as an assistant coach with the South Dakota State University women's basketball team.

After joining the SDSU coaching staff in June 2008, Falco played a key role in the Jackrabbits' success during the 2008-09 season. She helped devise many of the team's defensive strategies that allowed SDSU to lead The Summit League in scoring defense (51.7 points per game) and turnover margin (+5.7), and also aided in the development of the Jackrabbit post players.

Falco also oversees the team's travel, camps and community service efforts.

An assistant coach at Montana State for three seasons, Falco was part of a dramatic rebuilding process directed by head coach Tricia Binford. The Bobcats won only three games during the 2005-06 seasons, but improved to 13-16 in 2006-07. MSU continued its upward swing in 2007-08, posting an 18-13 overall record and reaching the Big Sky Conference championship game.

One of Falco's primary responsibilities at Montana State was to serve as academic coordinator for a program that was honored on the Women's Basketball Coaches Association's Academic Top 25 Honor Roll three times. The Bobcats finished fifth in Division I for team grade-point average during the 2005-06, fourth in 2006-07 and 11th during the 2007-08 campaign. SDSU led all divisions of women's college basketball in team GPA each of those seasons.

A native of Solon, Iowa, Falco was a standout player at Northern Iowa, ending her career fifth on the career scoring charts with 1,343 points. A first-team all-Missouri Valley Conference performer in 2003, she finished second in the league with 18.2 points per game in leading the Panthers to their second Women's NIT appearance in three years. She also set a UNI record for career free throw percentage at 82.4 percent, making an MVC-record 53 consecutive free throws during her freshman season.

Falco also excelled in the classroom, earning Verizon Academic All-America honors in 2003 while completing a bachelor of arts degree in sports psychology. She then moved on to pursue a master's degree in physical education at Utah State, where she served two years as graduate manager for an Aggie women's basketball team that was reinstated following a 16-year hiatus.



First SeasonAlma Mater:Nebraska-Kearney,2004

EMILEE GUSSO

Assistant Coach

Emilee Gusso returned to the Jackrabbit women's basketball coaching staff in July 2009, and will serve as the team's recruiting coordinator and academic coordinator in addition to her on-court duties.

Gusso spent the last three seasons as an assistant coach at Drake (Iowa), helping guide the Bulldogs to the NCAA Tournament in 2007 and a WNIT appearance a year later. Drake won the Missouri Valley Conference postseason tournament in 2007, winning four games in as many days to reach the NCAA Tournament for the 10th time in school history.

In Gusso's three seasons at Drake, the Bulldogs compiled a 56-42 overall record, including a 30-24 mark in Missouri Valley Conference play. Drake improved from 14 victories her first season on the bench to 23 during the 2007-08 campaign.

Gusso previously served as a graduate assistant at SDSU during the 2004-05 and 2005-06 seasons, helping the Jackrabbits through their first two years of transition to the Division I level. Gusso completed her master's degree in sports pedagogy from SDSU in the spring of 2006.

A Spearfish native, Gusso played collegiately at Nebraska-Kearney from 2000-03. The Lopers won Rocky Mountain Athletic Conference East Division titles and qualified for the NCAA Division II postseason each of her four seasons. While finishing degrees in mathematics and physical education, she served as a student assistant at UNK for the 2003-04 season.



First Season
Alma Mater:
Southwest
Minnesota State,
1998

CHAD OLETZKE

Assistant Coach

Chad Oletzke begins his first season on the Jackrabbit women's basketball coaching staff after being appointed to a newly created assistant coaching position in August 2009.

Oletzke served as head women's basketball coach at Northwest College in Powell, Wyo., the past five seasons. During his tenure with the junior college program, Oletzke earned coach of the year honors after leading the Trappers to a Wyoming Community College Athletic Conference championship and a North Sub-Region title.

A native of Blaine, Minn., Oletzke began coaching at the collegiate level at Southwest Minnesota State University in Marshall, Minn., serving as an assistant women's basketball coach for four years. While with the Mustangs, SMSU posted three 20-win seasons and made two NCAA Division II postseason appearances.

Oletzke earned a bachelor's degree in physical education from Southwest Minnesota State in 1998, after completing a playing career with the Mustangs. He added a master's degree in education, with an emphasis in educational leadership, from SMSU in 2004. He also coached boys' basketball and boys' and girls' golf at Wabasso (Minn.) High School prior to coaching at SMSU.



First SeasonAlma Mater:Northwestern(lowa), 2008

DEB REMMERDE

• Graduate Assistant

Deb Remmerde makes the transition from the playing court to the sidelines as she begins her coaching career as a graduate assistant for the South Dakota State University women's basketball team.

A native of Rock Valley, Iowa, Remmerde put together a record-setting playing career at Northwestern College in Orange City, Iowa. A four-time first-team All-American and 2008 NAIA Division II Player of the Year, she finished her career as the division's all-time scoring leader with 3,854 points — an average of 28.8 points per game. She established a single-season scoring record with 1,122 points during the 2007-08 season and also set all-time NAIA records for career (95.77 percent) and single-season (97.24 percent) free throw percentage. Her 133 consecutive made free throws are the most in competition at any level — high school to professional, men's or women's).

After completing her collegiate playing career in 2008, Remmerde earned a tryout with the WNBA's Houston Comets and briefly played professionally in Germany. She graduated from Northwestern with a degree in sport management and is pursuing her master's degree in sport pedagogy at SDSU.



Fifth YearAlma Mater:Minnesota State,Moorhead; 1996

NATHAN MOE

Strength and Conditioning Coach

Mathan Moe is in his fourth year directing the strength and conditioning program at South Dakota State University.

Moe joined the Jackrabbit coaching staff in August 2005, after heading the strength and conditioning program at Eastern Illinois University for three years. Previously, he was the assistant coach for strength and conditioning at Rice University in Houston, Texas, where he worked with the football strength program, while being directly responsible for men's and women's track, men's and women's tennis, women's swimming, women's soccer and men's golf.

At SDSU, Moe has implemented the Iron Jacks program, which recognizes Jackrabbit student-athletes from all 21 varsity sports who achieve a set of high standards for specific exercises in their respective sports.

From 1997 through the spring of 1999, Moe was a graduate assistant in the strength and conditioning program at the University of Texas. He has also worked in private business in the physical fitness profession in both Austin, Texas, and Fargo, N.D.

He is a Certified Strength and Conditioning Specialist, and a member of the National Strength and Conditioning Association, USA Weightlifting and the Collegiate Strength and Conditioning Coaches Association.

Moe is a 1996 graduate of Moorhead State University (Minn.), where he was an all-conference linebacker for the 1995 Northern Sun Intercollegiate Conference champions.

ADMINISTRATIVE AND SUPPORT STAFF



Sonja Anderson Women's Equipment



Mike Burgers
Assoc. AD-Development



Tim DeWitt Equipment Manager



Jenna Friedrich Asst. AD-Budget



Ned Gavlick Annual Fund Coordinator



Doug Hagman Facilities Manager



Kathy Heylens Associate AD-Compliance



Jason Hove Asst. AD-Sports Info.



David Kragness Assistant Athletic Trainer



Alex Kringen
Asst. AD-Development



Laurie Melum Asst. AD-Academics



Rob Peterson Associate AD-Internal



Owen Stanley
Head Athletic Trainer



Justin Swanson
Asst. AD-Marketing



Ryan Sweeter
Asst. Sports Info. Director



Ashley Tuschen Team Manager



Jolene Tuschen
Team Manager



Christi Williams
Asst. AD-Tickets



Alma Mater:
• South Dakota
State, 1969

DR. DAVID L. CHICOINE

• President

David L. Chicoine, Ph.D., became the 19th president of South Dakota State University on January 1, 2007. He is the third alumnus to serve as president of the institution.

Dr. Chicoine has a long association with intercollegiate athletics, and was recently appointed as vice chair of the President's Council for The Summit League — SDSU's conference home for 18 of its 21 varsity sports. Previously, Chicoine served as the faculty representative to the Big Ten Conference and the National Collegiate Athletics Association (NCAA) for the University of Illinois at Urbana-Champaign. He served as chair of the Budget and Finance Committee for the Big Ten Conference for nine years of his 11-year term.

Duing his tenure at South Dakota State, Chicoine has directed the creation of a comprehensive strategic plan that has outlined four core goals:

- Enhance academic excellence and strengthen scholarship and artistic activities;
- Foster economic growth, vibrant communities, and a sustainable environment;
- Expand the reach of the university through engagement, technology, and globalization;
 - Establish a sustainable financial resource base.

Dr. Chicoine brought more than 30 years of experience in higher education with the University of Illinois to his role as president of SDSU. He is a nationally recognized economist, specializing in public finance, taxation, and rural economics. His higher education administrative experience includes service as Head of the Department of Agricultural Economics and Dean of the College of Agriculture, Consumer and Environmental Sciences, at the University of Illinois.



As vice president at the University of Illinois, he restructured the university's technology licensing offices, reaching new milestones each year; launched the university's early stage capital and business development services company, Illinois VENTURES, LLC, that supported start-up projects, securing special state and university funding for operations and pre-seed investing and facilitated the creation of the \$26.5 million early stage Illinois Emerging Technologies Fund; and he oversaw the expansion of research parks and incubators at the university's Urbana-Champaign and Chicago campuses.

As dean, he transitioned the College of Agriculture, Consumer and Environmental Sciences (ACES) from 14 administrative units to seven academic departments and the Information Technology unit; completed a capital campaign for ACES surpassing the final goal of \$115 million by raising \$134 million in private gifts; grew the ACES endowment to \$60 million; established \$15 million in annual private gift support, funding endowed positions, scholarships and fellowships, and program support for teaching, research, and Extension; and he oversaw the completion of the \$22 million ACES Library, Information and Alumni Center where \$11 million was from gifts from ACES alumni and friends.

He has co-authored four books, 12 book chapters and more than 100 invited and/or peer reviewed academic journal articles. Dr. Chicoine served as an advisor to the Illinois General Assembly on tax issues, farmland property tax assessments, public finance and rural economic issues. He served as a member of the Illinois Governor's Council of Economic Advisors, and was a member of the board of the Illinois State Treasurer's Technology Development Fund. He currently is a tenured faculty member in the SDSU Department of Economics, where he has been recognized as a Distinguished Alumnus.

Dr. Chicoine is a graduate of SDSU with a B.S. in agribusiness in 1969, and the University of Delaware where he received an M.S. in agricultural economics in 1971. In 1978 he received an M.A. in economics from Western Illinois University, and in 1979 he completed his Ph.D. in agricultural economics at the University of Illinois at Urbana-Champaign.

The president and his wife, Marcia, live in Woodbine Cottage on the SDSU campus. Their family includes son, Joshua, a Chicago-based musician; daughter-in-law Laura Ellsworth; granddaughter Sylvie; and their late son, Jason



First Year Alma Mater: • Bowling Green (Ohio), 1991

JUSTIN SELL

Athletic Director

Justin Sell, who served as an athletic administrator at the University of Northern Iowa for the past 10 years, was introduced as the 12th director of athletics at South Dakota State University on May 7, 2009.

"Justin brings a wide range of experiences from other Division I universities to South Dakota State," President David L. Chicoine said in making the announcement. "He has a degree of familiarity with our athletic programs' conference affiliations, and he demonstrates an appreciation for Jackrabbit athletics. Most importantly, he shares our common aspirations for the future success of our student-athletes and teams."

Born in Salem, Ore., and raised in Columbus, Ohio, Sell most recently served as senior associate athletic director at UNI since 2006. His primary duties at the Cedar Falls-based university included sport management, oversight of the athletic business office, facilities, game management, summer camps and human resources, while also assisting in fundraising and corporate sponsorships.

In his previous roles as an assistant and associate athletic director at UNI, Sell managed facility operations and the planning of capital projects, including the \$26 million McLeod Center and the \$7 million Human Performance Center. He also oversaw the UNI-Dome budget and was responsible for developing a revenue generation team to enhance marketing, development and ticket income.




Aside from his duties at UNI, Sell was active in the community as president of the Cedar Valley Sports and Entertainment Commission. The commission has been the driving force behind bringing several major concerts and sporting events to the Waterloo-Cedar Falls area, including the National Wrestling Coaches Association National Duals and several youth tournaments.

Prior to joining the staff at UNI, Sell worked four years at Villanova University (Pa.), where he was an assistant director of athletic facilities and intramural director before being named director of ticket operations.

Sell earned his bachelor's degree in sport management from Bowling Green State University (Ohio) in 1991 and completed a master's degree in physical education/sport administration at The Ohio State University in 1992.

At South Dakota State, Sell will oversee the Jackrabbits' 21-sport Division I varsity athletics program. Eighteen SDSU teams compete in The Summit League, while football competes in the Missouri Valley Football Conference of the Football Championship Subdivision, and wrestling is a member of the Western Wrestling Conference. Women's equestrian competes in Varsity Equestrian and the Intercollegiate Horse Show Association.

He and his wife, Jennifer, are the parents of four children: Abbie (13), Zach (12), Josh (9) and Eric (8).



Wilso JACKRABBIT PLA

JACKRABBIT SENIORS



-12ALISON
ANDERSON
5-7 • Senior
Guard
New Richland,
Minn.
NRHEG H.S.
Major:
Health, Physical
Education and
Recreation

A lison has been a solid contributor in a reserve role, especially on the defensive end for the Jackrabbits

2008-09: Played in 34 of the team's 35 games in a reserve role ... averaged 11.7 minutes played per game ... ranked seventh on team in both assists (48) and steals (26) ... notched season-high five assists and added two steals in 21 minutes of action against Maryland (11/26) ... scored season-high six points on 2-of-3 shooting from three-point range at Gonzaga (Wash.) (12/12) ... made first eight free throw attempts of season ... had a string of four consecutive games with a three-pointer in February ... matched season high of five assists and tallied career-best four steals in home victory over Valparaiso (Ind.) (12/21) ... was credited with one point, two assists and one rebound in Summit League championship game against Oakland (Mich.) (3/10) ... played four minutes in NCAA Tournament first-round game against Texas Christian, but did not see action in second round versus Baylor (Texas)

2007-08: Saw action in 23 games — all off the bench ... top performance was six-point, four-assist outing in Summit League opener at Oral Roberts (12/8) ... was 2-of-2 from three-point range at ORU in 14 minutes of play ... sank three-pointer at Utah (11/28) ... notched four assists in a game three times: in season opener against Arkansas State (11/9), at Oral Roberts and at Valparaiso (12/16) ... added three steals, three rebounds and two points in loss at Valparaiso ... matched season high with three rebounds at Southern Utah (2/18)... honored on Academic All-Summit League Team and Commissioner's List of Academic Excellence during 2007-08 season

2006-07: Played off the bench in 28 of the team's 31 games ... logged 10 or more minutes in each of the last 13 games ... ranked fifth on the team with 43 assists ... scored five points and made first career three-pointer at Arkansas State (11/30) ... tallied seven points in 10 minutes of action in home victory over Colorado

SINGLE-GAME CAREER HIGHS

Points: 8, vs. NJIT, 2-8-2007

3-Pointers: 2, at Oral Roberts, 12-8-2007, and at Gonzaga, 12-12-2008

Rebounds: 4, at IPFW, 3-1-2007

Steals: 4, vs. Valparaiso, 12-21-2008

Assists: 5, six times (last: vs. Valparaiso, 12-21-2008)

Blocked Shots: 2, vs. IUPUI, 1-10-2009

Minutes Played: 22, three times (last: vs. Texas-Pan American, 2-15-2007)

(12/13) ... notched five assists in both matchups with North Dakota State (2/3 and 2/23) ... scored season-best eight points and dished out five assists in home win versus NJIT (2/8) ... made lone three-point attempt against Wyoming for only points during WNIT action (3/25)

HIGH SCHOOL: Compiled an impressive list of credentials during an extensive high school athletic career at New Richland-Hartland-Ellendale-Geneva High School ... lettered four times in basketball, three times in volleyball and six times in track and field ... averaged 14 points per game for her high school career and finished as all-time leading scorer in school history with 1,473 points ... earned all-state recognition from the Minnesota Coaches Association and Associated Press and was named to Miss Basketball of Minnesota All-State Senior Team ... received player of the year honors from both the Waseca County News and Albert Lea Tribune ... four-time all-conference selection under the guidance of coach Mindy Sparby ... earned section MVP honors from Minnesota Breakdown ... played on Minnesota Stars team which won back-to-back state club titles in 2005 and 2006 ... two-time all-conference pick in volleyball ... state qualifier in the 400-meter dash ... academic all-conference selection in basketball, volleyball and track ... school nominee for AAA (Academics, Athletics, Arts) award ... member of the National Honor

ALISON ANDERSON'S CAREER STATISTICS

		ALL FG		3-PT FG				REBOUNDS		AVERAGES HIGH GAME						
SEASON	G-GS	FGM-FGA	Р СТ	FGM-FGA	Pct	FTM-FT	А Рст	O-D-T	PF-D	PTS	PTS-REB	PTS-REB	STL	BLK	ASST	
2006-07	28-0	12-53	.226	4-30	.133	18-26	.692	1-27-28	29-0	46	1.6-1.0	8-4	16	0	43	
2007-08	22-0	5-24	.208	4-16	.250	0-0	.000	3-14-17	25-0	14	0.6-0.7	6-3	8	2	27	
2008-09	34-0	10-32	.313	8-23	.348	8-9	.889	5-23-28	33-0	36	1.1-0.8	6-3	26	6	48	
TOTALS	84-0	27-109	.248	16-69	.232	26-35	.743	9-64-73	87-0	96	1.1-0.9	8-4	50	8	118	



2009-10 JACKRABBIT WOMEN'S BASKETBALL MEDIA GUIDE

SENIORS



-40-**MARIA BOEVER** 6-1 • Senior Forward Worthington, Minn. Worthington H.S. Maior: Human Development Family Sciences

aria returns to the Jackrabbit lineup after being a regular starter each of the past two seasons ... preseason selection to the all-Summit League Second Team

2008-09: Honorable mention selection to the all-

Summit League team ... was slowed by injury and illness early in the season, came on strong of late ... named Summit League Player of the Week after tallying careerhigh 23 points on 9-of-15 shooting from the field at Northern Iowa (12/29) ... reached double figures for scoring on 14 occasions ... ranked second on team in rebounding (6.0 rpg), steals (37), blocked shots (22) and field goal shooting (.511), while ranking fourth in scoring (10.0 ppg) ... scored in double figures in final four regular season games before adding 21 points on 10-of-12 shooting from the field in Summit League first-round game against Oral Roberts (Okla.) (3/7) ... scored 13 points in NCAA Tournament opener against TCU and added nine points in loss to Baylor (Texas) ... notched 10 rebounds in Jackrabbit wins over Wisconsin (11/17) and at Gonzaga (Wash.) (12/12) ... reached double digits in all three games of the Caribbean Challenge MTE in Cancun, Mexico, closing tournament with 16 points and seven rebounds against Montana (11/28) ... scored seven points, grabbed nine rebounds and blocked career-high four shots in win over North Dakota State (1/24) ... tallied 10 points, five rebounds and five steals versus UC Davis (12/17) **2007-08:** Moved into the starting lineup during her sophomore season and was one of two Jackrabbits to start all 30 games ... honorable mention selection to the all-Summit League team as she ranked among league leaders in field goal percentage, scoring and rebounding ... led team by shooting 53.3 percent from the field, and ranked second in both scoring (12.2 ppg) and rebounding (5.7 rpg) ... scored in double figures 22 times, including string of 12 consecutive games from late December until mid-February, a stretch during which she shot 61.8 percent (63-of-102) from the field ... top scoring output was 19-point effort in double-overtime victory over UC Riverside (11/11) ... posted two doubles: 15 points and 12 rebounds versus IPFW (1/5) and 11-point, 10-rebound performance at Western Illinois (1/14) ... opened Summit League play with 15 points and eight rebounds at Oral Roberts (12/8) ... went 7-of-8 from the field en route to 17 points against Northern Iowa (12/29) ... notched 14 points, six rebounds and four steals in losing effort at George Washington (11/23) ... also tallied four steals to go along with 18 points on 7-of-9 shooting from the field in home win over UMKC (1/21) ... tallied 17 points on 7-of-8 shooting from the field in key home matchup with Western Illinois (2/9) ... closed season with 10 points in WNIT game against Creighton (3/20)

2006-07: Played off the bench and scored in all 31 games while being named to United Basketball League

SINGLE-GAME CAREER HIGHS

Points: 23, at Northern Iowa, 12-29-2008 3-Pointers: 2, vs. NJIT, 2-8-2007

Rebounds: 12, vs. IPFW, 1-5-2008 Steals: 5, vs. UC Davis, 12-17-2008

Assists: 3, four times (last: vs. Montana, 11-28-2008) Blocked Shots: 4, vs. North Dakota State, 1-24-2009

Minutes Played: 32, vs. Wisconsin, 11-17-2008

All-Newcomer Team ... tied for third on team with 37 steals, ranked fourth in rebounding (4.2 rpg) and fifth in scoring (7.2 ppg) ... recorded double figures for points seven times ... cracked double digits for first time with 10-point, nine rebound outing against Long Beach State (Calif.) (12/3) ... scored seven points and dished out three assists in home victory over Southern California (11/17) ... sparked comeback at UC Davis with 15 points on 4-of-6 shooting from the field and making 7-of-9 attempts from the line ... made game-winning shot as time expired at Minnesota, ending the game with seven points (1/14) ... began string of five straight games reaching double figures with 13-point night at North Dakota State (2/3) ... named Division I Independent Newcomer of the Week after averaging 16.5 points and 7.5 rebounds in home wins over NJIT and IPFW ... made 10-of-11 shots from

the floor en route to career-high 21 points versus IPFW

(2/10) ... nailed two three-pointers while tallying 12

points against NJIT (2/8) ... closed out regular season with 13 points at NJIT (3/3) ... opened WNIT action with

eight points and seven rebounds against Illinois State


points in win over Indiana (3/22)

(3/17) ... grabbed career-high 10 rebounds and scored five

HIGH SCHOOL: Led Worthington High School team to 87-15 record, four section finals, three conference championships and two state tournaments during her prep career ... named to state tourney all-tournament team in 2004 ... four-time all-state selection by The Associated Press ... all-state selection twice by both the Minnesota Basketball Coaches Association and Minnesota Basketball News ... named the Class 3A Player of the Year by the Minnesota Basketball News in 2005 ... also earned allconference and all-area honors four times ... averaged 18.4 points per game for her career, while shooting 53 percent from the field ... career totals included 1,941 points, 887 rebounds and 420 steals ... posted a triple-double in one game with 40 points, 16 rebounds and 11 steals ... 40 points and 11 steals were single-game school records Miss Basketball and McDonald's All-American nominee ... one of 11 children

MARIA BOEVER'S CAREER STATISTICS

		ALL FG		3-PT FG				REBOUNDS			AVERAGES	HIGH GAME	E		
SEASON	G-GS	FGM-FGA	РСТ	FGM-FGA	Pct	FTM-FTA	Р СТ	O-D-T	PF-D	PTS	PTS-REB	PTS-REB	STL	BLK	ASST
2006-07	31-0	79-173	.457	8-32	.250	57-96	.594	49-81-130	50-1	223	7.2-4.2	21-10	37	7	29
2007-08	30-30	139-261	.533	2-18	.111	87-129	.674	70-100-170	59-2	367	12.2-5.7	19-12	41	9	32
2008-09	30-25	116-227	.511	0-2	.000	69-104	.663	70-111-181	70-0	301	10.0-6.0	23-10	37	22	23
TOTALS	91-55	334-661	.505	10-52	.192	213-329	.647	189-292-481	179-3	891	9.8-5.3	23-12	115	38	84



2009-10 Jackrabbit Women's Basketball Media Guide

JACKRABBIT SENIORS



-22KETTY
CORNEMANN
5-11 • Senior
Guard/Forward
Yankton, S.D.
Worthington H.S.
Major:
Health Promotion

Letty returns for her third season as a regular starer in the Jackrabbit lineup ... preseason selection to the all-Summit League Second Team ... Academic All-Summit League Team and Commissioner's List of Academic Excellence honoree each of the last two seasons

2008-09: Honored on all-Summit League Second Team ... one of only two Jackrabbits to start all 35 games ... tallied double figures in scoring 13 times, including career-high 23 points with nine rebounds in win at UMKC (1/19) ... notched 20 points on 3-of-5 shooting from long range against Summit League foe Oral Roberts (Okla.) (12/6) ... averaged 15.0 points per game in weekend home sweep of UMKC and Southern Utah ... scored 16 points on 6-of-6 shooting from the field, including 3-of-3 on threes, versus UMKC (2/14), then added 14 points and six rebounds against Southern Utah (2/16) ... made pair of three-pointers en route to eight points in NCAA Tournament first-round game against Texas Christian ... fourth on team in rebounding (3.1 rpg) and three-pointers made (32), while ranking fifth with a scoring average of 8.2 points per game

2007-08: Ketty provided a consistent scoring punch down the strectch for the Jackrabbits ... reached double figures in scoring in each of the last seven games, including career-high 20 points in home win over North Dakota State (2/23) ... made 18-of-29 threepoint attempts (62.1 percent) over last seven games ... started hot-shooting streak by going 5-for-5 from threepoint range en route to 19 points as Jackrabbits defeated IUPUI at Frost Arena (2/11) ... tallied 13 points in WNIT matchup with Creighton, making 3-of-4 threepoint attempts (3/20) ... began season with 19-point, four-assist night against Arkansas State (11/9) ... was named to all-tournament team at George Washington Thanksgiving Classic after scoring 13 points against George Washington (11/23) and posting first career double-double with 15 points and 11 rebounds in win over Southern Illinois (11/24) ... then missed a month due to injury, returning in home win against Northern Iowa (12/29) ... marked return to starting lineup with 12-point, three-rebound performance against UMKC (1/21) ... in all, scored in double figures 14 times ... ranked second on squad in three-point percentage, 44 percent, and third in scoring average at 10.1 points per game

2006-07: Played in all 31 games with one start ... logged season-high 30 minutes in start at North Dakota

SINGLE-GAME CAREER HIGHS Points: 23, at UMKC, 1-19-2009 3-Pointers: 5, vs. IUPUI, 2-11-2008 Rebounds: 11, vs. Southern Illinois, 11-24-2007 Steals: 4, at Southern Utah, 1-17-2009 Assists: 4, vs. Arkansas State, 11-9-2007 Minutes Played: 35, vs. Oakland (Mich.), 3-10-2009

State, a game in which she scored eight points and tallied two steals ... scored in double figures three times, starting with 10-point afternoon against Southwest Minnesota State (11/19) ... was 3-for-4 from the field en route to eight points versus Baylor (Texas) (11/25) ... sparked the Jackrabbits off the bench with 14 points on 6-of-11 shooting from the field in narrow victory at Utah Valley State (1/25) ... matched season high with 14 points in home victory over North Dakota State (2/23) ... grabbed season-high seven rebounds in 20 minutes of action against NJIT (2/8) ... scored in all three WNIT games, including nine points to go along with four rebounds in win over Indiana (3/22)

HIGH SCHOOL: Earned all-state honors in four sports at Yankton High School ... lettered four times in basketball, playing on three state tournament teams for coach Doug Pesicka ... named to all-state tournament teams in 2005 and 2006 ... received the Spirit of Su Award at state tournament in 2006, when Yankton placed fourth ... runner-up for Miss Basketball award ... earned all-Eastern South Dakota honors, as well as allstate honors after averaging 14 points per game ... at club level, played on South Dakota Elite squad for two years ... in volleyball, earned second-team all-state honors as a sophomore, then was a first-team selection her junior and senior seasons ... selected as South Dakota Gatorade Player of the Year ... played on state championship volleyball team as a senior ... lettered five times in track and field, winning state titles in the discus as a junior and senior ... also was state runner-up in the discus as a sophomore and placed at the state meet in the shot put as a junior ... lettered five times and earned all-state honors in soccer ... member of the National Honor Society ... father, Dave, was an NCAA Division II national champion in wrestling at SDSU in 1984

KETTY CORNEMANN'S CAREER STATISTICS

			ALL FG		3-PT FG				REBOUNDS			AVERAGES	HIGH GAME	C .		
SE	EASON	G-GS	FGM-FGA	Р СТ	FGM-FGA	Pct	FTM-FTA	Р СТ	O-D-T	PF-D	PTS	PTS-REB	PTS-REB	STL	BLK	ASST
20	006-07	31-1	50-121	.413	15-47	.319	27-41	.659	18-55-73	31-0	142	4.6-2.4	14-7	20	5	22
20	07-08	25-18	90-209	.431	33-75	.440	40-58	.690	25-48-73	32-0	253	10.1-2.9	20-11	11	4	28
20	008-09	35-35	100-266	.376	32-99	.323	56-80	.700	38-71-109	52-0	288	8.2-3.1	23-9	23	7	47
To	OTALS	91-54	240-596	.403	80-221	.362	123-179	.687	81-174-255	115-0	683	8.4-3.1	23-11	54	16	97



2009-10 Jackrabbit Women's Basketball Media Guide

JACKRABBIT JUNIORS



-2MACIE
MICHELSON
5-6 • Junior
Guard
Lynd, Minn.
Marshall H.S.
Major:
Athletic Training

Macie handled the starting point guard duties for much of the season ... named to Academic All-Summit League Team and Commissioner's List of Academic Excellence during 2008-09 campaign

2008-09: Started the first three games at the point guard spot, then missed 10 games due to a hand injury ... rejoined the starting lineup in regular season rematch against Oakland (Mich.) and scored eight points with two assists (1/31) ... team was 16-1 in games in which she started ... put together impressive Summit League tournament, averaging 10 points and 3.7 assists per game, while shooting 80 percent (8-of-10) from free throw line ... opened tournament with career-high eight assists and added seven points versus Oral Roberts (Okla.) (3/7) ... scored season-high 13 points, notched career-high six steals and tallied three assists in semis versus IUPUI (3/9) ... in championship game against Oakland, scored 10 points and sank 2-of-5 three-point attempts (3/10) ... scored five points and dished outsix assists in NCAA Tournament first-round game versus Texas Christian (3/22) ... contributed five points and three rebounds in tournament loss to Baylor (Texas) (3/24) ... reached double figures for first time during season with 11 points against Wisconsin, going 4-for-4 from the field and adding three assists (11/17) ... ranked third on team in total assists with 63 and fifth with 31 steals

2007-08: Macie played a key role for the Jackrabbits as the backup point guard during her freshman season ... did not play in the season opener against Arkansas State due to injury, but played in the final 29 games of the campaign with eight starts ... scored five points and grabbed four rebounds in collegiate debut against UC Riverside (11/11) ... scored two points in first collegiate start, at Oregon (11/15) ... drained a pair of three-pointers en route to eight-point, four-rebound outing against Missouri (11/18) ... reached double figures four times, including season-best 19 points at Southern Utah, a game in which she was 5-for-6 from three-point range (2/18) ... also matched season high with four assists at Southern Utah ... followed with

SINGLE-GAME CAREER HIGHS Points: 19, at Southern Utah, 2-18-2008 3-Pointers: 5, at Southern Utah, 2-18-2008 Rebounds: 6, at IUPUI, 2-9-2009 Steals: 6, vs. IUPUI, 2-9-2009 Assists: 8, vs. Oral Roberts (Okla.), 3-7-2009 Minutes Played: 30, at Missouri, 11-14-2008, and vs. Wisconsin, 11-17-2008

11-point outing in home win over North Dakota State (2/23) reached double digits in scoring for first time in home win against Western Illinois, with 14-point, four-assist performance (2/9) ... closed out regular season with 10-point night against Oral Roberts (3/3) ... tallied seven points, three rebounds and two assists in 18 minutes of action in WNIT game versus Creighton (3/20) ... ranked fourth on team with 52 assists and sixth with 22 three-pointers made ... named Academic All-Summit League during freshman season

HIGH SCHOOL: Compiled an outstanding prep career at Marshall High School ... five-year starter under the direction of coaches Bruce Remme and Terry Culhane ... career totals included 2,131 points (21.8 ppg), 522 rebounds, 486 assists and 393 steals ... also shot 48 percent from the field and 73 percent at the line ... Miss Basketball finalist and member of the Minnesota Girls Basketball Coaches Association All-State Team ... four-time all-area selection and Marshall Independent Player of the Year in 2007 ... member of all-tournament team at AAA state tourneys after team placed fourth in 2005 and as runner-up in 2006 ... played on four state-qualifying teams in volleyball, earning all-conference honors twice and honorable mention all-state honors as a senior ... also competed in track and field two years ... member of the National Honor Society ... nominee for EXCEL Award for Excellence in Community, Education and Leadership

MACIE MICHELSON'S CAREER STATISTICS

		ALL FG		3-PT FG				REBOUNDS			AVERAGES	HIGH GAME	E .		
SEASON	G-GS	FGM-FGA	РСТ	FGM-FGA	Pct	FTM-FT	A PCT	O-D-T	PF-D	PTS	PTS-REB	PTS-REB	STL	BLK	ASST
2007-08	29-8	44-112	.393	21-59	.356	46-66	.697	3-46-49	33-0	155	5.3-1.7	19-4	27	2	52
2008-09	25-17	44-123	.358	18-63	.286	33-48	.688	8-42-50	38-0	139	5.6-2.0	13-6	31	2	64
TOTALS	54-25	88-235	.374	39-122	.320	79-114	.693	11-88-99	71-0	294	5.4-1.8	19-6	58	4	116



2009-10 Jackrabbit Women's Basketball Media Guide

JACKRABBIT JUNIORS



-14KRISTIN
ROTERT
6-0 • Junior
Guard/Forward
Salem, S.D.
McCook Central
H.S.
Major: Health
Promotion

Kristin has the ability to shoot the ball effectively from the perimeter and post up opposing players ... member of Academic All-Summit League Team each of the last two years and named to Commissioner's List of Academic Excellence during 2008-09 season

2008-09: Moved into the starting lineup, making starts in 30 of 35 games ... honorable mention all-Summit League honoree ... struggled early in the season from three-point range, but remained one of the team's most consistent perimeter shooters, ranking second on squad with 63 three-pointers ... also third on squad with scoring average of 10.1 points per game ... was 4-of-5 from three-point range and 8-of-9 at the line en route to 26 points in win over Illinois at Caribbean Challenge MTE in Cancun, Mexico (11/27) ... scored career-high 27 points and was 6-of-7 on three-pointers in win at Minnesota (12/9) ... reached double figures in all seven games played in December, including 18 points in Summit League matchup against Oral Roberts (Okla.) (12/6) ... overall, reached double digits 17 times ... scored 12 points, grabbed four rebounds and dished out four assists in road win at Southern Utah (1/17) ... closed Summit League regular season with 15 points on 5-of-10 shooting from three-point range at Centenary (La.) (2/28) and 14 points at Oral Roberts (3/2) ... scored 15 points – 12 of which came in the second half - in Summit League championship game against Oakland (Mich.) (3/10) ... in NCAA Tournament, scored game-high 17 points in first-round game versus Texas Christian (3/22)

the Jackrabbits as she was named Summit League Sixth Woman of the Year and earned a spot on the Summit League All-Newcomer Team ... set an SDSU freshman record with a team-best 58 three-pointers ... ranked fourth on squad in three-point percentage at 41.1 percent ... played in 28 games with six starts ... began career by making a three-pointer in first 11 games ... named Summit League Player of the Week in November after averaging 17.5 points per game in wins over Oregon (11/15) and Missouri (11/18) ... made four treys en route to 18 points at Oregon and sank a trio of three-pointers on the way to 17 points against Missouri ... drained three triples in collegiate debut against Arkansas

SINGLE-GAME CAREER HIGHS

Points: 27, at Minnesota, 12-9-2008 3-Pointers: 6, at Minnesota, 12-9-2008 Rebounds: 7, at Missouri, 11-14-2008, and vs. IPFW, 2-2-2009

Steals: 4, vs. UC Davis, 12-17-2008

Assists: 4, three times (last: vs. Oral Roberts (Okla.), 3-7-2009

Minutes Played: 36, vs. Montana, 11-28-2008

State en route to nine points (11/9) ... recorded double figures 15 times, including season-best 21 points in home win over Minnesota-Duluth (1/1) ... had string of seven consecutive games in double figures between November and December ... scored 19 points on 5-of-8 shooting from long range in road loss at Utah (11/28) ... also tallied season-best five trifectas at George Washington (11/23) ... scored 10 points and grabbed season-best six rebounds in first career start, versus Southern Illinois at the George Washington Thanksgiving Classic (11/24) ... in Summit League play, top scoring output was 17-point night in home win over IUPUI (2/11)

HIGH SCHOOL: Completed standout prep career at McCook Central High School in Salem ... named Class A Player of the Year by the South Dakota Coaches Association in 2007 ... member of the Sioux Falls Argus Leader First Five and first-team all-state selection in both 2006 and 2007 ... Miss Basketball finalist ... five-time all-conference pick ... career totals included 1,910 points (19.3 ppg), 606 rebounds and 262 assists ... starter since the eighth grade under coach Doug Durfee ... named to all-tournament team at state tourneys in 2006 and 2007 ... set record with 14 threepointers during 2006 state tournament ... academic allstate honoree and National Scholar Athlete ... played club basketball with South Dakota Elite ... also made two state tournament appearances in golf and three in track ... placed second in shot put and third in track at state meet in 2007 ... nominated for Wendy's High School Heisman award ... member of the National Honor Society, Regent Scholar and class salutatorian

KRISTIN ROTERT'S CAREER STATISTICS

		ALL FG		3-PT FG				REBOUNDS			AVERAGES	HIGH GAME	C		
SEASON	G-GS	FGM-FGA	PCT.	FGM-FGA	Pct	FTM-FTA	PCT	O-D-T	PF-D	PTS	PTS-REB	PTS-REB	STL	BLK	ASST
2007-08	28-6	92-225	.409	58-141	.411	38-46	.826	22-54-76	34-0	280	10.0-2.7	21-6	18	8	25
2008-09	35-30	105-303	.347	60-186	.323	85-107	.794	36-70-106	47-0	355	10.1-3.0	27-7	29	10	63
TOTALS	63-36	197-528	.373	118-327	.361	123-153	.804	58-124-182	81-0	635	10.1-2.9	27-7	47	18	88



2009-10 Jackrabbit Women's Basketball Media Guide

JACKRABBIT JUNIORS



-20JENNIFER
SCHUTTLOFFEL
5-11 • Junior
Forward
Sioux Falls, S.D.
Roosevelt H.S.
Major:
Athletic Training

Jennifer has provided depth in the post each of her first two seasons with the Jackrabbits ... member of Academic All-Summit League Team each of the last two years and named to Commissioner's List of Academic Excellence during 2008-09 season

2008-09: Played in 19 games off the bench for the Jackrabbits ... scored in six consecutive games she played between December and January ... did not miss a shot, either from the field (3-of-3) or the free throw line (1-of-1) in scoring career-high eight points in victory at Southern Utah (1/17) ... scored six points in eight minutes of action in home victory over Oregon (11/23) ... grabbed season-best three rebounds and added two free throws in Summit League opener against Centenary (La.) (12/4) ... in Summit League Championship opening round, scored two points and added pair of rebounds in Jackrabbit victory over Oral Roberts (Okla.) (3/7) ... grabbed rebound and was credited with assist in NCAA Tournament opener against Texas Christian (3/22) ... played three minutes in second-round game against Baylor (Texas) (3/24)

2007-08: Jennifer played in a reserve role in the frontcourt for the Jackrabbits during her freshman season ... saw action in 20 games ... provided a boost off the bench with four points in season-best 17 minutes of action at Oregon (11/15) ... tallied season highs with five points and six rebounds in home victory over Southern Utah (1/19) ... matched season-high five points in opening weekend of Summit League play at Centenary (12/10) contributed three points and three assists in New Year's Day victory over Minnesota-Duluth

SINGLE-GAME CAREER HIGHS Points: 8, at Southern Utah, 1-17-2009 3-Pointers: 1, three times (last: at Southern Utah, 1-17-2009) Rebounds: 6, vs. Southern Utah, 1-19-2008 Steals: 2, vs. Southern Utah, 1-19-2008 Assists: 3, vs. Minnesota-Duluth, 1-1-2008 Minutes Played: 17, at Oregon, 11-15-2007

HIGH SCHOOL: Key member of back-to-back state championship teams in 2005 and 2006 at Roosevelt High School for coaches Fred Tibbetts and Chris Clark named to all-tournament team at 2006 Class AA state tournament .. led team in blocked shots each of her four seasons ... all-state honoree two times, including senior season, when she averaged 10.1 points and 5.8 rebounds per game to earn second-team honors ... shot 48 percent from the field and honorable mention all-state pick as a sophomore ... selected to play for South Dakota AA all-star team which competed against all-star teams from Nebraska and Wyoming ... played at club level for Wisconsin Lakers squad that competed at Nike and adidas national tournaments in summer of 2006 ... honor roll student

JENNIFER SCHUTTLOFFEL'S CAREER STATISTICS

		ALL FG		3-PT FG				REBOUNDS			AVERAGES	HIGH GAME	;		
SEASON	G-GS	FGM-FG	4 Рст	FGM-FGA	Pct	FTM-FT	А Рст	O-D-T	PF-D	PTS	PTS-REB	PTS-REB	STL	BLK	ASST
2007-08	20-0	12-38	.316	2-5	.400	4-10	.400	8-10-18	19-0	30	1.5-0.9	5-6	6	2	13
2008-09	19-0	11-23	.478	1-4	.250	10-12	.833	5-8-13	10-0	33	1.7-0.7	8-3	4	1	6
TOTALS	39-0	23-61	.377	3-9	.333	14-22	.636	13-18-31	29-0	63	1.6-0.8	8-6	10	3	19



2009-10 Jackrabbit Women's Basketball Media Guide

JACKRABBIT SOPHOMORES



-5VANESSA
JOHNSON
5-9 • Sophomore
Guard
Hartford, S.D.
West Central H.S.
Major:
Health, Physical
Education and
Recreation

Vanessa will vie for an expanded role in the SDSU backcourt this season

2008-09: Was slowed by injury during freshman season ... missed all of January with foot injury before marking return to lineup with lone three-pointer of the season against UMKC (2/14) ... scored in first two Summit League games, making a basket against Centenary (La.) (12/4) and adding two free throws versus Oral Roberts (Okla.) (12/6) ... grabbed two rebounds in collegiate debut at Missouri (11/14) ... was credited with rebound and steal versus Oregon (11/23) ... scored basket in three minutes of action in NCAA Tournament first-round game against Texas Christian (3/22) ... played in a total of 17 games

HIGH SCHOOL: Put together impressive prep career at West Central High School in Hartford, averaging 19.2 points, 5.3 rebounds, 4.7 assists and 4.2 steals per game as a senior ... tallied more than 1,500 points in her career, averaging 21.8 points per game as a junior ... two-time first-team all-state and three-time all-Big 8 Conference selection ... member of the *Sioux*

SINGLE-GAME CAREER HIGHS Points: 3, vs. UMKC, 2-14-09 3-Pointers: 1, vs. UMKC, 2-14-09 Rebounds: 2, at Missouri, 11-14-08 Steals: 1, vs. Wisconsin, 11-17-08, and vs. Oregon, 11-23-08 Assists: 1, four times (last: at Centenary, 2-28-09) Minutes Played: 16, vs. Centenary (La.), 12-4-08

Falls Argus Leader Elite 5 First Team as a senior and second team as a junior ... recipient of the Spirit of Su Award at the 2008 Class A State Tournament ... helped lead West Central to state title in 2008, under the direction of head coach Joe Caffrey, finishing the season with a 23-3 record ... also competed in volleyball, track and field and softball ... was an all-state selection in softball in helping West Central to state title in spring of 2008 ... honor student

VANESSA JOHNSON'S CAREER STATISTICS

		ALL FG		3-PT FG				REBOUNDS			AVERAGES	HIGH GAME	2		
SEASON	G-GS	FGM-FGA	PCT l	FGM-FGA	Pct	FTM-FT	А Рст	O-D-T	PF-D	PTS	PTS-REB	PTS-REB	STL	BLK	ASST
2008-09	17-0	3-18	.167	1-11	.091	4-5	.800	1-4-5	10-0	11	0.6-0.3	3-2	2	0	4
TOTALS	17-0	3-18	.167	1-11	.091	4-5	.800	1-4-5	10-0	11	0.6-0.3	3-2	2	0	4



2009-10 Jackrabbit Women's Basketball Media Guide

JACKRABBIT SOPHOMORES



-31JENNIE
SUNNARBORG
6-2 • Sophomore
Forward
Osseo, Minn.
Osseo H.S.
Major:
Athletic Training

Jennie provided some key contributions during her freshman season and will look for an increased role in the post during the 2009-10 campaign

2008-09: Saw action in 24 games ... put together impressive collegiate debut at Missouri, going 4-of-4 from the field and 3-of-4 at the line for 11 points (11/14) ... also reached double figures with 10 points and added season-best eight rebounds in home victory over Oral Roberts (Okla.) (12/6) ... opened homestand with eight points, four rebounds and three steals versus Centenary (La.) (12/4) ... marked return to home state by scoring three points and grabbing three rebounds at Minnesota (12/9) ... tallied six points with three rebounds versus Valparaiso (Ind.) (12/21) ... blocked three shots in Jackrabbit home finale against Southern Utah (2/16) ... played in both NCAA Tournament games, recording a steal in four minutes of action against Texas Christian in opening round (3/22)

HIGH SCHOOL: Helped lead Osseo High School to back-to-back appearances in the Class 4A State Tournament her junior and senior seasons, earning all-conference honors both times ... three-year letterwinner ... averaged 14 points and seven rebounds per

SINGLE-GAME CAREER HIGHS Points: 11, at Missouri, 11-14-08 Rebounds: 8, vs. Oral Roberts (Okla.), 12-6-08 Steals: 3, vs. Centenary (La.), 12-4-08 Blocked Shots: 3, vs. Southern Utah, 2-16-09 Assists: 1, three times (last: vs. IPFW, 2-2-09) Minutes Played: 19, vs. Oral Roberts, 12-6-08

game as a senior, when she was named to Minnesota Coaches Association All-State First Team and was an honorable mention all-state pick by the *St. Paul Pioneer Press* ... nominated for Minnesota Miss Basketball award ... led conference in blocked shots as a junior, averaging three per game ... played three years at AAU level with Minnesota Lady Suns ... also lettered twice in track and field ... honor student and peer mediator at Osseo High School ... active in home community by serving as a Sunday School teacher, assistant youth basketball coach and as a member of the Northwest Suburban Leadership Team

JENNIE SUNNARBORG'S CAREER STATISTICS

		ALL FG		3-PT FG				REBOUNDS			AVERAGES	HIGH GAME	:		
SEASON	G-GS	FGM-FGA	PCT l	FGM-FGA	Pct	FTM-FT	А Рст	O-D-T	PF-D	PTS	PTS-REB	PTS-REB	STL	BLK	ASST
2008-09	24-0	27-63	.429	0-2	.000	24-34	.706	16-30-46	34-0	78	3.3-1.9	11-8	7	14	3
TOTALS	24-0	27-63	.429	0-2	.000	24-34	.706	16-30-46	34-0	78	3.3-1.9	11-8	7	14	3



2009-10 JACKRABBIT WOMEN'S BASKETBALL MEDIA GUIDE

JACKRABBIT SOPHOMORES



-10JILL
YOUNG
5-7 • Sophomore
Guard
Mitchell, S.D.
Mitchell Christian
H.S.
Major: Psychology

Jill stretched defenses and provided consistent scoring from the perimeter last season ... member of the Academic All-Summit League Team during 2008-09 campaign

2008-09: Made long-awaited collegiate debut and led team with freshman-record 82 three-pointers ... three-point total was third highest in a season by a Jackrabbit player ... ranked third among Division I players by shooting 46.1 percent from three-point range ... named Summit League Sixth Woman of the Year and earned a spot on the league's All-Newcomer Team ... ranked second on team with average of 10.2 points per game ... sat out season opener, but played in last 34 games with two starts ... reached double figures in 17 of 34 games ... made a three-pointer in 29 games, including each of the last 14 ... sank 7-of-13 three-point attempts in regular season finale at Oral Roberts (Okla.) en route to 23 points (3/2) ... scored season-high 25 points on 6-of-9 shooting from long range and added four assists in win at Gonzaga (Wash.) (12/12) ... drained 5-of-7 three-point attempts and ended night with 20 points versus Utah (11/20) ... in collegiate debut, was 2-for-4 from three-point range versus Wisconsin (11/17) ... started two games, tallying 17 points versus IUPUI (1/10) and 12 against Western Illinois (1/12) ... turned in 11-point, nine-rebound effort at IPFW (1/3) ... twice grabbed eight rebounds in a game: at Southern Utah (1/17) and versus IUPUI in Summit League Championships semifinal (3/9) ... named to alltournament team at Summit League Championships after averaging 12.7 points per game and going 10-of-19 on three-point attempts ... opened tournament by making 5-of-6 three-point tries and scoring 16 points against Oral Roberts (3/7) ... scored 17 points, draining 4-of-10 three-point attempts, in semifinals versus IUPUI ... hit go-ahead three-pointer in second half of championship game against Oakland (Mich.) (3/10) ... was 5-of-8 on

SINGLE-GAME CAREER HIGHS Points: 25, at Gonzaga (Wash.), 12-12-08 3-Pointers: 7, at Oral Roberts (Okla.), 3-2-09 Rebounds: 9, at IPFW, 1-3-09 Steals: 3, at Oral Roberts (Okla.), 3-2-09 Assists: 4, three times (last: at UMKC, 1-19-09) Minutes Played: 30, vs. IUPUI, 3-9-09

three-pointers en route to sharing game-high honors with 17 points in NCAA Tournament first-round matchup with Texas Christian (3/22) ... added 1-of-2 effort from long distance versus Baylor (Texas) (3/24) to end tournament run 6-of-10 on three-pointers

2007-08: Originally committed to play at Creighton (Neb.), but transferred to SDSU at start of fall classes ... sat out season due to NCAA transfer rules

HIGH SCHOOL: Earned 2007 South Dakota Miss Basketball and state Gatorade Player of the Year honors ... named Sioux Falls Argus Leader Player of the Year in both 2006 and 2007 ... set career state records with 3,317 points and 462 three-pointers ... also set state single-season record with 105 three-pointers ... as a senior at Mitchell Christian High School, averaged 29.2 points, 8.1 rebounds, 5.6 assists and 2.9 steals per game ... led Mitchell Christian to 2006 Class B state title under the direction of coach George Erdahl ... a starter since the seventh grade, she earned all-conference honors all six years ... first-team all-state selection four times and second-team all-state pick once ... named a South Dakota Elite 15 female student-athlete ... played club basketball for the South Dakota Elite squad

JILL YOUNG'S CAREER STATISTICS

		ALL FG		3-PT FG				REBOUNDS			AVERAGES	HIGH GAME	;		
SEASON	G-GS	FGM-FGA	PCT I	FGM-FGA	Pct	FTM-FT	А Рст	O-D-T	PF-D	PTS	PTS-REB	PTS-REB	STL	BLK	ASST
2008-09	34-2	102-233	.438	82-178	.461	60-78	.769	14-75-89	29-0	346	10.2-2.6	25-9	16	1	51
TOTALS	34-2	102-233	.438	82-178	.461	60-78	.769	14-75-89	29-0	346	10.2-2.6	25-9	16	1	51



2009-10 Jackrabbit Women's Basketball Media Guide

JACKRABBIT FRESHMEN



-33CALA
WESTERGARD
6-3, R-Fr.
Center
Charles City, Iowa
Charles City H.S.
Major:
Undeclared

₹ala (pronounced KAY-lah) has battled back from injuries and is expected to be a key contributor in the post for the Jackrabbits this season ... saw action in two exhibition games during 2008-09 season before redshirting ... made both free throw attempts in exhibition opener against Minnesota-Crookston (11/4) ... also sat out senior season of high school ... three-time all-conference selection at Charles City High School ... two-time all-selection by the Iowa Newspaper Association ... as a sophomore, averaged a double-double with 15.5 points and 10.9 rebounds per game, shooting 60.5 percent from the field ... named third-team all-state as a junior, averaging 9.6 points and 7.7 rebounds per game despite missing time due to injury ... played the club level for the Iowa Select team ... named KIMT Student-Athlete of the Year by Mason City-based television station ... member of the National Honor Scoiety who also received the Master of Sports and CEC MAU awards





-21-LEAH DIETEL 6-1, Fr. Forward Jordan, Minn. Jordan H.S. Major: Undeclared

eah (last name is pronounced DEET-ull) put together an outstanding prep career at Jordan High School ... competed at the varsity level five years in both basketball and volleyball, while competing in track and field six years ... tallied 2,478 career points and 1,363 rebounds under the guidance of head coach Paul Lambrecht, earning all-state recognition four times and all-conference honors five times ... also was selected as Minnesota River Conference Player of the Year three times ... Miss Basketball finalist and McDonald's All-America nominee ... was selected to play in the 2009 Coaches' Association All-Star Game ... team made three Class AA state tournament appearances, including runner-up finish her junior season ... was a two-time all-state selection in volleyball, helping lead Jordan to a pair of state championships ... four-time all-conference pick ... set school track and field records in the shot put, discus, high jump and 4x100-meter relay ... runner-up in shot put at state meet ... earned Academic Pacesetter Award and was class valedictorian ... president of National Honor Society and Jordan High School Triple A nominee for Academics, Arts and Athletics ... played AAU basketball with the Minnesota Stars



JACKRABBIT FRESHMEN



-30-ASHLEY EIDE 5-9, Fr. Guard Sioux Falls, S.D. Washington H.S. Major: Undeclared

shley excelled athletically and academically at Washington High School in Sioux Falls ... four-year letter winner who tallied 1,277 career points and 689 career rebounds ... helped lead the Warriors to the Class AA state title as a junior in 2008 under the direction of coach Nate Malchow, averaging 16 points, 10 rebounds, and 2.5 assists per game ... recorded a triple-double in a game her junior season ... was a Miss Basketball Finalist as a senior, after averaging 20 points, nine rebounds, four steals and four assists per game ... three-year all-Greater Dakota Conference selection ... earned first-team all-state honors as a junior and senior, and was a second-team pick her sophomore season ... also was a member of the Sioux Falls Argus Leader First Five in 2008 and 2009 ... 2008 Keloland Girls' Basketball AA Player of the Year ... qualified for the state track and field meet as a freshman in 2006 recipient of Elite 15 Award from the South Dakota High School Activities Association ... named a YMCA Hometown Hero of Character ... member of 4.0 honor roll every semester of high school and National Honor Society inductee ... academic all-state selection





-4TARA
HEISER
5-9, Fr.
Guard
Watertown, S.D.
Watertown, H.S.
Major:
Undeclared

ara will give the Jackrabbits another option in the L backcourt this season ... three-sport standout at Watertown High School ... lettered five times in basketball under the direction of coach Pat McClemans, earning firstteam all-state recognition as a junior and senior, as well as second-team honors as a sophomore ... team won Class AA state titles her sophomore and senior seasons and placed third her junior campaign ... named Sioux Falls Argus Leader Player of the Year as a senior and was a finalist for the Miss Basketball award ... four-time all-Eastern South Dakota honoree ... ended prep career as school's all-time leading scorer with 1,340 points ... also lettered six times in softball and five times in track and field ... ran on conference-champion 4x100-meter relay team and state runner-up medley relay team ... recipient of Elite 15 Award from the South Dakota High School Activities Association ... member of the National Honor Society and academic all-state selection ... served as senior class president



JACKRABBIT FRESHMEN



.42.
KATIE
LINGLE
6.2, Fr.
Center
Pierre, S.D.
T.F. Riggs H.S.
Major:
Undeclared

atie is expected to provide depth in the post for the Jackrabbits during the 2009-10 season ... all-state honoree her junior and senior seasons, as well as an all-Eastern South Dakota pick for T.F. Riggs High School in Pierre ... key member of basketball squads that made four consecutive Class AA state tournament appearances, including runner-up finishes her sophomore and junior seasons under the guidance of coach and former Jackrabbit Lisa Kanngieter .averaged 10.8 points and nine rebounds per game as a senior ... two-time member of all-tournament team at state tournament ... finished prep career as schoolrecord holder for blocked shots, while ranking second alltime in rebounds and fifth in scoring .. also played AAU basketball for Lightning and Northern Lights club teams ... lettered three times in track and field, qualifying twice for state meet in the throwing events ... also lettered twice in volleyball ... honor roll student





STEPHANIE
PALUCH
5-10, Fr.
Guard
Pierre, S.D.
T.F. Riggs H.S.
Major:
Pre-Pharmacy

tephanie completed a standout prep career at T.F. Riggs High School in Pierre, earning all-state honors in both basketball and volleyball ... key member of basketball squads that made four consecutive Class AA state tourney appearances, including runner-up finishes her sophomore and junior seasons under the guidance of coach and former Jackrabbit Lisa Kanngieter ... first-team all-state selection as a junior and senior ... named a member of the Sioux Falls Argus Leader First Five after senior season ... four-time all-Eastern South Dakota honoree and Miss Basketball finalist ... recipient of the Spirit of Su Award at the 2009 state basketball tournament ... played AAU basketball with the Northern Lights and Lightning club teams ... was named South Dakota's Class AA Miss Volleyball as a senior ... three-time all-ESD honoree in volleyball ... helped lead team to consecutive runner-up finishes at state volleyball tournament ... placed seventh in triple jump at state track and field meet as a junior ... academic all-state selection and member of the National Honor Society ... recipient of the Elite 15 Award from the South Dakota High School Activities Association





GONZAGA

at Frost Arena Friday, Nov. 13 — 7 p.m.



QUICK FACTS

LOCATION: Spokane, Wash.
ENROLLMENT: 7,500
NICKNAME: Bulldogs or Zags
COLORS: Blue, White and Red
HOME FACILITY: McCarthey Athletic Center
(6,000)

ATHLETIC DIRECTOR: Mike Roth

TEAM INFORMATION

2008-09 OVERALL RECORD: 27-7
2008-09 CONFERENCE RECORD: 12-2 (first place in West Coast Conference)
2009 POSTSEASON: NCAA Second Round (def.

2009 POSTSEASON: NCAA Second Round (del Xavier (Ohio), 74-59; lost to Pittsburgh (Pa.), 60-65)

HEAD COACH: Kelly Graves
ALMA MATER, YEAR: New Mexico, 1988
RECORD/YEARS AT SCHOOL: 172-109 (9)
CAREER RECORD/YEARS: 238-135 (12)
ASSISTANT COACHES: Jodie Kaczor Berry, Lisa
Mispley Fortier, Michelle Elliott
STARTERS RETURNING: 4/1

TOP RETURNING PLAYERS: Janelle Bekkering (6-0, Jr., G/F), 8.4 ppg, 3.9 rpg); Heather Bowman (6-2, Sr., F, 19.4 ppg, 7.5 rpg); Vivian Frieson (6-0, Sr., F, 10.0 ppg, 7.1 rpg); Courtney Vandersloot (5-8, Jr., G, 16.4 ppg, 4.1 rpg, 7.5 apg); Kelly Bowen (6-0, So., F, 5.3 ppg, 4.5 rpg); Tiffanie Shives (5-7, Sr., G, 10.1 ppg, 2.5 rpg, 1.9 apg); Claire Rapp (5-11, Jr., F, 4.4 ppg, 2.2 rpg); Kayla Standish (6-2, So., F, 3.9 ppg, 2.9 rpg)

TOP NEWCOMERS: Brittany Gray (5-10, Fr., F); Kaitlyn Peterson (5-7, Fr., G); Katelan Redmon (6-1, So., G/F, transfer from Washington); Meghan Winters (5-11, Fr., G)

SPORTS INFORMATION

SPORTS INFORMATION CONTACT: Liz Smith OFFICE PHONE: (509) 313-4288 E-MAIL: smith@athletics.gonzaga.edu WEBSITE: www.gozags.com

SERIES NOTES

Second Meeting (SDSU leads series, 1-0) **LAST MEETING:** SDSU def. Gonzaga, 78-64, on Dec. 12, 2008, in Spokane, Wash.

ARIZONA STATE

at Tempe, Ariz.
Sunday, Nov. 15 — 2 p.m. MT



QUICK FACTS

LOCATION: Tempe, Ariz.
ENROLLMENT: 63,278
NICKNAME: Sun Devils
COLORS: Maroon and Gold
HOME FACILITY: Wells Fargo Arena (14,141)
ATHLETIC DIRECTOR: Lisa Love

TEAM INFORMATION

2008-09 OVERALL RECORD: 26-9
2008-09 CONFERENCE RECORD: 15-3 (tied for second place in Pacific-10 Conference)
2009 POSTSEASON: NCAA Elite Eight (def. Georgia, 58-47; def. Florida State, 63-58; def. Texas A&M, 84-69; lost to Connecticut, 64-83)
HEAD COACH: Charli Turner Thorne
ALMA MATER, YEAR: Stanford (Calif.), 1988
RECORD/YEARS AT SCHOOL: 251-154 (12)
CAREER RECORD/YEARS: 291-194 (16)
ASSISTANT COACHES: Joseph Anders, Meg
Sanders, Laura Hughes
STARTERS RETURNING: 3/2

TOP RETURNING PLAYERS: Kayli Murphy (6-2, Sr., F/C, 5.0 ppg, 4.2 rpg); Danielle Orsillo (5-9, Sr., G, 9.3 ppg, 2.5 rpg), Dymond Simon (5-5, Sr., G, 13.8 ppg, 1.9 rpg), Kimberly Brandon (6-2, So., G/F, 1.9 ppg, 1.4 rpg), Gabby Fage (5-11, Sr., G, 0.9 ppg, 1.0 rpg), Becca Tobin (6-5, Jr., F, 4.8 ppg, 5.1 rpg)
TOP NEWCOMERS: Kali Bennett (6-5, So., F/C, transfer from Washington); Joy Burke (6-5, Fr., F/C); Janae Fulcher (6-3, R-Fr., F); Deja Mann (5-7, Fr., G); Sabrina McKinney (5-5, Fr., G); Haley Parsons (5-5, R-Fr., G); Markisha Patterson (5-9, Jr., G, transfer from Central Arizona CC); Tenaya Watson (5-9, Jr., G, transfer from Central Arizona CC)

SPORTS INFORMATION

SPORTS INFORMATION CONTACT: Steve Rodriguez OFFICE PHONE: (480) 965-9780 E-MAIL: Steve.Rodriguez@asu.edu WEBSITE: www.TheSunDevils.com

SERIES NOTES

First Meeting

ILLINOIS STATE

at Normal, Ill.
Thursday, Nov. 19 — 7:05 p.m.



QUICK FACTS

LOCATION: Normal, Ill.
ENROLLMENT: 20,450
NICKNAME: Redbirds
COLORS: Red and White
HOME FACILITY: Redbird Arena (10,200)
ATHLETIC DIRECTOR: Sheaon Zenger

TEAM INFORMATION

2008-09 OVERALL RECORD: 27-8
2008-09 CONFERENCE RECORD: 15-3 (first place in Missouri Valley Conference)
2009 POSTSEASON: WNIT Semifinals (def. Louisiana Tech, 73-59; def. Marquette (Wis.), 51-50; def. Indiana, 66-55; lost at Kansas, 72-75)

HEAD COACH: Robin Pingeton
ALMA MATER, YEAR: St. Ambrose (Iowa), 1990
RECORD/YEARS AT SCHOOL: 116-73 (6)
CAREER RECORD/YEARS: 116-73 (6)
ASSISTANT COACHES: Randy Norton, Willie Cox,

Jenny Putnam

STARTERS RETURNING: 4/1

TOP RETURNING PLAYERS: Ashleen Bracey (6-0, Sr., F, 9.4 ppg, 6.4 rpg); Shala Jackson (5-9, Jr., G/F, 9.1 ppg, 5.1 rpg); Maggie Krick (5-11, Sr., G, 12.6 ppg, 4.0 rpg); Nicolle Lewis (6-5, Sr., C, 10.1 ppg, 7.2 rpg); Kenyatta Shelton (6-1, Jr., F, 4.3 ppg, 5.0 rpg)

TOP NEWCOMERS: Maggie Grace (6-4, Fr., C); Alexis Jenkins (5-7, Fr., G); Brooke Owens (5-7, Fr., G); Hannah Spanich (6-0, Jr., G, transfer from New Mexico State); Jay Stewart (5-10, Fr., G/F)

SPORTS INFORMATION

SPORTS INFORMATION CONTACT: Jimmy Knodel OFFICE PHONE: (309) 438-3802
E-MAIL: jbknode@ilstu.edu
WEBSITE: www.GoRedbirds.com

SERIES NOTES

Second Meeting (SDSU leads series, 1-0)

LAST MEETING: SDSU def. Illinois State, 61-48, in

WNIT Seond Round on March 17, 2007, at Frost

Arena



Kelly Graves



Courtney Vandersloo



Charli Turner Thorne



Danielle Orsillo



Robin Pingeton



Maggie Krick

WESTERN KENTUCKY

at Frost Arena Sunday, Nov. 22 — 2 p.m.



QUICK FACTS

LOCATION: Bowling Green, Ky.
ENROLLMENT: 19,761
NICKNAME: Lady Toppers
COLORS: Red and White
HOME FACILITY: E.A. Diddle Arena (7,326)
ATHLETIC DIRECTOR: Camden Wood Selig

TEAM INFORMATION

2008-09 OVERALL RECORD: 16-13
2008-09 CONFERENCE RECORD: 10-8 (tied for second place in Sun Belt Conference East Division)
HEAD COACH: Mary Taylor Cowles
ALMA MATER, YEAR: Western Kentucky, 1992
RECORD/YEARS AT SCHOOL: 154-70 (7)
CAREER RECORD/YEARS: 154-70 (7)
ASSISTANT COACHES: David Graves, Latasha
Dorsey, Latrice McLin
STARTERS RETURNING/LOST: 5
TOP RETURNING PLAYERS: Arnika Brown (6-2, Sr., F, 14.4 ppg, 11.6 rpg); Hope Brown (5-8, Jr., G, 9.5

TOP RETURNING PLAYERS: Arnika Brown (6-2, Sr., F, 14.4 ppg, 11.6 rpg); Hope Brown (5-8, Jr., G, 9.5 ppg, 2.7 rpg); Jessica Magley (6-0, Sr., F, 4.1 ppg, 2.8 rpg); Amy McNear (5-8, Jr., G, 11.9 ppg, 5.19 apg); Kenzie Rich (5-7, Sr., G, 14.3 ppg, 3.9 rpg); Dominique Duck (5-11, Sr., F, 9.9 ppg, 5.9 rpg); Teranie Thomas (6-0, So., F, 3.7 ppg, 4.0 rpg); Caitlin House (5-9, So., G, 2.7 ppg, 2.3 rpg) **TOP NEWCOMERS:** Courtney Clifton (5-10, Fr., G); Lashay Davis (5-6, Fr., G); Keshia Mosley (6-1, So., F, transfer from Purdue (Ind.))

SPORTS INFORMATION

SPORTS INFORMATION CONTACT: Chris Glowacki OFFICE PHONE: (270) 745-5388
E-Mail: chris.glowacki@wku.edu
Website: www.wkusports.com

SERIES NOTES

Second Meeting (Western Kentucky leads series, 1.0)

LAST MEETING: Western Kentucky def. SDSU, 67-61, on Jan. 7, 2007, in Bowling Green, Ky.

CHARLOTTE

at Junkanoo Jam — The Bahamas Thursday, Nov. 26 — noon ET



QUICK FACTS

LOCATION: Charlotte, N.C. ENROLLMENT: 22,338 NICKNAME: 49ers COLORS: Green and White HOME FACILITY: Halton Arena (9,105)

ATHLETIC DIRECTOR: Judy Rose TEAM INFORMATION

2008-09 OVERALL RECORD: 23-9
2008-09 CONFERENCE RECORD: 11-3 (tied for second place in Atlantic-10 Conference)
2009 POSTSEASON: Lost in NCAA First Round to Purdue (Ind.), 52-65

HEAD COACH: Karen Aston ALMA MATER, YEAR: Arkansas-Little Rock RECORD/YEARS AT SCHOOL: 41-23 (2) CAREER RECORD/YEARS: 41-23 (2)

ASSISTANT COACHES: Ken Griffin, Krystion Obi Nelson, Angela Ortega

STARTERS RETURNING/LOST: 3/2
TOP RETURNING PLAYERS: Erin Floyd (6-0, Sr., F, 9.8 ppg, 4.8 rpg); Ayhsa Jones (5-8, Sr., G, 13.8 ppg, 3.8 rpg); Ashley Spriggs (6-0, Sr., F, 7.6 ppg, 5.3 rpg); Shannon McCallum (5-10, Jr., G, 12.2

TOP NEWCOMERS: Amanda Dowe (6-4, Fr., F); Jaquaria Forney (5-9, Fr., G); Jennifer Hailey (6-3, So., F); Kendria Holmes (5-5, Jr., G, transfer from Providence (R.I.)); Jessica Johnson (6-0, Fr., G)

Sports Information

SPORTS INFORMATION CONTACT: Brent Stastny OFFICE PHONE: (704) 687-6313
E-MAIL: bmstastn@uncc.edu
WEBSITE: www.charlotte49ers.com

SERIES NOTES

First Meeting

ppg, 5.8 rpg)

INDIANA

Possible Opponent at Junkanoo Jam Friday, Nov. 27 — 5:45/8 p.m. ET



QUICK FACTS

LOCATION: Bloomington, Ind.
ENROLLMENT: 40,354
NICKNAME: Hoosiers
COLORS: Cream and Crimson
HOME FACILITY: Assembly Hall (17,357)
ATHLETIC DIRECTOR: Fred Glass

TEAM INFORMATION

2008-09 OVERALL RECORD: 21-11 2008-09 CONFERENCE RECORD: 11-7 (tied for fifth place in Big Ten Conference) **2009 POSTSEASON:** Lost in WNIT Quarterfinals (def. Dayton (Ohio), 59-57, def. Bowling Green (Ohio), 75-67, lost at Illinois State, 55-66) **HEAD COACH:** Felisha Legette-Jack ALMA MATER, YEAR: Syracuse, 1989 RECORD/YEARS AT SCHOOL: 58-40 (3) CAREER RECORD/YEARS: 112-103 (7) ASSISTANT COACHES: Jose Mori, Amaka Agugua, Katie Abrahamson-Henderson STARTERS RETURNING/LOST: 2/3 TOP RETURNING PLAYERS: Jamie Braun (12.8 ppg, 6.9 rpg), Jori Davis (11.8 ppg, 3.9 rpg) **TOP NEWCOMERS:** Sasha Bernard (5-6, Fr., G):

SPORTS INFORMATION

SPORTS INFORMATION CONTACT: Shana Daniels
OFFICE PHONE: (812) 855-9402
E-MAIL: sldaniel@indiana.edu
WEBSITE: www.IUHoosiers.com

Jasmine Davis (6-2, Fr., F); Aulani Sinclair (6-1,

rpg); Ashlee Mells (5-8, So., G, 2.5 ppg, 1.0 rpg)

Fr., F); Sasha Chaplin (6-3. So., F, 4.9 ppg, 4.0

SERIES NOTES

Second Meeting (SDSU leads series, 1-0) **LAST MEETING:** SDSU def. Indiana, 60-53, in WNIT Third Round on March 22, 2007



Mary Taylor Cowles



Dominique Duck



Karen Aston



Aysha Jones



Felisha Legette-Jack



Jamie Braun

VIRGINIA

Possible Opponent at Junkanoo Jam Friday, Nov. 27 — 5:45/8 p.m. ET



QUICK FACTS

LOCATION: Charlottesville, Va.
ENROLLMENT: 21,057
NICKNAME: Cavaliers
COLORS: Navy and Orange
HOME FACILITY: John Paul Jones Arena (14,593)
ATHLETIC DIRECTOR: Craig Littlepage

TEAM INFORMATION

2008-09 Overall Record: 24-10
2008-09 Conference Record: 8-6 (tied for fifth place in Atlantic Coast Conference)
2009 Postseason: Lost in WNIT Quarterfinals (def. Dayton (Ohio), 59-57, def. Bowling Green (Ohio), 75-67, lost at Illinois State, 55-66)
HEAD COACH: Debbie Ryan
ALMA MATER, YEAR: Ursinius (Pa.), 1975
RECORD/YEARS AT SCHOOL: 699-298 (32)
CAREER RECORD/YEARS: 699-298 (32)
ASSISTANT COACHES: Tim Taylor, Angel Elderkin, Wendy Palmer
STARTERS RETURNING/LOST: 2/3

TOP RETURNING PLAYERS: Ariana Moorer (5-7, So., G, 7.3 ppg, 3.5 rpg); Monica Wright (5-11, Sr., G, 20.5 ppg, 5.6 rpg); Chelsie Shine (6-2, So., F, 5.5 ppg, 3.5 rpg); Whitny Edwards (5-11, So., G, 4.6 ppg, 3.0 rpg); Jayna Hartig (6-1, Jr., F, 1.3 ppg, 1.3 rpg)

TOP NEWCOMERS: China Crosby (5-6, Fr., G); Simone Egwu (6-3, Fr., C); Lexie Gerson (5-11, Fr., G); Telia McCall (6-1, Fr., F); Erinn Thompson (6-4, Fr., F/C)

SPORTS INFORMATION

SPORTS INFORMATION CONTACT: Amy Mulligan OFFICE PHONE: (434) 982-5500
E-MAIL: amulligan@virginia.edu
WEBSITE: www.VirginiaSports.com

SERIES NOTES

Second Meeting (SDSU leads series, 1-0) **LAST MEETING:** SDSU def. Virginia, 62-55, at Junkanoo Jam on Nov. 24, 2006

WESTERN ILLINOIS

at Macomb, Ill.
Saturday, Dec. 5 — 4:30 p.m.



at Frost Arena Monday, March 1 — 7 p.m.

QUICK FACTS LOCATION: Macomb. Ill.

ENROLLMENT: 13,331
NICKNAME: Fighting Leathernecks
COLORS: Purple and Gold
HOME FACILITY: Waste Management Court at
Western Hall (5,139)

ATHLETIC DIRECTOR: Tim Van Alstine TEAM INFORMATION

2008-09 OVERALL RECORD: 9-21
2008-09 CONFERENCE RECORD: 7-11 (tied for sixth place in The Summit League)
HEAD COACH: Leslie Crane
ALMA MATER, YEAR: Arkansas State, 1986
RECORD/YEARS AT SCHOOL: 173-144 (11)
CAREER RECORD/YEARS: 173-144 (11)
ASSISTANT COACHES: Todd Schultze, Stephanie
Lovingood
STARTERS RETURNING/LOST: 3/2
TOP RETURNING PLAYERS: Anne Borgertpoepping

TOP RETURNING PLAYERS: Anne Borgertpoepping (5-7, Jr., G, 3.9 ppg, 1.6 rpg); Ashley Lord (6-4, Sr., C, 3.8 ppg, 5.6 rpg); Jordon O'Brien (5-9, Sr., G/F, 9.3 ppg, 3.1 rpg); Lyndi Thorman (6-3, So., F, 4.9 ppg, 3.4 rpg)

TOP NEWCOMERS: Jackie Barton (5-11, Jr., G/F, transfer from Highland CC (III.)); Marina Hartman (5-8, Fr., G); Christina Jones (5-7, Fr., G); Erica Lewis (5-8, Jr., G, transfer from Kaskaskia CC (III.)); La'Paris Newsom (5-7, Fr., G); Lunden Roberts (5-8, Fr., G); Michelle Salvatori (6-0, Fr., G/F); Jackie Rieger (6-0, Fr., G/F)

SPORTS INFORMATION SPORTS INFORMATION CONTACT: Greg

Lautzenheiser
OFFICE PHONE: (309) 298-1133
E-MAIL: GA-Lautzenheiser@wiu.edu
WEBSITE: www.GoLeathernecks.com

SERIES NOTES

Fifth and Sixth Meetings (SDSU leads series, 3-1) **LAST MEETING:** SDSU def. Western Illinois, 52-31, on Feb. 7, 2009, in Macomb, Ill.

IUPUI

at Indianapolis, Ind. Monday, Dec. 7 — 7 p.m. ET



at Frost Arena Saturday, Feb. 27 — 5 p.m.

QUICK FACTS

LOCATION: Indianapolis, Ind.
ENROLLMENT: 30,437
NICKNAME: Jaguars
COLORS: Red, Gold and Black
HOME FACILITY: The Jungle (1,215)
ATHLETIC DIRECTOR: Michael R. Moore

TEAM INFORMATION

2008-09 OVERALL RECORD: 16-15
2008-09 CONFERENCE RECORD: 10-8 (fourth place in The Summit League)
HEAD COACH: Shann Hart
ALMA MATER, YEAR: Norfolk State (Va.), 1989
RECORD/YEARS AT SCHOOL: 71-79 (5)
CAREER RECORD/YEARS: 198-174 (13)
ASSISTANT COACHES: Chanel Spriggs, Millette Green
STARTERS RETURNING/LOST: 2/3

TOP RETURNING PLAYERS: Janna Eichelberger (5-10, So., G, 5.5 ppg, 3.2 rpg); Julia Whitted (6-5, Sr., C, 14.4 ppg, 8.8 rpg, 3.2 bpg); Elizabeth Mercer (6-4, So., F/C, 1.2 ppg); Farren Stackhouse (6-0, Sr., G/F, 1.3 ppg)

TOP NEWCOMERS: Ebony Davis (5-11, Fr., F); Mariah Fleming (5-11, Fr., G/F); Gretchen Gaskin (5-9, Jr., G); Clara Mitchell (6-1, Fr., C); Alyse Poindexter (6-1, Fr., F/C); Alexis Taylor (5-9, Fr., G/F); Briannica Tye (5-2, Fr., G)

SPORTS INFORMATION

SPORTS INFORMATION CONTACT: Bill Potter OFFICE PHONE: (317) 278-3619
E-Mail: wcpotter@iupui.edu
Website: www.IUPUIJags.com

SERIES NOTES

Sixth and Seventh Meetings (SDSU leads series, 5-0)

LAST MEETING: SDSU def. IUPUI, 68-53, in Summit League Semifinals on March 9, 2009, in Sioux Falls, S.D.



Debbie Ryan



Monica Wright



Leslie Crane



Jordon O'Brien



Shann Hart



Julia Whitted

MIDDLE TENNESSEE STATE

at Frost Arena Sunday, Dec. 13 — noon



QUICK FACTS

LOCATION: Murfreesboro, Tenn.
ENROLLMENT: 25,191
NICKNAME: Blue Raiders
COLORS: Royal Blue and White
HOME FACILITY: Murphy Center (11,520)
ATHLETIC DIRECTOR: Chris Massaro

TEAM INFORMATION

2008-09 OVERALL RECORD: 28-6
2008-09 CONFERENCE RECORD: 17-1 (first place in Sun Belt Conference East Division)

2009 POSTSEASON: Lost in NCAA First Round to Michigan State, 59-60

HEAD COACH: Rick Insell

ALMA MATER, YEAR: Middle Tennessee State, 1977

RECORD/YEARS AT SCHOOL: 100-33 (4) CAREER RECORD/YEARS: 100-33 (4)

ASSISTANT COACHES: Allison Clark, Khadija Head, Tom Hodges

STARTERS RETURNING/LOST: 5/0

TOP RETURNING PLAYERS: Brandi Brown (6-3, Sr., F, 11.9 ppg, 4.1 rpg); Alysha Clark (5-10, Sr., F, 27.5 ppg, 9.8 rpg); Chelsie Lymon (5-5, Sr., G, 9.5 ppg, 3.8 rpg); Emily Queen (6-1, Jr., F, 7.7 ppg, 5.7 rpg); Jackie Pickel (5-10, Sr., G, 9.0 ppg, 2.3 rpg); Anne Marie Lanning (5-11, Jr., G, 7.4 ppg, 3.0 rpg); Dana Garrett (5-11, Sr., G, 3.0 ppg, 2.1 rpg) TOP NEWCOMERS: Jamila Ajanaku (6-1, Fr., G); Icelyn Elie (6-1, Fr., G); Kortni Jones (5-9, Fr., G); Lauren March (6-2, Fr., F); Dymon Raynor (6-3, Fr., F)

SPORTS INFORMATION

SPORTS INFORMATION CONTACT: Travis Woods OFFICE PHONE: (615) 898-5270 E-MAIL: woods@goblueraiders.com
WEBSITE: www.GoBlueRaiders.com

SERIES NOTES

Fourth Meeting (SDSU leads series, 2-1)

LAST MEETING: SDSU def. Middle Tennessee,
72-61, on Nov. 13, 2006, in Murfreesboro, Tenn.

UTAH

at Salt Lake City, Utah Saturday, Dec. 19 — noon MT



QUICK FACTS

LOCATION: Salt Lake City, Utah ENROLLMENT: 29,251 NICKNAME: Utes COLORS: Crimson and White HOME FACILITY: Jon M. Huntsman Center

ATHLETIC DIRECTOR: Chris Hill

(15.000)

TEAM INFORMATION

2008-09 OVERALL RECORD: 23-10
2008-09 CONFERENCE RECORD: 13-3 (first place in

Mountain West Conference) **2009 POSTSEASON:** NCAA Second Round (def. Villanova (Pa.), 60-30; lost to Maryland, 56-71)

HEAD COACH: Elaine Elliott

ALMA MATER, YEAR: Boise State (Idaho), 1977 RECORD/YEARS AT SCHOOL: 559-222 (26) CAREER RECORD/YEARS: 559-222 (26) ASSISTANT COACHES: Matt Legerski, Anthony Levrets, Lana Sitterud

STARTERS RETURNING/LOST: 2/3

TOP RETURNING PLAYERS: Halie Sawyer (6-1, Sr., F, 7.1 ppg, 7.6 rpg); Kalee Whipple (6-0, Sr., F, 17.0 ppg, 6.2 rpg); Janita Badon (3.2 ppg, 2.5 rpg); Cydney Knight (6-1, Jr., G/F, 1.4 ppg, 0.9 rpg); Josi McDermott (6-0, So., G, 1.2 ppg, 1.2 rpg); Mandy Munns (6-3, So., C, 1.2 ppg, 1.3 rpg)

TOP NEWCOMERS: Chelsea Bridgewater (6-0, Fr., G); Rachel Messer (5-9, Fr., G); Iwalani Rodrigues (5-9, R-Fr., G); Diana Rolniak (6-3, Fr., F); Rita Sitivi (5-10, Fr., G); Taryn Wicijowski (6-3, Fr., C)

SPORTS INFORMATION

SPORTS INFORMATION CONTACT: Brooke Frederickson

Office Phone: (801) 581-8302

E-Mail: b fredericks on @huntsman.utah.edu

WEBSITE: www.UtahUtes.com

SERIES NOTES

Third Meeting (series tied, 1-1) **LAST MEETING:** SDSU def. Utah, 70-58, on Nov. 20, 2008, at Frost Arena

IOWA

at Iowa City, Iowa Tuesday, Dec. 22 — 7 p.m.



QUICK FACTS

LOCATION: Iowa City, Iowa ENROLLMENT: 30,409 NICKNAME: Hawkeyes COLORS: Black and Gold

HOME FACILITY: Carver-Hawkeye Arena (15,500)

ATHLETIC DIRECTOR: Gary Barta

TEAM INFORMATION

2008-09 OVERALL RECORD: 21-11 **2008-09 CONFERENCE RECORD:** 13-5 (tied for second place in Big Ten Conference)

2009 POSTSEASON: Lost in NCAA First Round to Georgia Tech, 62-76

HEAD COACH: Lisa Bluder

ALMA MATER, YEAR: Northern Iowa, 1983 RECORD/YEARS AT SCHOOL: 169-109 (9) CAREER RECORD/YEARS: 525-251 (25)

ASSISTANT COACHES: Jan Jensen, Jenni Fitzgerald,

Shannon Gage

STARTERS RETURNING/LOST: 2/3

TOP RETURNING PLAYERS: Kachine Alexander (5-9, Jr., G, 10.0 ppg, 8.8 rpg, 3.8 apg); Kamille Wahlin (5-8, So., G, 7.6 ppg, 3.2 rpg); Hannah Draxten (6-0, So., G/F, 3.2 ppg, 2.0 rpg); JoAnn Hamlin (6-3, Sr., F/C, 7.6 ppg, 6.0 rpg); Kelly Krei (6-2, So., F, 2.8 ppg, 2.3 rpg)

TOP NEWCOMERS: Morgan Johnson (6-5, Fr., C); Gabby Machado (6-0, Fr., F); Trisha Nesbitt (5-7, Fr., G); Jaime Printy (5-11, Fr., G); Theairra Taylor (5-11, Fr., G)

SPORTS INFORMATION

SPORTS INFORMATION CONTACT: Aaron Blau OFFICE PHONE: (319) 335-9411
E-MAIL: aaron-blau@hawkeyesports.com
WEBSITE: www.hawkeyesports.com

SERIES NOTES

Second Meeting (Iowa leads series, 1-0)

LAST MEETING: Iowa def. SDSU, 73-63, during
1977-78 season in Warrensburg, Mo.

Note: Teams played an exhibition game on Nov. 13, 2003, in
Iowa City, with Iowa winning 86-72



Rick Insell



Alysha Clark



Elaine Elliott



Kalee Whipple



Lisa Bluder



JoAnn Hamlin

NORTHERN IOWA

at Frost Arena Monday, Dec. 28 - 7 p.m.



QUICK FACTS

LOCATION: Cedar Falls, Iowa ENROLLMENT: 13,080 NICKNAME: Panthers Colors: Purple and Old Gold

HOME FACILITY: McLeod Center (6,650) ATHLETIC DIRECTOR: Troy Dannen

TEAM INFORMATION

2008-09 OVERALL RECORD: 11-19 2008-09 CONFERENCE RECORD: 9-9 (tied for fourth place in Southern Conference) **HEAD COACH:** Tanya Warren ALMA MATER, YEAR: Creighton (Neb.), 1988 RECORD/YEARS AT SCHOOL: 24-37 (2) CAREER RECORD/YEARS: 24-37 (2) ASSISTANT COACHES: Brad Nelson, Kelley Jacobs, Adam DeJoode

STARTERS RETURNING/LOST: 5/0 TOP RETURNING PLAYERS: Nicole Clausen (5-9, Sr., G, 10.1 ppg, 3.1 rpg); Katelin Oney (5-7, So., G, 4.2 ppg, 1.6 rpg); Danielle Wubbens (5-8, Sr., G/F, 1.3 ppg, 1.6 rpg); Kim Wypiszynski (6-1, Sr., F/C, 13.0 ppg, 5.0 rpg); K.K. Armstrong (5-7, So., G, 8.7 ppg, 3.3 rpg); Erin Brocka (5-11, Jr., G/F, 3.9 ppg, 4.2 rpg); Jacqui Kalin (5-8, So., G, 6.6

TOP NEWCOMERS: Amber Kirschbaum (6-0, Fr., F); Jess McDowell (6-1, Fr., F); Mercedees Morgan (5-11, Fr., G); Tiffanie Porter (5-6, Fr., G)

Sports Information

SPORTS INFORMATION CONTACT: Kara Moran **Office Phone:** (319) 273-5456 E-MAIL: Kara.Moran@uni.edu WEBSITE: www.UNIPanthers.com

SERIES NOTES

Fifth Meeting (series tied 2-2) LAST MEETING: SDSU def. Northern Iowa, 82-69, on Dec. 29, 2008, in Cedar Falls, Iowa

CENTENARY

at Frost Arena Saturday, Jan. 2 - 5 p.m.



at Shreveport, La. Monday, Feb. 1 - 7 p.m.

QUICK FACTS LOCATION: Shreveport, La.

ENROLLMENT: 745 NICKNAME: Ladies CoLors: Maroon and White HOME FACILITY: Gold Dome (3,000) ATHLETIC DIRECTOR: Tom Tallach

TEAM INFORMATION

2008-09 OVERALL RECORD: 4-25 2008-09 CONFERENCE RECORD: 2-16 (10th place in The Summit League) INTERIM HEAD COACH: Bojan Jankovic RECORD/YEARS AT SCHOOL: 0-0 (first year) CAREER RECORD/YEARS: 0-0 (first year) ASSISTANT COACH: Kristen Davis STARTERS RETURNING/LOST: 3/2 TOP RETURNING PLAYERS: Anne Farrell (6-2, Jr., C, 8.7 ppg, 7.0 rpg); Leslie Forest (6-3, Sr., C, 3.0 rpg); Natasha Draganic (6-2, Sr., F, 3.3 ppg, 2.4

ppg, 4.6 rpg); Ashley Jackson (5-10, Jr., F, 8.4 ppg, 4.3 rpg); Beth Alberson (5-7, So., G, 4.7 ppg, 1.8 rpg); Bethany Joseph (5-5, Sr., G, 6.2 ppg, 2.3 rpg) **TOP NEWCOMERS:** Stephanie Barrow (5-6, Fr., G); Donecia Cook (5-5, Fr., G); Megan Daniel (5-8, Fr., G); Jaleena Sanders (6-0, Fr., F); Vashni Sharp Moore (5-5, Fr., G)

Sports Information

SPORTS INFORMATION CONTACT: Allison McClain **Office Phone:** (318) 869-5092 E-MAIL: amcclain2@centenary.edu WEBSITE: www.GoCentenary.com

SERIES NOTES

Fifth and Sixth Meetings (SDSU leads series, 4-0) LAST MEETING: SDSU def. Centenary, 97-52, on Feb. 28, 2009, in Shreveport, La.

ORAL ROBERTS

at Frost Arena Monday, Jan. 4 - 7 p.m.



at Tulsa, Okla. Saturday, Jan. 30 - 2:05 p.m.

QUICK FACTS

LOCATION: Tulsa, Okla. ENROLLMENT: 3,140 NICKNAME: Golden Eagles

Colors: Navy Blue, Vegas Gold and White HOME FACILITY: Mabee Center (10,575) ATHLETIC DIRECTOR: Mike Carter

TEAM INFORMATION

2008-09 OVERALL RECORD: 13-17 2008-09 CONFERENCE RECORD: 6-12 (eighth place in The Summit League)

HEAD COACH: Jerry Finkbeiner

ALMA MATER, YEAR: Southern Nazarene (Okla.),

RECORD/YEARS AT SCHOOL: 209-176 (13) CAREER RECORD/YEARS: 408-210 (20) ASSISTANT COACHES: Misti Cussen, Eric Ely, Micha Vandervort

STARTERS RETURNING/LOST: 3/2

TOP RETURNING PLAYERS: Georgia Jones (5-9, So., G, 12.4 ppg, 4.2 rpg); Cristal Turner (6-2, So., F, 5.2 ppg, 2.8 rpg); Janae Voelker (5-11, Sr., G/F, 16.5 ppg, 9.4 rpg); Kelly Kindell (5-5, Sr., G, 1.9 ppg); Jordan Pyle (6-1, So., F, 6.4 ppg, 5.7 rpg); Noelia Quintas (6-1, Sr., G, 1.7 ppg, 1.4 rpg); Leanne Robison (6-0, Jr., G, 2.0 ppg, 1.8 rpg) TOP NEWCOMERS: Alex Adekunle (6-0, Fr., F); Jaci Bigham (5-6, Fr., G); Savanna Buck (5-10, Fr., F); Priscila Cergol (5-8, Fr., G); Kevi Luper (5-10, Fr.,

SPORTS INFORMATION

SPORTS INFORMATION CONTACT: Kyle Seav **Office Phone:** (918 495-7102 E-MAIL: kseay@oru.edu

WEBSITE: www.ORUGoldenEagles.com

SERIES NOTES

Sixth and Seventh Meetings (SDSU leads series,

LAST MEETING: SDSU def. Oral Roberts, 77-49, in Summit League Championship First Round on March 7, 2009



Tanya Warren



Kim Wypiszynski



Bojan Jankovic



Ashley Jackson



Jerry Finkbeiner



Janae Voelker

SOUTHERN UTAH

at Cedar City, Utah Saturday, Jan. 9 - 5 p.m. MT



at Frost Arena Monday, Feb. 8 - 7 p.m.

QUICK FACTS

LOCATION: Cedar City, Utah **ENROLLMENT:** 7,516 **NICKNAME:** Thunderbirds COLORS: Scarlet and White HOME FACILITY: The Centrum (5,300) ATHLETIC DIRECTOR: Ken Beazer

TEAM INFORMATION

2008-09 OVERALL RECORD: 9-20 2008-09 CONFERENCE RECORD: 5-13 (ninth place in The Summit League) **HEAD COACH: JR Payne** ALMA MATER, YEAR: St. Mary's (Calif.), 1999 **RECORD/YEARS AT SCHOOL:** 0-0 (first year)

CAREER RECORD/YEARS: 0-0 (first year) ASSISTANT COACHES: Toriano Towns, Bianca Ziemann, Lora Mitchell

STARTERS RETURNING/LOST: 4/1

TOP RETURNING PLAYERS: Kaila Goff (5-8, Jr., G, 5.3 ppg, 2.7 rpg, 3.75 apg); Dani Hosking (5-8, So., G, 6.4 ppg, 1.6 rpg); Challis Pascucci (6-2, Jr., F, 9.0 ppg, 7.1 rpg); Caitlyn Sears (5-10, Jr., G/F, 8.5 ppg, 4.4 rpg); Cassie (Platt) Burgess (5-7, So., G, 7.4 ppg, 3.2 rpg

TOP NEWCOMERS: Tayler Anderson (6-0, Fr., G/F); Heather Hiskey (5-7, Fr., G); Jadie Parsons (5-8, Fr., G); BrookeLynn Smithson (6-0, Jr., F, transfer from Riverside (Calif.) CC);

SPORTS INFORMATION

SPORTS INFORMATION CONTACT: Kyle Cottam **Office Phone:** (435) 586-7752 E-MAIL: cottam@suu.edu WEBSITE: www.suutbirds.com

SERIES NOTES

Fifth and Sixth Meetings (SDSU leads series, 4-0) LAST MEETING: SDSU def. Southern Utah, 87-42, on Feb. 16, 2009, at Frost Arena

UMKC

at Kansas City, Mo. Monday, Jan. 11 - 7 p.m.



at Frost Arena Saturday, Feb. 6 - 5 p.m.

QUICK FACTS

LOCATION: Kansas City, Mo. ENROLLMENT: 14,221 NICKNAME: Kangaroos Colors: Blue and Gold

HOME FACILITY: Swinney Recreation Center

(1.500)

ATHLETIC DIRECTOR: Tim Hall

TEAM INFORMATION

2008-09 OVERALL RECORD: 12-18 2008-09 CONFERENCE RECORD: 7-11 (seventh place in The Summit League) **HEAD COACH:** Candace Whitaker ALMA MATER, YEAR: Texas Tech, 2002 RECORD/YEARS AT SCHOOL: 31-49 (3) CAREER RECORD/YEARS: 31-49 (3) ASSISTANT COACHES: Bruce Erickson, Whitney Law, Wyketha Harrell

STARTERS RETURNING/LOST: 3/2

TOP RETURNING PLAYERS: Mariah Davis (6-0, So., G, 4.8 ppg, 5.4 rpg); Chazny Morris (5-10, Sr., G, 17.5 ppg, 6.3 rpg); LeAndrea Thomas (5-6, So., G, 6.3 ppg, 1.2 rpg); Simone Bridges (5-10, So., G, 4.4 ppg, 2.2 rpg); Heather Davis (5-7, So., G, 4.9 ppg, 1.6 rpg); Brianna Eldridge (5-10, So., G, 3.3 ppg, 3.7 rpg); Jade Tinner (6-0, So., F, 5.4 ppg, 3.6

TOP NEWCOMERS: Kaycie Boyles (5-11, Fr., F); Kim Nezianya (6-0, Fr., F); Sam Sikkink (5-9, Jr., G, transfer from Rochester CC (Minn.)

SPORTS INFORMATION

SPORTS INFORMATION CONTACT: Brooke Orcutt **Office Phone:** (816) 235-6618 E-MAIL: orcuttb@umkc.edu WEBSITE: www.umkckangaroos.com

SERIES NOTES

Sixth and Seventh Meetings (SDSU leads series,

LAST MEETING: SDSU def. UMKC, 93-61, on Feb. 14, 2009, at Frost Arena

NORTH DAKOTA STATE

at Fargo, N.D. Saturday, Jan. 16 - 7 p.m.



at Frost Arena Saturday, Feb. 13 - 5 p.m.

QUICK FACTS

LOCATION: Fargo, N.D. ENROLLMENT: 13.229 NICKNAME: Bison COLORS: Green and Yellow

HOME FACILITY: Bison Sports Arena (5,830) **ATHLETIC DIRECTOR:** Gene Taylor

TEAM INFORMATION

2008-09 OVERALL RECORD: 16-13 2008-09 CONFERENCE RECORD: 12-6 (tied for third place in The Summit League) **HEAD COACH:** Carolyn DeHoff ALMA MATER, YEAR: Arizona State, 1991

RECORD/YEARS AT SCHOOL: 16-13 (1) CAREER RECORD/YEARS: 16-13 (1)

ASSISTANT COACHES: Mary Grothe, Jaime Berry, Kelly Roysland

STARTERS RETURNING/LOST: 4/1

TOP RETURNING PLAYERS: Katie Birkel (5-8, So., G, 10.0 ppg, 3.3 rpg); Inger Hodgson (5-9, Sr., G, 12.6 ppg, 5.2 rpg); Abby Plucker (5-11, So., F, 14.2 ppg, 6.1 rpg); Jill Zaruba (6-2, Sr., C, 8.1 ppg, 5.2 rpg); Ashley Samuelson (6-0 Sr., G, 7.5 ppg, 5.1 rpg); Whitney Trecker (6-9, Jr., G, 5.1 ppg, 3.0 rpg) TOP NEWCOMERS: Paige Beck (6-2, Fr., C0); Janae Burich (6-5, Fr., C); Danielle DeGagne (5-10, Fr., G); Rachelle Eckmann (6-0, Fr., F); Hannah Linz (5-11, Fr., G); Ashley Tingelstad (5-10, Fr., G)

SPORTS INFORMATION

SPORTS INFORMATION CONTACT: Jeff Schwartz **Office Phone:** (701) 231-8332 E-MAIL: Jeff.Schwartz@ndsu.edu

WEBSITE: www.GoBison.com

SERIES NOTES

69th and 70th Meetings (North Dakota State leads series, 37-31)

LAST MEETING: SDSU def. North Dakota State, 70-36, on Feb. 21, 2009, in Fargo, N.D. STREAK: SDSU has won last eight meetings



JR Payne





Candace Whitaker



Chazny Morris



Carolyn DeHoff



Inger Hodgson

OAKLAND

at Frost Arena Saturday, Jan. 23 — 5 p.m.



at Rochester, Mich. Monday, Feb. 22 —6:30 p.m. ET

QUICK FACTS

LOCATION: Rochester, Mich. ENROLLMENT: 18,169 NICKNAME: Golden Grizzlies COLORS: Gold and Black

HOME FACILITY: Athletics Center O'Rena (3,000) ATHLETIC DIRECTOR: Tracy Huth

TEAM INFORMATION

2008-09 OVERALL RECORD: 26-7
2008-09 CONFERENCE RECORD: 16-2 (second place in The Summit League)
2009 POSTSEASON: Lost in WNIT First Round to Dayton (Ohio), 55-70
HEAD COACH: Beckie Francis

ALMA MATER, YEAR: Colgate (N.Y.), 1987
RECORD/YEARS AT SCHOOL: 170-99 (10)
CAREER RECORD/YEARS: 200-147 (13)
ASSISTANT COACHES: Eric Stephan, Anne Noja,
Katie Wolfe

STARTERS RETURNING/LOST: 3/2

TOP RETURNING PLAYERS: Sharise Calhoun (5-5, So., G, 4.8 ppg, 3.1 rpg); Brittany Carnago (6-3, Jr., C, 9.6 ppg, 5.3 rpg, 2.7 bpg); Melissa Jeltema (5-9, Sr., G, 14.0 ppg, 8.4 rpg); Stacey Farrell (5-6, Jr., G, 2.3 ppg, 1.8 rpg); Anna Patritto (5-11, Jr., F, 3.4 ppg, 2.4 rpg); Hanna Reising (5-11, Sr., F, 7.4 ppg, 3.3 rpg); Riikka Terava (5-6, Sr., G, 2.5 ppg, 5.5 rpg)
TOP NEWCOMERS: Elizabeth Hamlet (5-9, Fr., G); Karli Harris (5-4, Fr., G); Victoria Lipscomb (5-7, Fr., G); Henna Salomaa (5-9, Fr., G); Kristin Turner (5-7, Fr., G); Bethany Watterworth (5-11, Fr., F/C)

Sports Information

SPORTS INFORMATION CONTACT: Paul Smith OFFICE PHONE: (248) 370-3123 E-MAIL: smith234@oakland.edu Website: www.ougrizzlies.com

SERIES NOTES

Sixth and Seventh Meetings (SDSU leads series, 4-1)

LAST MEETING: SDSU def. Oakland, 79-69, in Summit League Championship Game on March 10, 2009, in Sioux Falls

IPFW

at Frost Arena Monday, Jan. 25 — 7 p.m.



at Fort Wayne, Ind. Saturday, Feb. 20 — noon ET

QUICK FACTS

LOCATION: Fort Wayne, Ind.
ENROLLMENT: 12,338
NICKNAME: Mastodons
COLORS: Royal Blue and White
HOME FACILITY: Hilliard Gates Sports Center
(2,500)

ATHLETIC DIRECTOR: Tommy Bell TEAM INFORMATION

2008-09 OVERALL RECORD: 9-21
2008-09 CONFERENCE RECORD: 8-10 (fifth place in The Summit League)
HEAD COACH: Chris Paul
ALMA MATER, YEAR: St. Francis (Ind.), 1994
RECORD/YEARS AT SCHOOL: 39-70 (4)
CAREER RECORD/YEARS: 39-70 (4)
ASSISTANT COACHES: Alex Webster, Hilary

O'Connell, Ali Mann STARTERS RETURNING/LOST: 5/0

TOP RETURNING PLAYERS: Sarah Haluska (5-10, Jr., F, 4.8 ppg, 4.4 rpg); Eva Ivanova (6-3, Sr., F/C, 8.5 ppg, 4.1 rpg); Chelsey Jackson (5-7, Jr., G, 13.3 ppg, 3.2 rpg); Courtney Reed (5-7, Sr., G, 7.2 ppg, 2.8 rpg); Jordan Zuppe (5-7, Jr., G, 10.3 ppg, 3.5 rpg); Anne Boese (6-10, So., G, 5.9 ppg, 1.6 rpg); Laura Gerhardt (6-3, Sr., F/C, 1.7 ppg, 1.7 rpg)

TOP NEWCOMERS: Sarah Hammond (6-2, Fr., F); Mandi Johnson (5-10, Fr., G/F); Hannah Jones (6-4, Fr., F); Kim Kline (5-7, Fr., G); Stephanie Rosado (6-2, So., F/C, transfer from Texas-El Paso); Sydney Weinert (6-2, Fr., F)

SPORTS INFORMATION

SPORTS INFORMATION CONTACT: Bill Salyer OFFICE PHONE: (260) 481-0729 E-MAIL: salyerw@ipfw.edu Website: www.GoMastodons.com

SERIES NOTES

10th and 11th Meetings (SDSU leads series, 9-0) **LAST MEETING:** SDSU def. IPFW, 83-56, on Feb. 2, 2009, at Frost Arena

SOUTH DAKOTA

at Frost Arena Monday, Feb. 15 — 7 p.m.



QUICK FACTS

LOCATION: Vermillion, S.D.
ENROLLMENT: 9,291
NICKNAME: Coyotes
COLORS: Red and White
HOME FACILITY: DakotaDome (10,000)
ATHLETIC DIRECTOR: Joel Nielsen

TEAM INFORMATION

2008-09 OVERALL RECORD: 18-11 **2008-09 CONFERENCE RECORD:** N/A (competed as Division I Independent; joins Great West Conference in 2009-10 season)

HEAD COACH: Ryun Williams

ALMA MATER, YEAR: South Dakota, 1992 RECORD/YEARS AT SCHOOL: 18-11 (1) CAREER RECORD/YEARS: 253-154 (14) ASSISTANT COACHES: Allison Kruger, Ryan

Larsen, Mandy Koupal

STARTERS RETURNING/LOST: 3/2

TOP RETURNING PLAYERS: Amber Hegge (6-1, So., G/F, 7.9 ppg, 4.5 rpg during 2007-08 season); Jasmine Mosley (5-10, Sr., F, 9.4 ppg, 5.1 rpg); Annie Roche (5-8, So., G, 9.2 ppg, 2.2 rpg); Kara Iverson (6-1, Sr., F, 6.2 ppg, 2.9 rpg)

TOP NEWCOMERS: Alicia Brown (5-9, R-Fr., G); Emily Guenther (6-1, Fr., F); Jackie Hiebert (6-0, So., G/F, transfer from Ohio); Pamela January (5-9, Fr., G); Abby Kinder (5-10, Jr., G, transfer from Danville (Ill.) CC); McKayla Knudson (6-1, Fr., F);

SPORTS INFORMATION

SPORTS INFORMATION CONTACT: Tom Berg OFFICE PHONE: (605) 677-8813 E-Mail: tom.berg@usd.edu
WEBSITE: www.usdcoyotes.com

SERIES NOTES

Samantha Mehr (5-9, Fr., G);

68th Meeting (SDSU leads series, 46-21) **LAST MEETING:** SDSU def. South Dakota, 61-58, on Feb. 28, 2004, in Vermillion



Beckie Francis



Melissa Jeltema



Chris Paul



Courtney Reed



Ryun Williams



Jasmine Mosley

ALL-TIME SERIES RECORDS

A: , F- , (C-1-)	2.0	Luliana	1.0	Oblahama Ctata	1.0
Air Force (Colo.) Alabama	2-0 3-0	Indiana Durdua Fort Wayna (IDEW)	1-0 9-0	Oklahoma State	1-0 4-1
	1-2	Indiana-Purdue Fort Wayne (IPFW) Iowa	9-0 0-1	Oral Roberts (Okla.)	2-0
Alaska-Anchorage Alaska-Fairbanks	1-2	IUPUI	5-0	Oregon Oregon State	0-1
Angelo State (Texas)	1-1 1-0	Jamestown (N.D.)	1-0	Pittsburg State (Kan.)	0-1
Arkansas State	1-0 1-1	Kansas	2-0	Purdue (Ind.)	0-1
Augustana (S.D.)	48-21	Kansas State	1-2	Regis (Colo.)	5-0
	0-2		1-2 1-0		0-1
Baylor (Texas) Bemidji State (Minn.)	14-0	Kennesaw State (Ga.)	1-0 1-0	Rutgers (N.J.) St. Ambrose (Iowa)	0-1
	14-0	Kentucky	1-0 1-0	St. Benedict (Minn.)	1-0
Bentley (Mass.) Black Hills State (S.D.)	1-0 1-0	Lakehead (Ontario)	1-0 1-1	· · · · · · · · · · · · · · · · · · ·	31-21
· · · · · · · · · · · · · · · · · · ·	7-1	Long Beach State (Calif.) Loras (Iowa)	1-1 1-0	St. Cloud State (Minn.)	3-21
Briar Cliff (Iowa)	0-1	Luther (Iowa)	1-0 1-0	St. Mary (Neb.)	3-2 1-0
Brown (R.I.)	2-1	Manitoba	1-0 1-0	St. Mary's (Texas) San Jose State (Calif.)	1-0 1-1
Buena Vista (Iowa)			0-2		
California (Pa.) UC Davis	0-1 2-0	Marquette (Wis.)	0-2 0-1	Sioux Falls South Dakota	21-0 46-21
UC Irvine	2-0 1-0	Mary (N.D.)	0-1 1-0		40-21 11-0
UC Riverside	2-1	Marycrest (Iowa) Maryland	0-1	South Dakota-Springfield Southeastern Oklahoma State	0-1
		2		Southern California	
Cal Poly-Pomona	2-0	Mayville State (N.D.)	2-0	Southern Colorado	1-1
Cal Poly-San Luis Obispo Cal State-Bakersfield	1-0 2-0	Memphis State (Tenn.)	0-1 2-0	Southern Connecticut	2-0 0-1
		Mesa State (Colo.)	3-0		2-1
Cal State-Sacramento	0-1	Metro State (Colo.)		Southern Illinois	
Cal State-San Bernardino	1-0	Middle Tennessee State	2-1	Southern Indiana	1-0
Cal State-Stanislaus	3-0	Midland Lutheran (Neb.)	0-2	Southern Utah	4-0
Cameron (Okla.)	1-0	Minnesota	4-1	Southwest Minnesota State	26-6
Centenary (La.)	4-0	Minnesota-Crookston	1-0	Texas A&M-Corpus Christi	2-0
Central Missouri State	1-1	Minnesota-Duluth	7-4	Texas A&M-International	1-0
Central State (Ohio)	1-0	Minnesota-Morris	20-1	Texas A&M-Kingsville	1-1
Chadron State (Neb.)	1-0	Minnesota State, Mankato	46-15	Texas Christian	1-0
Colorado	1-1	Minnesota State, Moorhead	15-2	Texas-Pan American	3-0
Colorado State	1-0	Minot State (N.D.)	2-0	Texas State	2-0
Columbus State (Ga.)	1-0	Mississippi College	1-0	Upper Iowa	2-0
Concordia (Moorhead)	3-2	Missouri	2-1	Utah	1-1
Concordia-St. Paul (Minn.)	3-2	Missouri-Kansas City (UMKC)	5-0	Utah Valley State	2-0
Creighton (Neb.)	0-3	Montana	1-0	Vallari City State (N.D.)	1-1
Dakota State	27-0 8-0	Montana State-Billings	1-1	Valley City State (N.D.)	1-0
Dakota Wesleyan		Montana Tech	1-0	Virginia Wartburg (Iowa)	1-0
Denver (Colo.)	3-0	Morningside (Iowa)	32-10		1-0
Denver AAU (Colo.)	0-1	Mount Marry (Laws)	17-0	Wayne State (Neb.)	7-8
Doane (Neb.)	1-0	Mount Mercy (Iowa)	1-1	Western Illinois	3-1
Drake (Iowa) Eastern Illinois	0-1 1-0	NCE-Omaha	1-0	Western Kentucky	0-1 7-7
		Nebraska, University of	1-1 5-1	Westmar (Iowa)	0-1
Eastern Montana	1-1	Nebraska-Kearney		West Texas State	
Ferris State (Mich.)	1-1	Nebraska-Omaha	28-31	William Penn (Iowa)	0-2
Florida International	1-0	Nebraska Wesleyan	1-0	William Woods (Mo.)	0-1
Fort Hays State (Kan.)	0-1	Nettelton College	1-0	Winnipeg	1-1
Fort Valley State (Ga.)	1-0	New Jersey Tech (NJIT)	2-0	Winona State (Minn.)	7-1
George Washington	0-1	North Dakota	20-42	Wisconsin	2-1
Gonzaga (Wash.)	1-0	North Dakota State	31-37	Wisconsin-Eau Claire	3-0
Grand View (Jave)	3-0	Northeast Missouri State Northern Colorado	0-1	Wisconsin-Green Bay	0-1
Grand View (Iowa)	1-2	-	21-9	Wisconsin-La Crosse Wisconsin-Milwaukee	1-1
Gustavus Adolphus (Minn.)	2-0	Northern Illinois	1-0		2-1
Huron (Si Tanka)	4-0	Northern Iowa	2-2	Wisconsin-Superior	2-0
Idaho State	2-0	Northern Kentucky	3-0	Wisconsin-Whitewater	1-0
Illinois	1-0	Northern State	29-15	Wyoming Verlyton (S.D.)	1-2
Illinois State	1-0	Northwest Missouri State	2-0	Yankton (S.D.)	6-0
Immaculata (Pa.)	0-1	Northwestern (Iowa)	9-1	TOTAL	FE1 222
Incarnate Word (Texas)	1-0	Oakland (Mich.)	4-1	TOTAL	751-333

THE SUMMIT LEAGUE





The 2009 Summit League Basketball Championships set a new attendance record with 34,681 specators and reached record levels of corporate sponsorship in its first year in Sioux Falls, S.D.

Now in its 28th year as an NCAA Division I athletics conference, The Summit League continues its renaissance and ascent both on the playing field and in the classroom. The 2008-09 academic year saw the league reach numerous milestones among its 10 member institutions and 19 championship sports.

The Summit League made history during its 2009 Basketball Championships with record crowds and sponsorship totals in its first season in Sioux Falls, S.D. New attendance standards were established for the entire tournament, the women's tournament and several individual sessions. On the court, the North Dakota State men and South Dakota State women both achieved the rare feat of earning an automatic NCAA bid in their first season of eligibility.

Netting the NCAA's largest men's basketball attendance increase during the 2008-09 season further illustrated the growth and excitement surrounding Summit League basketball. The league ranked 16th nationally, up six spots over the previous year, and increased its crowds at a rate of 30 percent per game.

While basketball played a major part of the league's success, significant Summit League achievements spanned beyond the hardwood.

An unprecedented total of three Summit League teams ended their 2008-09 seasons with a national ranking. North Dakota State's softball team ended the year ranked No. 18 in the ESPN.com/USA Softball poll after capturing the league's first NCAA Regional title in a decade and becoming the first Summit League team to reach the Super Regional round. South Dakota State's women's basketball team earned a No. 19 ranking in the final *USA Today*/ESPN Coaches' poll after peaking at No. 14 during the season and posting a first-round victory in the NCAA Tournament. The Oakland men's soccer team finished at No. 30 in the College Soccer News poll after reaching the No. 24 position earlier in the season and becoming The Summit League's first top-25 soccer squad.

The NDSU softball and SDSU women's basketball teams were just part of The Summit League's postseason success that saw a combined seven NCAA Tournament wins. SDSU notched the league's first NCAA women's soccer tournament victory with a first-round win. Oral Roberts claimed a pair of baseball victories in the Tempe Regional to finish as runner-up.

The Summit League sent two teams to the NCAA Men's Soccer Tournament for the first time since 2003, and the third time in history. Additionally, Oakland's men's basketball team hosted and won its first round game in the inaugural CollegeInsider.com Postseason Tournament.

Individually, North Dakota State's Laura Hermanson recorded the league's best women's track and field finish with a runner-up performance in the 800 meters at the NCAA Outdoor Championships. Also in June, Western Illinois' golfer Kyle Peterman won a qualifying playoff to earn an amateur spot in the 2009 U.S. Open. During the basketball season, Oakland's Johnathon Jones was the NCAA assists leader and became the fourth player in league history, and first in 10 years, to lead the nation in a major statistical category.

In the classroom, a Summit League record 13 student-athletes were recognized as Academic All-Americans, including North Dakota State basketball player Brett Winkelman, who was selected as the University Division Academic All-American of the Year. Oakland basketball player Jessica Pike also garnered a top academic honor for her sport and was named the Division I-AAA Athletics Directors Association Scholar-Athlete of the Year.

Six Summit League teams were bestowed with the NCAA Public Recognition Award, an honor given to teams that have a Division I Academic Progress Rate (APR) in the top 10 percent of all squads in their respective sports. Receiving the accolade was IPFW's men's cross country and volleyball teams, UMKC's volleyball and women's tennis teams, Oakland's women's golf team and South Dakota State's men's golf team.

The achievements during the 2008-09 academic year carried over from the summer when a pair of former Summit League student-athletes gained individual acclaim on the world stage. Former Oral Roberts student-athlete Andretti Bain won a silver medal at the 2008 Beijing Olympics as a member of the Bahamas' 4x400-meter relay team after having claimed both the NCAA Indoor and Outdoor 400-meter titles earlier in the year. Former IUPUI standout George Hill became The Summit League's second NBA first round draft pick when he was selected 26th by the San Antonio Spurs after garnering Summit League Player of the Year honors.

Originally formed in 1982 as the Association of Mid-Continent Universities and later known as the Mid-Continent Conference, The Summit League is in its third year of a rebranding that followed its 25th anniversary and coincided with the Summit Plan, a strategic plan that places a renewed emphasis on improving the academic and athletic performances of all league student-athletes. Included in the plan was the league's new name, the creation of a new image and the addition of three member institutions.

THE SUMMIT LEAGUE 340 W. Butterfield Rd., Suite 3D Elmhurst, IL 60126 Phone: (630) 516-0661 Fax: (630) 516-0673 www.thesummitleague.org Commissioner .. Tom Douple Associate Commissioner . Myndee Kay Larsen Greg Walter Assistant Commissioner. Director of Communications.. David Brauer Director of Marketing Vanessa Quimpo Associate Director of Communications Greg Mette Office Manager. Brenda Hilton Communications Assistant Shannon Sieg Administrative Intern... Andrea Travelstead



South Dakota State reached as high as No. 14 in the national polls, the highest in Summit League history, during the 2008-09 women's basketball season. The Jackrabbits also claimed the league's highest NCAA Tournament seed and second NCAA Tournament victory.

The 10 Summit League member institutions include Centenary College of Louisiana, IPFW (Indiana University-Purdue University-Fort Wayne), IUPUI (Indiana University-Purdue University-Indianapolis), UMKC (University of Missouri-Kansas City), North Dakota State University, Oakland University, Oral Roberts University, South Dakota State University, Southern Utah University and Western Illinois University.


In April 2009, the University of South Dakota accepted an invitation to join the league with full membership during the 2011-12 academic year and will begin as an associate member for swimming and diving in 2009-10. The league has one other associate member, Eastern Illinois University, which competes in swimming and diving.

These member institutions pride themselves on providing quality athletic, academic and social experiences for their student-athletes.

The Summit League sponsors 19 championship sports, which include: baseball, men's and women's basketball, men's and women's cross country, men's and women's golf, men's and women's soccer, softball, men's and women's swimming and diving, men's and women's indoor track and field, men's and women's outdoor track and field, men's and women's tennis,

and volleyball. The league champion receives automatic bids to the NCAA Tournament in all applicable sports.

Since its inception in 1982, The Summit League has had several transcendent moments on the national stage. In 1986, Cleveland State upset thirdseeded Indiana in the first round of the NCAA Men's Basketball Tournament on its way to a berth in the Sweet 16. A decade later, Valparaiso captured the nation's attention when Bryce Drew hit "the shot" to defeat No. 4 seed Mississippi in an NCAA firstround game and spark its Sweet 16 run. More recently, Oral Roberts' baseball program finished the 2004 campaign



One of the Summit League's most iconic moments came when Valparaiso's Bryce Drew hit "the shot", a game-winning three-pointer at the buzzer, to top Mississippi in the first round of the 1998 NCAA Tournament. Valpo's story captivated the nation as they became the league's second team to reach the "Sweet 16."

with a national-ranking and became the first Summit League school to reach the NCAA Super Regionals in 2006.

The league has produced four Olympic athletes, four NCAA champions and several All-Americans in the sports of track and field, swimming and diving and cross country. Numerous professionals and several draft choices have come directly from

The Summit League, including three Major League Baseball first round picks, a pair of NBA first rounders and one WNBA selection. Former Summit Leaguers Kevin Duckworth (NBA) and Kevin Seitzer (MLB) each were two-time all-stars during their professional careers.

Recent and historical success coupled with an increased growth among its membership base gives The Summit League a promising future on the landscape of college athletics.



Former Western Illinois standout Zane Teilane became The Summit League's first WNBA Draft Choice in 2006 and played for the Latvian National team at the 2008 Beijing Olympic Games.

SUMMIT LEAGUE MEMBERSHIP AT A GLANCE

CENTENARY	1	IPFW		IUPUI		UMKC		NORTH DAI	OTA STATE	
Nicknames:	Gents/Ladies	Nickname:	Mastodons	Nickname:	Jaguars	Nickname:	Kangaroos	Nickname:	Bison	
Location:	Shreveport, La.	Location:	Fort Wayne, Ind.	Location:	Indianapolis, Ind.	Location:	Kansas City, Mo.	Location:	Fargo, N.D.	
Enrollment:	745	Enrollment:	12,338	Enrollment:	30,300	Enrollment:	14,221	Enrollment:	13,229	
Founded:	1825	Founded:	1964	Founded:	1969	Founded:	1933	Founded:	1890	
DAKLAND		ORAL ROBE	ERTS SOUTH DAKO		(OTA STATE SOUTHERN I		UTAH WESTER		IN ILLINOIS	
Nickname:	Golden Grizzlies	Nickname:	Golden Eagles	Nickname:	Jackrabbits	Nickname:	Thunderbirds	Nickname:	Fighting Leatherneck-	
Location:	Rochester, Mich.	Location:	Tulsa, Okla.	Location:	Brookings, S.D.	Location:	Cedar City, Utah	sLocation:	Macomb, III.	
Enrollment:	18,169	Enrollment:	3,067	Enrollment:	11,995	Enrollment:	7,516	Enrollment:	13,331	
Founded:	1957	Founded:	1963	Founded:	1881	Founded:	1897	Founded:	1899	

ASSOCIATE MEMBERS: Eastern Illinois competes as an associate member in swimming and diving. The University of South Dakota will compete as an associate member for swimming and diving in 2009-10, will begin league competition in 2011-12 and will be eligible for all regular season and tournament championships in 2012-13.

FORMER MEMBERS: Akron (1990-92); Buffalo (1994-98); C.W. Post (Baseball, 1995-98); Central Connecticut State (1994-98); Chicago State (1994-2006); Cleveland State (1982-94); DePaul (Softball, 1993-99); Howard (M. Soccer, 1996-96); Illinois: Chicago (1982-94); Missouri State (1982-90); New York Tech (Baseball, 1995-98); Northeastern Illinois (1994-98); Northern Illinois (1994-98); Northern Illinois (1994-97); Pace (Baseball, 1995-98); Quincy (M. Soccer, 1994-95); SIU-Edwardsville (M. Soccer, 1994-95); Troy State (1994-97); Valparaiso (1982-2007); UW-Green Bay (1982-94); UW-Milwaukee (1993-94); Wright State (1991-94); Youngstown State (1992-2001).





















UMMIT LEAGUE COMPOSITE SCHEDU

FRIDAY, NOV. 13

IUPUI at Akron (Ohio), noon Detroit (Mich.) at Oakland, 2 p.m. Centenary at Louisiana Tech, 7 p.m. Drake (Iowa) at UMKC, 7 p.m. Gonzaga at South Dakota State, 7 p.m. UNLV at Southern Utah, 7 p.m. North Dakota State at Northern Iowa, 7 p.m. Texas-Pan American at Oral Roberts, 7:05 p.m.

SATURDAY, NOV. 14

Wright State (Ohio) at IPFW, 1 p.m.

SUNDAY, NOV. 15

Oakland at Columbia (N.Y.), 1 p.m. Centenary at Louisiana State, 2 p.m. IUPUI at Indiana, 2 p.m. Oral Roberts at Kansas, 2 p.m. South Dakota State at Arizona State, 2 p.m. Western Illinois at Purdue (Ind.), 2 p.m. North Dakota State at DePaul (Ill.), 6 p.m.

TUESDAY, NOV. 17

Southern Utah at Pacific (Calif.), 6 p.m. Grambling State (La.) at Centenary, 7 p.m. UMKC at Tulsa (Okla.), 7 p.m. Western Illinois at Northern Illinois, 7 p.m.

WEDNESDAY, NOV. 18

Toledo (Ohio) at Oakland, 6:30 p.m. IPFW at Butler (Ind.), 7 p.m.

THURSDAY, NOV. 19

Southern Utah at Weber State, noon Northern Arizona at UMKC, 7 p.m. Northern Illinois at IUPUI, 7 p.m. South Dakota State at Illinois State, 7:05 p.m.

FRIDAY, NOV. 20

LaSalle (Pa.) at Oral Roberts, noon Wyoming at North Dakota State, 6 p.m. Sam Houston State (Texas) at Centenary, 7 p.m. Western Illinois at Wichita State (Kan.) 7 p.m.

SATURDAY, NOV. 21

Oakland at Marquette (Wis.), noon

SUNDAY, NOV. 22

Western Kentucky at South Dakota State, 2 p.m. IPFW at Northwestern (Ill.), 4:30 p.m. UMKC at North Texas, 7 p.m.

MONDAY, NOV. 23

Western Illinois at South Alabama, 7 p.m.

TUESDAY, NOV. 24

UMKC at Texas-Arlington, 4 p.m. Centenary at Louisiana-Monroe, 4:30 p.m. Bowling Green (Ohio) at Oakland, 6:30 p.m. Brigham Young (Utah) at Southern Utah, 7 p.m. IUPUI at Cornell (N.Y.), 7 p.m. North Dakota State at Minnesota, 7 p.m.

THURSDAY, NOV. 26

South Dakota State vs. Charlotte (N.C.), noon [5]

FRIDAY, NOV. 27

Ball State (Ind.) at North Dakota State, 5 p.m. Western Illinois vs. Jacksonville State (Ala.) [7] Eastern Illinois at IPFW, 7 p.m. South Dakota State vs. TBA [5] Southern Utah vs. TBA [6]

SATURDAY, NOV. 28

IUPUI at Ohio State [1], 2 p.m. Western Illinois vs. Navy [7], 2 p.m. Centenary at Southeastern Louisiana, 3 p.m. Oral Roberts at Houston Baptist (Texas), 7 p.m. Southern Utah vs. TBA [6]

SUNDAY, NOV. 29

Denver at North Dakota State, 2 p.m. IUPUI vs. TBA [1]

MONDAY, NOV. 30

Marygrove at Oakland, 6:30 p.m. Oral Roberts at Sam Houston State, 6:30 p.m.

TUESDAY, DEC. 1

Northwestern State (La.) at Centenary, 7 p.m. Ohio at Southern Utah, 7 p.m. Oral Roberts at Texas, 7 p.m.

WEDNESDAY, DEC. 2

IPFW at Akron (Ohio), 7 p.m. IU-Southeast at IUPUI, 7 p.m. UMKC at SIU-Edwardsville, 7 p.m.

SATURDAY, DEC. 5

*Southern Utah at Oral Roberts, 2:05 p.m. *North Dakota State at IUPUI, 4:30 p.m. *Oakland at IPFW, 4:30 p.m. *South Dakota State at Western Illinois, 4:30 p.m. *UMKC at Centenary, 5 p.m.

MONDAY, DEC. 7

*North Dakota State at Western Illinois, 7 p.m. *South Dakota State at IUPUI, 7 p.m. *Southern Utah at Centenary, 7 p.m. *UMKC at Oral Roberts, 7:05 p.m.

TUESDAY, DEC. 8

IPFW at Notre Dame (Ind.), 7 p.m.

WEDNESDAY, DEC. 9

Centenary at Nicholls State (La.), 6:30 p.m.

THURSDAY, DEC. 10

UMKC at Kansas, 7 p.m.

SATURDAY, DEC. 12

IPFW at Toledo (Ohio), 2 p.m. Oral Roberts at Tulsa (Okla.), 2 p.m. Illinois-Springfield at Western Illinois, 4:30 p.m. North Dakota State at New Mexico State, 7 p.m. Utah Valley at Southern Utah, 7 p.m.

SUNDAY, DEC. 13

Middle Tennessee St. at South Dakota St., noon Purdue at Oakland, 1:30 p.m. IUPUI at Louisville, 2 p.m.

MONDAY, DEC. 14

North Dakota State at Utah State, noon

WEDNESDAY, DEC. 16

Oral Roberts at Baylor (Texas), 7 p.m.

THURSDAY, DEC. 17

Saint Louis (Mo.) at Oakland, 6:30 p.m. Westminster (Utah) at Southern Utah, 7 p.m.

FRIDAY, DEC. 18

Northern State (S.D.) at North Dakota State, 7 p.m.

SATURDAY, DEC. 19

South Dakota State at Utah, noon Missouri State at Oral Roberts, 12:05 p.m. Centenary at McNeese State (La.), 2 p.m. Oakland at Illinois, 3 p.m. UMKC vs. Indiana State, 5:15 p.m. [3] Southern Utah at Colorado, 7 p.m.

SUNDAY, DEC. 20

IPFW at Fairfield (Conn.), 2 p.m. Loyola (Ill.) at Western Illinois, 2 p.m. UMKC vs. Wichita State (Kan.) [3]

MONDAY, DEC. 21

Centenary at Louisiana-Lafayette, 2 p.m. Murray State (Ky.) at IUPUI, 7 p.m. Northern Arizona at North Dakota State, 7 p.m. Southern Utah at Idaho State, 7:05 p.m. Oakland at Penn State, 7:30 p.m.

TUESDAY, DEC. 22

Western Illinois at Ohio State, 4 p.m. Oral Roberts at Oklahoma State, 7 p.m. South Dakota State at Iowa, 7 p.m.

WEDNESDAY, DEC. 23

Utah State at Southern Utah, noon Indiana Tech at IPFW, 7 p.m.

MONDAY, DEC. 28

North Dakota State at Creighton (Neb.), 6:05 p.m. Northern Iowa at South Dakota State, 7 p.m. Western Illinois at Oklahoma State, 7 p.m. Evangel (Mo.) at Oral Roberts, 7:05 p.m.

TUESDAY, DEC. 29

IUPUI vs. Saint Bonaventure (N.Y.) 2 p.m. [2] Rochester College (Mich.) at Oakland, 4 p.m. Centenary at Mississippi, 4:30 p.m. UMKC vs. Fairfield (Conn.), 5 p.m. [4] IPFW at Louisville, 7 p.m.

WEDNESDAY, DEC. 30

UMKC vs. North Carolina A&T, 5 p.m. [4]IUPUI vs. TBA [2]

SUMMIT LEAGUE COMPOSITE SCHEDULE

SATURDAY, JAN. 2

*Oral Roberts at North Dakota State, 2 p.m.

*IUPUI at Oakland, 3:30 p.m.

*Western Illinois at IPFW, 4:30 p.m.

*Centenary at South Dakota State, 5 p.m.

MONDAY, JAN. 4

* Western Illinois at Oakland, 6:30 p.m.

*Centenary at North Dakota State, 7 p.m.

*IUPUI at IPFW, 7 p.m.

*Oral Roberts at South Dakota State, 7 p.m.

*Southern Utah at UMKC, 7 p.m.

SATURDAY, JAN. 9

*North Dakota State at UMKC, 2 p.m.

*IPFW at Oral Roberts, 2:05 p.m.

*Western Illinois at IUPUI, 4:30 p.m.

*Oakland at Centenary, 5 p.m.

*South Dakota State at Southern Utah, 5 p.m.

MONDAY, JAN. 11

*IPFW at Centenary, 7 p.m.

*North Dakota State at Southern Utah, 7 p.m.

*South Dakota State at UMKC, 7 p.m.

*Oakland at Oral Roberts, 7:05 p.m.

SATURDAY, JAN. 16

*Southern Utah at Oakland, 3:30 p.m.

*Centenary at IUPUI, 4:30 p.m.

*UMKC at IPFW, 4:30 p.m.

*Oral Roberts at Western Illinois, 4:30 p.m.

*South Dakota State at North Dakota St., 7 p.m.

MONDAY, JAN. 18

*Oral Roberts at IUPUI, 2 p.m.

*UMKC at Oakland, 6:30 p.m.

*Centenary at Western Illinois, 7 p.m.

*Southern Utah at IPFW, 7 p.m.

WEDNESDAY, JAN. 20

Chicago State (Ill.) at IPFW, 7 p.m.

SATURDAY, JAN. 23

*IPFW at North Dakota State, 2 p.m.

*IUPUI at UMKC, 4 p.m.

*Oakland at South Dakota State, 5 p.m.

*Oral Roberts at Centenary, 5 p.m.

*Western Illinois at Southern Utah, 5 p.m.

MONDAY, JAN. 25

*IPFW at South Dakota State, 7 p.m. *IUPUI at Southern Utah, 7 p.m. *Oakland at North Dakota State, 7 p.m. *Western Illinois at UMKC, 7 p.m.

SATURDAY, JAN. 30

*North Dakota State at Centenary, 2 p.m.
*South Dakota State at Oral Roberts, 2:05 p.m.
*IPFW at IUPUI, 4:30 p.m.
*Oakland at Western Illinois, 4:30 p.m.
*UMKC at Southern Utah, 5 p.m.

MONDAY, FEB. 1

*IPFW at Western Illinois, 7 p.m.

*Oakland at IUPUI, 7 p.m.

*South Dakota State at Centenary, 7 p.m.

*North Dakota State at Oral Roberts, 7:05 p.m.

SATURDAY, FEB. 6

*Centenary at IPFW, 1:30 p.m.

*Southern Utah at North Dakota State, 2 p.m.

*Oral Roberts at Oakland, 3:30 p.m.

*IUPUI at Western Illinois, 4:30 p.m.

*UMKC at South Dakota State, 5 p.m.

MONDAY, FEB. 8

*Centenary at Oakland, 6:30 p.m.

*UMKC at North Dakota State, 7 p.m.

*Oral Roberts at IPFW, 7 p.m.

*Soutehrn Utah at South Dakota State, 7 p.m.

SATURDAY, FEB. 13

*IUPUI at Oral Roberts, 2:05 p.m.

*Oakland at UMKC, 4 p.m.

*IPFW at Southern Utah, 5 p.m.

*North Dakota State at South Dakota St., 7 p.m.

*Western Illinois at Centenary, 5 p.m.

MONDAY, FEB. 15

*IPFW at UMKC, 7 p.m.
*IUPUI at Centenary, 7 p.m.
*Oakland at Southern Utah, 7 p.m.
South Dakota at South Dakota State, 7 p.m.
*Western Illinois at Oral Roberts, 7:05 p.m.

SATURDAY, FEB. 20

*South Dakota State at IPFW, noon *North Dakota State at Oakland, 3:30 p.m. *UMKC at Western Illinois, 4:30 p.m. *Southern Utah at IUPUI, 4:30 p.m. *Centenary at Oral Roberts, 7:05 p.m.

MONDAY, FEB. 22

*South Dakota State at Oakland, 6:30 p.m. *UMKC at IUPUI, 7 p.m. *North Dakota State at IPFW, 7 p.m. *Southern Utah at Western Illinois, 7 p.m.

SATURDAY, FEB. 27

*IPFW at Oakland, 3:30 p.m.

*Oral Roberts at UMKC, 4 p.m.

*Centenary at Southern Utah, 5 p.m.

*IUPUI at South Dakota State, 5 p.m.

*Western Illinois at North Dakota State, 5 p.m.

MONDAY, MARCH 1

*Centenary at UMKC, 7 p.m.

*IUPUI at North Dakota State, 7 p.m.

*Oral Roberts at Southern Utah, 7 p.m.

*Western Illinois at South Dakota State, 7 p.m.

SATURDAY-TUESDAY, MARCH 6-9

The Summit League Championships; Sioux Falls, S.D.

Saturday, March 6

- No. 1 seed vs. No. 8 seed, noon • No. 2 seed vs. No. 7 seed, 2:30 p.m.
 - Sunday, March 7
- No. 4 seed vs. No. 5 seed, noon
 No. 3 seed vs. No. 6 seed, 2:30 p.m.
 - Monday, March 8
- No. 1/8 winner vs. No. 4/5 winner, noon • No. 2/7 winner vs. No. 3/6 winner, 2:30 p.m.

Tuesday, March 9

• Championship Game, TBA

All times local to site
* - indicates Summit League game

TOURNAMENT KEY

- [1] Buckeye Classic (Columbus, Ohio)
 [2] Christmas City Classic (Bethlehem, Pa.)
 [3] Bahamas Sunshine Shootout (Nassau, Bahamas)
 [4] Iowa State Tournament (Ames, Iowa)
- [5] Junkanoo Jam (Grand Bahama Island) [6] – Montana State Tournament (Bozeman, Mont.)
- [7] Texas-San Antonio Tournament (San Antonio, Texas)



PRESEASON RANKINGS

The South Dakota State University women's basketball team is a nearunanimous pick to repeat as Summit League champions, as selected by the annual preseason poll of league coaches, sports information directors and media, which was released in October.

The Jackrabbits, who return four starters, received 25 of the 27 first-place votes to tally 419 points. Oakland University (Mich.), which lost to SDSU in the Summit League Championship last season, earned one first-place vote and finished second in the poll with 365 points. North Dakota State was third with 318 points, while Oral Roberts (Okla.) picked up the other first-place vote to finish fourth with 289 points.

Four Jackrabbit players received preseason accolades by being named to the all-league second team: senior forwards Maria Boever and Ketty Cornemann, junior guard/forward Kristin Rotert and sophomore guard Jill Young.

UMKC guard Chazny Morris was named the Preseason Player of the Year. She was joined on the first team by North Dakota State guard Inger Hodgson, IPFW guard Chelsey Jackson, Oakland guard Melissa Jeltema, Oral Roberts guard/forward Janae Voelker and IUPUI center Julia Whitted.

The Summit League opens its 18-game, double round-robin schedule Dec. 5. The Summit League Championship returns to the Sioux Falls Arena March 6-9.

SDSU is coming off a season in which it tied a school-record with a 32-3 record and achieved a national ranking at the Division I level for the first time in program history. The Jackrabbits posted a 17-1 Summit League record during the regular season and went on to win the postseason tournament, securing a berth in the NCAA Tournament. SDSU defeated Texas Christian, 90-55, in the first round of the NCAA Tournament, before falling 60-58 to second-seeded Baylor (Texas).

SUMMIT LEAGUE PRESEASON POLL

RANK SCHOOL (FIRST-PLACE VOTES)	PTS.
1. South Dakota State (25)	419
2. Oakland (1)	365
3. North Dakota State	318
4. Oral Roberts (1)	289
5. IPFW	214
6. IUPUI	212
7. UMKC	196
8. Western Illinois	160
9. Southern Utah	119
10. Centenary	48

PRESEASON ALL-SUMMIT LEAGUE FIRST TEAM

G	Inger Hodgson	North Dakota State
G	Chelsey Jackson	IPFW
G	Melissa Jeltema	Oakland
G	Chazny Morris	UMKC
G/F	Janae Voelker	Oral Roberts
C	Julia Whitted	IUPUI

PRESEASON ALL-SUMMIT LEAGUE SECOND TEAM

F	Maria Boever	South Dakota State
F	Ketty Cornemann	South Dakota State
G	Georgia Jones	Oral Roberts
G/F	Kristin Rotert	South Dakota State
G	Jill Young	South Dakota State

NATIONAL RANKINGS

ASSOCIATED PRESS PRESEASON POLL PL. SCHOOL RECORD POINTS PL. SCHOOL RECORD

rl.	SCHOOL	NECORD	POINTS
1.	Connecticut [40]	0-0	1,000
2.	Stanford (Calif.)	0-0	951
3.	Ohio State	0-0	862
4.	Notre Dame (Ind.)	0-0	799
5.	North Carolina	0-0	798
6.	Duke (N.C.)	0-0	772
7.	Baylor (Texas)	0-0	744
8.	Tennessee	0-0	676
9.	Louisiana State	0-0	600
10.	Michigan State	0-0	521
11.	Xavier (Ohio)	0-0	492
12.	Texas	0-0	487
13.	Oklahoma	0-0	444
14.	Virginia	0-0	394
15.	Florida State	0-0	385
16.	Arizona State	0-0	317
17.	DePaul (Ill.)	0-0	301
18.	California	0-0	294
19.	Georgia Tech	0-0	262
20.	Kansas	0-0	241
21.	Georgia	0-0	201
22.	Vanderbilt (Tenn.)	0-0	165
23.	Louisville (Ky.)	0-0	156
24.	Middle Tennessee State	0-0	143
25.	Rutgers (N.J.)	0-0	138
Others	receiving votes: Texas A&M 13	7 Maryland 114 Mississippi	State 110 San

Others receiving votes: Texas A&M 137, Maryland 114, Mississippi State 110, San Diego State 78, **South Dakota State 70**, Pittsburgh 48, Purdue 45, Kansas State 33, Gonzaga 30, Marist 26, UCLA 26, Michigan 16, Iowa State 14, Minnesota 14, Boston College 12, Louisiana Tech 11, Tulane 9, Bowling Green 8, TCU 7.

ES	SPN/ <i>USA TODA</i> Y	PRESEASON	POLL
PL.	SCHOOL	RECORD	POINTS
1.	Connecticut [31]	0-0	775
2.	Stanford	0-0	739
3.	Ohio State	0-0	653
4.	Baylor (Texas)	0-0	649
5.	North Carolina	0-0	561
6.	Duke (N.C.)	0-0	547
7.	Notre Dame (Ind.)	0-0	438
8.	Oklahoma	0-0	416
9.	Tennessee	0-0	412
10.	Michigan State	0-0	353
11.	Arizona State	0-0	328
12.	Florida State	0-0	323
13.	California	0-0	314
14.	Texas	0-0	311
15.	Xavier (Ohio)	0-0	303
16.	Texas A&M	0-0	302
17.	Louisiana State	0-0	298
18.	Virginia	0-0	246
19.	Louisville (Ky.)	0-0	232
20.	Vanderbilt (Tenn.)	0-0	223
21.	Maryland	0-0	209
22.	Pittsburgh (Pa.)	0-0	127
23.	Purdue (Ind.)	0-0	126
24.	Iowa State	0-0	125
25.	DePaul (Ill.)	0-0	121
Others	receiving votes: Middle Tenness	ee State 118, Kansas 110, Rut	gers 106.

Others receiving votes: Middle Tennessee State 118, Kansas 110, Rutgers 106, Auburn 84, Georgia 76, Georgia Tech 73, **South Dakota State 70**, Mississippi State 66, Gonzaga 48, San Diego State 39, Kansas State 39, Florida 31, TCU 12, North Carolina State 11, Michigan 10, Arizona 10, Bowling Green 7, Syracuse 6.



2008-09 **AWARD WINNERS**

All-Summit League First Team Jennifer Warkenthien

All-Summit League Second Team Ketty Cornemann

All-Summit League Honorable Mention

Maria Boever Kristin Rotert

Summit League Player of the Year Jennifer Warkenthien

Summit League Sixth Woman of the Year Jill Young

Summit League All-Newcomer Team Jill Young

Summit League Coach of the Year Aaron Johnston

> Naismith Women's College **Coach of the Year Finalist** Aaron Johnston

Associated Press All-America **Honorable Mention**

Jennifer Warkenthien

ESPN The Magazine **Academic All-District First Team**

> Ashlea Muckenhirn Jennifer Warkenthien

ESPN The Magazine **Academic All-America Second Team** Jennifer Warkenthien

> **Summit League Women's** Scholar Athlete of the Year Jennifer Warkenthien

Academic All-Summit League Team Alison Anderson

> Maria Boever Ketty Cornemann Morgan Meier Macie Michelson Ashlea Muckenhirn Stacie Oistad Kristin Rotert Jennifer Schuttloffel Jennie Sunnarborg Jennifer Warkenthien

Summit League Commissioner's List of Academic Excellence Alison Anderson

Jill Young

Ketty Cornemann Morgan Meier Macie Michelson Ashlea Muckenhirn Stacie Oistad Kristin Rotert Jennifer Schuttloffel

Jennifer Warkenthien

The South Dakota State University women's basketball team captured the headlines and hearts of the region during a run to a Summit League championship and the NCAA Tournament during the 2008-09 season.

The Jackrabbits' 32-3 mark matched the 2002-03 NCAA Division II national championship team for best record in program history. SDSU also completed an undefeated home season for the first time, compiling a 14-0 record at Frost Arena. SDSU also set a single-season average attendance record of 2,803 fans per game.

Playing a tough non-conference schedule, the Jackrabbits faced Missouri, Wisconsin, Utah, Oregon, Maryland, Illinois, Montana, Minnesota, and Gonzaga all within the first 11 games of the season. The Jacks boasted an 11-1 record during this stretch, dropping a single contest to 10th-ranked Maryland, 68-56.

The precedent was set early for this successful season as the SDSU women were honored with the top grade-point average in the country among all divisions of women's college basketball for the third consecutive year. In the previous 2007-08 campaign, the Jackrabbits compiled a team GPA of 3.669 for the top overall spot.

Milestones continued for SDSU on Dec. 4, when the Jacks' 63-41 victory over Centenary (La.) gave Aaron Johnston his 200th career win all at SDSU.

The Jackrabbits were also ranked nationally for the first time on Dec. 16 in the USA Today/ESPN coaches' poll, checking in at No. 22. They were the first Summit League team to be ranked since Northern Illinois held a No. 25 ranking for one week during the 1993-94 season. The Jacks were consistently ranked in the Top 25 during the rest of the season, ranking as high as No. 14.

On Jan. 3, senior Jennifer Warkenthien became the 26th player in Jackrabbit women's basketball history to reach the 1,000-point mark for her career in a 71-48 Summit League victory over IPFW. Warkenthien finished her basketball career with 1,349 points, placing her at 13th on the women's basketball all-time scoring list.

The Jackrabbits also made their mark on the Summit League as a team, finishing the regular season with a 17-1 record and closing out league play with 14 straight wins. SDSU claimed its second consecutive regular season Summit League championship, placing it as the top seed in the conference tournament, which was played in Sioux Falls.

The Jacks rolled past Oral Roberts in the opening round, 77-49, and pulled out another win in a tough battle against IUPUI in the semifinals, 68-53.

In the title game, South Dakota State faced rival Oakland (Mich.), the team that handed the Jackrabbits their only conference loss in early

January. The Jacks overcame a 14-point firsthalf deficit and outscored Oakland by 20 points in the second half on their way to a 79-69 victory, giving SDSU its first conference tournament championship in program history. The tournament drew a record 16,335 fans for the four women's sessions held at the Sioux Falls Arena.

Along with a Summit League Conference Tournament championship, the Jackrabbit squad was well represented in postseason conference honors, led by Summit League Player of the Year Jennifer Warkenthien. Ketty Cornemann was named to the all-league second team, while Maria Boever and Kristin Rotert were honorable mention selections. In addition, Coach Aaron Johnston was named Summit League Coach of the Year for the second consecutive season, and Jill Young was honored as Sixth Woman of the Year and earned a spot on the league's all-newcomer team.

Young finished her redshirt freshman season ranked third in the nation for three-point shooting at 46.1 percent.

In their first NCAA Division I Tournament berth, the Jackrabbits drew first-round opponent Texas Christian to kick-off their tournament campaign in Lubbock, Texas. The sharp-shooting Jacks tied an NCAA Tournament record with 16-three pointers in the game, matching its own school record in the process and rolled to the second round with a 90-55 victory over the Horned Frogs.

SDSU's season ended in a 60-58 loss to second-seeded Baylor after the Bears banked in runner with .5 seconds remaining.

Throughout the season, the Jackrabbits gained national notoriety after being featured by CBS Sports, ESPN.com, Sports Illustrated and New York Times. In addition, SDSU was featured prominently during ESPN's tournament selec-

The Jackrabbit senior class of Warkenthien. Stacie Oistad, Ashlea Muckenhirn, and Morgan Meier ended their collegiate careers with a 99-25 record

Postseason accolades continued for the Jackrabbits as Warkenthien received honorable mention recognition on the Associated Press All-America Team. Johnston was also named as one of four finalists for the 2009 Naismith Women's College Coach of the Year award.





DATE	OPPONENT	Score	SITE	ATT.	REC.	SCORING LEADER(S)	REBOUNDING LEADER(S)
Nov. 14	at Missouri	W, 55-50	Columbia, Mo.	1,149	1-0	Jennifer Warkenthien, 15	Kristin Rotert, 7
Nov. 17	Wisconsin	W, 64-44	Frost Arena	2,812	2-0	Michelson, Oistad 11	Maria Boever, 10
Nov. 20	Utah	W, 70-58	Frost Arena	2,679	3-0	Jill Young, 20	Jennifer Warkenthien, 13
Nov. 23	Oregon	W, 80-63	Frost Arena	2,533	4-0	Ketty Cornemann, 19	Jennifer Warkenthien, 7
Nov. 26	^vs. Maryland	L, 56-68	Cancun, Mexico	482	4-1	Jennifer Warkenthien, 17	Warkenthien, Boever 7
Nov. 27	^vs. Illinois	W, 62-60	Cancun, Mexico	573	5-1	Kristin Rotert, 26	Maria Boever, 5
Nov. 28	^vs. Montana	W, 64-59	Cancun, Mexico	402	6-1	Jennifer Warkenthien, 21	Jennifer Warkenthien, 18
Dec. 4	*Centenary (La.)	W, 63-41	Frost Arena	1,773	7-1/1-0	Jennifer Warkenthien, 11	Jennifer Warkenthien, 11
Dec. 6	*Oral Roberts (Okla.)	W, 76-52	Frost Arena	2,649	8-1/2-0	Ketty Cornemann, 20	Jennifer Warkenthien, 17
Dec. 9	at Minnesota	W, 65-55	Minneapolis, Minn.	4,935	9-1	Kristin Rotert, 27	Jennifer Warkenthien, 11
Dec. 12	at Gonzaga (Wash.)	W, 78-64	Spokane, Wash.	2,118	10-1	Jill Young, 25	Maria Boever, 10
Dec. 17	UC Davis	W, 59-47	Frost Arena	1,894	11-1	Kristin Rotert, 11	Jennifer Warkenthien, 7
Dec. 21	Valparaiso (Ind.)	W, 74-58	Frost Arena	1,531	12-1	Stacie Oistad, 14	Jill Young, 6
Dec. 29	at Northern Iowa	W, 82-69	Cedar Falls, Iowa	1,053	13-1	Maria Boever, 23	Maria Boever, 7
Jan. 3	*at IPFW	W, 71-48	Fort Wayne, Ind.	220	14-1/3-0	Jennifer Warkenthien, 18	Jill Young, 9
Jan. 5	*at Oakland (Mich.)	L, 51-67	Rochester, Mich.	505	14-2/3-1	Jennifer Warkenthien, 18	Jennifer Warkenthien, 12
Jan. 10	*IUPUI	W, 96-49	Frost Arena	3,343	15-2/4-1	Jill Young, 17	Three players with 5
Jan. 12	*Western Illinois	W, 81-47	Frost Arena	1,402	16-2/5-1	Jennifer Warkenthien, 21	Jennifer Warkenthien, 11
Jan. 17	*at Southern Utah	W, 87-50	Cedar City, Utah	667	17-2/6-1	Jennifer Warkenthien, 28	Stacie Oistad, 9
Jan. 19	*at UMKC	W, 83-63	Kansas City, Mo.	286	18-2/7-1	Ketty Cornemann, 23	Ketty Cornemann, 23
Jan. 24	*North Dakota State	W, 64-48	Frost Arena	4,491	19-2/8-1	Jennifer Warkenthien, 26	Jennifer Warkenthien, 13
Jan. 31	*Oakland (Mich.)	W, 88-75	Frost Arena	5,637	20-2/9-1	Jennifer Warkenthien, 29	Jennifer Warkenthien, 12
Feb. 2	*IPFW	W, 93-61	Frost Arena	1,842	21-2/10-1	Jennifer Warkenthien, 26	Jennifer Warkenthien, 9
Feb. 7	*at Western Illinois	W, 52-31	Macomb, Ill.	402	22-2/11-1	Macie Michelson, 8	Jennifer Warkenthien, 8
Feb. 9	*at IUPUI	W, 64-48	Indianapolis, Ind.	347	23-2/12-1	Maria Boever, 19	Jennifer Warkenthien, 9
Feb. 14	*UMKC	W, 93-61	Frost Arena	4,008	24-2/13-1	Rotert, Cornemann 16	Jennifer Warkenthien, 7
Feb. 16	*Southern Utah	W, 87-42	Frost Arena	2,644	25-2/14-1	Jennifer Warkenthien, 19	Three players with 6
Feb. 21	*North Dakota State	W, 70-36	Fargo, N.D.	2,644	26-2/15-1	Jennifer Warkenthien, 14	Jennifer Warkenthien, 14
Feb. 28	*at Centenary (La.)	W, 97-52	Shreveport, La.	223	27-2/16-1	Jennifer Warkenthien, 18	Jennifer Warkenthien, 9
Mar. 2	*at Oral Roberts (Okla.)	W, 71-64	Tulsa, Okla.	1,343	28-2/17-1	Jill Young, 23	Ashlea Muckenhirn, 8
Mar. 7	#vs. Oral Roberts (Okla.)	W, 77-49	Sioux Falls, S.D.	5,040	29-2	Maria Boever, 21	Stacie Oistad, 7
Mar. 9	#vs. IUPUI	W, 68-53	Sioux Falls, S.D.	4,725	30-2	Jill Young, 17	Jennifer Warkenthien, 12
Mar. 10	#vs. Oakland (Mich.)	W, 79-69	Sioux Falls, S.D.	5,580	31-2	Jennifer Warkenthien, 23	Jennifer Warkenthien, 11
Mar. 22	!vs. Texas Christian	W, 90-55	Lubbock, Texas	2,748	32-2	Rotert, Young 17	Jennifer Warkenthien, 10
Mar. 24	!vs. Baylor (Texas)	L, 58-60	Lubbock, Texas	2,353	32-3	Jennifer Warkenthien, 18	Jennifer Warkenthien, 10

[^] Caribbean Challenge MTE game

[!] NCAA Tournament game

RECORD	\mathbf{W}	\mathbf{L}	Pct.
All Games	32	3	.914
Home	14	0	1.000
Away	12	1	.714
Neutral	6	2	.750
Leading at Half	27	2	.931
Tied at Half	0	0	.000
Trailing at Half	5	1	.833

ATTENDANCE	DATES	TOTAL	Avg.
Home	14	39,238	2,803
Away	13	15,892	1,222
Neutral	8	21,903	2,738
Total	35	77,033	2,201

CUMULATIVE SCORING BY HALVES 1 2

	1	4	IOTAL
South Dakota State	1,225	1,333	2,558
Opponents	911	1,000	1,911

^{*} Summit League Conference game

[#] Summit League Championship game



NAME	G-GS	MIN.	Avg.	FG-FGA	Рст.	3FG-FGA	Рст.	FT-FTA	Pct.	O-D-REB.	Avg.	PF-D	\mathbf{A}	TOI	BLK	STL	PTS.	Avg.
Jennifer Warkenthien	35-35	936	26.7	187-361	.518	28-78	.359	129-157	.822	63-242-305	8.7	85-0	84	74	41	52	531	15.2
Jill Young	34-2	701	20.6	102-233	.438	82-178	.461	60-78	.769	14-75-89	2.6	29-0	51	39	1	16	346	10.2
Kristin Rotert	35-30	905	25.9	105-303	.347	60-186	.323	85-107	.794	36-70-106	3.0	47-0	63	74	10	29	355	10.1
Maria Boever	30-25	687	22.9	116-227	.511	0-2	.000	69-104	.663	70-111-181	6.0	70-0	23	59	22	37	301	10.0
Ketty Cornemann	35-35	831	23.7	100-266	.376	32-99	.323	56-80	.700	38-71-109	3.1	52-0	47	65	7	23	288	8.2
Stacie Oistad	35-10	722	20.6	94-208	.452	38-101	.376	49-80	.613	42-87-129	3.7	75-0	51	75	13	32	275	7.9
Macie Michelson	25-17	518	20.7	44-123	.358	18-63	.286	33-48	.688	8-42-50	2.0	38-0	64	39	2	31	139	5.6
Ashlea Muckenhirn	35-21	659	18.8	42-93	.452	22-58	.379	40-53	.755	22-62-84	2.4	55-0	67	39	10	35	146	4.2
Jennie Sunnarborg	24-0	208	8.7	27-63	.429	0-2	.000	24-34	.706	16-30-46	1.9	34-0	3	21	14	7	78	3.3
Jennifer Schuttloffel	19-0	81	4.3	11-23	.478	1-4	.250	10-12	.833	5-8-13	0.7	10-0	6	15	1	4	33	1.7
Alison Anderson	34-0	397	11.7	10-32	.313	8-23	.348	8-9	.889	5-23-28	0.8	33-0	48	20	6	26	36	1.1
Vanessa Johnson	17-0	93	5.5	3-18	.167	1-11	.091	4-5	.800	1-4-5	0.3	10-0	4	8	0	2	11	0.6
Morgan Meier	34-0	263	7.7	5-14	.357	1-6	.167	8-15	.533	13-27-40	1.2	32-0	20	12	2	19	19	0.6
Team										76-51-127				14				
Total	35-35	7000		846-964	.431	291-811	.359	575-782	735	409-903-1312	375	570-0	531	554	129	313	2558	73.1
Opponents	35-35			711-1874	.379	106-358	.296	383-542		338-832-1170				698	124		1911	

SUMMIT LEAGUE STATISTICS

NAME	G-GS	MIN.	Avg.	FG-FGA	Рст.	3FG-FGA	Рст.	FT-FTA	Pct.	O-D-REB.	Avg.	PF-D	A	TOI	BLK	STL	PTS.	Avg.
Jennifer Warkenthien	18-18	480	26.7	109-203	.537	18-41	.439	74-90	.822	36-125-161	8.9	39-0	45	35	24	25	310	17.2
Jill Young	18-2	363	20.2	55-127	.433	44-96	.458	31-39	.795	7-38-45	2.5	18-0	28	20	1	11	185	10.3
Kristin Rotert	18-16	440	24.4	55-156	.353	30-93	.323	38-48	.792	22-26-48	2.7	20-0	28	32	3	11	178	9.9
Ketty Cornemann	18-18	424	23.6	62-146	.425	16-45	.356	39-51	.765	20-41-61	3.4	26-0	26	32	5	16	179	9.9
Maria Boever	14-12	289	20.6	52-98	.531	0-0	.000	27-43	.628	32-44-76	5.4	31-0	10	22	15	12	131	9.4
Stacie Oistad	18-6	378	21.0	46-102	.451	20-50	.400	25-39	.641	25-46-71	3.9	37-0	22	33	10	13	137	7.6
Macie Michelson	16-9	305	19.1	25-69	.362	11-39	.282	17-25	.680	6-28-34	2.1	21-0	35	25	2	15	78	4.9
Ashlea Muckenhirn	18-9	314	17.4	21-50	.420	8-29	.276	21-28	.750	14-30-44	2.4	28-0	36	15	3	19	71	3.9
Jennie Sunnarborg	14-0	141	10.1	16-44	.364	0-1	.000	18-23	.783	11-20-31	2.2	21-0	2	15	11	5	50	3.6
Jennifer Schuttloffel	13-0	54	4.2	9-16	.563	1-2	.500	6-8	.750	5-5-10	0.8	5-0	4	10	1	3	25	1.9
Alison Anderson	18-0	212	11.8	4-17	.235	4-15	.267	2-2	1.000	3-13-16	0.9	15-0	27	7	5	13	14	0.8
Vanessa Johnson	6-0	44	7.3	2-7	.286	1-5	.200	2-3	.667	0-2-2	0.3	4-0	3	5	0	0	7	1.2
Morgan Meier	17-0	156	9.2	4-11	.364	1-4	.250	3-7	.429	7-16-23	1.4	19-0	13	5	1	12	12	0.7
Team								35	-30-65					6				
Total	18-18	3600		460-1046	.440	154-420	.367	303-406	.746	223-464-687	38.2	284-0	279	262	81	155	1377	76.5

44-178 .247 198-284 .697 178-426-604 33.6 359-11 149 365 66 131 930 51.7

18-18 3600

NT	0.00	M	A	EC ECA	D	ard re	D		D	O D D	A	DE D		то г	NT T7	COURT	D	A
NAME	G-GS	MIN.	AVG.		PCT.	3FG-FGA			PCT.	O-D-REB.	AVG.	PF-D	A	101	SLK	STL	PTS.	AVG.
Jennifer Warkenthien	5-5	143	28.6	27-50	.540	2-9	.222	24-26	.923	10-38-48	9.6	12-0	12	10	5	6	80	16.0
Jill Young	5-0	99	19.8	20-37	.541	16-29	.552	4-8	.500	2-13-15	3.0	7-0	5	5	0	3	60	12.0
Maria Boever	5-5	122	24,4	22-39	.564	0-0	.000	12-19	.632	14-23-37	7.4	13-0	7	9	2	7	56	11.2
Stacie Oistad	5-0	93	18.6	11-22	.500	6-12	.500	16-19	.842	6-14-20	4.0	12-0	12	9	1	3	44	8.8
Kristin Rotert	5-5	133	26.6	13-36	.361	7-26	.269	7-10	.700	3-11-14	2.8	7-0	12	9	2	6	40	8.0
Macie Michelson	5-5	110	22.0	12-34	.353	6-20	.300	10-12	.833	1-5-6	1.2	9-0	19	9	0	9	40	8.0
Ketty Cornemann	5-5	129	25.8	11-35	.314	3-13	.231	5-6	.833	4-12-16	3.2	9-0	6	10	1	4	30	6.0
Ashlea Muckenhirn	5-0	76	15.2	4-11	.364	3-8	.375	4-5	.800	1-10-11	2.2	4-0	10	8	3	2	15	3.0
Vanessa Johnson	2-0	6	3.0	1-3	.333	0-1	.000	2-2	1.000	0-0-0	0.0	0-0	0	0	0	0	4	2.0
Jennifer Schuttloffel	3-0	15	5.0	1-3	.333	0-1	.000	0-0	.000	0-3-3	1.0	3-0	1	1	0	0	2	0.7
Alison Anderson	4-0	34	8.5	0-0	0-0	0-0	.000	1-2	.500	1-2-3	0.8	4-0	4	1	0	2	1	0.3
Jennie Sunnarborg	3-0	9	3.0	0-0	.000	0-0	.000	0-1	.000	1-0-1	0.3	1-0	0	1	0	1	0	0.0
Morgan Meier	5-0	32	6.4	0-0	.000	0-0	.000	0-0	.000	0-2-2	0.4	7-0	1	3	0	0	0	0.0
Team										10-1-11				2				
Total	5-5	1000		122-270	.452	43-119	.361	85-110	.773	53-134-187	37.4	88-0	89	77	14	43	372	74.4
Opponents	5-5	1000		105-280	.375	20-65	.308	56-76	.737	49-112-161	32.2	90-2	48	89	20	40	286	57.2

Opponents

Game 1 Mizzou Arena (1,149) SOUTH DAKOTA STATE 55 MISSOURI 50

November 14, 2008 • Columbia, Mo. SDSU (1-0) FG 3FG FT REB F TP A B SMIN 22 Cornemann*0-6 0-2 2-2 0-0-0 2 2 3 0 1 30 4 8 0 0 0 0-0 2-3 40 Boever* 3-6 2-4-6 44 Warkenthien*6-7 23 1-2 2-5 0-6-64 15 2 0 2 02 Michelson* 1-5 0-2 2-2 0 - 2 - 21 4 3 0 1 30 2 4 0 1 3 42 Muckenhirn*1-1 0-02-2 27 3-3-6 0-0 12 Anderson 0-1 2-2 0-1-1 1 2 0 0 0 1-2 0-4 2-5-7 3 1 0 1 23 14 Rotert 1-8 20 Schuttloffel 0-1 0-0 0-0 0-0-0 0 0 0 0 0 0-2 24 Meier 0-2 0-0 0-2-2 0 0 0 0 0 30 Oistad 3-8 0-3 0-0 0-2-2 1 6 2 0 0 21 31 Sunnarborg 4-4 0-0 3-4 1-2-3 2 11 0 1 0 Team 1-1-2 19-51 1-16 16-22 10-29-39 21 55 8 2 7 200 Totals MIZZOU (0-1)FG 3FG REB F TP A B SMIN FT 04 Johnson* 4-13 0-0 4 11 2 1 1 30 1-2-3 44 Jones* 5-8 0-0 6-10 2-4-6 0 1 0 11 Richbow* 0-5 0-0 0-0 2-2-4 4 0 0 0 1 12 Hollins* 6-15 0-3 1-2 1-1-2 2 13 1 0 1 23 Brown* 3-6 0-0 0-1 1-5-6 3 6 0 0 1 01 Mills 1-3 0-00-0 0 - 4 - 41 2 1 0 1 13 02 Gee 0-0 0-0 0-21-1-2 $0 \ 0 \ 0 \ 0 \ 0 \ 4$ 03 Hanneman 0-1 0-10-0 0-0-0 2 0 1 0 1 10 Otote 0-0 0-0 $\Omega_{-}\Omega$ 0-1-1 0 0 0 0 0 32 Scott 1-1 0-0 0-10-2-21 2 0 1 2 23 0-0 34 Frazier 0-0 0-0 0-1-1 1 0 1 0 0 3 50 Flores 0-0 0-0 0-0 0-0-0 0 0 0 0 0 3-2-5 Team Totals Score By Periods 1st 2nd Total SDSU 17 38 55 26 50 Mizzou 24

Game 2 Frost Arena (2,812) WISCONSIN 44 SOUTH DAKOTA STATE 64

Novem	bei	r 1 7,	2008	8 • Bro	ok	dn	gs	, §	5.I). _
UW (0-1)	FG	3FG	FT	REB	F	TP	A	В	S	MIN
04 Steinbauer*	3-7	1-1	0-1	2-1-3	3	7	0	0	0	25
33 Zastrow*	1-5	0-2	0-0	1-4-5	4	2	0	0	2	17
11 D'Alie*	2-6	2-2	0-0	0-2-2	2	6	2	1	1	30
13 Gant*	2-4	0-0	1-6	0-2-2	3	5	0	0	0	27
30 Karel*	4-11	1-2	2-2	0-5-5	3	11	1	0	0	32
00 Davis	1-1	1-1	0-0	0-1-1	1	3	0	0	0	5
01 Russell	1-6	0-1	0-0	1-3-4	3	2	0	0	2	25
15 Trotter	0-0	0-0	0-0	0-0-0	0	0	0	0	0	1
23 Thomas	0-2	0-0	0-2	0-3-3	3	0	1	2	1	23
40 Covington	3-8	0-0	2-4	2-2-4	1	8	1	0	0	15
Team				1-0-1						
Totals	17-50	5-9	5-15	7-23-30	23	44	5	3	6	200
SDSU (2-0)	FG	3FG	FT	REB	F	TP	A	В	S	MIN
22 Cornemann	*2-4	1-2	2-4	0-1-1	1	7	1	0	0	18
40 Boever*	2-8	0-1	5-8	5-5-10	2	9	0	2	2	32
44 Warkenthier	n*2-6	0-1	1-2	0-9-9	3	5	2	1	1	23
02 Michelson*	4-4	1-1	2-4	0-3-3	0	11	3	0	0	30
42 Muckenhirn	*2-3	2-2	2-2	0-4-4	4	8	3	0	2	24
10 Young	2-5	2-4	0-0	0-1-1	0	6	1	0	2	15
12 Anderson	0-0	0-0	0-0	0-0-0	0	0	0	0	0	2
14 Rotert	1-6	0-2	1-3	0-4-4	3	3	4	0	1	19
20 Schuttloffel	0-0	0-0	0-0	0-0-0	0	0	0	0	1	2
24 Meier	1-1	0-0	0-1	0-2-2	0	2	0	0	0	8
30 Oistad	4-8	2-3	1-2	0-1-1	4	11	1	0	1	18
31 Sunnarborg	1-1	0-0	0-0	1-0-1	2	2	0	0	0	5
Team				4-1-5						
		0 17	14.26	10-31-41	10	64	15	3	11	200
Totals	21-47	8-17	14-20	10-31-41	12	01	15	0	11	
Totals Score By Perio				10-31-41 otal	19	01	15	J		
			2nd T		19	01	15	5		

Game 3 Frost Arena (2,679) UTAH 59 SOUTH DAKOTA STATE 70

Noven	ıber	20,	2008	8 • Bro	ok	in	gs	, S	L).
UTAH (1-1)	FG	3FG	FT	REB	F	TP	A	В	S	MIN
02 Whipple*	5-17	2-7	2-3	1-5-6	4	14	1	0	3	37
22 Sawyer*	4-6	0-0	0-0	3-4-7	1	8	0	0	1	40
31 King*	1-4	0-0	1-1	4-7-11	4	3	2	1	0	27
05 Stephens*	1-4	1-1	3-4	0-1-1	3	6	2	0	3	35
15 Warburton	*10-16	3-4	2-3	0-8-8	4	25	2	0	2	39
01 Badon	1-2	0-0	0-1	0-0-0	1	2	0	0	1	10
12 Knight	0-0	0-0	0-0	0-0-0	0	0	0	0	0	3
42 Munns	0-0	0-0	0-0	0-2-2	0	0	0	0	0	8
Team				0-1-1						
Totals	22-49	6-12	8-12	8-28-36	17	58	7	1	10	200
SDSU (3-0)	FG	3FG	FT	REB	F	TP	A	В	S	MIN
22 Cornemani	n*4-7	3-4	0-0	1-2-3	1	11	1	0	0	26
30 Oistad*	4-9	0-2	1-2	2-2-4	4	9	2	0	2	32
44 Warkenthie	en*5-12	1-3	0-0	4-9-13	2	11	7	1	1	34
02 Michelson	* 2-8	0-1	0-1	0-4-4	4	4	2	0	4	29
42 Muckenhir	n*1-1	1-1	0-0	0-0-0	2	3	2	0	0	14
10 Young	6-9	5-7	3-3	0-0-0	0	20	1	0	0	19
12 Anderson	1-2	1-2	0-0	0-0-0	1	3	0	0	2	10
14 Rotert	2-6	0-4	3-3	0-5-5	0	7	2	0	1	25
24 Meier	0-0	0-0	0-0	0-0-0	1	0	0	0	0	4
31 Sunnarborg	g 1-4	0-1	0-2	0-0-0	1	2	0	0	0	7
Team				0-0-0						
Totals	26-58	11-25	7-11	7-22-29	16	70	17	1	10	200
Score By Per	iods 1	st	2nd T	Total						
Utah	2	28	30	58						
SDSU	3	36	34	70						

Game 4 Frost Arena (2,533) OREGON 63 SOUTH DAKOTA STATE 80

Nover	nber	23,	2008	8 • Bro	ok	cin	gs	, 5	I. 8).
ORE (2-2)	FG	3FG	FT	REB	F	TP	A	В	S	MIN
04 Manou*	2-8	0-0	0-1	1-3-4	0	4	2	0	1	18
11 Johnson*	1-2	0-1	3-4	1-3-4	2	5	1	0	8	27
21 Kenyon*	2-4	0-0	2-2	0-1-1	2	6	0	0	2	28
02 Cocks*	6-14	2-6	6-6	0-4-4	4	20	0	0	1	34
22 Thomas*	3-4	0-0	2-2	1-5-6	5	8	2	0	2	21
05 Ironmong	er 1-1	0-0	2-2	1-0-1	1	4	0	0	0	3
14 Gaynor	2-4	0-0	0-0	0-1-1	4	4	2	0	0	17
30 Holliday	1-3	0-0	0-0	0-2-2	0	2	0	0	0	10
45 Saffold	0-0	0-0	2-2	0-2-2	2	2	0	1	2	23
54 Canepa	3-10	0-0	2-4	3-2-5	1	8	0	1	0	19
Team				1-2-3						
Totals	21-50	2-7	19-23	8-25-33	21	63	7	2	16	200
SDSU (4-0)	FG	3FG	FT	REB	F	TP	\mathbf{A}	В	S	MIN
SDSU (4-0) 22 Cornemar		3FG 3-5	FT 0-1	REB 2-2-4	F 2	TP 19	A 2	B 0	S 1	MIN 27
					_			_		
22 Corneman	m*8-13 5-8	3-5	0-1	2-2-4	2	19	2	0	2	27
22 Cornemar 30 Oistad*	m*8-13 5-8	3-5 1-4	0-1 3-3	2-2-4 2-1-3	2	19 14	2	0	2	27 20
22 Cornemar 30 Oistad* 44 Warkenthi	5-8 6en*3-8 2-6	3-5 1-4 1-3	0-1 3-3 0-0	2-2-4 2-1-3 1-6-7	2 4 2	19 14 7	2 3 2	0 1 3	2 3 6	27 20 22
22 Cornemar 30 Oistad* 44 Warkenthi 14 Rotert*	5-8 6en*3-8 2-6	3-5 1-4 1-3 0-3	0-1 3-3 0-0 2-2	2-2-4 2-1-3 1-6-7 0-4-4	2 4 2 3	19 14 7 6	2 3 2 1 3 0	0 1 3 0	2 3 6 0	27 20 22 19
22 Cornemar 30 Oistad* 44 Warkenthi 14 Rotert* 42 Muckenhi	5-8 ien*3-8 2-6 rn*2-3	3-5 1-4 1-3 0-3 1-2	0-1 3-3 0-0 2-2 3-3	2-2-4 2-1-3 1-6-7 0-4-4 0-2-2	2 4 2 3 1	19 14 7 6 8 0 9	2 3 2 1 3 0 2	0 1 3 0 0	2 3 6 0 1	27 20 22 19 22
22 Cornemar 30 Oistad* 44 Warkenthi 14 Rotert* 42 Muckenhi 05 Johnson	5-8 ien*3-8 2-6 rn*2-3 0-3	3-5 1-4 1-3 0-3 1-2 0-2	0-1 3-3 0-0 2-2 3-3 0-0	2-2-4 2-1-3 1-6-7 0-4-4 0-2-2 0-1-1	2 4 2 3 1	19 14 7 6 8 0	2 3 2 1 3 0	0 1 3 0 0	2 3 6 0 1	27 20 22 19 22 13
22 Cornemar 30 Oistad* 44 Warkenthi 14 Rotert* 42 Muckenhi 05 Johnson 10 Young	nn*8-13 5-8 ien*3-8 2-6 rm*2-3 0-3 1-5 1-2	3-5 1-4 1-3 0-3 1-2 0-2 1-4	0-1 3-3 0-0 2-2 3-3 0-0 6-6	2-2-4 2-1-3 1-6-7 0-4-4 0-2-2 0-1-1 1-2-3	2 4 2 3 1 1 0	19 14 7 6 8 0 9	2 3 2 1 3 0 2	0 1 3 0 0 0	2 3 6 0 1 1 0	27 20 22 19 22 13 22
22 Cornemar 30 Oistad* 44 Warkenthi 14 Rotert* 42 Muckenhi 05 Johnson 10 Young 12 Anderson	nn*8-13 5-8 ien*3-8 2-6 rm*2-3 0-3 1-5 1-2	3-5 1-4 1-3 0-3 1-2 0-2 1-4 0-0	0-1 3-3 0-0 2-2 3-3 0-0 6-6 1-1	2-2-4 2-1-3 1-6-7 0-4-4 0-2-2 0-1-1 1-2-3 0-1-1	2 4 2 3 1 1 0 4	19 14 7 6 8 0 9 3	2 3 2 1 3 0 2 2	0 1 3 0 0 0 0	2 3 6 0 1 1 0	27 20 22 19 22 13 22 12
22 Cornemar 30 Oistad* 44 Warkenthi 14 Rotert* 42 Muckenhi 05 Johnson 10 Young 12 Anderson 20 Schuttloff 24 Meier 31 Sunnarbon	nn*8-13 5-8 en*3-8 2-6 m*2-3 0-3 1-5 1-2 el 1-3 0-0 rg 0-2	3-5 1-4 1-3 0-3 1-2 0-2 1-4 0-0 0-1 0-0 0-0	0-1 3-3 0-0 2-2 3-3 0-0 6-6 1-1 4-4	2-2-4 2-1-3 1-6-7 0-4-4 0-2-2 0-1-1 1-2-3 0-1-1 0-0-0 1-0-1 0-0-0	2 4 2 3 1 1 0 4 2 0 1	19 14 7 6 8 0 9 3 6 0	2 3 2 1 3 0 2 2 1 0 0	0 1 3 0 0 0 0 0 0 0	2 3 6 0 1 1 0 1 0 1	27 20 22 19 22 13 22 12 8 6
22 Cornemar 30 Oistad* 44 Warkenthi 14 Rotert* 42 Muckenhi 05 Johnson 10 Young 12 Anderson 20 Schuttloff 24 Meier	nn*8-13 5-8 den*3-8 2-6 m*2-3 0-3 1-5 1-2 del 1-3 0-0	3-5 1-4 1-3 0-3 1-2 0-2 1-4 0-0 0-1 0-0	0-1 3-3 0-0 2-2 3-3 0-0 6-6 1-1 4-4 0-0	2-2-4 2-1-3 1-6-7 0-4-4 0-2-2 0-1-1 1-2-3 0-1-1 0-0-0 1-0-1	2 4 2 3 1 1 0 4 2 0	19 14 7 6 8 0 9 3 6 0	2 3 2 1 3 0 2 2 1 0	0 1 3 0 0 0 0 0 0	2 3 6 0 1 1 0 1 0	27 20 22 19 22 13 22 12 8 6
22 Cornemar 30 Oistad* 44 Warkenthi 14 Rotert* 42 Muckenhi 05 Johnson 10 Young 12 Anderson 20 Schuttloff 24 Meier 31 Sunnarbon	nn*8-13 5-8 en*3-8 2-6 m*2-3 0-3 1-5 1-2 el 1-3 0-0 rg 0-2	3-5 1-4 1-3 0-3 1-2 0-2 1-4 0-0 0-1 0-0 0-0	0-1 3-3 0-0 2-2 3-3 0-0 6-6 1-1 4-4 0-0 0-0	2-2-4 2-1-3 1-6-7 0-4-4 0-2-2 0-1-1 1-2-3 0-1-1 0-0-0 1-0-1 0-0-0	2 4 2 3 1 1 0 4 2 0 1	19 14 7 6 8 0 9 3 6 0	2 3 2 1 3 0 2 2 1 0 0	0 1 3 0 0 0 0 0 0 0	2 3 6 0 1 1 0 1 0 1	27 20 22 19 22 13 22 12 8 6

Score By Periods1st2ndTotalOregon313263SDSU453580

Game 5 Moon Palace Resort (482) SOUTH DAKOTA STATE 56 MARYLAND 68

Novem	ıber	26, 2	2008	• Can	cu	ın,	M	(e)	xi(co
SDSU (4-1)	FG	3FG	FT	REB	F	TP	A	В	S	MIN
22 Corneman	n*0-10	0-4	2-2	2-0-2	2	2	1	0	0	25
40 Boever*	4-10	0-1	2-2	1-6-7	2	10	1	0	3	25
44 Warkenthi	en*7-14	1 1-4	2-2	1-6-7	3	17	1	1	0	31
14 Rotert*	3-9	2-6	0-0	1-2-3	1	8	0	0	0	28
42 Muckenhi	rn*1-4	0-1	1-2	0-1-1	2	3	1	0	1	19
10 Young	2-8	1-5	1-2	1-2-3	0	6	3	0	0	26
12 Anderson	1-4	0-2	0-0	0-3-3	1	2	5	0	2	21
24 Meier	0-0	0-0	0-0	0-0-0	0	0	1	0	0	2
30 Oistad	3-6	2-4	0-0	1-3-4	3	8	2	0	4	23
Team				6-2-8						
Totals	21-65	6-27	8-10	13-25-38	14	56	15	1	10	200
UMD (4-1)	FG	3FG	FT	REB	F	TP	Α	В	SI	MIN
13 Liles*	6-11	0-0	3-3	3-7-10	2	15	1	1	0	36
	6-11	0-0 0-1	3-3 3-4	3-7-10 0-4-4	2	15 15	1 5	1 4	0	36 35
13 Liles*	6-11				_		-	-	_	
13 Liles* 25 Coleman*	6-11 6-13 7-10	0-1	3-4	0-4-4	1	15	5	4	4	35
13 Liles* 25 Coleman* 12 Kizer*	6-11 6-13 7-10	0-1 0-0	3-4 1-1	0-4-4 3-7-10	1	15 15	5	4	4	35 30
13 Liles* 25 Coleman* 12 Kizer* 05 Strickland	6-11 6-13 7-10 * 1-6	0-1 0-0 1-3	3-4 1-1 0-0	0-4-4 3-7-10 1-0-1	1 3 2	15 15 3	5 2 1	4 1 1	4 1 0	35 30 23
13 Liles* 25 Coleman* 12 Kizer* 05 Strickland 20 Toliver*	6-11 6-13 7-10 * 1-6 7-18	0-1 0-0 1-3 2-5	3-4 1-1 0-0 0-0	0-4-4 3-7-10 1-0-1 0-6-6	1 3 2 1	15 15 3 16	5 2 1 5	4 1 1	4 1 0 2	35 30 23 38
13 Liles* 25 Coleman* 12 Kizer* 05 Strickland 20 Toliver* 02 Wiley	6-11 6-13 7-10 * 1-6 7-18 1-3	0-1 0-0 1-3 2-5 0-1	3-4 1-1 0-0 0-0 0-0	0-4-4 3-7-10 1-0-1 0-6-6 1-3-4	1 3 2 1	15 15 3 16 2	5 2 1 5 2	4 1 1 1 0	4 1 0 2 1	35 30 23 38 22
13 Liles* 25 Coleman* 12 Kizer* 05 Strickland 20 Toliver* 02 Wiley 10 Barrett	6-11 6-13 7-10 * 1-6 7-18 1-3 0-0	0-1 0-0 1-3 2-5 0-1 0-0	3-4 1-1 0-0 0-0 0-0 0-0	0-4-4 3-7-10 1-0-1 0-6-6 1-3-4 0-1-1	1 3 2 1 1 0	15 15 3 16 2 0	5 2 1 5 2 0	4 1 1 1 0 0	4 1 0 2 1 0	35 30 23 38 22 1
13 Liles* 25 Coleman* 12 Kizer* 05 Strickland 20 Toliver* 02 Wiley 10 Barrett 24 Mingo	6-11 6-13 7-10 * 1-6 7-18 1-3 0-0	0-1 0-0 1-3 2-5 0-1 0-0 0-0	3-4 1-1 0-0 0-0 0-0 0-0	0-4-4 3-7-10 1-0-1 0-6-6 1-3-4 0-1-1 0-3-3	1 3 2 1 1 0 2	15 15 3 16 2 0	5 2 1 5 2 0 1	4 1 1 1 0 0 0	4 1 0 2 1 0	35 30 23 38 22 1
13 Liles* 25 Coleman* 12 Kizer* 05 Strickland 20 Toliver* 02 Wiley 10 Barrett 24 Mingo Team	6-11 6-13 7-10 * 1-6 7-18 1-3 0-0 1-1	0-1 0-0 1-3 2-5 0-1 0-0 0-0	3-4 1-1 0-0 0-0 0-0 0-0 0-0 7-8	0-4-4 3-7-10 1-0-1 0-6-6 1-3-4 0-1-1 0-3-3 1-1-2	1 3 2 1 1 0 2	15 15 3 16 2 0 2	5 2 1 5 2 0 1	4 1 1 1 0 0 0	4 1 0 2 1 0 0	35 30 23 38 22 1 15
13 Liles* 25 Coleman* 12 Kizer* 05 Strickland 20 Toliver* 02 Wiley 10 Barrett 24 Mingo Team Totals	6-11 6-13 7-10 * 1-6 7-18 1-3 0-0 1-1 29-62	0-1 0-0 1-3 2-5 0-1 0-0 0-0 3-10	3-4 1-1 0-0 0-0 0-0 0-0 0-0 7-8	0-4-4 3-7-10 1-0-1 0-6-6 1-3-4 0-1-1 0-3-3 1-1-2 9-32-41	1 3 2 1 1 0 2	15 15 3 16 2 0 2	5 2 1 5 2 0 1	4 1 1 1 0 0 0	4 1 0 2 1 0 0	35 30 23 38 22 1 15

Game 6 Moon Palace Resort (573) SOUTH DAKOTA STATE 62 ILLINOIS 60

SDSU (5-1)	FG	3FG	FT	REB	F	TP	A	В	SI	MIN
22 Corneman	n*0-0	0-0	0-0	1-1-2	0	0	0	0	0	
40 Boever*	5-10	0-0	1-2	1-4-5	2	11	0	0	0	30
44 Warkenthi	en*2-5	1-2	3-4	1-1-2	1	8	1	0	2	2
14 Rotert*	7-10	4-5	8-9	0-2-2	0	26	1	0	0	3:
42 Muckenhii	m*2-4	1-3	2-2	1-3-4	0	7	2	0	2	2
05 Johnson	0-0	0-0	0-0	0-0-0	0	0	1	0	0	
10 Young	0-2	0-2	4-4	0-2-2	0	4	0	0	0	2
12 Anderson	0-1	0-0	0-0	0-0-0	1	0	0	0	0	1
24 Meier	0-0	0-0	0-0	0-2-2	1	0	2	0	1	1
30 Oistad	3-8	0-1	0-2	1-1-2	2	6	0	0	0	2
Team				4-1-5						
Totals	19-40	6-13	18-23	9-17-26	7	62	7	0	5	20
UI (3-3)	FG	3FG	FT	REB	F	TP	A	В	SI	MI
13 Smith*	11-14	0-1	0-0	1-6-7	0	22	4	2	4	4
22 Simpson*	6-14	1-2	0-0	3-4-7	4	13	6	3	4	3
03 Josil*	2-6	0-0	0-0	1-0-1	0	4	4	0	2	3
12 McCully*	5-9	2-3	3-4	3-0-3	4	15	2	0	2	3
21 Blinn*	1-9	1-3	1-2	1-1-2	4	4	1	0	1	3
01 Toone	0-0	0-0	0-0	1-0-1	2	0	0	0	0	
11 Mitchell	0-0	0-0	0-0	0-0-0	1	0	0	0	0	
33 Gordon	0-1	0-0	0-0	0-0-0	1	0	0	0	0	
34 Rukavina	1-2	0-0	0-0	1-2-3	1	2	0	0	0	
Team				0-2-2						
Totals	26-55	4-9	4-6	11-15-26	17	60	17	5	13	20

Score By Periods 1st 2nd Total SDSU 25 37 62 Illinois 38 22 60

2008-09 BOX SCORES

Game 7 Moon Palace Resort (402) MONTANA 59 SOUTH DAKOTA STATE 64

November 28, 2008 • Cancun, Mexico MONT (3-2) FG 3FG FT REB F TP A B S MIN 2 Lohman* 2-5 0-1 0-0 3-6-9 5 4 4 3 0 39 2 2 2 1 2 33 1-5 0-0 0-0 45 Beck* 0 - 2 - 203 Morales* 5-15 1-2 9-10 0 20 5 0 2 40 0 - 4 - 410 Rogers* 6-14 4-9 3-4 1-0-1 1 19 2 0 3 38 4-9 0-0 0-0 5 8 0 0 0 22 14 Ena* 1-4-5 05 Nance-Jhnsn 0-2 0-0 0-0 0-1-1 4 0 0 0 1 12 20 Linford 3-5 4 6 1 1 0 16 0-0 0-0 1-5-6 2-3-5 Team 21-55 5-12 12-14 8-25-33 21 59 14 5 8 200 Totals SDSU (6-1) FG 3FG FT REB FTP A B SMIN 22 Cornemann*3-10 3-8 1-2 1-4-5 4 10 0 0 0 33 40 Boever* 5-6 0-0 6-8 4-3-7 3 16 3 0 1 27 44 Warkenthien*7-17 0-1 7-9 4-14-18 1 21 2 2 2 14 Rotert* 2-10 2-7 1-0-1 1-2 42 Muckenhirn*2-4 2-3 1-1-2 1 7 0 1 0 10 Young 0-3 0-2 1-2 0-1-1 0 1 0 0 0 18 12 Anderson 0-0 0-0 0-0 1-0-1 2 0 1 0 0 16 24 Meier 0-0 0-0 0-0 1-1-2 1 0 1 0 1 30 Oistad 1-4 0-2 0-0 1-2-3 2 2 2 0 0 Team 1-1-2 Totals 20-54 7-23 17-26 15-27-42 17 64 13 4 5 200 Score By Periods 1st 2nd Total 24 59 Montana 35 30 34 SDSU 64

Game 8 Frost Arena (1,773) CENTENARY 41 SOUTH DAKOTA STATE 63

Decen	ıbe	r 4,	2008	• Broo	oki	ing	ŗs,	S	.D	
CC (1-6)	FG	3FG	FT	REB	F	TP	A	В	S	MIN
13 Bush*	1-6	1-2	0-0	0-4-4	4	3	2	0	0	23
34 Jackson*	1-5	0-0	2-4	1-3-4	4	4	2	1	0	28
30 Farrell*	4-12	0-1	0-0	4-6-10	4	8	1	1	0	33
12 Alberson*	2-7	1-1	0-0	0-3-3	3	5	1	0	1	26
31 Joseph*	3-5	0-1	3-3	1-2-3	2	9	1	0	0	22
01 Draganic	0-1	0-0	0-0	0-0-0	0	0	0	0	0	2
03 Zaloga	2-5	0-1	2-2	0-3-3	2	6	2	0	0	18
10 Bothwell	0-0	0-0	0-1	0-1-1	2	0	0	0	0	14
11 Johnson	2-7	1-1	0-0	2-0-2	0	5	0	0	2	17
43 Berg	0-0	0-0	0-0	0-0-0	0	0	0	0	0	2
52 Weiler	0-1	0-0	1-2	0-1-1	0	1	0	0	0	6
55 Forest	0-3	0-0	0-0	2-2-4	3	0	0	0	0	9
Team				0-5-5						
Totals	15-52	3-7	8-12	10-30-40	24	41	9	2	3	200
SDSU (7-1)	FG	3FG	FT	REB	F	TP	A	В	\mathbf{S}	MIN
22 Cornemann	*3-10	1-5	2-2	0-5-5	2	9	1	0	2	29
30 Oistad*	3-7	0-1	1-2	2-3-5	2	7	1	0	3	21
44 Warkenthie	n*3-9	0-1	5-8	2-9-11	3	11	0	1	3	27
14 Rotert*	4-12	1-6	1-4	1-2-3	0	10	2	0	1	26
42 Muckenhiri	n*0-2	0-2	4-6	1-2-3	2	4	1	1	0	21
05 Johnson	1-2	0-1	0-0	0-0-0	2	2	1	0	0	16
10 Young	2-7	2-6	2-2	0-1-1	1	8	0	0	0	16
12 Anderson	0-1	0-1	0-0	1-0-1	0	0	1	0	0	9
20 Schuttloffel	0-1	0-0	2-2	2-1-3	0	2	0	1	0	5
24 Meier	1-1	0-0	0-1	3-3-6	3	2	1	0	2	16
31 Sunnarborg	1-5	0-0	6-7	1-3-4	2	8	0	0	3	14
Team				1-0-1						
Totals	18-57	4-23	23-34	14-29-43	17	63	8	3	14	200
Score By Perio	ods	1st	2nd T	otal						
Centenary		10	31	41						

Game 9 Frost Arena (2,649) ORAL ROBERTS 52 SOUTH DAKOTA STATE 76

Decen	nbei	· 6,	2008	• Broo	oki	ing	s,	S	.D	•
ORU (5-3)	FG	3FG	FT	REB	F	TP	A	В	S	MIN
11 Voelker*	5-16	0-5	4-9	2-6-8	3	14	0	1	3	32
01 Camargo*	3-6	0-0	2-4	1-4-5	2	8	4	0	1	34
04 Jones*	3-14	1-8	0-0	1-1-2	3	7	0	1	2	29
21 Heard*	0-0	0-0	0-0	0-1-1	1	0	0	0	0	3
33 Pryor*	2-8	1-4	0-0	1-1-2	2	5	1	0	2	32
10 Kindell	0-0	0-0	0-0	0-0-0	0	0	0	0	0	1
14 Turner	2-3	2-2	0-0	0-2-2	4	6	1	1	1	15
15 Quintas	1-2	1-1	0-2	0-0-0	0	3	0	0	2	9
20 Pyle	2-7	0-0	0-0	2-2-4	1	4	0	0	3	14
22 Oakes	0-1	0-1	0-0	0-0-0	2	0	0	0	0	4
43 Pegorari	2-4	0-0	1-1	2-5-7	1	5	0	4	0	27
Team				1-1-2						
Totals	20-61	5-21	7-16	10-23-33	19	52	6	7	14	200
SDSU (8-1)	FG	3FG	FT	REB	F	TP	A	В	S	MIN
22 Corneman	n*7-15	3-5	3-3	2-4-6	0	20	0	0	1	26
30 Oistad*	1-5	0-2	0-0	2-3-5	4	2	3	2	0	17
44 Warkenthio	en*7-1	1 0-1	1-2	2-15-17	2	15	4	0	0	25
14 Rotert*	5-10	2-5	6-8	0-1-1	0	18	1	0	0	28
42 Muckenhin	n*2-4	2-2	0-0	0-2-2	1	6	2	0	2	23
05 Johnson	0-2	0-2	2-3	0-0-0	0	2	1	0	0	14
10 Young	0-0	0-0	1-2	0-0-0	1	1	0	0	0	12
12 Anderson	0-2	0-1	0-0	0-1-1	3	0	3	0	0	21
20 Schuttloffe	l 1-1	0-0	0-0	0-1-1	1	2	1	0	0	2
24 Meier	0-0	0-0	0-0	0-2-2	0	0	0	0	2	13
31 Sunnarbors	g 4-5	0-0	2-2	2-6-8	2	10	0	1	0	19
Team	-			1-3-4						
Totals	27-55	7-18	15-20	9-38-47	14	76	15	3	5	200
Score By Peri	ods 1	lst	2nd T	otal						
Oral Roberts		19	33	52						
SDSU	4	42	34	76						

Game 10 Williams Arena (4,935) SOUTH DAKOTA STATE 65 MINNESOTA 55

Decemb	oer 9	, 20	08 • 3	Minne	eap	ool	is,	N	[ii	nn.
SDSU (9-1)	FG	3FG	FT	REB	F	TP	A	В	S	MIN
22 Corneman	n*1-8	0-3	1-2	0-3-3	1	3	1	0	0	23
30 Oistad*	2-8	0-6	0-2	1-5-6	0	4	1	0	1	22
44 Warkenthi	en*4-5	1-1	1-1	2-9-11	3	10	1	2	1	27
14 Rotert*	6-12	6-7	9-10	1-3-4	0	27	2	2	0	30
42 Muckenhi	rn*0-2	0-2	2-4	2-4-6	4	2	4	0	0	26
05 Johnson	0-0	0-0	0-0	0-0-0	2	0	0	0	0	1
10 Young	3-9	2-8	2-4	0-1-1	1	10	2	0	0	24
12 Anderson	0-0	0-0	0-0	0-1-1	2	0	0	0	2	14
24 Meier	0-0	0-0	0-0	0-0-0	1	0	0	0	1	4
31 Sunnarbor	g 1-1	0-0	1-1	0-3-3	1	3	1	1	0	10
40 Boever	3-5	0-0	0-2	1-4-5	2	6	2	1	0	19
Team				2-2-4						
Totals	20-50	9-27	16-26	9-35-44	17	65	14	6	5	200
MINN (8-2)	FG	3FG	FT	REB	F	TP	A	В	S	MIN
35 Ohm*	3-10	3-6	0-0	1-2-3	4	9	2	0	2	30
45 Voigt*	3-7	0-2	0-0	1-6-7	3	6	1	0	0	33
21 Ellis-Mila	n*5-12	0-0	5-6	3-5-8	3	15	3	0	1	33
04 Fox*	4-11	1-2	0-0	0-3-3	3	9	1	1	2	34
12 McCoy*	3-14	0-2	6-7	1-1-2	4	12	4	1	4	36
10 Sylva	2-3	0-1	0-0	1-2-3	3	4	0	0	1	15
20 Harper	0-3	0-0	0-0	0-1-1	1	0	0	0	0	7
30 Buford	0-2	0-2	0-0	0-1-1	2	0	0	0	0	12
Team				2-4-6						
Totals	20-62	4-15	11-13	9-25-34	23	55	11	2	10	200

Score By Periods	1st	2nd	Total
SDSU	28	37	65
Minnesota	33	22	55

Game 11 McCarthey Ctr. (2,118) SOUTH DAKOTA STATE 78 GONZAGA 64

December 12, 2008 • Spokane, Wash.

SDSU (10-1)	FG	3FG	FT	REB	F	TP	A	В	S	MIN
22 Cornemani	n*1-6	1-5	0-0	4-1-5	3	3	1	0	0	22
30 Oistad*	3-8	2-3	0-0	1-4-5	1	8	2	0	2	25
44 Warkenthie	n*3-8	0-1	4-4	1-8-9	4	10	2	1	2	19
14 Rotert*	2-11	2-6	4-6	3-2-5	3	10	2	0	1	30
42 Muckenhir	n*1-1	1-1	0-0	0-2-2	2	3	2	0	2	24
05 Johnson	0-0	0-0	0-0	0-0-0	0	0	0	0	0	2
10 Young	7-12	6-9	5-6	1-3-4	2	25	4	0	0	23
12 Anderson	2-4	2-3	0-0	0-0-0	0	6	2	0	0	16
24 Meier	0-0	0-0	0-0	1-0-1	0	0	0	0	0	5
31 Sunnarborg	g 2-3	0-0	0-0	2-2-4	4	4	0	1	0	11
40 Boever	3-9	0-0	3-3	4-6-10	1	9	0	0	1	23
Team				3-2-5						
Totals	24-62	14-28	16-19	20-30-50	20	78	115	2	8	200
GONZ (8-3)	FG	3FG	FT	REB	F	TP	A	В	S	MIN
GONZ (8-3) 12 Frieson*	FG 2-9	3FG 0-0	FT 1-2	REB 1-4-5	F 3	TP 5	A	B 0	S 1	
12 Frieson*					_			_		33
12 Frieson*	2-9 11-26	0-0	1-2	1-4-5	3	5	1	0	3	33 36 26
12 Frieson* 30 Bowman*	2-9 11-26 * 3-8	0-0 0-0 0-1	1-2 7-8	1-4-5 7-6-13	3	5 29	1	0	3	33 36
12 Frieson* 30 Bowman* 11 Bekkering	2-9 11-26 * 3-8	0-0 0-0 0-1	1-2 7-8 0-1	1-4-5 7-6-13 2-0-2	3 3 5	5 29 6	1 0 0	0 0	3 2 1	33 36 26
12 Frieson* 30 Bowman* 11 Bekkering 21 Vandersloo	2-9 11-26 * 3-8 ot*4-13	0-0 0-0 0-1 1-4	1-2 7-8 0-1 0-0	1-4-5 7-6-13 2-0-2 0-3-3	3 3 5 2	5 29 6 9	1 0 0 8	0 0 0 2	3 2 1 2	33 36 26 36 37
12 Frieson* 30 Bowman* 11 Bekkering 21 Vandersloo 32 Schaefer*	2-9 11-26 * 3-8 ot*4-13 2-9	0-0 0-0 0-1 1-4 0-1	1-2 7-8 0-1 0-0 3-4	1-4-5 7-6-13 2-0-2 0-3-3 3-0-3	3 3 5 2	5 29 6 9 8	1 0 0 8 2	0 0 0 2 0	3 2 1 2 2	33 36 26 36
12 Frieson* 30 Bowman* 11 Bekkering 21 Vanderslod 32 Schaefer* 10 Lorenzo	2-9 11-26 * 3-8 ot*4-13 2-9 0-1	0-0 0-0 0-1 1-4 0-1 0-0	1-2 7-8 0-1 0-0 3-4 0-0	1-4-5 7-6-13 2-0-2 0-3-3 3-0-3 1-0-1	3 3 5 2 1 1	5 29 6 9 8 0	1 0 0 8 2 2	0 0 0 2 0	3 2 1 2 2 0	33 36 26 36 37
12 Frieson* 30 Bowman* 11 Bekkering' 21 Vandersloo 32 Schaefer* 10 Lorenzo 33 Standish 35 Raap 44 Bowen	2-9 11-26 * 3-8 ot*4-13 2-9 0-1 0-3	0-0 0-0 0-1 1-4 0-1 0-0 0-0	1-2 7-8 0-1 0-0 3-4 0-0 2-2	1-4-5 7-6-13 2-0-2 0-3-3 3-0-3 1-0-1 2-0-2 1-0-1 1-2-3	3 3 5 2 1 1 0	5 29 6 9 8 0 2	1 0 0 8 2 2 0	0 0 0 2 0 0	3 2 1 2 2 0 0	33 36 26 36 37 6
12 Frieson* 30 Bowman* 11 Bekkering' 21 Vandersloc 32 Schaefer* 10 Lorenzo 33 Standish 35 Raap	2-9 11-26 * 3-8 ot*4-13 2-9 0-1 0-3 1-1	0-0 0-0 0-1 1-4 0-1 0-0 0-0	1-2 7-8 0-1 0-0 3-4 0-0 2-2 1-2 0-0	1-4-5 7-6-13 2-0-2 0-3-3 3-0-3 1-0-1 2-0-2 1-0-1	3 3 5 2 1 1 0 1	5 29 6 9 8 0 2 3 3	1 0 0 8 2 2 0 0	0 0 0 2 0 0 0 1	3 2 1 2 2 0 0	33 36 26 36 37 6

Game 12 Frost Arena (1,894) UC DAVIS 47 SOUTH DAKOTA STATE 59

Detell	ıber	17,	2008	o Dro	OK	ın	gs,		3.L).
UCD (4-4)	FG	3FG	FT	REB	F	TP	A	В	SI	MIN
23 Juric*	2-6	0-1	0-0	0-4-4	3	4	1	1	1	23
25 Riecks*	3-7	0-0	0-0	0-5-5	2	6	0	0	2	29
11 Mintun*	6-14	0-0	2-2	1-8-9	1	14	0	0	2	34
12 Costello*	1-4	1-1	0-0	0-2-2	4	3	0	0	2	38
22 Donaghe*	2-2	0-0	2-2	1-1-2	0	6	0	0	0	6
01 Asano	2-5	0-0	2-2	0-2-2	4	6	2	0	4	27
13 French	1-2	1-2	0-0	0-1-1	1	3	0	0	0	10
14 Peterson	1-1	0-0	1-1	0-1-1	1	3	0	0	0	4
32 Meggison	1-3	0-1	0-0	0-1-1	2	2	0	0	0	15
33 Curry	0-1	0-0	0-0	0-3-3	1	0	1	0	0	14
Team				2-0-2						
Totals	19-45	2-5	7-7	4-28-32	19	47	4	1	11	200
SDSU (11-1)	FG	3FG	FT	REB	F	TP	A	В	SI	MIN
22 Corneman	n*1-7	1-4	1-4	2-3-5	0	4	3	0	0	26
40 Boever*	4-8	0-0	2-4	0-5-5	3	10	0	0	5	28
44 Warkenthio	en*3-7	0-2	3-5	2-5-7	4	9	4	0	2	27
				2-3-1				0	_	
14 Rotert*	4-11	2-8	1-2	1-4-5	0	11	1	0	4	32
		2-8 3-4	1-2 0-0			11 9	1 2	_	_	25
42 Muckenhir 05 Johnson				1-4-5	0		-	0	4	
42 Muckenhii	m*3-4	3-4	0-0	1-4-5 0-1-1	0	9	2	0	4	25
42 Muckenhir 05 Johnson	m*3-4 0-1	3-4 0-0	0-0 0-0	1-4-5 0-1-1 0-0-0	0 0 1	9	2	0 0	4 3 0	25 2
42 Muckenhii 05 Johnson 10 Young	m*3-4 0-1 3-7	3-4 0-0 2-6	0-0 0-0 1-2	1-4-5 0-1-1 0-0-0 1-1-2	0 0 1 1	9 0 9	2 0 1	0 0 0 0	4 3 0 0	25 2 26
42 Muckenhin 05 Johnson 10 Young 12 Anderson	m*3-4 0-1 3-7 1-1	3-4 0-0 2-6 1-1	0-0 0-0 1-2 2-2	1-4-5 0-1-1 0-0-0 1-1-2 0-1-1	0 0 1 1	9 0 9 5	2 0 1 2	0 0 0 0	4 3 0 0 0	25 2 26 16
42 Muckenhir 05 Johnson 10 Young 12 Anderson 24 Meier	m*3-4 0-1 3-7 1-1 0-0	3-4 0-0 2-6 1-1 0-0	0-0 0-0 1-2 2-2 0-0	1-4-5 0-1-1 0-0-0 1-1-2 0-1-1 0-0-0	0 0 1 1 1 0	9 0 9 5 0	2 0 1 2 0	0 0 0 0 1	4 3 0 0 0	25 26 16 2
42 Muckenhir 05 Johnson 10 Young 12 Anderson 24 Meier 30 Oistad	m*3-4 0-1 3-7 1-1 0-0	3-4 0-0 2-6 1-1 0-0 0-1	0-0 0-0 1-2 2-2 0-0 2-5	1-4-5 0-1-1 0-0-0 1-1-2 0-1-1 0-0-0 1-0-1	0 0 1 1 1 0 1	9 0 9 5 0	2 0 1 2 0 1	0 0 0 0 1 0	4 3 0 0 0	25 26 16 2 16
42 Muckenhii 05 Johnson 10 Young 12 Anderson 24 Meier 30 Oistad Team	m*3-4 0-1 3-7 1-1 0-0 0-2 19-48	3-4 0-0 2-6 1-1 0-0 0-1	0-0 0-0 1-2 2-2 0-0 2-5	1-4-5 0-1-1 0-0-0 1-1-2 0-1-1 0-0-0 1-0-1 2-2-4	0 0 1 1 1 0 1	9 0 9 5 0 2	2 0 1 2 0 1	0 0 0 0 1 0	4 3 0 0 0 0	25 26 16 2 16

36 42 78

30 34 64

SDSU

Gonzaga

Game 13 Frost Arena (1,531) **VALPARAISO** 58 SOUTH DKAOTA STATE

December 21, 2008 • Brookings, S.D. VALPO (4-4) FG 3FG REB FTP A B SMIN 04 Kenney 3-4 0-0 4-4 1-6-7 5 10 0 0 0 20 3-8 31 Litka 3-6 0-0 1-2-3 3 9 0 0 1 35 4 2 0 0 1 55 Zabielewicz*0-2 ()-()2-2 1-6-7 20 11 Kulaga* 2-9 0-20-0 0 4 1 0 1 0 - 1 - 133 14 La. Hochstetler*7-16 3-4 7-9 2-3-5 4 24 2 0 0 2-4 0-20-0 0-0-0 0 4 0 0 0 15 05 Adams 12 Le. Hochstetler 0-1 0-0 0 0 0 0 0 0-10-1-1 0-1 0-0 0-0 25 Farris 0-3-3 2 0 1 0 0 15 0-2 1-5-6 33 Emig 0-0 2-4 4 2 0 2 0 41 Varner 0-1 0-0 3-4 2-1-3 2 3 0 0 0 16 3-4-7 Team Totals 17-48 6-14 18-24 11-32-43 24 58 4 2 3 200 SDSU (12-1) FG 3FG FT REB F TP A B SMIN 0-0-0 22 Cornemann*2-4 0-1 2-2 0 6 2 0 0 22 0-0 3 4 0 0 2 40 Boever* 1-5 2-2 2-1-3 44 Warkenthien*3-10 0-3 7-8 0-2-2 $4\ 13\ 2\ 0\ 2$

2-2

0-0

0-1-1

0-1-1

0-0-0

1-5-6

0 - 1 - 1

2-1-3

0 - 4 - 4

4 13 2 1 3

0 0 0 0 0

0 11 2 0 0

0 0 5 0 4

1 5 1 1 2

2 14 1 1 2

1 6 0 0 0

4 2 1 1 0 13

31 Sunnarborg 2-4 0-0 2-3 0 - 3 - 3Team 0 - 4 - 421-54 9-31 23-31 5-23-28 19 74 16 4 15 200 Totals Score By Periods 1st 2nd Total 27 31 58 Valparaiso

35

0-1 0-0

0-00-0

14 Rotert* 4-13 3-12

42 Muckenhirn*1-3 0-2

3.5 3-5 2-2

0-0 $\Omega_{-}\Omega$ 5-6

5-9 3-7 1-6

05 Johnson 0-1

12 Anderson 0-0

10 Young

24 Meier

30 Oistad

SDSU

Game 16 Athletics O'Rena (505) SOUTH DAKOTA STATE 51 OAKLAND

January 5, 2009 • Rochester, Mich.

39 74

SDSU (14-2) FG 3FG FTP A B SMIN REB 22 Cornemann*0-9 0-4 0-0-0 1 0 2 0 0 21 40 Boever* 5-9 0-0 2-4-6 3 11 0 3 0 1-3 44 Warkenthien*7-15 2-3 2-2 3-9-12 3 18 0 2 2 14 Rotert* 3-10 1-7 0-0 1-1-2 2 0 0 42 Muckenhirn*0-2 0-0 0-0 2-1-3 4 0 0 0 0 18 02 Michelson 0-2 0-1 0-0 0-1-1 0 0 1 0 0 10 Young 2-4 2-3 0-0 0-2-2 4 0 2 12 Anderson 0-0 0-0 0-0 0-1-1 0 3 1 1 24 Meier 0-0 0-00-0 0-1-1 0 0 0 1 30 Oistad 3-8 3-5 0-0 1-1-2 0 9 0 0 0 31 Sunnarborg 0-2 0-0 0-0 0-0-0 0 0 0 0 0 Team 2-1-3 20-61 8-23 3-5 11-22-33 15 51 12 6 6 200 Totals OU (11-4) FG 3FG FT REB FTP A B SMIN 22 Carnago* 1-8 0-01-4 1-3-4 3 4 5 6 0 17 3 0 2 30 04 Pike* 7-10 1-3 2-2 0 - 2 - 210 Jeltema* 6-12 ()-()0-0 3-8-11 1 12 1 0 1 23 Kidd* 4-10 0-06-7 4-7-11 1 14 2 1 2 34 Calhoun* 2-6 1-1 0-0 1-2-3 3 0 1 0 0 03 Walters 0 - 10-10-0 0-0-0 1 0 0 11 Farrell 0-0 0-0 2-2 0-2-2 1 2 1 0 0 25 Patritto 3-5 0-0 4-4 2-1-3 1 10 0 0 0 18 30 Malone 0-0 0-0 0-0 0-1-1 0 0 0 0 0 32 Reising 2-7 0-20-0 2-1-3 0 4 0 0 0 17 33 Freshour 0-0 0-0 0-0 0-1-1 1 0 0 0 0 35 Carter 0-0 0-0 0-0 0-0-0 $0 \quad 0 \quad 0 \quad 0$

1-3-4

25-59 2-7 15-19 14-31-45 8 67 15 6 12 200

Score By Periods 1st SDSU 15 36 51 Oakland 33 34 67

Team

Totals

Game 14 McLeod Center (1,053) SOUTH DAKOTA STATE 82 69 NORTHERN IOWA

Decemi	ber 2	9,2	008	• Ceda	ır .	Fa	ШS	, ⊥	Ų,	wa
SDSU (13-1)	FG	3FG	FT	REB	F	TP	A	В	S	MIN
22 Corneman	n*5-10	1-3	1-4	1-1-2	1	12	3	1	1	26
40 Boever*	9-15	0-0	5-6	3-4-7	3	23	0	2	3	29
44 Warkenthi	en*6-9	2-5	1-1	1-4-5	3	15	1	1	0	26
14 Rotert*	3-9	2-3	8-8	2-1-3	1	16	3	1	0	29
42 Muckenhi	m*1-2	0-0	2-2	0-0-0	1	4	1	1	0	24
05 Johnson	0-0	0-0	0-0	0-0-0	0	0	0	0	0	2
10 Young	0-4	0-1	0-0	0-6-6	0	0	2	0	0	20
12 Anderson	0-0	0-0	0-0	0-0-0	1	0	0	0	0	3
24 Meier	0-0	0-0	0-1	1-1-2	1	0	1	0	1	6
30 Oistad	4-6	2-3	0-0	1-2-3	2	10	0	0	0	21
Team				5-2-7						
Totals	28-58	7-15	19-26	15-21-36	16	82	13	6	7	200
UNI (2-8)	FG	3FG	FT	REB	107	ТP		В		
C1 11 (2-0)	ru	or G	r i	KED	ľ	IP	Α	В	S	MIN
32 Wypiszyns			1-3	0-2-2	2	18	A 2	B	0	MIN 29
					_			-		
32 Wypiszyns	ski*8-1.	3 1-2	1-3	0-2-2	2	18	2	0	0	29
32 Wypiszyns 21 Mennen*	ski*8-1. 3-5 0-2	3 1-2 1-1	1-3 0-0	0-2-2 1-6-7	2	18 7	2	0	0	29 15
32 Wypiszyns 21 Mennen* 02 Oney*	ski*8-1. 3-5 0-2	3 1-2 1-1 0-1	1-3 0-0 0-0	0-2-2 1-6-7 0-0-0	2 2 1	18 7 0	2 1 2	0 0	0 2 1	29 15 12
32 Wypiszyns 21 Mennen* 02 Oney* 03 Madrigal*	3-5 0-2 2-4 1-5	3 1-2 1-1 0-1 0-1	1-3 0-0 0-0 1-1	0-2-2 1-6-7 0-0-0 1-2-3	2 2 1 3	18 7 0 5	2 1 2 2	0 0 0 2	0 2 1 0	29 15 12 26
32 Wypiszyns 21 Mennen* 02 Oney* 03 Madrigal* 24 Clausen*	3-5 0-2 2-4 1-5 3-5	3 1-2 1-1 0-1 0-1 1-3	1-3 0-0 0-0 1-1 0-0	0-2-2 1-6-7 0-0-0 1-2-3 0-1-1	2 2 1 3	18 7 0 5 3	2 1 2 2 2	0 0 0 2 0	0 2 1 0	29 15 12 26 32
32 Wypiszyns 21 Mennen* 02 Oney* 03 Madrigal* 24 Clausen* 04 Armstrong	3-5 0-2 2-4 1-5 3-5	3 1-2 1-1 0-1 0-1 1-3 0-3	1-3 0-0 0-0 1-1 0-0 6-8	0-2-2 1-6-7 0-0-0 1-2-3 0-1-1 0-3-3	2 2 1 3 1 4	18 7 0 5 3 18	2 1 2 2 2 1	0 0 0 2 0 0	0 2 1 0 1 0	29 15 12 26 32 26
32 Wypiszyns 21 Mennen* 02 Oney* 03 Madrigal* 24 Clausen* 04 Armstrong 12 Uhlenhopp	3-5 0-2 2-4 1-5 5 6-11 0 0-0	3 1-2 1-1 0-1 0-1 1-3 0-3 0-0	1-3 0-0 0-0 1-1 0-0 6-8 0-0	0-2-2 1-6-7 0-0-0 1-2-3 0-1-1 0-3-3 0-0-0	2 2 1 3 1 4 3	18 7 0 5 3 18 0	2 1 2 2 2 1 1	0 0 0 2 0 0	0 2 1 0 1 0 0	29 15 12 26 32 26 6
32 Wypiszyns 21 Mennen* 02 Oney* 03 Madrigal* 24 Clausen* 04 Armstrong 12 Uhlenhopp 20 Boeck	3-5 0-2 2-4 1-5 6-11 0-0 3-5	3 1-2 1-1 0-1 0-1 1-3 0-3 0-0 0-0	1-3 0-0 0-0 1-1 0-0 6-8 0-0 3-4	0-2-2 1-6-7 0-0-0 1-2-3 0-1-1 0-3-3 0-0-0 0-2-2	2 2 1 3 1 4 3 3	18 7 0 5 3 18 0 9	2 1 2 2 2 1 1 0	0 0 0 2 0 0 0	0 2 1 0 1 0 0 0	29 15 12 26 32 26 6 18
32 Wypiszyns 21 Mennen* 02 Oney* 03 Madrigal* 24 Clausen* 04 Armstrong 12 Uhlenhopp 20 Boeck 22 Wubbens	ski*8-13 3-5 0-2 2-4 1-5 3 6-11 0 0-0 3-5 1-1	3 1-2 1-1 0-1 0-1 1-3 0-3 0-0 0-0	1-3 0-0 0-0 1-1 0-0 6-8 0-0 3-4 1-2	0-2-2 1-6-7 0-0-0 1-2-3 0-1-1 0-3-3 0-0-0 0-2-2 0-0-0	2 2 1 3 1 4 3 3 2	18 7 0 5 3 18 0 9 3	2 1 2 2 2 1 1 0	0 0 0 2 0 0 0 0 0	0 2 1 0 1 0 0 0	29 15 12 26 32 26 6 18
32 Wypiszyn: 21 Mennen* 02 Oney* 03 Madrigal* 24 Clausen* 04 Armstrong 12 Uhlenhopi 20 Boeck 22 Wubbens 34 Swanson	3-5 0-2 2-4 1-5 6-11 0-0 3-5 1-1 0-0	3 1-2 1-1 0-1 0-1 1-3 0-3 0-0 0-0 0-0	1-3 0-0 0-0 1-1 0-0 6-8 0-0 3-4 1-2 0-0	0-2-2 1-6-7 0-0-0 1-2-3 0-1-1 0-3-3 0-0-0 0-2-2 0-0-0	2 2 1 3 1 4 3 3 2 0	18 7 0 5 3 18 0 9 3 0	2 1 2 2 2 1 1 0 1 0	0 0 0 2 0 0 0 0 0	0 2 1 0 1 0 0 0 0	29 15 12 26 32 26 6 18 12 5
32 Wypiszyn: 21 Mennen* 02 Oney* 03 Madrigal* 24 Clausen* 04 Armstrong 12 Uhlenhopp 20 Boeck 22 Wubbens 34 Swanson 44 Brocka	3-5 0-2 2-4 1-5 6-11 0-0 3-5 1-1 0-0	3 1-2 1-1 0-1 0-1 1-3 0-3 0-0 0-0 0-0	1-3 0-0 0-0 1-1 0-0 6-8 0-0 3-4 1-2 0-0	0-2-2 1-6-7 0-0-0 1-2-3 0-1-1 0-3-3 0-0-0 0-2-2 0-0-0 1-2-3	2 2 1 3 1 4 3 3 2 0 1	18 7 0 5 3 18 0 9 3 0	2 1 2 2 2 1 1 0 1 0	0 0 0 2 0 0 0 0 0	0 2 1 0 1 0 0 0 0	29 15 12 26 32 26 6 18 12 5

Score By Periods 1st 2nd Total SDSU 41 41 82 Northern Iowa 31 38 69

Game 17 Frost Arena (3,343) IUPUI 49 SOUTH DAKOTA STATE 96

January 10, 2009 • Brookings, S.D.

-	·					-	· ′			
IUPUI (7-8)	FG	3FG	FT	REB	F	TP	A	В	S	MIN
24 Mercer*	0-1	0-0	0-0	0-1-1	3	0	0	0	0	6
50 Whitted*	7-14	0-0	0-0	5-6-11	3	14	1	4	1	36
10 Eichelberge	r*2-12	0-2	4-5	3-3-6	4	8	1	1	1	28
23 Tate*	1-4	0-0	0-0	0-3-3	1	2	6	0	1	29
30 James*	3-3	0-0	5-5	1-2-3	5	11	0	0	1	25
05 Butler	3-6	0-2	0-0	1-0-1	5	6	0	0	0	18
22 Stackhouse	e 1-4	0-0	0-0	1-0-1	0	2	0	0	0	13
25 Ransom	0-2	0-0	3-4	0-1-1	1	3	0	0	0	13
34 Blaydes	1-7	0-1	1-2	0-1-1	3	3	0	0	1	32
Team				3-4-7						
Totals	18-53	0-5	13-16	14-21-35	25	49	8	5	5	200
SDSU (15-2)	FG	3FG	FT	REB	F	TP	A	В	S	MIN
22 Corneman	n*5-9	1-4	4-4	1-4-5	2	15	0	1	2	24
40 Boever*	2-7	0-0	4-4	3-2-5	1	8	0	0	0	12
44 Warkenthio	en*3-5	0-0	5-6	0-2-2	1	11	4	0	1	24
10 Young*	5-11	3-6	4-5	1-4-5	2	17	3	0	1	25
42 Muckenhii	m*2-6	2-5	0-0	1-1-2	0	6	0	0	2	16
02 Michelson	2-6	1-3	3-3	1-0-1	1	8	1	0	2	18
12 Anderson	0-0	0-0	0-0	0-1-1	2	0	3	2	2	14
14 Rotert	4-9	2-5	2-2	2-1-3	1	12	2	0	0	18
20 Schuttloffe	1 2-4	0-0	0-0	2-0-2	0	4	1	0	0	9
24 Meier	1-1	0-0	1-2	0-0-0	3	3	1	0	0	14
30 Oistad	2-4	2-3	0-0	2-2-4	2	6	2	0	0	14
31 Sunnarborg	g 3-5	0-0	0-0	1-4-5 2-2-4	0	6	0	2	0	12
	21 67	11.26	22.26	16-23-39	1.5	06	17	_	10	200
Totals	31-0/	11-20	23-26	10-23-39	13	90	1 /)	10	200
Score By Per	iods 1	st 2	2nd T	otal						

Game 15 Hilliard Gates Ctr. (220) **SOUTH DAKOTA STATE IPFW** 48

Janua	ary 3	3, 20	09 •	Fort V	Va	yn	e,	Ir	ıd	
SDSU (14-1)	FG	3FG	FT	REB	F	TP	A	В	S	MIN
22 Corneman	n*4-11	1-4	1-2	1-1-2	0	10	2	0	0	24
40 Boever*	5-8	0-0	2-4	1-6-7	1	12	1	1	0	26
44 Warkenthi	en*5-8	0-0	8-9	2-5-7	3	18	5	0	0	22
14 Rotert*	3-7	2-6	0-0	0-0-0	2	8	2	0	0	31
42 Muckenhir	rn*2-3	1-2	2-2	0-2-2	1	7	3	0	1	28
02 Michelson	0-3	0-2	0-0	0-1-1	0	0	0	0	0	9
10 Young	4-7	3-5	0-0	0-9-9	0	11	1	0	0	22
12 Anderson	0-0	0-0	0-0	0-0-0	0	0	1	0	0	3
24 Meier	0-1	0-1	0-0	2-2-4	1	0	0	0	0	16
30 Oistad	1-5	0-1	3-4	1-4-5	3	5	1	0	1	19
Team				0-1-1						
Totals	24-53	7-21	16-21	7-31-38	11	71	16	1	2	200
IPFW (2-10)	FG	3FG	FT	REB	F	TP	A	В	S	MIN
12 Haluska*	1-3	0-2	0-0	2-3-5	2	2	0	0	1	27
14 Reed*	1-6-	0-3	1-2	1-2-3	1	3	1	0	0	35
23 Zuppe*	2-12	1-7	3-4	0-8-8	1	8	0	0	1	32
32 Jackson*	9-15	0-0	0-0	0-1-1	3	18	0	1	0	22
42 Ivanova*	1-5	0-0	1-2	0-0-0	4	3	1	0	0	17
15 O'Connell	1-1	0-0	0-0	2-0-2	1	2	0	0	0	3
22 Moore	1-3	0-2	0-0	0-2-2	2	2	0	0	0	12
31 Moen	0-2	0-0	0-0	1-0-1	0	0	0	0	0	9
44 Boese	3-6	2-3	0-0	0-1-1	1	8	0	0	0	21
54 Gerhardt Team	1-5	0-0	0-0	0-2-2 3-4-7	4	2	0	1	1	22
Totals	20-58	3-17	5-8	9-23-32	19	48	2	2	3	200
Score By Per	iods 1	st 2	2nd T	otal						
SDSU				71						
IPFW	-	-		48						

Game 18 Frost Arena (1,402)

WESTERN ILLINOIS 47 **SOUTH DAKOTA STATE** 81

January 12, 2009 • Brookings, S.D.

	J					5				
WIU (4-12)	FG	3FG	FT	REB	F	TP	A	В	SI	MIN
25 Myers*	1-2	0-0	2-2	1-1-2	1	4	0	0	0	21
50 Lord*	3-4	0-0	0-0	0-4-4	1	6	0	1	0	23
04 Walker*	1-7	1-2	0-0	0-4-4	2	3	4	0	2	33
23 Clark*	4-13	1-2	1-1	0-3-3	0	10	0	1	1	28
33 Borgertpoepp	ing*3-6	0-1	0-0	1-2-3	2	6	0	0	1	20
05 Horsman	1-3	0-0	4-4	0-1-1	5	6	0	0	0	16
14 Kodde	0-0	0-0	0-0	0-0-0	0	0	0	0	0	2
24 O'Brien	2-6	0-1	0-0	0-1-1	1	4	2	0	0	23
34 Thorman	3-4	0-0	0-0	1-2-3	4	6	0	1	1	20
44 Wutt	1-4	0-0	0-0	0-4-4	1	2	1	0	1	14
Team				2-0-2						
Totals	19-49	2-6	7-7	5-22-27	17	47	7	3	6	200
SDSU (16-2)	FG	3FG	FT	REB	F	TP	A	В	SI	MIN
SDSU (16-2) 22 Corneman		3FG 1-3	FT 2-2	REB 2-2-4	F 2	TP 13	A 3	B 0	S1 0	MIN 21
22 Corneman	in*5-10 6-11	1-3 1-4	2-2	2-2-4	2	13	3	0	0	21
22 Corneman 30 Oistad*	in*5-10 6-11	1-3 1-4	2-2 1-5	2-2-4 3-2-5	2	13 14	3	0	0	21 28
22 Corneman 30 Oistad* 44 Warkenthie	n*5-10 6-11 n*10-17 4-7	1-3 1-4 7 1-2	2-2 1-5 0-1	2-2-4 3-2-5 4-7-11	2 3 0	13 14 21	3 3 1	0 0 2	0 2 2	21 28 27
22 Corneman 30 Oistad* 44 Warkenthie 10 Young*	n*5-10 6-11 n*10-17 4-7 rn*0-3	1-3 1-4 7 1-2 3-5	2-2 1-5 0-1 1-1	2-2-4 3-2-5 4-7-11 0-3-3	2 3 0 1	13 14 21 12	3 3 1 4	0 0 2 0	0 2 2 1	21 28 27 25
22 Corneman 30 Oistad* 44 Warkenthie 10 Young* 42 Muckenhi	n*5-10 6-11 n*10-17 4-7 rn*0-3	1-3 1-4 7 1-2 3-5 0-2	2-2 1-5 0-1 1-1 0-0	2-2-4 3-2-5 4-7-11 0-3-3 2-2-4	2 3 0 1	13 14 21 12 0	3 3 1 4 2	0 0 2 0 0	0 2 2 1 1	21 28 27 25 18
22 Corneman 30 Oistad* 44 Warkenthie 10 Young* 42 Muckenhi 02 Michelson	6-11 n*10-17 4-7 rrn*0-3 n 3-5	1-3 1-4 7 1-2 3-5 0-2 0-1	2-2 1-5 0-1 1-1 0-0 0-0	2-2-4 3-2-5 4-7-11 0-3-3 2-2-4 0-2-2	2 3 0 1 1 2	13 14 21 12 0 6	3 3 1 4 2 3	0 0 2 0 0 0	0 2 2 1 1 3	21 28 27 25 18 21
22 Corneman 30 Oistad* 44 Warkenthie 10 Young* 42 Muckenhi 02 Michelson 12 Anderson	n*5-10 6-11 n*10-17 4-7 rm*0-3 1 3-5 0-1 2-8	1-3 1-4 7 1-2 3-5 0-2 0-1 0-1	2-2 1-5 0-1 1-1 0-0 0-0 0-0	2-2-4 3-2-5 4-7-11 0-3-3 2-2-4 0-2-2 0-0-0	2 3 0 1 1 2 0	13 14 21 12 0 6 0	3 3 1 4 2 3 2	0 0 2 0 0 0	0 2 2 1 1 3 0	21 28 27 25 18 21 14
22 Corneman 30 Oistad* 44 Warkenthie 10 Young* 42 Muckenhi 02 Michelsor 12 Anderson 14 Rotert	n*5-10 6-11 n*10-17 4-7 rm*0-3 1 3-5 0-1 2-8	1-3 1-4 7 1-2 3-5 0-2 0-1 0-1 1-4	2-2 1-5 0-1 1-1 0-0 0-0 0-0 3-4	2-2-4 3-2-5 4-7-11 0-3-3 2-2-4 0-2-2 0-0-0 1-2-3	2 3 0 1 1 2 0 1	13 14 21 12 0 6 0 8	3 3 1 4 2 3 2 0	0 0 2 0 0 0 0	0 2 2 1 1 3 0 2	21 28 27 25 18 21 14 21
22 Corneman 30 Oistad* 44 Warkenthie 10 Young* 42 Muckenhi 02 Michelsor 12 Anderson 14 Rotert 20 Schuttloff	n*5-10 6-11 n*10-12 4-7 rn*0-3 n 3-5 0-1 2-8 el 2-2	1-3 1-4 7 1-2 3-5 0-2 0-1 0-1 1-4 0-0	2-2 1-5 0-1 1-1 0-0 0-0 0-0 3-4 0-0	2-2-4 3-2-5 4-7-11 0-3-3 2-2-4 0-2-2 0-0-0 1-2-3 0-2-2	2 3 0 1 1 2 0 1 1	13 14 21 12 0 6 0 8 4	3 3 1 4 2 3 2 0 1	0 0 2 0 0 0 0 0	0 2 2 1 1 3 0 2 0	21 28 27 25 18 21 14 21 10
22 Corneman 30 Oistad* 44 Warkenthie 10 Young* 42 Muckenhi 02 Michelsor 12 Anderson 14 Rotert 20 Schuttloff 24 Meier	n*5-10 6-11 n*10-12 4-7 rn*0-3 n 3-5 0-1 2-8 el 2-2	1-3 1-4 7 1-2 3-5 0-2 0-1 0-1 1-4 0-0 1-1	2-2 1-5 0-1 1-1 0-0 0-0 0-0 3-4 0-0	2-2-4 3-2-5 4-7-11 0-3-3 2-2-4 0-2-2 0-0-0 1-2-3 0-2-2 0-2-2	2 3 0 1 1 2 0 1 1 1	13 14 21 12 0 6 0 8 4 3	3 3 1 4 2 3 2 0 1 1	0 0 2 0 0 0 0 0 0	0 2 2 1 1 3 0 2 0 1	21 28 27 25 18 21 14 21 10 15

WIII 19 28 47 SDSU 35 46 81

ШРИІ

SDSU

19 30 49

45 51 96

Game 19 Centrum Arena (667) SOUTH DAKOTA STATE **SOUTHERN UTAH**

January 17, 2009 • Cedar City, Utah SDSU (17-2) FG 3FG REB FTP A B SMIN

22 Cornemann*3-7 1-2 3-5 0-3-3 1 10 1 0 4 26 30 Oistad* 3-6 1_3 1-3 5_4_9 8 4 0 2 28 44 Warkenthien*9-11 3-5 7-7 0 - 4 - 41 28 2 2 0 23 3-7 2-2-4 4 0 1 22 14 Rotert* 2-3 4-4 1 12 42 Muckenhirn*1-3 0-0 0-20 - 1 - 11 2 1 0 2 17 0 0 0 02 Michelson 1-2 0-12-2 0 - 1 - 12 4 2.1 10 Young 3-6 1-4 3.4 0 - 8 - 81 10 2 0 1 12 Anderson 0-0 0-0 0-0 0-0-0 0 1 0 1 20 Schuttloffel 3-3 1-1 1-2 0-1-10 0 0 8 24 Meier 0-1 0-0 0-0 0-0-0 2 0 2 0 0 31 Sunnarborg 2-5 0-0 1-2 0-1-1 0 1 0 5 18 1-4-5 Team 9-21 22-29 8-29-37 19 87 17 3 11 200 Totals SUU (6-11) FG 3FG FT REB F TP A B SMIN 21 Westwood*7-14 0-0 3-3-6 3 20 0 0 2 24 Pascucci* 0-4 0-0 0-0 0-2-2 0 0 1 0 13 Goff* 1-4 1-3 0-0 0-2-2 5 0 2 14 Hosking* 1-6 0-1 0-0 1 0 1 1-2-3 22 32 Sears* 2-4 2-0-2 0 0 1 25 3-8 5-8 1 13 10 Slade 0 - 10-03-4 0 - 2 - 24 2 1 0 14 12 Snyder 1-4 0-0 0.0 1-3-4 2 0 0 0 11 20 Sagers 1-2 0 - 10-0 0-2-2 0 1 0 4 23 Platt 1_5 0_{-1} 0-0 0 - 3 - 32 $0 \ 0 \ 1$ 22 35 Sampson 0-0 0-00-0 0 - 0 - 01 0 1 0 1 18 44 Farish 1-3 0-01-2 1-1-2 4 3 1 0 0 21 Team 2-0-2 Totals 16-51 3-10 15-21 10-20-30 23 50 10 3 8 200

Score By Periods 1st 2nd Total SDSU 33 54 87 Southern Utah 28 22 50

OU (16-5)

Game 20 Swinney Rec Ctr. (286) SOUTH DAKOTA STATE 83 63 UMKC

January 19, 2009 • Kansas City, Mo.

SDSU (18-2) FG 3FG REB F TP A B SMIN FT 22 Cornemann*9-14 1-3 4-5 5-4-9 3 23 0 0 0 29 0-1-1 2 0 0 0 30 Oistad* 0-0 0-0 19 1-1 44 Warkenthien*7-10 0-1 0-5-5 2 17 2 1 1 3-3 30 14 Rotert* 6 2-7 0 - 13-2-5 1 1 2-2 42 Muckenhirn*3-4 1-1-2 3 0 20 1-2 02 Michelson 1-5 0-3 1-2 1-2-3 0 3 0 1 21 3-3 0-0-0 0 15 4 0 0 10 Young 6-6 12 Anderson 0-1 0-1 0-0 0-1-1 0 2 0 0 20 Schuttloffel 0-0 0-0 0-0 0-0-0 0 0 0 24 Meier 0-0 0-0 0-0 1-0-1 2 0 0 0 0 1 1 31 Sunnarborg 0-2 0-0 0-0 2-0-2 40 Boever 4-8 0-0 0-0 2-3-5 8 0 0 0 1-2-3 30-57 5-14 18 83 17 3 7 200 Totals 18-21 16-21-37 UMKC (8-10) FG 3FG FT REB F TP A B SMIN 04 Nance* 3 0 3 28 3-9 0-12-2 1-3-4 0 8 14 M. Davis* 0-0 2-2-4 6 0 2 1 3-6 0-0 1 1-4 10 Thomas* 3_9 2-3 0-1-1 9 0 0 3 4 22 Eldridge* 3-6 0 - 16-7 2-0-2 2 12 2 1 0 27 33 Morris* 4-12 1_3 6-6 2-7-9 4 15 1 1 0 33 01 Aldridge 1-3 0-0 0-0 1-0-1 1 2 0 0 0 10 02 H. Davis 1_3 1_3 0-0 0-0-0 0 3 1 0 2 15 32 Tinner 0-0 0-0 0-0 0-0-0 1 0 0 0 0 5 34 Halsig 0-0 0-0 0-0 1_0_1 0 0 0 0 42 Bridges 3-3 ()-()2-2 0 - 1 - 18 0 0 0 Team 1-0-121-51 3-12 18-20 10-14-24 19 63 7 4 9 200

Score By Periods 1st 2nd Total SDSU 40 43 83 UMKC 29 34 63

Totals

Game 21 Frost Arena (4.491) NORTH DAKOTA STATE 48 SOUTH DAKOTA STATE 64

January 24, 2009 • Brookings, S.D.

NDSU (8-9) FG 3FG REB F TP A B SMIN FT 40 Zaruba* 0 - 30-0 2-2 0-3-3 3 2 0 2 0 31 44 Trecker* 4 0 0 0 1-4 0 - 12-2 4 20 0 - 1 - 111 30 Penlev* 4-5 1-5-6 5 0 3 2 32 0 - 03-4 05 Birkel* 4-11 2-2 0-3-3 5 1 0 2 1-2 11 38 20 Hodgson* 3-10 2-2 1-7-8 5 0 3 2-5 1 10 24 Moser 0-0 0-0 0-0 0-0-0 0 0 0 0 0 1 31 Samuelson 2-3 0-1 2-2 1-2-3 5 6 1 1 1 18 34 Smith 2-9 0-2 0-0 0-3-3 2 4 0 1 0 1-3-4 Team 16-45 3-11 13-14 4-27-31 25 48 7 7 9 200 Totals

SDSU (19-2) FG 3FG FT REB F TP A B SMIN 22 Cornemann*2-5 4 9 1 0 0 24 0-0 0-1-1 5-6 30 Oistad* 2-10 2-1-3 6 1-4 1-1 1 0 0 23 2 26 44 Warkenthien*7-16 1-2 11-14 4-9-13 0 5 1 14 Rotert* 2-5 4-5 2-2-4 0 1 0 0 42 Muckenhirn*0-1 0-0 2-2 0-2-2 02 Michelson 1-4 1-2 0-0 0-3-3 1 0 2 10 Young 2 0-4 2-2 0-0-0 0 0 0 12 Anderson 0-0 0-0 0-0 0-1-1 0 1 0 0 4-5-9 40 Boever 3-7 0-0 1-2 4 7 2 4 0 2-1-3 Team 17-53 4-16 26-32 14-25-39 14 64 7 9 3 200

Score By Periods 1st 2nd Total North Dakota State 25 23 48 SDSU 27 37

Game 22 Frost Arena (5,637) OAKLAND 75 **SOUTH DAKOTA STATE** 88

January 31, 2009 • Brookings, S.D.

F TP

A B SMIN

3FG

22 Carnago* 2-4 0-0 1-3 0-1-1 5 3 2 0 13 3 22 04 Pike* 7-15 2-3 6-6 0-1-1 4 17 10 Jeltema* 8-12 0-1 1-2 2-6-8 1 0 0 23 Kidd* 5-11 0 - 14-4 3-8-11 4 14 2 1 2 34 Calhoun* 2-4 0-01-2 1-3-4 4 1 0 0 03 Walters 0-1 0-0 1-2 1-1-2 0 1 0 0 0 5 11 Farrell 0-2 0-00-0 0-2-2 2 0 3 0 2 10 25 Patritto 2-4 0.0 0.2 0.2.22 4 1 1 1 19 30 Malone 1-1 0-00-0 0-0-04 2 0.0.1 32 Reising 2-8 0-00-0 0-6-6 4 4 0 0 0 21 33 Freshour 0-0 0-01-2 0 - 1 - 11 1 0 0 0 35 Carter 0 - 0()-()()-()0 - 0 - 00 0 0 0 0 3 Team 2-4-6 Totals 29-62 2-5 15-23 9-35-44 33 75 12 5 7 200 SDSU (20-2) FG 3FG FT RER F TP A B SMIN 22 Cornemann*3-7 1-1 2-3 1-2-3 3 9 2 0 0 23 40 Boever* 1-2 0-02-4 2-3-5 4 0 0 2 11 0 0 2 44 Warkenthien*11-202-3 5-8 2-10-12 4 29 02 Michelson* 2-8 0-44-6 1-2-3 2 8 3 0 0 27 0-0 0 0 0 0 14 Rotert* 0-6 0-21-0-1 13 10 Young 4-10 2-7 6-9 1-2-3 3 0 0 1 16 25 12 Anderson 0-0 0-0 2-2 0 1 0 1 0 - 1 - 12 0-0 0-0 24 Meier 3-4 0-1-10 2 0 0 1 30 Oistad 0-4-4 5-7 3-4 0-0 0 13 0 2 0 31 Sunnarborg 0-1 0-0 1-2 0-0-0 1 0 1 1 42 Muckenhirn 2-2 0-0 0-0 1-1-2 3 0 0 2-2-4 Team 28-63 8-21 24-38 11-28-39 22 88 14 2 6 200 Totals

Score By Periods 1st 2nd Total 32 43 75 Oakland SDSU 46 42 88

Game 23 Frost Arena (1,842) **IPFW** 56 SOUTH DAKOTA STATE 83

February 2, 2009 • Brookings, S.D.

IPFW (3-19) FG 3FG REB F TP A B SMIN 24 Haluska* 0-30 0 0 23 0-2 1-2 0-3-3 3 1 42 Ivanova* 0-0 9-18 5.4.0 2 22 0 1 0 4-4 14 Reed* 0-20-2 2-2 0-0-0 1 2 0 0 1 26 23 Zuppe* 2-10 2-6 2-2 1-2-3 3 8 0 1 0 32 Jackson* 5_9 1-2 1-2 1-5-6 1 12 2 0 1 15 O'Connell 0-1 0-0 0-0 0 - 1 - 10 0 0 0 22 Moore 3-6 0-20-0 3-3-6 3 6 0 0 1 31 Moen 2-7 0-0 1-2 0 - 1 - 14 5 0 0 1 19 54 Gerhardt 0-2 0 0 0 0 0 ()-()()-()1-1-2 Team 1-2-312-22-34 18 56 2 2 4 200 Totals 21-58 3-14 11-14 SDSU (21-2) FG 3FG FT REB FTP A B SMIN 22 Cornemann*5-10 0-0 0-11-3-4 1 10 3 0 0 24 40 Boever* 2-7 0-0 ()-()2-2-4 2 4 1 1 1 18 44 Warkenthien*9-13 2-4 4-5-9 0.26 6-7 2 2 0 26 3 0 0 02 Michelson* 2-4 23 2-3 ()-()0 - 4 - 43 6 14 Rotert* 2-6 0-3 5-2-7 2 0 3 2-2 6 21 1 0 0 0-0 1-1-2 10 Young 4-8 3-6 11 19 12 Anderson 0-0 3 0 3 17 1-2 1-1 1-0-1 0-2-2 0 0 0 0 0 24 Meier 0-0 0-0 0-0 30 Oistad 2-2 0-2-2 9 0 1 1 1-1 4-6 14 31 Sunnarborg 2-10 0-1 2-2 0-1-1 6 1 1 0 18 2 0 0 1 42 Muckenhirn 0-2 0-2 2-1-3 Team 2-3-5 29-64 9-21 16-21 18-26-44 17 83 17 5 9 200

Score By Periods 1st 2nd Total IPFW 32 24 56

Game 24 Western Hall (402) SOUTH DAKOTA STATE 52 **WESTERN ILLINOIS** 31

February 7, 2009 • Macomb, Ill.

SDSU (22-2) FG 3FG REB F TP A B SMIN FT 22 Cornemann*0-5 0-1 0 0 0 1-2 2-2-4 0 1 40 Boever* 3-6 0-0 3-2-5 1 1 1 23 1-1 44 Warkenthien*2-9 0-1 2-2 2-6-8 3 6 1 0 1 19 02 Michelson* 3-6 2-5 $0_{-}0$ 0 - 3 - 30 8 2 0 1 22 14 Rotert* 2-7 2-5 0-00 - 2 - 23 6 2 0 0 22 10 Young 2-6 1-3 1_2 0 - 1 - 16 2 0 1 17 0 1 4 12 Anderson 1-2 1-2 ()-()0 - 3 - 30 3 18 0-0 0-0-0 0 20 Schuttloffel 0-1 0-0 0 0 0 1 2 24 Meier 0-00-2-20 0-20-10 1 0 0 30 Oistad 2-6 0-3 0-0 1-1-2 1 4 4 1 0 23 31 Sunnarborg 2-2 0 1 0 0-0 2-2 0-2-26 14 42 Muckenhirn 2-4 0-0 1-1-2 1-3 1 0 1 Team 6-2-8 19-56 7-24 7-9 15-27-42 13 52 14 4 10 200 Totals

25 Myers* 0-0 0-0 0-0 0-0-0 0 0 0 0 0 8 50 Lord* 0-2 0-0 0-4-4 0 0 0 1 0-0 3 16 04 Walker* 4 0 0 0-2 0-0 2-2 1-6-7 2 31 24 O'Brien* 4-14 0-5 0-0 2-5-7 2 1 0 33 Borgertpoepping*1-6 0-0 1-2 0-1-1 0 0 1 05 Horsman 0-2 0-1 0-0 0-1-1 0 0 0 10 Kraak 4-9 0-1 2-3 0-1-1 0 2 2 14 Kodde 2-3 2-3 0-0 0-1-1 6 0 0 0-0 0-0 0-0 0 0 0 0 22 Hoch 0-0-0 0 34 Thorman 0-5 0-0 0-0 1-3-4 0 2 3 4 19 44 Wutt 1-3 0-0 0-0 1-2-3 0 1 0 3 2 13 Team 1-0-1

5-7

FT

REB

F TP

6-24-30 15 31 8 7 9 200

A B SMIN

Score By Periods 1st 2nd Total SDSII 25 27 52 Western Illinois 20 11 31

12-46 2-10

FG 3FG

WIU (7-16)

Totals

Game 25 The Jungle (347) SOUTH DAKOTA STATE 64 IUPUI 48

February 9, 2009 • Indianapolis, Ind. SDSU (23-2) FG 3FG REB FTP A B SMIN 22 Cornemann*0-3 0-2 0-0 0 - 2 - 22 0 1 0 0 22 3 19 2 0 2 40 Boever* 8-11 0-0 3-4 2-1-3 44 Warkenthien*7-12 3-5 2 18 4 3 3 1-1 2-7-9 33 02 Michelson* 3-8 1-5 1-5-6 1 9 3 0 2 2-2 14 Rotert* 3-6 2-2 27 2-3 0 - 2 - 22 10 1 0 1 0-0 3 3 0 0 0 17 10 Young 1-6 1-5 0 - 1 - 112 Anderson 1-2 1-2 0-0 1 3 0 0 0 13 1-1-2 0-0 0-0 0-0 24 Meier 0-0-0 2 0 1 0 0 30 Oistad 0-4 0-2 0-0 0-1-1 1 0 0 0 0 16 31 Sunnarborg 1-1 0-0 0-0 0-0-0 0 2 0 0 0 42 Muckenhirn 0-3 0-3 0-0 0-2-2 1 0 2 0 0 13 1-2-3 Team 24-56 8-27 7-24-31 18 64 14 3 8 200 Totals IUPUI (12-12) FG 3FG FT FTP A B SMIN REB 33 Cann* 3-9 0-1 2-6 1-7-8 4 8 4 1 1 38

10 Eichelberger*3-10 0-3 5-4-9 2 11 1 1 1 5-6 23 Tate* 1-4 0-2 1-2-3 1 6 0 0 0 2-10 0-0 3-4-7 30 James* 05 Butler 0-3 0-3 1-2 0-1-1 1 1 0 0 1 22 Stackhouse 0-1 0-0 24 Mercer 0-0 0-0 0-0 0-0-0 $0 \quad 0 \quad 0 \quad 0$ 25 Ransom 0-2 0-0 0-0 1-0-1 2 0 0 0 0 34 Blaydes 1-1 0-0 0-0 0-0-0 $0 \ 2 \ 0 \ 0 \ 0$ Team 2-0-2 Totals 17-51 0-9 14-23 14-25-39 12 48 8 3 7 200

0-0

1-6-7

0 14 0 1 1

Score By Periods 1st 2nd Total SDSU 36 28 64 IUPUI 29 19 48

SDSU(26.2) EC 3EC ET DER

50 Whitted* 7-11 0-0

Game 28 Bison Arena (2,644) SOUTH DAKOTA STATE 70 NORTH DAKOTA STATE 36

February 21, 2009 • Fargo, N.D.

SDSU (26-2)	FG	3FG	FT	KEB	ľ	ΤP	A	В	SI	VIIN
22 Cornemani	n*2-5	1-1	3-4	0-3-3	2	8	2	1	2	21
40 Boever*	4-6	0-0	2-3	2-3-5	1	10	2	0	1	23
44 Warkenthie	n*4-9	0-2	6-7	3-11-14	2	14	4	1	2	27
02 Michelson ²	* 3-6	1-2	0-0	0-1-1	0	7	2	0	0	19
14 Rotert*	3-10	1-7	2-3	0-2-2	1	9	3	1	0	28
10 Young	2-8	2-7	0-0	0-1-1	0	6	0	0	0	20
12 Anderson	0-0	0-0	0-0	0-0-0	0	0	2	0	0	9
20 Schuttloffe	1 0-2	0-1	0-0	1-0-1	0	0	0	0	1	3
24 Meier	0-0	0-0	0-0	0-0-0	1	0	0	0	1	6
30 Oistad	4-7	2-4	0-0	1-4-5	2	10	0	1	3	23
31 Sunnarborg	g 0-0	0-0	0-0	0-1-1	2	0	0	0	0	4
42 Muckenhir	n 2-2	1-1	1-2	0-1-1	1	6	2	0	2	14
12 Illustration										
Team				4-3-7						
Team	24-56		14-19		12	70	17	4	12	200
Team	24-56		14-19 FT	4-3-7		70 TP	17 A			200 MIN
Team Totals	24-56	8-26		4-3-7 11-31-42						
Team Totals NDSU (12-12	24-56) FG	8-26 3FG	FT	4-3-7 11-31-42 REB	F	TP	A	В	SI	MIN
Team Totals NDSU (12-12 40 Zaruba*	24-56) FG 1-5	8-26 3FG 0-1	FT 0-0	4-3-7 11-31-42 REB 0-0-0	F 3	TP 2	A 0	B	S !	MIN 30
Team Totals NDSU (12-12 40 Zaruba* 44 Trecker*	24-56) FG 1-5 3-6	8-26 3FG 0-1 0-0	FT 0-0 2-3	4-3-7 11-31-42 REB 0-0-0 0-1-1	F 3 2	TP 2 8	A 0 1	B 1	S1 1 0	MIN 30 27
Team Totals NDSU (12-12 40 Zaruba* 44 Trecker* 30 Penley*	24-56) FG 1-5 3-6 6-7	8-26 3FG 0-1 0-0 0-0	FT 0-0 2-3 0-2	4-3-7 11-31-42 REB 0-0-0 0-1-1 1-5-6	F 3 2 4	TP 2 8 12	A 0 1 0	B 1 0 2	S! 1 0 0	30 27 27
Team Totals NDSU (12-12 40 Zaruba* 44 Trecker* 30 Penley* 10 Birkel*	24-56) FG 1-5 3-6 6-7 1-12	8-26 3FG 0-1 0-0 0-0 0-1	FT 0-0 2-3 0-2 0-0	4-3-7 11-31-42 REB 0-0-0 0-1-1 1-5-6 1-5-6	F 3 2 4 3	TP 2 8 12 2	A 0 1 0 3	1 0 2 0	S1 1 0 0 2	30 27 27 36
Team Totals NDSU (12-12 40 Zaruba* 44 Trecker* 30 Penley* 10 Birkel* 20 Hodgson*	24-56) FG 1-5 3-6 6-7 1-12 3-8	8-26 3FG 0-1 0-0 0-0 0-1 0-1	FT 0-0 2-3 0-2 0-0 2-3	4-3-7 11-31-42 REB 0-0-0 0-1-1 1-5-6 1-5-6 2-6-8	F 3 2 4 3 3	TP 2 8 12 2 8	A 0 1 0 3 3	B 1 0 2 0	S1 0 0 2 3	30 27 27 36 33
Team Totals NDSU (12-12 40 Zaruba* 44 Trecker* 30 Penley* 10 Birkel* 20 Hodgson* 22 Giese	24-56) FG 1-5 3-6 6-7 1-12 3-8 0-0 0-0	8-26 3FG 0-1 0-0 0-0 0-1 0-1 0-0	FT 0-0 2-3 0-2 0-0 2-3 0-0	4-3-7 11-31-42 REB 0-0-0 0-1-1 1-5-6 1-5-6 2-6-8 0-0-0	F 3 2 4 3 3 0	TP 2 8 12 2 8 0	A 0 1 0 3 3 0	B 1 0 2 0 0	S1 0 0 2 3 0	30 27 27 36 33 3

0-1-1

16-48 0-5 4-8 4-24-28 20 36 11 4 11 200

Score By Periods 1st 2nd Total SDSU 32 38 70 NDSU 14 22 36

Team

Totals

Game 26 Frost Arena (4,008) **UMKC** 61 SOUTH DAKOTA STATE 93

February 14, 2009 • Brookings, S.D. UMKC (11-13)FG 3FG FT REB F TP A B SMIN

UNIKC (II-I.	ŋrG	3FG	r i	KED	r	IF	A	D	3	VIIIA
04 Nance*	0-3	0-0	0-0	1-2-3	4	0	2	0	0	15
14 M. Davis*	6-12	0-0	0-0	7-5-12	4	12	0	0	0	24
42 Bridges*	0-1	0-0	2-2	0-0-0	3	2	0	0	0	10
10 Thomas*	3-9	0-0	1-2	0-2-2	0	7	5	0	3	31
33 Morris*	3-11	0-1	6-6	0-1-1	3	12	0	0	0	22
01 Aldridge	1-3	0-0	0-0	0-1-1	2	2	1	0	0	13
02 H. Davis	1-4	1-4	0-0	0-2-2	1	3	0	0	0	14
22 Eldridge	1-1	0-0	4-4	2-1-3	2	6	3	0	0	30
32 Tinner	2-5	0-0	3-4	1-2-3	2	7	0	1	0	20
34 Halsig	3-4	2-2	2-2	0-1-1	0	10	0	0	3	20
Team				2-2-4						
Totals	20-53	3-7	18-20	13-19-32	21	61	11	1	6	200
SDSU (24-2)	FG	3FG	FT	REB	F	TP	A	В	\mathbf{S}	MIN
22 Cornemani	n*6-6	3-3	1-2	0-0-0	1	16	1	0	1	24
40 Boever*	1-3	0-0	3-6	1-2-3	1	5	0	1	2	22
44 Warkenthio	en*3-8	1-2	2-2	1-6-7	3	9	1	0	0	17
02 Michelson	* 2-3	1-2	0-0	0-1-1	2	5	5	1	1	15
14 Rotert*	5-15	3-9	3-4	1-2-3	2	16	1	0	0	22
05 Johnson	1-1	1-1	0-0	0-0-0	0	3	0	0	0	3
10 Young	4-8	4-6	2-2	1-1-12	0	14	2	1	1	18
12 Anderson	1-2	1-2	0-0	0-2-2	1	3	2	1	0	18
20 Schuttloffe	10-1	0-0	2-2	0-0-0	1	2	0	0	1	3
24 Meier	0-1	0-0	0-0	0-0-0	1	0	1	0	3	9
30 Oistad	2-3	2-3	6-6	2-3-5	2	12	0	0	0	21
31 Sunnarborg	g 1-5	0-0	3-4	2-2-4	1	5	0	1	0	14
42 Muckenhir		0-0	3-4	2-0-2	1	3	4	1	0	14
42 Muckenhir Team		0-0	3-4	2-0-2 4-1-5	1	3	4	1	0	14

26-56 16-28 25-32 14-20-34 16 93 17 6 9 200 Totals Score By Periods 1st 2nd Total UMKC 48

SDSU (27-2) FG 3FG FT

SDSU

Game 29 Gold Dome (223) SOUTH DAKOTA STATE 97 **CENTENARY**

45

February 28, 2009 • Shreveport, La.

REB F TP A B SMIN

SDSC (21-2)	ru	JI G	1 1	KLD				v	0	VIII
22 Corneman	n*3-7	0-2	3-4	1-1-2	1	9	3	2	2	25
40 Boever*	6-7	0-0	1-2	2-6-8	2	13	0	1	1	24
44 Warkenthi	en*6-1	1 1-3	5-6	1-8-9	2	18	5	3	2	27
02 Michelson	* 0-2	0-2	1-2	1-0-1	3	1	5	0	3	20
14 Rotert*	5-10	5-10	0-0	1-0-1	1	15	2	0	0	27
05 Johnson	0-1	0-0	0-0	0-0-0	1	0	1	0	0	4
10 Young	5-9	4-8	1-2	0-0-0	2	15	1	0	0	15
12 Anderson	0-2	0-2	0-0	0-0-0	0	0	0	0	1	9
20 Schuttloffe	el 1-1	0-0	1-2	0-0-0	0	3	0	0	0	4
24 Meier	1-2	0-0	0-0	1-1-2	0	2	2	1	1	10
30 Oistad	5-6	2-2	3-4	1-3-4	3	15	1	2	0	18
31 Sunnarbor	g 0-1	0-0	0-0	2-0-2	0	0	0	0	0	2
42 Muckenhin	rn 2-3	0-0	2-2	1-2-3	0	6	2	1	0	15
Team				0-1-1						
Totals	34-62	12-29	17-24	11-22-33	15	97	22	10	10	200
CC (4-24)	FG	3FG	FT	REB	_	TP	A	_		MIN
30 Farrell*	1-2	0-0	0-0	1-2-3	0	2	0	0	0	19
55 Forest*	1-3	0-0	1-2	0-2-2	3	3	0	1	0	21
03 Zaloga*	2-6	0-1	0-0	1-3-4	2	4	0	0	0	23
11 Johnson*	7-12	0-0	3-6	3-1-4	1	17	2	0	1	32
13 Bush*	2-11	0-1	2-5	1-3-4	1	6	3	0	0	25
01 Draganic	0-0	0-0	0-0	0-0-0	- 1	0	0	0	0	2
12 Alberson	0-0	0-0	0-0	0 0 0	-	-	_			
121110010011	2-7	1-4	0-0	0-1-1	5	5	2	0	1	22
31 Joseph					-	5	_	0	1 1	22 22
31 Joseph 34 Jackson	2-7	1-4	0-0	0-1-1	5	-	2	_	-	22 18
31 Joseph 34 Jackson 43 Berg	2-7 2-3	1-4 2-3 0-0 0-1	0-0 1-1 2-2 0-0	0-1-1 1-2-3 2-1-3 0-1-1	5 0 5 1	7 6 0	2 0 1 0	0 0	1 1 1	22 18 12
31 Joseph 34 Jackson	2-7 2-3 2-5	1-4 2-3 0-0	0-0 1-1 2-2	0-1-1 1-2-3 2-1-3	5 0 5	7	2 0 1	0	1	22 18

Score By Periods 1st 2nd Total 54 97 SDSU 43 28 52 Centenary 24

Totals

Game 27 Frost Arena (2,644) **SOUTHERN UTAH** 42 **SOUTH DAKOTA STATE 87**

February 16, 2009 • Brookings, S.D.

5 -,										
SUU (8-17)	FG	3FG	FT	REB	\mathbf{F}	TP	A	В	\mathbf{S}	MIN
21 Westwood	* 0-2	0-0	0-1	1-2-3	0	0	0	0	1	22
32 Sears*	6-11	1-2	0-0	2-1-3	0	13	0	0	1	24
24 Pascucci*	1-2	0-0	1-4	1-5-6	5	3	0	1	1	22
13 Goff*	2-6	0-2	0-0	0-2-2	3	4	4	0	0	25
14 Hosking*	3-3	2-2	3-4	0-0-0	2	11	0	0	0	20
12 Snyder	1-2	0-0	0-0	1-0-1	1	2	0	0	0	8
20 Sagers	1-1	0-0	0-0	1-1-2	1	2	0	0	0	15
23 Platt	1-6	0-2	0-0	0-3-3	1	2	3	0	0	19
30 Slade	1-4	0-0	0-0	0-3-3	2	2	0	1	0	12
35 Sampson	1-3	1-2	0-0	0-1-1	2	3	1	0	1	18
44 Farish	0-4	0-0	0-0	1-1-2	0	0	0	1	0	15
Team				1-4-5						
Totals	17-44	4-10	4-9	8-23-31	17	42	8	3	4	200
SDSU (25-2)	FG	3FG	FT	REB	F	TP	A	В	\mathbf{S}	MIN
22 Corneman	n*4-9	1-2	5-5	4-2-6	0	14	2	0	1	24
40 Boever*	5-9	0-0	1-2	3-3-6	3	11	0	0	2	23
44 Warkenthio	en*7-1	2 2-5	3-3	1-3-4	2	19	6	1	3	25
02 Michelson	* 2-3	2-2	4-5	0-0-0	1	10	1	0	0	16
14 Rotert*	4-11	2-5	2-2	1-2-3	0	12	1	1	1	20
05 Johnson	0-0	0-0	0-0	0-1-1	1	0	0	0	0	4
10 Young	3-7	3-5	0-0	2-4-6	2	9	1	0	1	19
12 Anderson	0-1	0-1	0-0	0-1-1	0	0	2	0	0	12
20 Schuttloffe	1 0-0	0-0	0-0	0-0-0	0	0	0	0	0	3
24 Meier	0-1	0-1	0-0	0-0-0	0	0	0	0	1	9
30 Oistad	1-5	0-4	3-6	2-4-6	2	5	1	1	0	19
31 Sunnarborg	g 0-0	0-0	1-2	1-0-1	1	1	0	3	0	9
42 Muckenhin	n 3-6	0-3	0-0	0-0-0	2	6	4	0	4	17
Team				2-1-3						
Totals	20.64	10.29	10.25	16-21-37	1.4	97	18	6	12	200
Totals	29-04	10-20	19-23	10-21-37	14	0/	10	O	13	200

Southern Utah

Game 30 Mabee Center (1,343) SOUTH DAKOTA STATE 71 **ORAL ROBERTS** 64

March 2, 2009 • Tulsa, Okla.

SDSU (5-1)	FG	3FG	FT	REB	F	TP	A	В	SI	MIN
22 Corneman	n*1-4	1-3	0-1	0-2-2	1	3	2	1	1	15
40 Boever*	3-8	0-0	6-8	3-2-5	3	12	1	3	0	16
44 Warkenthio	en*2-7	0-1	2-2	3-4-7	4	6	4	1	2	33
02 Michelson	* 0-2	0-1	0-3	1-2-3	3	0	2	1	0	22
14 Rotert*	3-10	3-8	5-6	1-1-2	2	14	1	0	0	35
10 Young	7-13	7-13	2-2	1-0-1	1	23	0	0	3	23
12 Anderson	0-1	0-1	0-0	0-0-0	1	0	0	0	0	5
24 Meier	0-0	0-0	0-0	0-0-0	3	0	0	0	1	5
30 Oistad	3-5	2-4	2-2	0-3-3	1	10	1	0	1	27
42 Muckenhin	m0-0	0-0	3-4	0-8-8	3	3	6	0	1	19
Team				2-0-2						
Totals	19-50	13-31	20-28	11-22-33	22	71	17	6	8	200

ORU (13-16) FG 3FG FT REB FTP A B SMIN 3 11 0 0 2 20 11 Voelker* 2-6 0-07-12 6-4-10 14 Turner* 0-22 4 0 0 1 1-3 2-2 1-1-2 16 43 Pegorari* 6 0 0 0 3-5 0-1()-()2-2-4 25 01 Camargo* 5-9 4 0 0 0-0 5-11 1-5-6 2 15 19 21 Heard* 1-5 1-2-3 2 2 0 0 3 0-0 0-2 16 04 Jones 1-3 1-0-1 1-8 3-4 6 2 0 1 25 15 Quintas 0-4 0-1 0-0 0-5-5 2 0 20 1 1 0 20 Pyle 6-8 0-0 0-0 3-3-6 2 12 2 0 1 20 3 0 0 0 0 32 Allen 0-0 0-0 0-00-1-1 2-5 2 8 33 Pryor 3-7 0-0 0-2-2 1 0 1 Team 1-0-1 22-55 3-12 17-31 16-25-41 24 64 10 1 9 200

Score By Periods 1st 2nd Total SDSU 34 Oral Roberts 31

20-51 3-10 9-16 10-18-28 20 52 8 1 5 200

Game 31 • Sioux Falls Arena (5,040) ORAL ROBERTS

SOUTH DAKOTA STATE Summit League Quarterfinal

7 SOUTH DAKOTA STATE

53 68

Summit League Semifinal

Game 32 • Sioux Falls Arena (4,725)

SIOUX FALLS — South Dakota State raced out to an early 10-point lead and never looked back in its Summit League Championship opener, defeating Oral Roberts (Okla.), 77-49, March 10 at the Sioux Falls Arena.

The Jackrabbits, ranked 14th in the *USA Today*/ESPN coaches' poll and 17th by the Associated Press, posted their 15th consecutive victory to improve to 29-2. Oral Roberts ends its season at 13-17.

SDSU never trailed, scoring on its opening possession and building the lead to 15-5 on a Macie Michelson jumper at the 13-minute, 41-second mark of the first half. The Jackrabbits continued to extend their lead, reaching 23 on back-to back three-pointers by Jill Young.

Young, who made seven triples earlier in the week at ORU, canned all four of her first-half threes-point attempts and 5-of-6 for the game en route to 16 points.

With Young hitting from the outside, Maria Boever was taking care of buisiness in the paint for the Jackrabbits, tallying a game-high 21 points on 10-of-12 shooting from the field.

SDSU led 44-18 at halftime and built the margin to as many as 37 points, 68-31, midway through the second half.

Michelson dished out a career-high eight assists and added eight points. As a team, the Jackrabbits tied a season high with 22 assists. Ten different players recorded at least one assist in the game.

The Jackrabbits finished the game 30-of-62 from the field, 48.4 percent, including 7-of-26 from three-point range. At the line, SDSU made 10-of-14 attempts, 71.4 percent.

Stacie Oistad led all players with seven rebounds to lead the Jackrabbits' 37-30 rebounding advantage.

Oral Roberts shot 21-of-52 from the field, 40.4 percent, and was 5-of-16 from behind the arc. The Golden Eagles attempted only four free throws, making two for 50 percent.

ORU also was hindered by 21 turnovers, compared to 12 by SDSU.

ORU (13-17)	FG	3FG	FT	REB	F	TP	A	В	S	MIN
11 Voelker*	6-10	0-1	0-0	1-4-5	2	12	0	0	0	24
14 Turner*	1-4	1-3	0-0	1-0-1	1	3	0	1	1	23
43 Pegorari*	1-1	0-0	0-1	0-1-1	0	2	0	0	0	22
01 Camargo*	2-7	0-1	1-1	2-3-5	4	5	1	0	0	25
21 Heard*	0-2	0-0	1-2	1-1-2	1	1	1	0	1	8
04 Jones	3-10	1-5	0-0	1-3-4	1	7	4	0	1	30
10 Kindell	2-3	2-2	0-0	0-1-1	0	6	0	0	0	7
15 Quintas	0-1	0-0	0-0	0-1-1	0	0	1	1	1	11
20 Pyle	3-5	0-0	0-0	2-4-6	2	6	0	2	0	23
32 Allen	2-2	0-0	0-0	0-1-1	1	4	0	2	1	12
33 Pryor	1-7	1-4	0-0	0-0-0	1	3	1	0	0	16
Team				2-1-3						
Totals	21-52	5-16	2-4	10-20-30	13	49	8	6	5	200
SDSU (29-2)	FG	3FG	FT	REB	F	TP	A	В	\mathbf{S}	MIN
22 Cornemann*	3-9	1-5	0-0	0-3-3	0	7	2	1	2	29
40 Boever*	10-12	0-0	1-3	3-3-6	2	21	1	1	2	21
44 Warkenthien*	3-7	0-1	2-2	2-3-5	2	8	2	0	0	24
02 Michelson*	3-8	0-4	1-1	0-1-1	1	7	8	0	1	21
14 Rotert*	2-9	0-5	0-0	2-3-5	1	4	4	1	1	27
05 Johnson	0-1	0-1	2-2	0-0-0	0	2	0	0	0	3
10 Young	5-7	5-6	1-2	0-1-1	1	16	1	0	0	18
12 Anderson	0-0	0-0	0-0	0-0-0	1	0	1	0	2	8
20 Schuttloffel	1-2	0-1	0-0	0-2-2	2	2	0	0	0	7
24 Meier	0-0	0-0	0-0	0-0-0	0	0	1	0	0	7
30 Oistad	2-4	0-1	3-4	3-4-7	0	7	1	1	1	19
31 Sunnarborg	0-0	0-0	0-0	1-0-1	1	0	0	0	0	3
42 Muckenhirn	1-3	1-2	0-0	0-2-2	0	3	1	1	0	14
Team				4-0-4						
Totals	30-62	7-26	10-14	15-22-37	11	77	22	5	9	200
Score By Periods	1st	2nd	Total							

49

77

SIOUX FALLS — It certainly wasn't pretty, but the South Dakota State University women's basketball team earned a trip to the Summit League championship game with a 68-53 victory over IUPUI in semfinal action March 9 at the Sioux Falls Arena.

The Jacks upped their record to 30-2 in notching their 16th win in a row. SDSU opened the game by missing its first three shots from the field and turning the ball over two times before Macie Michelson ended the drought with a traditional three-point play. The Jackrabbits continually attacked the IUPUI matchup zone in the early going, drawing several fouls and racking up points at the free throw line as 11 of SDSU's first 16 points came at the charity stripe.

The only other field goal in the first 11 minutes of the game for the Jackrabbits was a three-pointer by Jill Young, which gave SDSU the lead for good at 12-11. Back-to-back three-pointers by Michelson put the Jackrabbits ahead 22-13 with 8 minutes, 13 seconds to play in the half.

IUPUI trimmed the lead back to five, 26-21, but the Jackrabbits closed out the half with a 12-5 run. After Young missed two free throws after a technical foul, she drained her next two foul shots and canned a three-pointer a minute later to put the Jackrabbits up 31-21. Another Young three-pointer from well behind the NBA three-point line just before the first-half buzzer gave SDSU a 38-26 lead at halftime.

Young finished the game with a team-high 17 points on 4-of-10 shooting from long range.

However, IUPUI would not go down without a fight. The Jaguars held SDSU without a field goal for the final 8:37 of the game and pulled to within 12 at 61-49 with 4:18 remaining. But the Jackrabbits pounded the offensive glass and sealed the victory by making 7-of-10 free throw attempts in the closing minutes.

Warkenthien finished the game with her 11th double-double of the season, posting 16 points and 12 rebounds. Michelson added a season-high 13 points and career-high six steals as the Jackrabbits forced 21 turnovers.

Jaguar forward Jernisha Cann tallied a game-high 19 points and added 10 rebounds to become the all-time Summit League rebounding leader with 1,662. Nicole James contributed 11 points.

-										
IUPUI (16-15)	FG	3FG	\mathbf{FT}	REB	\mathbf{F}	TP	A	В	\mathbf{S}	MIN
33 Cann*	6-13	0-0	7-9	6-4-10	3	19	2	0	4	36
50 Whitted*	3-10	0-0	0-0	1-3-4	4	6	0	4	0	17
10 Eichelberger*	1-1	1-1	0-4	1-0-1	1	3	1	0	0	12
23 Tate*	1-5	0-1	0-0	2-3-5	1	2	0	1	0	16
30 James*	4-8	0-0	3-3	0-2-2	3	11	3	0	1	38
05 Butler	1-7	1-6	2-2	0-1-1	4	5	2	0	0	23
22 Stackhouse	0-1	0-1	0-0	0-0-0	1	0	1	0	2	7
24 Mercer	1-4	0-2	1-2	2-3-5	3	3	0	2	0	24
25 Ransom	1-5	0-2	2-3	1-2-3	4	4	2	0	2	26
34 Blaydes	0-0	0-0	0-0	0-0-0	0	0	0	0	0	1
Team				1-4-5						
Totals	18-54	2-13	15-23	14-22-36	24	53	11	7	9	200
SDSU (30-2)	FG	3FG	FT	REB	\mathbf{F}	TP	A	В	\mathbf{S}	MIN
22 Cornemann*	1-6	0-2	1-1	1-0-1	4	3	0	0	0	19
40 Boever*	2-7	0-0	3-6	2-7-9	3	7	1	0	3	31
44 Warkenthien*	4-12	0-2	8-8	6-6-12	4	16	1	2	1	33
02 Michelson*	3-9	2-5	5-7	0-0-0	2	13	3	0	6	26
14 Rotert*	1-3	0-2	0-0	1-1-2	0	2	2	0	2	25
10 Young	5-12	4-10	3-6	1-7-8	1	17	0	0	2	30
12 Anderson	0-0	0-0	0-0	1-1-2	0	0	1	0	0	9
24 Meier	0-0	0-0	0-0	0-2-2	2	0	0	0	0	5
30 Oistad	0-0	0-0	6-7	2-1-3	4	6	0	0	0	10
42 Muckenhirn	1-3	1-2	1-1	0-2-2	2	4	3	1	0	12
Team				4-0-4						
Totals	17-52	7-23	27-36	18-27-45	22	68	11	3	14	200
Score By Periods	1st	2nd	Total							
IUPUI	26	27	53							
SDSU	38	30	68							

SDSU

Oral Roberts

Game 33 • Sioux Falls Arena (5,580) OAKLAND SOUTH DAKOTA STATE

Summit League Championship Game

69

79

SIOUX FALLS — South Dakota State overcame a 14-point first-half deficit and outscored Oakland (Mich.) by 20 points in the second half to record a 79-69 victory and the Summit League tournament championship Tuesday afternoon before a crowd of 5,580 at the Sioux Falls Arena.

The top-seeded Jackrabbits improved to 31-2 with their 17th consecutive victory. Oakland fell to 26-6 after having its 10-game winning streak snapped.

The Golden Grizzlies and senior guard Jessica Pike controlled the game early as Oakland raced out to a 19-7 lead in the first eight minutes behind 12 points from Pike. A 7-2 spurt later in the half, capped by a Hanna Reising three-pointer, gave the Grizzlies their largest lead of the night at 32-18 with five minutes, 20 seconds remaining.

Plagued by 11 first-half turnovers, the Jackrabbits began to find an offensive rhythm late in the opening frame as they drew Oakland into foul trouble. SDSU got back to within eight in the closing minutes before trailing by 10, 39-29, at the break.

SDSU quickly erased the deficit in the second half thanks to strong perimeter shooting. Kristin Rotert hit a pair of three-pointers in the first five and a half minutes and Stacie Oistad gave the Jackrabbits their first lead since 3-2 with a three-pointer at the 13:46 mark to go ahead 46-45. Reising answered with a three-pointer for Oakland, which made its first six three-point attempts in the game, but Jill Young gave the Jackrabbits the lead for good seconds later with her 10th trifecta of the tournament.

Leading by three with just over seven minutes to play, SDSU strung together one final run to put the game out of reach. Macie Michelson scored five points as part of a 13-3 Jackrabbit run, capping the four-minute outburst with the Jackrabbits' 10th three-pointer of the game.

Tournament Most Valuable Player Jennifer Warkenthien made four free throws in the final minute and Kristin Rotert added a pair to ice the game. Warkenthien was a perfect 10-for-10 at the free throw line in the game en route to a game-high 23 points. She also finished off her 12th double-double of the season with 11 rebounds, all of which came on the defensive end.

As a team, the Jackrabbits held a 39-30 rebounding advantage.

Rotert wrapped up her strongest performance of the tournament with 15 points, while Oistad also made three three-pointers en route to 13 points. Michelson added 10 points.

The Jackrabbits shot 56 percent, 14-of-25, from the field in the second half, and 44.7 percent for the game, 21-of-47. From three-point range, SDSU was 10-of-24, and was efficient at the line, making 27-of-32 attempts for 84.4 percent.

After finishing the first half with 20 points, Pike was held to two points the rest of the way to end up with a team-high 22 points. Reising tallied 18 points off the bench and Melissa Jeltema notched 12 points and a team-high eight rebounds before fouling out.

Oakland finished the game 26-of-62 from the field, 41.9 percent, and was 7-of-9 from behind the arc. The Golden Grizzlies were 10-of-13 on free throws.

OAKLAND (26-6) FG	3FG	FT	REB	\mathbf{F}	TP	A	В	S	MIN
22 Carnago*	1-6	0-0	1-2	1-3-4	4	3	0	2	1	20
04 Pike*	9-17	2-3	2-2	0-0-0	3	22	1	0	2	39
10 Jeltema*	5-11	0-0	2-2	2-6-8	5	12	3	0	1	32
23 Kidd*	3-9	0-1	3-3	0-3-3	4	9	2	0	4	28
34 Calhoun*	0-3	0-0	0-0	1-3-4	5	0	1	1	1	24
11 Farrell	1-2	1-1	0-0	0-1-1	0	3	1	0	0	5
25 Patritto	0-4	0-0	0-0	1-2-3	1	0	3	0	1	15
30 Malone	1-1	0-0	0-0	0-1-1	0	2	0	0	0	6
32 Reising	6-9	4-4	2-4	2-1-3	1	18	3	0	1	25
33 Freshour	0-0	0-0	0-0	0-0-0	1	0	1	0	0	6
Team				1-2-3						
Totals	26-62	7-9	10-13	8-22-30	24	69	15	3	11	200
SDSU (31-2)	FG	3FG	FT	REB	F	TP	A	В	\mathbf{S}	MIN
22 Cornemann*	1-5	0-1	4-5	3-3-6	2	6	1	0	0	35
40 Boever*	2-5	0-0	2-2	5-3-8	1	6	4	0	1	23
44 Warkenthien*	6-7	1-2	10-10	0-11-11	3	23	1	3	2	33
02 Michelson*	3-8	2-5	2-2	0-1-1	3	10	0	0	1	20
14 Rotert*	4-9	3-7	4-7	0-4-4	2	15	2	0	0	26
10 Young	2-5	1-3	0-0	0-3-3	1	5	1	0	0	14
12 Anderson	0-0	0-0	1-2	0-1-1	3	1	2	0	0	13
24 Meier	0-0	0-0	0-0	0-0-0	0	0	0	0	0	3
30 Oistad	3-8	3-6	4-4	0-3-3	2	13	2	0	2	22
42 Muckenhirn	0-0	0-0	0-0	0-2-2	1	0	1	0	0	11
Team				0-0-0						
Totals	21-47	10-24	27-32	8-31-39	18	79	14	3	6	200
Score By Periods Oakland	1st 39	2nd 30	Total 69							
SDSU	29	50	79							



TOURNAMENT MVP Jennifer Warkenthien takes her turn cutting down the nets after the Jackrabbits claimed their first Summit League postseason title with a 79-69 victory over Oakland.

Game 34 • United Spirit Arena (2,748) TEXAS CHRISTIAN 55 SOUTH DAKOTA STATE 90

NCAA Tournament First-Round Game

LUBBOCK, Texas – Talk about an auspicious debut.

South Dakota State tied an NCAA Tournament record with 16 three-pointers, matching its own school record in the process, as the Jackrabbits rolled in their inaugural D-I tournament game with a 90-55 victory over Texas Christian on Maryc 22.

The Jackrabbits, who tied a school record with their 32nd victory of the season, upped their record to 32-2, while TCU ended its season at 20-11. SDSU used the three-ball early and often, racing out to a 28-4 lead in the first nine and a half minutes behind seven three-pointers. Redshirt freshman Jill Young came off the bench to drain her first four three-point attempts of the night.

The Jackrabbits continued to shred TCU's 1-3-1 defense, racking up 11 three-pointers in the first half en route to a 52-22 halftime advantage. SDSU's 52 first-half points were the most the Jackrabbits have scored in any half this season.

While SDSU was shooting the lights out at United Spirit Arena, TCU was firing blanks. The Horned Frogs opened the first half 1-of-15 from the field and the second half with a 1-of-14 stretch. The second-half drought allowed the Jackrabbits to open the final frame with a 15-1 run as they built their largest lead of the night – 44 points – at 67-23 on a Kristin Rotert three-point play.

Rotert and Young shared game-high honors with 17 points. Young canned five three-pointers, while Rotert nailed four from ling distance. Jennifer Warkenthien posted her 13th double-double of the season with 15 points and 10 rebounds. Maria Boever added 13 points and seven rebounds. Stacie Oistad was the fifth player in double figures for SDSU with 10 points.

The Jackrabbits were efficient offensively, finishing the game 34-of-63 overall from the field, 54 percent, including 16-of-31 from three-point range. SDSU recorded assists on 28 of its 34 baskets and committed only 10 turnovers. Seven different Jackrabbit players hit at least one three-pointer in the game as SDSU tied its school record set on two different occasions: Feb. 1, 2005 at Northern State and Feb. 14 of this season versus UMKC. The Jackrabbits also tied their school record for three-pointers in a season with 288, matching the total set by the 2001-02 squad which reached the semifinals of the NCAA Division II Elite Eight.

At the line, the Jackrabbits made 6-of-8 attempts, 75 percent.

TCU, meanwhile, ended the night 20-of-63 from the field, 31.7 percent, and 3-for-16 on three-point attempts. The Horned Frogs also converted 12-of-17 attempts at the free throw line, 70.6 percent.

The Horned Frogs' leading scorer, Helena Sverrisdottir, was held scoreless in the first half, but led TCU with 12 points and eight rebounds. Emily Carter tallied 11 points and TK LaFleur contributed 10 points.

Rebounding was nearly even, but the Jackrabbits held a 37-35 rebounding advantage.

TCU (20-11)	FG	3FG	FT	REB	\mathbf{F}	TP	A	В	\mathbf{S}	MIN
41 Rentschler*	1-6	1-2	0-0	2 -1-3	1	3	2	0	1	25
42 Garoutte*	2-5	0-0	2-2	1-4-5	2	6	0	1	0	23
04 Sverrisdottir*	4-14	0-3	4-7	4-4-8	3	12	4	0	1	38
12 LaFleur*	4-15	2-6	0-0	0-2-2	1	10	1	0	2	34
15 Carter*	5-13	0-3	1-1	1-2-3	2	11	1	1	1	34
01 Thompson	0-2	0-0	2-3	2-3-5	2	2	2	0	0	15
03 Sims	1-1	0-0	0-0	1-0-1	0	2	0	0	0	1
21 Moore	0-2	0-2	0-0	0-0-0	0	0	0	0	0	2
22 Omotola	0-0	0-0	0-0	0-0-0	0	0	0	0	0	1
44 John	3-3	0-0	3-4	0-0-0	0	9	0	0	0	10
55 Younger	0-2	0-0	0-0	1-3-4	0	0	0	2	1	7
Team				2-2-4						
Totals	20-63	3-16	12-17	14-21-35	11	55	10	4	6	200

SDSU (32-2)	FG	3FG	FT	REB	F	TP	\mathbf{A}	В	\mathbf{S}	MIN
22 Cornemann*	3-8	2-4	0-0	0-5-5	1	8	1	0	0	24
40 Boever*	6-11	0-0	1-2	3-4-8	3	13	1	1	1	22
44 Warkenthien*	7-11	1-3	0-0	2-8-10	0	15	6	0	2	26
02 Michelson*	1-5	1-4	2-2	0-1-1	1	5	6	0	0	19
14 Rotert*	5-8	4-7	3-3	0-1-1	3	17	1	1	1	22
05 Johnson	1-2	0-0	0-0	0-0-0	0	2	0	0	0	3
10 Young	6-9	5-8	0-0	1-1-2	2	17	2	0	0	19
12 Anderson	0-0	0-0	0-0	0-0-0	0	0	0	0	0	4
20 Schuttloffel	0-0	0-0	0-0	0-1-1	1	0	1	0	0	5
24 Meier	0-0	0-0	0-0	0-0-0	2	0	0	0	0	12
30 Oistad	4-7	2-3	0-0	1-4-5	4	10	7	0	0	23
31 Sunnarborg	0-0	0-0	0-1	0-0-0	0	0	0	0	1	4
42 Muckenhirn	1-2	1-2	0-0	0-3-3	0	3	3	0	1	17
Team				2-0-2						
Totals	34-63	16-31	6-8	9-28-37	17	90	28	2	6	200



JILL YOUNG sank five three-pointers en route to sharing gamehigh honors with 17 points in the Jackrabbits' 90-55 first-round victory over Texas Christian.



STACIE OISTAD came off the bench to score 10 points as SDSU cruised to an opening-round victory in the NCAA Tournament. Five different Jackrabbits scored in double figures.

Game 35 • United Spirit Arena (2,353) SOUTH DAKOTA STATE BAYLOR

NCAA Tournament Second-Round Game

58

60

LUBBOCK, Texas — Kelli Griffin banked in a runner from the right side of the lane with .5 seconds remaining, lifting fifth-ranked and second-seeded Baylor (Texas) to a 60-58 win over 15th-ranked South Dakota State in the NCAA Tournament Second Round on March 24.

The Jackrabbits ended their season with a 32-3 record, matching the best mark in school history. Baylor upped its record to 29-5.

SDSU led for nearly the entire game, jumping out to a 15-2 lead in the opening seven minutes. The Jackrabbits opened the game 6-of-9 from the field, while Baylor opened the game 0-for-10. The Lady Bears' first basket of the game came at the 10:19 mark of the first half on a putback by Melissa Jones that cut the margin to 19-8.

Baylor pulled to within four, 22-18, with 7:53 remaining on a Griffin three-pointer, but the Jackrabbits reeled off the next six points to build the lead back to 10. However, the Lady Bears closed the first half on a 10-1 run to make the score 29-28 heading into halftime.

The Lady Bears stayed in the game by getting to the foul line, scoring their first six points of the game and 14 of their first-half points at the charity stripe.

SDSU continued to hold the lead through the first six minutes of the second half until Baylor knotted the game for the first time at 36-all at the 13:52 mark. The Jackrabbits forged back into the lead, holding no more than a four-point lead at any stretch — the last at 53-49 following two Jennifer Warkenthien free throws with 4:20 remaining.

Baylor took its first lead of the night on three-pointer by Jessica Morrow to put the Lady Bears in the lead at 55-53 with 2:57 to play, but SDSU came back 23 seconds to tie the game on a Stacie Oistad layup.

Trailing 58-56 with 21 seconds remaining, the Jackrabbits tied the game for the fifth time with 7.6 seconds remaining as Jill Young scored on a layup after a backcut pass from Warkenthien.

After a timeout, Griffin drove the length of the floor for the winning basket. Griffin ended the night with a game-high 21 points on 7-for-14 shooting from the field.

Melissa Jones added 12 points and a team-high seven rebounds off the bench for Baylor, which held a 30-29 advantage on the boards.

Warkenthien led the Jackrabbits with her 14th double-double of the season, scoring 18 points and grabbing 10 rebounds in her final collegiate game. She moved into 13th on the SDSU career scoring list with 1,349 points and ended sixth on the Jackrabbit career rebounding charts with 782.

Maria Boever tallied nine points and Stacie Oistad contributed eight off the bench.

The Jackrabbits ended the night 20-of-46 from the field, 43.5 percent, but were only 3-of-15 from three-point range. At the line, the Jackrabbits made 15-of-20 attempts, 75 percent.

Baylor finished the game 20-of-49 from the floor, 40.8 percent, including 3-of-11 from behind the arc. The Bears put together one of their best efforts at the free throw line this season with a 17-of-19 showing, 89.5 percent.

SDSU's senior class of Warkenthien, Oistad, Ashlea Muckenhirn and Morgan Meier ended their collegiate careers with a 99-25 record.

BAYLOR (29-5)	FG	3FG	FT	REB	\mathbf{F}	TP	A	В	\mathbf{S}	MIN
14 Allison*	3-7	0-2	0-0	0-5-5	4	6	0	0	4	29
24 Field*	0-1	0-0	2-2	0-1-1	3	2	0	0	0	8
03 Morrow*	2-10	1-3	0-0	0-1-1	3	5	0	0	0	26
15 Player*	2-6	0-2	1-1	1-2-3	4	5	0	0	1	30
21 Griffin	7-14	2-3	5-5	0-3-3	2	21	2	0	1	38
04 Zachariason	0-1	0-1	1-2	0-0-0	0	1	0	0	0	2
05 Jones	3-5	0-0	6-7	1-6-7	1	12	2	0	3	36
55 Medlock	3-5	0-0	2-2	0-6-6	1	8	0	0	0	31
Team				1-3-4						
Totals	20-49	3-11	17-19	3-2-30	18	60	4	0	9	200

SDSU (32-3)	FG	3FG	FT	REB	\mathbf{F}	TP	A	В	S	MIN
22 Cornemann*	3-7	0-1	0-0	0-1-1	2	6	2	0	2	22
40 Boever*	2-4	0-0	5-6	1-6-7	4	9	0	0	0	25
44 Warkenthien*	7-13	0-1	4-6	0-10-10	3	18	2	0	1	27
02 Michelson	2-4	1-2	0-0	1-2-3	2	5	2	0	1	24
14 Rotert	1-7	0-5	0-0	0-2-2	1	2	3	0	2	33
10 Young	2-4	1-2	0-0	0-1-1	2	5	1	0	1	18
20 Schuttloffel	0-1	0-0	0-0	0-0-0	0	0	0	0	0	3
24 Meier	0-0	0-0	0-0	0-0-0	3	0	0	0	0	5
30 Oistad	2-3	1-2	3-4	0-2-2	2	8	2	0	0	19
31 Sunnarborg	0-0	0-0	0-0	0-0-0	0	0	0	0	0	2
42 Muckenhirn	1-3	0-2	3-4	1-1-2	1	5	2	1	1	22
Team				0-1-1						
Totals	20-46	3-15	15-20	3-26-29	20	58	14	1	8	200



JENNIFER WARKENTHIEN goes up for two of her team-high 18 points in the second-round loss to Baylor.



ASHLEA MUCKENHIRN looks to pass to an open teammate in first-half action against Baylor.

MORGAN MEIER • 5-10, Guard/Forward, Oshkosh, Wis.

Morgan contributed as the consumate role player in her career with the Jackrabbits ... played in 119 career games with nine starts ... named to the Division I Independent All-Academic Team during the 2006-07 season ... named Academic All-Summit League and honored on Commissioner's List of Academic Excellence in 2007-08 and 2008-09 seasons ... during senior campaign, came off the bench in 33 of 34 games, averaging 7.7 minutes of playing time per contest ... scored season-high five points – all at the line – in home victory against Valparaiso (Ind.) (12/21) ... played in 100th career game on Jan. 3 at IPFW ... grabbed season-high six rebounds in Summit League opener against Centenary (La.) (12/4) ... made lone three-point attempt in game against Western Illinois (1/12) ... during 2007-08 season, played in all 30 games with nine starts ... scored career-high 10 points on 4-of-5 shooting from the field in first career start, against Southern Illinois at George Washington Thanksgiving Classic (11/24) ... only basket of the game against UC Riverside came at the buzzer of the first overtime, helping lift the Jackrabbits to a double-overtime victory (11/11) ... scored seven points and added five rebounds in home Summit League victory over IPFW (1/5) ... was 2-for-2 from three-point range against IPFW ... scored six points and pulled down career-best seven rebounds in victory over Minnesota-Duluth (1/1) ... ranked fifth on team with 32 steals ... saw action in 30 of the team's 31 games during the 2006-07 season ... played career-high 21 minutes in road win at North Dakota State (2/3), contributing two points, three steals and career-best four assists ... also recorded three steals and matched season high with four points in home victory over IPFW (2/10) ... as a freshman, appeared in 25 of the team's 28 games – all off



the bench ... made lone three-point try and both free-throw attempts for five points in home game against Middle Tennessee State (12/2) ... also notched two steals against Middle Tennessee State ... matched season-high of five points and tallied four steals in 2006 finale versus Central State (Ohio) (3/3)

				M	ORG	AN M E	IER'S	CAREER	STATI	STICS	3					
		ALL FG		3-PT FG				REBOUNDS			AVERAGES	HIGH GAMI	Ξ			
SEASON	G-GS	FGM-FGA	Рст	FGM-FGA	Pct	FTM-FTA	PCT	O-D-T	PF-D	PTS	PTS-REB	PTS-REB	STL	BLK	ASST	
2005-06	25-0	7-19	.368	3-7	.429	4-6	.667	7-8-15	15-0	21	0.8-0.6	5-2	17	0	11	
2006-07	30-0	8-29	.276	3-15	.200	5-8	.625	10-26-36	24-0	24	0.8-1.2	4-7	20	4	18	
2007-08	30-9	20-55	.364	8-23	.348	11-18	.611	15-45-60	48-1	59	2.0-2.0	10-7	32	6	43	
2008-09	34-0	5-14	.357	1-6	.167	8-15	.533	13-27-40	32-0	19	0.6-1.3	5-6	19	2	20	
TOTALS	119-9	40-117	.342	15-51	.294	28-47	.596	45-106-151	119-1	123	1.0-1.3	10-7	88	12	92	

ASHLEA MUCKENHIRN • 5-8, Guard, Osceola, Wis.

Ashlea started parts of all four seasons for the Jackrabbits ... did not miss a game, playing in all 124 of the team's games since the start of her freshman season ... honored as a member of the Divsion I Independent All-Academic Team during the 2006-07 season ... member of the ESPN The Magazine Academic All-District VII First Team as a senior with perfect 4.0 grade-point average ... also named Academic All-Summit League and honored on Commissioner's List of Academic Excellence in both the 2007-08 and 2008-09 seasons ... started the first 21 games of the 2008-09 season at guard, but was a key reserve in the Jackrabbits' postseason run ... ranked second on squad with 67 assists and third in steals with 35 ... also ranks second on team in three-point percentage at .379 (22-of-58) ... was 3-for-4 on three-point tries en route to nine points in home victory against UC Davis (12/17) ... set career high with six assists and matched career best with eight rebounds in regular season finale against Oral Roberts (Okla.) (3/2) ... started the final 19 games and 21 overall during 2007-08 season ... ranked second on team with 55 total assists and third with 34 steals ... scored season-high 12 points, making all six free-throw attempts and both three-point tries, in victory over IPFW (1/5) ... made two threepointers in a game six different times ... as a sophomore, started all 31 games at the off-guard position ... ranked third on team for three-point percentage (.380) and tied for third on squad with 37 steals ... matched career high with 18 points in home win over Colorado (12/13), going 4-of-4 from behind the three-point arc .. also posted double figures with 13 points at Alabama (12/28) and 11 at North Dakota State (2/3) ... had streak of 10 consecutive games with a three-pointer heading into WNIT action ... dished out career-high six



assists and made trio of trifectas en route to nine points in game at UC Davis (1/5) ... as a freshman, played in all 28 games, averaging 21.6 minutes per game ... ranked fourth on team with 32 three-pointers and 34 steals ... made at least one three-pointer in 11 straight games, starting with game at Idaho State (1/2) ... opened collegiate career by reaching double figures in points in first four games ... opened season with 13 points on 4-of-5 shooting from three-point range at Nebraska (11/19) ... scored season-best 18 points to go along with six rebounds and three assists at Colorado State (11/25) ... closed out Coors Rocky Mountain Invitational with 14 points and five rebounds versus UC Irvine (11/27)

A SHLEA	Muckenhirn's	CAREER	STATISTICS
----------------	--------------	--------	------------

		ALL FG		3-PT FG				KEBOUNDS			AVERAGES	HIGH GAME	C		
SEASON	G-GS	FGM-FGA	PCT	FGM-FGA	Pct	FTM-FTA	PCT	O-D-T	PF-D	Pts	PTS-REB	PTS-REB	STL	BLK	ASST
2005-06	28-11	57-165	.345	32-88	.364	20-24	.833	32-77-109	41-0	166	5.9-3.9	18-7	34	5	26
2006-07	31-31	69-171	.404	35-92	.380	29-41	.707	29-78-107	42-0	202	6.5-3.5	18-9	37	7	55
2007-08	30-21	44-145	.303	24-80	.300	37-52	.712	42-33-75	33-0	149	5.0-2.5	12-6	34	3	55
2008-09	35-21	42-93	.452	22-58	.379	40-53	.755	22-62-84	55-0	146	4.2-2.4	9-8	35	10	67
TOTALS	124-84	212-574	.369	113-318	.355	126-170	.741	125-250-375	225-0	663	5.4-3.0	18-9	140	25	203

STACIE OISTAD • 6-0, Forward, Sartell, Minn.

Stacie was a valuable reserve and spot starter for the Jackrabbits during their memorable 2008-09 season ... honored on Academic All-Summit League and Commissioner's List of Academic Excellence in both the 2007-08 and 2008-09 seasons ... also honored academically as a member of the Division I Independent All-Academic Team in 2006-07 ... played in 100th career game in NCAA Tournament opener against Texas Christian despite battling injuries her first three seasons ... ranked third on team with 38 three-pointers and in rebounding with an average of 3.7 boards per game ... also ranked fourth in steals with 32 ... scored in double figures 12 times, including 14 points in starts against Oregon (11/23) and Western Illinois (1/12) ... played in all 33 games, making 10 starts ... came off the bench to record double digits in final three regular season games, scoring 10 at North Dakota State (2/21), season-high 15 at Centenary (La.) (2/28) and 10 at Oral Roberts (Okla.) (3/2) ... shot 3-of-6 from long range en route to 13 points in Summit League championship game (3/10) ... was 13-of-15 at the free throw line in Summit League Championships ... tallied 10 points, sinking 2-of-3 long-range attempts, in NCAA Tournament debut against TCU ... opened 2007-08 season by setting career-high scoring nights in back-to-back games ... started the year with 16-point, four-assist night against Arkansas State (11/9) ... tallied career bests with 22 points and nine rebounds in double-overtime victory against UC Riverside (11/11) ... made 4-of-9 three-point attempts against UCR before being injured ... after



missing nine games, returned to lineup and contributed 12 points in 14 minutes of action against Northern Iowa (12/29) ... scored in double figures three times in Summit League play, including 18 points on 3-of-4 shooting from three-point range in win at UMKC (2/16) ... played off the bench in the team's first 17 games as a sophomore, scoring in 16 ... was leading team in field goal percentage before missing remainder of season, shooting an even 50 percent (32-of-64) ... tallied double figures three times ... played in all 28 games as a freshman, averaging 15.8 minutes of action ... ranked fifth on team with 17 three-pointers made ... keyed late first-half run with trio of three-pointers en route to season-best 13 points at North Dakota State (2/18) ... first reached double figures with 10-point night against Kennesaw State (Ga.) (1/10), a game in which she also tallied season-best five assists

STACIE OISTAD'S CAREER STATISTICS

		ALL FG		3-PT FG				REBOUNDS			AVERAGES	HIGH GAMI	3		
SEASON	G-GS	FGM-FGA	PCT 1	FGM-FGA	PCT	FTM-FTA	PCT	O-D-T	PF-D	PTS	PTS-REB	PTS-REB	STL	BLK	ASST
2005-06	28-0	39-128	.305	17-71	.239	25-42	.595	29-33-62	44-0	120	4.3-2.2	13-6	24	5	24
2006-07	17-0	32-64	.500	15-38	.395	13-20	.650	10-21-31	27-0	92	5.4-1.8	13-6	14	1	23
2007-08	21-0	58-123	.472	24-54	.444	26-41	.634	25-46-71	31-1	166	7.9-3.4	22-9	19	6	39
2008-09	35-10	94-208	.452	38-101	.376	49-80	.613	42-87-129	75-0	275	7.9-3.7	15-9	32	13	51
TOTALS	101-10	223-523	.426	94-264	.356	113-183	.617	106-187-293	177-1	653	6.4-2.9	22-9	89	25	137

JENNIFER WARKENTHIEN • 6-0, Forward, Willow Lake, S.D.

Jennifer put together one of the best all-around seasons by a Jackrabbit player in program history during her senior season ... was honored as the Summit League Player of the Year and earned honorable mention All-America honors from The Associated Press ... led the Jackrabbits in nearly every statistical category during the 2008-09 season, including averages of 15.2 points and 8.7 rebounds per game ... posted 14 double-doubles for points and rebounds ... became one of only twp players in school history to tally 500 points and 300 rebounds in the same season ... led the led the team with 84 assists, 52 steals, 41 blocked shots, 51.8 percent field goal shooting and 82.2 percent shooting from the free throw line ... for her career, she finished 13th in scoring with 1,349 points, sixth in rebounds with 782 and sixth in blocked shots with 105 ... ended her Jackrabbit career with the highest free throw percentage in school history at 81.1 percent ... was a perfect 20-for-20 from the free throw line in the Summit League tournament, including 10-of-10 in championship game ... named Summit League Athlete of the month for January after scoring in double figures in all eight games and averaging 21.0 points and 8.3 rebounds per game ... won three consecutive Summit League Player of the Week honors (1/20, 1/27, 2/3) ... matched career high with 29 points and added 13 rebounds in regular season victory against Oakland (1/31) ... tallied 28 points on 9-of-11 shooting from the field at Southern Utah (1/17) ... scored in double figures in 25 of 33 games, including seven games with 20 or more points ... first double-double-dou-



ble of season was 11-point, 13-rebound, seven-assist effort in home victory against Utah (11/20) ... began streak of four consecutive double-doubles with 21-point, 18-rebound performance against Montana in finale of Caribbean Challenge MTE in Cancun, Mexico (11/28) ... hit go-ahead three-pointer with 37 seconds remaining as Jackrabbits defeated Illinois, 62-60, in Cancun (11/27) ... became 26th player in program history to reach the 1,000-point mark, accomplishing the feat with 18 points at IPFW (1/3) ...also excelled in the classroom, earning ESPN The Magazine Academic All-America second-team recognition ... honored as Summit League Women's Scholar Athlete of the Year during 2008-09 academic year ... honored on Academic All-Summit League Team and Commissioner's List of Academic Excellence two times

		ALL FG 3-PT FG					REBOUNDS				AVERAGES HIGH GAME				
SEASON	G-GS	FGM-FGA	PCT.	FGM-FGA	Pct	FTM-FTA	PCT	O-D-T	PF-D	PTS	PTS-REB	PTS-REB	STL	BLK	ASST
2005-06	28-17	75-177	.424	15-55	.273	33-42	.786	43-97-140	55-1	198	7.1-5.0	13-12	21	15	37
2006-07	31-31	105-250	.420	23-75	.307	68-84	.810	35-151-186	95-2	301	9.7-6.0	20-12	33	34	63
2007-08	23-19	109-235	.364	13-48	.271	88-109	.807	32-119-151	78-2	319	13.9-6.6	29-10	33	15	53
2007-08	35-35	187-361	.518	28-78	.359	129-157	.822	63-242-305	85-0	531	15.2-8.7	29-18	52	41	84
TOTALS	117-102	476-1,023	.465	79-256	.309	318-392	.811	173-609-782	313-5	1,316	11.5-6.7	29-18	139	105	237

SUMMIT LEAGUE TEAM STATISTICS

	2008.	09	SUM	MIT L	FΔC	GUE STAN	DING	is			REBOUND	МД	RGI	u
Tea		Conf	Pct.	PF	PA		et.	PF	PA	No.	Теам	RF	RA	Mar
	th Dakota State	17-1	.944	76.5	51.7		914	73.1	54.6	1.		40.6	35.3	+5.3
	land	16-2	.889	69.1	58.1		788	69.2	59.9	2.			33.5	+4.0
	th Dakota State	12-6	.667	61.4	58.6		552	60.2	59.4		IUPUI	38.5	35.4	+3.0
IUP		10-8	.556	59.9	59.0		516	60.0	60.0	4.	Southern Utah	40.7	38.3	+2.4
IPF		8-10	.330	61.7	66.1		300	60.2	67.6	5.	Oral Roberts	39.4	38.0	+1.4
									65.6		North Dakota State	35.3	35.5	-0.1
UM		7-11	.389	61.7	66.5		400	61.6		7.		33.9	35.8	-1.9
	stern Illinois	7-11	.389	53.9	59.2		300	53.2	60.8		UMKC	37.1	39.4	-2.3
	l Roberts	6-12	.333	63.7	65.9		433	65.8	64.5		Centenary	36.4	41.1	-4.7
	thern Utah	5-13	.278	59.3	65.9		310	60.6	65.4		IPFW	30.8	39.1	-8.3
Cen	tenary	2-16	.111	53.4	69.8		138	56.2	71.4	10.				-0.5
	SCORING					IELD GOA				N.T	ASSI			
	ТЕАМ	G	PTS.	Avg.		ТЕАМ	FGM	FGA	Рст.		ТЕАМ	G	No.	Avg.
1.			2,558	73.1	1.			1,964	.431		Oakland	33	575	17.4
2.	Oakland	33	2,283	69.2	2.	Oakland	841	1,999	.421	2.		35	531	15.2
3.		30	1,975	65.8	3.	Oral Roberts	741	1,783	.416		IUPUI	31	436	14.1
	UMKC	30	1,847	61.6	4.			1,473	.415		Southern Utah	29	397	13.7
5.		29	1,758	60.6	5.	Southern Utah	659	1,637	.403	5.		30	395	13.2
6.		29	1,746	60.2		IUPUI	694	1,785	.389		UMKC	30	366	12.2
	IPFW	30	1,805	60.2		IPFW	631	1,688	.374		Centenary	29	350	12.1
	IUPUI	31	1,860	60.0		Western Illinois	566	1,536	.368		Western Illinois	30	358	11.9
9.	- 2	29	1,630	56.2		UMKC	637	1,762	.362		North Dakota State	29	339	11.7
10.	Western Illinois	30	1,595	53.2	10.	Centenary	544	1,543	.353	10.	IPFW	30	325	10.8
	SCORING	DEF	ENS	E	1	FIELD GOA	L DE	EFEN	SE		STE	ALS		
No.	ТЕАМ	G	PTS.	Avg.	No.	Теам	FGM	FGA	Pct.	No.	TEAM	\mathbf{G}	No.	Avg.
1.	South Dakota State	35	1,911	54.6	1.	North Dakota State	e 597	1,644	.363	1.	Oakland	33	332	10.1
2.	North Dakota State	29	1,724	59.4	2.	Southern Utah	680	1,820	.374	2.	UMKC	30	280	9.3
3.	Oakland	33	1,978	59.9	3.	South Dakota Sta	te 711	1,874	.379	3.	IUPUI	31	283	9.1
4.	IUPUI	31	1,861	60.0	4.	Oakland	719	1,885	.381	4.	South Dakota State	35	313	8.9
5.	Western Illinois	30	1,824	60.8	5.	Oral Roberts	678	1,743	.389	5.	Oral Roberts	30	255	8.5
6.	Oral Roberts	30	1,934	64.5	6.	IUPUI	642	1,646	.390	6.	North Dakota State	29	206	7.1
7.	Southern Utah	29	1,898	65.4	7.	Western Illinois	644	1,627	.396		Centenary	29	206	7.1
8.	UMKC	30	1,969	65.6	8.	UMKC	700	1,708	.410	8.	Western Illinois	30	205	6.8
9.	IPFW	30	2,028	67.6	9.	Centenary	739	1,774	.417	9.	IPFW	30	188	6.3
10.	Centenary	29	2,072	71.4	10.	IPFW	707	1,592	.444	10.	Southern Utah	29	175	6.0
	SCORING	МΔ	RGIN	J		3-POINT	SHO	OTIN	G		BLOCKED	SH	OTS	
No.	ТЕАМ	OFF	DEF	Mar	No.	ТЕАМ	FGM	FGA	Pct.	No.	ТЕАМ	G	No.	Avg.
	South Dakota State	_	54.6	+18.5		Oakland	113	303	.373		Oakland	33	154	4.7
2.	Oakland	69.2	59.9	+9.2	2.	South Dakota Sta		811	.359		IUPUI	31	133	4.3
3.		65.8	64.5	+1.4	3.		185	536	.345		North Dakota State	29	118	4.1
	North Dakota State	60.2	59.4	+0.8		Western Illinois	154	457	.337		Southern Utah	29	112	3.9
	IUPUI	60.0	60.0	0.0	5.		183	551	.332		South Dakota State		129	3.7
	UMKC	61.6	65.6	-4.1		IPFW	225	678	.332		Oral Roberts	30	102	3.4
	Southern Utah	60.6	65.4	-4.8		North Dakota State		398	.324		UMKC	30	91	3.0
	IPFW	60.2	67.6	-7.4	8.		130	404	.322		Centenary	29	85	2.9
	Western Illinois	53.2	60.8	-7.6		IUPUI	116	380	.305		Western Illinois	30	83	2.8
	Centenary	56.2	71.4	-15.2		Centenary	139	494	.281		IPFW	30	81	2.7
	-					-					TUDNOVE	3 B.4.4	, DCI	N.
	REE THROV Team	v sr FTM	FTA	PCT.	No.	3-POINT TEAM	FGM	FGA	= Рст.	No.	TURNOVER TEAM	ч IVIA ГОБ	TOA	Mar
	North Dakota State	393	529	.743		South Dakota State		358	.296		South Dakota State		19.9	+4.1
2.		488	663	.736	2.		170	562	.302		Oakland	15.1	18.9	+3.8
	South Dakota State		782	.735	3.			505	.321		IPFW	14.0	15.8	+1.8
	Western Illinois	309	424	.729		IUPUI	159	481	.331		IUPUI	17.0	17.9	+0.9
	UMKC	388	533	.728		Southern Utah	186	559	.333		UMKC	18.5	18.9	+0.4
	IPFW	318	439	.724		UMKC	158	474	.333		Oral Roberts	17.5	17.3	-0.3
	Centenary	403	584	.690		Oakland	209	618	.338		Western Illinois	18.4	16.0	-2.4
	Southern Utah	310	461	.672	8.		199	586	.340		North Dakota State	17.3	14.9	-2.4
	IUPUI	356	551	.646		Centenary	161	469	.343		Southern Utah	19.8	14.6	-5.1
	Oral Roberts	310	517	.600		IPFW	135	370	.365		Centenary	23.0	17.1	-5.9
											-			

							INDIVIDUAL LEADERS		
SCORING F			FREE THROW S	HO	OTIF	NG	BLOCKED SHOTS		
No. Player-Team G	PTS	Avg.	No. Player-Team	FTM	FTA	Pct.	No. Player-Team G Asst Av	G.	
1. Chazny Morris-UMKC 30	525	17.5	 Amanda Walker-WIU 	66	72	.917	, ,	2.7	
2. Janae Voelker-ORU 30			2. Jessica Pike-OU	88	98	.898		2.6	
3. Jessica Pike-OU 31			3. Karolina Zaloga-CC	59	67	.881	3	.9	
4. Jennifer Warkenthien-SDSU 35		15.2	4. Jill Zaruba-NDSU	60	70	.857		.4	
5. Jernisha Cann-IUPUI 29			5. Melissa Jeltema-OU	92	109	.844		.2	
6. Melissa Jeltema-OU 32			6. Jennifer Warkenthien-SDS		157	.822	-	1.2	
7. Julia Whitted-IUPUI 31			7. Anne Farrell-CC	67 117	82 145	.817 .807	E	.1	
8. Chelsey Jackson-IPFW 30 9. Inger Hodgson-NDSU 29			8. Chazny Morris-UMKC 9. Kristin Rotert-SDSU	85	143 107	.794		.0	
 Inger Hodgson-NDSU Anne Westwood-Higbee/SUU 29 			10. Inger Hodgson-NDSU	59	75	.787		.0	
11. Georgia Jones-ORU 30			10. Higel Hougson-HDDO	37	15	.707	Jamie Sagers-500 25 25 1	.0	
12. Mariana Camargo-ORU 30			3-POINT SHO	OT	ING		ASSIST-TURNOVER RATIO	0	
13. Amanda Walker-WIU 30			No. PLAYER-TEAM	FGM		Pct.	No. Player-Team Asst T/O RA	ΑT	
14. April Kidd-OU 33	343	10.4	 Jessica Pike-OU 	54	114	.474	ε	.7	
15. Jordan Zuppe-IPFW 30	308	10.3	2. Jill Young-SDSU	82	178	.461	•	.5	
16. Jill Young-SDSU 34	346	10.2	3. Inger Hodgson-NDSU	58	142	.408	•	.3	
17. Kristin Rotert-SDSU 35	355	10.1	4. Chazny Morris-UMKC	70	172	.407		.2	
18. Katie Birkel-NDSU 29		10.0	5. Amanda Walker-WIU	53	133	.398		.1	
19. Maria Boever-SDSU 30			6. Cristal Turner-ORU	34	88	.386	e	.1	
20. Brittany Carnago-OU 33			7. Stacie Oistad-SDSU	38	101	.376		.1	
21. Jordon O'Brien-WIU 30			8. Cassie Platt-SUU	39 41	104 110	.375 .373		0.	
22. Nicole James-IUPUI 31			9. Anne Boese-IPFW	68	185	.368		0.1	
23. Challis Pascucci-SUU 29			10. Georgia Jones-ORU	00	103	.308	10. Karolina Zaloga-CC 102 122 0	7.8	
24. Jerri Penley-NDSU 29			3-POINTERS	MA	DE		INDIVIDUAL GAME HIGHS	S	
25. Anne Farrell-CC 29	252	8.7	No. PLAYER-TEAM	G	3-PTR	Avg.	POINTS: 29, by Jennifer Warkenthien, SDSU, v		
REBOUNDING	•		1. Jill Young-SDSU	34	82	2.4	Oakland, 1-31-09		
		Avg.	Chazny Morris-UMKC	30	70	2.3	FIELD GOALS MADE: 11, by five different player	ers	
1. Jernisha Cann-IUPUI 29			3. Georgia Jones-ORU	30	68	2.3	(last: by Chelsey Jackson, IPFW, at Western		
2. Janae Voelker-ORU 30			4. Jordan Zuppe-IPFW	30	66	2.2	Illinois, 2-21-09)		
3. Jennifer Warkenthien-SDSU 35			5. Inger Hodgson-NDSU	29	58	2.0	FIELD GOALS ATTEMPTS: 26, by Chazny Morris	s,	
4. Melissa Jeltema-OU 32	270	8.4	6. Amanda Walker-WIU	30	53	1.8	UMKC, vs. Central Missouri, 12-31-08		
5. Julia Whitted-IUPUI 31	261	8.4	7. Jessica Pike-OU	31	54	1.7	FIELD GOAL PERCENTAGE: 1.000 (8-of-8), by		
6. Anne Westwood-Higbee/SUU 29	222		8. Kristin Rotert-SDSU	35 27	60 41	1.7 1.5	Jerri Penley, NDSU, vs. UMKC, 2-16-09		
7. Challis Pascucci-SUU 29			 Anne Boese-IPFW Courtney Reed-IPFW 	30	41	1.5	3-Pointers Made: 7, by Jill Young, SDSU, at		
8. Anne Farrell-CC 29			10. Courtney Reed-II I W	30	73	1.5	Oral Roberts, 3-2-09 3-POINT ATTEMPTS: 17, by Jordan Zuppe, IPFV	X/	
9. Jerri Penley-NDSU 29			ASSIST	ASSISTS			vs. Toledo (Ohio), 11-29-09	٠,	
10. Chazny Morris-UMKC 30			No. Player-Team	G	Asst	Avg.	3-Point Percentage: 1.000 (6-of-6), by Georg	ria -	
11. April Kidd-OU 33			 Kaila Goff-SUU 	28	108	3.9	Jones, Oral Roberts, vs. Centenary, 1-3-09	,	
12. Kalei Nance-UMKC 30			BryKeesha Tate-IUPUI	31	115	3.7	FREE THROWS MADE: 13, by LeAndrea Thoma	ıs,	
13. Maria Boever-SDSU14. Monah Pegorari-ORU303030			3. Georgia Jones-ORU	30	111	3.7	UMKC, at Air Force, 12-22-08		
15. Jordan Pyle-ORU 27			4. Karolina Zaloga-CC	29	102	3.5	FREE THROW ATTEMPTS: 18, by LeAndrea		
13. Jordan i yie-Oko 27	157	5.1	5. April Kidd-OU	33	111	3.4	Thomas, UMKC, at Air Force, 12-22-08		
FIELD GOAL SHOO	TIT	٧G	6. Jernisha Cann-IUPUI	29	93	3.2	FREE THROW PERCENTAGE: 1.000 (12-of-12), b	by	
No. Player-Team FGM			7. Katie Birkel-NDSU	29	91	3.1	Jessica Pike, OU, at UMKC, 12-8-08		
1. Jerri Penley-NDSU 99			8. Amanda Walker-WIU	30	91	3.0	Note: Four other players were 10-of-10 at line		
2. Anne Westwood-Higbee/SUU134	257		9. Nicole James-IUPUI	31	93	3.0	REBOUNDS: 18, by Jennifer Warkenthien, SDS	U,	
3. Jennifer Warkenthien-SDSU 187	361		Mariana Camargo-ORU	30	90	3.0	vs. Montana, 11-28-08, and by Janae Voelker,		
4. Maria Boever, SDSU 116			STEAL!	5			ORU, at UMKC, 2-21-09		
5. Mariana Camargo-ORU 124	249	.498	No. PLAYER-TEAM	G	STL	Avg.	Assists: 16, by Georgia Jones, ORU, vs. Hous	-	
6. Julia Whitted-IUPUI 187	382	.490	 Jernisha Cann-IUPUI 	29	104	3.6	ton Baptist (Texas), 11-29-08		
7. Brittany Carnago-OU 134	276		2. April Kidd-OU	33	107	3.2	STEALS: 7, by four different players (last: by April Kidd, OU, vs. North Dakota State, 3-9-09))	
8. April Kidd-OU 129	274		3. Inger Hodgson-NDSU	29	54	1.9	BLOCKED SHOTS: 11, by Brittany Carnago, Oa		
9. Melissa Jeltema-OU 177	382		4. Nicole James-IUPUI	31	57	1.8	land, at Centenary, 1-12-09	ux-	
10. Jessica Pike-OU 170	377	.451	5. Janae Voelker-ORU	30	50	1.7	TURNOVERS: 10, by Chazny Morris, UMKC, v.	S.	
			6. Chazny Morris-UMKC	30	47	1.6	Tulsa (Okla.), 12-3-09		
THE			Amanda Walker-WIU	30	47	1.6	1.6		
			8. Katie Birkel-NDSU	29	45	1.6			
\mathbb{A}^{1}	1		9. Georgia Jones-ORU	30	46	1.5			
LEAGUE			10. Jennifer Warkenthien-SDS	U 35	52	1.5			

SUMMIT LEAGUE AWARDS

Led by Player of the Year Jennifer Warkenthien, the league-champion South Dakota State University women's basketball team was well represented in Summit League postseason honors.

Other Jackrabbits honored on the all-league team were second-team selection Ketty Cornemann and honorable mention picks Maria Boever and Kristin Rotert.

In addition, Aaron Johnston was named Summit League Coach of the Year for the second consecutive season and Jill Young was honored as Summit League Sixth Woman of the Year and earned a spot on the league's All-Newcomer Team.

A senior from Willow Lake, Warkenthien led the league in scoring during league games with an average of 17.2 points per game, was second in field goal shooting at 53.7 percent and ranked fourth in rebounds with 8.9 per contest. She posted the top two scoring games in the league during the 2008-09 season, tallying 29 points against Oakland (Mich.) on Jan. 31 and 28 at Southern Utah on Jan. 17.

Warkenthien is only the second Jackrabbit women's basketball player to earn a conference player of the year award, joining Laurie (Bruns) Kruse, who was named North Central Conference Player of the Year during the 1990-91 season.

Joining Warkentien as a first-team all-Summit selection were IUPUI teammates Jernisha Cann and Julia Whitted. Cann also claimed Defensive Player of the Year accolades for the third consecutive season after leading the league in rebounds (10.4) and steals (3.4) per game. For the year, the senior finished fourth in the nation in steals per game. Cann also averaged 10.9 points and 3.8 assists in league games.

Whitted, meanwhile, finished second in the league in blocks (2.3 bpg) and third in rebounding (9.3 rpg).

UMKC's Chazny Morris collected first-team honors after finishing second in scoring (16.6 ppg), while Jessica Pike of Oakland was third (16.0 ppg). Pike was also tops in the league in three-point field goal percentage (.500).

Oral Roberts' Janae Voelker claimed a spot on the first team averaging 15.9 points and 8.9 rebounds per game.

Among second-team all-league selections, Cornemann, a junior forward from Yankton, posted averages of 9.9 points and 3.4 rebounds per league game. She scored in double figures in 10 games, including a career-high 23 points in a Jan. 19 game at

A junior forward from Worthington, Minn., Boever shot 53.1 percent from the field in 14 league games, while averaging 9.4 points and 5.4 rebounds. She also ranked among the league leaders in blocked shots.

Rotert, a sophomore guard from Salem, started 16 of 18 league games and ranked among the league leaders with an average of 1.67 three-pointers made per game. She averaged 9.9 points and 2.7 rebounds per game.

Young became the second Jackrabbit in as many years to be named Sixth Woman of the Year, and also earned a spot on the All-Newcomer Team, repeating what Rotert accomplished during the 2007-08 season. A redshirt freshman from Mitchell, Young ranked second on the team with an average of 10.3 points per league game, led the league with 44 three-

2008-09 ALL-SUMMIT LEAGUE FIRST TEAM

Jernisha Cann	F	Sr.	IUPUI
Chazny Morris	G	Jr.	UMKC
Jessica Pike	G	Sr.	Oakland
Janae Voelker	G/F	Jr.	Oral Roberts
Jennifer Warkenthien	F	Sr.	South Dakota State
Julia Whitted	С	Jr.	IUPUI

2008-09 ALL-SUMMIT LEAGUE SECOND TEAM

Ketty Cornemann	F	Jr.	South Dakota State
Inger Hodgson	G	Jr.	North Dakota State
Chelsey Jackson	G	So.	IPFW
Melissa Jeltema	G	Jr.	Oakland
Anne Westwood-Higbee	F/C	Sr.	Southern Utah

2008-09 ALL-SUMMIT LEAGUE HONORABLE MENTION

Maria Boever	F	Jr.	South Dakota State
Mariana Camargo	G	Sr.	Oral Roberts
Brittany Carnago	F/C	So.	Oakland
Kristin Rotert	G/F	So.	South Dakota State
Amanda Walker	G	Sr.	Western Illinois

2008-09 SUMMIT LEAGUE ALL-NEWCOMER TEAM

Katie Birkel	G	Fr.	North Dakota State
Sharise Calhoun	G	Fr.	Oakland
Eva Ivanova	F/C	Jr.	IPFW
Georgia Jones	G	Fr.	Oral Roberts
Jill Young	G	R-Fr.	South Dakota State

PLAYER OF THE YEAR: Jennifer Warkenthien, South Dakota State NEWCOMER OF THE YEAR: Georgia Jones, Oral Roberts SIXTH WOMAN OF THE YEAR: Jill Young, South Dakota State DEFENSIVE PLAYER OF THE YEAR: Jernisha Cann, IUPUI COACH OF THE YEAR: Aaron Johnston, South Dakota State

pointers and ranked second in three-point percentage of 45.8 percent.

In his ninth full season as head coach, Johnston led SDSU to its second consecutive regular season title, posting a 17-1 record in league play. The Jackrabbits have gone 33-3 against Summit League opposition in its two years in the league and also attained the highest-ever national ranking by a league team — 14th in the *USA Today*/ESPN coaches' poll and 17th in the Associated Press rankings — in the week leading up to the league championship.





NORMA BOETEL 8 years, 80-18

3 AIAW state titles (1970, '73, '75) 1966-67: Won 6, Lost 0 Head Coach: Norma Boetel

SDSU	J	Opp
65	Sioux Falls	29
35	South Dakota	26
18	Buena Vista (Iowa)	14
52	Augustana	45
51	Dakota State	39
44	Dakota State	34

1967-68: Won 7, Lost 0 **Head Coach: Norma Boetel**

49	Sioux Faiis	23
71	Sioux Falls	16
19	Huron	6
62	Northern State	16
66	Dakota State	23
49	Yankton	8
28	Westmar	27

Head Coach: Norma Boetel SDSU Орр Dakota State

1968-69: Won 8, Lost 0

87	Sioux Falls	20
56	Dakota State	(
69	Southwest State	10
58	Northern State	2
40	Huron	20
94	Southwest State	18
41	Northern State	20

1969-70: Won 14, Lost 1 ATAW STATE CHAMPION

AIAW STATE CHAMPION				
He	Head Coach: Norma Boetel			
SDSU	J	Орр		
53	Southwest State	17		
55	Sioux Falls	21		
34	Wayne State	39		
60	Augustana	22		
46	Wayne State	37		
69	USD-Springfield	20		
60	Mount Marty	32		
73	USD-Springfield	22		
54	Southwest State	10		
43	Northern State	34		
45	Northern State	17		
85	Augustana	14		
38	USD-Springfield	16		
34	Sioux Falls	19		
36	Northern State	15		



RUTH MARSKE

2 years, 32-4 2 AIAW state titles (1971, '72) $1\,AIAW\,\,regional\,\,title\,\,(1972)$

1970-71: Won 15, Lost 2 AIAW STATE CHAMPION Head Coach: Ruth Marske

<u>spst</u>)	Opp
41	Nettelton	30
33	Southwest St. (Minn.)	16
48	Augustana	29
42	Minnesota-Morris	31
45	Northern State	31
43	Dakota State	25
45	Northern State	48
49	Augustana	31
48	USD-Springfield	27
41	Mankato State	42
48	Sioux Falls	36
51	Dakota State	43
55	Briar Cliff (Iowa)	40
48	Dakota State	32
51	Yankton	15
35	South Dakota	23
42	USD-Springfield	34

1971-72: Won 17, Lost 2 AIAW STATE CHAMPION AIAW REGIONAL CHAMPION

Head Coach: Ruth Marske SDSU Орр 74 Augustana 34 Dakota State 38 Mankato State 51 36 61 Mankato State 39 Northern State 51 Minnesota-Morris 47 46 USD-Springfield 30 58 South Dakota 41

67	Northern State	31
51	Minnesota-Morris	33
	SDAIAW Tournamen	t
76	Yankton	19
59	Dakota State	40
55	South Dakota	49
٩L	AW Region VI Tourna	ment
57	Northwest Missouri	43

42

45

Dakota State

Luther (Iowa)

48

52	Central Missouri St.	51
AIA	W National Tourname	nt
17	Immaculata (Pa.)	60
34	Southern Connecticut	72

1972-73: Won 12, Lost 6 AIAW STATE CHAMPION **Head Coach: Norma Boetel** SDSU

Орр

50	Westmar (Iowa)	75
42	Buena Vista (Iowa)	53
50	Wayne State	40
24	Northern State	30
52	Mankato State	42
56	Mankato State	36
41	Southwest St. (Minn.)	43
57	Dakota State	18
54	Northern State	33
48	USD-Springfield	32
32	Wayne State (Neb.)	58
51	South Dakota	45
S	SDAIAW Tournament	
53	Augustana	29
70	Sioux Falls	49
53	South Dakota	34
AIAW Region VI Tournament		
43	Kansas State	34
50	Valley City St. (N.D.)	46
51	Westmar (Iowa)	59



JENNY JOHNSON

1 years, 13-4 1 AIAW state title (1974)

1973-74: Won 13, Lost 4 AIAW STATE CHAMPION Head Coach: Jenny Johnson **SDSU**

Northern State

Орр

.,	1 torthern butte	50
57	Westmar (Iowa)	59
54	Mankato State	39
46	Northern State	21
53	USD-Springfield	26
58	South Dakota	46
45	Wayne State (Neb.)	41
63	Dakota State	47
57	Westmar (Iowa)	59
76	Mankato State	34
63	Augustana	29
S	SDAIAW Tournament	
64	USD-Springfield	36
70	South Dakota	43
59	Mount Marty	43
AIA	W Region VI Tournam	ent
43	Southwest St. (Minn.)	72
93	Mount Marty	42
52	Wayne State (Neb.)	57

1974-75: Won 17, Lost 6 AIAW STATE CHAMPION **Head Coach: Norma Boetel**

Орр

69	Northern State	55
52	Dakota State	29
41	Westmar (Iowa)	68
61	Yankton	22
56	Westmar (Iowa)	62
66	Buena Vista (Iowa)	52
45	Minnesota-Morris	37
48	Mankato State	43
36	Wisconsin-LaCrosse	55
57	Northern State	26
54	Wayne State (Neb.)	60
74	South Dakota	43
52	USD-Springfield	28
69	Mount Marty	36
54	Mankato State	22
S	DAIAW Tournament	
61	Dakota State	44
52	Mount Marty	33
61	Northern State	44
	XXX	
46	Minnesota	42
52	Lakehead (Ontario)	43
AIAV	V Region VI Tournam	ent
40	Kansas State	70
42	Mankato State	47

1975-76: Won 16, Lost 5 Head Coach: Norma Boetel Орр

Concordia (Moorhead)

28

47

USD-Springfield

Kansas

66

51

54	Westmar (Iowa)	62
54	Wayne State (Neb.)	79
54	Augustana	38
75	Dakota State	34
52	Northwestern (Iowa)	52
71	Northern State	52
19	Minnesota	38
50	Northern State	30
58	Mankato State	4
60	South Dakota	3′
60	St. Cloud State	5
59	Southwest State	6
59	South Dakota	32
71	Mount Marty	5
55	Wayne State (Neb.)	5
54	Minnesota-Morris	50
IA	W Region VI Tournan	ıen
41	Kansas State	7:
18	North Dakota	5.



Moorhead St. (Minn.) 43

2 years, 28-20 1 AIAW state title (1977)

1976-77: Won 16, Lost 9 AIAW STATE CHAMPION

H	ead Coach: Cindy Dav	is
SDS	U C	рp
77	North Dakota State	61
47	at Concordia (Moorhe	ad)
54		
77	NCE-Omaha	68
55	Wayne State (Neb.)	59
65	Southwest St. (Minn.)	64
46	at Nebraska-Omaha	63
63	Northern State	58
58	at Mankato State	50
66	Mount Marty	56
44	at St. Cloud State	53
48	Nebraska-Omaha	67
74	at Northern State	77
73	North Dakota	58
58	Westmar (Iowa)	62
58	at Dakota State	47
49	Mankato State	39
65	South Dakota	55
AL	AW District Tourname	nt
57	Dakota State	49
64	Augustana	48
5	SDAIAW Tournament	
66	Augustana	42
58	Mount Marty	41
74	Northern State	66
AIA	W Region VI Tournam	en
	at Wayne, Neb.	
70	Fort Hays State (Kan.)	82
66	Minot State (N.D.)	59
64	Mount Mercy (Iowa)	70
19	777-78: Won 12, Lost 1	11
	ead Coach: Cindy Day	

Head Coach: Cindy Davis		
SDSU	•	pр
68	at North Dakota State	66
48	Nebraska-Omaha	60
55	at Wayne State (Neb.)	58
61	at Southwest State	84
43	#Nebraska-Omaha	56
69	#Memphis State	101
63	#Iowa	73
71	at South Dakota	66
78	Northern State	69
73	Westmar (Iowa)	57
65	at Augustana	48
56	Minnesota	81
90	South Dakota	64
93	Dakota State	53
57	at Nebraska-Omaha	77
60	St. Cloud State	84
73	Mankato State [OT]	67
77	at Mount Mercy (Iowa)	52
AI	AW District at Aberdee	en
84	Augustana	52
54	Northern State	71
AIAW State Tournament		

at Vermillion

Augustana

Mount Marty

South Dakota

at Jennies Classic, Warrensburg, Mo.

52

67

59



MARY INGRAM

6 years, 72-84 4 AIAW state titles (1979, '80, '81, '82)

1978-79: Won 13, Lost 10 AIAW STATE CHAMPION Head Coach: Mary Ingram

Head Coach, Mai y Higi ain		
SDS	U	Орр
86	Upper Iowa	53
80	Southwest St. (Minn.)	57
60	Wayne State (Neb.)	53
58	at Northern State	77
39	at Nebraska	94
84	#Idaho State	74
58	#Wyoming	74
56	#Denver AAU	61
55	at St. Cloud State	86
57	at Dakota State	55
55	North Dakota	49
55	Nebraska-Omaha	64
50	at South Dakota	66
75	Nebraska-Omaha [OT]	82
74	North Dakota State	65
89	Augustana	75
60	South Dakota	71
79	Mankato State	76
1*	Westmar (Iowa)	0
5	SDAIAW Tournament	
	at Aberdeen	
66	Dakota Wesleyan	55
55	Mount Marty	49
76	Northern State (OT	72 (
AIAW Region VI Tournament		
at St. Joseph, Mo.		
64	Northeast Missouri St	. 67
# at Cowgirl Invite, Laramie, Wyo.		

1979-80: Won 16, Lost 11 AIAW STATE CHAMPION Head Coach: Mary Ingram

* indicates forfeit by Westmar

SDSU	()pp
64	Northern Iowa	69
65	at Grand View (Iowa)	83
77	^at Northwestern (Iowa)	71
75	Wyoming	66
45	at Nebraska-Omaha	76
64	at Southwest State	60
74	Minnesota-Morris	59
70	at Augustana	51
48	at South Dakota	70
91	Yankton	46
79	Westmar (Iowa)	44
71	at North Dakota State	69
81	at North Dakota [2 OT	86
59	Nebraska-Omaha	61
77	Dakota State	52
60	South Dakota	74
81	Northern State	66

68	at Creighton (Neb.) [OT]	74
66	at Midland Luth. (Neb.)	77
	NCC Tournament	
	at Greeley, Colorado	
72	Augustana	51
89	North Dakota	68
67	Nebraska-Omaha	72
	XXX	
67	Mankato State	58
71	St. Cloud State	67
SDAIAW Playoff at Brookings		
75	Northern State	64
A	AIAW Dakota Playoff	
at Brookings		
75	North Dakota State	72
AIAW Region VI Tourney		
at St. Louis		
60	William Woods (Mo.)	67

1980-81: Won 12, Lost 14 AIAW STATE CHAMPION Head Coach: Mary Ingram SDSU Opp

73	at Manitoba	56
59	at Winnipeg	70
62	Southwest St. (Minn.)	58
79	Grand View (Iowa)	94
68	at Minnesota-Morris	58
78	Montana Tech	53
66	at St. Mary (Neb.)	65
60	at Nebraska-Omaha	86
55	at South Dakota	91
68	#WisWhitewater	48
67	#Pittsburg State (Kan.)	69
67	#Winnipeg	57
42	at Mankato State	53
64	at St. Cloud State	67
67	at Northern State	81
63	North Dakota State	61
88	North Dakota	71
77	Northwestern (Iowa)	64
59	at Augustana	64
66	at Midland Luth. (Neb.)	68
	NCC Tournament	
	at Grand Forks, N.D.	
69	North Dakota State	62
57	Nebraska-Omaha	71
54	North Dakota	73
	XXX	
39	Nebraska-Omaha	43
	SDAIAW Playoffs	
at Sioux Falls		
77	Augustana	71
A 1	AW Region VI Tourne	K 7

AIAW Region VI Tourney at Omaha, Neb.

41 vs. William Penn (Iowa) 89 # at Jackrabbit Classic

1981-82: Won 15, Lost 13 AIAW STATE CHAMPION Head Coach: Mary Ingram

AIAW STATE CHAMITION		
Head Coach: Mary Ingram		
SDSU	J	Орг
75	at Morningside	59
69	at Northwestern (Iow	a)51
52	at Southwest State	55
78	Morningside [2 OT] 77
74	#Eastern Illinois	64
49	#WisMilwaukee	56
78	Yankton	68
76	Northern Colorado	65
66	Minot State (N.D.)	51
43	Northern Iowa	73
67	*Nebraska Wesleyan	48
75	*Missouri-Kansas Cit	ty 73

54	South Dakota	56
58	at North Dakota	55
67	at North Dakota State	55
51	Northern State	57
59	Nebraska-Omaha	56
73	St. Cloud State	67
62	at St. Mary (Neb.)	66
39	at Nebraska-Omaha	63
55	Augustana	57
81	at Augustana	90
68	North Dakota	71
72	North Dakota State	78
SDA	IAW Playoff at Brooki	ngs
65	Augustana	56
	NCC Tournament	
	at Vermillion	
68	Augustana	80
	AIAW Sub-Region	
a	t Council Bluffs, Iowa	
87	St. Mary (Neb.)	64
	AIAW Region VI	
	at Fargo, N.D.	
59	William Penn (Iowa)	77

1982-83: Won 8, Lost 17 Head Coach: Mary Ingram SDSU Opp

at Peach Bowl Classic, Cedar

* at Dial Classic, Brookings

Falls, Iowa

<u> </u>		ψP
65	at Moorhead St. (Minn.)	69
69	at Concordia (Moorhead)	70
90	Dakota State	61
67	#St. Cloud State	69
68	#St. Ambrose (Iowa)	73
78	*Mankato State	80
68	*St. Cloud State	82
73	Southwest State (Minn.)	57
91	@ Wisconsin-Superior	42
57	@ Northern State	86
59	Morningside	57
61	South Dakota	60
61	at Morningside	69
78	North Dakota	84
78	North Dakota State	74
61	at Northern State	71
81	Augustana	75
57	at South Dakota	72
52	at Nebraska-Omaha	65
65	at St. Mary (Neb.)	66
43	Nebraska-0maha	59
86	Northwestern (Iowa)	78
55	at North Dakota	56
51	at North Dakota State	62
65	at Augustana	66
at Pe	ach Bowl Classic, Cedar	
alls, I		
at W	isconsin-La Crosse	

Invitational
@ at Jackrabbit Classic

1983-84: Won 8, Lost 17

Head Coach: Mary Ingram		
SDSU	J C)pi
97	#Wisconsin-Eau Claire	49
84	#Marycrest (Iowa)	63
69	Northern State	58
82	*Winona State (Minn.)	159
77	*Moorhead St. (Minn.)	69
54	at Southwest St. (Minn.)	56
73	at Air Force [2 OT]	65
77	at Denver (Colo.)	71
70	at Northern Colorado	79
56	at Morningside	73

44	at South Dakota	55
63	Morningside	78
46	at North Dakota	74
61	at North Dakota State	96
70	at Augustana	80
60	South Dakota	72
62	Nebraska-Omaha	68
83	Mankato State	97
68	at NebOmaha [OT]	76
43	at Creighton (Neb.)	78
51	North Dakota	81
79	North Dakota State	77
50	at St. Cloud State	63
64	at Mankato State	91
84	Augustana	98
# at Augustana Tip-Off Tournament		
* at Ja	ckrabbit Classic	



NANCY NEIBER

16 years, 301-140 5 NCAA appearances (1988, '94, '95, '96, '99

1984-85: Won 13, Lost 12 Head Coach: Nancy Neiber DSU Opp

<u>SDSU</u>	0	pp
90	Westmar (Iowa)	34
85	at Northwestern (Iowa)	53
91	Minnesota-Morris	64
79	Mount Marty [OT]	75
93	Southwest St. (Minn.)	51
64	at Moorhead St. (Minn.)	57
67	at Northern State	83
77	#Westmar (Iowa)	29
79	#Wisconsin-Superior	58
66	Nebraska-Omaha	49
51	at North Dakota	73
85	at Augustana	64
50	at Mankato State	58
50	at St. Cloud State	70
81	Morningside	59
75	South Dakota	83
56	at Nebraska-Omaha	67
84	Augustana	75
68	at North Dakota State 1	03
64	Mankato State	87
87	St. Cloud State	72
65	at Morningside	80
69	at South Dakota	81
64	North Dakota State	81
61	North Dakota	68
at Ja	ckrabbit Classic	

1985-86: Won 11, Lost 16 Head Coach: Nancy Neiber

ficad Coach. Mancy Melber		
SDSU		Орр
73	*Sioux Falls	71
67	*Minnesota-Morris	57
80	Northern State	58
72	at Northwestern (Iowa	a)74
60	#Grand View (Iowa)	59
70	Huron	54
94	@at Mount Marty	82
82	%Jamestown (N.D.)	45
91	%Northern State [OT]	94
79	%Mary (N.D.)	81
77	at Nebraska-Omaha	80
85	at Briar Cliff (Iowa)	104
92	Augustana	91
44	Mankato State	100
71	St. Cloud State	64
70	North Dakota	74
67	at Morningside	86
58	at South Dakota	61
62	Nebraska-Omaha	66
76	at Augustana	67
72	North Dakota State	83
65	at Mankato State	67
64	at St. Cloud State	65
93	Morningside College	72
65	South Dakota	69
75	at North Dakota State	80
53	at North Dakota	91
	ckrabbit Classic	
# Gan	ne played at Orange	City,
Iowa		
@ Ho	ne game at Tyndall	

@ Home game at Tyndall % at Northern State Invitational

1986-87: Won 16, Lost 13

1986-87: Won 16, Lost 13 Head Coach: Nancy Neiber

CDCIV.		
SDSU	(<u>)pp</u>
91	#Minnesota-Morris	57
84	#Briar Cliff (Iowa)	66
66	at Alaska-Anchorage	90
89	at Alaska-Anchorage [OT	j 84
67	at Alaska-Fairbanks [01	g 68
95	at Alaska-Fairbanks	84
78	Dakota Wesleyan	65
73	Mount Marty	61
68	at Southwest State	53
89	Sioux Falls	63
96	Northwestern (Iowa)	69
50	Nebraska-Omaha	53
44	at North Dakota State	76
80	at Augustana	90
79	at St. Cloud State	82
65	at Mankato State	72
66	South Dakota	74
79	Morningside	77
85	at St. Mary (Neb.)	77
78	at Nebraska-Omaha	85
62	Northern State	77
85	Augustana	77
79	at North Dakota	86
68	St. Cloud State	81
75	Mankato State [OT]	70
63	at South Dakota	55
73	at Morningside	94
84	North Dakota	57
75	North Dakota State	66
# at Ja	ckrabbit Classic	

@Mississippi College 54

1987-88: Won 25, Lost 5

Head Coach: Nancy Neiber		
SDSU Opp		
79	#Minnesota-Morris	53
81	#Briar Cliff (Iowa)	58
68	Mount Marty	60
68	at Sioux Falls	57
77	at Gustavus (Minn.)	52
84	Moorhead State (Minn.)	43
76	at Dakota Wesleyan	62
81	Southwest St. (Minn.)	63
81	Dakota State	56
78	at South Dakota	57
51	at Nebraska-Omaha	90
65	at Northern State	68
86	Augustana	84
77	St. Cloud State	72
83	Mankato State	67
59	North Dakota State	55
70	at Morningside	66
81	South Dakota	78
69	Nebraska-Omaha	61
76	Morningside	70
88	at Augustana	65
70	North Dakota	77
86	St. Cloud State	77
68	Mankato State	67
77	at Regis (Colo.)	52
85	at Metro State (Colo.)	74
82	at North Dakota	65
75	at North Dakota State	77
NCAA Division II		
North Central Regional		
ot Fongo N D		

at Fargo, N.D.

60 North Dakota 77 North Dakota State 91 # at Jackrabbit Classic

1988-89: Won 22, Lost 6

Head Coach: Nancy Neiber		
SDSU	IJ.	Эрр
102	#Briar Cliff (Iowa)	70
77	#Minnesota-Morris	54
90	Mount Marty	70
76	Dakota Wesleyan	43
73	Regis (Colo.)	47
72	Metro State (Colo.)	50
100	at Southwest St. (Minn) 76
90	%Angelo State (Texas)79
51	%Central Missouri	77
85	at Minnesota-Morris	69
84	Northwestern (Iowa)	46
91	at Dakota State	56
64	Nebraska-Omaha	74
75	South Dakota	64
65	at North Dakota	59
84	at Augustana [OT] 82
61	at Mankato State	49
66	at St. Cloud State	84
81	Morningside	69
67	at Nebraska-Omaha	64
61	at South Dakota	71
100	Augustana	72
56	at North Dakota State	68
72	Mankato State	69
74	St. Cloud State	83
72	at Morningside	69
77	North Dakota State	74
68	North Dakota	62
	ackrabbit Classic	
% at J	Jennies Classic, Warrenst	ourg,

1989-90: Won 17, Lost 10

Head Coach: Nancy Neiber		
J	Орр	
#Minnesota-Morris	54	
#Augustana	64	
at Eastern Montana	74	
at Eastern Montana	64	
Sioux Falls	45	
at Mount Marty	64	
St. Benedict (Minn.)	60	
Dakota State	58	
at Nebraska-Omaha	62	
at Northern Colorado	67	
at Northwestern (Iowa	1)52	
Augustana	75	
St. Cloud State	66	
Mankato State	70	
North Dakota State	72	
at South Dakota	70	
at Morningside	59	
Nebraska-Omaha	60	
Northern Colorado	77	
at Augustana	84	
North Dakota	78	
at St. Cloud State	76	
at Mankato State	52	
South Dakota	58	
Morningside	64	
at North Dakota	84	
at North Dakota State	70	
ackrabbit Classic		
	#Minnesota-Morris #Augustana at Eastern Montana at Eastern Montana at Eastern Montana Sioux Falls at Mount Marty St. Benedict (Minn.) Dakota State at Nebraska-Omaha at Northern Colorado at Northwestern (Iowa Augustana St. Cloud State Mankato State North Dakota State at Morningside Nebraska-Omaha Northern Colorado at Augustana North Dakota at St. Cloud State at St. Cloud State at St. Cloud State at Mankato State South Dakota at St. Cloud State at Mankato State South Dakota at St. Cloud State at Mankato State South Dakota Morningside at North Dakota at North Dakota	

1990-91: Won 18, Lost 10 **Head Coach: Nancy Neiber**

an are		
SDSU	#Wisconsin-La Crosse	<u>)pp</u>
96		63
78	#Wayne State (Neb.)	52
62	at Gustavus (Minn.)	61
97	Concordia (Moorhead	
65	%Cal Poly	60
63	%Sacramento St. (Calif.	69 (
88	Mount Marty	69
68	at Dakota State	46
65	Minnesota-Duluth	79
67	North Dakota	74
69	North Dakota State	83
67	at Nebraska-Omaha	77
84	at Northern Colorado	83
79	at Sioux Falls	35
85	Augustana	83
74	at North Dakota State	83
74	St Cloud State	63
75	Mankato State	80
82	at Morningside	59
63	at South Dakota	69
89	Northern Colorado	62
67	Nebraska-Omaha	56
64	at North Dakota	84
68	at Augustana	81
66	at Mankato State	62
79	at St Cloud State	63
100	South Dakota	97
77	Morningside	61
# at Jackrabbit Classic, Brookings		
	ld and Green Classic,	
Sacrai	mento, Calif.	

1991-92: Won 19, Lost 10

Head Coach: Namey Neiber			
SDSU	J C	Opp	
66	#Minnesota-Duluth	63	
88	#Wartburg (Iowa)	64	
80	%Moorhead St. (Minn.)	61	
61	%Concordia (Moorhead)	50	

58	@West Texas State	93	60
73	@Alaska-Anchorage	85	68
90	Nebraska-Kearney	68	80
82	Sioux Falls	41	83
75	Bemidji State	55	67
65	at North Dakota	61	61
64	at North Dakota State	80	73
70	Nebraska-Omaha	55	59
76	Northern Colorado	51	80
73	at Augustana	84	93
69	at St. Cloud State	72	73
75	at Mankato State	62	97
79	Morningside	61	77
91	South Dakota	61	80
72	at Northern Colorado	62	67
53	at Nebraska-Omaha	62	83
67	Augustana	70	72
69	Mankato State	63	70
83	St. Cloud State	62	80
71	at South Dakota	64	78
57	at Morningside	61	76
58	North Dakota State	78	92
71	North Dakota	58	
NC	CAA Division II Region	al	
	at Fargo, N.D.		
58	North Dakota State	92	81
	ackrabbit Classic		
	ncordia Thanksgiving		
	ic, Moorhead, Minn.		
@ Lady Buffalo Classic, Canyon,			

1992-93: Won 17, Lost 10 Head Coach: Nancy Neiber

Hea	ad Coach: Nancy Neib	er
SDSU	J. C)pp
72	#Moorhead St. (Minn.)	74
90	#Briar Cliff (Iowa)	43
92	Dakota State	26
73	%Mesa State (Colo.)	50
75	%Southern Colorado	55
56	at Minnesota-Duluth	73
68	at Bemidji State (Minn.)	66
84	Sioux Falls	59
73	Bemidji State (Minn.)	45
65	Northern Colorado	48
60	Nebraska-Omaha	51
58	at North Dakota	67
59	at North Dakota State	77
64	Morningside	68
75	South Dakota	60
88	at St. Cloud State	55
61	at Mankato State	73
76	Augustana	73
71	North Dakota State	88
78	North Dakota	79
79	at South Dakota	61
84	at Morningside	67
80	Mankato State	67
90	St. Cloud State	44
62	at Augustana	84
67	at Northern Colorado	75
75	at Nebraska-Omaha	59
	ckrabbit Classic	
	Al Kaly Tournament, Pueb	olo,
Colo.		

1993-94: Won 22, Lost 8 **Head Coach: Nancy Neiber**

SDSC	· ·	עי
96	Bemidji State (Minn.)	76
92	Dakota Wesleyan	64
93	#CSU-San Bernardino	9(
96	#Grand Canyon (Ariz.)	64

71	Minnesota-Duluth	63
60	at Southwest St. (Minn.)	
68	at Nebraska-Kearney	69
80	at Moorhead St. (Minn.)	63
83	Minnesota-Morris	53
67	at Nebraska-Omaha	62
61	at Northern Colorado	52
73	North Dakota	78
59	North Dakota State	85
80	at Morningside	74
93	at South Dakota	72
73	St. Cloud State	48
97	Mankato State	76
77	Augustana	85
80	at North Dakota State	74
67	North Dakota	88
83	South Dakota	72
72	Morningside	74
70	at Mankato State	75
80	at St. Cloud State	43
78	at Augustana	71
76	Northern Colorado	63
92	Nebraska-Omaha	66
	NCAA Division II	
	Play-In Game	
	Brookings, S.D.	
81	Nebraska-Kearney	68
	NCAA Division II	
No	orth Central Regional;	
Grand Forks, N.D.		
61	North Dakota	51
52	North Dakota State	82
# Grai	nd Canyon Tournament,	
Phoenix, Ariz.		
10	04-05. Won 24 Lost 6	

1994-95: Won 24, Lost 6

Hea	ad Coach: Nancy Neib	er
SDSU	J ()pp
95	Bemidji State (Minn.)	65
102	at Dakota Wesleyan	55
76	Southwest State (Minn.)	59
69	at Minnesota-Morris	43
73	at Air Force	69
79	at Regis (Colo.)	60
82	at Denver (Colo.)	73
98	Grand Canyon (Ariz.)	60
93	Moorhead St. (Minn.)	73
75	at Augustana	57
76	Nebraska-Omaha	65
75	Northern Colorado	65
85	at North Dakota	74
47	at North Dakota State	72
89	Morningside	58
85	South Dakota	70
87	at St. Cloud State	74
74	at Mankato State	67
72	at Northern Colorado	74
64	at Nebraska-Omaha	68
54	North Dakota State	75
88	North Dakota	94
70	at South Dakota	56
88	at Morningside	54
92	Mankato State	65
92	St. Cloud State	46
107	Augustana	98
	NCAA Division II	
	First-Round Game	
	D L' CD	

Brookings, S.D. Denver (Colo.)

NCAA Division II North Central Regional; Fargo, N.D.

78 North Dakota 75 68 North Dakota State 82

1995-96: Won 25, Lost 3 **Head Coach: Nancy Neiber SDSU** Орр Bemidji State (Minn.) 56 82 Minnesota-Duluth 50 102 Minnesota-Morris 53 97 at Southwest St. (Minn.) 5356 Sioux Falls 71 65 at Cal-Riverside 77 at Cal Poly-Pomona 58 84 at Moorhead St. (Minn.) 64 110 Winona State (Minn.) 48 79 94 Augustana 74 51 at Nebraska-Omaha 77 at Northern Colorado 73 75 86 North Dakota 80 North Dakota State 63 96 80 at Morningside 97 51 at South Dakota 83 St. Cloud State 65 90 54 Mankato State 83 Northern Colorado 76 76 81 Nebraska-Omaha 63 at North Dakota State 81 69 at North Dakota

at Augustana 68 NCAA Division II North Central Regional; Fargo, N.D.

64

54 59

91

68

South Dakota

Morningside

North Dakota

at Mankato State

at St. Cloud State

109

103

83

100

1996-97: Won 19 Lost 8

Hea	ad Coach: Nancy Neib	er
SDSU	J C)pp
104	#Southern Colorado	65
72	#at Mont. State-Billings	78
112	Sioux Falls	56
86	Moorhead St. (Minn.)	51
83	at Minnesota-Morris	72
83	at Minnesota-Duluth	71
78	at Bemidji St. (Minn.)	73
89	Southwest St. (Minn.)	76
81	Cal Poly-Pomona	54
93	at St. Cloud State	83
65	at Mankato State	51
91	at Augustana	81
85	Nebraska-Omaha [OT]	92
77	Northern Colorado	66
73	at North Dakota	80
60	at North Dakota State	85
101	Morningside	89
70	South Dakota	65
72	Augustana	87
60	at Northern Colorado	83
80	at Nebraska-Omaha	64
55	North Dakota State	84
70	North Dakota	96
64	at South Dakota	56
87	at Morningside	60
87	Mankato State	62
97	St. Cloud State	61
# at M	Iontana State-Billings	

Tournament

59

Mo.

1997-98: Won 18 Lost 9

Head Coach: Nancy Neiber		
SDSU	J C)pp
74	at Winona State (Minn.)	56
90	at Moorhead St. (Minn.)	61
65	Minnesota-Duluth	71
56	Minnesota-Morris	60
56	#Ferris State (Mich.)	64
91	#Cal State-Stanislaus	62
82	Bemidji State (Minn.)	59
96	Montana State-Billings	82
97	at Southwest St. (Minn.)	
90	St. Cloud State	99
69	Mankato State	67
69	Augustana	52
82	at Nebraska-Omaha	69
80	at Northern Colorado	94
55	North Dakota	88
57	North Dakota State	65
70	at Morningside	60
62	at South Dakota	53
73	at Augustana	68
73	Northern Colorado	68
80	Nebraska-Omaha	64
59	at North Dakota State	61
66	at North Dakota	93
68	South Dakota	63
81	Morningside	73
81	at Mankato State	62
83	at St. Cloud State	59
# at Ca	al State Stanislaus Tourne	y

1998-99: Won 20, Lost 8 Head Coach: Nancy Neiber

неа	a Coacn: Nancy Neibe	er
SDSU		рp
83	at Bemidji State (Minn.)	64
80	at Minnesota-Morris	60
76	#St. Mary's (Texas)	63
90	#Cameron (Okla.)	82
69	#at TAMU-Kingsville	83
93	Mayville State (N.D.)	49
76	Wayne State (Neb.)	61
76	Southwest State (Minn.)	57
74	Moorhead State (Minn.)	59
96	at Morningside	85
68	at South Dakota	54
63	St. Cloud State	62
77	Minn. State, Mankato	44
71	at Augustana	70
74	at Nebraska-Omaha	66
76	at Northern Colorado	77
77	North Dakota 1	08
77	North Dakota State	76
67	at Minn. State, Mankato	57
69	at St. Cloud State	72
61	Augustana	80
94	Northern Colorado	70
85	Nebraska-Omaha	77
73	at North Dakota State	76
78	at North Dakota	97
76	South Dakota	51
81	Morningside	63
	NCAA Division II	
North Central Regional;		
	Grand Forks, N.D.	

62 Augustana

Thanksgiving Classic

#Texas A&M-Kingsville

1999-2000: Won 19, Lost 8 **Head Coaches: Nancy Neiber** and Aaron Johnston*

SDSU	0	pp.
97	at Moorhead St. (Minn.)	
77	at Wayne State (Neb.)	64
108	^Northwest Missouri	72
78	^at Regis (Colo.)	65
92	at Southwest St. (Minn.)	62
63	Northern State [OT]	65
87	Mayville State (N.D.)	49
95	Winona State (Minn.)	76
93	Bemidji State (Minn.)	65
110	Morningside	54
80	South Dakota	76
88	at St. Cloud State [OT]	85
77	at Minn. State, Mankato	61
76	at Augustana	90
87	Nebraska-Omaha	71
73	Northern Colorado	83
68	at North Dakota	90
74	at North Dakota State	90
75	Minn. State, Mankato	53
70	St. Cloud State	78
76	Augustana	62
76	at Northern Colorado	88
86	at Nebraska-Omaha	67
95	North Dakota State	82
71	North Dakota	98
85	at South Dakota	79
102	at Morningside	68
* coacl	hed last six games of seas	on
^ at Re	gis/Coors Roundball Clas	sic,
Denver	r, Colo.	




AARON JOHNSTON

9-plus years, 225-65 2 North Central Conference titles (2003, '04) 2 Summit League titles (2008, '09) 2 WNIT appearances (2007, '08) 4 NCAA appearances (2002, '03, '04, '09) 1 NCAA Division II title (2003)

2000-01: Won 15 Lost 12

2000-01; Woll 15, Lost 12		
Head Coach: Aaron Johnston		
SDSU	0)pp
80	at Bemidji State (Minn.)	66
61	at Minnesota-Duluth	76
92	Winona State (Minn.)	70
73	Southwest St. (Minn.)	57
98	at Black Hills State	76
69	at Northern State	70
80	at North Dakota	92
62	at North Dakota State	64
93	Minn. State, Moorhead	65



2002-03 NCAA DIVISION II **NATIONAL CHAMPIONS**

Front Row: Student trainer Delynda Brink, Christina Gilbert, Karly Hegge, Brenda Davis, Melissa Pater, Shannon Schlagel, Sarita DeBoer, student trainer Namiko Kato. Back Row: Trainer Matt Raml, student assistant Jamie Nelson, student assistant Chris Marquardt, Heather Sieler, Megan Otte, Stacie Cizek, Brooke Dickmeyer, Dianna Pavek, Stephanie Bolden, head coach Aaron Johnston, graduate assistant Sheila Roux, assistant coach Laurie Melum.

95	Metro State (Colo.)	62
95	Morningside	70
70	South Dakota	51
84	at St. Cloud State	71
77	at Minn. State, Mankato	73
56	at Augustana	78
62	Nebraska-Omaha	66
114	Northern Colorado	74
85	at South Dakota	73
60	at Morningside	80
88	Minn. State, Mankato	56
80	St. Cloud State	86
70	Augustana	55
72	at Northern Colorado	83
72	at Nebraska-Omaha	70
90	North Dakota State	92
70	North Dakota	85
80	%at St. Cloud State	81
% We	ells Fargo Finals game	

2001-02: Won 28, Lost 9 NORTH CENTRAL REGIONAL CHAMPION **Head Coach: Aaron Johnston**

SDSU	0	pp
75	#Fort Valley State (Ga.)	56
94	#Columbus State (Ga.)	80
106	#Southern Indiana [OT] 1	04
109	Minnesota-Crookston	78
89	Bemidji State (Minn.)	52
77	at Concordia-St. Paul (Minn.	79
107	at Winona State (Minn.)	90
67	Minnesota-Duluth	52
89	Northern State	57
70	North Dakota	82
72	North Dakota State	59
88	Sioux Falls	56
106	at Minnesota-Morris	31
90	at Morningside	83
67	at South Dakota [OT]	74
89	St. Cloud State	74
86	Minn. State, Mankato	49

71	Augustana	68
77	at NebOmaha [OT]	80
84	at Northern Colorado	67
80	South Dakota	71
97	Morningside	62
72	at Minn. State, Mankato	70
86	at St. Cloud State	82
56	at Augustana	78
87	Northern Colorado	68
77	Nebraska-Omaha	67
76	at North Dakota State	95
76	at North Dakota	88
100	^St. Cloud State	68
NO	CC Wells Fargo Finals	;
	Grand Forks, N.D.	
68	South Dakota	62
61	North Dakota	99
No	orth Central Regional;	
(Frand Junction, Colo.	
91	Regis (Colo.)	76
76	at Mesa State (Colo.)	63
62	Southwest State (Minn.)	50
D	ivision II Elite Eight;	
	Rochester, Minn.	
68	Northern Kentucky	67
67	Southeastern Oklahom	ıa
77		
	isney Tip-Off Classic,	
Orland	do, Fla.	

2002-03: Won 32, Lost 3 NCC CO-CHAMPION NORTH CENTRAL REGIONAL CHAMPION NCAA DIVISION II CHAMPION

^ Wells Fargo Finals First-Round

Head Coach: Aaron Johnston			
SDS	U	Орр	
91	Sioux Falls	67	
100	Concordia-St Paul	(Minn.) 70	

101	^Briar Cliff (Iowa)	46
82	^Nebraska-Kearney	59
85	at Bemidji State (Minn.)	67
86	at Minn. State, Moorhead	63
89	Winona State (Minn.)	57
95	at Northern State	45
110	Chadron State (Neb.)	60
73	Wisconsin-Eau Claire	59
90	Dakota Wesleyan	46
99	at Minn. State, Mankato	65
77	at North Dakota State	72
75	at St. Cloud State (Minn.)	54
86	South Dakota	69
95	at Nebraska-Omaha	74
83	St. Cloud State (Minn.)	63
78	North Dakota	62
74	at Augustana	54
62	at North Dakota	86
77	North Dakota State	47
71	at Northern Colorado	59
83	at South Dakota	87
101	Augustana	66
101	Minn. State, Mankato	51
96	Nebraska-Omaha	62
77	Northern Colorado	59
NO	CC Wells Fargo Finals;	
	Brookings, S.D.	
87	North Dakota State	67
87	North Dakota	90
No	orth Central Regional;	
	Brookings, S.D.	
107	Regis (Colo.)	71

North Dakota

South Dakota

NCAA Division II Elite Eight;

St. Joseph, Mo.

Northern Kentucky

Cal State-Bakersfield 62

Bentley (Mass.) (OT) 62

87

69

56

2003-04: Won 26, Lost 7 NCC CO-CHAMPION		
	NORTH CENTRAL	
RI	EGIONAL CHAMPIO	N
Hea	d Coach: Aaron Johns	ton
SDS	U ()pp
86	Minn State, Moorhead	63
74	#Nebraska-Kearney	56
73	#Northern Kentucky	58
119	@Texas A&M-Intl.	45
90	@Incarnate Word (Texas)64
90	@at TAMU-Kingsville	
83	Northern State	72
67	at Concordia-St. Paul (Minn	
49	at Winona State (Minn.)	
89	Dakota Wesleyan	65
100	Sioux Falls	71
88	Bemidji State (Minn.)	
76	Southwest Minn. State	
99	South Dakota	83
104	Nebraska-Omaha	62
82	at Minn. State, Mankato	
67	at St. Cloud State	77
85	North Dakota	78
67	North Dakota State	76
79	Augustana	68
107	at Augustana	64
71	at North Dakota State	66
57	at North Dakota State	83
101	St. Cloud State	86
88	Minn. State, Mankato	53
97	at Nebraska-Omaha	61
61	at South Dakota	58
96	^Minn. State, Mankato	
66	s Fargo Finals; Fargo, N	у. р. 71
	North Dakota	
1	orth Central Regional; St. Paul, Minn.	i
67	Nebraska-Kearney	56
67 74		56
	at Concordia-St. Paul (Minn	
72 NG	North Dakota (OT)	
NCAA Division II Elite Eight;		
79	St. Joseph, Mo. California (Pa.)	96
	Holiday Isle Tournament;	90
	mier, Fla.	
	Turkey Day Shootout;	
Kino	sville, Texas	
^ We	lls Fargo Finals First-Rour	nd
Game		

2004-05: Won 21, Lost 7		
Head	d Coach: Aaron Johns	ton
SDSU	J C)pp
79	Concordia-St. Paul (Minn.)	62
77	#Cal State Bakersfield	61
96	# at CSU Stanislaus	32
50	^Rutgers (N.J.)	68
57	^Kentucky	55
65	^Oregon State	68
67	at Northern Illinois	42
89	at Texas State	61
59	at Southern California	66
77	Wisconsin-Eau Claire	62
93	Loras (Iowa)	45
100	Ferris State (Mich.)	48
50	at Purdue (Ind.)	57
89	at Oklahoma State	61
58	at Middle Tenn. State	56
86	at Alabama	83
58	at WisMilwaukee	36
52	at WisGreen Bay	86
68	North Dakota State	78
75	Briar Cliff (Iowa)	37
90	at IPFW	73
82	at Northern State	50
94	Si Tanka-Huron	59
102	Sioux Falls	47
86	Doane (Neb.)	48
97	Upper Iowa	55
63	at North Dakota State	64
91	Grand Canyon (Ariz.)	43
	tanislaus Farm Supply	
	c; Turlock, Calif.	
	aradise Jam; U.S. Virgin	
Icland		

20	05-06: Won 19, Lost 9)
	l Coach: Aaron Johns	
SDSU	0	pp.
68	at Nebraska	49
52	at Drake (Iowa)	54
82	#at Colorado State	75
81	#vs. UC Irvine	56
72	Middle Tennessee Stat	e79
70	Wisconsin-Milwaukee	55
68	at Wisconsin	65
59	at Southern Illinois	75
67	Texas State	51
78	Alabama	69
55	at Marquette (Wis.)	67
50	at Colorado	64

Islands

55	at Long Beach St. (Calif.)	58
82	at Idaho State	70
92	Kennesaw State (Ga.)	44
51	at San Jose St. (Calif.)	64
74	IPFW	53
64	at Brown (R.I.)	72
68	TAMU-Corpus Christi	45
60	at Florida International	56
56	Southwest Minn. State	31
95	North Dakota State	66
65	at Texas-Pan American	48
71	at TAMU-Corpus Christ	i48
77	at North Dakota State	55
72	at IPFW	52
71	at UC Riverside	83
86	Central State (Ohio)	31
# at C	oors Rocky Mountain Inv	ita-
tional;	Fort Collins, Colo.	
•		
	006-07: Won 25, Lost 6	- CORD
	T QUARTERFINALI	
	d Coach: Aaron Johnst	
SDSU)pp

20	06-07: Won 25, Lost 6	
WNI	T QUARTERFINALI	ST
Head	d Coach: Aaron Johnst	on
SDSU	<u> </u>	рp
72	at Middle Tennessee St.	61
67	Southern California	63
85	Southwest Minn. State	51
62	#vs. Virginia	55
53	#vs. Baylor (Texas)	71
52	at Arkansas State	67
85	Long Beach St. (Calif.)	41
53	at Kansas	48
72	Southern Illinois	59
80	Colorado	58
62	at Missouri	79
98	San Jose State (Calif.)	63
65	at Alabama	54
63	Marquette (Wis.)	80
78	at UC Davis	61
61	at Western Kentucky	67
59	at Minnesota	58
64	Minnesota-Duluth	51
79	at Utah Valley State	78
64	at Texas-Pan American	52
86	at North Dakota State	45
96	New Jersey Tech	30
103	IPFW	51
78	Texas-Pan American	55
61	Utah Valley State	59
86	North Dakota State	51
70	at IPFW	58
72	at New Jersey Tech	47

V	WNIT Second Round;	
	Brookings, S.D.	
61	Illinois State	48
,	WNIT Third Round;	
	Brookings, S.D.	
60	Indiana	53
,	WNIT Quarterfinals;	
	Laramie, Wyo.	
59	at Wyoming	70
	ınkanoo Jam; Grand Baha	ıma
Island		
2	007-08: Won 23, Lost 7	
	SUMMIT LEAGUE	
	CHAMPION	
	WNIT QUALIFIER	
Hea	d Coach: Aaron Johns	ton
SDSU	J C)pp
77	Arkansas State	67
93	UC Riverside (2 OT)	90
67	at Oregon	60
78	Missouri	63
60	#at George Washington	65
78	#Southern Illinois	63
59	at Utah	67
57	at Oral Roberts	67
67	at Centenary (La.)	51
62	at Wisconsin	66
62	at Valparaiso (Ind.)	65
63	Northern Iowa	53
91	Minnesota-Duluth	57
68	IPFW	62
81	Oakland	71
56	at IUPUI	46
60	at Western Illinois	67
76	Southern Utah	35
76	UMKC	63
71	at North Dakota State	55
64	at Oakland (OT)	
74	at IPFW (OT)	
85	Western Illinois	60
68	IUPUI	44
74	at UMKC	48
82	at Southern Utah	36
81	North Dakota State	61
105	Centenary (La.)	47
88	Oral Roberts	67
WNIT First Round;		
CO	Brookings, S.D.	7.
69	Creighton (Neb.)	76
	eorge Washington	

Thanksgiving Tournament

2008-09: Won 32, Lost 2 SUMMIT LEAGUE CHAMPION NCAA QUALIFIER ead Coach: Aaron Johnsto

Head Coach: Aaron Johnston			
SDSU	J ()рр	
55	at Missouri	50	
64	Wisconsin	44	
70	Utah	58	
80	Oregon	63	
56	#Maryland	68	
62	#Illinois	60	
64	#Montana	59	
63	Centenary (La.)	41	
76	Oral Roberts	52	
65	at Minnesota	55	
78	at Gonzaga (Wash.)	64	
59	UC Davis	47	
74	Valparaiso (Ind.)	58	
82	at Northern Iowa	69	
71	at IPFW	48	
51	at Oakland	67	
96	IUPUI	49	
81	Western Illinois	47	
87	at Southern Utah	50	
83	at UMKC	63	
64	North Dakota State	48	
88	Oakland	75	
93	IPFW	61	
52	at Western Illinois	31	
64	at IUPUI	48	
93	UMKC	61	
87	Southern Utah	42	
70	at North Dakota State	36	
97	at Centenary (La.)	52	
71	at Oral Roberts	64	
Sumn	nit League Champions	hip;	
	Sioux Falls, S.D.		
77	Oral Roberts	49	
68	IUPUI	53	
79	Oakland	69	
]	NCAA Tournament;		
Lubbock, Texas			
90	Texas Christian	55	
58	Baylor (Texas)	60	
	aribbean Challenge MTE	;	
Cancu	n, Mexico		

100-POINT GAMES

OPPONENT	DATE	Score	OPPONENT	DATE	Score
Briar Cliff (Iowa)	Nov. 18, 1988	W, 102-70	Minnesota-Crookston	Nov. 16, 2001	W, 109-78
Southwest State (Minn.)	Dec. 6, 1988	W, 100-76	Winona State (Minn.)	Nov. 24, 2001	W, 107-90
Augustana	Feb. 11, 1989	W, 100-72	Minnesota-Morris	Dec. 14, 2001	W, 106-31
South Dakota	Mar. 1, 1991 (2 C	OT) W, 100-97	St. Cloud State (Minn.)	Feb. 26, 2002	W, 100-68
Dakota Wesleyan	Nov. 22, 1994	W, 102-55	Concordia-St. Paul (Minn.)	Nov. 23, 2002	W, 100-70
Augustana	Mar. 4, 1995	W, 107-98	Briar Cliff (Iowa)	Nov. 29, 2002	W, 101-46
Minnesota-Morris	Nov. 25, 1995	W, 102-53	Chadron State (Neb.)	Dec. 20, 2002	W, 110-60
Winona State (Minn.)	Dec. 18, 1995	W, 110-48	Augustana	Feb. 20, 2003	W, 101-66
South Dakota	Feb. 17, 1996	W, 109-64	Minnesota State, Mankato	Feb. 22, 2003	W, 101-51
Morningside (Iowa)	Feb. 18, 1996	W, 103-54	Regis (Colo.)	Mar. 14, 2003	W, 107-71
St. Cloud State (Minn.)	Feb. 25, 1996	W, 100-91	Texas A&M-International	Nov. 27, 2003	W, 119-45
Southern Colorado	Nov. 15, 1996	W, 104-65	Sioux Falls	Dec. 19, 2003	W, 100-71
Sioux Falls	Nov. 19, 1996	W, 112-56	Nebraska-0maha	Jan. 10, 2004	W, 104-62
Morningside	Jan. 24, 1997	W, 101-89	Augustana	Feb. 7, 2004	W, 107-64
Northwest Missouri State	Nov. 26, 1999	W, 108-72	St. Cloud State (Minn.)	Feb. 20, 2004	W, 101-86
Morningside (Iowa)	Jan. 2, 2000	W, 110-54	Ferris State (Mich.)	Dec. 21, 2004	W, 100-48
Morningside (Iowa)	Mar. 4, 2000	W, 102-68	Sioux Falls	Feb. 12, 2005	W, 102-47
Northern Colorado	Jan. 20, 2001	W, 114-74	IPFW	Feb. 10, 2007	W, 103-51
Southern Indiana	Nov. 11, 2001 (C	OT) W. 106-104	Centenary (La.)	Mar. 1, 2008	W. 105-47

NCAA DIVISION II ERA

1988 North Central Regional Fargo, N.D.

vs. North Dakota W, 76-60 vs. North Dakota State L, 77-91

1992 North Central Regional Fargo, N.D.

vs. North Dakota State L, 58-92

1994 Division II Play-In Game Brookings, S.D.

vs. Nebraska-Kearney W, 81-68

1994 North Central Regional Grand Forks, N.D.

vs. North Dakota W, 61-51 vs. North Dakota State L, 52-82

1995 Division II First-Round Game Brookings, S.D.

vs. Denver (Colo.) W, 95-59

1995 North Central Regional Fargo, N.D.

vs. North Dakota W, 78-75 vs. North Dakota State L, 68-82 1996 North Central Regional

Fargo, N.D. vs. North Dakota L, 55-68

1999 North Central Regional Grand Forks, N.D.

vs. Augustana L, 62-66

2002 North Central Regional Grand Junction, Colo.

vs. Regis (Colo.) W, 91-76 vs. Mesa State (Colo.) W, 76-63 vs. Southwest State (Minn.) W, 62-50

2002 NCAA Division II Elite Eight Rochester, Minn.

vs. Northern Kentucky W, 68-67 vs. Southeastern Oklahoma State L, 67-77

2003 North Central Regional Brookings, S.D.

vs. Regis (Colo.) W, 107-71 vs. North Dakota W, 77-56 vs. South Dakota W, 87-63

2003 NCAA Division II Elite Eight St. Joseph, Mo.

vs. Cal State Bakersfield W, 83-62 vs. Bentley (Mass.) W, 69-62 (OT) vs. Northern Kentucky W, 65-50

2004 North Central Regional St. Paul, Minn.

vs. Nebraska-Kearney W, 67-56 vs. Concordia-St. Paul (Minn.) W, 74-39 vs. North Dakota W, 72-70 (OT)

2004 NCAA Division II Elite Eight St. Joseph, Mo.

vs. California (Pa.) L, 79-96





L, 69-76

W, 90-55

L, 58-60



NCAA DIVISION I ERA

2007 Women's NIT

vs. Illinois State (at Brookings, S.D.)

vs. Indiana (at Brookings, S.D.)

vs. Wyoming (at Laramie, Wyo.)

W, 61-48

W, 60-53

L, 59-70

2008 Women's NIT

vs. Creighton (at Brookings, S.D.)



2009 NCAA Tournament Lubbock, Texas

vs. Texas Christian vs. Baylor (Texas)

AIAW ERA 1969-70: State Champions

1970-71: State Champions
1971-72: State, Regional Champions
1972-73: State Champions
1973-74: State Champions
1974-75: State Champions
1976-77: State Champions
1978-79: State Champions
1979-80: State Champions
1980-81: State Champions
1981-82: State Champions

1972 AIAW Regional Tournament

vs. Northwest Missouri State W, 57-43
vs. Luther (Iowa) W, 48-45
vs. Central Missouri State W, 52-51

1972 AIAW National Tournament Normal, Ill.

vs. Immaculata (Pa.) L, 47-60 vs. Southern Connecticut L, 34-72



=CORD BOOK

INDIVIDUAL RECORDS

POINTS		
Game:	39	Karla Stevenson vs. Augustana; Feb. 7, 1987
Season:	681	Melissa Pater (35 games)
Season Avg.:	22.8	Laurie (Bruns) Kruse, 1991 (593 points, 26 games)
Career:	1,887	Shannon Schlagel, 2002-05 (133 games)
Career Avg.:	18.8	Pat Dobratz, 1971-74 (1,334 points, 71 games)
FIELD GO.	ALS	
Game:	17	Pat Dobratz vs. Mount Marty, 1974
	17	Karla Stevenson vs. Augustana; Feb. 7, 1987
	17	Karla Stevenson vs. North Dakota; Feb. 26, 1987
Season:	270	Karla Stevenson, 1987
Career:	687	Jennifer Johnson, 1982-85
Att. Game:	30	Karla Stevenson vs. North Dakota State; Feb. 28,
1987		
Att. Season:	587	Karla Stevenson, 1987
Att. Career:	1,432	Shannon Schlagel, 2002-05
Pct. Game:	1.000	Laurie (Bruns) Kruse vs. North Dakota State;
		Jan. 23, 1990 (10-of-10)
		Shannon Schlagel vs. Incarnate Word (Texas);
		Nov. 28, 2003 (10-of-10)
Pct. Season:	.650	Melissa Pater, 2003 (267-of-411)
Pct. Career:	.572	Melissa Pater, 2000-03 (676-of-1,181)

THREE-POINT FIELD GOALS

Game:	9	Lisa Kurtenbach at St. Cloud State; Feb. 19, 1988
		Kurtenbach at North Dakota State; Mar. 5, 1988
		Kurtenbach vs. Southwest State (Minn.);
		Dec. 6, 1988
Season:	107	Lisa Kurtenbach, 1989
Career:	250	Brenda Davis, 2001-04
Att. Game:	20	Lisa Kurtenbach at St. Cloud State; Jan. 21 1989
Att. Season:	257	Lisa Kurtenbach, 1989
Att. Career:	547	Sherri Brende, 1998-2001
Pct. Season:	.467	Rachel Halsrud, 1994 (64-of-137)
Pct. Career:	.438	Gwen Greiner, 1998-2001 (127-of-290)

ASSISTS, INDIVIDUAL

Game:	13	Deb Van Klei vs. Mount Marty; Nov. 22, 1988
	13	Beth Ommen vs. Morningside; Jan. 24, 1997
Season:	170	Erin Reiten, 1996

Season: 170 Erin Reiten, 1996 Career: 521 Holly Sallden, 1990-93

FREE THROWS, INDIVIDUAL

Made, Game: 17	Lisa Kannegieter vs. Mankato State (Minn.);				
	Feb. 21, 1992 (17-of-22)				
Made, Season: 146	Dawn Hull, 1995				
Made, Career: 492	Megan Vogel, 2004-07				
Att. Game: 22	Lisa Kannegieter vs. Mankato State; Feb. 21,1992				
Att. Season: 204	Dawn Hull, 1995				
Att. Career: 633	Megan Vogel, 2004-07				
Pct. Game: 1.000	Laurie (Bruns) Kruse vs. North Dakota;				
(Min.10 Att.)	Feb. 13, 1990 (14-of-14)				
1.000	Nancy Joyce vs. Wyoming; Dec. 7, 1979 (10-of-10)				
1.000	Mandy Koupal at Augustana; Jan. 15, 2000				
	(10-of-10)				
Pct. Season: .825	Sherri Brende, 1998 (80-of-97)				
Note: Sarah Rippke made 90.	2 percent (37-41) of free throws in the 1999-2000 season, but did				
not average the necessary 2.5	free throw attempts per game to qualify for record.				
Pct. Career: .811	Jennifer Warkenthien, 2006-09 (318-of-392)				
Consecutive: 35	Heather Sieler, *2003-04				
(made last 17 attempts of 2002-03 season and first 18 attempts of 2003-04 season)					

REBOUNDS, INDIVIDUAL

Game:	27	Nancy Joyce vs. Southwest State, 1977
Season:	322	Melissa Pater, 2002 (37 games)
Career:	1,083	Jennifer Johnson, 1982-85 (103 games)

STEALS, INDIVIDUAL

Game:	10	Karla Stevenson vs. Sioux Falls; Nov. 22, 1985
Season:	106	Erin Reiten, 1996
Career:	291	Erin Reiten, 1993-96

BLOCKED SHOTS, INDIVIDUAL

Game:	8	Angela Swenson vs. North Dakota State;
		Jan. 13, 1996
	8	Courtney Grimsrud, vs. Baylor (Texas);
		Nov. 25, 2006
Season:	66	Gina Mouw, 1995
Career:	189	Gina Mouw, 1992-96

OPPONENT RECORDS

SCORING

Game:	108	by North Dakota; Jan. 22, 1999
Season:	2,614	in 2001-02 (37 games, 70.6 ppg)
Average:	73.8	in 1986 (1,995 points, 27 games)

FIELD GOALS

Game: 44 by North Dakota; Jan. 22, 1999 Season: 886 in 2001-02 (37 games)

Pct. Game: .654 by Wisconsin-Green Bay (34-of-52); Jan. 18, 2005

MISCELLANEOUS

MISCELLANEOUS		
Rebound Avg. Season:	45.4	in 1987
Steals, Game:	21	by Texas A&M-Kingsville
		Nov. 28, 1998
Steals, Season:	348	in 2001-02 (37 games)
Blocked Shots Game:	11	by South Dakota; Jan. 23, 1987
Blocked Shots Season:	122	in 2002-03 (35 games)

TEAM RECORDS

SCORING, TEAM

Game: 119 vs. Texas A&M-International; Nov. 27, 2003 Season: 3,013 in 2001-02 (37 games, 81.4 ppg) Avg. Season: 83.7 in 1999-2000 (2,259 in 27 games) Margin, Game: 76 (SDSU 94, Southwest State 18), 1969

FIELD GOALS, TEAM

Game: 46 vs. Texas A&M-International; Nov. 27, 2003 Season: 1,017 in 2001-02 Pct. Game: .644 vs. Concordia (Minn.); Nov. 27, 1990 (38-of-59) Pct. Season: .470 in 1999-2000 (832-of-1767)

FREE THROWS, TEAM

.727

Pct. Season:

Made, Game: vs. North Dakota State; Feb. 23, 2001 (36-of-44) vs. Southern California; Nov. 17, 2006 (36-of-47) 47 vs. Southern California; Nov. 17, 2006 (36-of-47) Att., Game Made, Season: 691 in 2001-02 in 2001-02 Att. Season: 1.012 Pct. Game: 1.000 vs. Morningside; Jan. 20, 1995 (11-of-11) (Min. 10 attempts)

in 2005-06 (411-of-656)

THREE-POINT FIELD GOALS, TEAM

Made Game: 16 at Northern State; Feb. 1, 2005 16 vs. UMKC; Feb. 14, 2009 vs. Texas Christian (at Lubbock, Texas); ^16 Mar. 22, 2009 in 2008-09 Season: 291

REBOUNDS, TEAM

Game: 73 vs. Augustana, 1979 Season: 1,742 in 2001-02 (35 games, 47.1 rpg) in 1984-85 (1,257 in 25 games) Avg. Season: 50.2

ASSISTS, TEAM

Game: 35 vs. Morningside (Iowa); Jan. 24, 1997 Season: 669 in 2002-03 19.9 in 1995-96 (557 in 28 games) Per Game:

STEALS, TEAM

Game: 28 vs. Minnesota-Morris; Nov. 25, 1995 379 in 2004-05 (28 games) Season:

BLOCKED SHOTS, TEAM

Game: 15 vs. Minnesota-Morris; Dec. 30, 1993 Season: 171 in 1995-96 (28 games)

INDIVIDUAL 30-POINT GAMES (since 1985)

PLAYER	POINTS	OPPONENT	DATE	PLAYER	POINTS	OPPONENT	DATE
Jennifer Johnson	37	at Augustana	Jan. 12, 1985	Laurie Kruse	31	at St. Cloud State (Minn.)	Feb. 23, 1991
Jennifer Johnson	35	vs. South Dakota	Jan. 26, 1985	Laurie Kruse	31	vs. South Dakota	Mar. 1, 1991
Karla Stevenson	33	at Northern State	Dec. 13, 1985	Laurie Kruse	31	vs. Morningside (Iowa)	Mar. 2, 1991
Karla Stevenson	38	at Augustana	Feb. 8, 1986	Rachel Halsrud	33	vs. Nebraska-Omaha	Mar. 5, 1994
Karla Stevenson	33	at Alaska-Fairbanks	Nov. 29, 1986	Erin Reiten	31	at St. Cloud State (Minn.)	Jan. 27, 1995
Karla Stevenson	34	vs. Northwestern (Iowa)	Jan. 2, 1987	Ann Just	30	vs. North Dakota	Jan. 12, 1996
Karla Stevenson	30	at St. Cloud State	Jan. 16, 1987	Ann Just	30	at Morningside (Iowa)	Jan. 19, 1996
Karla Stevenson	35	at College of St. Mary (Neb.)	Jan. 30, 1987	Leah Klaassen	31	vs. Mankato State (Minn.)	Jan. 27, 1996
Karla Stevenson	39	vs. Augustana	Feb. 7, 1987	Leah Klaassen	31	at Augustana	Jan. 4, 1997
Karla Stevenson	31	at South Dakota	Feb. 20, 1987	Angela Swenson	30	vs. Morningside	Jan. 24, 1997
Karla Stevenson	36	vs. North Dakota	Feb. 26, 1987	Angela Swenson	31	vs. Mankato State (Minn.)	Feb. 28, 1997
Karla Stevenson	38	vs. North Dakota State	Feb. 28, 1987	Sherri Brende	31	vs. Northwest Missouri State	Nov. 26, 1999
Deb Van Klei	36	at Augustana	Feb. 13, 1988	Brenda Davis	30	at Bemidji State (Minn.)	Dec. 6, 2002
Lisa Kurtenbach	31	at St. Cloud State (Minn.)	Feb. 19, 1988	Melissa Pater	30	vs. Chadron State (Neb.)	Dec. 20, 2002
Lisa Kurtenbach	31	vs. Angelo State (Texas)	Dec. 9. 1988	Melissa Pater	31	vs. Bentley (Mass.)	Mar. 27, 2003
Deb Van Klei	30	vs. Morningside (Iowa)	Jan. 27, 1989	Megan Vogel	31	vs. North Dakota State	Feb. 4, 2006
Laurie Kruse	36	vs. Concordia (Minn.)	Nov. 27, 1990	Megan Vogel	32	vs. IPFW	Feb. 10, 2007
Laurie Kruse	35	at North Dakota State	Jan. 22, 1991				
Laurie Kruse	30	vs. Mankato State (Minn.)	Jan. 26, 1991				

SINGLE-SEASON LEADERS

600	RING LEADE	:De	_ TO	TAI		ITC							
SEASON	PLAYER	PTS.	YEAR	Home					TOP 10 S				
1966-67	Carolyn Fiscus	109	Fr.	Whitin					SCORIN	IG AVER		5	
1967-68	Sandy Sundstrom	77	Jr.	Artesia	_		No.		PLAYER	YEAR	GP	POINTS	Avg.
1968-69	Pam Kessler	86	Sr.	Brooki	ngs, S.D.		1.		Laurie (Bruns) Kruse	1990-91	26	593	22.8
1969-70	Carolyn Fiscus	222	Sr.	Whitin	g, Iowa		2.		Karla Stevenson	1986-87	29	649	22.3
1970-71	Pat Dobratz	218	Fr.	Sioux I	Falls, S.D		3.		Pat Dobratz	1971-72	19	419	22.1 20.5
1971-72	Pat Dobratz	419	So.		Falls, S.D		4. 5.		Pat Dobratz Melissa Pater	1973-74 2002-03	17 35	349 681	20.5 19.5
1972-73	Pat Dobratz	348	Jr.		Falls, S.D		6.		Pat Dobratz	1972-73	18	348	19.3
1973-74	Pat Dobratz	349	Sr.		Falls, S.D	٠.	7.		Jennifer Johnson	1984-85	25	476	19.0
1974-75	Tanya Crevier	292	So.		on, S.D.		8.		Leah Klaassen	1996-97	27	496	18.4
1975-76	Kris Nelson	269	Jr. Fr.		City, Iowa		9.		Carolyn Fiscus	1966-67	6	109	18.2
1976-77 1977-78	Nancy Joyce Nancy Joyce	315 413	So.		Falls, S.D Falls, S.D		10.		Nancy Joyce	1977-78	23	413	18.0
1978-79	Lorna VandenBerg	261	So.		ngs, S.D.								
1979-80	Nancy Joyce	481	Sr.		Falls, S.D.				TOP 10 S				
1980-81	Cindy Dimmel	337	Sr.	Austin		•	NT -		REBOUND				A
1981-82	Jennifer Johnson	411	Fr.		ud, Minn		No.		PLAYER	YEAR		REBOUNDS	
1982-83	Jennifer Johnson	411	So.		ud, Minn		1.		Nancy Joyce Jennifer Johnson	1976-77 1984-85	23 25	303 321	13.2 12.8
1983-84	Jennifer Johnson	378	Jr.	St. Clo	ud, Minn		2. 3.		Jennifer Johnson Jennifer Johnson	1984-83 1982-83	25 25	284	12.8
1984-85	Jennifer Johnson	476	Sr.	St. Clo	ud, Minn		4.		JoElle Byre	1982-85	27	303	11.8
1985-86	Karla Stevenson	479	Jr.	Hayti,	S.D.		5.		Nancy Joyce	1977-78	23	257	11.2
1986-87	Karla Stevenson	649	Sr.	Hayti,			6.		Kris Nelson	1975-76	21	218	10.4
1987-88	Deb Van Klei	492	Jr.	_	on, Minn.		7.		Nancy Joyce	1978-79	13	135	10.4
1988-89	Deb Van Klei	471	Sr.	_	on, Minn.		8.		Nancy Joyce	1979-80	27	264	9.8
1989-90	Lori Fish	431	Sr.		ud, Minn	•	9.		JoElle Byre	1983-84	16	155	9.7
1990-91	Laurie (Bruns) Kruse	593	Sr. So.	Lennox			10.		Jennifer Johnson	1983-84	25	241	9.6
1991-92 1992-93	Jodi Bergemann Jodi Bergemann	440 322	Jr.		arth, Min arth, Min								
1992-93	Rachel Halsrud	479	Sr.	Bode, I		11.	18. A	Ans	gie Swenson	1996-97	27	468	17.3
1994-95	Dawn Hull	520	Jr.	Sisseto					a Tessier		29	456	15.7
1995-96	Ann Just	408	Sr.		alls, Min	n.			gan Vogel		28	450	16.1
1996-97	Leah Klaassen	496	Jr.		r, Minn.		21. I	Deb	(Veldkamp) Van Klei	1986-87	29	440	15.2
1997-98	Leah Klaassen	422	Sr.	Willma	r, Minn.		J	odi	i Bergemann	1991-92	29	440	15.2
1998-99	Lora Kluis	408	Sr.	Slaytor	, Minn.				gan Vogel		33	438	13.3
	Sherri Brende	436	Jr.	Baltic,					nnon Schlagel		35	438	12.5
2000-01	Angie Loken	320	Sr.		er, Minn.				lle Byre		27	436	16.1
2001-02	Melissa Pater	567	Jr.		d, Minn.				rri Brende		27 37	436	16.1 11.8
2002-03	Melissa Pater	681	Sr.		d, Minn.				nnon Schlagela Kurtenbach		28	435 434	15.5
2003-04	Shannon Schlagel	583	Jr.		nd, S.D.				i Fish		27	434	16.0
2004-05 2005-06	Shannon Schlagel	431 450	Sr. Jr.		nd, S.D. er, Minn.				nnon Schlagel		28	431	15.4
2005-00	Megan Vogel Megan Vogel	542	Sr.		er, Minn.				h Klaassen		27	422	15.6
2007-08	Maria Boever	367	So.		ngton, M	inn.			gan Vogel		28	420	15.0
2008-09	Jennifer Warkenthien	531	Sr.		Lake, S.			-	Dobratz		19	419	22.1
					,		34. N	Var	ncy Joyce	1977-78	23	413	18.0
400	-POINT CLUI	В —	SING	LE S	EAS	NC			nifer Johnson		25	411	16.4
No. PLAYI			EASON	GP	POINTS	Avg.			nifer Johnson		28	411	14.7
	sa Pater			35	681	19.5			1 Just		28	408	14.6
	Stevenson			29	649	22.3			a Kluis		28	408	14.6
	e (Bruns) Kruse			26	593	22.8			gie Swenson		30	407	13.6
	non Schlagel			33	583	17.7			i Fisha Tessier		28 29	402 401	14.4 13.8
	sa Pater			37	567 542	15.3	41. T	lara	a ressier	1900-07	29	401	13.0
	n Vogella Davis			31 35	542 539	17.5 15.4	R	ΕI	BOUNDING L	EADERS	5 — A	VERA	AGE
	fer Warkenthien			35	531	15.4	Seaso		PLAYER -	GP		REB.	Avg.
	ier warkendhen i Hull			30	520	17.3	1975-7		Kris Nelson	21		218	10.4
	la Davis			36	514	14.3	1976-7		Nancy Joyce	23		303	13.2
	Klaassen			27	496	18.4	1977-7	78	Nancy Joyce	23		257	11.1
	Van Klei			30	492	16.4	1978-7	79	Nancy Joyce	13		135	10.3
	Stevenson			27	479	17.7			Lorna VandenBerg	22		189	8.6
Rache	el Halsrud	19	993-94	30	479	16.0	1979-8		Nancy Joyce	27		264	9.8
	y Joyce			27	477	17.6	1980-8		Cindy Dimmel	26		226	8.7
	fer Johnson			25	476	19.0	1981-8		Jennifer Johnson	28		247	8.8
17. Deb \	√an Klei	19	988-89	28	471	16.8	1982-8	55	Jennifer Johnson	25		284	11.8

TEAM RECORDS

_					ECUH				
	REBOUNDING LE				2008-09	Macie Michelson	25	64	2.56
SEASON	PLAYER	GP	REB.	Avg.		(statistics for all seasons prior to 1979	are incomp	plete)	
1983-84	Jennifer Johnson	25	241	9.6		OTEAL LEADERS		/ ED 4 0	_
1984-85	Jennifer Johnson	25	321	12.8		STEAL LEADERS			
1985-86	JoElle Byre	27	303	11.2	SEASON	PLAYER	GP	STEALS	Avg.
1986-87	Deb (Veldcamp) Van Klei	29	235	8.1	1980-81	Mary Jo LeGrand	26	57	2.19
1987-88	Lori Fish	30	211	7.0	1981-82	Lynne Remund	25	63	2.52
1988-89	Lori Fish	28	216	7.7	1982-83	Jennifer Johnson	25	28	1.12
1989-90	Laurie Bruns	25	178	7.1	1983-84	Rita Hurley	25	41	1.64
1990-91	Laurie (Bruns) Kruse	26	235	9.0	1984-85	Karla Stevenson	25	61	2.44
1991-92	Carleen Rose	29	199	6.9	1985-86	Karla Stevenson	27	80	2.96
1992-93	Carleen Rose	27	168	6.2	1986-87	Karla Stevenson	29	91	3.14
1993-94	Jodi Bergemann	30	160	5.3	1987-88	Deb Van Klei	30	72	2.40
1994-95	Dawn Hull	30	215	7.2	1988-89	Lisa Kurtenbach	28	71	2.54
1995-96	Angela Swenson	28	190	6.8	1989-90	Lori Fish	27	93	3.44
1996-97	Lora Kluis	27	194	7.2	1990-91	Rochelle Heirigs	28	70	2.50
1997-98	Leah Klaassen	27	207	7.7	1991-92	Carleen Rose	29	55	1.90
1998-99	Lora Kluis	28	200	7.1	1992-93	Holly Sallden	27	56	2.07
1999-2000		27	219	8.1	1993-94	Ann Just	30	72	2.40
2000-01	Angie Loken	27	222	8.2	1994-95	Erin Reiten	30	74	2.47
2001-02	Melissa Pater	37	307	8.8	1995-96	Erin Reiten	28	106	3.79
2002-03	Melissa Pater	35	285	8.1	1996-97	Beth Ommen	27	58	2.15
2003-04	Megan Vogel	33	269	8.3	1997-98	Leah Klaassen	27	51	1.89
2003-04	Shannon Schlagel	28	183	6.5	1998-99	Lora Kluis	28	56	2.00
2005-06	Megan Vogel	28	178	6.4	1999-2000	Jennifer Sylvester	27	37	1.37
2005-00	Jennifer Warkenthien	31	186	6.0	2000-01	Melissa Pater	27	40	1.48
2000-07	Jennifer Warkenthien	23	151	6.6	2001-02	Shari Johnson	37	67	1.81
2007-08	Jennifer Warkenthien	35	305	8.7	2002-03	Heather Sieler	35	93	2.66
2008-09	(statistics for all seasons prior to 19)			0.7	2003-04	Heather Sieler	33	69	2.09
	(statistics for all seasons prior to 19)	o are incomple	ie)		2004-05	Heather Sieler	28	64	2.29
_	ASSIST LEADER	S - AV	FRAGI	=	2005-06	Heather Sieler	28	55	1.96
SEASON	PLAYER	GP	Assists	Avg.	2006-07	Andrea Verdegan	30	50	1.67
1978-79	Laurel Fornia	22	72	3.27	2007-08	Andrea Verdegan	30	56	1.87
1978-79	Mary Korbel	24	50	2.08	2007-08	Jennifer Warkenthien	35	52	1.49
1980-81	Mary Korbel	26	75	2.88	2008-09				1.49
1981-82		28	124	4.42		(statistics for all seasons prior to 1979	are incomp	piete)	
1981-82	Mary Korbel	26 25	63	2.52	BI OC	KED SHOT LEAD)EDG	- A\/E	BAGE
1982-83	Sue McDonald	25 25	69	2.76	SEASON	PLAYER			Avg.
1983-84	Rita Hurley Michele Greene	23	09	2.70	OLASUN			RIOCEC	AVITA
		25	115				GP	BLOCKS	
		25	115	4.60	1980-81	Cindy Dimmel	26	12	0.46
1985-86	Karla Stevenson	27	132	4.60 4.88	1980-81 1981-82	Cindy Dimmel Jennifer Johnson	26 28	12 20	0.46 0.71
	Karla Stevenson Deb (Veldkamp) Van Klei	27 27	132 132	4.60 4.88 4.88	1980-81 1981-82 1982-83	Cindy Dimmel Jennifer Johnson Jennifer Johnson	26 28 25	12 20 11	0.46 0.71 0.44
1986-87	Karla Stevenson Deb (Veldkamp) Van Klei Lisa Kurtenbach	27 27 29	132 132 117	4.60 4.88 4.88 4.03	1980-81 1981-82	Cindy Dimmel Jennifer Johnson Jennifer Johnson JoElle Byre	26 28 25 16	12 20 11 8	0.46 0.71 0.44 0.50
1986-87 1987-88	Karla Stevenson Deb (Veldkamp) Van Klei Lisa Kurtenbach Deb Van Klei	27 27 29 30	132 132 117 146	4.60 4.88 4.88 4.03 4.86	1980-81 1981-82 1982-83 1983-84	Cindy Dimmel Jennifer Johnson Jennifer Johnson JoElle Byre Fran McGee	26 28 25 16 25	12 20 11 8 8	0.46 0.71 0.44 0.50 0.40
1986-87 1987-88 1988-89	Karla Stevenson Deb (Veldkamp) Van Klei Lisa Kurtenbach Deb Van Klei Deb Van Klei	27 27 29 30 28	132 132 117 146 148	4.60 4.88 4.88 4.03 4.86 5.29	1980-81 1981-82 1982-83 1983-84 1984-85	Cindy Dimmel Jennifer Johnson Jennifer Johnson JoElle Byre Fran McGee Jennifer Johnson	26 28 25 16 25 25	12 20 11 8 8 34	0.46 0.71 0.44 0.50 0.40 1.36
1986-87 1987-88 1988-89 1989-90	Karla Stevenson Deb (Veldkamp) Van Klei Lisa Kurtenbach Deb Van Klei Deb Van Klei Lori Fish	27 27 29 30 28 27	132 132 117 146 148 110	4.60 4.88 4.88 4.03 4.86 5.29 4.07	1980-81 1981-82 1982-83 1983-84 1984-85 1985-86	Cindy Dimmel Jennifer Johnson Jennifer Johnson JoElle Byre Fran McGee Jennifer Johnson JoElle Byre	26 28 25 16 25 25 27	12 20 11 8 8 34 20	0.46 0.71 0.44 0.50 0.40 1.36 0.74
1986-87 1987-88 1988-89 1989-90 1990-91	Karla Stevenson Deb (Veldkamp) Van Klei Lisa Kurtenbach Deb Van Klei Deb Van Klei Lori Fish Holly Sallden	27 27 29 30 28 27 28	132 132 117 146 148 110 164	4.60 4.88 4.88 4.03 4.86 5.29 4.07 5.86	1980-81 1981-82 1982-83 1983-84 1984-85 1985-86 1986-87	Cindy Dimmel Jennifer Johnson Jennifer Johnson JoElle Byre Fran McGee Jennifer Johnson JoElle Byre Tara Tessier	26 28 25 16 25 25 27 29	12 20 11 8 8 34 20 25	0.46 0.71 0.44 0.50 0.40 1.36 0.74 0.86
1986-87 1987-88 1988-89 1989-90 1990-91 1991-92	Karla Stevenson Deb (Veldkamp) Van Klei Lisa Kurtenbach Deb Van Klei Deb Van Klei Lori Fish Holly Sallden Holly Sallden	27 27 29 30 28 27 28 29	132 132 117 146 148 110 164 151	4.60 4.88 4.88 4.03 4.86 5.29 4.07 5.86 5.21	1980-81 1981-82 1982-83 1983-84 1984-85 1985-86 1986-87 1987-88	Cindy Dimmel Jennifer Johnson Jennifer Johnson JoElle Byre Fran McGee Jennifer Johnson JoElle Byre Tara Tessier Tara Tessier	26 28 25 16 25 25 27 29 29	12 20 11 8 8 34 20 25 43	0.46 0.71 0.44 0.50 0.40 1.36 0.74 0.86 1.48
1986-87 1987-88 1988-89 1989-90 1990-91 1991-92 1992-93	Karla Stevenson Deb (Veldkamp) Van Klei Lisa Kurtenbach Deb Van Klei Deb Van Klei Lori Fish Holly Sallden Holly Sallden Holly Sallden	27 27 29 30 28 27 28 29 27	132 132 117 146 148 110 164 151 145	4.60 4.88 4.88 4.03 4.86 5.29 4.07 5.86 5.21 5.37	1980-81 1981-82 1982-83 1983-84 1984-85 1985-86 1986-87 1987-88 1988-89	Cindy Dimmel Jennifer Johnson Jennifer Johnson JoElle Byre Fran McGee Jennifer Johnson JoElle Byre Tara Tessier Tara Tessier Laurie (Bruns) Kruse	26 28 25 16 25 25 27 29 29 28	12 20 11 8 8 34 20 25 43 22	0.46 0.71 0.44 0.50 0.40 1.36 0.74 0.86 1.48 0.79
1986-87 1987-88 1988-89 1989-90 1990-91 1991-92	Karla Stevenson Deb (Veldkamp) Van Klei Lisa Kurtenbach Deb Van Klei Deb Van Klei Lori Fish Holly Sallden Holly Sallden Holly Sallden Ann Just	27 27 29 30 28 27 28 29 27 30	132 132 117 146 148 110 164 151 145 125	4.60 4.88 4.88 4.03 4.86 5.29 4.07 5.86 5.21 5.37 4.16	1980-81 1981-82 1982-83 1983-84 1984-85 1985-86 1986-87 1987-88 1988-89 1989-90	Cindy Dimmel Jennifer Johnson Jennifer Johnson JoElle Byre Fran McGee Jennifer Johnson JoElle Byre Tara Tessier Tara Tessier Laurie (Bruns) Kruse Kris Hiemstra	26 28 25 16 25 25 27 29 29 28 27	12 20 11 8 8 34 20 25 43 22 15	0.46 0.71 0.44 0.50 0.40 1.36 0.74 0.86 1.48 0.79
1986-87 1987-88 1988-89 1989-90 1990-91 1991-92 1992-93 1993-94	Karla Stevenson Deb (Veldkamp) Van Klei Lisa Kurtenbach Deb Van Klei Deb Van Klei Lori Fish Holly Sallden Holly Sallden Holly Sallden Ann Just Erin Reiten	27 27 29 30 28 27 28 29 27 30 30	132 132 117 146 148 110 164 151 145 125 125	4.60 4.88 4.88 4.03 4.86 5.29 4.07 5.86 5.21 5.37 4.16 4.16	1980-81 1981-82 1982-83 1983-84 1984-85 1985-86 1986-87 1987-88 1988-89 1989-90 1990-91	Cindy Dimmel Jennifer Johnson Jennifer Johnson JoElle Byre Fran McGee Jennifer Johnson JoElle Byre Tara Tessier Tara Tessier Laurie (Bruns) Kruse Kris Hiemstra Laurie (Bruns) Kruse	26 28 25 16 25 25 27 29 29 28 27 26	12 20 11 8 8 34 20 25 43 22 15 24	0.46 0.71 0.44 0.50 0.40 1.36 0.74 0.86 1.48 0.79 0.56 0.92
1986-87 1987-88 1988-89 1989-90 1990-91 1991-92 1992-93 1993-94	Karla Stevenson Deb (Veldkamp) Van Klei Lisa Kurtenbach Deb Van Klei Deb Van Klei Lori Fish Holly Sallden Holly Sallden Holly Sallden Ann Just Erin Reiten Erin Reiten	27 27 29 30 28 27 28 29 27 30 30 30	132 132 117 146 148 110 164 151 145 125 125 138	4.60 4.88 4.88 4.03 4.86 5.29 4.07 5.86 5.21 5.37 4.16 4.16 4.60	1980-81 1981-82 1982-83 1983-84 1984-85 1985-86 1986-87 1987-88 1988-89 1989-90 1990-91 1991-92	Cindy Dimmel Jennifer Johnson Jennifer Johnson JoElle Byre Fran McGee Jennifer Johnson JoElle Byre Tara Tessier Tara Tessier Laurie (Bruns) Kruse Kris Hiemstra Laurie (Bruns) Kruse Carleen Rose	26 28 25 16 25 25 27 29 29 28 27 26 29	12 20 11 8 8 34 20 25 43 22 15 24 20	0.46 0.71 0.44 0.50 0.40 1.36 0.74 0.86 1.48 0.79 0.56 0.92
1986-87 1987-88 1988-89 1989-90 1990-91 1991-92 1992-93 1993-94	Karla Stevenson Deb (Veldkamp) Van Klei Lisa Kurtenbach Deb Van Klei Deb Van Klei Lori Fish Holly Sallden Holly Sallden Holly Sallden Ann Just Erin Reiten Erin Reiten	27 27 29 30 28 27 28 29 27 30 30 30 28	132 132 117 146 148 110 164 151 145 125 125 138 170	4.60 4.88 4.88 4.03 4.86 5.29 4.07 5.86 5.21 5.37 4.16 4.16 4.60 6.07	1980-81 1981-82 1982-83 1983-84 1984-85 1985-86 1986-87 1987-88 1988-89 1989-90 1990-91 1991-92	Cindy Dimmel Jennifer Johnson Jennifer Johnson JoElle Byre Fran McGee Jennifer Johnson JoElle Byre Tara Tessier Tara Tessier Laurie (Bruns) Kruse Kris Hiemstra Laurie (Bruns) Kruse Carleen Rose Carleen Rose	26 28 25 16 25 25 27 29 29 28 27 26 29 27	12 20 11 8 8 34 20 25 43 22 15 24 20 24	0.46 0.71 0.44 0.50 0.40 1.36 0.74 0.86 1.48 0.79 0.56 0.92 0.70
1986-87 1987-88 1988-89 1989-90 1990-91 1991-92 1992-93 1993-94 1994-95 1995-96 1996-97	Karla Stevenson Deb (Veldkamp) Van Klei Lisa Kurtenbach Deb Van Klei Deb Van Klei Lori Fish Holly Sallden Holly Sallden Holly Sallden Erin Reiten Erin Reiten Beth Ommen	27 27 29 30 28 27 28 29 27 30 30 30 28 27	132 132 117 146 148 110 164 151 145 125 125 138 170 169	4.60 4.88 4.88 4.03 4.86 5.29 4.07 5.86 5.21 5.37 4.16 4.16 4.60 6.07 6.25	1980-81 1981-82 1982-83 1983-84 1984-85 1985-86 1986-87 1987-88 1988-89 1989-90 1990-91 1991-92 1992-93 1993-94	Cindy Dimmel Jennifer Johnson Jennifer Johnson JoElle Byre Fran McGee Jennifer Johnson JoElle Byre Tara Tessier Tara Tessier Laurie (Bruns) Kruse Kris Hiemstra Laurie (Bruns) Kruse Carleen Rose Carleen Rose Gina Mouw	26 28 25 16 25 25 27 29 29 28 27 26 29 27 30	12 20 11 8 8 34 20 25 43 22 15 24 20 24 52	0.46 0.71 0.44 0.50 0.40 1.36 0.74 0.86 1.48 0.79 0.56 0.92 0.70 0.89 1.73
1986-87 1987-88 1988-89 1989-90 1990-91 1991-92 1992-93 1993-94 1994-95 1995-96 1996-97 1997-98	Karla Stevenson Deb (Veldkamp) Van Klei Lisa Kurtenbach Deb Van Klei Deb Van Klei Lori Fish Holly Sallden Holly Sallden Holly Sallden Erin Reiten Erin Reiten Beth Ommen Jennifer Sylvester	27 27 29 30 28 27 28 29 27 30 30 30 28 27 27	132 132 117 146 148 110 164 151 145 125 125 138 170 169 88	4.60 4.88 4.88 4.03 4.86 5.29 4.07 5.86 5.21 5.37 4.16 4.16 4.60 6.07 6.25 3.26	1980-81 1981-82 1982-83 1983-84 1984-85 1985-86 1986-87 1987-88 1988-89 1989-90 1990-91 1991-92 1992-93 1993-94 1994-95	Cindy Dimmel Jennifer Johnson Jennifer Johnson JoElle Byre Fran McGee Jennifer Johnson JoElle Byre Tara Tessier Tara Tessier Laurie (Bruns) Kruse Kris Hiemstra Laurie (Bruns) Kruse Carleen Rose Carleen Rose Gina Mouw Gina Mouw	26 28 25 16 25 25 27 29 29 28 27 26 29 27 30 30	12 20 11 8 8 8 34 20 25 43 22 15 24 20 24 52 66	0.46 0.71 0.44 0.50 0.40 1.36 0.74 0.86 1.48 0.79 0.56 0.92 0.70 0.89 1.73 2.20
1986-87 1987-88 1988-89 1989-90 1990-91 1991-92 1992-93 1993-94 1994-95 1995-96 1996-97 1997-98 1998-99	Karla Stevenson Deb (Veldkamp) Van Klei Lisa Kurtenbach Deb Van Klei Deb Van Klei Lori Fish Holly Sallden Holly Sallden Holly Sallden Erin Reiten Erin Reiten Erin Reiten Beth Ommen Jennifer Sylvester	27 27 29 30 28 27 28 29 27 30 30 30 28 27 27 27	132 132 117 146 148 110 164 151 145 125 125 138 170 169 88 128	4.60 4.88 4.88 4.03 4.86 5.29 4.07 5.86 5.21 5.37 4.16 4.16 4.60 6.07 6.25 3.26 4.57	1980-81 1981-82 1982-83 1983-84 1984-85 1985-86 1986-87 1987-88 1988-89 1989-90 1990-91 1991-92 1992-93 1993-94 1994-95 1995-96	Cindy Dimmel Jennifer Johnson Jennifer Johnson JoElle Byre Fran McGee Jennifer Johnson JoElle Byre Tara Tessier Tara Tessier Laurie (Bruns) Kruse Kris Hiemstra Laurie (Bruns) Kruse Carleen Rose Carleen Rose Gina Mouw Gina Mouw Gina Mouw	26 28 25 16 25 25 27 29 29 28 27 26 29 27 30 30 28	12 20 11 8 8 8 34 20 25 43 22 15 24 20 24 52 66 60	0.46 0.71 0.44 0.50 0.40 1.36 0.74 0.86 1.48 0.79 0.56 0.92 0.70 0.89 1.73 2.20 2.14
1986-87 1987-88 1988-89 1989-90 1990-91 1991-92 1992-93 1993-94 1994-95 1995-96 1996-97 1997-98 1998-99 1999-2000	Karla Stevenson Deb (Veldkamp) Van Klei Lisa Kurtenbach Deb Van Klei Deb Van Klei Lori Fish Holly Sallden Holly Sallden Holly Sallden Erin Reiten Erin Reiten Erin Reiten Beth Ommen Jennifer Sylvester Jennifer Sylvester	27 27 29 30 28 27 28 29 27 30 30 30 28 27 27 28 27	132 132 117 146 148 110 164 151 145 125 125 138 170 169 88 128 163	4.60 4.88 4.88 4.03 4.86 5.29 4.07 5.86 5.21 5.37 4.16 4.16 4.60 6.07 6.25 3.26 4.57 6.04	1980-81 1981-82 1982-83 1983-84 1984-85 1985-86 1986-87 1987-88 1988-89 1989-90 1990-91 1991-92 1992-93 1993-94 1994-95 1995-96 1996-97	Cindy Dimmel Jennifer Johnson Jennifer Johnson JoElle Byre Fran McGee Jennifer Johnson JoElle Byre Tara Tessier Tara Tessier Laurie (Bruns) Kruse Kris Hiemstra Laurie (Bruns) Kruse Carleen Rose Carleen Rose Gina Mouw Gina Mouw Angela Swenson	26 28 25 16 25 25 27 29 29 28 27 26 29 27 30 30 28 27	12 20 11 8 8 8 34 20 25 43 22 15 24 20 24 52 66 60 40	0.46 0.71 0.44 0.50 0.40 1.36 0.74 0.86 1.48 0.79 0.56 0.92 0.70 0.89 1.73 2.20 2.14 1.48
1986-87 1987-88 1988-89 1989-90 1990-91 1991-92 1992-93 1993-94 1994-95 1995-96 1996-97 1997-98 1998-99 1999-2000 2000-01	Karla Stevenson Deb (Veldkamp) Van Klei Lisa Kurtenbach Deb Van Klei Deb Van Klei Lori Fish Holly Sallden Holly Sallden Holly Sallden Ann Just Erin Reiten Erin Reiten Erin Reiten Beth Ommen Jennifer Sylvester Jennifer Sylvester Shari Johnson	27 27 29 30 28 27 28 29 27 30 30 30 30 28 27 27 28 27	132 132 117 146 148 110 164 151 145 125 125 138 170 169 88 128 163 95	4.60 4.88 4.88 4.03 4.86 5.29 4.07 5.86 5.21 5.37 4.16 4.16 4.60 6.07 6.25 3.26 4.57 6.04 3.52	1980-81 1981-82 1982-83 1983-84 1984-85 1985-86 1986-87 1987-88 1988-89 1989-90 1990-91 1991-92 1992-93 1993-94 1994-95 1995-96 1996-97 1997-98	Cindy Dimmel Jennifer Johnson Jennifer Johnson JoElle Byre Fran McGee Jennifer Johnson JoElle Byre Tara Tessier Tara Tessier Laurie (Bruns) Kruse Kris Hiemstra Laurie (Bruns) Kruse Carleen Rose Carleen Rose Gina Mouw Gina Mouw Gina Mouw Angela Swenson Lora Kluis	26 28 25 16 25 25 27 29 29 28 27 26 29 27 30 30 28 27 27	12 20 11 8 8 8 34 20 25 43 22 15 24 20 24 52 66 60 40 31	0.46 0.71 0.44 0.50 0.40 1.36 0.74 0.86 1.48 0.79 0.56 0.92 0.70 0.89 1.73 2.20 2.14 1.48 1.15
1986-87 1987-88 1988-89 1989-90 1990-91 1991-92 1992-93 1993-94 1994-95 1995-96 1996-97 1997-98 1998-99 1999-2000 2000-01 2001-02	Karla Stevenson Deb (Veldkamp) Van Klei Lisa Kurtenbach Deb Van Klei Deb Van Klei Lori Fish Holly Sallden Holly Sallden Holly Sallden Ann Just Erin Reiten Erin Reiten Erin Reiten Beth Ommen Jennifer Sylvester Jennifer Sylvester Shari Johnson Shari Johnson	27 27 29 30 28 27 28 29 27 30 30 30 30 28 27 27 28 27 27 35	132 132 117 146 148 110 164 151 145 125 125 138 170 169 88 128 163 95 112	4.60 4.88 4.88 4.03 4.86 5.29 4.07 5.86 5.21 5.37 4.16 4.16 4.60 6.07 6.25 3.26 4.57 6.04 3.52 3.20	1980-81 1981-82 1982-83 1983-84 1984-85 1985-86 1986-87 1987-88 1988-89 1989-90 1990-91 1991-92 1992-93 1993-94 1994-95 1995-96 1996-97 1997-98 1998-99	Cindy Dimmel Jennifer Johnson Jennifer Johnson JoElle Byre Fran McGee Jennifer Johnson JoElle Byre Tara Tessier Tara Tessier Laurie (Bruns) Kruse Kris Hiemstra Laurie (Bruns) Kruse Carleen Rose Carleen Rose Gina Mouw Gina Mouw Gina Mouw Angela Swenson Lora Kluis Lora Kluis	26 28 25 16 25 25 27 29 29 28 27 26 29 27 30 30 28 27 27 28	12 20 11 8 8 8 34 20 25 43 22 15 24 20 24 52 66 60 40 31 41	0.46 0.71 0.44 0.50 0.40 1.36 0.74 0.86 1.48 0.79 0.56 0.92 0.70 0.89 1.73 2.20 2.14 1.48 1.15 1.46
1986-87 1987-88 1988-89 1989-90 1990-91 1991-92 1992-93 1993-94 1994-95 1995-96 1996-97 1997-98 1998-99 1999-2000 2000-01 2001-02 2002-03	Karla Stevenson Deb (Veldkamp) Van Klei Lisa Kurtenbach Deb Van Klei Deb Van Klei Lori Fish Holly Sallden Holly Sallden Holly Sallden Ann Just Erin Reiten Erin Reiten Erin Reiten Beth Ommen Jennifer Sylvester Jennifer Sylvester Jennifer Sylvester Shari Johnson Shari Johnson Stacie Cizek	27 27 29 30 28 27 28 29 27 30 30 30 30 28 27 27 27 28 27 27 35 35	132 132 117 146 148 110 164 151 145 125 125 138 170 169 88 128 163 95 112 130	4.60 4.88 4.88 4.03 4.86 5.29 4.07 5.86 5.21 5.37 4.16 4.16 4.60 6.07 6.25 3.26 4.57 6.04 3.52 3.20 3.71	1980-81 1981-82 1982-83 1983-84 1984-85 1985-86 1986-87 1987-88 1988-89 1989-90 1990-91 1991-92 1992-93 1993-94 1994-95 1995-96 1996-97 1997-98 1998-99 1999-2000	Cindy Dimmel Jennifer Johnson Jennifer Johnson JoElle Byre Fran McGee Jennifer Johnson JoElle Byre Tara Tessier Tara Tessier Laurie (Bruns) Kruse Kris Hiemstra Laurie (Bruns) Kruse Carleen Rose Carleen Rose Gina Mouw Gina Mouw Gina Mouw Angela Swenson Lora Kluis Lora Kluis Mandy Koupal	26 28 25 16 25 25 27 29 29 28 27 26 29 27 30 30 28 27 27 28 27	12 20 11 8 8 8 34 20 25 43 22 15 24 20 24 52 66 60 40 31 41 23	0.46 0.71 0.44 0.50 0.40 1.36 0.74 0.86 1.48 0.79 0.56 0.92 0.70 0.89 1.73 2.20 2.14 1.48 1.15 1.46 0.85
1986-87 1987-88 1988-89 1989-90 1990-91 1991-92 1992-93 1993-94 1994-95 1995-96 1996-97 1997-98 1998-99 1999-2000 2000-01 2001-02 2002-03 2003-04	Karla Stevenson Deb (Veldkamp) Van Klei Lisa Kurtenbach Deb Van Klei Deb Van Klei Lori Fish Holly Sallden Holly Sallden Holly Sallden Ann Just Erin Reiten Erin Reiten Erin Reiten Beth Ommen Jennifer Sylvester Jennifer Sylvester Jennifer Sylvester Shari Johnson Shari Johnson Stacie Cizek Heather Sieler	27 27 29 30 28 27 28 29 27 30 30 30 30 28 27 27 27 28 27 27 35 35 33	132 132 117 146 148 110 164 151 145 125 125 138 170 169 88 128 163 95 112 130 124	4.60 4.88 4.88 4.03 4.86 5.29 4.07 5.86 5.21 5.37 4.16 4.16 4.60 6.07 6.25 3.26 4.57 6.04 3.52 3.20 3.71 3.76	1980-81 1981-82 1982-83 1983-84 1984-85 1985-86 1986-87 1987-88 1988-89 1989-90 1990-91 1991-92 1992-93 1993-94 1994-95 1995-96 1996-97 1997-98 1998-99 1999-2000 2000-01	Cindy Dimmel Jennifer Johnson Jennifer Johnson JoElle Byre Fran McGee Jennifer Johnson JoElle Byre Tara Tessier Tara Tessier Laurie (Bruns) Kruse Kris Hiemstra Laurie (Bruns) Kruse Carleen Rose Carleen Rose Gina Mouw Gina Mouw Gina Mouw Angela Swenson Lora Kluis Lora Kluis Mandy Koupal Angie Loken	26 28 25 16 25 25 27 29 29 28 27 26 29 27 30 30 28 27 27 28 27 27 28 27 27 27 29 29 27 29 27 29 29 27 27 29 27 27 27 27 27 27 27 27 27 27 27 27 27	12 20 11 8 8 8 34 20 25 43 22 15 24 20 24 52 66 60 40 31 41 23 37	0.46 0.71 0.44 0.50 0.40 1.36 0.74 0.86 1.48 0.79 0.56 0.92 0.70 0.89 1.73 2.20 2.14 1.48 1.15 1.46 0.85 1.37
1986-87 1987-88 1988-89 1989-90 1990-91 1991-92 1992-93 1993-94 1994-95 1995-96 1996-97 1997-98 1998-99 1999-2000 2000-01 2001-02 2002-03	Karla Stevenson Deb (Veldkamp) Van Klei Lisa Kurtenbach Deb Van Klei Deb Van Klei Lori Fish Holly Sallden Holly Sallden Holly Sallden Ann Just Erin Reiten Erin Reiten Erin Reiten Beth Ommen Jennifer Sylvester Jennifer Sylvester Jennifer Sylvester Shari Johnson Shari Johnson Stacie Cizek	27 27 29 30 28 27 28 29 27 30 30 30 30 28 27 27 27 28 27 27 35 35	132 132 117 146 148 110 164 151 145 125 125 138 170 169 88 128 163 95 112 130	4.60 4.88 4.88 4.03 4.86 5.29 4.07 5.86 5.21 5.37 4.16 4.16 4.60 6.07 6.25 3.26 4.57 6.04 3.52 3.20 3.71 3.76 3.57	1980-81 1981-82 1982-83 1983-84 1984-85 1985-86 1986-87 1987-88 1988-89 1989-90 1990-91 1991-92 1992-93 1993-94 1994-95 1995-96 1996-97 1997-98 1998-99 1999-2000	Cindy Dimmel Jennifer Johnson Jennifer Johnson JoElle Byre Fran McGee Jennifer Johnson JoElle Byre Tara Tessier Tara Tessier Laurie (Bruns) Kruse Kris Hiemstra Laurie (Bruns) Kruse Carleen Rose Carleen Rose Gina Mouw Gina Mouw Gina Mouw Angela Swenson Lora Kluis Lora Kluis Mandy Koupal	26 28 25 16 25 25 27 29 29 28 27 26 29 27 30 30 28 27 27 28 27 27 36	12 20 11 8 8 8 34 20 25 43 22 15 24 20 24 52 66 60 40 31 41 23	0.46 0.71 0.44 0.50 0.40 1.36 0.74 0.86 1.48 0.79 0.56 0.92 0.70 0.89 1.73 2.20 2.14 1.48 1.15 1.46 0.85
1986-87 1987-88 1988-89 1989-90 1990-91 1991-92 1992-93 1993-94 1994-95 1995-96 1996-97 1997-98 1998-99 1999-2000 2000-01 2001-02 2002-03 2003-04	Karla Stevenson Deb (Veldkamp) Van Klei Lisa Kurtenbach Deb Van Klei Deb Van Klei Lori Fish Holly Sallden Holly Sallden Holly Sallden Ann Just Erin Reiten Erin Reiten Erin Reiten Beth Ommen Jennifer Sylvester Jennifer Sylvester Jennifer Sylvester Shari Johnson Shari Johnson Stacie Cizek Heather Sieler	27 27 29 30 28 27 28 29 27 30 30 30 30 28 27 27 27 28 27 27 35 35 33	132 132 117 146 148 110 164 151 145 125 125 138 170 169 88 128 163 95 112 130 124	4.60 4.88 4.88 4.03 4.86 5.29 4.07 5.86 5.21 5.37 4.16 4.16 4.60 6.07 6.25 3.26 4.57 6.04 3.52 3.20 3.71 3.76 3.57 3.29	1980-81 1981-82 1982-83 1983-84 1984-85 1985-86 1986-87 1987-88 1988-89 1989-90 1990-91 1991-92 1992-93 1993-94 1994-95 1995-96 1996-97 1997-98 1998-99 1999-2000 2000-01	Cindy Dimmel Jennifer Johnson Jennifer Johnson JoElle Byre Fran McGee Jennifer Johnson JoElle Byre Tara Tessier Tara Tessier Laurie (Bruns) Kruse Kris Hiemstra Laurie (Bruns) Kruse Carleen Rose Carleen Rose Gina Mouw Gina Mouw Gina Mouw Angela Swenson Lora Kluis Lora Kluis Mandy Koupal Angie Loken	26 28 25 16 25 25 27 29 29 28 27 26 29 27 30 30 28 27 27 28 27 27 28 27 27 27 29 29 27 29 27 29 29 27 27 29 27 27 27 27 27 27 27 27 27 27 27 27 27	12 20 11 8 8 8 34 20 25 43 22 15 24 20 24 52 66 60 40 31 41 23 37 27	0.46 0.71 0.44 0.50 0.40 1.36 0.74 0.86 1.48 0.79 0.56 0.92 0.70 0.89 1.73 2.20 2.14 1.48 1.15 1.46 0.85 1.37
1986-87 1987-88 1988-89 1989-90 1990-91 1991-92 1992-93 1993-94 1994-95 1995-96 1996-97 1997-98 1998-99 1999-2000 2000-01 2001-02 2002-03 2003-04 2004-05	Karla Stevenson Deb (Veldkamp) Van Klei Lisa Kurtenbach Deb Van Klei Deb Van Klei Lori Fish Holly Sallden Holly Sallden Holly Sallden Ann Just Erin Reiten Erin Reiten Erin Reiten Beth Ommen Jennifer Sylvester Jennifer Sylvester Jennifer Sylvester Shari Johnson Shari Johnson Stacie Cizek Heather Sieler	27 27 29 30 28 27 28 29 27 30 30 30 30 28 27 27 27 28 27 27 35 35 33 28	132 132 117 146 148 110 164 151 145 125 125 138 170 169 88 128 163 95 112 130 124 100	4.60 4.88 4.88 4.03 4.86 5.29 4.07 5.86 5.21 5.37 4.16 4.16 4.60 6.07 6.25 3.26 4.57 6.04 3.52 3.20 3.71 3.76 3.57	1980-81 1981-82 1982-83 1983-84 1984-85 1985-86 1986-87 1987-88 1988-89 1989-90 1990-91 1991-92 1992-93 1993-94 1994-95 1995-96 1996-97 1997-98 1998-99 1999-2000 2000-01 2001-02	Cindy Dimmel Jennifer Johnson Jennifer Johnson JoElle Byre Fran McGee Jennifer Johnson JoElle Byre Tara Messier Tara Tessier Tara Tessier Laurie (Bruns) Kruse Kris Hiemstra Laurie (Bruns) Kruse Carleen Rose Carleen Rose Gina Mouw Gina Mouw Gina Mouw Angela Swenson Lora Kluis Lora Kluis Mandy Koupal Angie Loken Sarita DeBoer	26 28 25 16 25 25 27 29 29 28 27 26 29 27 30 30 28 27 27 28 27 27 36	12 20 11 8 8 8 34 20 25 43 22 15 24 20 24 52 66 60 40 31 41 23 37 27	0.46 0.71 0.44 0.50 0.40 1.36 0.74 0.86 1.48 0.79 0.56 0.92 0.70 0.89 1.73 2.20 2.14 1.48 1.15 1.46 0.85 1.37 0.75
1986-87 1987-88 1988-89 1989-90 1990-91 1991-92 1992-93 1993-94 1994-95 1995-96 1996-97 1997-98 1998-99 1999-2000 2000-01 2001-02 2002-03 2003-04 2004-05 2005-06	Karla Stevenson Deb (Veldkamp) Van Klei Lisa Kurtenbach Deb Van Klei Deb Van Klei Lori Fish Holly Sallden Holly Sallden Holly Sallden Ann Just Erin Reiten Erin Reiten Erin Reiten Beth Ommen Jennifer Sylvester Jennifer Sylvester Jennifer Sylvester Shari Johnson Shari Johnson Stacie Cizek Heather Sieler Heather Sieler	27 27 29 30 28 27 28 29 27 30 30 30 30 28 27 27 28 27 27 28 27 28 27 28 29 27 28 28 29 27 28 28 29 27 28 28 29 27 28 28 28 28 28 28 28 28 28 28 28 28 28	132 132 117 146 148 110 164 151 145 125 125 138 170 169 88 128 163 95 112 130 124 100 92	4.60 4.88 4.88 4.03 4.86 5.29 4.07 5.86 5.21 5.37 4.16 4.16 4.60 6.07 6.25 3.26 4.57 6.04 3.52 3.20 3.71 3.76 3.57 3.29	1980-81 1981-82 1982-83 1983-84 1984-85 1985-86 1986-87 1987-88 1988-89 1989-90 1990-91 1991-92 1992-93 1993-94 1994-95 1995-96 1996-97 1997-98 1998-99 1999-2000 2000-01 2001-02 2002-03	Cindy Dimmel Jennifer Johnson Jennifer Johnson JoElle Byre Fran McGee Jennifer Johnson JoElle Byre Tara Messier Tara Tessier Tara Tessier Laurie (Bruns) Kruse Kris Hiemstra Laurie (Bruns) Kruse Carleen Rose Carleen Rose Carleen Rose Gina Mouw Gina Mouw Gina Mouw Angela Swenson Lora Kluis Lora Kluis Mandy Koupal Angie Loken Sarita DeBoer Melissa Pater	26 28 25 16 25 25 27 29 29 28 27 26 29 27 30 30 28 27 27 28 27 27 36 35	12 20 11 8 8 8 34 20 25 43 22 15 24 20 24 52 66 60 40 31 41 23 37 27	0.46 0.71 0.44 0.50 0.40 1.36 0.74 0.86 1.48 0.79 0.56 0.92 0.70 0.89 1.73 2.20 2.14 1.48 1.15 1.46 0.85 1.37 0.75 0.77

BL	OCKED SHOT	LEADE	RS (co	nt.)
SEASON	PLAYER	GP	BLOCKS	Avg.
2005-06	Courtney Grimsrud	23	19	0.83
2006-07	Courtney Grimsrud	31	46	1.48
2007-08	Courtney Grimsrud	30	42	1.40
2008-09	Jennifer Warkenthien	35	41	1.17
	(statistics for all seasons prior to 1981	are incomplete)		

FIELD GOAL PERCENTAGE LEADERS

	D COAL PLNOLIN			
SEASON	PLAYER	GP	FGM-FGA	Pct.
1979-80	Nancy Joyce	27	185-322	.575
1980-81	Tammy Wiedenfeld	26	115-205	.561
1981-82	Jennifer Johnson	28	162-294	.551
1982-83	Jennifer Johnson	25	173-302	.573
1983-84	Jennifer Johnson	25	163-275	.593
1984-85	Jennifer Johnson	25	190-338	.562
1985-86	JoElle Byre	27	171-304	.562
1986-87	Tara Tessier	29	151-301	.501
1987-88	Tara Tessier	29	158-299	.528
1988-89	Laurie Bruns	28	107-209	.512
1989-90	Laurie Bruns	27	137-249	.550
1990-91	Laurie (Bruns) Kruse	26	226-448	.504
1991-92	Jodi Bergemann	29	183-347	.527
1992-93	Jodi Bergemann	27	135-238	.567
1993-94	Erin Reiten	30	127-240	.529
1994-95	Erin Reiten	30	168-309	.544
1995-96	Erin Reiten	28	151-264	.572
1996-97	Lora Kluis	27	128-244	.525
1997-98	Lora Kluis	27	158-310	.510
1998-99	Angie Loken	28	54-107	.505
1999-2000	Melissa Pater	27	71-127	.559
2000-01	Melissa Pater	27	128-242	.529
2001-02	Melissa Pater	37	210-401	.524
2002-03	Melissa Pater	35	267-411	^.650
2003-04	Shannon Schlagel	33	216-424	.509
2004-05	Sarita DeBoer	28	107-211	.507
2005-06	Christina Gilbert	28	88-202	.436
2006-07	Stacie Oistad	17	32-64	.500
2007-08	Maria Boever	30	139-261	.533
2008-09	Jennifer Warkenthien	35	187-361	.518
	^ led NCAA Division II			

FREE THROW PERCENTAGE LEADERS

	(MIN. 2.5 ATTEMPTS	S PER G	AME)	
SEASON	PLAYER	GP	FTM-FTA	Pct.
1979-80	Jeanie Rettig	27	51-68	.750
1980-81	Jeanie Rettig	25	49-68	.721
1981-82	Carla Brouwer	28	62-85	.729
1982-83	Lynne Remund	22	42-50	*.840
1983-84	Rita Hurley	25	46-64	.719
1984-85	Karla Stevenson	25	56-76	.736
1985-86	Karla Stevenson	27	77-112	.687
1986-87	Karla Stevenson	29	109-141	.731
1987-88	Lisa Kurtenbach	30	73-88	.829
1988-89	Deb Van Klei	28	115-161	.714
1989-90	Laurie Bruns	27	100-134	.746
1990-91	Laurie (Bruns) Kruse	26	141-198	.712
1991-92	Carleen Rose	29	90-119	.756
1992-93	Jodi Bergemann	27	52-76	.684
1993-94	Rachel Halsrud	30	77-94	.819
1994-95	Beth Ommen	30	69-93	.742
1995-96	Ann Just	28	61-78	.782
1996-97	Leah Klaassen	27	82-108	.759
1997-98	Sherri Brende	27	80-97	.825
1998-99	Jennifer Sylvester	28	77-95	.811

1999-2000	Sherri Brende	27	87-108	.806
2000-01	Shari Johnson	27	76-94	.809
2001-02	Melissa Pater	37	137-175	.783
2002-03	Melissa Pater	35	134-171	.784
2003-04	Brenda Davis	30	81-106	.764
2004-05	Megan Vogel	28	97-125	.776
2005-06	Megan Vogel	28	138-173	.798
2006-07	Megan Vogel	31	154-190	.811
2007-08	Jennifer Warkenthien	23	88-109	.807
2008-09	Jennifer Warkenthien	35	129-157	.822
* Did not have	anaugh attampte but would have	a lad team even if	number chy o	f analifyin

^{*} Did not have enough attempts, but would have led team even if number shy of qualifying mark were all misses

3-POINT LEADERS — AVERAGE

SEASON	PLAYER	GP	3-POINT FG	Avg.
1987-88	Lisa Kurtenbach	30	72	2.40
1988-89	Lisa Kurtenbach	28	107	3.82
1989-90	Jackie Mills	27	7	0.26
1990-91	Rachel Halsrud	27	28	1.04
1991-92	Rachel Halsrud	29	31	1.07
1992-93	Ann Just	27	21	0.78
1993-94	Rachel Halsrud	30	64	2.13
1994-95	Ann Just	30	55	1.83
1995-96	Ann Just	28	65	2.32
1996-97	Beth Ommen	27	44	1.63
1997-98	Sherri Brende	27	41	1.52
1998-99	Sherri Brende	28	65	2.32
1999-2000	Sherri Brende	27	61	2.26
2000-01	Sherri Brende	27	46	1.70
2001-02	Brenda Davis	36	75	2.08
2002-03	Brenda Davis	35	86	2.46
2003-04	Brenda Davis	30	62	2.07
2004-05	Megan Vogel	28	47	1.68
2005-06	Megan Vogel	28	52	1.86
2006-07	Megan Vogel	31	62	2.00
2007-08	Kristin Rotert	28	58	2.07
2008-09	Jill Young	34	82	2.41

3-POINT PERCENTAGE LEADERS

(MIN. 1.0 MADE PER GAME)

	CIVIIIA.	1.0 IVIADE PER GA	(IAIE)	
SEASON	PLAYER	GP	3FGA-3FGM	Pct.
1987-88	Lisa Kurtenbach	30	72-170	.424
1988-89	Lisa Kurtenbach	28	107-257	.416
1989-90	Jackie Mills	27	7-29	.241
1990-91	Rachel Halsrud	27	28-69	.406
1991-92	Rachel Halsrud	29	31-97	.320
1992-93	Rachel Halsrud	27	19-57	.333
1993-94	Rachel Halsrud	30	64-137	.467
1994-95	Beth Ommen	30	29-76	.382
1995-96	Ann Just	28	65-161	.404
1996-97	Beth Ommen	27	44-145	.303
1997-98	Sherri Brende	27	41-105	.390
1998-99	Gwen Greiner	28	41-89	.461
1999-2000	Gwen Greiner	27	38-86	.442
2000-01	Sherri Brende	27	35-85	.412
2001-02	Shari Johnson	37	53-105	.505
2002-03	Brenda Davis	35	86-216	.398
2003-04	Stacie Cizek	33	42-118	.356
2004-05	Andrea Verdegan	28	33-75	.440
2005-06	Megan Vogel	28	52-133	.391
2006-07	Megan Vogel	31	62-157	.395
2007-08	Stacie Oistad	21	24-54	.444
2008-09	Jill Young	34	82-178	.461



SHA	IONNA	v S	SCHLA	GEI	L							Ι,Ε	38	7
SEASON	FGM-FGA	Pct.	3FGM-3FGA	Pct.	FTM-FTA	Pct.	POINTS	Avg.	REB.	Avg.	ASST	STL	BLK	GP
2001-02	154-351	.439	34-112	.304	93-130	.715	435	11.8	300	8.1	80	55	5	37
2002-03	150-328	.457	33-88	.375	105-151	.695	438	12.5	277	7.9	75	39	6	35
2003-04	216-424	.509	31-85	.365	120-166	.723	583	17.7	251	7.6	39	49	2	33
2004-05	159-329	.483	31-89	.348	82-119	.689	431	15.4	183	6.5	49	50	5	28
TOTALS	679-1432	.474	129-374	.345	400-566	.707	1,887	14.2	1,011	7.6	243	193	18	133



ME	GAN \	/ 0	GEL							1,850				
SEASON	FGM-FGA	Pct.	3FGM-3FGA	Pct.	FTM-FTA	Pct.	POINTS	Avg.	REB.	Avg.	ASST	STL	BLK	GP
2003-04	151-344	.439	33-102	.324	103-145	.710	438	13.3	269	8.2	88	43	3	33
2004-05	138-309	.447	47-117	.402	97-125	.776	420	15.0	163	5.8	72	53	0	28
2005-06	130-332	.392	52-133	.391	138-173	.798	450	16.1	178	6.4	57	41	5	28
2006-07	163-327	.498	62-157	.395	154-190	.811	542	17.5	173	5.6	77	45	1	31
TOTALS	582-1312	.444	194-509	.381	492-633	.777	1,850	15.4	783	6.5	294	182	9	120



	MEL	.ISSA	P	ATER									1,7	74	7
	SEASON	FGM-FGA	Pct.	3FGM-3FGA	Pct.	FTM-FTA	Pct.	POINTS	Avg.	REB.	Avg.	ASST	STL	BLK	GP
	1999-2000	71-127	.559	0-0	.000	40-63	.635	182	6.7	99	3.7	26	11	3	27
	2000-01	128-242	.529	1-4	.250	60-89	.674	317	11.7	129	4.8	28	40	12	27
	2001-02	210-401	.524	10-32	.313	137-175	.783	567	15.3	322	8.7	55	49	24	37
	2002-03	267-411	.650	13-28	.464	134-171	.784	681	19.5	285	8.1	56	50	27	35
3	TOTALS	676-1181	.572	24-64	.375	371-498	.745	1,747	13.9	835	6.6	165	150	66	126



BRE	ENDA		WIS									ı,t	9	8	
SEASON	FGM-FGA	Pct.	3FGM-3FGA	Pct.	FTM-FTA	Pct.	POINTS	Avg.	REB.	Avg.	ASST	STL	BLK	GP	
2000-01	87-219	.397	27-91	.297	47-78	.603	248	9.2	107	4.0	49	20	4	27	
2001-02	164-433	.379	75-214	.350	111-164	.677	514	14.3	176	4.9	82	31	10	36	
2002-03	175-387	.452	86-216	.398	103-136	.757	539	15.4	171	4.9	74	34	4	35	
2003-04	122-307	.397	62-177	.350	81-106	.764	387	12.9	125	4.2	49	33	3	30	
TOTALS	548-1346	.407	250-698	.358	342-484	.707	1,688	13.2	579	4.5	254	118	21	128	



JEN	INIFER	J	OHNSC	NC								ı,t	57	6
SEASON	FGM-FGA	Pct.	3FGM-3FGA	Pct.	FTM-FTA	Pct.	POINTS	Avg.	REB.	Avg.	ASST	STL	BLK	GP
1981-82	162-294	.551	N/A-N/A	N/A	87-140	.621	411	14.7	248	8.8	17	27	20	28
1982-83	173-302	.573	N/A-N/A	N/A	65-115	.565	411	17.1	284	11.8	9	28	11	25
1983-84	162-271	.598	N/A-N/A	N/A	54-88	.614	378	15.1	240	9.6	22	22	8	25
1984-85	191-338	.562	N/A-N/A	N/A	94-143	.657	476	19.0	321	12.8	12	28	34	25
TOTALS	688-1205	.571	N/A-N/A	N/A	300-486	.617	1,676	16.3	1,093	10.6	60	105	73	103



DEE	3 VAN	ιK	LEI							1,621				
SEASON	FGM-FGA	Pct.	3FGM-3FGA	Pct.	FTM-FTA	Pct.	POINTS	Avg.	REB.	Avg.	ASST	STL	BLK	GP
1985-86	87-200	.435	N/A-N/A	N/A	44-61	.721	218	8.1	126	4.7	132	52	4	27
1986-87	179-376	.476	N/A-N/A	N/A	82-122	.672	440	15.1	235	8.1	91	62	15	29
1987-88	186-380	.489	0-0	.000	120-185	.648	492	16.4	206	6.8	146	72	17	30
1988-89	178-359	.496	0-1	.000	115-161	.714	471	16.8	167	6.0	148	59	7	28
TOTALS	630-1315	.479	0-1	.000	361-529	.682	1,621	14.2	734	6.4	517	245	43	114



KAF	RLA S	TE	VENSO	N								Ι,5	56	2	
SEASON	FGM-FGA	Pct.	3FGM-3FGA	Pct.	FTM-FTA	Pct.	POINTS	Avg.	REB.	Avg.	ASST	STL	BLK	GP	
1983-84	70-160	.438	N/A-N/A	N/A	44-70	.629	184	7.4	126	5.0	32	33	3	25	
1984-85	97-244	.397	N/A-N/A	N/A	56-76	.726	250	10.0	154	6.1	102	61	3	25	
1985-86	201-416	.483	N/A-N/A	N/A	77-112	.687	479	17.7	173	6.4	132	80	5	27	
1986-87	270-587	.459	N/A-N/A	N/A	109-149	.731	649	22.3	221	7.6	102	91	4	29	
TOTALS	638-1407	153	N/A_N/A	NJ/A	286-407	703	1 562	147	674	6.4	368	265	15	106	



LEA	H KL	44	SSEN						1,466					
SEASON	FGM-FGA	Pct.	3FGM-3FGA	Pct.	FTM-FTA	Pct.	POINTS	Avg.	REB.	Avg.	ASST	STL	BLK	GP
1994-95	78-174	.448	0-0	.000	38-63	.603	194	6.5	172	5.7	33	13	17	30
1995-96	149-270	.552	0-2	.000	56-72	.778	354	12.6	184	6.6	27	32	16	28
1996-97	206-408	.505	2-5	.400	82-108	.759	496	18.4	192	7.1	67	42	23	27
1997-98	181-368	.492	1-3	.333	59-84	.702	422	15.6	207	7.7	69	51	25	27
TOTALS	614-1220	.503	3-10	.300	235-327	.719	1,466	13.1	755	6.7	196	138	81	112



	SHE	RRI E	3RE	INDE									۷,۲	14	4
	SEASON	FGM-FGA	Pct.	3FGM-3FGA	Pct.	FTM-FTA	Pct.	POINTS	Avg.	REB.	Avg.	ASST	STL	BLK	GP
	1997-98	91-240	.379	41-105	.390	80-97	.825	303	11.2	66	2.4	76	33	4	27
	1998-99	126-296	.426	65-158	.411	75-99	.758	392	14.0	78	2.8	65	40	2	28
	1999-2000	144-320	.450	61-161	.379	87-108	.806	436	16.1	78	2.9	30	35	6	27
	2000-01	99-269	.368	46-123	.374	69-88	.784	313	11.6	65	2.4	29	25	4	27
l	TOTALS	460-1125	.409	213-547	.389	311-392	.793	1,444	13.2	287	2.6	200	133	16	109



IAF	RAIES	5SI	ER								•	ı,£	+ =	4
SEASON	FGM-FGA	Pct.	3FGM-3FGA	Pct.	FTM-FTA	Pct.	POINTS	Avg.	REB.	Avg.	ASST	STL	BLK	GP
1984-85	77-172	.448	N/A-N/A	N/A	25-63	.397	179	7.5	125	5.0	33	11	14	24
1985-86	140-307	.456	N/A-N/A	N/A	108-166	.650	388	14.4	144	5.3	29	29	15	27
1986-87	151-301	.501	N/A-N/A	N/A	99-143	.692	401	13.8	175	6.0	30	30	25	29
1987-88	158-299	.528	0-0	.000	140-175	.800	456	15.7	192	6.6	21	36	43	29
TOTALS	526-1079	.487	0-0	.000	372-547	.680	1,424	13.1	636	5.8	113	106	97	109



INAI	ACA 7	OY	CE							•	ء, ا	+ 1	9
SEASON	FGM-FGA	Pct.	3FGM-3FGA	Pct.	FTM-FTA	Pct.	POINTS	Avg.	REB.	Avg. Asst	STL	Blk	GP
1976-77	129-282	.457	N/A-N/A	N/A	45-N/A	N/A	315	13.7	303	13.2 N/A	N/A	N/A	23
1977-78	170-329	.544	N/A-N/A	N/A	73-N/A	N/A	413	18.0	257	11.2 N/A	N/A	N/A	23
1978-79	93-173	.537	N/A-N/A	N/A	20-45	.444	206	15.8	135	10.4 N/A	N/A	N/A	13
1979-80	185-322	.575	N/A-N/A	N/A	111-157	.707	481	17.8	264	9.8 11	N/A	N/A	27
TOTALS	586-1106	.530	N/A-N/A	N/A	249-N/A	N/A	1,415	16.5	959	11.1 N/A	N/A	N/A	86



LAL	JRIE K	RU	ISE									ı,:	37	
SEASON	FGM-FGA	Pct.	3FGM-3FGA	Pct.	FTM-FTA	Pct.	POINTS	Avg.	REB.	Avg.	ASST	STL	BLK	GP
1987-88	43-91	.472	0-0	.000	38-59	.644	124	4.2	77	2.6	11	10	10	29
1988-89	107-209	.512	0-0	.000	65-99	.657	279	10.0	173	6.2	19	39	22	28
1989-90	137-249	.550	0-0	.000	100-134	.746	374	15.0	178	7.1	23	38	14	25
1990-91	226-448	.504	0-0	.000	141-198	.712	593	22.8	235	9.0	22	31	24	26
TOTALS	513-997	.515	0-0	.000	344-490	.702	1,370	12.7	663	6.1	75	118	70	108



JEN	INIFER	W	ARKE	NTI	HIEN							ı,S	34	9
SEASON	FGM-FGA	Pct.	3FGM-3FGA	PCT.	FTM-FTA	Pct.	POINTS	Avg.	REB.	Avg.	ASST	STL	BLK	GP
2005-06	75-177	.424	15-55	.273	33-42	.786	198	7.1	140	5.0	37	21	15	28
2006-07	105-250	.420	23-75	.307	68-84	.810	301	9.7	186	6.0	63	33	34	31
2007-08	109-235	.464	13-48	.271	88-109	.807	319	13.9	151	6.6	53	33	15	23
2008-09	187-361	.518	28-78	.359	129-157	.822	531	15.2	305	8.7	84	52	41	35
TOTALS	476-1,023	.465	79-256	.309	318-392	.811	1,349	11.5	782	6.7	237	139	105	117



ANG	GELA S	Sv	/ENSOI	V								1,3	33	5
SEASON	FGM-FGA	Pct.	3FGM-3FGA	Pct.	FTM-FTA	Pct.	POINTS	Avg.	REB.	Avg.	ASST	STL	BLK	GP
1993-94	30-64	.469	0-0	.000	22-32	.688	82	3.7	50	2.3	1	6	13	22
1994-95	162-318	.509	3-11	.273	80-110	.727	407	13.6	178	5.9	13	33	30	30
1995-96	141-328	.430	8-22	.364	88-118	.746	378	13.5	190	6.8	9	21	52	28
1996-97	182-371	.491	2-15	.133	102-135	.756	468	17.3	188	7.0	31	26	40	27
TOTALS	515-1081	.476	13-48	.271	292-395	.739	1,335	12.5	606	5.7	54	86	135	107



PAT	DOBRATZ					1,3:	34
SEASON	FGM-FGA PCT. 3FGM-3FGA PCT. FTM-FTA PCT.	POINTS	Avg.	REB.	Avg. Asst	STL BI	K GP
1970-71		218	12.8				17
1971-72		419	22.1				19
1972-73	Statistical breakdowns for all categories not complete	348	19.3				18
1973-74		349	20.5				17
TOTALS		1,334	18.8				71



ERII	N REI	TEI	J									۱,٤	28	1	
SEASON	FGM-FGA	Pct.	3FGM-3FGA	Pct.	FTM-FTA	Pct.	POINTS	Avg.	REB.	Avg.	ASST	STL	BLK	GP	
1992-93	96-185	.519	2-8	.250	26-40	.650	220	8.5	101	3.9	54	46	4	26	
1993-94	127-240	.529	1-4	.250	56-72	.778	311	10.4	142	4.7	125	65	4	30	
1994-95	168-309	.544	15-29	.517	45-66	.682	396	13.2	134	4.5	138	74	3	30	
1995-96	151-264	.572	23-65	.354	29-34	.853	354	12.6	112	4.0	170	106	6	28	
TOTALS	542-998	.543	41-106	.387	156-212	.736	1,281	11.2	489	4.3	487	291	17	114	



l	CAF	RLEEN	R	OSE									ء, ا	28	1
	SEASON	FGM-FGA	Pct.	3FGM-3FGA	Pct.	FTM-FTA	Pct.	POINTS	Avg.	REB.	Avg.	ASST	STL	BLK	GP
	1989-90	113-256	.441	0-5	.000	48-71	.676	274	10.1	175	6.5	101	29	6	27
١	1990-91	139-341	.408	0-2	.000	82-116	.707	360	13.3	204	7.6	89	39	13	28
l	1991-92	149-370	.403	0-3	.000	90-119	.756	388	13.4	199	6.9	86	55	20	29
	1992-93	106-289	.367	1-8	.125	46-76	.605	259	9.6	168	6.2	75	52	24	27
	TOTALS	507-1256	.404	1-18	.056	266-382	.696	1,281	11.6	746	6.8	351	175	63	110



Joc) Bef	RGE	MANN									۱,٤	27	0
SEASON	FGM-FGA	Pct.	3FGM-3FGA	Pct.	FTM-FTA	Pct.	POINTS	Avg.	REB.	Avg.	ASST	STL	BLK	GP
1990-91	91-211	.431	0-0	.000	37-67	.552	219	7.8	140	5.0	47	39	4	28
1991-92	183-347	.527	0-0	.000	74-108	.685	440	15.2	177	6.1	38	53	12	29
1992-93	135-238	.567	0-0	.000	52-76	.684	322	11.9	149	5.5	51	55	16	27
1993-94	114-228	.500	0-0	.000	61-79	.772	289	9.6	160	5.3	53	38	18	30
TOTALS	523-1024	.511	0-0	.000	224-330	.679	1,270	11.1	626	5.5	189	185	50	114



LOF	RA KL	UIS	}									۱,٤	23	5
SEASON	FGM-FGA	Pct.	3FGM-3FGA	Pct.	FTM-FTA	Pct.	POINTS	Avg.	REB.	Avg.	ASST	STL	BLK	GP
1995-96	43-93	.462	0-0	.000	32-46	.696	118	4.2	118	4.2	27	20	11	28
1996-97	128-244	.525	1-6	.167	56-81	.691	313	11.6	194	7.2	54	52	25	27
1997-98	158-310	.510	0-2	.000	80-107	.748	396	14.7	194	7.2	53	36	31	27
1998-99	163-332	.491	0-5	.000	82-108	.759	408	14.6	200	7.1	83	56	41	28
TOTALS	492-979	.503	1-13	.077	250-342	.731	1.235	11.2	706	6.4	217	164	108	110



ANI	su L v	T										۱,2	22	7
SEASON	FGM-FGA	Pct.	3FGM-3FGA	Pct.	FTM-FTA	Pct.	POINTS	Avg.	REB.	Avg.	ASST	STL	BLK	GP
1992-93	70-197	.355	21-66	.318	24-36	.667	185	6.9	53	2.0	49	39	2	27
1993-94	98-307	.319	41-141	.291	45-55	.818	282	9.4	96	3.2	125	72	3	30
1994-95	124-326	.380	55-159	.346	49-65	.754	352	11.7	115	3.8	117	60	7	30
1995-96	141-319	.442	65-161	.404	61-78	.782	408	14.6	105	3.8	121	60	5	28
TOTALS	433-1149	.377	182-527	.345	179-234	.765	1,227	10.7	369	3.2	412	231	17	115



LISA	LISA KURTENBACH													4
SEASON	FGM-FGA	Pct.	3FGM-3FGA	Pct.	FTM-FTA	Pct.	POINTS	Avg.	REB.	Avg.	ASST	STL	BLK	GP
1985-86	72-184	.391	N/A-N/A	N/A	26-39	.667	170	6.3	83	3.1	126	40	3	27
1986-87	75-191	.392	N/A-N/A	N/A	27-46	.586	177	6.1	84	2.8	117	47	4	29
1987-88	124-310	.400	72-170	.423	73-88	.829	393	13.1	108	3.6	98	48	2	30
1988-89	140-329	.426	107-257	.416	47-55	.855	434	15.5	99	3.5	109	71	0	28
TOTALS	411-1014	.405	179-427	.419	173-228	.759	1,174	10.3	374	3.3	450	206	9	114



HAC	RACHEL MALSRUD											ı, i		4
SEASON	FGM-FGA	Pct.	3FGM-3FGA	Pct.	FTM-FTA	Pct.	POINTS	Avg.	REB.	Avg.	ASST	STL	BLK	GP
1990-91	65-145	.448	28-69	.406	7-8	.875	165	6.1	56	2.1	22	11	0	27
1991-92	110-278	.396	31-97	.320	34-44	.773	285	9.8	97	3.3	37	22	2	29
1992-93	84-200	.420	19-57	.333	38-48	.792	225	8.3	64	2.4	41	42	7	27
1993-94	169-331	.511	64-137	.467	77-94	.819	479	16.0	135	4.5	72	29	7	30
TOTALS	428-954	449	142-360	.394	156-194	.804	1,154	10.2	352	3.1	172	104	16	113



Lori Fish												Ι,′	133			
SEASON	FGM-FGA	Pct.	3FGM-3FGA	Pct.	FTM-FTA	Pct.	POINTS	Avg.	REB.	Avg.	ASST	STL	BLK	GP		
1986-87	28-76	.368	N/A-N/A	N/A	5-15	.333	61	2.2	77	2.8	21	31	3	27		
1987-88	101-251	.402	2-4	.500	35-64	.546	239	7.9	211	7.0	77	71	5	30		
1988-89	168-387	.434	0-6	.000	66-105	.629	402	14.4	216	7.7	97	63	7	28		
1989-90	167-448	.373	6-32	.188	91-141	.645	431	16.0	158	5.9	110	93	2	27		
TOTALS	464-1162	.399	8-42	.190	197-325	.606	1,133	10.1	662	5.9	305	258	17	112		



Lis	LISA KANNEGIETER												13	30			
SEASON	FGM-FGA	Pct.	3FGM-3FGA	Pct.	FTM-FTA	Pct.	POINTS	Avg.	REB.	Avg.	ASST	STL	BLK	GP			
1990-91	49-108	.454	0-0	.000	63-92	.685	161	5.8	77	2.8	26	14	1	28			
1991-92	116-254	.457	0-0	.000	86-130	.662	318	11.0	129	4.4	26	35	5	29			
1992-93	122-259	.471	0-0	.000	63-101	.624	307	11.8	146	5.6	26	29	1	26			
1993-94	115-264	.436	1-2	.500	113-152	.743	344	11.5	147	4.9	26	42	7	30			
TOTALS	402-885	.454	1-2	.500	325-475	.684	1,130	10.0	499	4.4	104	120	14	113			

1,000-POINT CLUB



	DAWN HULL 1,125											5			
SEASON	FGM-FGA	Pct.	3FGM-3FGA	Pct.	FTM-FTA	Pct.	POINTS	Avg.	REB.	Avg.	ASST	STL	BLK	GP	
1992-93	49-109	.450	0-0	.000	44-81	.543	142	5.7	111	4.4	19	25	13	25	
1993-94	97-216	.449	0-0	.000	72-119	.605	266	8.9	132	4.4	13	31	25	30	
1994-95	187-400	.468	0-0	.000	146-204	.716	520	17.3	215	7.2	49	34	17	30	
1995-96	77-172	.448	0-0	.000	43-65	.662	197	12.3	75	4.7	13	13	8	16	
TOTALS	410-897	.457	0-0	.000	305-469	.650	1,125	11.1	533	5.3	94	103	63	101	



	SARITA DEBOER 1,003												3		
	SEASON	FGM-FGA	Pct.	3FGM-3FGA	Pct.	FTM-FTA	Pct.	POINTS	Avg.	REB.	Avg.	ASST	STL	BLK	GP
	2001-02	138-299	.462	0-3	.000	92-130	.708	368	10.2	255	7.1	47	25	27	36
	2002-03	40-77	.519	0-0	.000	28-47	.596	108	7.2	72	4.8	21	20	13	15
	2003-04	100-206	.485	0-1	.000	62-82	.756	262	9.0	158	5.4	41	28	33	29
	2004-05	107-211	.507	0-3	.000	51-75	.680	265	9.5	128	4.6	49	48	35	28
J	TOTALS	385-793	.485	0-7	.000	233-334	.698	1,003	9.3	613	5.7	158	121	108	108

CAREER LEADI	ERS				
CAREER FIELD GO	ALS	CAREER REBO	OUNDS	CAREER STE	CALS
Jennifer Johnson	688	Jennifer Johnson	1,093	Erin Reiten	291
Shannon Schlagel	679	Shannon Schlagel	1,011	Heather Sieler	281
Melissa Pater	676	Nancy Joyce	959	Karla Stevenson	265
Karla Stevenson	638	Melissa Pater	835	Lori Fish	258
Deb Van Klei	630	Megan Vogel	783	Deb Van Klei	245
Leah Klaassen	614	Jennifer Warkenthien	782	Ann Just	231
Nancy Joyce	586	Leah Klaassen	755	Lisa Kurtenbach	206
Megan Vogel	582	Carleen Rose	746	Shannon Schlagel	193
Brenda Davis	548	Deb Van Klei	734	Andrea Verdegan	192
Erin Reiten	542	Lora Kluis	706	Beth Ommen	191
Tara Tessier	526	Karla Stevenson	674	Jodi Bergemann	185
Jodi Bergemann	523	Laurie Kruse	663	Holly Sallden	185
CAREER FREE THR	ows	CAREER OFFENSIVE	E REBOUNDS	CAREER ASS	ISTS
Megan Vogel	492	Melissa Pater	350	Holly Sallden	521
Shannon Schlagel	400	Shannon Schlagel	332	Deb Van Klei	517
Tara Tessier	372	Leah Klaassen	322	Erin Reiten	487
Melissa Pater	371	Megan Vogel	275	Jennifer Sylvester	483
Deb Van Klei	361	Carleen Rose	270	Lisa Kurtenbach	450
Laurie Kruse	344	Brenda Davis	244	Heather Sieler	445
Brenda Davis	342	Sarita DeBoer	243	Beth Ommen	438
Lisa Kannegieter	325	Angela Swenson	242	Ann Just	412
Jennifer Warkenthien	318	Dawn Hull	228	Karla Stevenson	368
Sherri Brende	311	Lora Kluis	227	Stacie Cizek	356
Dawn Hull	305	Lisa Kannegieter	212	Andrea Verdegan	356
Jennifer Johnson	300	Angie Loken	210	Carleen Rose	351
		Note: Breakdowns not avail	able for all years		
CAREER 3-POINT FIELD	GOALS			CAREER BLOCKE	ED SHOTS
Brenda Davis	250	CAREER DEFENSIVE	E REBOUNDS	Gina Mouw	189
Sherri Brende	213	Shannon Schlagel	679	Angela Swenson	135
Megan Vogel	194	Jennifer Warkenthien	609	Courtney Grimsrud	118
Ann Just	182	Megan Vogel	508	Lora Kluis	108
Lisa Kurtenbach	179	Melissa Pater	485	Sarita DeBoer	108
Stacie Cizek	155	Lora Kluis	479	Jennifer Warkenthien	105
Heather Sieler	154	Carleen Rose	476	Tara Tessier	97
Andrea Verdegan	152	Leah Klaassen	433	Leah Klaassen	81
Rachel Halsrud	142	Jodi Bergemann	421	Angie Loken	76
Brooke Dickmeyer	130	Angie Loken	399	Jennifer Johnson	72
Shannon Schlagel	129	Sarita DeBoer	370	Laurie Kruse	70
Gwen Greiner	127	Gina Mouw	364	Melissa Pater	66
		Angela Swenson	364		
		Note: Prockdowns not avoil	abla for all years		

RWINNER

– A –

Aderhold, Linda 1977-78 Anderson, Alison 2007-08-09 Anderson, Tricia 1989-90

— B —

Beaird, Lori 1976 Bergemann, Jodi 1991-92-93-94 Boever, Maria 2007-08-09 Bolden, Stephanie 2002-03-04-05 Braley, Sara 1988 Brende, Sherri 1998-99-2000-01 Bretsch, Lynn 1978 Briggs, Jennifer 1999 Brouwer, Carla 1981-82 Byre, JoElle 1983-84-85

– c –

Carda, Natalie 2006 Carney, Julie 1991-92 Carsrud, Laurie 1977 Chamberlain, Ellen 1985-86-87 Cizek, Stacie 2001-02-03-04 Cordes, Tina 1995-96-97-98 Corlette, Cindy 1977-78-79 Cornemann, Ketty 2007-08-09 Crevier, Beth 1977 Crevier, Tanya 1976-77

_ D _

Davis, Brenda 2001-02-03-04 DeBoer, Sarita 2002-03-04-05 DeRuyck, Kris 1998-99-2000-01 Dickmeyer, Brooke 2002-03-04-05 Dickmeyer, Corrie 2004-05 Dimmel, Cindy 1980-81 Draayer, Sarah 2002

— E —

Engel, Erin 1999

Faust, Nancy 1980 Fish, Lori 1987-88-89-90 Fornia, Laurel 1976-77-78

— G —

Gilbert, Christina 2003-04-05-06 Grandgeorge, Diana 1997, 1999 Greene, Michelle 1983-84-85 Greiner, Gwen 1998-99-2000-01 Grimsrud, Courtney 2005-06-07-08 Gullickson, Sarah 1995

— H —

Hainline, Tammy 1978 Halsrud, Rachel 1991-92-93-94 Hammrich, Penny 1983-84 Hansen, Karen M. 1984 Hansen, Karen R. 1983-84 Hegge, Chelsey 2004-05 Hegge, Karly 2000-01-02-03 Hegge, Kassy 2000 Heiden, Sonia 1995 Heirigs, Rochelle 1989-90-91-92 Herzog, Shelly 1985-86 Hiemstra, Kris 1988-89-90-91 Hurley, Rita 1983-84-85 Hull, Dawn 1993-94-95-96

— J —

Johnson, Jenni 1982-83-84-85 Johnson, Shari 1999-2000-01-02 Johnson, Vanessa 2009 Joyce, Nancy 1977-78-79-80 Just, Ann 1993-94-95-96

– к –

Kannegieter, Lisa 1991-92-93-94 Karim, Soraya 1985-86 Klaassen, Leah 1995-96-97-98 Kluis, Lora 1996-97-98-99 Knudsen, Tasha 1992 Korbel, Mary 1980-81-82-83 Koupal, Mandy 2000 Kratovil, Abby 2007 Krier, Jean 1976-77 Kruse (Bruns), Laurie 1988-89-90-Kurtenbach, Lisa 1986-87-88-89

— **L** —

Larsen, Virginia 1977-78-79-80 LeGrand, Mary Jo 1980-81 Limoges, Kathy 1994-95-96 Linde, Louise 1985 List, Kristie 1992-93-94 Livingston, Jance 1976 Lodmel, Lori 1984-85 Loken, Angie 1998-99-2000-01 Lorence, Gina 1985-86-87-88 Luers, Melissa 2002

– M –

McDonald, Judy 1985-86-87-88 McDonald, Sue 1981-82-83-84 McGee, Fran 1983-84

Meckley, Sarah 2005 Meier, Morgan 2006-07-08-09 Mettler (Rollag), Lisa 1987-88-89-90 Michelson, Macie 2008-09 Mills, Jackie 1987-88-89-90 Morehead, Keeley 1995 Morrow, Megan 2002 Mouw, Gina 1993-94-95-96 Muckenhirn, Ashlea 2006-07-08-09 Mueller, Lisa 1982

-N-

Nelson, Jamie 1999-2000-01-02 Nelson, Kris 1976-77 Nielsen, Laura 2007-08 Nore, Marcelle 1981

– o –

Oistad, Stacie 2006-07-08-09 Olson, Kari 1992-93 Olson, Lisa 1997-98-99-2000 Ommen, Beth 1994-95-96-97 Otte, Megan 2002-03-04

- P -

Pater, Melissa 2000-01-02-03 Pavek, Dianna 2002 Pretti, Lisa 1996-97

-R-

Remund, Lynne 1981-82-83 Reiten, Erin 1993-94-95-96 Rettig, Jeannie 1980-81 Rick, Karla 1979 Riley, Kate 1977-78-79-80 Rippke, Sarah 1998-99-2000-01 Robbins, Sarah 1997 Rose, Carleen 1990-91-92-93 Rotert, Kristin 2008-09

- s -

Sallden, Holly 1990-91-92-93 Schlagel, Shannon 2002-03-04-05 Schlimmer, Carol 1976 Schmieding, Becky 1976-77-78 Schooley, Stacy 2000 Schramm, Laura 1988-89-90 Schultz, Deb 1987-88 Schuttloffel, Jennifer 2008-09 Sieler, Heather 2003-04-05-06 Silva, Connie 1978-79-80 Smith, Betty 1976 Smith, Sara 2006

Snyder, Ashley 2004 Sperling, Katie 1998 Stevenson, Karla 1984-85-86-87 Stumps, Janet 1978-79 Sunnarborg, Jennie 2009 Sutton, Jill 1993 Swenson, Angie 1994-95-96-97 Sylvester, Jennifer 1997-98-99-

-T-

Tessier, Tara 1985-86-87-88

$-\mathbf{v}$

Van Klei (Veldcamp), Deb 1986-87-88-89 VandenBerg, Lorna 1978-79-80 VanderHeiden, Teri 1989 Verdegan, Andrea 2005-06-07-08 Vilter, Tina 1989-90-91-92 Vogel, Megan 2004-05-06-07 Voight, Deb 1977

- w -

Wadsworth, Tara 1999-2000 Walters, Darla 1983-84 Warkenthien, Jennifer 2006-07-08-09 Weisbrod, Cara 1999 Wiedenfeld, Tammy 1981 Winston, Monica 1984 Winter, Deb 1985-86 Wohlleber, Julie 1982 Woodward, Laura 1994 Wulf, Cara 1996-97

Young, Jill 2009

Note: SDSU began awarding varsity letters in women's athletics in the 1975-76 school year.

SUMMIT LEAGUE MVP

YEAR PLAYER HOMETOWN
2009 Jennifer Warkenthien (1) Willow Lake, S.D.

ALL-SUMMIT LEAGUE

YEAR PLAYER HOMETOWN
2009 Jennifer Warkenthien (1) Willow Lake, S.D.
Ketty Cornemann (2) Yankton, S.D.

Jennifer Warkenthien (1) Willow Lake, S.D.

SUMMIT LEAGUE ALL-NEWCOMER TEAM

YEAR PLAYER HOMETOWN
2009 Jill Young Mitchell, S.D.
2008 Kristin Rotert Salem, S.D.

SUMMIT LEAGUE SIXTH WOMAN OF THE YEAR

YEAR PLAYER HOMETOWN
2009 Jill Young Mitchell, S.D.
2008 Kristin Rotert Salem, S.D.

ALL-DIVISION I

YEAR PLAYER HOMETOWN
2007 Megan Vogel (1) St. Peter, Minn.
Jennifer Warkenthien (2) Willow Lake, S.D.
2006 Megan Vogel (1) St. Peter, Minn.
Heather Sieler (2) Huron, S.D.
2005 Shannon Schlagel (1) Raymond, S.D.
Note: Number in parentheses indicates first or second team

DIVISION I INDEPENDENT DEFENSIVE PLAYER OF THE YEAR

YEAR PLAYER HOMETOWN
2007 Courtney Grimsrud Sisseton, S.D.
2006 Heather Sieler Huron, S.D.



GUARD HEATHER SIELER earned Defensive Player of the Year honors from the North Central Conference as a sophomore and among Division I independents during her senior season in 2005-06.

NORTH CENTRAL CONFERENCE MVP

YEAR PLAYER HOMETOWN1991 Laurie (Bruns) Kruse Lennox, S.D.

ALL-NORTH CENTRAL CONFERENCE

YEAR PLAYER HOMETOWN 2004 Brenda Davis Colton, S.D. Shannon Schlagel Raymond, S.D. Megan Vogel St. Peter, Minn. 2003 Brenda Davis Colton, S.D. Melissa Pater Holland, Minn. Shannon Schlagel Raymond, S.D. 2002 Brenda Davis Colton, S.D. Melissa Pater Holland, Minn. 2001 Sherri Brende Baltic, S.D. 2000 Sherri Brende Baltic, S.D. Mandy Koupal Dante, S.D. 1999 Sherri Brende Baltic, S.D. Lora Kluis Slayton, Minn. 1998 Leah Klaassen Willmar, Minn. Slayton, Minn. Lora Kluis 1997 Leah Klaassen Willmar, Minn. Angela Swenson Rochester, Minn. 1996 Erin Reiten Drummond, Wis. Ann Just Little Falls, Minn. Angela Swenson Rochester, Minn. 1995 Dawn Hull Sisseton, S.D. Erin Reiten Drummond, Wis. Jodi Bergemann Blue Earth, Minn. Rachel Halsrud Bode, Iowa 1993 Lisa Kannegieter Willow Lake, S.D. 1992 Jodi Bergemann Blue Earth, Minn. Carleen Rose Fergus Falls, Minn. 1991 Laurie (Bruns) Kruse Lennox, S.D. 1990 Lori Fish St. Cloud, Minn. 1989 Deb Van Klei Edgerton, Minn. Lisa Kurtenbach Brookings, S.D. Tara Tessier Pierre, S.D. 1988 Deb Van Klei Edgerton, Minn. Hayti, S.D. Karla Stevenson Hayti, S.D. 1986 Karla Stevenson 1985 Jennifer Johnson St. Cloud, Minn. 1984 Jennifer Johnson St. Cloud, Minn. 1983 Jennifer Johnson St. Cloud, Minn.

NCC FRESHMAN OF THE YEAR

YEAR	PLAYER	Hometown
2003	Heather Sieler	Huron, S.D.
2002	Shannon Schlagel	Raymond, S.D.
2001	Brenda Davis*	Colton, S.D.
2000	Mandy Koupal	Dante, S.D.
1993	Erin Reiten*	Drummond, Wis.
	*shared honor	

NCC DEFENSIVE PLAYER OF THE YEAR

YEAR PLAYER
HOMETOWN
2004 Heather Sieler*
Huron, S.D.
Hancock, Minn.
shared honor



FORWARD MELISSA PATER became the first SDSU women's basketball player to earn All-America honors when she was named to the Daktronics Division II All-America First Team following the Jackrabbits' national championship in 2003.

ASSOCIATED PRESS ALL-AMERICA TEAM

YEAR PLAYER TEAM
2009 Jennifer Warkenthien Honorable Mention

DAKTRONICS DIVISION II ALL-AMERICA TEAM

YEAR PLAYER TEAM
2003 Melissa Pater First Team

DAKTRONICS ALL-NORTH CENTRAL REGION

YEAR PLAYER

2004 Shannon Schlagel
2003 Melissa Pater
Brenda Davis

2000 Sherri Brende

1999 Lora Kluis

TEAM
Second Team
First Team
Second Team
Second Team
Second Team

SPORTS INFORMATION DIRECTORS' ALL-NORTH CENTRAL REGION

YEAR PLAYER TEAM
1996 Ann Just Second Team
1996 Erin Reiten Second Team
1995 Dawn Hull First Team

KODAK/WOMEN'S BASKETBALL COACHES ASSOCIATION ALL-NORTH CENTRAL REGION

YEAR PLAYER TEAM
2004 Shannon Schlagel First Team
2003 Melissa Pater First Team

ACADEMIC ALL-SUMMIT LEAGUE

YEAR	PLAYER	HOMETOWN
2009	Alison Anderson	New Richland, Minn.
	Maria Boever	Worthington, Minn.
	Ketty Cornemann	Yankton, S.D.
	Morgan Meier	Oshkosh, Wis.
	Macie Michelson	Lynd, Minn.
	Ashlea Muckenhirn	Osceola, Wis.
	Stacie Oistad	Sartell, Minn.
	Kristin Rotert	Salem, S.D.
	Jennifer Schuttloffel	Sioux Falls, S.D.
	Jennie Sunnarborg	Osseo, Minn.
	Jennifer Warkenthien	Willow Lake, S.D.
	Jill Young	Mitchell, S.D.
2008	Alison Anderson	New Richland, Minn.
	Ketty Cornemann	Yankton, S.D.
	Courtney Grimsrud	Sisseton, S.D.
	Morgan Meier	Oshkosh, Wis.
	Macie Michelson	Lynd, Minn.
	Ashlea Muckenhirn	Osceola, Wis.
	Laura Nielsen	Willmar, Minn.
	Stacie Oistad	Sartell, Minn.
	Kristin Rotert	Salem, S.D.
	Jennifer Schuttloffel	Sioux Falls, S.D.
	Andrea Verdegan	Glen Flora, Wis.
	Jennifer Warkenthien	Willow Lake, S.D.

SUMMIT LEAGUE COMMISSIONER'S LIST OF ACADEMIC EXCELLENCE

7	ADLIVIIC LA	
YEAR	PLAYER	HOMETOWN
2009	Alison Anderson	New Richland, Minn.
	Ketty Cornemann	Yankton, S.D.
	Morgan Meier	Oshkosh, Wis.
	Macie Michelson	Lynd, Minn.
	Ashlea Muckenhirn	Osceola, Wis.
	Stacie Oistad	Sartell, Minn.
	Kristin Rotert	Salem, S.D.
	Jennifer Schuttloffel	Sioux Falls, S.D.
	Jennifer Warkenthien	Willow Lake, S.D.
2008	Alison Anderson	New Richland, Minn.
	Ketty Cornemann	Yankton, S.D.
	Courtney Grimsrud	Sisseton, S.D.
	Morgan Meier	Oshkosh, Wis.
	Ashlea Muckenhirn	Osceola, Wis.
	Laura Nielsen	Willmar, Minn.
	Stacie Oistad	Sartell, Minn.
	Andrea Verdegan	Glen Flora, Wis.
	Jennifer Warkenthien	Willow Lake, S.D.

ACADEMIC ALL-DIVISION I

INDEPENDENT									
YEAR	PLAYER	HOMETOWN							
2007	Courtney Grimsrud	Sisseton, S.D.							
	Morgan Meier	Oshkosh, Wis.							
	Ashlea Muckenhirn	Osceola, Wis.							
	Stacie Oistad	Sartell, Minn.							
	Andrea Verdegan	Glen Flora, Wis.							
	Megan Vogel	St. Peter, Minn.							
	Jennifer Warkenthien	Willow Lake, S.D.							

2006	Christina Gilbert	Stillwater, Minn.
	Courtney Grimsrud	Sisseton, S.D.
	Heather Sieler	Huron, S.D.
	Andrea Verdegan	Glen Flora, Wis.
	Megan Vogel	St. Peter, Minn.
2005	Sarita DeBoer	Huron, S.D.
	Brooke Dickmeyer	Sioux Falls, S.D.

ACADEMIC ALL-NORTH CENTRAL CONFERENCE VEAR PLAYER HOMETOWN

YEAR	PLAYER	HOMETOWN
2004	Brenda Davis	Colton, S.D.
2003	Karly Hegge	Baltic, S.D.
	Melissa Pater	Holland, Minn.
2001	Gwen Greiner	Hancock, Minn.
	Angie Loken	St. Peter, Minn.
2000	Angie Loken	St. Peter, Minn.
	Jennifer Syvester	St. Peter, Minn.
1999	Sherri Brende	Baltic, S.D.
	Jennifer Sylvester	St. Peter, Minn.
1997	Jennifer Sylvester	St. Peter, Minn.
1996	Dawn Hull	Sisseton, S.D.
1995	Dawn Hull	Sisseton, S.D.
1994	Jodi Bergemann	Blue Earth, Minn.
1993	Jodi Bergemann	Blue Earth, Minn.
1992	Jodi Bergemann	Blue Earth, Minn.
	Rochelle Heirigs	Sioux Falls, S.D.
1991	Laurie (Bruns) Kruse	Lennox, S.D.
	Rochelle Heirigs	Sioux Falls, S.D.
1990	Laurie Bruns	Lennox, S.D.
	Lisa Mettler	Brookings, S.D.
1989	Deb Van Klei	Edgerton, Minn.
	Laurie Bruns	Lennox, S.D.
1988	Tara Tessier	Pierre, S.D.
	Deb Van Klei	Edgerton, Minn.
1987	Tara Tessier	Pierre, S.D.
1986	JoElle Byre	Sioux Falls, S.D.
	Tara Tessier	Pierre, S.D.
1985	Jennifer Johnson	St. Cloud, Minn.
1984	Jennifer Johnson	St. Cloud, Minn.
1983	Jennifer Johnson	St. Cloud, Minn.

GTE/CoSIDA/ESPN THE MAGAZINE ACADEMIC ALL-AMERICA

YEAR	PLAYER	HOMETOWN
2009	Jennifer Warkenthien	Second Team
2007	Megan Vogel	Second Team
1994	Jodi Bergemann	Third Team
1991	Laurie (Bruns) Kruse	Second Team
1988	Tara Tessier	First Team

NCAA POSTGRADUATE SCHOLARSHIP

YEAR	PLAYER	HOMETOWN
2007	Megan Vogel	St. Peter, Minn.
2006	Heather Sieler	Huron, S.D.
1994	Jodi Bergemann	Blue Earth, Min
1991	Laurie (Bruns) Kruse	Lennox, S.D.
1988	Tara Tessier	Pierre, S.D.



MEGAN VOGEL was named to the ESPN The Magazine Academic All-America Second Team during the 2006-07 season and was also awarded an NCAA Postgraduate Scholarship. She also was a second-round selection by the Washington Mystics in the 2007 WNBA Draft.

WOMEN'S BASKETBALL COACHES ASSOCIATION TEAM HONOR ROLL

SEASON	RANK (DIVISION/OVERALL)	GPA
2008-09	3rd/15th	3.571
2007-08	1st/1st	3.669
2006-07	1st/1st	3.693
2005-06	1st/1st	3.730
2004-05	2nd/T-9th	3.567
2003-04	13th/52nd	3.407
1999-2000	4th/21st	3.463



LAURIE (BRUNS) KRUSE became the first player in program history to be named conference player of the year, while also earning an NCAA Postgraduate Scholarship and a spot on the Academic All-America Team.