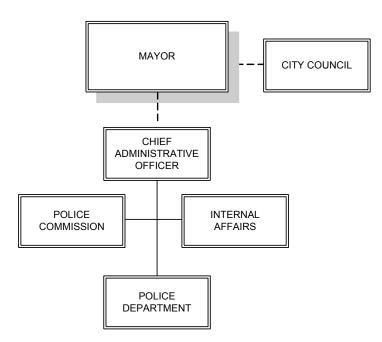
MISSION STATEMENT

The Bridgeport Police Department is dedicated to serving the community through the protection of life and property and the prevention of crime. The police and the community are accountable to each other and will work together for the purpose of ensuring the highest quality of life; to enforce the law, maintain order, educate the public and provide public assistance with respect, dignity and equality while maintaining the highest standards of professional ethics and integrity.



Joseph Gaudett Chief of Police

REVENUE SUMMARY

Org#	Object#	Object Description	FY 2013 Actuals	FY 2014 Actuals	FY 2015 Budget	2016 Requested	2016 PROPOSED	Variance
01250	POLICE ADMINISTRATION							
	41362	JUNK DEALER PERMIT	1,000	1,000	2,500	2,500	2,500	0
	41363	AUCTIONEERLICENSE	75	0	150	150	150	Ō
	41364	OUTDOOR EXHIBITION LICENSE	1,250	850	1,000	-1,200	1,200	200
	41365	ACCIDENT TOWERS LIST PERMIT	13,200	12,600	20,000	-14,000	14,000	-6,000
	41366	REDEEMED VEHICLES SURCHARGE	29,315	35,275	30,000	35,000	35,000	5,000
	41367	ABANDONED VEHICLES SURCHARGE	31,473	22,120	60,000	-30,000	50,000	-10,000
	41374	VEHICLE SURCHARGE	0	0	12,000	12,000	12,000	0
	41380	POLICE DEPT TELEPHONE COMMISS	1,666	692	1,000	1,000	1,000	0
	41512	RECLAIMED DOG	2,065	5,478	2,000	-5,000	5,000	3,000
	41538	COPIES	18,176	22,800	14,000	-16,500	16,500	2,500
	41593	PUBLIC HALL PERMIT	800	600	1,000	1,000	1,000	0
	41642	PERMITS	61,570	45,166	45,000	-53,000	53,000	8,000
	41644	OUTSIDE OVERTIME REIMBURSEMENT	4,444,563	4,673,199	4,948,000	4,948,000	4,948,000	0
	41645	OUTSIDE OVERTIME SURCHARGE	99,175	164,409	0	0	100,000	100,000
	41646	TOWING FINES	96,097	90,776	85,000	85,000	85,000	0
	41647	VENDORANNUALREGISTRATIONFEES	29,220	28,635	25,000	25,000	25,000	0
	41649	POLICE REPORTS	0	785	300	-700	700	400
	41650	PARKING VIOLATIONS	958,253	1,061,503	1,100,000	1,100,000	1,100,000	0
	41651	COMMERCIAL ALARMS 54%	23,229	22,064	25,000	25,000	25,000	0
	41652	RESIDENTIAL ALARMS 46%	348	100	600	600	600	0
	41653	ORDINANCEVIOLATIONS	0	0	12,000	0	0	-12,000
01250	POLICE ADMINISTRATION		5,811,475	6,188,052	6,384,550	6,114,850	6,475,650	91,100

BUDGET DETAIL

APPROPRIATION SUMMARY

Org#	Org Description		FY 2013	FY 2014	FY 2015	2016	2016	
			Actuals	Actuals	Budget	Requested	PRO PO SED	Variance
01250	POLICEADMINIS	TRATION						
	01	PERSONNEL SERVICES	162	77,522	94,120	94,120	94,120	0
	02	OTHER PERSONNEL SERV	-1,188,837	-224.232	9,329,560	9,329,560	9,329,560	0
	03	FRINGEBENEFITS	13,374,051	13,284,916	14,289,761	14,289,761	10,533,061	-3,756,700
	04	OPERATIONAL EXPENSES	2,147,708	2,112,141	2,338,443	2,715,142	2,331,843	-6,600
	05	SPECIAL SERVICES	995,147	830,780	974,251	1,086,813	942,251	-32,000
	06	OTHER FINANCING USES	16,327,470	16,779,842	16,779,014	16,779,014	17,632,491	853,477
			31,655,701	32,860,969	43,805,149	44,294,410	40,863,326	-2,941,823
01251	PATROL			,,	,,,.	,,	,,.	_,_ ,_ ,
	01	PERSONNEL SERVICES	16,977,781	16,711,260	18,354,854	19,974,367	19,989,033	1,634,179
	02	OTHER PERSONNEL SERV	9,277,992	7,895,040	353,275	324,640	324,640	-28,635
	03	FRINGE BENEFITS	8,777,933	8,867,574	8,842,286	8,885,031	8,886,842	44,556
			35,033,706	33,473,874	27,550,415	29,184,038	29,200,515	1,650,100
01252	DETECTIVE							
	01	PERSONNEL SERVICES	3,464,757	3,498,979	3,650,789	3,996,944	3,998,108	347,319
	02	OTHER PERSONNEL SERV	1,836,606	1,530,916	83,400	74,400	74,400	-9,000
	03	FRINGEBENEFITS	1,649,183	1,693,045	1,704,112	1,730,240	1,640,355	-63,757
			6,950,546	6,722,940	5,438,301	5,801,584	5,712,863	274,562
01253	TRAFFIC							
	01	PERSONNEL SERVICES	789,172	744,585	766,954	744,506	745,857	-21,097
	02	OTHER PERSONNEL SERV	359,912	396,660	28,725	13,275	13,275	-15,450
	03	FRINGEBENEFITS	342,248	332,994	355,298	306,259	296,058	-59,240
			1,491,332	1,474,239	1,150,977	1,064,040	1,055,190	-95,787
01254	NARCOTICS & VI							
	01	PERSONNEL SERVICES	1,041,714	978,604	1,038,121	1,117,385	1,120,680	82,559
	02	OTHER PERSONNEL SERV	523,175	700,635	27,450	22,725	22,725	-4,725
	03	FRINGEBENEFITS	565,761	568,611	579,654	555,666	527,445	-52,209
			2,130,650	2,247,849	1,645,225	1,695,776	1,670,850	25,625
01255	TRAINING							
	01	PERSONNEL SERVICES	62,192	62,319	61,981	68,416	68,416	6,435
	02	OTHER PERSONNEL SERV	42,964	38,718	2,250	2,250	2,250	0
	03	FRINGEBENEFITS	32,886	35,213	31,883	32,543	31,937	54
			138,042	136,251	96,114	103,209	102,603	6,489
01256	RECORDS		475 040	500.000	500 005	540 404	F F 7 000	00.057
	01	PERSONNEL SERVICES	475,319	508,696	529,035	542,184	557,392	28,357
	02	OTHER PERSONNEL SERV	155,328	49,377	16,679	17,129	17,129	450
	03	FRINGEBENEFITS	208,959	204,268	237,985	244,661	237,687	-298
04057	COMMUNICATIO	NG	839,607	762,341	783,699	803,974	812,208	28,509
01257		PERSONNEL SERVICES	E70 64E	509,480	E67 00E	604 046	624 246	EC 411
	01 02		572,645	,	567,905	624,316	624,316	56,411
		OTHER PERSONNEL SERV	291,360	168,522	10,875	8,850	8,850	-2,025
	03	FRINGEBENEFITS	249,200	214,891	245,584	244,058	228,653	-16,931
04250	AUXILIARY SERVI	CER.	1,113,205	892,893	824,364	877,224	861,819	37,455
01238	01	PERSONNEL SERVICES	2,697,075	2,547,458	2,803,476	2,914,854	2,921,573	118,097
				2,547,456	2,803,478			-13,980
	02	OTHER PERSONNEL SERV	1,144,955	, ,		49,580	49,580	
	03	FRINGEBENEFITS	1,385,729 5,227,759	1,328,961 4,970,482	1,495,824 4,362,860	1,404,281 4,368,715	1,335,725 4,306,878	-160,099 -55,982
01250	POLICEUNASSIG	NED	5,221,159	4,310,402	4,302,000	4,300,713	4,300,070	-33,902
0.209	01	PERSONNEL SERVICES	3,485,024	3,422,041	3,767,255	4,002,612	4,018,992	251,737
	02	OTHER PERSONNEL SERV	972,788	1,115,640	57,952	61,327	61,327	3,375
	03	FRINGEBENEFITS	1,260,774	1,293,976	1,324,117	1,343,592	1,281,266	-42,851
			5,718,586	5,831,657	5,149,324	5,407,531	5,361,585	212,261
			3,710,300	5,551,057	5,145,524	5,457,551	3,331,303	212,201

BUDGET DETAIL

PERSONNEL SUMMARY

DEPARTMENT	POSITION TITLE	FTE 2015	FTE 2016	VAC	NEW	UNF	BUDGET FY 2015	PROPOSED FY 2016	VARIANCE
								40.000.000	
	POLICE OFFICER POLICE DETECTIVE	212.00 5.00	212.00 5.00	21.00			12,835,734 350,200	13,966,338 386,560	1,130,604
	POLICE SERGEANT	41.00	41.00	6.00			2,917,710	3,210,423	36,360 292,713
	POLICE LIEUTENANT	12.00	12.00	2.00			979,028	1,075,612	96,584
	POLICE CAPTAIN	8.00	8.00	2.00			754,112	814,284	60,172
	DETENTION OFFICER PRE 6/09	8.00	8.00				306,600	317,506	10,906
	DETENTION OFFICER	6.00	6.00	3.00			211,470	218,311	6,841
POLICE PATROL	TYPIST I (35 HOURS)	292.00 1.00	292.00 1.00	34.00			18,354,854 32,735	19,989,034 33,899	1,634,180 1,164
	POLICE DETECTIVE	41.00	41.00	2.00			2,868,394	3,162,624	294,230
	POLICE SERGEANT	5.00	5.00	2.00			356,380	388,291	31,911
	POLICE LIEUTENANT	1.00	1.00	1.00			77,391	85,426	8,035
	POLICE CAPTAIN POLICE DEPUTY CHIEF	1.00	1.00	1.00			94,264	94,989	725
	ASSISTANT CHIEF OF POLICE	1.00 1.00	1.00 1.00				108,405 113,220	119,659 113,220	11,254
DETECTIVE BUREAU		51.00	51.00	6.00			3,650,789	3,998,108	347,319
	TYPIST I	1.00	1.00				37,999	39,350	1,351
	POLICE OFFICER	12.00	12.00	6.00			728,955	706,507	-22,448
TRAFFIC DIVISION		13.00	13.00	6.00			766,954	745,857	-21,097
	MINI COMPUTER OPERATOR (35 HOU POLICE OFFICER	1.00 11.00	1.00 11.00	1.00			47,354 652,157	49,038 703,511	1,684 51,354
	POLICE DETECTIVE	2.00	2.00	1.00			140,080	154,624	14,544
	POLICE SERGEANT	1.00	1.00	1.00			71,276	76,133	4,857
	POLICE LIEUTENANT	1.00	1.00				81,967	90,476	8,509
	ADMINISTRATIVE SECRETARY	1.00	1.00				45,287	46,898	1,611
NARCOTICS & VICE		17.00	17.00	2.00			1,038,121	1,120,680	82,559
TRAINING DIVISION	POLICE OFFICER	1.00 1.00	1.00 1.00				61,981 61,981	68,416 68,416	6,435 6,435
	TYPIST I (35 HOURS)	11.00	11.00	1.00			419,042	438,621	19,579
	DATA ENTRY OPERATOR II (35 HOU	1.00	1.00				38,717	40,094	1,377
	POLICE SERGEANT	1.00	1.00				71,276	78,675	7,399
RECORDSDIVISION		13.00	13.00	1.00			529,035	557,391	28,356
COMMUNICATIONS DIVISION	POLICE SERGEANT	8.00 8.00	8.00 8.00	2.00 2.00			567,905 567,905	624,316 624,316	56,411 56,411
commonications bivision	GARAGE CLERK	1.00	1.00	2.00			51,722	53,562	1,840
	ADMINISTRATIVE ASSISTANT	1.00	1.00				33,502	32,852	-650
	STENOGRAPHER (35 HRS)	1.00	1.00				47,362	49,047	1,685
	ASSISTANT SPECIAL PROJECT MANA	1.00	1.00				58,752	58,752	==
	POLICE OFFICER POLICE SERGEANT	28.00 2.00	28.00 2.00	8.00			1,676,200 142,552	1,752,098 157,350	75,898 14,798
	POLICE LIEUTENANT	3.00	3.00	1.00			245,901	263,842	17,941
	KENNELPERSON	3.00	3.00				102,271	102,271	,
	MAINTAINER I (GRADE I)	1.00	1.00				36,666	36,666	
	ASSISTANT ANIMAL CONTROL OFFIC	2.00	2.00				86,403	92,988	6,585
	FLEET MECHANIC EQUIPMENT MECHANIC FOREMAN	2.00 1.00	2.00 1.00				124,492 60,955	124,492 60,955	
	ANIMAL CONTROL OFFICER	1.00	1.00				43,298	43,298	
	STABLE ATTENDANT	1.00	1.00				36,671	36,671	
	VICTIM ASSISTANCE COORDINATOR	1.00	1.00				56,729	56,729	
AUXILIARY SERVICES		49.00	49.00	9.00			2,803,476	2,921,572	118,096
	SPECIAL PROJECTS COORDINATOR CONSTITUENT SERVICES	1.00 2.00	1.00 2.00				69,000 82,127	69,000 82,127	
	EXECUTIVE SECRETARY	1.00	1.00				64,710	64,710	
	ADMIN ASST TO BPD DEP CHF	1.00	1.00				53,581	53,581	
	TYPIST I (35 HOURS)	2.00	3.00		1.00		75,297	113,568	38,271
	ACCOUNTING CLERK I (35 HOURS)	1.00	1.00				38,531	42,713	4,182
	ACCOUNTING CLERK II (35 HOURS) PAYROLL CLERK (35 HOURS)	1.00 2.00	1.00 2.00				54,112 108,224	56,036 112,073	1,924 3,849
	POLICE OFFICER	5.00	5.00				295,088	325,725	30,637
	POLICE DETECTIVE	1.00	1.00				70,040	77,312	7,272
	POLICE SERGEANT	8.00	8.00				570,208	629,400	59,192
	POLICE LIEUTENANT	4.00	4.00	1.00			327,868	361,904	34,036
	POLICE CAPTAIN POLICE DEPUTY CHIEF	2.00 3.00	2.00 3.00	1.00			180,320 325,215	199,040 358,977	18,720 33,762
	CHIEF OF POLICE	1.00	1.00				131,114	131,114	55,702
	SCHOOL CROSSING GUARD						803,977	803,977	
	PARKING ENFORCEMENT OFFICER	5.00	5.00	1.00			175,644	182,683	7,039
	SPECIAL OFFICER	2.00	2.00				89,482	100,922	11,440
	DATA COORDINATOR	1.00	1.00 1.00				40,343	41,758	1,415
	ASSISTANT SPECIAL PROJECT MANA ALARM ADMINISTRATOR	1.00 1.00	1.00				58,694 38,212	58,694 38,212	
	UNIX DATA BASE ADMINISTRATOR	1.00	1.00				64,550	64,550	
	EXECUTIVE ASSISTANT TO THE CHI	1.00	1.00				50,918	50,918	
DMINISTRATION UNASSIGNED		47.00	48.00	2.00	1.00		3,767,255	4,018,994	251,738

CITY OF BRIDGEPORT, CONNECTICUT

	ACTUAL	ACTUAL	ACTUAL	ACTUAL	ACTUAL	ACTUAL	ACTUAL	ACTUAL	ACTUAL	ESTIMATED
SERVICE INDICATORS	2005-2006 2	2006-2007	2007-2008 2	2008-2009 2	2009-2010	2010-2011	2011-2012	2012-2013	2013-2014	2014-2015
POLICE DEPARTMENT										
911 calls received in Comm. Center (1)	49,254	51,437	50,144	50,000	117,573	124,773	126,526	124,773	115,072	
Non-911 calls received in Comm. Center	211,059	210,329	191,665	200,000	122,891	181,805	179,153	181,805	173,736	
Police Calls						98,670	114,408	98,670	117,477	
Total call volume	121,784	123,537	119,159	111,311	95,895	306,578	305,679	306,578	288,808	
VIOLENT CRIME INDICATORS										
Violent Crimes Reported	1,472	1,628	1,556	1,599	1,543	1,375	1,482	1,664	1,398	1,416
Violent Crimes Cleared	462	569	538	510	498	479	494	818	462	469
Property Crimes Reported	6,596	6,995	6,638	5,449	5,601	4,811	5,549	4,805	1,132	4,706
Property Crimes Cleared	443	558	515	412	450	381	419	489	56	368
ARREST INDICATORS										
Violent Crime Arrests (Adults)	363	450	437	419	414	398	415	438	382	370
Violent Crime Arrests (Juvenile)	116	126	109	108	81	83	85	76	68	135
Violent Crime Arrests (Total)	479	576	546	527	495	481	500	514	450	505
Property Crime Arrests (Adults)	359	436	442	377	425	388	472	469	345	683
Property Crime Arrests (Juvenile)	116	140	128	130	107	79	44	73	81	160
Property Crime Arrests (Total)	475	576	570	507	532	467	516	542	426	843
Drug Offenses (Adults)	869	975	1,121	962	810	640	542	465	346	412
Drug Offenses (Juvenile)	87	105	93	83	57	40	26	21	15	34
Drug Offenses (Total)	956	1,080	1,214	1,045	867	680	568	486	361	446
All Other Crimes (Adults)	3,699	4,041	3,856	3,559	3,045	2,830	2,806	2,985	2,704	5,354
All Other Crimes (Juvenile)	792	831	734	692	547	353	384	372	426	843
All Other Crimes (Total)	4,491	4,872	4,590	4,251	3,592	3,183	3,190	3,357	3,130	6,197
Total Arrests (Adult)	5,290	5,902	5,856	5,317	5,016	4,256	4,235	4,357	3,777	6,819
Total Arrests (Juvenile)	1,111	1,202	1,064	1,013	828	555	539	542	590	1,173
Total Arrests (Comprehensive)	6,401	7,104	6,920	6,330	5,844	4,811	4,774	4,899	4,367	7,992
TOTAL CRIME INDICATORS										
Total Violent & Property Crimes Reported	8,068	8,623	8,194	7,048	7,144	6,186	7,031	6,469	2,530	6,122
Total Violent & Property Crimes Cleared	905	1,127	1,053	922	948	860	913	1,307	518	837
TRAFFIC INCIDENT INDICATORS										
Total Traffic Fatalities	6	10	11	8	9	8	7	20	5	5
Number of Moving Violations Issued	8,255	8,095	10,376	15,678	14,669	15,678	10,657	6,616	11,889	4,165
Number of DUI arrests	41	34	34	37	34	37	47	38	58	46
POLICE INDICATORS										
Complaints against sworn personnel	133	135	137	168	174	168	212	177	163	134

(1) Please note that due to the Public Safety Communications Center's taking over all dispatch function, the reported total call volume from 2010-2011 forward includes Fire dispatch calls as well.

FY 2015-2016 GOALS

- 1) Hire, train, graduate, and field-train a class of 32 police officers; hire and begin to train a second class of 32 police officers.
- 2) Continue to execute our promotional plan in conjunction with Civil Service; promote all ranks as needed and funded.
- 3) Fully participate in the implementation and opening of the Center for Family Justice.
- 4) Continue our traffic calming and safety program in conjunction with the Mayoral initiatives in this area. Focus on our pedestrian and traffic safety program, continue to collaborate with other City departments and stakeholders with the ultimate goal of reducing traffic related accidents, injuries, and deaths.
- 5) Provide mandatory training on the new collective bargaining agreement upon ratification of such contract.
- 6) Complete and begin to utilize the new firearms training facility.
- 7) Continue to implement a wide array of technology related initiatives and projects, some currently underway and some planned in areas that include, but are not limited to time and attendance software, RMS, digital PR-1, body cameras, LPR and stationary cameras, ticket printers for marked patrol vehicles, e-crash software, etc.
- 8) Continue the Police Departments participation in Project Longevity.
- 9) Continue to revise the Department Duty Manual.
- 10) Complete a preliminary needs assessment along with artist renderings of a new police headquarters facility.

POLICE DEPARTMENT

FY 2014-2015 GOAL STATUS

1) Decreasing fatal motor vehicle crashes, overall decrease in traffic crashes, and increasing voluntary compliance with traffic laws.

<u>6 MONTH STATUS</u>: In-progress yet remains a significant challenge due to current overall department-wide staffing levels. The Traffic Unit has since Q4 of the prior fiscal year experienced a significant number of retirements due to the fact that so many senior officers were members of the Traffic Unit.

 Upon issuance of the new collective bargaining agreement between the City and the Bridgeport Police Union Local 1159, implement mandatory contract training for all sworn personnel.

<u>6 MONTH STATUS</u>: Pending issuance of a contract award by the interest arbitration panel. Award issuance expected sometime during Q4 of current fiscal year, or possibly Q1 of FY2015-2016.

3) Complete and open a new state-of-the-art firearms training facility within the City of Bridgeport.

<u>6 MONTH STATUS</u>: In progress. A new location for the facility has been selected on Asylum Street and the project continues to move forward. Anticipated completion date of this federally grant funded project is late fall 2015.

4) Graduate two classes of new police officer recruits to replace separating officers, with the later class to include ten new federally grant funded School Resource Officers.
6 MONTH STATUS: In program, A new group of 17 officers graduated from the Bridgeport Police.

<u>6 MONTH STATUS</u>: In progress. A new group of 17 officers graduated from the Bridgeport Police Academy in September 2014. This class represented the end of an expired Civil Service eligibility list. A new recruit level Civil Service test is scheduled for 21 March 2015, from which new candidates will be selected. Based upon the vetting process, a new class of 32 recruits will most likely be hired during Q1 of FY2015-2016, followed immediately by a second class of 32 recruits during Q3 or Q4 of FY2015-2016. Federal grant funds to hire the 10 School resource Officers will not be accessible until the Police Department reaches a staffing level of 447 sworn personnel.

5) Implement a new time & attendance software program that will interface with the City's MUNIS system.

<u>6 MONTH STATUS</u>: The Police Department's research, after entertaining numerous presentations, has failed to locate a vendor that is capable of meeting the software performance requirements as determined by OPM and IT. A computerized T&A system remains an organizational goal, however unless currently stated requirements established by OPM and IT are modified, progress in this area will remain unachievable in the foreseeable future.

- 6) Continue and expand our involvement with Project Longevity. <u>6 MONTH STATUS</u>: Project Longevity is a Community and Law Enforcement initiative to reduce serious violence in Connecticut's major cities: New Haven, Bridgeport & Hartford. Project Longevity is modeled after successful efforts implemented in communities across the country. The program targets gang members and works with them to stay in compliance with probation/parole, and offers support in the form of housing, employment, job training, substance abuse prevention and family counseling. Project Longevity has worked with 62 clients in the past year.
- Continue to revise and update the police manual to ensure it meets changing state and federal laws and regulations as well as best practices in contemporary American law enforcement.

<u>6 MONTH STATUS</u>: In progress. A plan has been agreed to by the Board of Police Commissioners to entertain a handful of policies at each of the Board's regularly scheduled meetings. This will remain a standing goal of the organization as the Duty Manual represents a living document. Between July and December 2014 the Board has approved the following policies: Civil Disputes, Animal Control, Unarrest, Civilian Weapons, Industrial Accidents, Diplomat & Consular Officials, Consular Notification and Access.

POLICE DEPARTMENT

APPROPRIATION SUPPLEMENT

Org#/ Approp Group	Org Description	Object#	Object Description	FY 2013 Actuals	FY 2014 Actuals	FY 2015 Budget	2016 Requested	2016 PROPOSED	Variance
01250	POLICE ADMINISTRATION								
		51000 51099	FULL TIME EARNED PAY CONTRACTED SALARIES	162 0	0 77,522	0 85,000	0 85,000	0 85,000	0 0
~ 1		51100	PT TEMP/SEASONAL EARNED PA	0	0	9,120	9,120	9,120	0
01	PERSONNEL SERVICES	51106	REGULAR STRAIGHT OVERTIME	162 0	77,522 0	94,120 125,000	94,120 125,000	94,120 125,000	0 0
		51108	REGULAR 1.5 OVERTIME PAY	-795,221	-231,397	1,359,000	1,359,000	1,359,000	0
		51110 51112	TEMP ACTING 1.5X OVERTIME OUTSIDE PAY	0	0	2,368 3,303,981	2,368 3,303,981	2,368 3,303,981	0
		51114	OUTSIDE OVERTIME 1.5X PAY	0	0	105,757	105,757	105,757	0
		51116 51122	HOLIDAY 2X OVERTIME PAY SHIFT 2 - 1.5X OVERTIME	0 -500,000	0 0	41,949 1,421,932	41,949 1,421,932	41,949 1,421,932	0
		51124	SHIFT 2 - 2X OVERTIME	0	0	29,302	29,302	29,302	0
		51128 51130	SHIFT 3 - 1.5X OVERTIME SHIFT 3 - 2X OVERTIME	0	0 0	1,359,082 23,408	1,359,082 23,408	1,359,082 23,408	0
		51130	TEMP SHIFT 2 DIFFERENTIAL	0	0	395,485	395,485	395,485	0
		51136 51138	TEMP SHIFT 3 DIFFERENTIAL NORMAL STNDRD SHIFT DIFFER	0	6,072 0	119,930	119,930	119,930	0
		51318	PERSONAL DAY PAYOUT RETIREMENT	0	0	66,680 800,040	66,680 800,040	66,680 800,040	0
		51320	COMP TIME PAYOUT RETIREMENT	8,286	1,093	3,141	3,141	3,141	0
		51322 51324	HOLIDAY PAYOUT RETIREMENT LONGEVITY RETIREMENT	98,099 0	0	114,960 57,545	114,960 57,545	114,960 57,545	0
02	OTHER PERSONNEL SERV			-1,188,837	-224,232	9,329,560	9,329,560	9,329,560	0
		52250 52254	H& H MEDICAL - POLICE H & H INDEMNITY - POLICE	1,754,560 918,336	1,119,600 678,100	1,119,600 678,700	1,119,600 678,700	0 542,400	-1,119,600 -136,300
		52274	WORKERS COMP INDM - POLIC	1,107,200	1,039,200	1,039,200	1,039,200	976,200	-63,000
		52290	WORKERS COMP MED - POLICE MEDICARE	2,234,900	2,328,000	2,328,000 0	2,328,000 0	0	-2,328,000 0
		52360 52385	SOCIAL SECURITY	1,545 10	16 0	0	0	0	0
		52504	MERF PENSION EMPLOYER CONT NORMAL COST- PENSION PLAN	0	0	662,816	662,816	662,816	0
03	FRINGE BENEFITS	52512	NORWAL COSI- PENSION PLAN	7,357,500 13,374,051	8,120,000 13,284,916	8,461,445 14,289,761	8,461,445 14,289,761	8,351,645 10,533,061	-109,800 -3,756,700
		53050	PROPERTY RENTAL/LEASE	79,446	112,463	150,000	180,000	150,000	0
		53605 53610	MEMBERSHIP/REGISTRATION FEES TRAINING SERVICES	3,967 29,725	4,740 23,952	4,000 60,000	4,000 70,000	4,000 60,000	0
		53705	ADVERTISING SERVICES	9,790	7,836	9,000	15,000	9,000	0
		53720 53750	TELEPHONE SERVICES TRAVEL EXPENSES	10,594 1,460	4,596 0	20,000 3,000	30,000 3,000	20,000 3,000	0
		53905	EMP TUITION AND/OR TRAVEL REM	154,401	152,085	155,000	160,000	155,000	0
		54010 54020	AUTOMOTIVE PARTS COMPUTER PARTS	289,900 200	285,060 833	255,500 0	302,000 0	255,500 0	0
		54510	AGRICULTURAL SUPPLIES	0	0	304	304	304	0
		54515 54520	ANIMAL SUPPLIES ANIMALS	66,426	62,547	67,000	80,000	67,000	0
		54520	AUTOMOTIVE SUPPLIES	8,500 11,939	4,000 15,222	7,500 16,000	7,500 16,000	7,500 16,000	0
		54535	TIRES & TUBES	75,004	64,058	95,000	95,000	95,000	0
		54540 54545	BUILDING MATERIALS & SUPPLIE CLEANING SUPPLIES	3,868 1,192	10,062 2,158	6,451 3,700	10,000 3,700	6,451 3,700	0
		54555	COMPUTER SUPPLIES	6,500	9,339	10,750	15,000	10,750	0
		54560 54595	COMMUNICATION SUPPLIES MEETING/WORKSHOP/CATERING FOOD	55,782 6,303	19,436 3,641	49,500 6,000	60,000 7,000	49,500 6,000	0
		54615	GASOLINE	1,017,209	974,909	1,024,827	1,024,827	1,014,827	-10,000
		54635 54640	GASES AND EQUIPMENT HARDWARE/TOOLS	428 3,654	203 5,135	1,739 15,500	1,739 15,500	1,739 15,500	0
		54655	LEATHER SUPPLIES	138	0,100	315	315	315	0
		54670	MEDICAL SUPPLIES	2,745	3,817	4,000	5,000	4,000	0
		54675 54685	OFFICE SUPPLIES PERSONAL PRODUCTS	69,359 0	48,758 153	55,000 153	70,000 153	55,000 153	0
		54695	PHOTOGRAPHIC SUPPLIES	0	0	1,767	1,767	1,767	0
		54700 54705	PUBLICATIONS SUBSCRIPTIONS	4,680 520	6,528 633	7,000 1,000	7,000 1,000	7,000 1,000	0
		54720	PAPER AND PLASTIC SUPPLIES	541	2	750	750	750	0
		54745 54755	UNIFORMS TRAFFIC CONTROL PRODUCTS	32,660 1,072	39,422 0	48,000 1,500	48,000 1,500	48,000 1,500	0
		55035	AUTOMOTIVE SHOP EQUIPMENT	8,767	8,851	9,411	9,411	9,411	0
		55045		1,443	17,297	0 13 500	0	0 13 500	0
		55055 55150	COMPUTER EQUIPMENT OFFICE EQUIPMENT	10,815 1,007	29,853 1,401	13,500 1,600	100,000 5,000	13,500 5,000	0 3,400
		55155	OFFICE EQUIPMENT RENTAL/LEAS	44,322	40,059	44,000	44,000	44,000	0
		55160 55175	PHOTOGRAPHIC EQUIPMENT PUBLIC SAFETY EQUIPMENT	5,537 115,438	7,094 128,295	3,776 176,000	3,776 300,000	3,776 176,000	0
		55205	TRANSPORTATION EQUIPMENT	9,277	14,384	6,400	6,900	6,400	0
04	OPERATIONAL EXPENSES	55530	OFFICE FURNITURE	3,101 2,147,708	3,319 2,112,141	3,500 2,338,443	10,000 2,715,142	3,500 2,331,843	0 -6,600
04	OF EXAMOLIAR EXPENSES	56030	VETERINARY SERVICES	234,671	122,651	160,000	160,000	160,000	0
		56035	TOWING SERVICES	15,925	13,310	17,000	17,000	17,000	0
		56045 56055	BUILDING MAINTENANCE SERVICE COMPUTER SERVICES	8,125 87,336	5,768 105,851	10,000 100,000	20,000 105,000	10,000 100,000	0
		56065	COMMUNICATION EQ MAINT SVCS	132,110	172,138	171,800	178,000	171,800	0
		56075 56115	EDUCATIONAL SERVICES HUMAN SERVICES	125 55,730	0 50,436	425 53,500	425 57,000	425 53,500	0
		56130	LEGAL SERVICES	151,145	63,526	107,219	150,000	75,219	-32,000
		56155 56170	MEDICAL SERVICES OTHER MAINTENANCE & REPAIR S	17,815 15,882	27,447 19,293	23,500 18,867	23,500 30,000	23,500 18,867	0
		56175	OFFICE EQUIPMENT MAINT SRVCS	28,214	12,301	31,000	40,000	31,000	0
		56180 56190	OTHER SERVICES	38,173	57,382	69,400	72,000	69,400	0
		56190 56200	FILM PROCESSING SERVICES PRINTING/GRAPHIC SERVICES	445 3,921	99 3,464	2,000 5,000	2,000 8,000	2,000 5,000	0
		56205	PUBLIC SAFETY SERVICES	9,000	13,110	12,652	15,000	12,652	0
		56215 56240	REFUSE SERVICES TRANSPORTATION SERVICES	1,100 1,876	1,233 827	1,888 2,000	1,888 2,000	1,888 2,000	0
		56245	TESTING SERVICES	45,075	43,376	35,000	35,000	35,000	0
05	SPECIAL SERVICES	59005	VEHICLE MAINTENANCE SERVICES	148,479 995,147	118,570 830,780	153,000 974,251	170,000 1,086,813	153,000 942,251	0 -32,000
		53200	PRINCIPAL & INTEREST DEBT SERV	890,498	1,342,275	1,342,275	1,342,275	1,410,551	68,276
06	OTHER FINANCING USES	53201	PRIN / INTEREST PENSION A	15,436,972	15,437,567 16,779,842	15,436,739 16,779,014	15,436,739	16,221,940 17,632,491	785,201 853,477
					32.860.969	43.805.149	16,779,014 44.294.410	40.863.326	

CITY OF BRIDGEPORT, CONNECTICUT

FY 2015-2016 GENERAL FUND BUDGET NT APPROPRIATION SUPPLEMENT

Org#/ Approp Group	Org Description	O bject#	Object Description	FY 2013 Actuals	FY 2014 Actuals	FY 2015 Budget	2016 Requested	2016 PROPOSED	Variance
01251	PATROL								
01	PERSONNEL SERVICES	51000	FULL TIME EARNED PAY	16,977,781 16,977,781	16,711,260 16,711,260	18,354,854 18,354,854	19,974,367 19,974,367	19,989,033 19,989,033	1,634,179 1,634,179
01		51102	ACTING PAY	0	48,817	10,334,034	13,374,307	13,303,033	1,054,175
		51106	REGULAR STRAIGHT OVERTIME	27,750	10,066	0	0	0	0
		51108	REGULAR 1.5 OVERTIME PAY	1,653,556	975,467	0	0	0	0
		51112	OUTSIDE PAY	2,725,672	2,954,957	0	0	0	0
		51114	OUTSIDE OVERTIME 1.5X PAY	303,340	286,564	0	0	0	0
		51116	HOLIDAY 2X OVERTIME PAY	0	0	0	0	0	0
		51122 51124	SHIFT 2 - 1.5X OVERTIME SHIFT 2 - 2X OVERTIME	2,250,749 0	1,221,582 0	0	0	0	0 0
		51124	SHIFT 3 - 1.5X OVERTIME	1,023,337	540,449	0	0	0	0
		51130	SHIFT 3 - 2X OVERTIME	1,020,007	040,449	0	0	0	0
		51134	TEMP SHIFT 2 DIFFERENTIAL	159,437	159,372	0	0	0	0
		51136	TEMP SHIFT 3 DIFFERENTIAL	134,166	146,953	0	0	0	0
		51138	NORMAL STNDRD SHIFT DIFFER	16,683	15,499	20,590	20,590	20,590	0
		51140	LONGEVITY PAY	302,400	318,620	332,685	304,050	304,050	-28,635
		51156		119,897	141,307	0	0	0	0
		51318 51320	PERSONAL DAY PAYOUT RETIREMENT COMP TIME PAYOUT RETIREMENT	443,302 12,157	478,080 124,446	0	0	0	0
		51320	HOLIDAY PAYOUT RETIREMENT	105,545	472,862	0	0	0	0
02	OTHER PERSONNEL SERV	OTOLL		9,277,992	7,895,040	353,275	324,640	324,640	-28,635
		52360	MEDICARE	318,153	291,323	223,937	256,902	257,110	33,173
		52385	SOCIAL SECURITY	731	1,272	5,259	5,259	5,259	0
		52399	UNIFORM ALLOWANCE	234,025	345,550	257,150	263,544	263,544	6,394
		52504	MERF PENSION EMPLOYER CONT	128,261	3,684,547	2,946,855	3,016,201	3,017,804	70,949
		52508	POLICE RELIEF PENSION FUND	3,434,817	0	0	0	0	0
02	FRINGE BENEFITS	52917	HEALTH INSURANCE CITY SHARE	4,661,946	4,544,882	5,409,085	5,343,125	5,343,125	-65,960
03 01251	PATROL			8,777,933 35,033,706	8,867,574 33,473,874	8,842,286 27,550,415	8,885,031 29,184,038	8,886,842 29,200,515	44,556 1 650 100
01251	DETECTIVE			35,055,700	33,473,074	27,330,413	29,104,030	29,200,315	1,030,100
		51000	FULL TIME EARNED PAY	3,464,757	3,498,979	3,650,789	3,996,944	3,998,108	347,319
01	PERSONNEL SERVICES			3,464,757	3,498,979	3,650,789	3,996,944	3,998,108	347,319
		51106	REGULAR STRAIGHT OVERTIME	232	0	0	0	0	0
		51108	REGULAR 1.5 OVERTIME PAY	568,197	388,749	0	0	0	0
		51112		31,237	50,600	0	0	0	0
		51114 51122	OUTSIDE OVERTIME 1.5X PAY SHIFT 2 - 1.5X OVERTIME	1,593 539,404	3,087 516,027	0	0	0	0 0
		51122	SHIFT 3 - 1.5X OVERTIME	215,657	196,255	0	0	0	0
		51134	TEMP SHIFT 2 DIFFERENTIAL	19,555	16,349	0	0	0 0	0
		51136	TEMP SHIFT 3 DIFFERENTIAL	546	0	0	0	0	0
		51140	LONGEVITY PAY	81,300	81,075	83,400	74,400	74,400	-9,000
		51156	UNUSED VACATION TIME PAYOU	47,905	59,491	0	0	0	0
		51318	PERSONAL DAY PAYOUT RETIREMENT	134,343	143,186	0	0	0	0
		51320		52,319	7,790	0	0	0	0
02	OTHER PERSONNEL SERV	51322	HOLIDAY PAYOUT RETIREMENT	144,317 1,836,606	68,305 1,530,916	83,400	74,400	74,400	-9,000
		52360	MEDICARE	53,441	53,135	38,581	46,961	46,978	8,397
		52385	SOCIAL SECURITY	0	164	1,620	1,620	1,620	0
		52399	UNIFORM ALLOWANCE	44,400	44,400	45,325	46,452	46,452	1,127
		52504	MERF PENSION EMPLOYER CONT	19,435	759,849	569,811	603,949	604,076	34,265
		52508	POLICE RELIEF PENSION FUND	681,055	0	90,029	90,029	0	-90,029
02	FRINGE BENEFITS	52917	HEALTH INSURANCE CITY SHARE	850,852 1,649,183	835,497	958,746	941,229	941,229	-17,517 -63.757
03 01252	DETECTIVE			6,950,546	1,693,045 6,722,940	1,704,112 5,438,301	1,730,240 5,801,584	1,640,355 5,712,863	-63,757 274,562
	TRAFFIC			.,,	·, _,•	.,	·,··,·	., _,	,
		51000	FULL TIME EARNED PAY	789,172	744,585	766,954	744,506	745,857	-21,097
01	PERSONNEL SERVICES			789,172	744,585	766,954	744,506	745,857	-21,097
		51108	REGULAR 1.5 OVERTIME PAY	40,895	32,367	0 0	0 0	0	0
		51112 51114	OUTSIDE PAY OUTSIDE OVERTIME 1.5X PAY	154,221 15,397	129,314 6,966	0	0	0	0 0
		51122	SHIFT 2 - 1.5X OVERTIME	68,290	37,697	0	0	0	0
		51128	SHIFT 3 - 1.5X OVERTIME	3,648	2,756	0	0	0 0	0
		51134	TEMP SHIFT 2 DIFFERENTIAL	0	0	0	0	0	0
		51136	TEMP SHIFT 3 DIFFERENTIAL	0	0	0	0	0	0
		51140	LONGEVITY PAY	28,650	29,625	28,725	13,275	13,275	-15,450
		51156		16,210	20,621	0	0	0	0
		51318 51320	PERSONAL DAY PAYOUT RETIREMENT	32,600	29,340	0	0	0	0
		51320 51322	HOLIDAY PAYOUT RETIREMENT	0	7,865 100,109	0 0	0	0	0 0
02	OTHER PERSONNEL SERV	01022		359,912	396,660	28,725	13,275	13,275	-15,450
		52360	MEDICARE	2,980	3,151	2,745	6,456	6,475	3,730
		52385	SOCIAL SECURITY	0	0	1,878	1,878	1,878	0
		52399	UNIFORM ALLOWANCE	11,100	10,675	11,100	11,376	11,376	276
		52504	MERF PENSION EMPLOYER CONT	6,512	117,750	94,969	111,900	112,047	17,078
		52508	POLICE RELIEF PENSION FUND	118,064	0	10,367	10,367	164 292	-10,367
03	FRINGE BENEFITS	52917	HEALTH INSURANCE CITY SHARE	203,592 342,248	201,417 332,994	234,239 355,298	164,282 306,259	164,282 296,058	-69,957 -59,240
	TRAFFIC			342,248 1,491,332	332,994 1,474,239	355,298 1,150,977	1,064,040	296,058 1,055,190	-59,240 -95,787
0.200				.,	.,,200	.,,	.,,	.,	00,101

CITY OF BRIDGEPORT, CONNECTICUT

FY 2015-2016 GENERAL FUND BUDGETNTAPPROPRIATION SUPPLEMENT

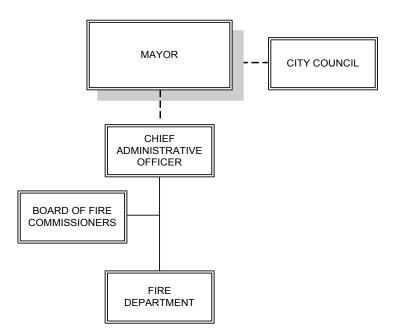
Org#/									
Approp Group	Org Description	Object#	Object Description	FY 2013 Actuals	FY 2014 Actuals	FY 2015 Budget	2016 Requested	2016 PROPOSED	Variance
01254	NARCOTICS & VICE					-			
01204		51000	FULL TIME EARNED PAY	1,041,714	978,604	1,038,121	1,117,385	1,120,680	82,559
01	PERSONNEL SERVICES			1,041,714	978,604	1,038,121	1,117,385	1,120,680	82,559
		51102	ACTING PAY	0	1,810	0	0	0	0
		51106	REGULAR STRAIGHT OVERTIME	1,071	167	0	0	0	0
		51108	REGULAR 1.5 OVERTIME PAY	85,924	121,917	0	0	0	0
		51112	OUTSIDE PAY	98,039	117,042	0	0	0	0
		51114	OUTSIDE OVERTIME 1.5X PAY	1,910	1,268	0	0	0	0
		51122	SHIFT 2 - 1.5X OVERTIME	198,227	211,884	0	0	0	0
		51128	SHIFT 3 - 1.5X OVERTIME	53,617	52,406	0	0	0	0
		51134	TEMP SHIFT 2 DIFFERENTIAL	323	4,190	0	0	0	0
		51136	TEMP SHIFT 3 DIFFERENTIAL	120	2,393	0	0	0	0
		51140	LONGEVITY PAY	28,275	26,100	27,450	22,725	22,725	-4,725
		51156	UNUSED VACATION TIME PAYOU	10,900	14,696	0	0	0	0
		51318	PERSONAL DAY PAYOUT RETIREMENT	31,728	36,737	0	0	0	0
		51320	COMP TIME PAYOUT RETIREMENT	0	58,544	0	0	0	0
		51322	HOLIDAY PAYOUT RETIREMENT	13,040	51,481	0	0	0	0
02	OTHER PERSONNEL SERV			523,175	700,635	27,450	22,725	22,725	-4,725
		52360	MEDICARE	17,209	15,489	11,324	14,220	14,267	2,943
		52385	SOCIAL SECURITY	0	0	114	114	114	0
		52399	UNIFORM ALLOWANCE	13,875	13,025	13,875	14,220	14,220	345
		52504	MERF PENSION EMPLOYER CONT	13,596	227,506	155,770	166,881	167,241	11,471
		52508	POLICE RELIEF PENSION FUND	185,612	0	28,628	28,628	0	-28,628
		52917	HEALTH INSURANCE CITY SHARE	335,469	312,590	369,943	331,603	331,603	-38,340
03	FRINGE BENEFITS			565,761	568,611	579,654	555,666	527,445	-52,209
01254 01255	NARCOTICS & VICE TRAINING			2,130,650	2,247,849	1,645,225	1,695,776	1,670,850	25,625
0.200		51000	FULL TIME EARNED PAY	62,192	62,319	61,981	68,416	68,416	6,435
01	PERSONNEL SERVICES			62,192	62,319	61,981	68,416	68,416	6,435
		51108	REGULAR 1.5 OVERTIME PAY	19,263	9,501	0	0	0	0
		51112	OUTSIDE PAY	4,304	4,437	0	0	0	0
		51114	OUTSIDE OVERTIME 1.5X PAY	229	0	0	0	0	0
		51122	SHIFT 2 - 1.5X OVERTIME	12,518	15,885	0	0	0	0
		51128	SHIFT 3 - 1.5X OVERTIME	849	1,151	0	0	0	0
		51134	TEMP SHIFT 2 DIFFERENTIAL	515	0	0	0	0	0
		51140	LONGEVITY PAY	2,025	2,100	2,250	2,250	2,250	0
		51156	UNUSED VACATION TIME PAYOU	0	2,384	0	0	0	0
		51318	PERSONAL DAY PAYOUT RETIREMENT	3,260	3,260	0	0	0	0
02	OTHER PERSONNEL SERV			42,964	38,718	2,250	2,250	2,250	0
		52360	MEDICARE	18	74	0	0	0	0
		52399	UNIFORM ALLOWANCE	925	925	925	948	948	23
		52504	MERF PENSION EMPLOYER CONT	274	15,795	10,283	10,586	10,586	303
		52508	POLICE RELIEF PENSION FUND	13,118	0	606	606	0	-606
		52917	HEALTH INSURANCE CITY SHARE	18,551	18,420	20,069	20,403	20,403	334
03	FRINGE BENEFITS			32,886	35,213	31,883	32,543	31,937	54
01255 01256	TRAINING RECORDS			138,042	136,251	96,114	103,209	102,603	6,489
5.200		51000	FULL TIME EARNED PAY	475,319	508,696	529,035	542,184	557,392	28,357
01	PERSONNEL SERVICES			475,319	508,696	529,035	542,184	557,392	28,357
		51106	REGULAR STRAIGHT OVERTIME	11,330	2,614	0	0	0	0
		51108	REGULAR 1.5 OVERTIME PAY	66,264	9,538	0	0	0	0
		51112	OUTSDEPAY	849	1,172	0	0	0	0
		51116	HOLIDAY 2X OVERTIME PAY	5,730	7,439	0	0	0	0
		51122	SHIFT 2 - 1.5X OVERTIME	17,099	3,795	0	0	0	0
		51128	SHIFT 3 - 1.5X OVERTIME	789	1,051	0	0	0	0
		51134	TEMP SHIFT 2 DIFFERENTIAL	163	0	0	0	0	0
		51138	NORMAL STNDRD SHIFT DIFFER	3,773	2,010	4,004	4,004	4,004	0
		51140	LONGEVITY PAY	13,681	12,975	12,675	13,125	13,125	450
		51156	UNUSED VACATION TIME PAYOU	2,832	5,034	0	0	0	0
		51318	PERSONAL DAY PAYOUT RETIREMENT	3,749	3,749	0	0	0	0
		51322	HOLIDAY PAYOUT RETIREMENT	29,068	0	0	0	0	0
02	OTHER PERSONNEL SERV			155,328	49,377	16,679	17,129	17,129	450
		52360		6,352	5,938	5,673	5,683	5,883	210
		52385	SOCIAL SECURITY	1,682	1,823	1,618	1,618	1,618	0
		52399	UNIFORM ALLOWANCE	925	925	925	948	948	23
		52504	MERF PENSION EMPLOYER CONT	52,854	70,523	73,621	63,879	65,538	-8,083
		52508	POLICE RELIEF PENSION FUND	15,116	105.050	8,833	8,833	0	-8,833
00		52917	HEALTH INSURANCE CITY SHARE	132,029	125,058	147,315	163,700	163,700	16,385
03	FRINGE BENEFITS			208,959	204,268	237,985	244,661	237,687	-298
01256	RECORDS			839,607	762,341	783,699	803,974	812,208	28,509

FY 2015-2016 GENERAL FUND BUDGET NT APPROPRIATION SUPPLEMENT

Org#/ Approp				FY 2013	FY 2014	FY 2015	2016	2016	
Group		Object#	Object Description	Actuals	Actuals	Budget	Requested	PRO PO SED	Variance
01257	COMMUNICATIONS								
		51000	FULL TIME EARNED PAY	572,645	509,480	567,905	624,316	624,316	56,411
01	PERSONNEL SERVICES	51102		572,645	509,480	567,905	624,316	624,316	56,411
		51102 51106	ACTING PAY	0	864 20	0 0	0	0 0	0
		51106	REGULAR STRAIGHT OVERTIME REGULAR 1.5 OVERTIME PAY	63,227	20 27,467	0	0	0	0
		51108	OUTSIDE PAY	20,846	40,423	0	0	0	0
		51112	OUTSIDE OVERTIME 1.5X PAY	1,184	2,479	0	0	0	0
		51122	SHIFT 2 - 1.5X OVERTIME	120,087	22,817	0 0	0	ů 0	0
		51128	SHIFT 3 - 1.5X OVERTIME	46,016	15,607	0	0	0	0
		51134	TEMP SHIFT 2 DIFFERENTIAL	6,345	4,770	0	0	0	0
		51136	TEMP SHIFT 3 DIFFERENTIAL	3,123	3,097	0	0	0	0
		51140	LONGEVITY PAY	11,550	12,150	10,875	8,850	8,850	-2,025
		51156	UNUSED VACATION TIME PAYOU	1,645	3,838	0	0	0	0
		51318	PERSONAL DAY PAYOUT RETIREMENT	17,339	19,369	0	0	0	0
		51322	HOLIDAY PAYOUT RETIREMENT	0	15,620	0	0	0	0
02	OTHER PERSONNEL SERV	50000	MEDIOADE	291,360	168,522	10,875	8,850	8,850	-2,025
		52360		9,295	6,764	5,855	7,583	7,583	1,728
		52399 52504	UNIFORM ALLOWANCE MERF PENSION EMPLOYER CONT	7,400 2,165	6,475 105,998	7,400 92,662	7,584 94,850	7,584 94,850	184 2,188
		52508	POLICE RELIEF PENSION FUND	120,682	105,990	92,002 15,405	15,405	94,000	-15,405
		52917	HEALTH INSURANCE CITY SHARE	109,657	95,654	124,262	118,636	118,636	-5,626
03	FRINGE BENEFITS	02011		249,200	214.891	245.584	244.058	228.653	-16,931
01257	COMMUNICATIONS			1,113,205	892,893	824,364	877,224	861,819	37,455
01258	AUXILIARY SERVICES			, .,					
		51000	FULL TIME EARNED PAY	2,697,075	2,547,458	2,803,476	2,914,854	2,921,573	118,097
01	PERSONNEL SERVICES			2,697,075	2,547,458	2,803,476	2,914,854	2,921,573	118,097
		51102	ACTING PAY	0	9,140	0	0	0	0
		51106	REGULAR STRAIGHT OVERTIME	7,835	5,625	0	0	0	0
		51108	REGULAR 1.5 OVERTIME PAY	365,968	215,185	0	0	0	0
		51112		251,674	287,282	0	0	0	0
		51114	OUTSIDE OVERTIME 1.5X PAY	22,579	13,586	0 0	0 0	0	0 0
		51116 51122	HOLIDAY 2X OVERTIME PAY SHIFT 2 - 1.5X OVERTIME	7,505 195,567	8,113 127,169	0	0	0	0
		51122	SHIFT 3 - 1.5X OVERTIME	54,345	37,614	0	0	0	0
		51120	TEMP SHIFT 2 DIFFERENTIAL	4,432	2,703	0	0	0	0
		51136	TEMP SHIFT 3 DIFFERENTIAL	2,760	1,787	0	0	0	0
		51140	LONGEVITY PAY	63,890	59,915	63,560	49,580	49,580	-13,980
		51156	UNUSED VACATION TIME PAYOU	51,384	44,056	0	0	0	0
		51318	PERSONAL DAY PAYOUT RETIREMENT	62,546	52,866	0	0	0	0
		51320	COMP TIME PAYOUT RETIREMENT	10,052	50,355	0	0	0	0
		51322	HOLIDAY PAYOUT RETIREMENT	44,418	178,668	0	0	0	0
02	OTHER PERSONNEL SERV			1,144,955	1,094,062	63,560	49,580	49,580	-13,980
		52360	MEDICARE	41,065	38,594	28,856	34,646	34,718	5,862
		52385	SOCIAL SECURITY	0	1,619	3,625	3,625	3,625	0
		52399 52504	UNIFORM ALLOWANCE MERF PENSION EMPLOYER CONT	31,525 105,181	28,825 516,099	31,025 441,029	32,284 413,336	32,284 414,068	1,259 -26,961
		52508	POLICE RELIEF PENSION FUND	419,240	0 0 0 0	69,360	69,360	414,000	-69,360
		52917	HEALTH INSURANCE CITY SHARE	788,718	743,825	921,929	851,030	851,030	-70,899
03	FRINGE BENEFITS	02011		1,385,729	1,328,961	1,495,824	1,404,281	1,335,725	-160,099
01258	AUXILIARY SERVICES			5,227,759	4,970,482	4,362,860	4,368,715	4,306,878	-55,982
01259	POLICEUNASSIGNED								
		51000	FULL TIME EARNED PAY	3,485,024	3,413,081	3,767,255	4,002,612	4,018,992	251,737
		51034	FT BONUS - CONTRACTUAL PAY	0	8,960	0	0	0	0
01	PERSONNEL SERVICES			3,485,024	3,422,041	3,767,255	4,002,612	4,018,992	251,737
		51102		0	3,262	0	0	0	0
		51106 51108	REGULAR STRAIGHT OVERTIME REGULAR 1.5 OVERTIME PAY	73,300 249,710	64,006 263,139	0 0	0 0	0 0	0 0
		51108 51112	OUTSIDE PAY	249,710 37,674	263,139 46,937	0	0	0	0
		51112	OUTSIDE OVERTIME 1.5X PAY	4,571	3,419	0	0	0	0
		51116	HOLIDAY 2X OVERTIME PAY	0	522	0 0	0	ů 0	0
		51122	SHIFT 2 - 1.5X OVERTIME	342,830	281,115	0	0	0	0
		51128	SHIFT 3 - 1.5X OVERTIME	73,835	69,616	0	0	0	0
		51134	TEMP SHIFT 2 DIFFERENTIAL	2,119	1,817	0	0	0	0
		51136	TEMP SHIFT 3 DIFFERENTIAL	369	2,331	0	0	0	0
		51138	NORMAL STNDRD SHIFT DIFFER	2,002	2,010	2,002	2,002	2,002	0
		51140	LONGEVITY PAY	55,125	57,075	55,950	59,325	59,325	3,375
		51156	UNUSED VACATION TIME PAYOU	59,912	61,566	0	0	0	0
		51318	PERSONAL DAY PAYOUT RETIREMENT	71,341	73,308	0	0	0	0
		51320		0	13,869	0	0	0	0
02		51322	HOLIDAY PAYOUT RETIREMENT	0	171,648	0 57 952	0 61 227	0 61 227	0
U2	OTHER PERSONNEL SERV	52360	MEDICARE	972,788 54 243	1,115,640	57,952	61,327 50,768	61,327 50,950	3,375 3,953
		52385	SOCIAL SECURITY	54,243 45,735	56,355 41,873	46,997 10,769	50,768 10,769	50,950 10,769	3,953
		52399	UNIFORM ALLOWANCE	37,525	37,075	23,975	24,527	24,527	552
		52504	MERF PENSION EMPLOYER CONT	115,331	510,608	411,568	421,827	423,613	12,045
		52508	POLICE RELIEF PENSION FUND	353,318	010,000	64,895	64,895	420,010	-64,895
		52917	HEALTH INSURANCE CITY SHARE	654,622	648,065	766,514	771,407	771,407	4,893
		52920	HEALTH BENEFITS BUYOUT	0	0	-601	-601	0	601
03	FRINGEBENEFITS			1,260,774	1,293,976	1,324,117	1,343,592	1,281,266	-42,851
01259	POLICE UNASSIGNED			5,718,586	5,831,657	5,149,324	5,407,531	5,361,585	212,261

MISSION STATEMENT

We, the members of the Bridgeport Fire Department, are dedicated to serving the people of the City of Bridgeport. We will safely provide the highest level of professional response to fire, medical, environmental emergencies and disasters, either natural or manmade. We will create a safer community through our extensive participation in Fire Prevention, Code Enforcement and education for the public and department members. Our goal is to provide twenty-four (24) hour emergency service for the protection of life and property within a four (4) minute response time frame.



BUDGET DETAIL

Brian Rooney Fire Chief

REVENUE SUMMARY

0.000	Object#	Object Description	FY 2013 Actuals	FY 2014 Actuals	FY 2015 Budget	2016 Requested	2016 PROPOSED	Variance
Org#	Object#	Object Description	Actuals	Actuals	Duugei	Nequesteu	FROFOGLD	Vallance
01260	FIRE DEPARTMENT ADMINISTRATION							
	41359	ALARM REGISTRATION FEE	0	0	1,000	1,000	1,000	0
	41408	FIRE INSPECTIONS	2,046	1,229	2,900	2,900	2,900	0
	41538	COPIES	729	815	1,500	1,500	1,500	0
	41583	BLASTING PERMIT	380	160	300	300	300	0
	41584	CARNIVAL PERMIT	300	150	800	800	800	0
	41585	DAY CARE PERMIT	3,000	2,650	2,500	2,500	2,500	0
	41586	DAY CARE - GROUP PERMIT	300	1,390	75	75	75	0
	41587	DRY CLEANER PERMIT	400	0	350	350	350	0
	41588	FLAMMABLE LIQUID LICENSE	26,375	20,025	33,000	33,000	33,000	0
	41589	FOAM GENERATOR LICENSE	0	0	500	500	500	0
	41591	HOTEL PERMIT	400	200	450	450	450	0
	41592	LIQUOR PERMIT	15,290	7,800	15,000	15,000	15,000	0
	41593	PUBLIC HALL PERMIT	700	500	500	500	500	0
	41594	ROOMING HOUSE PERMIT	3,500	2,300	4,000	4,000	4,000	0
	41595	SITE ASSESSMENT PERMIT	1,350	900	3,500	3,500	3,500	0
	41596	TANKINSTALLATION-COMMERCIALPER	2,500	1,700	1,000	1,000	1,000	0
	41597	TANKINSTALLATION-RESIDENTIALPE	1,600	1,850	2,000	2,000	2,000	0
	41598	TRUCK - HAZMAT PERMIT	13,400	0	15,000	15,000	15,000	0
	41599	VENDOR PERMIT	675	500	400	400	400	0
	41600	96/17 HOOD SYSTEM PERMIT	9,950	18,690	7,500	7,500	17,500	10,000
	41601	CHARGE FOR TIME	33,356	38,462	40,000	35,000	35,000	-5,000
	41603	FIREWATCH REIMBURSEMENT	76,531	58,132	75,000	80,000	80,000	5,000
	41604	FIRE HYDRANT USE PERMITS	30	5	150	150	150	0
01260	FIRE DEPARTMENT ADMINISTRATION		192,812	157,459	207,425	207,425	217,425	10,000

FIRE DEPARTMENT

APPROPRIATION SUMMARY

BUDGET DETAIL

rg# Org Descriptio	n	FY 2013 Actuals	FY 2014 Actuals	FY 2015 Budget	2016 Requested	2016 PRO PO SED	Varian
	ENT ADMINISTRATION						
02	OTHER PERSONNEL SERV	53,135	-3,229	4,452,096	4,452,096	3,960,501	-491,5
03	FRINGEBENEFITS	7,231,442	6,941,128	6,812,768	6,812,768	7,384,592	571,8
04	OPERATIONAL EXPENSES	967,582	937,387	979,701	1,054,130	939,548	-40,1
05	SPECIAL SERVICES	548,694	599,489	623,216	665,303	624,016	8
06	OTHER FINANCING USES	15,163,595 23,964,448	15,414,143 23,888,917	15,413,347 28,281,128	15,413,347 28,397,644	16,197,358 29,106,015	784,0 824,8
261 FIREENGINE		23,304,440	23,000,317	20,201,120	20,337,044	23,100,013	024,0
01	PERSONNEL SERVICES	963,329	1,104,815	1,194,322	1,209,916	1,209,916	15,5
02	OTHER PERSONNEL SERV	359,797	391,341	20,025	20,325	20,325	3
03	FRINGEBENEFITS	465,092	546,815	560,283	552,052	552,052	-8,2
		1,788,218	2,042,970	1,774,630	1,782,293	1,782,293	7,6
263 FIRE LADDER 5							
01	PERSONNEL SERVICES	1,305,713	1,004,198	1,089,806	1,105,786	1,105,786	15,9
02	OTHER PERSONNEL SERV	440,736	360,587	16,425	15,600	15,600	-8
03	FRINGEBENEFITS	635,834	497,682	486,795	482,309	482,309	-4,4
1264 FIRE RESCUE 5		2,382,282	1,862,467	1,593,026	1,603,695	1,603,695	10,6
01	PERSONNEL SERVICES	1,131,286	1,329,043	1,464,936	1,504,158	1,504,158	39,2
02	OTHER PERSONNEL SERV	414,104	424,753	29,700	28,425	28,425	-1,2
03	FRINGE BENEFITS	588,055	684,132	737,230	736,054	736,054	-1,1
00		2,133,445	2,437,928	2,231,866	2,268,637	2,268,637	36,7
265 FIREENGINE 3		_,,	_,,	_,,	_,,_,_,	_,,	
01	PERSONNEL SERVICES	956,427	1,021,968	1,178,262	1,220,380	1,220,380	42,1
02	OTHER PERSONNEL SERV	352,505	344,152	21,000	21,825	21,825	έ
03	FRINGE BENEFITS	455,353	481,093	527,982	553,595	553,595	25,6
		1,764,284	1,847,214	1,727,244	1,795,800	1,795,800	68,5
266 FIREENGINE 4							
01	PERSONNEL SERVICES	1,004,398	1,003,629	1,178,262	1,218,034	1,218,034	39,7
02	OTHER PERSONNEL SERV	381,428	363,984	21,975	20,475	20,475	-1,5
03	FRINGEBENEFITS	485,651	501,997	561,601	585,007	585,007	23,4
		1,871,477	1,869,609	1,761,838	1,823,516	1,823,516	61,0
267 FIREENGINE7							
01	PERSONNEL SERVICES	952,792	926,476	1,026,057	1,022,466	1,022,466	-3,
02	OTHER PERSONNEL SERV	316,231	334,762	17,100	15,825	15,825	-1,2
03	FRINGEBENEFITS	454,221	468,908	489,713	463,400	463,400	-26,3
		1,723,244	1,730,145	1,532,870	1,501,691	1,501,691	-31,1
268 FIRE LADDER 1		4 4 9 2 7 4 9	1 0 4 0 5 0 0	4 404 075	4 050 005	1 250 205	05.0
01 02	PERSONNEL SERVICES	1,183,749	1,049,582	1,164,375	1,259,885	1,259,885	95,
02	OTHER PERSONNEL SERV FRINGE BENEFITS	446,254 626,643	371,640 516,666	24,600 516,023	25,350 539,883	25,350 539,883	23,8
05		2,256,645	1,937,888	1,704,998	1,825,118	1,825,118	120,1
269 FIREENGINE6		2,200,040	1,001,000	1,104,000	1,020,110	1,020,110	
01	PERSONNEL SERVICES	915,090	1,001,359	1,225,631	1,267,244	1,267,244	41,6
02	OTHER PERSONNEL SERV	368,555	353,154	21,075	21,900	21,900	
03	FRINGE BENEFITS	436,111	503,730	582,132	604,388	604,388	22,2
		1,719,757	1,858,243	1,828,838	1,893,532	1,893,532	64,0
270 FIRE LADDER 6							
01	PERSONNEL SERVICES	1,069,973	1,022,132	1,122,251	1,151,070	1,151,070	28,8
02	OTHER PERSONNEL SERV	409,826	400,937	22,575	20,775	20,775	-1,8
03	FRINGEBENEFITS	591,253	547,929	578,379	549,966	549,966	-28,4
	_	2,071,053	1,970,998	1,723,205	1,721,811	1,721,811	-1,:
271 FIREENGINE1							
01	PERSONNEL SERVICES	939,592	888,848	1,051,149	1,067,609	1,067,609	16,4
02	OTHER PERSONNEL SERV	394,272	344,032	18,000	15,375	15,375	-2,6
03	FRINGEBENEFITS	463,619	431,013	473,973	460,832	460,832	-13,
272 FIRE LADDER 1	0	1,797,483	1,663,893	1,543,122	1,543,816	1,543,816	
01	PERSONNEL SERVICES	1,221,764	1,027,158	1,153,560	1,200,329	1,200,329	46,
02	OTHER PERSONNEL SERV	509,979	385,962	22,200	22,950	22,950	40,
03	FRINGE BENEFITS	602,926	498,579	535,986	545,383	545,383	9,3
00		2,334,669	1,911,699	1,711,746	1,768,662	1,768,662	56,9
273 FIREENGINE1	2	,,	,- ,	, , -	, ,	, ,	,
01	PERSONNEL SERVICES	780,322	988,971	1,141,383	1,163,509	1,163,509	22,
02	OTHER PERSONNEL SERV	332,960	360,518	21,000	21,375	21,375	:
03	FRINGE BENEFITS	384,498	489,084	547,644	532,492	532,492	-15,1
		1,497,780	1,838,574	1,710,027	1,717,376	1,717,376	7,3
274 FIREENGINE1							
01	PERSONNEL SERVICES	805,801	1,018,567	1,088,444	1,121,041	1,121,041	32,5
02	OTHER PERSONNEL SERV	351,418	291,443	25,425	26,400	26,400	ę
03	FRINGEBENEFITS	394,567	517,973	561,053	571,990	571,990	10,9
		1,551,785	1,827,984	1,674,922	1,719,431	1,719,431	44,5
275 FIREENGINE1							
	PERSONNEL SERVICES	1,116,275	1,198,746	1,245,934	1,283,090	1,283,090	37,1
01	OTHER PERSONNEL SERV	430,093	424,995	29,400	30,300	30,300	9
02		579,644	607,279	609,150	618,299	618,299	9,
	FRINGE BENEFITS						47 4
02 03		2,126,012	2,231,020	1,884,484	1,931,689	1,931,689	47,4
02 03 276 FIRE UNASSIG	NED	2,126,012					
02 03 276 FIRE UNASSIG 01	NED PERSONNEL SERVICES	2,126,012 3,782,274	3,735,755	3,940,817	4,019,688	4,021,020	80,2
02 03 276 FIRE UNASSIG	NED	2,126,012					47,2 80,2 -1,2 170,4

CITY OF BRIDGEPORT, CONNECTICUT 133

BUDGET DETAIL

PERSONNEL SUMMARY

DEPARTMENT	POSITION TITLE	FTE 2015	FTE 2016	VAC	NEW	UNF	BUDGET FY 2015	PROPOSED	VARIANCE
DEPARTMENT	POSITION TITLE	2015	2010	VAC		UNF	FT 2015	FT 2010	VARIANCE
	FIRE FIGHTER	10.00	10.00	1.00			615,910	614,344	-1,566
	PUMPER ENGINEER	4.00	4.00				274,148	282,361	8,213
	FIRE LIEU TENANT	3.00	3.00				219,945	226,532	6,587
	FIRE CAPTAIN	1.00	1.00				84,319	86,681	2,362
FIREENGINE	1	18.00	18.00	1.00			1,194,322	1,209,917	15,595
	FIRE FIGHTER	13.00	13.00				785,542	792,574	7,032
	FIRE LIEU TENANT	3.00	3.00				219,945	226,532	6,587
	FIRE CAPTAIN	1.00	1.00				84,319	86,681	2,362
FIRELADDER	5	17.00	17.00				1,089,806	1,105,786	15,980
	FIRE FIGHTER	12.00	12.00				754,233	764,763	10,530
	PUMPER ENGINEER	5.00	5.00				342,685	352,951	10,266
	FIRE LIEU TENANT	4.00	4.00				283,699	299,601	15,902
	FIRE CAPTAIN	1.00	1.00				84,319	86,844	2,525
FIRE RESCUE	*	22.00	22.00				1,464,936	1,504,160	39,224
	FIREFIGHTER	8.00	8.00				488,402	506,546	18,144
	PUMPER ENGINEER	5.00	5.00				337,902	350,533	12,631
	FIRELIEUTENANT	3.00	3.00				219,945	226,532	6,587
	FIRE CAPTAIN	1.00	1.00				84,319	86,681	2,362
	FIRE IN SPECTOR	1.00	1.00	1.00			47,694	50,089	2,395
FIRE ENGINE		18.00	18.00	1.00			1,178,262	1,220,381	42,119
	FIREFIGHTER	10.00	10.00				599,850	622,298	22,448
		4.00	4.00				274,148	282,361	8,213
		3.00	3.00				219,945	226,532	6,587
	FIRE CAPTAIN	1.00	1.00				84,319	86,844	2,525
FIRE ENGINE	4 FIRE FIGHTER	18.00 11.00	18.00	2.00			1,178,262	1,218,035	39,773
	PUMPER ENGINEER	2.00	11.00 2.00	2.00			658,034 137,074	643,421 141,180	-14,613 4,106
	FIRE LIEUTENANT	2.00	2.00				137,074	141,180	4,100
	FIRE CAPTAIN	1.00	1.00				84,319	86,844	2,525
FIRE ENGINE		16.00	16.00	2.00			1,026,057	1,022,467	-3,590
	FIRE FIGHTER	15.00	15.00	2.00			860,111	946,509	86,398
	FIRE LIEUTENANT	3.00	3.00				219,945	226,532	6,587
	FIRE CAPTAIN	1.00	1.00				84,319	86,844	2.525
FIRE LADDER 1		19.00	19.00				1,164,375	1,259,885	95,510
	FIRE FIGHTER	11.00	11.00				647,219	672,716	25,497
	PUMPER ENGINEER	4.00	4.00				274,148	281,151	7,003
	FIRE LIEUTENANT	3.00	3.00				219,945	226,532	6,587
	FIRE CAPTAIN	1.00	1.00				84,319	86,844	2,525
FIRE ENGINE	6	19.00	19.00				1,225,631	1,267,244	41,613
	FIRE FIGHTER	12.00	12.00				754,233	764,763	10,530
	FIRE LIEUTENANT	4.00	4.00				283,699	299,464	15,765
	FIRE CAPTAIN	1.00	1.00				84,319	86,844	2,525
FIRE LADDER	6	17.00	17.00				1,122,251	1,151,071	28,820
	FIREFIGHTER	9.00	9.00				541,341	546,794	5,453
	PUMPER ENGINEER	3.00	3.00				205,611	211,771	6,160
	FIRE LIEUTENANT	2.00	2.00				146,630	151,021	4,391
	FIRE CAPTAIN	1.00	1.00				84,319	81,986	-2,333
	FIRE IN SPECTOR	1.00	1.00	1.00			73,248	76,037	2,789
FIRE ENGINE 1	0	16.00	16.00	1.00			1,051,149	1,067,609	16,460

PERSONNEL SUMMARY CONTINUED...

		FTE	FTE				BUDGET	PRO PO SED	
DEPARTMENT	POSITION TITLE	2015	2016	VAC	NEW	UNF	FY 2015	FY 2016	VARIANCE
	FIREFIGHTER	13.00	13.00				785,542	813,884	28,342
	FIRE LIEUTENANT	4.00	4.00				283,699	299,601	15,902
	FIRE CAPTAIN	1.00	1.00				84,319	86,844	2,525
FIRE LADDER 10)	18.00	18.00				1,153,560	1,200,329	46,769
	FIRE FIGHTER	9.00	9.00				562,971	567,773	4,802
	PUMPER ENGINEER	4.00	4.00				274,148	282,361	8,213
	FIRE LIEUTENANT	3.00	3.00				219,945	226,532	6,587
	FIRE CAPTAIN	1.00	1.00				84,319	86,844	2,525
FIRE ENGINE 12	2	17.00	17.00				1,141,383	1,163,510	22,127
	FIRE FIGHTER	8.00	8.00				510,032	525,306	15,274
	PUMPER ENGINEER	4.00	4.00				274,148	282,361	8,213
	FIRE LIEUTENANT	3.00	3.00				219,945	226,532	6,587
	FIRE CAPTAIN	1.00	1.00				84,319	86,844	2,525
FIRE ENGINE 15	5	16.00	16.00				1,088,444	1,121,043	32,599
	FIRE FIGHTER	8.00	8.00				510,032	525,306	15,274
	PUMPER ENGINEER	4.00	4.00				274,148	282,361	8,213
	FIRE LIEUTENANT	3.00	3.00				219,945	226,532	6,587
	FIRE CAPTAIN	1.00	1.00				84,319	86,844	2,525
	FIRE EQUIPMENT MECHANIC	1.00	1.00				73,248	75,368	2,120
	ASSISTANT SUPERINTENDENT OF MA	1.00	1.00				84,242	86,681	2,439
FIRE ENGINE 16	5	18.00	18.00				1,245,934	1,283,092	37,158
	EXECUTIVE SECRETARY	1.00	1.00				59,023	61,873	2,850
	FIRE FIGHTER	1.00	1.00				63,695	65,539	1,844
	PUMPER ENGINEER	1.00	1.00				68,475	70,590	2,115
	FIRE LIEUTENANT	11.00	11.00				806,465	828,176	21,711
	FIRE CAPTAIN	4.00	4.00				337,045	342,342	5,297
	FIRE ASSISTANT CHIEF	10.00	10.00	1.00			969,442	970,645	1,203
	FIRE DEPUTY CHIEF	3.00	3.00				322,637	338,523	15,886
	FIRE DEPUTY MARSHALL	1.00	1.00				104,139	107,154	3,015
	FIRE CHIEF	1.00	1.00				131,114	131,114	
	SUPERINTENDENT OF MAINTENANCE	1.00	1.00				96,873	99,678	2,805
	FIRE SENIOR INSPECTOR	2.00	2.00				181,116	186,360	5,244
	FIRE IN SPECTOR	6.00	6.00				472,464	486,141	13,677
	FIREMARSHALL	1.00	1.00				111,400	114,626	3,226
	MAINTAINER I (GRADE I)	1.00	1.00				36,666	36,666	
	CUSTODIAN I	1.00	1.00				37,454	38,786	1,332
	DIRECTOR - EMERGENCY SERVICE	1.00	1.00				94,302	94,302	
	ASSISTANT SPECIAL PROJECT MANA	1.00	1.00				48,507	48,507	
FIRE ADMINISTRATIO	NUNASSIGNED	47.00	47.00	1.00			3,940,817	4,021,021	80,204

FIRE DEPARTMENT

PROGRAM HIGHLIGHTS

	ACTUAL	6 MONTH	ESTIMATED								
SERVICE INDICATORS	2005-2006	2006-2007	2007-2008	2008-2009	2009-2010	2010-2011	2011-2012	2012-2013	2013-2014	2014-2015	2014-2015
FIRE DEPARTMENT											
Number of Fire Stations	14	14	8	8	8	8	8	8	8	8	8
Number of First Responder Stations	14	14	8	8	8	8	8	8	8	8	8
Number of Ladder Trucks	4	4	4	4	4	4	4	4	4	4	4
Number of Standby/Reserve Trucks	0	1	1	1	1	1	1	2	2	2	2
Number of Pumper Trucks/Engines	9	9	9	9	9	9	9	9	9	9	9
Number of Standby Pumper Trucks/Engines	0	3	4	3	3	3	3	5	3	3	3
Minimum staffing per truck	4	4	4	4	4	4	4	4	4	4	4
Number of Quints/combination equipment	1	1	1	1	1	1	1	1	1	1	1
Number of budgeted employees	368	368	366	366	366	366	293	281	288	291	291
REVENUE											
Firewatch	\$86,554	\$98,492	\$113,722	\$38,086	\$70,850	\$68,880	\$74,023	\$76,531	\$58,132	\$48,500	\$97,000
Insurance Reimbursement	\$68,400	\$33,025	\$16,525	\$22,683	\$47,465	\$44,314	\$58,171	\$33,356	\$38,462	\$10,010	\$20,020
Permits & Inspection fees	\$78,635	\$71,704	\$70,711	\$65,973	\$85,553	\$74,515	\$70,049	\$82,924	\$60,864	\$42,398	\$84,796
Total Revenue Generated	\$233,589	\$203,221	\$200,958	\$126,742	\$203,868	\$187,709	\$202,243	\$192,811	\$157,458	\$100,908	\$201,816
FIRE INCIDENTS											
Residential Fire Incidents	160	173	237	246	245	248	274	201	183	90	180
Commercial/Industrial Fire Incidents	20	16	281	285	278	302	312	234	203	112	224
Fire Incidents involving Non-Structures	480	49	205	337	416	396	381	313	357	179	358
TOTAL FIRE INCIDENTS	660	238	651	868	694	698	693	748	743	381	762
Non-fire Incidents requiring response	9,779	1,684	9,200	9,520	11,261	14,438	15,425	15,770	15,214	7,788	15,576
False Alarms	1,790	1,800	1,475	1,947	2,062	2,350	1,939	1,894	2,056	1,221	2,442
Arson Incidents in structure	21	21	18	11	10	6	27	5	5	4	8
Total Arson Incidents in non-structure	41	N/A	3	25	19	8	15	11	6	11	22
TOTAL ARSON INCIDENTS	62	53	44	36	29	14	42	16	11	15	30
Arson Arrests	1	4	0	4	0	0	1	2	0	1	1
STAFF INJURY DETAIL											
Personnel Deaths	0	0	0	0	0	2	0	0	0	0	0
Injuries with time lost	134	73	58	13	7	14	11	4	6	9	18
Injuries with no time lost	58	57	63	20	17	26	13	4	6	6	12
TOTAL INJURIES	192	130	121	33	24	40	24	8	12	15	30
RESPONSE TIME/EMS											
Calls responded to within 4 minutes	98%	N/A	62%	59%	41%	64%	86%	89%	59%	51%	55%
Basic Life Support Responder Incidents	3,366	3,398	1,696	2,585	3,943	4,838	8,832	9,275	9,236	4,325	8,650
FIRE INSPECTIONS & PREVENTION											
Residential Structures Inspected	2,552	1,528	1,362	1,246	433	250	461	463	467	234	468
Commercial Structures Inspected	785	417	883	1,605	476	532	1,434	545	438	294	588
Industrial Structures Inspected	66	0	46	72	97	154	17	18	9	14	28
Total Structures Inspected	9,058	1,945	2,291	2,923	1,006	936	1,912	1,026	914	542	1,084
Inspections carried out by fire supression staff	4,069	N/A	N/A	4,149	1,877	1,066	1,260	3,360	3,360	1,680	3,360
Smoke detectors installed	5,800	4,847	4,662	4,794	5,885	5,198	3,438	2,703	4,485	2,149	4,298

FY 2015-2016 GOALS

- 1) Seek Capital funding to replace a Fire Ladder truck, two Fire Engines, three Training vehicles and two Fire Marshal vehicles.
- 2) Seek Capital funding to replace the current Zetron Station Alerting System which is old and failing. Replacement parts for repairs to the system are becoming harder to obtain.
- 3) Conduct Promotional Examinations for the positions of Deputy Chief Executive Officer, Fire Captain and entry level Firefighter.
- 4) Hire 12 new recruit Firefighters for the fall 2015 class at the Connecticut State Fire Academy to replace an anticipated 12 retirements that are expected by then.
- 5) Continue to promote and market our smoke alarm campaign, "Safe Asleep", which is currently in the tenth year since its inception, by getting the message out to the residents of the City of Bridgeport as to the importance of working smoke alarms in the home.
- 6) Continue to seek funding opportunities in the form of grants to sustain the tremendously successful smoke alarm program.
- 7) Enhance the City's Emergency Response Teams with a goal of 200 additional trained volunteers.
- 8) To implement a strategy or contest for each Neighborhood or Council District to have a CERT team.
- Continue to enhance the City's Bridgeport Virtual Shield Strategy to include additional community stakeholders to assist in crime reduction, disaster situational awareness and overall continuity of operations.
- 10) Continue to increase the community partnerships for the vulnerable population.
- 11) Seek to increase the number of residents and businesses in the City's Reverse 911 System.
- 12) Continue to update the City's All Hazards Emergency Operations Plan and Continuity of Operations Plans (COOP).
- 13) Implement an emergency training program for city employees and buildings.
- 14) Continue to implement and link the Emergency Operations Center VEOCi (The Virtual Emergency Operations Center) program with other City programs so that we can obtain seamless information sharing and data collection.

FIRE DEPARTMENT

- 15) To implement the Student Tools for Emergency Planning (STEP) into all 5th Grade Curriculum District wide.
- 16) Continue to work with FEMA (The Federal Emergency Management Agency) and the State to recover from the impacts of Tropical Storm Irene and Super Storm Sandy.
- 17) Become a 'Heart Ready' City by providing over 50% of employees and community members with CPR/AED training. This also includes provide every city owed building with an AED machine.

FY 2014-2015 GOAL STATUS

- Submit a Capital Budget Request for a new Fire Pumper/Foam Apparatus to replace Engine #6 which is a 1997 Pierce Quantum that currently has high engine hours and mileage.
 <u>6 MONTH STATUS</u>: A Capital Request was submitted for FY2015 but as of this printing, funding
- has not been appropriated.
 Submit a Capital Budget Request for three new Training Division vehicles to replace three 2002 Mini-Vans which are twelve years old with high mileage.
 MONTH STATUS: A Capital Request was submitted for FY2015 but as of this printing, funding
 - <u>6 MONTH STATUS</u>: A Capital Request was submitted for FY2015 but as of this printing, funding has not been appropriated.
- Increase the strength of the Fire Marshal Division by adding two additional Fire Inspectors to help the current staff with building inspections.
 <u>6 MONTH STATUS</u>: This request has been approved for FY2015. A promotional exam was given by Civil Service in the fall of 2014 and we are waiting for the next Fire Inspector course to begin
- the spring of 2015.
 Submit a Capital Budget Request for two new Fire Marshal Division vehicles for two additional Fire Inspectors that have been requested for the Division.
 <u>6 MONTH STATUS</u>: Funding has been approved and at the time of this printing, specifications are being drawn up for these two new vehicles.
- 5) Submit a Capital Budget Request for 70 new Self Contained Breathing Apparatus Air Cylinders to replace current air cylinders that have reached the end of their service life and need to be taken out of service.

<u>6 MONTH STATUS</u>: The Fire Department applied for and has been awarded, in the fall of 2014, an Assistance to Firefighters Grant for 56 new Self Contained Breathing Apparatus Air Cylinders.

6) Replace the current hard-wired Zetron Station Alerting system that is failing with a new wireless system.

<u>6 MONTH STATUS</u>: A Capital Request was submitted for FY 2015 but at the time of this printing, funding has not yet been appropriated. The Fire Department also, unsuccessfully, applied for Assistance to Firefighters Grant in 2014.

 Conduct Promotional Examinations for the ranks of Deputy Fire Chief and Assistant Fire Chief for which there are current vacancies.
 MONTH STATUS: Examination has been conducted for the positions of Deputy Fire Chief and

<u>6 MONTH STATUS</u>: Examination has been conducted for the positions of Deputy Fire Chief and Assistant Fire Chief and vacancies have been filled.

- Hire 12 new recruits for the fall class at the Connecticut State Fire Academy to replace an anticipated 12 retirements that are expected this spring.
 <u>6 MONTH STATUS</u>: A class of 9 new recruits was hired in August of 2014 to fill, at that time, 9 vacancies for the position of Firefighter. Seven new recruits graduated from the Connecticut State Fire Academy in December of 2014 and are currently assigned to Fire Companies throughout the
- City.
- 9) Continue to promote and market our smoke alarm campaign "Safe Asleep," which is currently in the ninth year since its inception, by getting the message out to the residents of the City of Bridgeport as to the importance of working smoke alarms.

<u>6 MONTH STATUS</u>: The "Safe Asleep" program has been continuously marketed with great success and as of this printing; over 45,000 smoke alarms have been installed in homes and apartments with the City.

10) Continue to seek funding opportunities in the form of grants to sustain the tremendously successful smoke alarm initiative.

<u>6 MONTH STATUS</u>: For FY 2015, the "Safe Asleep" program's funding has been sustained through the Fire Department annual expense budget. In the winter of 2015, the Fire Department applied for an Assistance to Firefighters Grant to augment and sustain the program for FY 2016.

CITY OF BRIDGEPORT, CONNECTICUT

- 11) Enhance the City's Emergency Response Teams with a goal of 200 additional trained volunteers. <u>6 MONTH STATUS</u>: We currently have over 150 trained volunteers and 2 additional upcoming classes in February and March that will give us over 200 trained medical and non-medical volunteers.
- 12) Enhance the City's Bridgeport Virtual Shield Strategy to include additional community stakeholders to assist in crime reduction, disaster situational awareness and overall continuity of operations.

<u>6 MONTH STATUS</u>: City received 3 Port Security Grants to assist us in implementing more cameras and to link all traffic cameras in the city. Project due date by July 1, 2015.

- 13) Implement Emergency Guidebooks or Employee Crisis Response Cards at all city buildings. 6 MONTH STATUS: *Guidebooks are in production and should be in place by March/April.*
- 14) Increase the community partnerships for the vulnerable population. <u>6 MONTH STATUS</u>: We have increased our partnerships with bothhospitals, RNP (Recovery Network of Programs), FSW (Family Services Woodfield), YMCA, and other agencies serving our
- vulnerable populations.
 15) Increase the number of residents and businesses in the City's Reverse 911 System.
 <u>6 MONTH STATUS</u>: We continue to work with the community to get registered with us and have begun to link up to Smart911 as well.
- 16) Update the City's All Hazards Emergency Operations Plan (EOP) and Continuity of Operations Plans (COOP).

<u>6 MONTH STATUS</u>: City's EOP has been updated and will continue to be updated annually.

- 17) Work with community and private stakeholders on hazard mitigation projects to minimize threats. <u>6 MONTH STATUS</u>: We have participated in 5 Resiliency projects to assist with strategies for our community to become more resilient to storms.
- 18) Continue to work with FEMA (The Federal Emergency Management Agency) and the State to recover from the impacts of Tropical Storm Irene and Super Storm Sandy.
 <u>6 MONTH STATUS</u>: One project remains from Irene (AI Bennet Pier) project deadline for completion is September 2015. Sandy funding has been coming in as FEMA releases it.
- 19) Enhance emergency preparedness education as it relates to public health events and public health concerns during disasters.
 <u>6 MONTH STATUS</u>: We provided over 20 educational trainings, workshops and seminars to
- increase the knowledge of community members and businesses about emergency preparedness.20) Continue to educate the community on emergency preparedness through education seminars and training.

<u>6 MONTH STATUS</u>: We provided over 200 educational trainings, workshops and seminars to increase the knowledge of community members and businesses about emergency preparedness.

21) To implement the Student Tools for Emergency Planning (STEP) into all 5th Grade Curriculum District wide.
 6 MONTH STATUS: We currently have begun the process of implementing this curriculum into

<u>6 MONTH STATUS</u>: We currently have begun the process of implementing this curriculum into the Lighthouse Program and will be complete by April 2015.

22) Enhance the capacity of our Long Term Recovery Committee (LTRC) to involve additional agencies and places of worship. This will provided us with a developed and organized LTRC that will provide assistance to our communities after the next disaster.
<u>6 MONTH STATUS</u>: The Long Term Recovery Committee (LTRC) has assisted over 100 families whom face structural, physical, emotional, or psychological damages from Super Storm Sandy in 2010. In settle based on the United Marce 100 families for a structural based on the United Marce 100 families.

2012. In collaboration with the United Way of Coastal Fairfield County, we have distributed over \$400,000.00 (USD) to families in need throughout the Greater Bridgeport area.

- 23) Increase emergency preparedness inventory capabilities and capacity in centralized locations. <u>6 MONTH STATUS</u>: We have purchased and have been donated 2 trailers to assist with this effort. We are 85% complete with the organization and centralization of emergency preparedness inventory.
- 24) Conduct at least 2 functional or full scale drills or exercises to assess emergency plan's ability to be operational in emergency conditions.

6 MONTH STATUS: We completed 3 function drills, and an additional 2 table top drills.

FIRE DEPARTMENT

FY 2014-2015 ADDITIONAL ACCOMPLISHMENTS

- The Fire Department purchased and received, in December of 2014, two new Battalion Chief Vehicles. These two new vehicles are 2015 Chevrolet Suburban's that will replace two 2007 Ford Expeditions that have been in service for seven years and have high mileage.
- 2) The Fire Department implemented a new software module in the summer of 2014 in our Firehouse Software program to more accurately keep records of our Self Contained Breathing Apparatus and spare air cylinders.
- 3) The Fire Department implemented a new software module in the fall of 2014 in our Firehouse Software program to more accurately keep records of building inspections conducted by members of the Fire Marshal's Division.
- 4) The OEMHS (Office of Emergency Management and Homeland Security) has successfully trained 6 CERT members to understand basic American Sign Language to assist in our shelters.
- 5) The OEMHS has successfully implemented the EOC Virtual program called VEOCi so all Emergency Operations Center Teams can share information.

FIRE DEPARTMENT

APPROPRIATION SUPPLEMENT

Org#/				EV 2042	EV 2014	EV 2045	2040	2046	
Approp Group	Org Description	Object#	Object Description	FY 2013 Actuals	FY 2014 Actuals	FY 2015 Budget	2016 Requested	2016 PROPOSED	Variance
		,				J			
01260	FIRE DEPARTMENT ADMINISTRATION	51106	REGULAR STRAIGHT OVERTIME	0	0	4,000	4,000	4,000	0
		51108	REGULAR 1.5 OVERTIME PAY	26,476	-3,229	2,600,000	2,600,000	2,600,000	0
		51110	TEMP ACTING 1.5X OVERTIME	0	0	3,800	3,800	3,800	0
		51116	HOLIDAY 2X OVERTIME PAY	0	0	1,500	1,500	1,500	0
		51118	STAND-BY PAY	315	0	104,700	104,700	0	-104,700
		51122	SHIFT 2 - 1.5X OVERTIME	0	0	70,000	70,000	70,000	0
		51126	FIREWATCH OVERTIME	1,678	0	80,000	80,000	35,000	-45,000
		51134	TEMP SHIFT 2 DIFFERENTIAL EMT CERTIFICATE PAY	18,816	0	387,846	387,846	273,880	-113,966
		51141 51318	PERSONAL DAY PAYOUT RETIREMENT	5,850 0	0 0	0 1,130,250	0 1,130,250	0 902,321	0 -227,929
		51322	HOLIDAY PAYOUT RETIREMENT	0	0	35,000	35,000	35,000	-227,929
		51324	LONGEVITY RETIREMENT	0	0	35,000	35,000	35,000	0
02	OTHER PERSONNEL SERV			53,135	-3,229	4,452,096	4,452,096	3,960,501	-491,595
		52252	H& H MEDICAL - FIRE	986,940	708,200	549,600	549,600	0	-549,600
		52256	H & H INDEMNITY FIRE	516,564	640,400	621,300	621,300	668,400	47,100
		52268	WORKERS COMPINDM - FIRE	396,400	471,800	370,300	370,300	515,700	145,400
		52284	WORKERS' COMP MED - FIRE	950,800	477,800	487,500	487,500	0	-487,500
		52360 52399	MEDICARE UNIFORM ALLOWANCE	1,434 24,300	194 5,000	0 0	0	0	0
		52504	MERF PENSION EMPLOYER CONT	8,929	5,000	0	0	0	0
		52514	NORMAL COST- PENSION PLAN	3,188,320	3,480,000	3,626,334	3,626,334	3,626,334	0
		52917	HEALTH INSURANCE CITY SHARE	21	0,100,000	0,020,000	0,020,001	0,020,001	0
		52918	MERS PENSION AMORTIZATION	1,157,734	1,157,734	1,157,734	1,157,734	2,574,158	1,416,424
03	FRINGE BENEFITS			7,231,442	6,941,128	6,812,768	6,812,768	7,384,592	571,824
		53435	PROPERTY INSURANCE	2,188	2,134	4,006	4,499	4,499	493
		53605	MEMBERSHIP/REGISTRATION FEES	3,589	4,214	8,129	5,455	5,455	-2,674
		53610 53715	TRAINING SERVICES PAGING SERVICES	141,984 3,507	88,812 2,177	85,848 936	133,741 3,070	85,848 936	0
		53720	TELEPHONE SERVICES	75,893	54,595	58,383	65,638	58,383	0
		53905	EMP TUITION AND/OR TRAVEL REM	16,061	5,214	14,029	23,029	14,029	0
		54010	AUTOMOTIVE PARTS	75,834	67,181	84,494	85,353	84,494	0
		54025	ROADWAY PARTS	0	0	5	68	68	63
		54530	AUTOMOTIVE SUPPLIES	3,889	4,056	4,250	4,250	4,250	0
		54535	TIRES & TUBES	25,774	38,212	45,000	50,000	45,000	0
		54545	CLEANING SUPPLIES	7,776	9,197	8,212	9,000	8,088	-124
		54555	COMPUTER SUPPLIES	8,969	5,844	8,000	9,000	8,000	0
		54560 54570	COMMUNICATION SUPPLIES ELECTRONIC SUPPLIES	21,978 0	7,843 439	21,745 0	21,745 0	21,745 0	0
		54580	SCHOOL SUPPLIES	0		5	5	5	0
		54595	MEETING/WORKSHOP/CATERING FOOD	2,252	5,106	7,150	3,500	3,500	-3,650
		54610	DIESEL	121,864	122,001	111,000	111,000	111,000	0
		54615	GASOLINE	44,732	45,160	63,283	63,283	53,283	-10,000
		54630	OTHER FUELS	38	48	0	0	0	0
		54635	GASES AND EQUIPMENT	5,518	9,502	8,173	8,500	8,500	327
		54640	HARDWARE/TOOLS LAUNDRY SUPPLIES	8,998	12,038	10,683 0	10,000 0	10,000 0	-683 0
		54665 54670	MEDICAL SUPPLIES	0 13,022	346 13,974	13,044	13,000	13,000	-44
		54675	OFFICE SUPPLIES	15,582	15,720	15,000	15,000	15,000	-+-
		54680	OTHER SUPPLIES	107	1,449	1,692	1,513	1,513	-179
		54695	PHOTOGRAPHIC SUPPLIES	60	0	75	75	75	0
		54700	PUBLICATIONS	2,081	2,837	4,053	3,068	3,068	-985
		54705	SUBSCRIPTIONS	451	663	646	663	663	17
		54720	PAPER AND PLASTIC SUPPLIES	0	0	20	3	3	-17
		54740 54745	TEXTILE SUPPLIES	0 15.615	786 28 091	56 15 000	787 20.000	787 20.000	731 5,000
		54745 54750	UNIFORMS TRANSPORTATION SUPPLIES	15,615 140	28,091 184	15,000 101	20,000 203	20,000 203	5,000 102
		54755	TRAFFIC CONTROL PRODUCTS	0	0	80	80	80	0
		55035	AUTOMOTIVE SHOP EQUIPMENT	1,316	1,416	2,479	1,620	1,620	-859
		55045	VEHICLES	0	0	28,293	0	0	-28,293
		55050	CLEANING EQUIPMENT	0	7,689	2,126	1,656	1,656	-470
		55055	COMPUTER EQUIPMENT	18,279	0	2,662	7,798	2,662	0
		55075	SCHOOL EQUIPMENT	0	0	18	45	45	27
		55080 55095	ELECTRICAL EQUIPMENT	3,105 827	3,498 772	918 4 738	2,460	2,460	1,542 -304
		55095 55110	FOOD SERVICE EQUIPMENT HVAC EQUIPMENT	027	772 383	4,738 325	4,434 325	4,434 325	-304
		55120	LANDSCAPING EQUIPMENT	0	0	500	500	500	0
		55135	MEDICAL EQUIPMENT	Ő	990	2,836	2,836	2,836	0
		55150	OFFICE EQUIPMENT	990	0	0	0	0	0
		55155	OFFICE EQUIPMENT RENTAL/LEAS	5,716	5,381	8,257	8,257	8,257	0
		55160	PHOTOGRAPHIC EQUIPMENT	400	609	0	61	61	61
		55175	PUBLIC SAFETY EQUIPMENT	312,372	356,152	324,607	350,000	324,607	0
		55205	TRANSPORTATION EQUIPMENT	333	0	0	0	0	0
		55210 55215	TESTING EQUIPMENT	342	0 133	0 250	360	360	360
		55215 55510	WELDING EQUIPMENT OTHER FURNITURE	31 3,560	133 2,760	250 3,898	250 4,000	250 4,000	0 102
		55530	OFFICE FURNITURE	3,560 2,409	2,760 9,778	3,898 4,696	4,000	4,000	-696
04	OPERATIONAL EXPENSES	20000		967,582	937,387	979,701	1,054,130	939,548	-40,153
				. ,	. ,	.,	, ,,	,	.,

CITY OF BRIDGEPORT, CONNECTICUT 140

FY 2015-2016 GENERAL FUND BUDGET APPROPRIATION SUPPLEMENT

0									
Org#/ Approp				FY 2013	FY 2014	FY 2015	2016	2016	
	OrgDescription	Object#	Object Description	Actuals	Actuals	Budget	Requested	PRO PO SED	Variance
		56035	TOWING SERVICES	477	1,168	1,763	1,763	1,763	0
		56055	COMPUTER SERVICES	37,040	34,602	41,859	40,000	36,225	-5,634
		56060	CONSTRUCTION SERVICES	50,150	90,175	75,000	85,000	75,000	0
		56065	COMMUNICATION EQ MAINT SVCS	37,172	39,157	45,521	45,521	45,521	0
		56115	HUMAN SERVICES	144,607	144,369	153,000	157,000	153,000	0
		56130 56140	LEGAL SERVICES	10,318 2,809	11,087 2,611	2,011 3,600	11,000 3,000	11,000 3,000	8,989 -600
		56155	MEDICAL SERVICES	23,359	20,000	23,355	24,000	20,000	-3,355
		56170	OTHER MAINTENANCE & REPAIR S	49,396	47,495	39,914	40,514	40,514	600
		56175	OFFICE EQUIPMENT MAINT SRVCS	1,136	8,881	8,455	8,455	8,455	0
		56180	OTHER SERVICES	2,446	2,243	830	830	830	0
		56190	FILM PROCESSING SERVICES	0	0 131.385	35	35	35	0
		56205 56245	PUBLIC SAFETY SERVICES TESTING SERVICES	127,750 6,832	8,047	135,673 7,200	140,185 8,000	135,673 8,000	800
		59005	VEHICLE MAINTENANCE SERVICES	55,202	58,269	85,000	100,000	85,000	0000
05	SPECIAL SERVICES			548,694	599,489	623,216	665,303	624,016	800
		53200	PRINCIPAL & INTEREST DEBT SERV	331,994	581,970	581,970	581,970	611,572	29,602
		53201	PRIN / INTEREST PENSION A	14,831,601	14,832,173	14,831,377	14,831,377	15,585,786	754,409
06 01260	OTHER FINANCING USES FIRE DEPARTMENT ADMINISTRATION			15,163,595 23,964,448	15,414,143 23,888,917	15,413,347 28,281,128	15,413,347 28,397,644	16,197,358 29,106,015	784,011 824,887
01260	FIRE ENGINE 1			23,904,440	23,000,917	20,201,120	20,397,044	29,100,015	024,007
		51000	FULL TIME EARNED PAY	963,329	1,104,815	1,194,322	1,209,916	1,209,916	15,594
01	PERSONNEL SERVICES			963,329	1,104,815	1,194,322	1,209,916	1,209,916	15,594
		51102	ACTING PAY REGULAR STRAIGHT OVERTIME	0	2,464	0	0	0	0
		51106 51108	REGULAR 1.5 OVERTIME PAY	820 240,487	0 265,891	0	0	0	0
		51126	FIREWATCH OVERTIME	3,002	1,399	0	0	0	0
		51134	TEMP SHIFT 2 DIFFERENTIAL	31,662	36,568	0	0	0	0
		51140	LONGEVITY PAY	15,675	18,450	20,025	20,325	20,325	300
		51141		4,875	5,850	0	0	0	0
02	OTHER PERSONNEL SERV	51318	PERSONAL DAY PAYOUT RETIREMENT	63,276 359,797	60,718 391,341	0 20,025	0 20,325	0 20.325	0 300
02		52360	MEDICARE	18,376	20,416	16,330	16,474	16,474	144
		52385	SOCIAL SECURITY	0	0	53	53	53	0
		52399	UNIFORM ALLOWANCE	12,825	0	15,300	15,375	15,375	75
		52504	MERF PENSION EMPLOYER CONT	195,398	229,763	194,418	184,287	184,287	-10,131
03	FRINGEBENEFITS	52917	HEALTH INSURANCE CITY SHARE	238,493 465,092	296,636 546,815	334,182 560,283	335,863 552,052	335,863 552,052	1,681 -8,231
01261	FIRE ENGINE 1			1,788,218	2,042,970	1,774,630	1,782,293	1,782,293	7,663
01263	FIRE LADDER 5			-,,	_,,	.,,	.,,	.,,	.,
		51000	FULL TIME EARNED PAY	1,305,713	1,004,198	1,089,806	1,105,786	1,105,786	15,980
01	PERSONNEL SERVICES	51100		1,305,713	1,004,198	1,089,806	1,105,786	1,105,786	15,980
		51102 51106	ACTING PAY REGULAR STRAIGHT OVERTIME	0 296	18,650 424	0	0	0	0
		51108	REGULAR 1.5 OVERTIME PAY	292,891	234,020	0	0	0	0
		51126	FIREWATCH OVERTIME	2,913	2,819	0	0	0	0
		51134	TEMP SHIFT 2 DIFFERENTIAL	41,979	37,594	0	0	0	0
		51140	LONGEVITY PAY	22,200	14,850	16,425	15,600	15,600	-825
		51141 51318	EMT CERTIFICATE PAY PERSONAL DAY PAYOUT RETIREMENT	6,500 73,957	5,850 46,379	0	0	0	0
02	OTHER PERSONNEL SERV	51510		440,736	360,587	16,425	15,600	15,600	-825
		52360	MEDICARE	24,203	18,703	15,026	15,143	15,143	117
		52385	SO CIAL SECURITY	0	0	53	53	53	0
		52399 52504	UNIFORM ALLOWANCE MERF PENSION EMPLOYER CONT	17,850	0 211,042	14,450	14,600	14,600	150 -9,128
		52504 52917	HEALTH INSURANCE CITY SHARE	259,395 334,386	211,042 267,936	177,109 280,157	167,981 284,532	167,981 284,532	-9,128 4,375
03	FRINGE BENEFITS	02011		635,834	497,682	486,795	482,309	482,309	-4,486
	FIRE LADDER 5			2,382,282	1,862,467	1,593,026	1,603,695	1,603,695	10,669
01264	FIRE RESCUE 5	F105-			4 000		4 50 4	4 50 4	
04		51000	FULL TIME EARNED PAY	1,131,286	1,329,043	1,464,936	1,504,158	1,504,158	39,222
01	PERSONNEL SERVICES	51102	ACTING PAY	1,131,286 0	1,329,043 9,322	1,464,936 0	1,504,158 0	1,504,158 0	39,222 0
		51106	REGULAR STRAIGHT OVERTIME	0	717	0	0	0	0
		51108	REGULAR 1.5 OVERTIME PAY	281,540	262,984	0	0	0	0
		51126	FIREWATCH OVERTIME	780	0	0	0	0	0
		51134 51140	TEMP SHIFT 2 DIFFERENTIAL	35,388	43,018	20 700	28.425	0 28.425	0 1 275
		51140 51141	LONGEVITY PAY EMT CERTIFICATE PAY	28,350 5,525	27,525 6,500	29,700 0	28,425 0	28,425 0	-1,275 0
		51318	PERSONAL DAY PAYOUT RETIREMENT	62,521	74,686	0	0	0	0
02	OTHER PERSONNEL SERV			414,104	424,753	29,700	28,425	28,425	-1,275
		52360	MEDICARE	19,955	23,526	19,929	20,309	20,309	380
		52385	SOCIAL SECURITY	0 15 375	0	2,686	2,686	2,686	0
		52399 52504	UNIFORM ALLOWANCE MERF PENSION EMPLOYER CONT	15,375 229,976	0 268,826	18,700 239,291	18,775 229,578	18,775 229,578	75 -9,713
		52917	HEALTH INSURANCE CITY SHARE	322,749	391,780	456,624	464,706	464,706	8,082
03	FRINGE BENEFITS			588,055	684,132	737,230	736,054	736,054	-1,176
01264	FIRE RESCUE 5			2,133,445	2,437,928	2,231,866	2,268,637	2,268,637	36,771

FY 2015-2016 GENERAL FUND BUDGET

Org#/									
Approp				FY 2013	FY 2014	FY 2015	2016	2016	
Group	Org Description	Object#	Object Description	Actuals	Actuals	Budget	Requested	PROPOSED	Variance
						•			
01265	FIRE ENGINE 3	51000	FULL TIME EARNED PAY	956,427	1,021,968	1,178,262	1,220,380	1,220,380	42,118
01	PERSONNEL SERVICES	51000	FOLL TIME BARNED FAT	956,427 956,427					42,118 42,118
01	PERSONNEL SERVICES	51102	ACTING PAY	,	1,021,968	1,178,262 0	1,220,380 0	1,220,380	42,118
				0	3,471			0	
		51106	REGULAR STRAIGHT OVERTIME	344	0	0	0	0	0
		51108	REGULAR 1.5 OVERTIME PAY	234,956	227,188	0	0	0	0
		51126	FIREWATCH OVERTIME	1,180	4,804	0	0	0	0
		51134	TEMP SHIFT 2 DIFFERENTIAL	30,280	33,536	0	0	0	0
		51140	LONGEVITY PAY	18,925	19,575	21,000	21,825	21,825	825
		51141	EMT CERTIFICATE PAY	4,550	5,200	0	0	0	0
		51318	PERSONAL DAY PAYOUT RETIREMENT	55,609	50,377	0	0	0	0
		51322	HOLIDAY PAYOUT RETIREMENT	6,661	0	0	0	0	0
02	OTHER PERSONNEL SERV			352,505	344,152	21,000	21,825	21,825	825
		52360	MEDICARE	16,818	18,578	16,255	16,657	16,657	402
		52385	SOCIAL SECURITY	0	0	2,686	2,686	2,686	0
		52399	UNIFORM ALLOWANCE	12,825	0	15,300	15,375	15,375	75
		52504	MERF PENSION EMPLOYER CONT	179,221	208,404	192,003	186,080	186,080	-5,923
		52917	HEALTH INSURANCE CITY SHARE	246,489	254,111	301,738	332,797	332,797	31,059
03	FRINGE BENEFITS			455,353	481,093	527,982	553,595	553,595	25,613
01265	FIRE ENGINE 3			1,764,284	1,847,214	1,727,244	1,795,800	1,795,800	68,556
	FIRE ENGINE 4			1,104,204	1,047,214	1,121,244	1,100,000	1,100,000	00,000
01200		51000	FULL TIME EARNED PAY	1,004,398	1,003,629	1,178,262	1,218,034	1,218,034	39,772
01	DEDSONINEL SEDVICES	51000							
51	PERSONNEL SERVICES	51102	ACTING PAY	1,004,398 0	1,003,629 1,663	1,178,262 0	1,218,034 0	1,218,034 0	39,772 0
		51108	REGULAR 1.5 OVERTIME PAY STAND-BY PAY	254,301	244,102 0	0	0	0	0
		51118		4,860	-	0	0	0	0
		51126	FIREWATCH OVERTIME	1,673	1,646	0	0	0	0
		51134	TEMP SHIFT 2 DIFFERENTIAL	31,147	32,915	0	0	0	0
		51140	LONGEVITY PAY	23,025	22,425	21,975	20,475	20,475	-1,500
		51141	EMT CERTIFICATE PAY	5,200	4,875	0	0	0	0
		51318	PERSONAL DAY PAYOUT RETIREMENT	61,222	52,699	0	0	0	0
		51322	HOLIDAY PAYOUT RETIREMENT	0	3,659	0	0	0	0
02	OTHER PERSONNEL SERV			381,428	363,984	21,975	20,475	20,475	-1,500
		52360	MEDICARE	18,052	17,414	15,067	16,478	16,478	1,411
		52385	SO CIAL SECURITY	0	0	2,640	2,640	2,640	0
		52399	UNIFORM ALLOWANCE	13,825	0	15,300	15,300	15,300	0
		52504	MERF PENSION EMPLOYER CONT	193,317	196,988	180,742	185,526	185,526	4,784
		52917	HEALTH INSURANCE CITY SHARE	260,457	287,595	347,852	365,063	365,063	17,211
03	FRINGE BENEFITS			485,651	501,997	561,601	585,007	585,007	23,406
01266	FIRE ENGINE 4			1,871,477	1,869,609	1,761,838	1,823,516	1,823,516	61,678
01267	FIRE ENGINE 7			1,011,411	1,000,000	1,701,000	1,020,010	1,020,010	01,010
01201		51000	FULL TIME EARNED PAY	952,792	926,476	1,026,057	1,022,466	1,022,466	-3,591
01	PERSONNEL SERVICES	0.000		952,792	926,476	1,026,057	1,022,466	1,022,466	-3,591
		51102	ACTING PAY	0	10,413	1,020,037	1,022,400	1,022,400	-3,331
		51102	REGULAR STRAIGHT OVERTIME	0	833	0	0	0	0
		51108	REGULAR 1.5 OVERTIME PAY	210,042	219,249	0	0	0	0
		51126	FIREWATCH OVERTIME			0	0	0	0
				1,365	3,054	0	0	0	0
		51134	TEMP SHIFT 2 DIFFERENTIAL	28,529	35,484				
		51140	LONGEVITY PAY	21,375	17,250	17,100	15,825	15,825	-1,275
		51141	EMT CERTIFICATE PAY	4,875	5,525	0	0	0	0
		51318	PERSONAL DAY PAYOUT RETIREMENT	45,388	42,954	0	0	0	0
		51322	HOLIDAY PAYOUT RETIREMENT	4,657	0	0	0	0	0
02	OTHER PERSONNEL SERV			316,231	334,762	17,100	15,825	15,825	-1,275
		52360	MEDICARE	17,640	17,174	14,024	13,929	13,929	-95
		52399	UNIFORM ALLOWANCE	12,825	500	13,600	13,600	13,600	0
		52504	MERF PENSION EMPLOYER CONT	189,061	195,051	167,011	155,534	155,534	-11,477
		52917	HEALTH INSURANCE CITY SHARE	234,695	256,183	295,078	280,337	280,337	-14,741
03	FRINGE BENEFITS			454,221	468,908	489,713	463,400	463,400	-26,313
01267	FIRE ENGINE 7			1,723,244	1,730,145	1,532,870	1,501,691	1,501,691	-31,179
01268	FIRE LADDER 11								
		51000	FULL TIME EARNED PAY	1,183,749	1,049,582	1,164,375	1,259,885	1,259,885	95,510
01	PERSONNEL SERVICES			1,183,749	1,049,582	1,164,375	1,259,885	1,259,885	95,510
		51102	ACTING PAY	0	14,994	0	0	0	0
		51108	REGULAR 1.5 OVERTIME PAY	303,939	237,981	0	0	0	0
		51108							0
		51108	FIREWATCH OVERTIME	2,420	4,416	0	0	0	
		51126	FIREWATCH OVERTIME TEMP SHIFT 2 DIFFERENTIAL			0	0	0	0
		51126 51134	TEMP SHIFT 2 DIFFERENTIAL	39,524	35,135	0	0	0	
		51126 51134 51140	TEMP SHIFT 2 DIFFERENTIAL LONGEVITY PAY	39,524 27,750	35,135 23,100	0 24,600	0 25,350	0 25,350	750
		51126 51134 51140 51141	TEMP SHIFT 2 DIFFERENTIAL LONGEVITY PAY EMT CERTIFICATE PAY	39,524 27,750 6,175	35,135 23,100 4,875	0 24,600 0	0 25,350 0	0 25,350 0	750 0
		51126 51134 51140 51141 51318	TEMP SHIFT 2 DIFFERENTIAL LONGEVITY PAY EMT CERTIFICATE PAY PERSONAL DAY PAYOUT RETIREMENT	39,524 27,750 6,175 66,446	35,135 23,100 4,875 51,139	0 24,600 0 0	0 25,350 0 0	0 25,350 0 0	750 0 0
03		51126 51134 51140 51141	TEMP SHIFT 2 DIFFERENTIAL LONGEVITY PAY EMT CERTIFICATE PAY	39,524 27,750 6,175 66,446 0	35,135 23,100 4,875 51,139 0	0 24,600 0 0 0	0 25,350 0 0 0	0 25,350 0 0 0	750 0 0 0
02	OTHER PERSONNEL SERV	51126 51134 51140 51141 51318 51322	TEMP SHIFT 2 DIFFERENTIAL LONGEVITY PAY EMT CERTIFICATE PAY PERSONAL DAY PAYOUT RETIREMENT HOLIDAY PAYOUT RETIREMENT	39,524 27,750 6,175 66,446 0 446,254	35,135 23,100 4,875 51,139 0 371,640	0 24,600 0 0 2 4,600	0 25,350 0 0 2 5,350	0 25,350 0 0 2 5,350	750 0 0 7 50
02	OTHER PERSONNEL SERV	51126 51134 51140 51141 51318 51322 52360	TEMP SHIFT 2 DIFFERENTIAL LONGEVITY PAY EMT CERTIFICATE PAY PERSONAL DAY PAYOUT RETIREMENT HOLIDAY PAYOUT RETIREMENT MEDICARE	39,524 27,750 6,175 66,446 0 446,254 21,530	35,135 23,100 4,875 51,139 0 371,640 19,454	0 24,600 0 0 24,600 16,185	0 25,350 0 0 25,350 17,414	0 25,350 0 0 2 5,350 17,414	750 0 0 7 50 1,229
02	OTHER PERSONNEL SERV	51126 51134 51140 51141 51318 51322 52360 52385	TEMP SHIFT 2 DIFFERENTIAL LONGEVITY PAY EMT CERTIFICATE PAY PERSONAL DAY PAYOUT RETIREMENT HOLIDAY PAYOUT RETIREMENT MEDICARE SOCIAL SECURITY	39,524 27,750 6,175 66,446 0 446,254 21,530 0	35,135 23,100 4,875 51,139 0 371,640 19,454 0	0 24,600 0 0 24,600 16,185 106	0 25,350 0 0 2 5,350 17,414 106	0 25,350 0 0 2 5,350 17,414 106	750 0 0 7 50 1,229 0
02	OTHER PERSONNEL SERV	51126 51134 51140 51141 51318 51322 52360 52385 52399	TEMP SHIFT 2 DIFFERENTIAL LONGEVITY PAY EMT CERTIFICATE PAY PERSONAL DAY PAYOUT RETIREMENT HOLIDAY PAYOUT RETIREMENT MEDICARE SOCIAL SECURITY UNIFORM ALLOWANCE	39,524 27,750 6,175 66,446 0 446,254 21,530 0 18,000	35,135 23,100 4,875 51,139 0 371,640 19,454 0 0	0 24,600 0 0 24,600 16,185 106 15,300	0 25,350 0 0 2 5,350 17,414 106 16,150	0 25,350 0 0 2 5,350 17,414 106 16,150	750 0 0 7 50 1,229 0 850
02	OTHER PERSONNEL SERV	51126 51134 51140 51141 51318 51322 52360 52385 52399 52504	TEMP SHIFT 2 DIFFERENTIAL LONGEVITY PAY EMT CERTIFICATE PAY PERSONAL DAY PAYOUT RETIREMENT HOLIDAY PAYOUT RETIREMENT MEDICARE SOCIAL SECURITY UNIFORM ALLOWANCE MERF PENSION EMPLOYER CONT	39,524 27,750 6,175 66,446 0 446,254 21,530 0 18,000 242,472	35,135 23,100 4,875 51,139 0 371,640 19,454 0 0 219,379	0 24,600 0 0 2 4,600 16,185 106 15,300 190,355	0 25,350 0 0 2 5,350 17,414 106 16,150 192,528	0 25,350 0 0 2 5,350 17,414 106 16,150 192,528	750 0 0 7 50 1,229 0 850 2,173
		51126 51134 51140 51141 51318 51322 52360 52385 52399	TEMP SHIFT 2 DIFFERENTIAL LONGEVITY PAY EMT CERTIFICATE PAY PERSONAL DAY PAYOUT RETIREMENT HOLIDAY PAYOUT RETIREMENT MEDICARE SOCIAL SECURITY UNIFORM ALLOWANCE	39,524 27,750 66,175 66,446 0 446,254 21,530 0 18,000 242,472 344,641	35,135 23,100 4,875 51,139 0 371,640 19,454 0 0 219,379 277,832	0 24,600 0 24,600 16,185 106 15,300 190,355 294,077	0 25,350 0 0 25,350 17,414 106 16,150 192,528 313,685	0 25,350 0 0 2 5,350 17,414 106 16,150 192,528 313,685	750 0 0 7 50 1,229 0 850 2,173 19,608
03	OTHER PERSONNEL SERV FRINGE BENEFITS FIRE LADDER 11	51126 51134 51140 51141 51318 51322 52360 52385 52399 52504	TEMP SHIFT 2 DIFFERENTIAL LONGEVITY PAY EMT CERTIFICATE PAY PERSONAL DAY PAYOUT RETIREMENT HOLIDAY PAYOUT RETIREMENT MEDICARE SOCIAL SECURITY UNIFORM ALLOWANCE MERF PENSION EMPLOYER CONT	39,524 27,750 6,175 66,446 0 446,254 21,530 0 18,000 242,472	35,135 23,100 4,875 51,139 0 371,640 19,454 0 0 219,379	0 24,600 0 0 2 4,600 16,185 106 15,300 190,355	0 25,350 0 0 2 5,350 17,414 106 16,150 192,528	0 25,350 0 0 2 5,350 17,414 106 16,150 192,528	750 0 0 7 50 1,229 0 850 2,173

FY 2015-2016 GENERAL FUND BUDGET

Org# / Approp Group	Org Description	Object#	Object Description	FY 2013 Actuals	FY 2014 Actuals	FY 2015 Budget	2016 Requested	2016 PROPOSED	Variance
01269	FIRE ENGINE 6								
01	PERSONNEL SERVICES	51000	FULL TIME EARNED PAY	915,090 915,090	1,001,359 1,001,359	1,225,631 1,225,631	1,267,244 1,267,244	1,267,244 1,267,244	41,613 41,613
01		51102	ACTING PAY	913,090 0	1,654	1,223,031	1,207,244	1,207,244	41,013
		51106	REGULAR STRAIGHT OVERTIME	382	0	0	0	0	0
		51108	REGULAR 1.5 OVERTIME PAY	243,523	242,373	0	0	0	0
		51126 51134	FIREWATCH OVERTIME TEMP SHIFT 2 DIFFERENTIAL	1,220 31,504	625 35,798	0	0 0	0	0 0
		51140	LONGEVITY PAY	24,450	19,800	21,075	21,900	21,900	825
		51141	EMT CERTIFICATE PAY	4,550	6,175	0	0	0	0
		51318	PERSONAL DAY PAYOUT RETIREMENT	51,730	46,729	0	0	0	0
		51322	HOLIDAY PAYOUT RETIREMENT	11,196	0	0	0	0	0
02	OTHER PERSONNEL SERV	52360	MEDICARE	368,555 18,089	353,154 18,312	21,075 16,730	21,900 17,114	21,900 17,114	825 384
		52399	UNIFORM ALLOWANCE	12,750	0	16,150	16,150	16,150	0
		52504	MERF PENSION EMPLOYER CONT	189,305	209,351	199,600	193,112	193,112	-6,488
		52917	HEALTH INSURANCE CITY SHARE	215,967	276,067	349,652	378,012	378,012	28,360
03 01269	FRINGE BENEFITS FIRE ENGINE 6			436,111 1,719,757	503,730 1,858,243	582,132 1,828,838	604,388 1,893,532	604,388 1,893,532	22,256 64,694
01200	FIRE LADDER 6			1,713,737	1,030,243	1,020,030	1,033,332	1,033,332	04,034
		51000	FULL TIME EARNED PAY	1,069,973	1,022,132	1,122,251	1,151,070	1,151,070	28,819
01	PERSONNEL SERVICES	54400		1,069,973	1,022,132	1,122,251	1,151,070	1,151,070	28,819
		51102 51108	ACTING PAY REGULAR 1.5 OVERTIME PAY	0 290,335	15,792 268,770	0	0	0	0 0
		51126	FIREWATCH OVERTIME	6,357	4,956	0	0	0	0
		51134	TEMP SHIFT 2 DIFFERENTIAL	35,813	35,261	0	0	0	0
		51140	LONGEVITY PAY	20,775	23,250	22,575	20,775	20,775	-1,800
		51141 51318	EMT CERTIFICATE PAY PERSONAL DAY PAYOUT RETIREMENT	5,525 51,021	5,525 46,698	0	0 0	0	0 0
		51322	HOLIDAY PAYOUT RETIREMENT	0	685	0	0	0	0
02	OTHER PERSONNEL SERV			409,826	400,937	22,575	20,775	20,775	-1,800
		52360	MEDICARE	20,224	19,065	15,178	15,586	15,586	408
		52385 52399	SOCIAL SECURITY UNIFORM ALLOWANCE	0 14.450	0	106 14,450	106 14,525	106 14,525	0 75
		52504	MERF PENSION EMPLOYER CONT	221,584	218,114	183,286	175,540	175,540	-7,746
		52917	HEALTH INSURANCE CITY SHARE	334,995	310,750	365,359	344,209	344,209	-21,150
03	FRINGE BENEFITS			591,253	547,929	578,379	549,966	549,966	-28,413
01270 01271	FIRE LADDER 6 FIRE ENGINE 10			2,071,053	1,970,998	1,723,205	1,721,811	1,721,811	-1,394
01271		51000	FULL TIME EARNED PAY	939,592	888,848	1,051,149	1,067,609	1,067,609	16,460
01	PERSONNEL SERVICES			939,592	888,848	1,051,149	1,067,609	1,067,609	16,460
		51102		0 0	8,515	0	0	0	0
		51106 51108	REGULAR STRAIGHT OVERTIME REGULAR 1.5 OVERTIME PAY	257,795	370 229,149	0	0	0	0
		51126	FIREWATCH OVERTIME	0	2,387	0	0	0	0
		51134	TEMP SHIFT 2 DIFFERENTIAL	32,895	34,592	0	0	0	0
		51140 51141	LONGEVITY PAY EMT CERTIFICATE PAY	28,125 4,225	16,725 5,850	18,000 0	15,375 0	15,375 0	-2,625 0
		51318	PERSONAL DAY PAYOUT RETIREMENT	60,521	46,443	0	0	0	0
		51322	HOLIDAY PAYOUT RETIREMENT	10,711	0	0	0	0	0
02	OTHER PERSONNEL SERV			394,272	344,032	18,000	15,375	15,375	-2,625
		52360 52385	MEDICARE SOCIAL SECURITY	16,163 0	16,876 0	14,585 53	14,729 53	14,729 53	144 0
		52399	UNIFORM ALLOWANCE	12,825	0	13,600	13,600	13,600	0
		52504	MERF PENSION EMPLOYER CONT	195,820	189,695	171,172	162,229	162,229	-8,943
		52917	HEALTH INSURANCE CITY SHARE	238,811	224,442	274,563	270,221	270,221	-4,342
03 01271	FRINGE BENEFITS FIRE ENGINE 10			463,619 1,797,483	431,013 1,663,893	473,973 1,543,122	460,832 1,543,816	460,832 1,543,816	-13,141 694
	FIRE LADDER 10			1,101,400	1,000,000	1,040,122	1,040,010	1,040,010	004
		51000	FULL TIME EARNED PAY	1,221,764	1,027,158	1,153,560	1,200,329	1,200,329	46,769
01	PERSONNEL SERVICES	54400		1,221,764	1,027,158	1,153,560	1,200,329	1,200,329	46,769
		51102 51106	ACTING PAY REGULAR STRAIGHT OVERTIME	0 197	18,014 0	0 0	0	0 0	0
		51108	REGULAR 1.5 OVERTIME PAY	342,234	248,930	0	0	0	0
		51126	FIREWATCH OVERTIME	2,855	3,900	0	0	0	0
		51134	TEMP SHIFT 2 DIFFERENTIAL	43,197	40,946	0	22.050	22.050	0
		51140 51141	LONGEVITY PAY EMT CERTIFICATE PAY	30,250 6,500	20,925 5,850	22,200 0	22,950 0	22,950 0	750 0
		51318	PERSONAL DAY PAYOUT RETIREMENT	75,142	47,398	0	0	Ő	0
		51322	HOLIDAY PAYOUT RETIREMENT	9,604	0	0	0	0	0
02	OTHER PERSONNEL SERV	50060	MEDICARE	509,979	385,962 10,560	22,200	22,950	22,950	750 539
		52360 52399	MEDICARE UNIFORM ALLOWANCE	22,884 17,500	19,569 0	15,859 15,300	16,398 15,375	16,398 15,375	539 75
		52504	MERF PENSION EMPLOYER CONT	255,117	221,039	188,240	183,247	183,247	-4,993
		52917	HEALTH INSURANCE CITY SHARE	307,425	257,971	316,587	330,363	330,363	13,776
03 01272	FRINGE BENEFITS FIRE LADDER 10			602,926 2,334,669	498,579 1,911,699	535,986 1,711,746	545,383 1,768,662	545,383 1,768,662	9,397 56,916
01212				2,334,009	1,311,039	1,711,740	1,700,002	1,700,002	30,910

FY 2015-2016 GENERAL FUND BUDGET

Org#/ Approp Group	Org Description	Object#	Object Description	FY 2013 Actuals	FY 2014 Actuals	FY 2015 Budget	2016 Requested	2016 PRO PO SED	Variance
01273	FIRE ENGINE 12					Ū	•		
		51000	FULL TIME EARNED PAY	780,322	988,971	1,141,383	1,163,509	1,163,509	22,126
01	PERSONNEL SERVICES	51102	ACTING PAY	780,322 0	988,971 1,105	1,141,383 0	1,163,509 0	1,163,509 0	22,126 0
		51102	REGULAR 1.5 OVERTIME PAY	216,901	246,705	0	0	0	0
		51118	STAND-BY PAY	1,890	360	Ő	Ő	Ő	Ő
		51126	FIREWATCH OVERTIME	7,655	987	0	0	0	0
		51134	TEMP SHIFT 2 DIFFERENTIAL	24,621	32,325	0	0	0	0
		51140	LONGEVITY PAY	19,575	19,575	21,000	21,375	21,375	375
		51141	EMT CERTIFICATE PAY	3,900	5,525	0	0	0	0
		51318	PERSONAL DAY PAYOUT RETIREMENT HOLIDAY PAYOUT RETIREMENT	54,093	49,826	0	0	0	0
02	OTHER PERSONNEL SERV	51322	HOLIDAY PAYOUT RETREVIENT	4,324 332,960	4,111 360.518	0 21,000	21,375	0 21,375	0 375
02	OTHER PERSONNEL SERV	52360	MEDICARE	15,495	18,470	15,590	15,886	15,886	296
		52385	SOCIAL SECURITY	0	0	106	106	106	200
		52399	UNIFORM ALLOWANCE	10,275	0	14,450	14,450	14,450	0
		52504	MERF PENSION EMPLOYER CONT	163,597	207,490	186,098	177,495	177,495	-8,603
		52917	HEALTH INSURANCE CITY SHARE	195,131	263,125	331,400	324,555	324,555	-6,845
03	FRINGEBENEFITS			384,498	489,084	547,644	532,492	532,492	-15,152
01273	FIRE ENGINE 12			1,497,780	1,838,574	1,710,027	1,717,376	1,717,376	7,349
01274	FIRE ENGINE 15	51000	FULL TIME EARNED PAY	805,801	1 019 567	1 000 444	1 101 041	1 121 041	32,597
01	PERSONNEL SERVICES	51000	FOLL TIME BARNED FAT	805,801 805,801	1,018,567 1,018,567	1,088,444 1,088,444	1,121,041 1,121,041	1,121,041 1,121,041	32,597 32,597
01	PERSONNEL SERVICES	51102	ACTING PAY	005,801	878	1, 066,444 0	1,121,041	1,121,041	32,397 0
		51108	REGULAR 1.5 OVERTIME PAY	245,441	187,464	Ő	Ő	ů 0	Ő
		51126	FIREWATCH OVERTIME	2,772	2,648	0	0	0	0
		51134	TEMP SHIFT 2 DIFFERENTIAL	26,418	28,979	0	0	0	0
		51140	LONGEVITY PAY	21,600	24,000	25,425	26,400	26,400	975
		51141	EMT CERTIFICATE PAY	3,900	5,200	0	0	0	0
		51318	PERSONAL DAY PAYOUT RETIREMENT	44,941	42,274	0	0	0	0
02	OTHER PERSONNEL SERV	51322	HOLIDAY PAYOUT RETIREMENT	6,345	0 291.443	0	0	0	0 975
02	OTHER PERSONNEL SERV	52360	MEDICARE	351,418 14,881	15,411	25,425 12,887	26,400 13,176	26,400 13,176	289
		52385	SOCIAL SECURITY	0	0	106	10,176	10,170	200
		52399	UNIFORM ALLOWANCE	11,900	0	13,600	13,600	13,600	0
		52504	MERF PENSION EMPLOYER CONT	171,524	191,141	166,913	171,885	171,885	4,972
		52917	HEALTH INSURANCE CITY SHARE	196,261	311,422	367,547	373,223	373,223	5,676
03	FRINGEBENEFITS			394,567	517,973	561,053	571,990	571,990	10,937
01274	FIRE ENGINE 15			1,551,785	1,827,984	1,674,922	1,719,431	1,719,431	44,509
01275	FIRE ENGINE 16	54000		4 4 4 9 975	4 400 740	4 0 4 5 00 4	4 000 000	4 000 000	07 450
01	PERSONNEL SERVICES	51000	FULL TIME EARNED PAY	1,116,275 1,116,275	1,198,746	1,245,934	1,283,090	1,283,090	37,156
01				1.110.2/3	1,198,746	1,245,934	1,283,090	1,283,090	37,156
		51102	ACTING PAY		3 0 2 0	0	0	0	0
		51102 51106	ACTING PAY REGULAR STRAIGHT OVERTIME	0	3,020 0	0	0	0	0
		51102 51106 51108	REGULAR STRAIGHT OVERTIME			0 0 0	0 0 0	0 0 0	0 0 0
		51106		0	0	0	0	0	0
		51106 51108	REGULAR STRAIGHT OVERTIME REGULAR 1.5 OVERTIME PAY	0 0 291,936	0 281,973	0 0	0	0 0	0
		51106 51108 51118 51126 51134	REGULAR STRAIGHT OVERTIME REGULAR 1.5 OVERTIME PAY STAND-BY PAY FREWATCH OVERTIME TEMP SHIFT 2 DIFFERENTIAL	0 291,936 13,275 1,935 30,066	0 281,973 11,817 231 33,460	0 0 0 0 0	0 0 0 0 0	0 0 0 0 0	0 0 0 0
		51106 51108 51118 51126 51134 51140	REGULAR STRAIGHT OVERTIME REGULAR 1.5 OVERTIME PAY STAND-BY PAY FIREWATCH OVERTIME TEMP SHIFT 2 DIFFERENTIAL LONGEVITY PAY	0 291,936 13,275 1,935 30,066 23,100	0 281,973 11,817 231 33,460 27,600	0 0 0 0 29,400	0 0 0 0 30,300	0 0 0 0 30,300	0 0 0 0 900
		51106 51108 51118 51126 51134 51140 51141	REGULAR STRAIGHT OVERTIME REGULAR 1.5 OVERTIME PAY STAND-BY PAY FIREWATCH OVERTIME TEMP SHIFT 2 DIFFERENTIAL LONGEVITY PAY EMT CERTIFICATE PAY	0 291,936 13,275 1,935 30,066 23,100 5,200	0 281,973 11,817 231 33,460 27,600 5,525	0 0 0 29,400 0	0 0 0 30,300 0	0 0 0 30,300 0	0 0 0 0 900 0
02		51106 51108 51118 51126 51134 51140	REGULAR STRAIGHT OVERTIME REGULAR 1.5 OVERTIME PAY STAND-BY PAY FIREWATCH OVERTIME TEMP SHIFT 2 DIFFERENTIAL LONGEVITY PAY	0 291,936 13,275 1,935 30,066 23,100 5,200 64,581	0 281,973 11,817 231 33,460 27,600 5,525 61,368	0 0 0 29,400 0 0	0 0 0 30,300 0 0	0 0 0 30,300 0 0	0 0 0 900 0 0
02	OTHER PERSONNEL SERV	51106 51108 51118 51126 51134 51140 51141 51318	REGULAR STRAIGHT OVERTIME REGULAR 1.5 OVERTIME PAY STAND-BY PAY HREWATCH OVERTIME TEMP SHIFT 2 DIFFERENTIAL LONGEVITY PAY EMT CERTIFICATE PAY PERSONAL DAY PAYOUT RETIREMENT	0 291,936 13,275 30,066 23,100 5,200 64,581 430,093	0 281,973 11,817 231 33,460 27,600 5,525 61,368 424,995	0 0 0 29,400 0 2 9,400 2 9,400	0 0 0 30,300 0 0 30,300	0 0 0 30,300 0 3 0,300 3 0,300	0 0 0 900 0 900 900
02		51106 51108 51118 51126 51134 51140 51141 51318 52360	REGULAR STRAIGHT OVERTIME REGULAR 1.5 OVERTIME PAY STAND-BY PAY FREWATCH OVERTIME TEMP SHIFT 2 DIFFERENTIAL LONGEVITY PAY EMT CERTIFICATE PAY PERSONAL DAY PAYOUT RETIREMENT MEDICARE	0 291,936 13,275 1,935 30,066 23,100 5,200 64,581	0 281,973 11,817 231 33,460 27,600 5,525 61,368 424,995 22,273	0 0 0 29,400 0 0 29,400 17,312	0 0 0 30,300 0 30,300 30,300 17,727	0 0 0 30,300 0 30,300 3 0,300 17,727	0 0 0 900 0 9 00 9 00 415
02		51106 51108 51118 51126 51134 51140 51141 51318	REGULAR STRAIGHT OVERTIME REGULAR 1.5 OVERTIME PAY STAND-BY PAY HREWATCH OVERTIME TEMP SHIFT 2 DIFFERENTIAL LONGEVITY PAY EMT CERTIFICATE PAY PERSONAL DAY PAYOUT RETIREMENT	0 0 291,936 13,275 1,935 30,066 23,100 5,200 64,581 430,093 21,439	0 281,973 11,817 231 33,460 27,600 5,525 61,368 424,995	0 0 0 29,400 0 2 9,400 2 9,400	0 0 0 30,300 0 0 30,300	0 0 0 30,300 0 3 0,300 3 0,300	0 0 0 900 0 900 900
02		51106 51108 51118 51126 51134 51140 51141 51318 52360 52385	REGULAR STRAIGHT OVERTIME REGULAR 1.5 OVERTIME PAY STAND-BY PAY FIREWATCH OVERTIME TEMP SHIFT 2 DIFFERENTIAL LONGEVITY PAY EMT CERTIFICATE PAY PERSONAL DAY PAYOUT RETIREMENT MEDICARE SOCIAL SECURITY	0 291,936 13,275 1,935 30,066 23,100 5,200 64,581 430,093 21,439 0	0 281,973 11,817 231 33,460 27,600 5,525 61,368 424,995 22,273 0	0 0 29,400 0 29,400 17,312 2,686	0 0 0 30,300 0 30,300 17,727 2,686	0 0 0 30,300 0 30,300 17,727 2,686	0 0 0 900 0 900 415 0
02	OTHER PERSONNEL SERV	51106 51108 51118 51126 51134 51140 51141 51318 52360 52385 52399	REGULAR STRAIGHT OVERTIME REGULAR 1.5 OVERTIME PAY STAND-BY PAY HREWATCH OVERTIME TEMP SHIFT 2 DIFFERENTIAL LONGEVITY PAY EMT CERTIFICATE PAY PERSONAL DAY PAYOUT RETIREMENT MEDICARE SOCIAL SECURITY UNIFORM ALLOWANCE	0 291,936 13,275 1,935 30,066 23,100 5,200 64,581 430,093 21,439 0 14,525 229,834 313,846	0 281,973 11,817 231 33,460 27,600 5,525 61,368 424,995 22,273 0 0 250,136 334,870	0 0 0 29,400 0 29,400 17,312 2,686 15,300 204,180 369,672	0 0 0 30,300 0 30,300 17,727 2,686 15,300	0 0 0 30,300 0 3 0,300 17,727 2,686 15,300 196,747 385,839	0 0 0 900 0 900 415 0 0
03	OTHER PERSONNEL SERV FRINGE BENEFITS	51106 51108 51118 51126 51134 51140 51141 51318 52360 52385 52399 52504	REGULAR STRAIGHT OVERTIME REGULAR 1.5 OVERTIME PAY STAND-BY PAY IRREWATCH OVERTIME TEMP SHIFT 2 DIFFERENTIAL LONGEVITY PAY EMT CERTIFICATE PAY PERSONAL DAY PAYOUT RETIREMENT MEDICARE SOCIAL SECURITY UNIFORM ALLOWANCE MERF PENSION EMPLOYER CONT	0 291,936 13,275 1,935 30,066 23,100 5,200 64,581 430,093 21,439 0 14,525 229,834 313,846 579,644	0 281,973 11,817 231 33,460 27,600 5,525 61,368 424,995 22,273 0 0 0 250,136 334,870 607,279	0 0 0 29,400 0 29,400 17,312 2,686 15,300 204,180 369,672 609,150	0 0 0 30,300 0 3 30,300 0 17,727 2,686 15,300 196,747 385,839 618,299	0 0 0 30,300 0 30,300 0 17,727 2,686 15,300 196,747 385,839 618,299	0 0 0 900 0 900 415 0 0 -7,433 16,167 9,149
03 01275	OTHER PERSONNEL SERV FRINGE BENEFITS FIRE ENGINE 16	51106 51108 51118 51126 51134 51140 51141 51318 52360 52385 52399 52504	REGULAR STRAIGHT OVERTIME REGULAR 1.5 OVERTIME PAY STAND-BY PAY IRREWATCH OVERTIME TEMP SHIFT 2 DIFFERENTIAL LONGEVITY PAY EMT CERTIFICATE PAY PERSONAL DAY PAYOUT RETIREMENT MEDICARE SOCIAL SECURITY UNIFORM ALLOWANCE MERF PENSION EMPLOYER CONT	0 291,936 13,275 1,935 30,066 23,100 5,200 64,581 430,093 21,439 0 14,525 229,834 313,846	0 281,973 11,817 231 33,460 27,600 5,525 61,368 424,995 22,273 0 0 250,136 334,870	0 0 0 29,400 0 29,400 17,312 2,686 15,300 204,180 369,672	0 0 0 30,300 0 3 30,300 17,727 2,686 15,300 196,747 385,839	0 0 0 30,300 0 3 0,300 17,727 2,686 15,300 196,747 385,839	0 0 0 900 0 900 415 0 0 -7,433 16,167
03	OTHER PERSONNEL SERV FRINGE BENEFITS	51106 51108 51118 51126 51134 51140 51141 51318 52360 52399 52504 52399 52504	REGULAR STRAIGHT OVERTIME REGULAR 1.5 OVERTIME PAY STAND-BY PAY IRREWATCH OVERTIME TEMP SHIFT 2 DIFFERENTIAL LONGEVITY PAY EMT CERTIFICATE PAY PERSONAL DAY PAYOUT RETIREMENT MEDICARE SOCIAL SECURITY UNIFORM ALLOWANCE MERF PENSION EMPLOYER CONT HEALTH INSURANCE CITY SHARE	0 291,936 13,275 1,935 30,066 23,100 5,200 64,581 430,093 21,439 0 14,525 229,834 313,846 579,644 2,126,012	0 281,973 11,817 231 33,460 27,600 5,525 61,368 424,995 22,273 0 0 250,136 334,870 607,279 2,231,020	0 0 29,400 0 29,400 17,312 2,686 15,300 204,180 369,672 609,150 1,884,484	0 0 0 30,300 0 30,300 17,727 2,686 15,300 196,747 385,839 618,299 1,931,689	0 0 0 30,300 0 17,727 2,686 15,300 196,747 385,839 618,299 1,931,689	0 0 0 900 415 0 0 -7,433 16,167 9,149 47,205
03 01275	OTHER PERSONNEL SERV FRINGE BENEFITS FIRE ENGINE 16	51106 51108 51118 51126 51134 51140 51141 51140 51141 51318 52360 52385 52399 52504 52917 51000	REGULAR STRAIGHT OVERTIME REGULAR 1.5 OVERTIME PAY STAND-BY PAY FIREWATCH OVERTIME TEMP SHIFT 2 DIFFERENTIAL LONGEVITY PAY BMT CERTIFICATE PAY PERSONAL DAY PAYOUT RETIREMENT MEDICARE SOCIAL SECURITY UNIFORM ALLOWANCE MERF PENSION EMPLOYER CONT HEALTH INSURANCE CITY SHARE	0 291,936 13,275 1,935 30,066 23,100 5,200 64,581 430,093 21,439 0 14,525 229,834 313,846 579,644 2,126,012 3,778,281	0 281,973 11,817 231 33,460 27,600 5,525 61,368 424,995 22,273 0 0 0 250,136 334,870 607,279 2,231,020 3,735,755	0 0 0 29,400 0 29,400 17,312 2,686 15,300 204,180 369,672 609,150 1,884,484 3,940,817	0 0 0 30,300 0 30,300 17,727 2,686 15,300 196,747 385,839 618,299 1,931,689 4,019,688	0 0 0 30,300 0 30,300 17,727 2,686 15,300 196,747 385,839 618,299 1,931,689 4,021,020	0 0 0 9000 0 9000 415 0 0 0 -7,433 16,167 9,149 47,205 80,203
03 01275	OTHER PERSONNEL SERV FRINGE BENEFITS FIRE ENGINE 16	51106 51108 51118 51126 51134 51140 51141 51318 52360 52399 52504 52399 52504	REGULAR STRAIGHT OVERTIME REGULAR 1.5 OVERTIME PAY STAND-BY PAY IRREWATCH OVERTIME TEMP SHIFT 2 DIFFERENTIAL LONGEVITY PAY EMT CERTIFICATE PAY PERSONAL DAY PAYOUT RETIREMENT MEDICARE SOCIAL SECURITY UNIFORM ALLOWANCE MERF PENSION EMPLOYER CONT HEALTH INSURANCE CITY SHARE	0 291,936 13,275 1,935 30,066 23,100 5,200 64,581 430,093 21,439 0 14,525 229,834 313,846 579,644 2,126,012 3,778,281 3,994	0 281,973 11,817 231 33,460 27,600 5,525 61,368 424,995 22,273 0 0 250,136 334,870 607,279 2,231,020	0 0 0 29,400 0 29,400 17,312 2,686 15,300 204,180 369,672 609,150 1,884,484 3,940,817 0	0 0 0 30,300 0 30,300 0 30,300 17,727 2,686 15,300 196,747 385,839 618,299 1,931,689 4,019,688 0	0 0 0 30,300 0 30,300 17,727 2,686 15,300 196,747 385,839 618,299 1,931,689 4,021,020 0	0 0 0 900 0 900 900 0 -7,433 16,167 9,149 47,205 80,203 0
03 01275 01276	OTHER PERSONNEL SERV FRINGE BENEFITS FRE ENGINE 16 FIRE UNASSIGNED	51106 51108 51118 51126 51134 51140 51141 51140 51141 51318 52360 52385 52399 52504 52917 51000	REGULAR STRAIGHT OVERTIME REGULAR 1.5 OVERTIME PAY STAND-BY PAY FIREWATCH OVERTIME TEMP SHIFT 2 DIFFERENTIAL LONGEVITY PAY BMT CERTIFICATE PAY PERSONAL DAY PAYOUT RETIREMENT MEDICARE SOCIAL SECURITY UNIFORM ALLOWANCE MERF PENSION EMPLOYER CONT HEALTH INSURANCE CITY SHARE	0 291,936 13,275 1,935 30,066 23,100 5,200 64,581 430,093 21,439 0 14,525 229,834 313,846 579,644 2,126,012 3,778,281	0 281,973 11,817 231 33,460 27,600 5,525 61,368 424,995 22,273 0 0 250,136 334,870 607,279 2,231,020 3,735,755 0	0 0 0 29,400 0 29,400 17,312 2,686 15,300 204,180 369,672 609,150 1,884,484 3,940,817	0 0 0 30,300 0 30,300 17,727 2,686 15,300 196,747 385,839 618,299 1,931,689 4,019,688	0 0 0 30,300 0 30,300 17,727 2,686 15,300 196,747 385,839 618,299 1,931,689 4,021,020	0 0 0 9000 0 9000 415 0 0 0 -7,433 16,167 9,149 47,205 80,203
03 01275 01276	OTHER PERSONNEL SERV FRINGE BENEFITS FRE ENGINE 16 FIRE UNASSIGNED	51106 51108 51118 51126 51134 51134 51140 51141 51318 52360 52385 52399 52504 52917 51000 51099 51102 51106	REGULAR STRAIGHT OVERTIME REGULAR 1.5 OVERTIME PAY STAND-BY PAY IREWATCH OVERTIME TEMP SHIFT 2 DIFFERENTIAL LONGEVITY PAY BMT CERTIFICATE PAY PERSONAL DAY PAYOUT RETIREMENT MEDICARE SOCIAL SECURITY UNIFORM ALLOWANCE MERF PENSON EMPLOYER CONT HEALTH INSURANCE CITY SHARE FULL TIME EARNED PAY CONTRACTED SALARIES ACTING PAY REGULAR STRAIGHT OVERTIME	0 0 291,936 13,275 1,935 30,066 23,100 5,200 64,581 430,093 21,439 0 14,525 229,834 313,846 579,644 2,126,012 3,778,281 3,994 3,782,274 0 613	0 281,973 11,817 231 33,460 27,600 5,525 61,368 424,995 22,273 0 0 250,136 334,870 607,279 2,231,020 3,735,755 0 3,735,755	0 0 0 29,400 0 29,400 17,312 2,686 15,300 204,180 369,672 609,150 1,884,484 3,940,817 0 3,940,817 0 0 0	0 0 0 30,300 0 30,300 0 30,300 17,727 2,686 15,300 196,747 385,839 618,299 1,931,689 4,019,688 0 4,019,688 0 0	0 0 0 30,300 0 30,300 0 17,727 2,686 15,300 196,747 385,839 618,299 1,931,689 4,021,020 0 4,021,020 0 0	0 0 0 900 0 900 0 900 0 0 0 0 0 0 0 0 7,433 16,167 9,149 47,205 80,203 0 80,203 0 0 0
03 01275 01276	OTHER PERSONNEL SERV FRINGE BENEFITS FRE ENGINE 16 FIRE UNASSIGNED	51106 51108 51118 51126 51134 51140 51141 51318 52360 52385 52399 52504 52917 51000 51099 51102 51106 51108	REGULAR STRAIGHT OVERTIME REGULAR 1.5 OVERTIME PAY STAND-BY PAY IRREWATCH OVERTIME TEMP SHIFT 2 DIFFERENTIAL LONGEVITY PAY EMT CERTIFICATE PAY PERSONAL DAY PAYOUT RETIREMENT MEDICARE SOCIAL SECURITY UNIFORM ALLOWANCE MERF PENSON EMPLOYER CONT HEALTH INSURANCE CITY SHARE FULL TIME EARNED PAY CONTRACTED SALARES ACTING PAY REGULAR STRAIGHT OVERTIME REGULAR STRAIGHT OVERTIME REGULAR 1.5 OVERTIME PAY	0 0 291,936 13,275 1,935 30,066 23,100 5,200 64,581 430,093 21,439 0 14,525 229,834 313,846 579,644 2,126,012 3,778,281 3,994 3,782,274 0 613 631,126	0 281,973 11,817 231 33,460 27,600 5,525 61,368 424,995 22,273 0 0 250,136 607,279 2,231,020 3,735,755 0 3,735,755 20,851 20,851 9 509,438	0 0 0 29,400 0 29,400 17,312 2,686 15,300 204,180 369,672 609,150 1,884,484 3,940,817 0 3,940,817 0 3,940,817	0 0 0 30,300 0 30,300 17,727 2,686 15,300 196,747 385,839 618,299 1,931,689 4,019,688 0 4,019,688 0 0 0 0 0	0 0 0 30,300 0 30,300 17,727 2,686 15,300 196,747 385,839 618,299 1,931,689 4,021,020 0 4,021,020 0 0 0 0 0 0	0 0 0 900 0 900 415 0 0 -7,433 16,167 9,149 47,205 80,203 0 80,203 0 80,203
03 01275 01276	OTHER PERSONNEL SERV FRINGE BENEFITS FRE ENGINE 16 FIRE UNASSIGNED	51106 51108 51118 51126 51134 51140 51134 51140 52385 52399 52504 52399 52504 52917 51000 51099 51102 51108 51118	REGULAR STRAIGHT OVERTIME REGULAR 1.5 OVERTIME PAY STAND-BY PAY FREWATCH OVERTIME TEMP SHIFT 2 DIFFERENTIAL LONGEVITY PAY EMT CERTIFICATE PAY PERSONAL DAY PAYOUT RETIREMENT MEDICARE SOCIAL SECURITY UNIFORM ALLOWANCE MERF PENSON EMPLOYER CONT HEALTH INSURANCE CITY SHARE FULL TIME EARNED PAY CONTRACTED SALARIES ACTING PAY REGULAR STRAIGHT OVERTIME REGULAR 1.5 OVERTIME PAY STAND-BY PAY	0 291,936 13,275 1,935 30,066 23,100 5,200 64,581 430,093 21,439 0 14,525 229,834 313,846 579,644 2,126,012 3,778,281 3,994 3,778,281 3,994 3,778,274 0 613 631,126 64,860	0 281,973 11,817 231 33,460 27,600 5,525 61,368 424,995 22,273 0 0 250,136 334,870 607,279 2,231,020 3,735,755 20,851 9 509,438 42,303	0 0 0 29,400 0 29,400 17,312 2,686 15,300 204,180 369,672 609,150 1,884,484 3,940,817 0 3,940,817 0 3,940,817	0 0 0 30,300 0 30,300 17,727 2,686 15,300 196,747 385,839 618,299 1,931,689 4,019,688 0 4,019,688 0 0 0 0 0 0	0 0 0 30,300 0 30,300 17,727 2,686 15,300 196,747 385,839 618,299 1,931,689 4,021,020 0 4,021,020 0 4,021,020 0 0 0 0 0 0 0	0 0 0 900 415 0 -7,433 16,167 9,149 80,203 80,203 0 80,203 0 0 0 0
03 01275 01276	OTHER PERSONNEL SERV FRINGE BENEFITS FRE ENGINE 16 FIRE UNASSIGNED	51106 51108 51118 51126 51134 51140 51141 51318 52360 52385 52399 52504 52917 51000 51099 51102 51106 51108 51118 51126	REGULAR STRAIGHT OVERTIME REGULAR 1.5 OVERTIME PAY STAND-BY PAY FIREWATCH OVERTIME TEMP SHIFT 2 DIFFERENTIAL LONGEVITY PAY BMT CERTIFICATE PAY PERSONAL DAY PAYOUT RETIREMENT MEDICARE SOCIAL SECURITY UNIFORM ALLOWANCE MERF PENSION EMPLOYER CONT HEALTH INSURANCE CITY SHARE FULL TIME EARNED PAY CONTRACTED SALARIES ACTING PAY REGULAR STRAIGHT OVERTIME REGULAR 1.5 OVERTIME PAY STAND-BY PAY FIREWATCH OVERTIME	0 0 291,936 13,275 1,935 30,066 23,100 5,200 64,581 430,093 21,439 0 14,525 229,834 313,846 579,644 2,126,012 3,778,281 3,994 3,782,274 0 613 631,126 46,860 46,860 46,405	0 281,973 11,817 231 33,460 27,600 5,525 61,368 424,995 22,273 0 0 0 250,136 334,870 607,279 2,231,020 3,735,755 0 3,735,755 20,851 9 509,438 42,303 55,066	0 0 0 29,400 29,400 29,400 17,312 2,686 15,300 204,180 369,672 609,150 1,884,484 3,940,817 0 3,940,817 0 3,940,817 0 0 0 0	0 0 0 30,300 0 30,300 0 17,727 2,686 15,300 196,747 385,839 618,299 1,931,688 0 4,019,688 0 4,019,688 0 0 0 0 0 0 0	0 0 0 30,300 0 30,300 17,727 2,686 15,300 196,747 385,839 618,299 1,931,689 4,021,020 0 4,021,020 0 0 0 0 0 0 0 0 0 0 0 0 0 0 0 0 0 0	0 0 0 9000 415 0 0 -7,433 16,167 9,149 47,205 80,203 0 80,203 0 80,203 0 0 0 0 0
03 01275 01276	OTHER PERSONNEL SERV FRINGE BENEFITS FRE ENGINE 16 FIRE UNASSIGNED	51106 51108 51118 51126 51134 51140 51141 51318 52360 52385 52399 52504 52917 51000 51099 51102 51106 51108 51118 51126	REGULAR STRAIGHT OVERTIME REGULAR 1.5 OVERTIME PAY STAND-BY PAY IREWATCH OVERTIME TEMP SHIFT 2 DIFFERENTIAL LONGEVITY PAY BMT CERTIFICATE PAY PERSONAL DAY PAYOUT RETIREMENT MEDICARE SOCIAL SECURITY UNIFORM ALLOWANCE MERF FENSION EMPLOYER CONT HEALTH INSURANCE CITY SHARE FULL TIME EARNED PAY CONTRACTED SALARIES ACTING PAY REGULAR STRAIGHT OVERTIME REGULAR 1.5 OVERTIME PAY STAND-BY PAY FREWATCH O VERTIME TEMP SHIFT 2 DIFFERENTIAL	0 0 291,936 13,275 1,935 30,066 23,100 5,200 64,581 430,093 21,439 0 14,525 229,834 313,846 579,644 2,126,012 3,778,281 3,994 3,782,274 0 613 631,126 46,860 46,405 57,246	0 281,973 11,817 231 33,460 27,600 5,525 61,368 424,995 22,273 0 0 0 250,136 607,279 2,231,020 3,735,755 0 3,735,755 20,851 9 509,438 42,303 59,066 45,934	0 0 0 29,400 17,312 2,686 15,300 204,180 369,672 609,150 1,884,484 3,940,817 0 3,940,817 0 3,940,817	0 0 0 30,300 0 30,300 0 30,300 17,727 2,686 15,300 196,747 385,839 618,299 1,931,689 4,019,688 0 4,019,688 0 0 0 0 0 0 0 0 0 0 0 0 0 0 0 0 0 0	0 0 0 30,300 0 30,300 17,727 2,686 15,300 196,747 385,839 618,299 1,931,689 4,021,020 0 4,021,020 0 0 0 0 0 0 0 0 0 0 0 0 0 0 0 0 0 0	0 0 0 900 0 900 0 900 0 900 0 -7,433 16,167 9,149 47,205 80,203 0 80,203 0 80,203 0 0 0 0 0 0 0 0 0 0 0 0 0 0 0 0 0 0
03 01275 01276	OTHER PERSONNEL SERV FRINGE BENEFITS FRE ENGINE 16 FIRE UNASSIGNED	51106 51108 51118 51126 51134 51140 51134 51318 52360 52385 52399 52504 52917 51000 51099 51102 51106 51108 51118 51126 51134 51140	REGULAR STRAIGHT OVERTIME REGULAR 1.5 OVERTIME PAY STAND-BY PAY HREWATCH OVERTIME TEMP SHIFT 2 DIFFERENTIAL LONGEVITY PAY EMT CERTIFICATE PAY PERSONAL DAY PAYOUT RETIREMENT MEDICARE SOCIAL SECURITY UNIFORM ALLOWANCE MERF PENSON EMPLOYER CONT HEALTH INSURANCE CITY SHARE FULL TIME EARNED PAY CONTRACTED SALARES ACTING PAY REGULAR STRAIGHT OVERTIME REGULAR 1.5 OVERTIME PAY STAND-BY PAY FIREWATCH OVERTIME TEMP SHIFT 2 DIFFERENTIAL LONGEVITY PAY	0 0 291,936 13,275 1,935 30,066 23,100 5,200 64,581 430,093 21,439 0 14,525 229,834 313,846 579,644 2,126,012 3,778,281 3,792,274 0 613 3,994 3,782,274 0 613 3,994 3,782,274 0 613 5 ,2126 614 6 ,6800 46,405 5 ,7,246 8 ,67,19	0 281,973 11,817 231 33,460 27,600 5,525 61,368 424,995 22,273 0 0 0 250,136 607,279 2,231,020 3,735,755 0 3,735,755 20,851 20,851 9 509,438 42,303 59,066 45,934 88,125	0 0 0 29,400 0 29,400 17,312 2,686 15,300 204,180 369,672 609,150 1,884,484 3,940,817 0 3,940,817 0 3,940,817 0 3,940,817	0 0 0 30,300 0 30,300 17,727 2,686 15,300 196,747 385,839 618,299 1,931,689 4,019,688 0 4,019,688 0 4,019,688 0 0 0 0 0 0 0 0 0 0 0 0 0 0 0 0 0 0	0 0 0 30,300 0 30,300 17,727 2,686 15,300 196,747 385,839 1,931,689 4,021,020 0 4,021,020 0 4,021,020 0 0 8,3850	0 0 0 900 900 900 900 900 900 900 9,149 9,149 47,205 80,203 0 80,203 0 80,203 0 0 0 0 0 0 0 0 0 0 0 0 0 0 0 0 0 0
03 01275 01276	OTHER PERSONNEL SERV FRINGE BENEFITS FRE ENGINE 16 FIRE UNASSIGNED	51106 51108 51118 51126 51134 51140 51134 51140 52385 52399 52504 52399 52504 52917 51000 51099 51102 51108 51108 51118 51126 51134 51118 51126 51134 51141	REGULAR STRAIGHT OVERTIME REGULAR 1.5 OVERTIME PAY STAND-BY PAY HREWATCH OVERTIME TEMP SHIFT 2 DIFFERENTIAL LONGEVITY PAY EMT CERTIFICATE PAY PERSONAL DAY PAYOUT RETIREMENT MEDICARE SOCIAL SECURITY UNIFORM ALLOWANCE MERF PENSON EMPLOYER CONT HEALTH INSURANCE CITY SHARE FULL TIME EARNED PAY CONTRACTED SALARIES ACTING PAY REGULAR 1.5 OVERTIME REGULAR 1.5 OVERTIME TEMP SHIFT 2 DIFFERENTIAL LONGEVITY PAY EMT CERTIFICATE PAY	0 0 291,936 13,275 1,935 30,066 23,100 5,200 64,581 430,093 21,439 0 14,525 229,834 313,846 579,644 2,126,012 3,778,281 3,994 3,782,274 0 613 631,126 631,126 64,6800 46,860 46,860 46,6719 13,000	0 281,973 11,817 231 33,460 27,600 5,525 61,368 424,995 22,273 0 0 250,136 334,870 607,279 2,231,020 3,735,755 20,851 9 509,438 42,303 59,066 45,934 88,125 12,025	0 0 0 29,400 17,312 2,686 15,300 204,180 369,672 609,150 1,884,484 3,940,817 0 3,940,817 0 3,940,817 0 3,940,817 0 3,940,817 0 3,940,817 0 3,940,817 0 3,940,817 0 3,940,817 0 3,940,817 0 3,940,817 0 3,940,817 0 3,940,817 0 3,940,817 0 3,940,817 0 3,940,817 0 3,940,817 0 3,940,817 0 3,940,817 0 3,940,817 0 3,940,817 0 3,940,817 0 3,940,817 0 3,940,817 0 3,940,817 0 3,940,817 0 3,940,817 0 3,940,817 0 3,940,817 0 3,940,817 0 3,940,817 0 3,940,817 0 3,940,817 0 3,940,817 0 3,940,817 0 3,940,817 0 3,940,817 0 3,940,817 0 3,940,817 0 3,940,817 0 3,940,817 0 3,940,817 0 3,940,817 0 3,940,817 0 3,940,817 0 3,940,817 0 3,940,817 0 3,940,817 0 3,940,817 0 3,940,817 0 3,940,817 0 3,940,817 0 0 0 0 0 0 0 0 0 0 0 0 0 0 0 0 0 0 0	0 0 0 30,300 0 30,300 17,727 2,686 15,300 196,747 385,839 618,299 1,931,689 4,019,688 0 4,019,688 0 0 0 0 0 0 0 0 0 0 0 0 0 0 0 0 0 0	0 0 0 30,300 0 30,300 17,727 2,686 15,300 196,747 385,839 618,299 1,931,689 4,021,020 0 4,021,020 0 4,021,020 0 0 0 0 0 0 0 0 0 0 0 0 0 0 0 0 0 0	0 0 0 9000 415 0 0 -7,433 16,167 9,149 47,205 80,203 0 80,203 0 80,203 0 0 0 0 0 0 0 0 0 0 0 0 0 0 0 0 0 0
03 01275 01276	OTHER PERSONNEL SERV FRINGE BENEFITS FRE ENGINE 16 FIRE UNASSIGNED	51106 51108 51118 51126 51134 51134 51318 52360 52385 52399 52504 52917 51000 51099 51102 51106 51108 51118 51126	REGULAR STRAIGHT OVERTIME REGULAR 1.5 OVERTIME PAY STAND-BY PAY HREWATCH OVERTIME TEMP SHIFT 2 DIFFERENTIAL LONGEVITY PAY EMT CERTIFICATE PAY PERSONAL DAY PAYOUT RETIREMENT MEDICARE SOCIAL SECURITY UNIFORM ALLOWANCE MERF PENSON EMPLOYER CONT HEALTH INSURANCE CITY SHARE FULL TIME EARNED PAY CONTRACTED SALARES ACTING PAY REGULAR STRAIGHT OVERTIME REGULAR 1.5 OVERTIME PAY STAND-BY PAY FIREWATCH OVERTIME TEMP SHIFT 2 DIFFERENTIAL LONGEVITY PAY	0 0 291,936 13,275 1,935 30,066 23,100 5,200 64,581 430,093 21,439 0 14,525 229,834 313,846 579,644 2,126,012 3,778,281 3,994 3,782,274 0 613 631,126 46,860 46,865 57,246 86,719 1,3,000 0 0	0 281,973 11,817 231 33,460 27,600 5,525 61,368 424,995 22,273 0 0 250,136 334,870 607,279 2,231,020 3,735,755 20,851 9 509,438 42,303 59,066 45,934 88,125 20,255 0	0 0 0 29,400 0 29,400 17,312 2,686 15,300 204,180 369,672 609,150 1,884,484 3,940,817 0 3,940,817 0 3,940,817 0 3,940,817	0 0 0 30,300 0 30,300 17,727 2,686 15,300 196,747 385,839 618,299 1,931,689 4,019,688 0 4,019,688 0 4,019,688 0 0 0 0 0 0 0 0 0 0 0 0 0 0 0 0 0 0	0 0 0 30,300 0 30,300 17,727 2,686 15,300 196,747 385,839 1,931,689 4,021,020 0 4,021,020 0 4,021,020 0 0 8,3850	0 0 0 900 0 900 0 900 0 0 0 7,433 16,167 9,149 47,205 80,203 0 80,203 0 80,203 0 0 0 0 0 0 0 0 0 0 0 0 0 0 0 0 0 0
03 01275 01276	OTHER PERSONNEL SERV FRINGE BENEFITS FRE ENGINE 16 FIRE UNASSIGNED	51106 51108 51118 51126 51134 51140 51134 51140 52385 52399 52504 52399 52504 52917 51000 51099 51102 51108 51108 51118 51126 51134 51118 51126 51134 51141	REGULAR STRAIGHT OVERTIME REGULAR 1.5 OVERTIME PAY STAND-BY PAY IREWATCH OVERTIME TEMP SHIFT 2 DIFFERENTIAL LONGEVITY PAY BMT CERTIFICATE PAY PERSONAL DAY PAYOUT RETIREMENT MEDICARE SOCIAL SECURITY UNIFORM ALLOWANCE MERF PENSON EMPLOYER CONT HEALTH INSURANCE CITY SHARE FULL TIME EARNED PAY CONTRACTED SALARIES ACTING PAY REGULAR STRAIGHT OVERTIME REGULAR 1.5 OVERTIME PAY STAND-BY PAY IREWATCH OVERTIME TEMP SHIFT 2 DIFFERENTIAL LONGEVITY PAY EMT CERTIFICATE PAY UNUSED VACATION TIME PAYOU	0 0 291,936 13,275 1,935 30,066 23,100 5,200 64,581 430,093 21,439 0 14,525 229,834 313,846 579,644 2,126,012 3,778,281 3,994 3,782,274 0 613 631,126 631,126 64,6800 46,860 46,860 46,6719 13,000	0 281,973 11,817 231 33,460 27,600 5,525 61,368 424,995 22,273 0 0 250,136 334,870 607,279 2,231,020 3,735,755 20,851 9 509,438 42,303 59,066 45,934 88,125 12,025	0 0 0 29,400 29,400 0 29,400 17,312 2,686 15,300 204,180 369,672 609,150 1,884,484 3,940,817 0 3,940,817 0 3,940,817 0 3,940,817 0 0 0 0 0 0 0 0 0 0 0 0 0 0 0 0 0 0 0	0 0 0 30,300 0 30,300 0 30,300 0 196,747 385,839 618,299 1,931,689 4,019,688 0 4,019,688 0 4,019,688 0 0 0 0 0 0 0 0 0 0 0 0 0 0 0 0 0 0	0 0 0 30,300 0 30,300 0 17,727 2,686 15,300 196,747 385,839 618,299 1,931,689 4,021,020 0 4,021,020 0 0 0 0 0 0 0 0 0 0 0 0 0 0 0 0 0 0	0 0 0 9000 415 0 0 -7,433 16,167 9,149 47,205 80,203 0 80,203 0 80,203 0 0 0 0 0 0 0 0 0 0 0 0 0 0 0 0 0 0
03 01275 01276	OTHER PERSONNEL SERV FRINGE BENEFITS FRE ENGINE 16 FIRE UNASSIGNED	51106 51108 51118 51126 51134 51140 51141 51318 52360 52385 52399 52504 52917 51000 51099 51102 51106 51108 51108 51118 51118 51124 51134	REGULAR STRAIGHT OVERTIME REGULAR 1.5 OVERTIME PAY STAND-BY PAY IRREWATCH OVERTIME TEMP SHIFT 2 DIFFERENTIAL LONGEVITY PAY EMT CERTIFICATE PAY PERSONAL DAY PAYOUT RETIREMENT MEDICARE SOCIAL SECURITY UNIFORM ALLOWANCE MERF PENSON EMPLOYER CONT HEALTH INSURANCE CITY SHARE FULL TIME EARNED PAY CONTRACTED SALARIES ACTING PAY REGULAR STRAIGHT OVERTIME REGULAR STRAIGHT OVERTIME REGULAR STRAIGHT OVERTIME REGULAR STRAIGHT OVERTIME REGULAR STRAIGHT OVERTIME REGULAR STRAIGHT OVERTIME REGULAR 1.5 OVERTIME TIMP SHIFT 2 DIFFERENTIAL LONGEVITY PAY EMT CERTIFICATE PAY UNUSED VACATION TIME PAYOU PERSONAL DAY PAYOUT RETIREMENT	0 0 291,936 13,275 1,935 30,066 23,100 5,200 64,581 430,093 21,439 0 14,525 229,834 313,846 579,644 2,126,012 3,778,281 3,782,274 3,782,274 6 31,126 46,860 46,405 57,246 86,719 13,000 0 175,306	0 281,973 11,817 231 33,460 27,600 5,525 61,368 424,995 22,273 0 0 250,136 607,279 2,231,020 3,735,755 0 3,735,755 20,851 9 509,438 42,303 50,064 45,934 88,125 12,025 0 158,133	0 0 0 29,400 17,312 2,686 15,300 204,180 369,672 609,150 1,884,484 3,940,817 0 3,940,817 0 3,940,817 0 0 85,125 0 0 0 0 0 0 0 0 0 0 0 0 0 0 0 0 0 0 0	0 0 0 30,300 0 30,300 17,727 2,686 15,300 196,747 385,839 618,299 1,931,689 4,019,688 0 4,019,688 0 4,019,688 0 0 83,850 0 0 0 0 0 0 0 0 0 0 0 0 0 0 0 0 0 0	0 0 0 30,300 0 30,300 17,727 2,686 15,300 196,747 385,839 1,931,689 4,021,020 0 4,021,020 0 4,021,020 0 0 0 8,38,550 0 0 0 0 0 0 0 0 0 0 0 0 0 0 0 0 0 0	0 0 0 900 900 -7,433 16,167 9,149 47,205 80,203 0 80,203 0 80,203 0 0 0 0 0 0 0 0 0 0 0 0 0 0 0 0 0 0
03 01275 01276 01	OTHER PERSONNEL SERV FRINGE BENEFITS FRE ENGINE 16 FRE UNASSIGNED PERSONNEL SERVICES	51106 51108 51118 51126 51134 51134 51140 51134 51318 52360 52385 52399 52504 52917 51000 51099 51102 51106 51108 51108 51108 51108 51118 51122 51318 51322 52360	REGULAR STRAIGHT OVERTIME REGULAR 1.5 OVERTIME PAY STAND-BY PAY IREWATCH OVERTIME TEMP SHIFT 2 DIFFERENTIAL LONGEVITY PAY BMT CERTIFICATE PAY PERSONAL DAY PAYOUT RETIREMENT MEDICARE SOCIAL SECURITY UNIFORM ALLOWANCE MERF PENSON EMPLOYER CONT HEALTH INSURANCE CITY SHARE FULL TIME EARNED PAY CONTRACTED SALARIES ACTING PAY REGULAR STRAIGHT OVERTIME REGULAR 1.5 OVERTIME PAY STAND-BY PAY FARWATCH O VERTIME TEMP SHIFT 2 DIFFERENTIAL LONGEVITY PAY EMT CERTIFICATE PAY UNUSED VACATION TIME PAYOU PERSONAL DAY PAYOUT RETIREMENT HOLIDAY PAYOUT RETIREMENT HOLIDAY PAYOUT RETIREMENT	0 291,936 13,275 1,935 30,066 23,100 5,200 64,581 430,093 21,439 0 14,525 229,834 313,846 579,644 2,126,012 3,778,281 3,778,281 3,778,281 3,778,281 3,778,281 3,778,281 3,778,281 3,778,281 3,778,281 3,778,281 3,778,281 3,778,281 3,778,281 3,778,281 3,778,281 3,778,281 3,778,281 3,778,281 3,778,274 0 613 661,126 46,860 46,405 57,246 86,719 13,000 0 0 175,306 6,599	0 281,973 11,817 231 33,460 27,600 5,525 61,368 424,995 22,273 0 0 250,136 324,995 22,273 0 0 250,136 334,870 607,279 2,231,020 3,735,755 20,851 9 509,438 42,303 509,6438 42,303 509,6438 42,303 509,6438 42,303 509,6438 42,303 509,6438 42,303 509,6438 42,303 509,6438 42,303 509,6438 42,303 509,6438 42,303 509,6438 42,303 509,6438 42,303 509,6438 42,303 509,6438 42,303 509,6438 42,303 509,6438 42,303 509,664 45,324 12,025 12,025 12,025 12,025 12,025 12,025 12,025 12,025 12,025 13,026 13,035 13,035 13,035 14,035 14,035 15,036 15,036 15,036 15,036 15,036 15,036 15,036 10,058 10,058 10,058 10,058 10,058 10,058 10,058 10,058 10,058 10,058 10,058 10,058 10,058 10,058 10,058 10,058 10,058 10,058 10,058 10,058 10,058 10,058 10,058 10,058 10,058 10,058 10,058 10,058 10,058 10,058 10,058 10,058 10,058 10,058 10,058 10,058 10,058 10,058 10,058 10,058 10,058 10,058 10,058 10,058 10,058 10,058 10,058 10,058 10,058 10,058 10,058 10,058 10,058 10,058 10,058 10,058 10,058 10,058 10,058 10,058 10,058 10,058 10,058 10,058 10,058 10,058 10,058 10,058 10,058 10,058 10,058 10,058 10,058 10,058 10,058 10,058 10,058 10,058 10,058 10,058 10,058 10,058 10,058 10,058 10,058 10,058 10,058 10,058 10,058 10,058 10,058 10,058 10,058 10,058 10,058 10,058 10,058 10,058 10,058 10,058 10,058 10,058 10,058 10,058 10,058 10,058 10,058 10,058 10,058 10,058 10,058 10,058 10,058 10,058 10,058 10,058 10,058 10,058 10,058 10,058 10,058 10,058 10,058 10,058 10,058 10,058 10,058 10,058 10,058 10,058	0 0 0 29,400 17,312 2,686 15,300 204,180 369,672 609,150 1,884,484 3,940,817 0 3,940,817 0 3,940,817 0 3,940,817 0 8,5,125 0 0 0 0 0 0 0 0 0 0 0 0 0 0 0 0 0 0 0	0 0 0 30,300 0 30,300 17,727 2,686 15,300 196,747 385,839 1,931,689 4,019,688 0 4,019,688 0 4,019,688 0 6 83,850 0 0 0 0 0 0 0 0 0 0 0 0 0 0 0 0 0 0	0 0 0 30,300 0 30,300 17,727 2,686 15,300 196,747 385,839 1,931,689 4,021,020 0 4,021,020 0 4,021,020 0 0 8,3850 0 0 0 0 0 0 0 0 0 0 0 0 0 0 0 0 0 0	0 0 0 9000 9000 -7,433 16,167 9,149 47,205 80,203 0 80,203 0 80,203 0 0 0 0 0 0 0 0 0 0 0 0 0 0 0 0 0 0
03 01275 01276 01	OTHER PERSONNEL SERV FRINGE BENEFITS FRE ENGINE 16 FRE UNASSIGNED PERSONNEL SERVICES	51106 51108 51118 51126 51134 51140 51134 51140 51134 51318 52360 52385 52399 52504 52917 51000 51099 51102 51106 51108 51126 51108 51126 51108 51126 51108 51126 51134 51126 51134 51126 51134 51126 51134 51126 51134 51126 51134 51260 52385 52399 52504 52917 51000 51099 51106 51108 51126 51134 51126 51134 51126 51134 51260 51285 52399 52504 51199 51106 51108 51106 51108 51126 51134 51126 51134 51126 51134 51126 51134 51126 51134 51126 51134 51126 51134 51126 51138 51322 52360 51328 51326 51328 51326 51328 51326 51328 51326 51328 51328 51322 52360 51328 51328 51328 51328 51328 51328 51328 51322 52360 52385	REGULAR STRAIGHT OVERTIME REGULAR 1.5 OVERTIME PAY STAND-BY PAY IRREWATCH OVERTIME TEMP SHIFT 2 DIFFERENTIAL LONGEVITY PAY EMT CERTIFICATE PAY PERSONAL DAY PAYOUT RETIREMENT MEDICARE SOCIAL SECURITY UNIFORM ALLOWANCE MERF PENSON EMPLOYER CONT HEALTH INSURANCE CITY SHARE FULL TIME EARNED PAY CONTRACTED SALARES ACTING PAY REGULAR STRAIGHT OVERTIME REGULAR STRAIGHT OVERTIME REMOVERTIME TO VERTIME REMOVERTIME TO VERTIME REMOVERTIME REMOVERTIME TO VERTIME REMOVERTIME	0 0 291,936 13,275 1,935 30,066 23,100 5,200 64,581 430,093 21,439 0 14,525 229,834 313,846 579,644 2,126,012 3,778,281 3,994 3,782,274 0 613 361,126 46,860 46,405 57,246 86,719 13,000 0 175,306 6,599 1,063,873 51,835 1,634	0 281,973 11,817 231 33,460 27,600 5,525 61,368 424,995 22,273 0 0 250,136 607,279 2,231,020 3,735,755 0 3,735,755 20,851 9 509,438 42,303 59,066 45,934 88,125 12,025 15,8133 10,582 946,466 50,208 0	0 0 0 29,400 17,312 2,686 15,300 204,180 369,672 609,150 1,884,484 3,940,817 0 3,940,817 0 3,940,817 0 3,940,817 0 0 0 0 0 0 0 0 0 0 0 0 0 0 0 0 0 0 0	0 0 0 30,300 0 30,300 17,727 2,686 15,300 196,747 385,839 618,299 1,931,689 4,019,688 0 4,019,688 0 4,019,688 0 4,019,688 0 0 0 0 0 0 83,850 0 0 0 83,850 0 0 0 83,850 0 0 0 0 0 0 0 0 0 0 0 0 0 0 0 0 0 0	0 0 0 30,300 0 30,300 17,727 2,686 15,300 196,747 385,839 1,931,689 4,021,020 0 4,021,020 0 4,021,020 0 83,850 0 0 83,850 0 0 83,850 0 0 83,850	0 0 0 900 900 -7,433 16,167 9,149 47,205 80,203 0 80,203 0 80,203 0 0 0 0 0 0 0 0 0 0 0 0 0 0 0 0 0 0
03 01275 01276 01	OTHER PERSONNEL SERV FRINGE BENEFITS FRE ENGINE 16 FRE UNASSIGNED PERSONNEL SERVICES	51106 51108 51118 51126 51134 51126 51134 51318 52360 52385 52399 52504 52917 51000 51099 51102 51106 51108 51108 51108 51108 51118 51126 51134 51126 51134 51126 51134 51126 51134 51126 51134 51126 51134 51126 51134 51126 51134 51126 51134 51126 51136 51136 51138 51126 51138 51126 51138 51126 51138 51260 51285 51299 512504 51297 512504 51297 512504 51297 512504 51297 512504 51297 512504 51297 51108 51126 51138 51260 51285 51299 512504 51297 512504 51297 51108 51108 51126 51138 512504 51297 51108 51108 51126 51108 51140 51141 51285 52399 52504 52504 52504 52504 51141 51166 51188 51166 51188 51166 51188 51166 51188 51166 51188 51166 51188 51166 51188 51166 51188 51166 51188 51166 51188 51166 51188 51166 51188 51166 51188 51166 51188 51166 51188 51166 51188 51166 51188 51166 51188 51126 51188 51126 51188 51126 51188 51126 51188 51126 51188 51126 51188 51126 51188 51126 51188 51126 51188 51126 51188 51260 51297 51260 51297 51260 51297 51260 51297 51260 51297 51260 51297 51260 51297 51265 51297 51265 51297 51265 51297 51265 51297 51265 51297 51265 51297 51265 51297 51265 51297 51265 51297 51265 51297 51265 51297 51265 51297 51265 51255 51297 51265 51297 51265 51255 51255 51255 51255 51255 51255 51255 51255 51255 51255 51255 51255 51255 51255 51255 512555 512555 5125555 51255555555	REGULAR STRAIGHT OVERTIME REGULAR 1.5 OVERTIME PAY STAND-BY PAY IRREWATCH OVERTIME TEMP SHIFT 2 DIFFERENTIAL LONGEVITY PAY BMT CERTIFICATE PAY PERSONAL DAY PAYOUT RETIREMENT MEDICARE SOCIAL SECURITY UNIFORM ALLOWANCE MERF PENSION EMPLOYER CONT HEALTH INSURANCE CITY SHARE FULL TIME EARNED PAY CONTRACTED SALARIES ACTING PAY REGULAR STRAIGHT OVERTIME REGULAR STRAIGHT OVERTIME UNIGORMAL DAY PAYOUT RETIREMENT HOLIDAY PAYOUT RETIREMENT MEDICARE SOCIAL SECURITY UNIFORM ALLOWANCE	0 0 291,936 13,275 1,935 30,066 23,100 5,200 64,581 430,093 21,439 0 14,525 229,834 313,846 579,644 2,126,012 3,778,281 3,994 3,782,274 0 613 631,126 0 64,6800 46,860 46,860 46,860 46,860 66,599 1,063,873 51,835 1,634 39,650	0 281,973 11,817 231 33,460 27,600 5,525 61,368 424,995 22,273 0 0 250,136 607,279 2,231,020 3,735,755 20,851 9 509,438 42,303 59,066 45,934 88,125 12,025 0 158,133 10,582 946,466 50,208 0 925	0 0 0 29,400 29,400 29,400 20,7312 2,686 15,300 204,180 369,672 609,150 1,884,484 3,940,817 0 3,940,817 0 3,940,817 0 3,940,817 0 0 0 0 0 0 85,125 42,851 0 0 0 0 85,125 42,851 6,098 38,700	0 0 0 30,300 0 30,300 17,727 2,68 15,300 196,747 385,839 4,019,688 0 4,019,688 0 4,019,688 0 4,019,688 0 0 0 0 0 0 83,850 0 0 0 83,850 0 0 0 0 83,850	0 0 0 0 30,300 0 17,727 2,686 15,300 196,747 385,839 618,299 1,931,689 4,021,020 0 4,021,020 0 4,021,020 0 4,021,020 0 83,850 83,850 45,725 6,098 83,795	0 0 0 9000 415 0 0 -7,433 16,167 9,149 47,205 80,203 0 80,203 0 80,203 0 0 0 0 0 0 0 0 0 0 0 0 0 0 0 0 0 0
03 01275 01276 01	OTHER PERSONNEL SERV FRINGE BENEFITS FRE ENGINE 16 FRE UNASSIGNED PERSONNEL SERVICES	51106 51108 51118 51126 51134 51134 51318 52360 52385 52399 52504 52917 51000 51099 51102 51106 51108 51118 51126 51108 51118 51126 51134 51126 51134 51126 51134 51126 51134 51126 51134 51126 51136 51126 51136 51136 51136 51136 51136 52385 52399 52504 5116 5116 5116 5116 51176 51176 51176 51176 51176 51176 51176 51176 51176 51176 51176 51176 51176 51176 51176 51176 51177 51100 51102 51106 51118 51126 51106 51118 51126 51106 51118 51126 51106 51118 51126 51134 51126 51106 51138 51126 51106 51118 51126 51106 51118 51126 51136 51126 51136 51126 51136 51126 51136 51126 51136 51126 51136 51126 51136 51126 51136 51126 51136 51126 51136 51126 51136 51126 51136 51126 51136 51126 51136 51126 51136 51126 51136 51136 51126 51136 51136 51136 5126 52385 52	REGULAR STRAIGHT OVERTIME REGULAR 1.5 OVERTIME PAY STAND-BY PAY IREWATCH OVERTIME TEMP SHIFT 2 DIFFERENTIAL LONGEVITY PAY BMT CERTIFICATE PAY PERSONAL DAY PAYOUT RETIREMENT MEDICARE SOCIAL SECURITY UNIFORM ALLOWANCE MERF PENSON EMPLOYER CONT HEALTH INSURANCE CITY SHARE FULL TIME EARNED PAY CONTRACTED SALARIES ACTING PAY REGULAR STRAIGHT OVERTIME REGULAR 1.5 OVERTIME PAY STAND-BY PAY IREWATCH OVERTIME TEMP SHIFT 2 DIFFERENTIAL LONGEVITY PAY EMT CERTIFICATE PAY UNUSED VACATION TIME PAYOU PERSONAL DAY PAYOUT RETIREMENT HOLIDAY PAYOUT RETIREMENT HOLIDAY PAYOUT RETIREMENT HOLIDAY PAYOUT RETIREMENT HOLIDARE SOCIAL SECURITY UNIFORM ALLOWANCE MERF PENSION EMPLOYER CONT	0 0 291,936 13,275 1,935 30,066 23,100 5,200 64,581 430,093 21,439 0 14,525 229,834 313,846 579,644 2,126,012 3,778,281 3,994 3,782,274 0 613 631,126 46,860 46,860 46,860 57,246 86,719 13,000 0 175,306 6,599 1,063,873 51,835 1,634 39,650 515,794	0 281,973 11,817 231 33,460 27,600 0,5,525 61,368 424,995 22,273 0 0 0 250,136 607,279 2,231,020 3,735,755 20,851 9 509,438 42,303 59,066 45,934 88,125 12,025 0 158,133 10,582 946,466 50,208 0 9 9 53,8280	0 0 0 29,400 17,312 2,686 15,300 204,180 369,672 609,150 1,884,484 3,940,817 0 3,940,817 0 3,940,817 0 0 0 0 0 85,125 42,851 6,098 3,8700 482,301	0 0 0 30,300 0 30,300 0 30,300 0 17,727 2,686 15,300 196,747 385,839 1,931,689 4,019,688 0 4,019,688 0 4,019,688 0 4,019,688 0 0 0 0 83,850 0 83,850 0 0 0 0 83,850 0 83,850	0 0 0 30,300 0 30,300 0 30,300 0 17,727 2,686 15,300 196,747 385,839 618,299 1,931,689 4,021,020 0 4,021,020 0 4,021,020 0 0 0 83,850 0 83,850 0 83,850 0 83,850	0 0 0 900 0 900 0 900 0 0 0 7.433 16.167 9,149 47,205 80,203 0 80,203 0 80,203 0 0 0 0 0 0 0 0 0 0 0 0 0 0 9,149 9,00 0,00 0,00 0,00 0,00 0,00 0,00 0,
03 01275 01276 01	OTHER PERSONNEL SERV FRINGE BENEFITS FIRE ENGINE 16 FIRE UNASSIGNED PERSONNEL SERVICES	51106 51108 51118 51126 51134 51126 51134 51318 52360 52385 52399 52504 52917 51000 51099 51102 51106 51108 51108 51108 51118 51126 51134 51126 51134 51126 51134 51126 51318 51226 52385 52399	REGULAR STRAIGHT OVERTIME REGULAR 1.5 OVERTIME PAY STAND-BY PAY IRREWATCH OVERTIME TEMP SHIFT 2 DIFFERENTIAL LONGEVITY PAY BMT CERTIFICATE PAY PERSONAL DAY PAYOUT RETIREMENT MEDICARE SOCIAL SECURITY UNIFORM ALLOWANCE MERF PENSION EMPLOYER CONT HEALTH INSURANCE CITY SHARE FULL TIME EARNED PAY CONTRACTED SALARIES ACTING PAY REGULAR STRAIGHT OVERTIME REGULAR STRAIGHT OVERTIME UNIGORMAL DAY PAYOUT RETIREMENT HOLIDAY PAYOUT RETIREMENT MEDICARE SOCIAL SECURITY UNIFORM ALLOWANCE	0 0 291,936 13,275 1,935 30,066 23,100 5,200 64,581 430,093 21,439 0 14,525 229,834 313,846 579,644 2,126,012 3,778,281 3,994 3,782,274 0 613 651,126 46,860 57,246 86,719 13,000 0 175,306 6,599 1,063,873 518,355 1,634 39,650 515,794 776,170	0 281,973 11,817 231 33,460 27,600 5,525 61,368 424,995 22,273 0 0 250,136 607,279 2,231,020 3,735,755 0 3,735,755 20,851 9 509,438 42,303 59,066 45,934 88,125 12,025 0 158,133 10,582 94,466 5 0,208 0 9255 538,280 078,364	0 0 0 29,400 17,312 2,686 15,300 204,180 369,672 609,150 1,884,484 3,940,817 0 3,940,817 0 3,940,817 0 3,940,817 0 3,940,817 0 0 0 0 85,125 42,851 6,098 38,700 0 85,235	0 0 0 30,300 0 30,300 0 30,300 0 17,727 2,686 15,300 196,747 385,839 618,299 1,931,689 4,019,688 0 4,019,688 0 4,019,688 0 4,019,688 0 0 0 0 0 0 0 0 0 0 0 0 0 0 0 0 0 0	0 0 0 0 30,300 0 17,727 2,686 15,300 196,747 385,839 1,931,689 4,021,020 0 4,021,020 0 4,021,020 0 83,850 0 83,850 0 83,850 0 83,850 0 83,850 0 83,850 0 583,287 930,134	0 0 0 900 900 415 0 0 -7,433 16,167 9,149 47,205 80,203 0 80,203 0 80,203 0 80,203 0 0 0 0 0 0 0 0 0 0 0 0 0 0 0 0 0 9,7,433 16,167 9,149 9,00 0,00 0,00 0,00 0,00 0,00 0,00 0,
03 01275 01276 01 01	OTHER PERSONNEL SERV FRINGE BENEFITS FRE ENGINE 16 FRE UNASSIGNED PERSONNEL SERVICES	51106 51108 51118 51126 51134 51134 51318 52360 52385 52399 52504 52917 51000 51099 51102 51106 51108 51118 51126 51134 51126 51134 51126 51134 51126 51134 51126 51134 51126 51134 51126 51136 51126 51136 51136 51126 51137 51166 51136 51126 51137 51166 51136 51126 51137 51166 51138 51126 51166 51138 51126 51166 51138 51126 51166 51138 51126 51166 51138 51126 51166 51138 51126 51166 51136 51126 51166 51138 51126 51166 51138 51126 51138 51126 51138 51126 51138 51126 51138 51166 51138 51166 51138 51166 51138 51126 51138 51166 51138 51126 51138 51166 51138 51126 51138 51126 51138 51126 51138 51126 51138 51126 51138 51126 51138 51126 51138 51126 51138 51126 51138 51126 51138 51126 51138 51126 51138 51126 51138 51226 51260 51267 51266 51138 51326 51326 51326 51326 51326 51326 51326 51326 51326 51326 51326 51326 52385 52	REGULAR STRAIGHT OVERTIME REGULAR 1.5 OVERTIME PAY STAND-BY PAY IREWATCH OVERTIME TEMP SHIFT 2 DIFFERENTIAL LONGEVITY PAY BMT CERTIFICATE PAY PERSONAL DAY PAYOUT RETIREMENT MEDICARE SOCIAL SECURITY UNIFORM ALLOWANCE MERF PENSON EMPLOYER CONT HEALTH INSURANCE CITY SHARE FULL TIME EARNED PAY CONTRACTED SALARIES ACTING PAY REGULAR STRAIGHT OVERTIME REGULAR 1.5 OVERTIME PAY STAND-BY PAY IREWATCH OVERTIME TEMP SHIFT 2 DIFFERENTIAL LONGEVITY PAY EMT CERTIFICATE PAY UNUSED VACATION TIME PAYOU PERSONAL DAY PAYOUT RETIREMENT HOLIDAY PAYOUT RETIREMENT HOLIDAY PAYOUT RETIREMENT HOLIDAY PAYOUT RETIREMENT HOLIDARE SOCIAL SECURITY UNIFORM ALLOWANCE MERF PENSION EMPLOYER CONT	0 0 291,936 13,275 1,935 30,066 23,100 5,200 64,581 430,093 21,439 0 14,525 229,834 313,846 579,644 2,126,012 3,778,281 3,994 3,782,274 0 613 631,126 46,860 46,860 46,860 57,246 86,719 13,000 0 175,306 6,599 1,063,873 51,835 1,634 39,650 515,794	0 281,973 11,817 231 33,460 27,600 0,5,525 61,368 424,995 22,273 0 0 0 250,136 607,279 2,231,020 3,735,755 20,851 9 509,438 42,303 59,066 45,934 88,125 12,025 0 158,133 10,582 946,466 50,208 0 9 9 53,8280	0 0 0 29,400 17,312 2,686 15,300 204,180 369,672 609,150 1,884,484 3,940,817 0 3,940,817 0 3,940,817 0 0 0 0 0 85,125 42,851 6,098 3,8700 482,301	0 0 0 30,300 0 30,300 0 30,300 0 17,727 2,686 15,300 196,747 385,839 1,931,689 4,019,688 0 4,019,688 0 4,019,688 0 4,019,688 0 0 0 0 83,850 0 83,850 0 0 0 0 83,850 0 83,850	0 0 0 30,300 0 30,300 0 30,300 0 17,727 2,686 15,300 196,747 385,839 618,299 1,931,689 4,021,020 0 4,021,020 0 4,021,020 0 0 0 83,850 0 83,850 0 83,850 0 83,850	0 0 0 900 0 900 0 900 0 0 0 7.433 16.167 9,149 47,205 80,203 0 80,203 0 80,203 0 0 0 0 0 0 0 0 0 0 0 0 0 0 9,149 9,00 0,00 0,00 0,00 0,00 0,00 0,00 0,

PUBLIC SAFETY DIVISIONS WEIGHTS & MEASURES APPROPRIATION SUPPLEMENT

Michael Sampieri Manager

REVENUE SUMMARY

Org# Object#	Object Description	FY 2013 Actuals	FY 2014 Actuals	FY 2015 Budget	2016 Requested	2016 PRO PO SED	Variance
01285 WEIGHTS & MEASURES 41252 01285 WEIGHTS & MEASURES	ANNUALCOMMERCIALSSCALECERTIFIC	73,105 73,105	72,581 72,581	76,000 76,000	76,000 76,000	76,000 76,000	0 0

APPROPRIATION SUMMARY

Org#	Org Description		FY 2013 Actuals	FY 2014 Actuals	FY 2015 Budget	2016 Requested	2016 PROPOSED	Variance
01285	WEIGHTS & MEA	SURES						
	01	PERSONNEL SERVICES	80,644	79,001	79,793	104,314	104,314	24,521
	02	OTHER PERSONNEL SERV	-1	0	0	0	0	0
	03	FRINGEBENEFITS	45,047	47,651	53,907	47,453	47,453	-6,454
	04	OPERATIONAL EXPENSES	0	466	466	466	466	0
			125,691	127,117	134,166	152,233	152,233	18,067

PERSONNEL SUMMARY

DEPARTMENT	POSITION TITLE	FTE 2015	FTE 2016	VAC	NEW	UNF	BUDGET FY 2015	PROPOSED FY 2016	VARIANCE
	SEALER OF WEIGHTS AND MEASURES	1.00	1.00				43,957	68,478	24,521
	DEPUTY SEALER WEIGHTS AND MEAS	1.00	1.00				35,836	35,836	
WEIGHTS & MEASUR	ES	2.00	2.00				79,793	104,314	24,521

PROGRAM SUMMARY

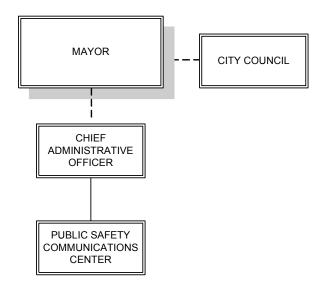
The Department of Weights & Measures protects the public consumer by maintaining & monitoring all scales, gas pump meters, oil truck meters, taxi cab meters, measured materials, and cords of wood; by randomly selecting and testing packages for weight accuracy; and by enforcing laws and regulations regarding weights & measures; by investigating consumer complaints, and by issuing licenses in accordance with Connecticut State Statutes.

FY 2015-2016 GENERAL FUND BUDGET WEIGHTS & MEASURES APPROPRIATION SUPPLEMENT

Org#/				B (0040	B (004 4	B / 0045	0010	0010	
Approp Group	Org Description	Object#	Object Description	FY 2013 Actuals	FY 2014 Actuals	FY 2015 Budget	2016 Requested	2016 PRO PO SED	Variance
01285	WEIGHTS & MEASURES								
		51000	FULL TIME EARNED PAY	80,644	79,001	79,793	104,314	104,314	24,521
01	PERSONNEL SERVICES			80,644	79,001	79,793	104,314	104,314	24,521
		51156	UNUSED VACATION TIME PAYOU	-1	0	0	0	0	0
02	OTHER PERSONNEL SERV			-1	0	0	0	0	0
		52360	MEDICARE	1,013	942	926	1,319	1,319	393
		52385	SOCIAL SECURITY	0	0	3,247	3,247	3,247	0
		52504	MERF PENSION EMPLOYER CONT	9,479	10,270	10,373	11,381	11,381	1,008
		52917	HEALTH INSURANCE CITY SHARE	34,556	36,438	39,361	31,506	31,506	-7,855
03	FRINGEBENEFITS			45,047	47,651	53,907	47,453	47,453	-6,454
		54675	OFFICE SUPPLIES	0	466	466	466	466	0
04	OPERATIONAL EXPENSES			0	466	466	466	466	0
01285	WEIGHTS & MEASURES			125,691	127,117	134,166	152,233	152,233	18,067

MISSION STATEMENT

The Bridgeport Public Safety Communications 911 Center is committed to answering 911 calls and nonemergency calls with professionalism, integrity and compassion while efficiently dispatching police, fire and emergency medical services. Customer service is essential to our success, so we treat each caller with empathy and respect. As first responders and we provide the vital link between public safety staff and citizens in need of assistance. We strive to provide the highest degree of professionalism while providing service to citizens and public safety personnel.



Doree Price

Manager

REVENUE SUMMARY

Org# Object#	Object Description	FY 2013 Actuals	FY 2014 Actuals	FY 2015 Budget	2016 Requested	2016 PROPOSED	Variance
01290 EMERGENCY OPERATION SCENTER 44399 01290 Emergency operation scenter	EOC REIMBURSEMENTS	64,006 64,006	58,275 58,275	0 0	0 0	50,000 50,000	50,000 50,000

APPROPRIATION SUMMARY

Org#	Org Description		FY 2013 Actuals	FY 2014 Actuals	FY 2015 Budget	2016 Requested	2016 PRO PO SED	Variance
01290	EMERGENCY OPE	RATIONSCENTER						
	01	PERSONNEL SERVICES	2,543,424	2,517,252	2,898,666	2,884,940	2,945,793	47,127
	02	OTHER PERSONNEL SERV	1,502,167	1,370,318	724,652	725,327	725,327	675
	03	FRINGEBENEFITS	1,027,891	1,097,547	1,143,563	1,103,445	1,110,950	-32,613
	04	OPERATIONAL EXPENSES	262,776	323,364	341,336	483,623	369,163	27,827
	05	SPECIAL SERVICES	203,267	219,503	230,656	257,155	250,155	19,499
			5,539,524	5,527,984	5,338,873	5,454,490	5,401,388	62,515

PERSONNEL SUMMARY

DEPARTMENT	POSITION TITLE	FTE 2015	FTE 2016	VAC	NEW	UNF	BUDGET FY 2015	PRO PO SED FY 2016	VARIANCE
	DIRECTOR OF PUBLIC SAFETY COMM	1.00	1.00				114,845	114,845	
	PUB SAFETY TCO	44.00	44.00	6.00			1,976,598	2,022,623	46,025
	PUB SAFETY COMMUNICATIONS BUDG	1.00	1.00				75,067	76,180	1,113
	PROJECT MANAGER PUB SAFETY	1.00	1.00				81,033	81,033	
	PUBLIC SAFETY COMMUNICATIONS S	9.00	9.00				579,317	579,317	
	PUB SAFETY COMMUNICATIONS TRAI	1.00	1.00				71,806	71,806	
EMERGENCY COMMUNICATIONS		57.00	57.00	6.00			2,898,666	2,945,804	47,138

FY 2015-2016 GENERAL FUND BUDGET PUBLIC SAFETY COMMUNICATIONS PROGRAM

PROGRAM HIGHLIGHTS

				ACTUAL
SERVICE INDICATORS				2013-2014
EMERGENCY				
OPERATIONS CENTER				
CAD ENTRIES	POLICE	FIRE	E911	ADMINISTRATIVE
January	8,914	1,546	9,289	13,930
February	8,271	1,195	7,978	12,935
March	8,885	1,262	8,583	13,084
April	8,908	1,179	8,583	12,516
May	10,026	1,327	9,700	14,188
June	10,504	1,322	10,547	15,052
July	10,357	1,317	11,325	15,888
August	10,046	1,354	10,395	15,033
September	10,219	1,333	9,828	15,182
October	9,807	1,371	9,325	14,819
November	8,889	1,333	9,086	13,466
December	8,556	1,355	8,964	12,781
Total	113,382	15,894	113,603	168,874
TOTAL CALL VOLUME				282,480

FY 2015-2016 GOALS

- 1) The Public Safety Communications Center (PSCC) will continue to coordinate with the Police Department to relocate critical radio equipment from Whittier School to a new site. This is necessary since the school is no longer accessible to technicians, vendors and the like. The new location will provide a long term solution for the location of the equipment and enhance radio coverage for the field units where currently there is limited reception and intermittent coverage. A capital project request has been made for this project last year and this year, and at this time no funding source has been identified.
- 2) The PSCC will research and review demos of potential logging recorders in order to purchase a new system. This is necessary due to the architecture of the State's Next Generation 911 telephone system which will be installed this coming year. Our current system will be obsolete and incompatible once NG911 is installed and in production. A capital project request was submitted last year and this year for this item due to the cost. At this time, no funding source has been identified.
- The PSCC will continue to coordinate and assist the Fire Department with replacing their Zetron Alerting System which is unreliable and antiquated. Currently the Fire Department is seeking grant funding for this new system.
- 4) The Project Manager will coordinate with the City's Office of Planning and Economic Development to research and develop a process whereby the GIS layers are updated to further meet the demands of the first responders.
- 5) The Project Manager will continue to perform various tasks to update technology within the Center. These updates are necessary to ensure optimum performance of the equipment. This will include the replacement of computers, printers, monitors and other equipment pertaining to operational functionality.
- 6) The PSCC will continue to coordinate with the Police and Fire Departments to provide necessary data to meet their needs.
- 7) The Project Manager will perform a technology refresh on computers that are used to handle 911 and administrative telephony, as well as police and fire radio transmissions.

PUBLIC SAFETY COMMUNICATIONS

- 8) The Training Division will continue its ride along program for all Telecommunicators with the police and fire departments.
- 9) The Training Division will complete cross training for the employees in the radio, call taking, data management and police and fire disciplines.
- 10) The PSCC has requested additional Supervisory staff in order to improve scheduling, coverage of the Center and to implement some new programs requiring a supervisor's oversight.
- 11) The PSCC has requested a part time receptionist position to greet visitors at the main entrance to ensure all visitors are signing in, as required enhancements for building security. This will allow the full time budget policy analyst to focus on payroll, budgetary items and other projects.
- 12) The PSCC will continue to work with the Health Department, Police Department, Fire Department, Tax Office and other internal Departments to increase registrations for the Smart911 system.
- 13) The PSCC with will reach out to the citizens of Bridgeport to register for the Everbridge Emergency Notification System. The Everbridge system is used on a continuous basis to alert the citizens of Bridgeport of impending snow storms, evacuations, natural disasters, and missing persons. The more people we can get registered in the system the more people we can reach during emergencies.
- 14) The PSCC will continue to work with the grants office to identify funding opportunities in order to facilitate ongoing and new projects.
- 15) The 911 Public Education efforts will continue, of course this is dependent on staffing.
- 16) The PSCC will continue it' ongoing efforts to support the Mayor's BGreen initiatives with purchasing paper and office supplies that are environmentally friendly. To date 100 percent of the paper, printer/toner cartridges are recycled via the vendor.

FY 2014-2015 GOAL STATUS

1) To apply for accreditation for the Public Safety Communications Center. There are national organizations in the industry that recognize Centers of Excellence. The requirements and qualifications to meet the criteria include: staffing, tasks performed, the implementation of a training program, standardized policies and procedures, and others. The accreditation is a lengthy process and can be costly. The cost is determined once the Center is first evaluated by the national organization chosen. The work involved with this process can be overwhelming and very time consuming and therefore the position of Deputy Director would need to be filled in order for this process to get underway. The project will require constant monitoring. Specific goals and deadlines must be met in order to achieve success when applying for agency accreditation. Once this prestigious award is received it will only enhance the City's opportunity to move forward with regionalization.

6 MONTH STATUS:

- 2) This brings me to the second long term project which is to meet with the State and surrounding communities to encourage the smaller Public Safety Answering Points to regionalize with the City of Bridgeport. This will also require grant funding. The Center as it currently exists is not large enough to host additional agencies. The staffing for the Center on most days occupies all of the positions we currently have. This means a study would need to be conducted for an expansion of the Center or the building in order to house additional consoles which would allow us to then dispatch and answer calls for police and fire departments of surrounding towns. This will be another monumental task to obtain buy in from the surrounding towns, since many are not comfortable with this concept and fear losing control of their call volume and their dispatch center. There also needs to be buy in from the State to assist us with this process. 6 MONTH STATUS:
- 3) The final long term goal would be to establish a public safety data network. The network the City currently has limits what we can provide to the Public Safety agencies. The public safety network would be proprietary to the City of Bridgeport. This would allow us to provide direct access to the

FY 2015-2016 GENERAL FUND BUDGET PUBLIC SAFETY COMMUNICATIONS **PROGRAM HIGHLIGHTS**

Heartbeat system, emails, completing reports in the vehicle, access to other files, and accessibility to the RMS systems from their mobile data terminals. This would save time whereby all of their reporting can be completed in the vehicles, therefore keeping units available for priority calls. The network would be more efficient, faster to access data, and more importantly the ability to share data would be enhanced. This of course will be a multi-million dollar project, which would require grant funding, but once this is established it would remain a private network.

Currently the network used for the mobile data terminals is shared with other agencies and the bandwidth is limited. As a result the field units' ability to access additional public safety resources is limited. Since this network would allow Public Safety Officials' access to sensitive and confidential police and fire information, the network would be restricted to only those affiliated with the public safety community within the City. This project would entail all agencies participating in a discussion of its use and implementation, but more importantly the grant funding source would need to be identified.

6 MONTH STATUS:

FY 2014-2015 ADDITIONAL ACCOMPLISHMENTS

- 1) The PSCC worked with the Police Departments design and implement a new software program called CTCHIEF. This program is used for their e-ticketing program, accident reporting and records management system. The server will be housed at the PSCC since the data will be retrieved from the CAD heartbeat system through an interface.
- 2) The PSCC is working with Town of Trumbull and our local vendor to assist them with installation of antenna/radio equipment at the Sylvan Avenue site.
- 3) The Project Manager began to assist the Fire Department as of June 2014 with some technology issues. He reports there one day a week to assist the fire department with various computer issues.
- 4) The PSCC' Project Manager provided a network share for the fire personnel to access city files on their Mobile Data Terminals.
- 5) The PSCC replaced or repaired various Xybix workstation equipment including but not limited to height control devices, automated workstation legs, heaters, height control switches, surge protectors and monitor brackets.
- 6) In the 2010 the PSCC was 77% staffed, currently it's nearing 90% staffed. This is a great improvement from previous years.
- 7) The PSCC certified additional Telecommunicators as Certified Training Officers so they can assist and evaluate new employees in the Center. The Supervisors attended Diversity and Sensitivity training.
- 8) The Public Safety Group presented a class on "Lessons Learned from Denise Amber Lee". The dispatchers met the husband of the victim who was kidnapped, raped and murdered. There were errors made by the Telecommunicators in this case, so it was an excellent opportunity and reminder for the employees to always be attentive and follow protocols.
- 9) The Telecommunicators attended the Bowmac Training which is simulation based training, provided by the Region I Emergency Planning Team.
- 10) The PSCC Training Division hosted classes for various topics related to police and fire dispatching and call taking.
- 11) Smart911 was operational in the second guarter of 2014. We continue to work with internal agencies to highlight the benefits of Smart911 and encourage citizens to register with the Smart911.com. program at
- 12)
- 13) The PSCC in conjunction with the Civil Service Department hired and trained ten new Telecommunicators this past year.
- 14) The Department participated in the Lighthouse Program again this year. We employed two students for several weeks this summer and provided them with experience in office skills and technology.

FY 2015-2016 GENERAL FUND BUDGET PUBLIC SAFETY COMMUNICATIONS PROGRAM HIGHLIGHTS/APPROPRIATIONS

15) The PSCC assisted the Police, Fire and Emergency Operations Center during several snowstorm events.

Org#/ Approp				FY 2013	FY 2014	FY 2015	2016	2016	
Group	Org Description	Object#	Object Description	Actuals	Actuals	Budget	Requested	PROPOSED	Variance
01290	EMERGENCY OPERATIONS CENTER								
		51000	FULL TIME EARNED PAY	2,543,424	2,517,252	2,898,666	2,884,940	2,945,793	47,127
01	PERSONNEL SERVICES	54400		2,543,424	2,517,252	2,898,666	2,884,940	2,945,793	47,127
		51102 51106	ACTING PAY REGULAR STRAIGHT OVERTIME	0 43,697	5,281 50,955	0	0	0	0
		51106	REGULAR 1.5 OVERTIME PAY	43,697 461,109	394,486	456.443	456.443	456.443	0
		51108	HOLIDAY 2X OVERTIME PAY	60,766	60,803	16,000	16,000	450,445	0
		51122	SHIFT 2 - 1.5X OVERTIME	448,564	413,634	100,000	100,000	100,000	0
		51124	SHIFT 2 - 2X OVERTIME	59,113	62,288	60,000	60,000	60,000	0
		51128	SHIFT 3 - 1.5X OVERTIME	291.658	238,983	26,000	26.000	26.000	0
		51130	SHIFT 3 - 2X OVERTIME	50,613	50,475	40,000	40,000	40,000	0
		51136	TEMP SHIFT 3 DIFFERENTIAL	3	3	0	0	0	0
		51138	NORMAL STNDRD SHIFT DIFFER	60,562	60,847	2,059	2,059	2,059	0
		51140	LONGEVITY PAY	26,081	25,238	24,150	24,825	24,825	675
		51156	UNUSED VACATION TIME PAYOU	0	7,326	0	0	0	0
02	OTHER PERSONNEL SERV			1,502,167	1,370,318	724,652	725,327	725,327	675
		52360	MEDICARE	56,054	53,295	38,080	38,470	39,328	1,248
		52385	SO CIAL SECURITY	14,133	8,880	29,265	29,265	29,265	0
		52399	UNIFORM ALLOWANCE	7,600	7,200	8,800	8,800	8,800	0
		52504	MERF PENSION EMPLOYER CONT	443,341	484,507	380,224	317,451	324,098	-56,126
		52917	HEALTH INSURANCE CITY SHARE	506,763	543,666	687,194	709,459	709,459	22,265
03	FRINGE BENEFITS	53110	WATERUTILITY	1,027,891 4,112	1,097,547 4,938	1,143,563 4,116	1,103,445 4,600	1,110,950 4,600	-32,613 484
		53120	SEWERUSER FEES	4,112	4,938	2,000	4,600	2,000	404 0
		53120	ELECTRIC UTILITY SERVICES	88.960	97,310	135.000	145,000	2,000	10.000
		53140	GASUTILITY SERVICES	15,711	16,360	16,924	143,000	17,000	76
		53605	MEMBERSHIP/REGISTRATION FEES	586	600	1,000	1,000	1,000	0
		53610	TRAINING SERVICES	40,005	55,248	45,000	75,173	45,000	ů 0
		53720	TELEPHONE SERVICES	13,520	12,954	18,654	20,450	20,450	1,796
		53725	TELEVISION SERVICES	311	319	1,200	1,200	1,200	0
		54020	COMPUTER PARTS	420	3,000	4,618	10,000	10,000	5,382
		54545	CLEANING SUPPLIES	500	818	1,000	2,500	2,500	1,500
		54550	COMPUTER SOFTWARE	18,283	13,913	20,000	50,000	20,000	0
		54555	COMPUTER SUPPLIES	1,100	6,600	3,500	6,500	3,500	0
		54560	COMMUNICATION SUPPLIES	5,550	6,101	7,502	14,500	14,500	6,998
		54595	MEETING/WORKSHOP/CATERING FOOD	2,331	3,034	4,100	4,100	4,100	0
		54610	DIESEL	2,268	0	6,709	7,000	7,000	291
		54675	OFFICE SUPPLIES	10,411 0	6,064	12,000	16,000	12,000	0
		54700 54705	PUBLICATIONS SUBSCRIPTIONS	343	0 351	1,500 500	1,500	1,500	500
		54705 54720	PAPER AND PLASTIC SUPPLIES	2,197	351	3,000	1,000 3,000	1,000 3,000	500 0
		54725	POSTAGE	536	591	2,500	2,500	2,500	0
		54745	UNIFORMS	1,843	1,741	2,500	3,300	3,300	800
		55055	COMPUTER EQUIPMENT	36,234	38,081	28,913	66,200	28,913	000
		55155	OFFICE EQUIPMENT RENTAL/LEAS	4,100	2,960	4,100	4,100	4,100	0 0
		55175	PUBLIC SAFETY EQUIPMENT	12,638	50,977	15,000	25,000	15,000	0
04	OPERATIONAL EXPENSES			262,776	323,364	341,336	483,623	369,163	27,827
		56045	BUILDING MAINTENANCE SERVICE	26,457	33,113	36,155	43,155	36,155	0
		56065	COMMUNICATION EQ MAINT SVCS	148,846	154,000	155,501	175,000	175,000	19,499
		56170	OTHER MAINTENANCE & REPAIR S	11,936	13,292	15,000	15,000	15,000	0
		56175	OFFICE EQUIPMENT MAINT SRVCS	3,150	4,023	6,500	6,500	6,500	0
		56180	OTHER SERVICES	12,877	15,074	17,500	17,500	17,500	0
05	SPECIAL SERVICES			203,267	219,503	230,656	257,155	250,155	19,499
01290	EMERGENCY OPERATIONS CENTER			5,539,524	5,527,984	5,338,873	5,454,490	5,401,388	62,515