

	THO IN	
QUICK FACTS		
Name of School	Virginia Military Institute (VMI)
City/Zip	Lexington, Va. 24450	
Founded	1839	
Enrollment	1,600	
Nickname	Keydets	
Mascot	Moe (Kangaroo)	
School Colors	Red, Yellow & White	
Arena (Capacity)	Cameron Hall (5,000)	
Conference	Big South Conference	
Superintendent	General J.H. Binford Peay	III '62
Athletic Director	Dave Diles (Ohio '83)	
Athletic Department Phone	540-464-7251	
Ticket Office Phone	540-464-7266	
PROGRAM HISTORY		
First Year of Basketball	1908-09	
Overall All-Time Record	837-1417	
NCAA Appearances	3	
Last NCAA Appearance	1976-77 (Sweet Sixteen)	
Last Postseason Opp.	Kentucky (L, 78-93)	
COACHING STAFF		
Head Coach	Duggar Baucom (Charlott	e '95)
Record at VMI	118-127/Ninth Season	
Overall Record	155-146/11th Season	
To Reach Coach	Contact SID	
Associate Head Coach	Daniel Willis (Lenoir-Rhyn	e '01)
Assoc. Coach/Recruiting Coord.		
Assistant Coach	Ryan Mattocks (Duke '11)	
Administrative Assistant	Betsey Nicely	
Athletic Trainer (Basketball)	Lance Fujiwara	
TEAM INFORMATION		
2012-13 Overall Record	14-17	
Big South Record/Finish	8-8/2nd Big South North	
Postseason	Lost in Big South Champio	onship Semifinals
Starters Returning/Lost	3/2	
Letterwinners Returning/Lost	8/5	
ATHLETIC COMMUNICA		
Associate A.D./Athletic Comm	unications (BKB Contact)	Wade Branner
SID Office Phone		540-464-7253
Home Phone		540-463-5033
Email	D: (C D(D)	brannerwh@vmi.edu
Assoc. Athletic Communication	s Director (Sec. BKB)	Brad Salois
Press Row Phone		540-463-6725
Sports Information Fax		540-464-7583
Mailing Address		116 Smith Hall; Lexington, Va. 24450
Website		www.VMIKeydets.com
Twitter		@VMISID
The 2013-14 VMI Basketball	Fact Book is a production	of the VMI Athletic

Communications Office. The publication has been produced to aid the media in

by John Stark, who tirelessly formatted the box scores, and Joel Balthaser. **Photography:** Andre Studios, VMI Communications & Marketing, Chuck Steenburgh, B.R. Floyd, Kevin Remington, Wade Branner and Joel Balthaser.

For additional information, the media may contact the Athletic Communications

Credits: The 2013-14 VMI Basketball Fact Book was produced and written by Wade Branner and Brad Salois of the VMI Athletic Communications Office. Special assistance

Office, 116 Smith Hall, Lexington, VA 24450. The office may also be reached via telephone at (540) 464-7253, or via fax at (540) 464-7583. We regret that we cannot make

Coaching Staff Head Coach Duggar Baucom4-5 Associate Head Coach Daniel Willis6 Associate Coach Jason Allison/ **Player Bios** Rodney Glasgow10 Keydets on the Air21 **Record Book** Single-Game Records37-38 Annual Leaders43

Table of Contents

covering VMI Basketball during the 2013-14 season.

printed copies of the Fact Book available to the public.

Season Preview

At a glance:

VMI returns three starters from last year's squad that posted a 14-17 overall mark and was the number two seed in the Big South North Division after going 8-8 in conference play... Keydets return eight lettermen from last year's team and four of the team's top five scorers from the 2012-13 season...VMI must replace 2012-13 Big South Player of the Year Stan Okoye who led the Big South Conference in scoring (21.5) and rebounding (9.4) and was also named an NABC All-District 3 recipient...Senior center D.J. Covington was named to the 2013-14 preseason Big South All-Conference team...Covington is VMI's leading returning scorer and was the 2012-13 BSC Defensive Player of the Year and led the BSC in field goal pct. in both overall and conference games...Senior guard Rodney Glasgow is VMI's second leading returning scorer and ranked first in the league in assist-turnover ratio in both overall and conference games

(2.46/3.19)...Sophomore forward Jordan

Weethee returns to action after redshirting in 2012-13 because of knee surgery. Weethee shot 40.3% from 3-point range as a freshman... Among the six new freshman on the team, one is Ot Elmore, son of Gay Elmore '86 who was twice Southern Conference Player of the Year while playing for the Keydets in 1986 and 1987...VMI head coach Duggar Baucom became VMI's all-time leader in wins last year and enters the season with 118 victories...The Keydets have advanced to the Big South tournament semifinals in five of the last seven years and made three championship game appearances over the same time frame...VMI will be hosting its first ever Cameron Hall regular season tournament when it opens up the season in the Third Annual All-Military Classic November 8-9 that will be carried by ESPNU and ESPN3...VMI will be playing its final season in the Big South Conference and will return to the Southern Conference in 2014-15 where it held membership from 1924 through 2003.

VMI Head Coach Duggar Baucom

ROVEMBER 8 The Citadel - ESPNU Lexington, Va. 3:30 p.m. 9 Conso./Champ ESPN3 at Lexington, Va. 6/8:30 p.m. 12 at Wake Forest - ESPN3 at Winston-Salem, N.C. 7 p.m. 16 Bluefield State Lexington, Va. I p.m. 18 Virginia Tech - ESPN3 at Blacksburg, Va. 7 p.m. 20 Bridgewater College Lexington, Va. 7 p.m. 21 William & Mary at Williamsburg, Va. 7 p.m. 22 DECEMBER 23 Elon at Elon, N.C. 7 p.m. 24 Wright State Lexington, Va. I p.m. 25 Virginia University of Lynchburg Lexington, Va. 7 p.m. 26 Lexington, Va. 7 p.m. 27 Wright State Lexington, Va. 7 p.m. 28 Elon at Elon, N.C. 7 p.m. 29 Virginia University of Lynchburg Lexington, Va. 7 p.m. 20 Clemson - ESPN3 at Clemson, S.C. 7 p.m.		2013 <u>-14 S</u>	CHEDULE											
at Lexington, Va. 6/8:30 p.m. 12 at Wake Forest - ESPN3 at Winston-Salem, N.C. 7 p.m. 16 Bluefield State Lexington, Va. 1 p.m. 18 Virginia Tech - ESPN3 at Blacksburg, Va. 7 p.m. 20 Bridgewater College Lexington, Va. 7 p.m. 21 William & Mary at Williamsburg, Va. 7 p.m. 22 William & Mary at Williamsburg, Va. 7 p.m. 23 Elon at Elon, N.C. 7 p.m. 24 Wright State Lexington, Va. 1 p.m. 25 Wirginia University of Lynchburg Lexington, Va. 7 p.m. 26 Lexington, Va. 7 p.m. 27 Wright State Lexington, Va. 7 p.m. 28 Longwood * Lexington, Va. 7 p.m. 29 Lexington, Va. 7 p.m. 20 Clemson - ESPN3 at Clemson, S.C. 7 p.m. 21 Liberty * Lexington, Va. 1 p.m. 22 Lexington, Va. 1 p.m. 23 Elon at Elon, N.C. 7 p.m. 24 Washington College Lexington, Va. 7 p.m. 25 Liberty * Lexington, Va. 1 p.m. 26 Longwood * Lexington, Va. 7 p.m. 27 p.m. 28 Longwood * Lexington, Va. 7 p.m. 29 Winthrop * - ESPN3 at Radford, Va. 7 p.m. 20 Winthrop * - ESPN3 at Rock Hill, S.C. 4 p.m. 25 Winthrop * - ESPN3 at Rock Hill, S.C. 7 p.m. 26 UNC Asheville * at Asheville, N.C. 7 p.m. 27 p.m. 28 UNC Asheville * at Asheville, N.C. 7 p.m. 29 Gardner-Webb * at Boilling Springs, N.C. 1 p.m. 20 Garable Tesp Andron * Lexington, Va. 7 p.m. 21 Coastal Carolina * Lexington, Va. 7 p.m. 22 Gardner-Webb * at Boilling Springs, N.C. 1 p.m. 23 Coastal Carolina * Lexington, Va. 7 p.m. 24 Lexington, Va. 7 p.m. 25 Liberty * - LFSN at Lynchburg, Va. 7 p.m. 26 Campbell * Lexington, Va. 7 p.m. 27 Lexington, Va. 7 p.m. 28 Longwool * Lexington, Va. 7 p.m. 29 Campbell * Lexington, Va. 7 p.m. 20 Campbell * Lexington, Va. 7 p.m.		VEMBER												
Conso./Champ ESPN3 at Lexington, Va. 6/8:30 p.m. at Wake Forest - ESPN3 at Winston-Salem, N.C. 7 p.m. Bluefield State Lexington, Va. 1 p.m. Wirginia Tech - ESPN3 at Blacksburg, Va. 7 p.m. William & Mary at Williamsburg, Va. 7 p.m. Wirght State Lexington, Va. 1 p.m. Wirginia University of Lynchburg Lexington, Va. 7 p.m. Wirginia University of Lynchburg Lexington, Va. 7 p.m. East Carolina at Greenville, N.C. 7 p.m. Washington College Lexington, Va. 7 p.m. Washington College Lexington, Va. 1 p.m. Liberty * Lexington, Va. 1 p.m. Liberty * Lexington, Va. 1 p.m. Radford * at Radford, Va. 7 p.m. Sadford * at Radford, Va. 7 p.m. Campbell * Lexington, Va. 7 p.m. Winthrop * - ESPN3 at Rock Hill, S.C. 7 p.m. Campton, Va. Tampan 7 p.m. Caronal * Lexington, Va. Tampan 7 p.m. Campbell * Lexington, Va. Tampan 7 p.m. Caronal * Lexington, Va. Tampan 7 p.m.	8		Lexington, Va.	3:30 p.m.										
16 Bluefield State Lexington, Va. I p.m.	9	Conso./Champ ESPN3	at Lexington,Va.	6/8:30 p.m.										
18 Virginia Tech - ESPN3 at Blacksburg, Va. 7 p.m. 20 Bridgewater College Lexington, Va. 7 p.m. 27 William & Mary at Williamsburg, Va. 7 p.m. DECEMBER 3 Elon at Elon, N.C. 7 p.m. 7 Wright State Lexington, Va. 1 p.m. 9 Virginia University of Lynchburg Lexington, Va. 7 p.m. 19 East Carolina at Greenville, N.C. 7 p.m. 30 Clemson - ESPN3 at Clemson, S.C. 7 p.m. JANUARY 4 Washington College Lexington, Va. 1 p.m. 8 Longwood * Lexington, Va. 7 p.m. 11 Liberty * Lexington, Va. 7 p.m. 15 Radford * at Radford, Va. 7 p.m. 18 Campbell * Lexington, Va. 7 p.m. 25 Winthrop *- ESPN3 at Rock Hill, S.C. 4 p.m. 26 UNC Asheville * at Asheville, N.C. 7 p.m. 27 P.m. Lexington, Va. 7 p.m.	12	at Wake Forest - ESPN3	at Winston-Salem, N.C.	7 p.m.										
Bridgewater College William & Mary DECEMBER Blon Right State Virginia University of Lynchburg Beast Carolina Clemson - ESPN3 Beast Carolina Beast Carolina Clemson - ESPN3 Beast Carolina Beast Caroli	16	Bluefield State	Lexington, Va.	l p.m.										
27 William & Mary DECEMBER 3 Elon at Elon, N.C. 7 p.m. 7 Wright State Lexington, Va. 1 p.m. 9 Virginia University of Lynchburg Lexington, Va. 7 p.m. 19 East Carolina at Greenville, N.C. 7 p.m. 10 Clemson - ESPN3 at Clemson, S.C. 7 p.m. 11 Liberty Lexington, Va. 1 p.m. 12 Lexington, Va. 1 p.m. 13 Liberty Lexington, Va. 7 p.m. 14 Washington College Lexington, Va. 7 p.m. 15 Radford Lexington, Va. 7 p.m. 16 Radford at Radford, Va. 7 p.m. 17 Liberty Lexington, Va. 7 p.m. 18 Campbell at Buies Creek, N.C. 2 p.m. 20 High Point Lexington, Va. 7 p.m. 21 Lexington, Va. 7 p.m. 22 High Point Lexington, Va. 7 p.m. 23 UNC Asheville at Rack Hill, S.C. 4 p.m. 24 Lexington, Va. 7 p.m. 25 Winthrop ESPN3 at Rock Hill, S.C. 4 p.m. 26 UNC Asheville at Asheville, N.C. 7 p.m. 27 Lexington, Va. 7 p.m. 28 Charleston Southern Lexington, Va. 7 p.m. 29 Gardner-Webb Lexington, Va. 7 p.m. 20 Coastal Carolina Lexington, Va. 7 p.m. 21 Coastal Carolina Lexington, Va. 7 p.m. 22 Lexington, Va. 7 p.m. 23 Lexington, Va. 7 p.m. 24 Lexington, Va. 7 p.m. 25 Liberty Lexington, Va. 7 p.m. 26 Campbell Lexington, Va. 7 p.m. 27 Lexington, Va. 7 p.m. 28 Lexington, Va. 7 p.m. 29 Lexington, Va. 7 p.m. 20 Campbell Lexington, Va. 7 p.m.	18	Virginia Tech - ESPN3	at Blacksburg,Va.	7 p.m.										
Section	20	Bridgewater College		7 p.m.										
Selon Selo	27	William & Mary	at Williamsburg, Va.	7 p.m.										
7 Wright State Lexington, Va. I p.m. 9 Virginia University of Lynchburg Lexington, Va. 7 p.m. 19 East Carolina at Greenville, N.C. 7 p.m. 30 Clemson - ESPN3 at Clemson, S.C. 7 p.m. JANUARY 4 Washington College Lexington, Va. I p.m. 8 Longwood * Lexington, Va. 7 p.m. 11 Liberty * Lexington, Va. I p.m. 15 Radford * at Radford, Va. 7 p.m. 18 Campbell * at Buies Creek, N.C. 2 p.m. 22 High Point * Lexington, Va. 7 p.m. 25 Winthrop * - ESPN3 at Rock Hill, S.C. 4 p.m. 26 UNC Asheville * at Asheville, N.C. 7 p.m. 31 Presbyterian * Lexington, Va. 7 p.m. 4 Exington, Va. 7 p.m. 5 Gardner-Webb * at Boiling Springs, N.C. TBA 8 Charleston Southern * Lexington, Va. I p.m. 12 Coastal Carolina * Lexington, Va. 7 p.m. 15 Liberty * - LFSN at Lynchburg, Va. 7 p.m. 16 Campbell * Lexington, Va. 7 p.m. 17 Campbell * Lexington, Va. 7 p.m. 18 Lexington, Va. 7 p.m. 19 Campbell * Lexington, Va. 7 p.m. 19 Campbell * Lexington, Va. 7 p.m.	DEC													
9 Virginia University of Lynchburg Lexington, Va. 7 p.m. 19 East Carolina at Greenville, N.C. 7 p.m. 30 Clemson - ESPN3 at Clemson, S.C. 7 p.m. JANUARY 4 Washington College Lexington, Va. 7 p.m. 11 Liberty * Lexington, Va. 1 p.m. 15 Radford * at Radford, Va. 7 p.m. 16 Campbell * at Buies Creek, N.C. 2 p.m. 22 High Point * Lexington, Va. 7 p.m. 25 Winthrop * - ESPN3 at Rock Hill, S.C. 4 p.m. 26 UNC Asheville * at Asheville, N.C. 7 p.m. 27 Jenn Lexington, Va. 7 p.m. 28 UNC Asheville * at Asheville, N.C. 7 p.m. 29 Jenn Lexington, Va. 7 p.m. 20 Lexington, Va. 7 p.m. 21 Liberty * Lexington, Va. 7 p.m. 22 Lexington, Va. 7 p.m. 23 Lexington, Va. 7 p.m. 24 Lexington, Va. 7 p.m. 25 Cardner-Webb * at Boiling Springs, N.C. TBA 28 Charleston Southern * Lexington, Va. 1 p.m. 29 Lexington, Va. 7 p.m. 20 Lexington, Va. 7 p.m. 21 Coastal Carolina * Lexington, Va. 7 p.m. 22 Campbell * Lexington, Va. 7 p.m. 23 Lexington, Va. 7 p.m. 24 Lexington, Va. 7 p.m. 25 Liberty * - LFSN at Lynchburg, Va. 7 p.m. 26 Lexington, Va. 7 p.m. 27 Radford * Lexington, Va. 7 p.m.	3													
19 East Carolina at Greenville, N.C. 7 p.m. 30 Clemson - ESPN3 at Clemson, S.C. 7 p.m. JANUARY 4 Washington College Lexington, Va. 1 p.m. 8 Longwood * Lexington, Va. 7 p.m. 11 Liberty * Lexington, Va. 1 p.m. 15 Radford * at Radford, Va. 7 p.m. 18 Campbell * at Buies Creek, N.C. 2 p.m. 22 High Point * Lexington, Va. 7 p.m. 25 Winthrop * - ESPN3 at Rock Hill, S.C. 4 p.m. 28 UNC Asheville * at Asheville, N.C. 7 p.m. 31 Presbyterian * Lexington, Va. 7 p.m. FEBRUARY 5 Gardner-Webb * at Boiling Springs, N.C. TBA 8 Charleston Southern * Lexington, Va. 1 p.m. 12 Coastal Carolina * Lexington, Va. 7 p.m. 15 Liberty * - LFSN at Lynchburg, Va. 7 p.m. 19 Campbell * Lexington, Va. 1 p.m. <	7													
ANUARY 4 Washington College B Lexington, Va. I p.m. B Longwood * Lexington, Va. I p.m. ILiberty * Lexington, Va. I p.m. IS Radford * at Radford, Va. IS Campbell * at Buies Creek, N.C. IS Winthrop * - ESPN3 IN UNC Asheville * at Asheville, N.C. IN Presbyterian * Lexington, Va. I p.m. IEBUARY IN UNC Asheville * at Asheville, N.C. IN Presbyterian * Lexington, Va. IN PRESERVAN IN I	9			7 p.m.										
ANUARY	19													
Washington College	30 Clemson - ESPN3 at Clemson, S.C. 7 p.m.													
8 Longwood * Lexington, Va. 7 p.m. 11 Liberty * Lexington, Va. 1 p.m. 15 Radford * at Radford, Va. 7 p.m. 18 Campbell * at Buies Creek, N.C. 2 p.m. 22 High Point * Lexington, Va. 7 p.m. 25 Winthrop * - ESPN3 at Rock Hill, S.C. 4 p.m. 28 UNC Asheville * at Asheville, N.C. 7 p.m. 31 Presbyterian * Lexington, Va. 7 p.m. FEBRUARY 5 Gardner-Webb * at Boiling Springs, N.C. TBA 8 Charleston Southern * Lexington, Va. 1 p.m. 12 Coastal Carolina * Lexington, Va. 7 p.m. 15 Liberty * - LFSN at Lynchburg, Va. 7 p.m. 19 Campbell * Lexington, Va. 7 p.m. 22 Radford * Lexington, Va. 1 p.m.	_													
11 Liberty * Lexington, Va. 1 p.m. 15 Radford * at Radford, Va. 7 p.m. 18 Campbell * at Buies Creek, N.C. 2 p.m. 22 High Point * Lexington, Va. 7 p.m. 25 Winthrop * - ESPN3 at Rock Hill, S.C. 4 p.m. 28 UNC Asheville * at Asheville, N.C. 7 p.m. 31 Presbyterian * Lexington, Va. 7 p.m. FEBRUARY 5 Gardner-Webb * at Boiling Springs, N.C. TBA 8 Charleston Southern * Lexington, Va. 1 p.m. 12 Coastal Carolina * Lexington, Va. 7 p.m. 15 Liberty * - LFSN at Lynchburg, Va. 7 p.m. 19 Campbell * Lexington, Va. 7 p.m. 22 Radford * Lexington, Va. 1 p.m.	4													
15 Radford * at Radford, Va. 7 p.m. 18 Campbell * at Buies Creek, N.C. 2 p.m. 22 High Point * Lexington, Va. 7 p.m. 25 Winthrop * - ESPN3 at Rock Hill, S.C. 4 p.m. 28 UNC Asheville * at Asheville, N.C. 7 p.m. 31 Presbyterian * Lexington, Va. 7 p.m. FEBRUARY 5 Gardner-Webb * at Boiling Springs, N.C. TBA 8 Charleston Southern * Lexington, Va. 1 p.m. 12 Coastal Carolina * Lexington, Va. 7 p.m. 15 Liberty * - LFSN at Lynchburg, Va. 7 p.m. 19 Campbell * Lexington, Va. 7 p.m. 22 Radford * Lexington, Va. 1 p.m.		Longwood *												
18 Campbell * at Buies Creek, N.C. 2 p.m. 22 High Point * Lexington, Va. 7 p.m. 25 Winthrop * - ESPN3 at Rock Hill, S.C. 4 p.m. 28 UNC Asheville * at Asheville, N.C. 7 p.m. 31 Presbyterian * Lexington, Va. 7 p.m. FEBRUARY 5 Gardner-Webb * at Boiling Springs, N.C. TBA 8 Charleston Southern * Lexington, Va. 1 p.m. 12 Coastal Carolina * Lexington, Va. 7 p.m. 15 Liberty * - LFSN at Lynchburg, Va. 7 p.m. 19 Campbell * Lexington, Va. 7 p.m. 22 Radford * Lexington, Va. 1 p.m.														
22 High Point * Lexington, Va. 7 p.m. 25 Winthrop * - ESPN3 at Rock Hill, S.C. 4 p.m. 28 UNC Asheville * at Asheville, N.C. 7 p.m. 31 Presbyterian * Lexington, Va. 7 p.m. FEBRUARY 5 Gardner-Webb * at Boiling Springs, N.C. TBA 8 Charleston Southern * Lexington, Va. 1 p.m. 12 Coastal Carolina * Lexington, Va. 7 p.m. 15 Liberty * - LFSN at Lynchburg, Va. 7 p.m. 19 Campbell * Lexington, Va. 7 p.m. 22 Radford * Lexington, Va. I p.m.														
25 Winthrop * - ESPN3 at Rock Hill, S.C. 4 p.m. 28 UNC Asheville * at Asheville, N.C. 7 p.m. 31 Presbyterian * Lexington, Va. 7 p.m. FEBRUARY 5 Gardner-Webb * at Boiling Springs, N.C. TBA 8 Charleston Southern * Lexington, Va. 1 p.m. 12 Coastal Carolina * Lexington, Va. 7 p.m. 15 Liberty * - LFSN at Lynchburg, Va. 7 p.m. 19 Campbell * Lexington, Va. 7 p.m. 22 Radford * Lexington, Va. I p.m.														
28 UNC Asheville * at Asheville, N.C. 7 p.m. 31 Presbyterian * Lexington, Va. 7 p.m. FEBRUARY 5 Gardner-Webb * at Boiling Springs, N.C. TBA 8 Charleston Southern * Lexington, Va. 1 p.m. 12 Coastal Carolina * Lexington, Va. 7 p.m. 15 Liberty * - LFSN at Lynchburg, Va. 7 p.m. 19 Campbell * Lexington, Va. 7 p.m. 22 Radford * Lexington, Va. 1 p.m.														
31 Presbyterian * Lexington, Va. 7 p.m. FEBRUARY 5 Gardner-Webb * at Boiling Springs, N.C. TBA 8 Charleston Southern * Lexington, Va. I p.m. 12 Coastal Carolina * Lexington, Va. 7 p.m. 15 Liberty * - LFSN at Lynchburg, Va. 7 p.m. 19 Campbell * Lexington, Va. 7 p.m. 22 Radford * Lexington, Va. I p.m.														
FEBRUARY 5 Gardner-Webb * at Boiling Springs, N.C. TBA 8 Charleston Southern * Lexington, Va. I p.m. 12 Coastal Carolina * Lexington, Va. 7 p.m. 15 Liberty * - LFSN at Lynchburg, Va. 7 p.m. 19 Campbell * Lexington, Va. 7 p.m. 22 Radford * Lexington, Va. I p.m.														
5 Gardner-Webb * at Boiling Springs, N.C. TBA 8 Charleston Southern * Lexington, Va. I p.m. 12 Coastal Carolina * Lexington, Va. 7 p.m. 15 Liberty * - LFSN at Lynchburg, Va. 7 p.m. 19 Campbell * Lexington, Va. 7 p.m. 22 Radford * Lexington, Va. I p.m.			Lexington, Va.	7 p.m.										
8 Charleston Southern * Lexington, Va. I p.m. 12 Coastal Carolina * Lexington, Va. 7 p.m. 15 Liberty * - LFSN at Lynchburg, Va. 7 p.m. 19 Campbell * Lexington, Va. 7 p.m. 22 Radford * Lexington, Va. I p.m.	_													
12 Coastal Carolina * Lexington, Va. 7 p.m. 15 Liberty * - LFSN at Lynchburg, Va. 7 p.m. 19 Campbell * Lexington, Va. 7 p.m. 22 Radford * Lexington, Va. I p.m.														
15Liberty * - LFSNat Lynchburg, Va.7 p.m.19Campbell *Lexington, Va.7 p.m.22Radford *Lexington, Va.I p.m.														
19Campbell *Lexington, Va.7 p.m.22Radford *Lexington, Va.I p.m.			S 1											
22 Radford * Lexington, Va. I p.m.														
26 High Point * at High Point, N.C. 7 p.m.			S 1											
44 A B 40 L		<u> </u>	at High Point, N.C.	7 p.m.										
MARCH	_		, F 11 17	4 30										
I Longwood * at Farmville,Va 4:30 p.m.	١.	Longwood *	at Farmville, Va	4:30 p.m.										
March 5 - March 9			AA awah Q											
Big South Championship * - Big South Conference Game All Times Eastern -	* •			torn										
Full broadcast schedule TBA														

On Preseason Practice up to

"I think our freshmen have played a little bit better in preseason practice than I thought they would. QI Peterson has been awesome and really good every practice and has been putting pressure on the team he's opposing. He's not a tall guy, but he has length and is very quick. Craig Hinton is very athletic and we knew that, but he's making three's and playing well and Trey (Chapman) and Julian (Eleby) have found their way, too. D.J. Covington has been healthy which is a good thing when he is

close to 100%, but Rodney had his hand broken in September and we just got him back for practice this week. Brian Brown had a good summer and has gotten better and JordanWeethee is much more mobile than I thought he would be at this point. When his shots start falling he will get his confidence back and that will be a good thing."

On replacing Stan Okoye:

"I told the guys the first day of practice that it's going to have to be done by committee. That was the way we approached it when we lost Reggie Williams (2-time NCAA leading scorer) in 2009. One guy can't replace him and it has to be a collective effort. That 2008-09 team really bought into that. We had a good freshman class that year and also a really good sophomore in Austin Kenon and that team won 24 games. I see some similarities with this group with a good freshman class and a sophomore in Jordan Whethee and some proven seniors in D.J. Covington and Rodney Glasgow. I would certainly like the same results as '09, but going in this team is facing a similar situation."

On building team chemistry in preseason:

"Six guys on our roster had never had a college practice until three weeks ago. So it is certainly new for them. They do have some toughness to them which is good. They battle right through the practices. We've had to throw QJ (Peterson) into the fire with the injury to Rodney (Glasgow), and he is more or less a combo guard and we've had to play him exclusively at the point guard position and he's adjusted well to that. That bodes well for the future.



Jordan Weethee

We'll also get to pair QJ and Rodney together some . If DJ (Covington)stays healthy, that's the key. Jarid Watson has progressed nicely during practice. Phillip Anglade has been limited from practice with a stress fracture so our interior guys situation right now is one healthy - one not healthy, so that's kind of been a committee also. Just getting everybody on the same page is a huge thing this time of year."

On scoring production and rebounding:

"I think it will be spread around. Our emphasis will be paint touches and getting the ball into DJ - paint touches in general - either with the dribble or the pass, but it opens up more things and inside-out threes will shoot at a higher percentage. We certainly want DJ to touch it if not every trip down the floor, then every other trip down the floor and give him opportunities. I think the scoring is going to be balanced. My biggest fear is where are we going to get the rebounds and that's going to have to be collective effort and our guards are going to have to help with that. Gang rebounding has been a theme of fall practice and better offensive rebounding. We put up a chart in the locker room on where we were deficient last year and what we had to do to be better in our league.


Rebounding was certainly one of them. We are never going to outrebound teams just because of our size and the way we play, but we do have to get better at it. I think we have better shooters on the team with the freshmen we have. They have certainly proved that with the shooting drills we've done. Once we get in game competition, we'll see. But we definitely can't shoot 33% with as many 3's as we shoot. We need to shoot a higher percentage."

On the schedule:

"The All-Military Classic is good for our guys and we've had that date marked getting better throughout the preseason non-conference schedule. It certainly should bring some excitement to Lexington. There are some natural rivalries there and hopefully we will be playing in our second championship if we take care of business on that Friday afternoon. It will be Veterans Day and Founders Day weekend and should be a big event for all of Lexington. Our non-conference schedule is the toughest that's been in place since I've been here. Some of the home-and -home non-guarantee games are with teams that are picked to contend in their league - like Elon and Wright State, and William and Mary is going to be picked in the top half of the Colonial Athletic



Then you add in three ACC schools (Wake Forest, Virginia Tech, Clemson) and East Carolina which won a school record number of games last year. So it makes for a difficult preseason. And in the All-Military, anything can happen. We will be on our home floor but ,with those rivalries it is certainly a challenge and it comes down to who plays well."




D.J. Covington

PERSONNEL BREAKDOWN

STA	ARTERS RETURN	ING (3)):	'12-'1	3 Seas	on Sta	ats
#	Player	Pos.	Ht.	PPG		APG	
I	Rodney Glasgow	G	5-10	11.7	2.5	4.8	
3	Brian Brown	G	5-11	8.5	2.1	1.0	
24	D.J. Covington	С	6-9	15.0	7.2	0.8	
STA	ARTERS LOST (2)	:		'12-'1	3 Seas	on S ta	ats
<u>11</u>	Stan Okoye	F	6-6	21.5	9.4	2.7	
30	Nick Gore	F	6-6	4.9	4.4	2.4	
ОТ	HER RETURNERS	S (6):		'12-'1	3 Seas	on S ta	ats
4	Christian Burton	G	5-10	1.5	0.8	0.3	
5	Drew Absher	G	5-10	0.5	0.5	0.3	
23	Tim Marshall	G	6-3	6.5	1.4	0.5	
32	Phillip Anglade	F	6-5	2.9	2.9	0.6*	
34	Jarid Watson	С	6-7	1.6	1.3	0.3	
40	Jordan Weethee	F	6-6	6.6	2.2	0.8 ('	II-I2 numbers)
NE	WCOMERS (6):						
12	Ot Elmore	G	6-3				
15	Trey Chapman	F	6-6				
21	Tyrell Mason	G	6-3				
22	QJ Peterson	G	6-0				
25	Craig Hinton	F	6-7				
35	Julian Eleby	F	6-6				
*-BI	ocks Per Game						

Head Coach Duggar Baucom



uggar Baucom begins his ninth season as head coach of VMI Basketball. Since taking over the program, he has injected a brand of fast-paced, high-scoring hoops that has brought the team success on the court and wide-spread acclaim off the court.

Three times in the past seven seasons, VMI has advanced to the Big South Conference finals and, in the process, come within one win of the NCAA Tournament. The Keydets have also led the NCAA in scoring for five straight years during Baucom's tenure, a run that ended just last season, and VMI also had the nation's leading scorer donning their uniform for two seasons. In addition, the 2008-09 team's 24 wins were the second-most in school history, trailing only the 1976-77 team that advanced to the NCAA Tournament's "Sweet 16", and VMI's second-place finish in the Big South was easily its best since joining the circuit in 2003-04.

Since transitioning to the current offensive system, the VMI record books and undergone a major facelift as 77 school individual, team and facility records been rewritten in the Baucom era. The VMI head man has earned multiple contract extensions during his time in Lexington, and has proved himself worthy of such by leading his team to three conference tournament finals and becoming the second-winningest coach in Keydet basketball history.

2011-12 saw the Keydets produce perhaps their most stunning Big South Tournament run, a push that included wins over Radford (at Cameron Hall), Winthrop and Coastal Carolina, the latter coming just days after Coastal defeated VMI by 17 on the Keydets' senior day at Cameron Hall. The Winthrop victory put a #7 VMI team into the conference finals. The senior class from the 2011-12 squad finished its career with 69 wins, making it the winningest such VMI basketball class in some three decades.

The previous season saw the Keydets win 18 games and advance to the second round of the Big South Championship. Those wins included a first round tournament win over Winthrop, VMI's second home conference tournament win in three years after not having hosted a postseason game in the 31 years prior. Senior Austin Kenon graduated as the Institute's all-time leading three-point shooter, and the #5 scorer in program history as well.

One of Baucom's high points was the 2008-09 breakthrough campaign, which began with a win that was described by renowned author John Feinstein as "pretty high on the all-time stunners list".VMI entered the hallowed halls of Rupp Arena and walked away with a historic, III-103 win over Kentucky in front of a silenced crowd of 22,579.That victory kick-started an unforgettable campaign that saw the Keydets profiled in Sports Illustrated, ESPN The Magazine and the New York Times, along with several other major media outlets, all while winning 10 more games than the previous season and advancing to the program's second Big South Championship Final in three seasons. The season saw Baucom honored as the 2009 National Association of Basketball Coaches (NABC) District 3 Coach of the Year, while he was also among 10





finalists for the Hugh Durham Award, given annually to the nation's top mid-major coach.

The Keydets' investment in the high-octane approach paid immediate dividends when Baucom and staff rolled out the strategy two weeks before the 2006-07 season opener. The results were astounding. Using an up-tempo system for most of the season, the Keydets won the most games (14) in nine years and advanced to the championship game of the Big South Tournament. The Keydets also set new NCAA season marks in three-pointers, both made and attempted, 3-pointers made per game and steals.

VMI was declared the 2006-07 stat champion in four team categories and two individual categories. The Keydets ranked first in Division I in scoring offense (100.9 PPG), three point field goals (13.4) made per game, assists per game (14.8), and steals per game (13.4).

Individually, junior forward Reggie Williams was declared the scoring champion in Division I after averaging 28.1 points per game. Sophomore guard Travis Holmes captured the steals per game statistical championship with 3.4 per game.

Records fell in bunches that season as well, as by season's end, nearly 75 records ranging from the VMI school annals to opponent facility marks had fresh ink on them.

During the campaign, Baucom's program garnered national recognition for their astounding offensive numbers as media outlets from all across the country wanted to tell the story. The New York Times, ESPN.com and Sports Illustrated.com were just some of the national outlets who featured Keydet basketball.

By leading VMI to the Big South Finals where they fell to eventual champion Winthrop by a slim three-point margin, Baucom guided the Keydets to a conference championship game setting for the first time since 1988.

Baucom became the 29th head basketball coach of the Virginia Military Institute on April 12, 2005, bringing impressive credentials from Tusculum College in Greenville, Tennessee, where he directed the NCAA Division II Pioneers to back-to-back winning seasons including a conference regular season and conference tournament championship. In two seasons at Tusculum, Baucom compiled a mark of 37-19. In 2004-05, the Pioneers finished 18-11 on the year to post their fourth straight winning season. Tusculum caught fire in the postseason as the Pioneers won their first Food Lion South Atlantic Conference Tournament title, while earning the program's first-ever NCAA Tournament berth. Tusculum was eliminated in the South Atlantic Regional quarterfinals, falling 91-88 in overtime to top-seeded and No. 3 Bowie State University.

While at Tusculum, Baucom mentored three All-South Atlantic Conference selections in Brad Hawks (2003-04, 2004-05), Drew Harmon (2003-04) and Greg McIntosh (2004-05). Baucom was named Tusculum's head coach in August, 2003, and guided the squad in his debut season to a 19-8 record while capturing TC's first-ever South Atlantic Conference

BAUCOM QUICK HITS

PERSONAL:

Name: Duggar Baucom Hometown: Charlotte, N.C. Education: UNC Charlotte '95 Son:Travis - UNC Wilmington '07

PROFESSIONAL EXPERIENCE:

Head Coach - Virginia Military Institute, Lexington, Va. (2005-Pres.)

Head Coach - Tusculum College, Greenville, Tenn. (2003-05)

Assistant Coach - Western Carolina, Cullowhee, N.C. (2000-03)

Assistant Coach - Northwestern State, Natchitoches, La. (1998-99)

Assistant Coach - Mars Hill College, Mars Hill, N.C. (1996-98)

Assistant Coach - Davidson College, Davidson, N.C. (1995-96)

Head Coach - Charlotte Royals (AAU) (1992-95)

Varsity Coach - North Mecklenburg High School, Charlotte, N.C. (1991-95)

Junior Varsity Coach - North Mecklenburg High School, Charlotte, N.C. (1987-1991)



Men's Basketball Championship. It was also Tusculum's best basketball record since the Pioneers became a NCAA Division II member. Baucom was named 2004 South Atlantic Conference Coach of the Year.

Baucom was well familiar with VMI basketball prior to his arrival, having served as an assistant at two Southern Conference schools when the Keydets competed in the SoCon. He made his collegiate coaching debut in 1995-96 at Davidson College where he served as an assistant coach with the Wildcats. Davidson had a banner season posting a 25-5 tally sheet while claiming a Southern Conference championship with a 14-0 league mark. The Wildcats were ranked fourth in the nation in scoring margin (+15.0) as they advanced to the National Invitational Tournament.

Baucom also served three seasons as an assistant coach at SoCon member Western Carolina University. While at the Cullowhee, N.C. school, he directed the Catamounts' recruiting efforts and landed several top players including guard Kevin Martin, who was a 2004 first round draft pick of the


Sacramento Kings.

Baucom also served as an assistant coach at Northwestern (La.) State in 1998-99 where he implemented a skill development program for perimeter players while directing scouting and coordination of recruiting visits for the Demons. He served the prior three seasons (1996-98) at Mars Hill College where he held a variety of duties including scouting, film exchange, recruiting coordination and the development of Mars Hill's strength and conditioning program.

The Charlotte, N.C. native has over 20 years basketball coaching experience on the collegiate and scholastic level. He started his career as a junior varsity coach at North Mecklenburg High School in Charlotte, N.C. He was later promoted to the varsity coaching staff in 1991 and served in that capacity until 1995 when he left prep coaching for the collegiate ranks. While a prep coach, he also served as head coach of the Amateur Athletic Union's Charlotte Royals from 1992-95, which included his team advancing to the AAU National Tournament.



Associate Head Coach Daniel Willis





THE WILLIS FILE

PERSONAL:

Name: Daniel Willis Hometown: Hickory, N.C.

Education: Lenoir-Rhyne '01

PROFESSIONAL EXPERIENCE:

Associate Head Coach

VMI, Lexington, Va. (2007-present)

Assistant Coach

VMI, Lexington, Va. (2005-07)

Assistant Coach

Tusculum College, Greenville, Tenn. (2004-05)

Assistant Coach

Western Carolina University, Cullowhee, N.C. (2003-04)

Graduate Assistant Coach

Western Carolina University, Cullowhee, N.C. (2001-03)

Daniel Willis, who has coached under Duggar Baucom for 11 seasons, begins his ninth season on the VMI staff. Willis spent his first two seasons at the Institute as an assistant coach before being promoted to associate head coach prior to the 2007-08 campaign.

Willis was instrumental in installing the up-tempo style of play the Keydets have employed each of the past three seasons, a style that produced the nation's leading scoring team three years running, two appearances in the conference finals and a two-time national scoring champion (Reggie Williams).

Thrown into the fire in his first season at the Institute, Willis filled in admirably for Baucom in 2005-06 when the head coach was sidelined for seven games in January. Willis guided the Keydets to conference wins over Coastal Carolina and Liberty.

"Daniel has worked very hard and has great ownership of this program," offered VMI head coach Duggar Baucom. "I have been fortunate to have him by my side for the last several years. He is going to be a great head coach in the near future."

Willis previously coached with Baucom at Tusculum, and played a key role in the Pioneers' memorable run in 2004-05. Tusculum finished 18-11 on the year to post its fourth straight winning season and the Pioneers caught fire in the postseason - winning their first South Atlantic Conference Tournament title while earning the program's first-ever NCAA Tournament berth.

Willis handled a wide array of duties as Baucom's right-hand man at Tusculum. Willis served as the program's recruiting coordinator, prepared scouting reports and game strategies for every game, organized budget including travel, recruiting, and purchasing, and coordinated and instructing player development sessions. Willis also monitored the team's academic progress and was the summer and fall camp director.

Willis graduated from Lenoir-Rhyne College in Hickory, N.C. in 2001 with a B.S. in Sports Management and minor in Business Administration. He is the South Atlantic Conference's all-time leading scorer, and was a consensus All-American guard at Lenoir-Rhyne College, where he recorded 1,980 points with the Bears from 1997-01. Willis also worked with fellow Lenoir-Rhyne alumnus and Hickory native Rick Barnes at the University of Texas for three summers.

Prior to his stint at Tusculum, Willis previously served as an assistant coach for three seasons at Southern Conference member Western Carolina University and faced VMI when the Keydets were members of the SoCon. Baucom and Willis served together on the WCU coaching staff as assistants from 2001-03. Willis spent his first two seasons at the Cullowhee, N.C. school as a graduate assistant coach while earning a master's degree, then moved to full-time status on the Catamount staff in 2003-04.

Willis, a native of Hickory, N.C., garnered All-American honors at Lenoir-Rhyne in 2000-01 from three different organizations, including National Association of Basketball Coaches/NCAA Division II All-American Second Team, Daktronics/NCAA II All-American Second Team and the Lutheran Brotherhood College All-American First Team. He averaged a SAC record 24.4 points per game that season, which was third best in the nation that year. He was named SAC Player of the Year, SAC Male Athlete of the Year and Lenoir-Rhyne Athlete of the Year. Willis, a three-time All-SAC performer, also holds conference records in points in a season (660), career free throws made (543), free throws made in a season (195), career free throw attempts (684) and free throw attempts in a season (241).

Willis married the former Tiffany Myers in May of 2010, and their first child, daughter Lexi, was born in 2012.

Coaching Staff



Jason ALLISON

ASSOCIATE COACH -RECRUITING COORD. NINTH SEASON LIBERTY '99

Jason Allison, a former Big South player in the collegiate ranks, begins his ninth season as a coach on the VMI staff. He was recently promoted to the position of Associate Coach - Recruiting Coordinator.

While at VMI, Allison has played a key role in all facets of the VMI Basketball program, serving as recruiting coordinator and assisting with player development. He has been a part of the prestigious offensive numbers the Keydets have put up each of the past several seasons, and worked with two-time individual scoring champion Reggie Williams '08 during that time.

"Jason has been vital in helping us land quality cadet-athletes at VMI," added Baucom. "He has been able to identify and recruit young men that have excelled on the court, in the classroom and in the Corps while advancing our program significantly. I am very blessed to work with such a hard working, talented staff."

Allison came to VMI after serving two years at King College in Bristol, Tenn. Allison was the Tornados' recruiting coordinator for both the varsity and junior varsity teams.

While on the staff at King College, Allison coached two all-conference players and one all-freshman team performer. The 2003-04 squad finished as co-regular season champs and made an NAIA national tournament appearance.

Prior to his stint at King, Allison coached at Gaston Day School in Gastonia, N.C. where he served as the assistant men's coach during the 2002-2003 season. Gaston Day reached the Final Four of the state tournament and compiled a 28-4 mark.

Allison played for Liberty University from 1995-1998 where he was a part of a Big South Regular season title in 1997 and a part of the best team in Liberty history with a record of 23-9.

Allison began his coaching career at Lynchburg Christian Academy at the age of 22. While completing his degree he served as the head coach of the junior varsity team and assistant to the varsity during the 1998-1999 season. From there, he was an assistant coach at Lees-McRae College in Banner Elk, N.C. during the 1999-2000 season.

Allison, a native of Lincolnton, N.C., received his bachelor's degree in Physical Education from Liberty University in 1999. Allison is married to the former Hope McLaughlin. The couple has a six-year-old son, Riley and their second child, Ryder, is now three.





Ryan MATTOCKS

ASSISTANT COACH
SECOND SEASON
DUKE '11

Assistant coach Ryan Mattocks begins his second year at the Institute in 2013-14. His primary duties include assisting the staff with practice and game preparation, scouting, recruiting, and player development. Mattocks also coordinates team travel and oversees study hall during the academic year.

"We are very pleased to have Ryan join our VMI basketball family," said Baucom. "He brings a tremendous amount of energy and enthusiasm to our program. His work ethic and skill set are a perfect fit for us."

A native of Roanoke, Va., Mattocks joined the program after graduating from Duke University in December of 2011 with a BA in History. He served as a student-manager for the Blue Devil men's team for the '98-'99 campaign while rooming with NBA journeyman Corey Maggette (Charlotte Bobcats). Mattocks also volunteered in the basketball office during the 2000-2001 season which saw Duke capture its third National Championship under legendary coach Mike Krzyzewski. During his time in the program, he worked hands-on with five future NBA lottery picks.

Mattocks served as an assistant coach at the high school level in North Carolina for five years, including stints at Apex ('07-'11) and Southern Durham ('06-'07). During that span his teams earned NCHSAA State Playoff nods each year. He helped guide the 2008 Apex team to the Eastern Regional Championship before going down in the State Finals.

Prior to his high school coaching experience, Mattocks found success as the head man at various levels, including leading his Raleigh Elite team to State Championships (AAU and USBA).

Most recently writing columns for renowned outlets MaxPreps.com, nbadraft.net, and Phenom Hoop Report, Mattocks brings tremendous passion and energy to Coach Baucom's staff. He is single and resides in Lexington.

2013-14 ROSTERS

ROSTER BREAKDOWN

BY CLASS

Seniors- 3

D.J. Covington Rodney Glasgow Drew Absher

Juniors- 3

Brian Brown Christian Burton Jarid Watson

Sophomores- 3

Phillip Anglade Tim Marshall Jordan Weethee (Redshirt)

Freshmen- 6

Trey Chapman Julian Eleby Ot Elmore Craig Hinton Tyrell Mason QJ Peterson

BY STATE

North Carolina- 5

Drew Absher (Mocksville) Brian Brown (Kings Mountain) Trey Chapman (Greensboro) Julian Eleby (Fayetteville) Jordan Weethee (Greensboro)

Virginia- 4

Christian Burton (Virginia Beach)
D.J. Covington (Virginia Beach)
Tim Marshall (Virginia Beach)
Tyrell Mason (Stafford)

Maryland- 2

Rodney Glasgow (Silver Spring) Jarid Watson (Burtonsville)

New York - I

Phillip Anglade (Long Island)

West Virginia - 2

Ot Elmore (Charleston)
QJ Peterson (Hedgesville)

PRONUNCIATION GUIDE

Phillip **Anglade** - ANN-glade Rodney **Glasgow** - GLASS-go **Jarid** Watson - Jared Jordan **Weethee** - Weeth-e **Duggar** Baucom- Rhymes with sugar

NUMERICAL

#	Player	Pos.	Ht.	Wt.	CI.	Hometown/High School (Previous School)
T	Rodney Glasgow	G	5-10	170	Sr.	Silver Spring, Md./Good Counsel
3	Brian Brown	G	5-11	185	Jr.	Kings Mountain, N.C./Kings Mountain
4	Christian Burton	G	5-10	170	Jr.	Virginia Beach, Va./Kellam
5	Drew Absher	G	5-10	170	Sr.	Mocksville, N.C./Davie County (The Gunnery (Conn.))
12	Ot Elmore	G	6-3	190	Fr.	Charleston, W.Va./South Charleston (Fork Union)
15	Trey Chapman	F	6-6	205	Fr.	Greensboro, N.C./Wesleyan Christian
21	Tyrell Mason	G	6-3	190	Fr.	Stafford, Va./Mountain View
22	QJ Peterson	G	6-0	170	Fr.	Hedgesville, W. Va./Hedgesville (Massanutten Mil.)
23	Tim Marshall	G	6-3	185	So.	Virginia Beach, Va./Landstown
24	D.J. Covington	F	6-9	235	Sr.	Virginia Beach, Va./Norfolk Academy
25	Craig Hinton	F	6-7	195	Fr.	Winston-Salem, N.C./East Forsyth
32	Phillip Anglade	F	6-5	210	So	Long Island, N.Y./Davidson Day School
34	Jarid Watson	С	6-7	215	Jr.	Burtonsville, Md./Springbrook
35	Julian Eleby	G	6-3	190	Fr.	Fayetteville, N.C./Village Christian (Fork Union)
40	Jordan Weethee	F	6-6	210	R-So.	Greensboro, N.C./High Point Christian

ALPHABETICAL


#	Player	Pos.	Ht.	Wt.	CI.	Hometown/High School (Previous School)
5	Drew Absher	G	5-10	170	Sr.	Mocksville, N.C./Davie County (The Gunnery (Conn.))
32	Phillip Anglade	F	6-5	210	So	Long Island, N.Y./Davidson Day School
3	Brian Brown	G	5-11	185	Jr.	Kings Mountain, N.C./Kings Mountain
4	Christian Burton	G	5-10	170	Jr.	Virginia Beach, Va./Kellam
15	Trey Chapman	F	6-6	205	Fr.	Greensboro, N.C./Wesleyan Christian
24	D.J. Covington	F	6-9	235	Sr.	Virginia Beach, Va./Norfolk Academy
35	Julian Eleby	G	6-3	190	Fr.	Fayetteville, N.C./Village Christian (Fork Union)
12	Ot Elmore	G	6-3	190	Fr.	Charleston, W.Va./South Charleston (Fork Union)
1	Rodney Glasgow	G	5-10	170	Sr.	Silver Spring, Md./Good Counsel
25	Craig Hinton	F	6-7	195	Fr.	Winston-Salem, N.C./East Forsyth
23	Tim Marshall	G	6-3	185	So.	Virginia Beach, Va./Landstown
21	Tyrell Mason	G	6-3	190	Fr.	Stafford, Va./Mountain View
22	QJ Peterson	G	6-0	170	Fr.	Hedgesville, W. Va./Hedgesville (Massanutten Mil.)
34	Jarid Watson	С	6-7	215	Jr.	Burtonsville, Md./Springbrook
40	Jordan Weethee	F	6-6	210	R-So.	Greensboro, N.C./High Point Christian

Head Coach-Associate Head Coach-Associate Coach - Recruiting Coord.

Associate Coach - Recruiting Coo Assistant CoachDuggar Baucom (UNC Charlotte '95); Ninth season Daniel Willis (Lenoir-Rhyne '01); Ninth season Jason Allison (Liberty '99); Ninth season Ryan Mattocks (Duke '11), Second season



Player Bios



#24 D.J. Covington

Senior ♦ F/C ♦ 6-9, 235 Virginia Beach, Va. Norfolk Academy

THREE-YEAR LETTERMAN/ECONOMICS AND BUSINESS MAJOR


Voted 2013-14 Big South All-Preseason Team after being named the league's top defender in 2012-13...outstanding inside player who will anchor the Keydet post...appears healthy from back issues that limited his playing time two years ago...a prolific rebounder and shot blocker...has the ability to nail the jumper around the lane...2010-11 Big South Freshman of the Year...Economics and Business major.

2012-13: BSC Defensive Player of the Year...Led BSC in field goal pct. in both overall and conference games...tied for BSC lead in blocks (3.0-8th in nation) and second in conference games...tied for 1st in league in offensive rebounds in both overall and conference games... in rebounding ranked sixth in overall games and fourth in conference games...ranked 10th in league in scoring...had seven block games in wins at ODU and Liberty...had six double-doubles on the year...produced 15 games with 3+ blocks...career-high 31 points with 15 rebounds at Campbell – 14 FG's tied a conference-high in year...scored 25 points with 5 blocks at Longwood...had seven-game stretch in February when he averaged 19.9 points, 8.3 rebounds, 3.0 blocks, and shot 61% from the floor...blocked five shots each against G.Washington, Longwood and UNCA...ranks second at VMI in career blocks per game with 2.1.

2012-13: Was limited by a back injury throughout his sophomore season and appeared in only 24 games and averaged just 15 minutes...came on strong at the end of the year and averaged 7.8 points and 4.3 rebounds in 24 minutes per game during the Big South Tourney while hitting 11 of 16 shots from the floor for 68% and shot 75% from the line (9-12) to help lead VMI to the conference finals...scored in double figures in five games including a season-high 16 points twice against Winthrop January 7 and in the Big South Tournament March 1 when he hit all six shots from the floor, all four free throw attempts, and blocked four Eagle shots...also had 13 points and four rebounds against High Point Jan. 19 and 10 points and six rebounds against Radford Jan. 14.

2010-11: Big South Freshman of the Year and voted top D-1 frosh in Virginia as well as BSC all-freshman team...Led the Big South in blocks per game (2.3) ...Named Big South Player of the Week three times including back-to-back weeks in February...scored in double figures in 12 games including five straight where he averaged 12.6 points over that span...turned in first career-double double with 14 points and 10 rebounds against Liberty Feb. 15...scored a career-high 20 points against HPU 2/10...his 57 blocks rank fifth best all-time on the school single-season list and moved him into 10th on the all-time VMI list in blocks after just one season...blocked a school record nine shots against SVU and blocked five shots each against Winthrop Dec. 2, Radford Jan. 13, and Liberty Feb. 15.

HIGH SCHOOL: Averaged 18 points, 11 rebounds and three blocks at Norfolk Academy in 2009-10 and 15 points, nine rebounds, and two blocks per game his junior season playing both the power forward and center positions...was named First Team All-Tidewater Conference Independent Schools and was All-State honorable mention... was a three-time All-TCIS selection and was named All-Virginia Prep League three times...coached by Eric Acra at Norfolk Academy....was also a standout wide receiver for the Norfolk Academy football team and starred on the AAU BWSL Elite 17 A & B, 16 A, and 15 A basketball teams under Coach Boo Williams.





Top Career Performances

Points - 31, at Campbell, 2/16/13

Rebounds - 15 (2x), Last at Campbell, 2/16/13

3-Point FG Made - 1, at Marist, 2/23/13


Blocked Shots - 9, vs. Southern Va., 11/23/10 (tied-school record)

Assists - 3, at George Washington, 12/22/12

Steals - 4 (2x), Last at Campbell, 2/16/13

Covington's Career Numbers

				3 PT												
YEAR G-GS	MIN-AVG	FG-FGA	PCT	FG-FGA	PCT	FT-FTA	PCT	REB	AVG	AST	TO	BLK	STL	PF-DQ	PTS	AVG
10-11 25-12	620-24.8	96-156	.615	0-0	.000	35-58	.603	133	5.3	6	32	57	15	85-5	227	9.1
11-12 24-9	362-15.1	45-82	.549	0-0	.000	31-39	.795	64	2.7	5	15	16	8	51-1	121	5.0
12-13 31-31	905-29.2	190-339	.560	1-7	.143	83-128	.648	224	7.2	26	64	93	39	93-5	464	15.0
Totals 80-52	1887-23.6	331-577	.574	1-7	.143	149-225	.662	421	5.3	37	111	166	62	229-11	812	10.2



#1 Rodney Glasgow

Senior ♦ G ♦ 5-10, 170 Silver Spring, Md. Good Counsel

THREE-YEAR LETTERMAN/ECONOMICS AND BUSINESS MAJOR

Could contend for all-conference honors...will be counted on for scoring punch this season...a solid performer at point guard and should continue to step up his game as a player and leader...has the ability to change course of game with his dribble-penetration...great quickness and agility...returning three-year starter...Economics and Business Major.

2012-13: Ranked first in the league in assist-turnover ratio in both overall and conference games (2.46/3.19)...ranked fifth in the league in assists in both overall and conference games (4.75/4.70)...ranked 23rd in the conference in scoring (11.7)... was 14th in the conference in 3-pointers per game (1.75) had 18 games of double-figure scoring and averaged 20.5 points per game over the last four contests...scored 22 points in conference quarters against Longwood and finished with 31 points against Charleston Southern in the semifinals...dished out 11 assists against Longwood February 6 and had 10 against the Lancers March 7...had 14 games of five or more assists...scored a career-high 31 points against Charleston Southern in conference semifinals and was 12 of 23 from the field...drained four three-point goals in road games at Coastal Carolina, Radford, and Liberty.

2011-12: Appeared in 19 games as a starter and 22 games overall...was second on the team in assists with 75 averaging 2.5 per game...dished out four or more assists in 10 games...logged a season and career-high 10 assists against Central Penn...opened the season with double figure scoring games in the All-Military Classic with a career-high 17 points against The Citadel and 10 points against Air Force...had back-to-back 15 point games against Central Penn and Milligan and logged a double-double with his 10 assists against Central Penn Dec. 8...had seven points and four assists in back-to-back tournament wins against Coastal Carolina and Winthrop...had three steals against Radford Jan. 26...was 81% from the line on the season (30-37).

2010-11: All-Freshman team...Led the Big South in assist turnover ratio (2.68)...ranked fifth in the conference in assists with 117 assists against just 47 turnovers...racnked 15th in the conference in 3-pointers per game (1.6)dished out 11 assists against Central Penn 11/29 and averaging nearly 4.0 assists per game in conference contests...had nine game with five or more assists last season...had a three-game conference stretch in February (High Point, Radford, Liberty) when he did not commit a turnover in 68 minutes of play...scored in double figures in 12 games including three straight against conference foes when he averaged 14.4 points...shot 37% from 3-point range and hit six 3-pointers at Charleston Southern Feb. 3...pulled down a season-high seven rebounds against Longwood Dec. 11...registered six steals against Winthrop Dec. 2.

HIGH SCHOOL: Was a second team pick in the nationally renowned All-Washington Catholic Athletic Conference....in 2009-10, he averaged 15.6 points, 6.0 assists, and two steals and was named Second Team All-Conference and All-Montgomery County... as a junior, Glasgow averaged 13 points, five assists, and three steals and was also named team Player of the Year...played AAU basketball with Mid-Atlantic Select and won the 2009 MVP Award for the Piggly Wiggly Tournament...coached by Blair Mills at Good Counsel School.





Top Career Performances

Points - 31, vs. Charleston Southern, 3/9/13

Rebounds - 7 (2x), Last vs. Liberty, 1/9/1

3-Point FG Made - 6, at Charleston Southern, 2/5/11

Blocked Shots - 1, at Presbyterian College, 1/5/13

Assists - 11 (2x), Last at Longwood, 2/6/13

Steals - 6, vs. Winthrop, 12/2/10

Glasgow's Career Numbers

•				3 PT												
YEAR G-GS	MIN-AVG	FG-FGA	PCT	FG-FGA	PCT	FT-FTA	PCT	REB	AVG	AST	TO	BLK	STL	PF-DQ	PTS	AVG
10-11 30-29	802-26.7	93-234	.397	47-123	.382	53-71	.746	71	2.4	117	47	0	33	51-0	286	9.5
11-12 27-19	592-21.9	58-140	.414	21-77	.273	30-37	.811	48	1.8	75	36	0	24	50-1	167	6.2
12-13 28-27	851-30.4	106-245	.433	49-130	.377	66-80	.825	70	2.5	133	54	1	36	48-0	327	11.7
Totals 85-75	2245-26.4	257-619	.415	117-330	.355	149-188	.793	189	2.2	325	137	1	93	149-1	780	9.2



#5 Drew Absher

Senior ♦ G ♦ 5-10, 170

Mocksville, N.C.

Davie County/

(The Gunnery (Conn.))

THREE-YEAR LETTERMAN/ECONOMICS AND BUSINESS MAJOR

Has provided the Keydets with all-out effort over career in a reserve role...will give depth to the backcourt...senior who leads by example and will be counted on for leadership this year...Psychology major.

2012-13: Appeared in 13 games...played a season-high eight minutes against Marist and scored three points nailing a trey...scored two points at Wright State...pulled down two rebounds at High Point...logged assists in Central Penn, West Virginia, Shenandoah, and Longwood games..converted one of two free throws against Virginia University of Lynchburg.

2011-12: Played in nine games and had a season-high eight minutes against Charleston Southern Dec. 3...scored two points in both the Charleston Southern and Gardner-Webb February 11...hit both free throw attempts at Gardner-Webb...logged rebounds against Milligan Dec. 10 and Liberty January 10.

2010-11: Appeared in 12 games in a reserve role...shot the ball well every time he got his hands on the ball...for the season he hit 10-of 16 shots from the floor (.625), six-of-11 from 3-point range (.545) and seven-of-eight (87.5%) from the charity stripe...had a career night against Central Penn when in just 16 minutes of action he scored 18 points, converted six-of-seven shots from the floor including three-of-four from long range and nailed three-of-four free throws...converted both free throw attempts against UVA-Wise Dec. 8 and Liberty Jan. 20.

HIGH SCHOOL: Comes to team as recruited walk-on...will give Keydets needed depth in the backcourt....adapts well to the up-tempo system...three-year team captain at Davie County...two-time First Team All-District...two-time All-District and All-Northwest...third-leading scorer in school history...holds school record for three-pointers made...averaged 15.5 points per game and over five assists per contest at The Gunnery, a prestigious prep school in Connecticut.





Top Career Performances

Points - 18, vs. Central Penn, 11/29/10

Rebounds - 2 (2x), Last at High Point, 1/23/13

3-Point FG Made - 3, vs. Central Penn, 11/29/10

Blocked Shots - N/A

Assists - 1 (8x), Last at Longwood, 2/6/13

Steals - 1 (2x), Last vs. Central Penn, 11/29/10

Absher's Career Numbers

					3 PT												
YEAR	G-GS	MIN-AVG	FG-FGA	PCT	FG-FGA	PCT	FT-FTA	PCT	REB	AVG	AST	TO	BLK	STL	PF-DQ	PTS	AVG
10-11	12-0	40-3.3	10-16	.625	6-11	.545	7-8	.875	2	0.2	1	1	0	2	3-0	33	2.8
11-12	9-0	29-3.2	1-10	.100	0-6	.000	2-2	1.000	4	0.4	2	3	0	0	3-0	4	0.4
12-13	13-0	50-3.8	2-10	.200	1-8	.125	1-2	.500	6	0.5	4	5	0	0	2-0	6	0.5
Totals	34-0	119-3.5	13-36	.361	7-25	.280	10-12	.833	12	0.4	7	9	0	2	8-0	43	1.3



#3 Brian Brown

Junior ♦ G ♦ 5-11, 185 Kings Mountain, N.C. Kings Mountain


TWO-YEAR LETTERMAN/CIVIL ENGINEERING MAJOR

A returner starter at shooting guard...can carry a team when he is hot...will be counted on for outside point production beyond the three-point arc...looking to improve consistency this season...good defensive player who takes on tough assignments...a veteran performer who will provide leadership in the backcourt...excellent range that can extend defenses...Psychology major.

2012-13: Played in all 31 games with 29 starts at shooting guard...ranked fourth on the team in scoring with an 8.5 points per game average... averaged 9.2 points in conference games...hit double figures 15 times on the year ...started the season with 20 and 22 points games over the first three contests...ranked fifth in the Big South in 3 pt. Percentage (37%) and sixth in 3-pt. goals per game (2.29) drained 7 of 14 three-pointers in the season opener against The Citadel and added five treys against Central Penn Nov. 13 and Morgan State Dec. I...had four or more three-point goals in eight games during the year...only went to the line 19 times, but hit 16 attempts for an 84% free throw percentage...had season-high seven rebounds in tournament game against Charleston Southern...scored 16 points and went 4 from 8 from 3-point range in win over Elon November 24.

2011-12: Played in 22 games all in reserve...lettered for the first time...scored a career-high 15 points at Gardner-Webb when he hit six of 11 shots and three of seven beyond the arc in 34 minutes played...scored six points against Milligan Dec. 10 including two treys...had four points at Charleston Southern Dec. 3 and went 2-of-3 from the field...scored five points at Longwood Dec. 12.

HIGH SCHOOL: Averaged 22.3 points per game his senior season and pulled down 8.4 rebounds per game...also averaged 3.0 assists and 3.2 steals per game in 2010-11 while scoring 25 or more points in eight games...averaged 19.7 points per game as a junior with 6.1 rebounds, and 3.0 assists...shot 53 percent from the field in 2009-10, including 36 percent from 3-point range.





Top Career Performances

Points - 22, at The Citadel, 11/10/12

Rebounds - 7, vs. Charleston Southern, 3/9/13

3-Point FG Made - 7, at The Citadel, 11/10/12

Assists - 3 (3x), Last at Liberty, 2/26/13

Steals - 3 (2x), Last vs. Liberty, 1/9/13

Brown's Career Numbers

				3 PT												
YEAR G-GS	MIN-AVG	FG-FGA	PCT	FG-FGA	PCT	FT-FTA	PCT	REB	AVG	AST	TO	BLK	STL	PF-DQ	PTS	AVG
11-12 22-0	156-7.1	13-43	.302	7-32	.219	0-0	.000	16	0.7	5	7	0	3	12-0	33	1.5
12-13 31-29	806-26.0	89-233	.382	71-192	.382	16-19	.842	65	2.1	32	24	0	19	44-0	265	8.5
Totals 53-29	962-18.2	102-276	.370	78-224	.348	16-19	.842	81	1.5	37	31	0	22	56-0	298	5.6



#4 Christian Burton

Junior ♦ G ♦ 5-10, 170 Virginia Beach, Va. Kellam


TWO-YEAR LETTERMAN/ECONOMICS AND BUSINESS MAJOR

Has played well at guard in limited opportunities...works hard to contribute any way he can...has good range and is a legitimate threat from the perimeter...will help the depth in the backcourt...International Studies major.

2012-13: Played in 13 games all in reserve...played a season-high 15 minutes at Marist... shot 27% (5-18) from 3-point range...scored in six games including a season-high six points against Virginia University of Lynchburg...had four points including a 3-pointer in the BracketBusters game at Marist...pulled down two rebounds each against Virginia-University-Lynchburg, Shenandoah, and Marist...hit a 3-pointer against West Virginia in his only shot attempt against the Mountaineers.

2011-12: Limited to six early season games because of injury sustained in early January which forced him to the sidelines for the rest of the year...scored his first college point at Charleston Southern Dec. 3...scored a season-high five points against Milligan and hit both shots from the field...logged steals against both Charleston Southern and Milligan...hit two of three free throws on the season.

HIGH SCHOOL: Averaged 11 points per game, three rebounds and three assists senior year at Kellam HS...All-Beach District...graduated with 3.67 GPA...National Honor Society...Historian of HS Monogram Club... father is a submariner, and Christian is pursuing a commission in the Marine Corps.





Top Career Performances

Points - 6, vs. Virginia Univ. of Lynchburg, 12/3/12

Rebounds - 3, vs. Shenandoah, 1/2/13

3 Point FG Made - 2, vs. Virginia Univ. of Lynchburg, 12/3/12

Assists - 2, vs. Virginia Univ. of Lynchburg, 12/3/12 **Steals** - 1 (4x), Last at Charleston Southern, 2/21/13

Burton's Career Numbers

					3 PT												
YEAR (G-GS	MIN-AVG	FG-FGA	PCT	FG-FGA	PCT	FT-FTA	PCT	REB	AVG	AST	TO	BLK	STL	PF-DQ	PTS	AVG
11-12	6-0	11-1.8	2-3	.667	0-1	.000	2-3	.667	2	0.3	0	4	0	2	0-0	6	1.0
12-13	13-0	62-4.8	7-21	.333	5-18	.278	1-7	.143	10	8.0	4	2	0	2	10-0	20	1.5
Totals	19-0	73-3.8	9-24	.375	5-19	.263	3-10	.300	12	0.6	4	6	0	4	10-0	26	1.4



#34 Jarid Watson

Junior ♦ C ♦ 6-7, 215

Burtonsville, Va.

Springbrook

TWO-YEAR LETTERMAN/BIOLOGY MAJOR

Working to make more of a contribution this season after seeing playing time decrease as a sophomore...a tenacious rebounder with inside athleticism that will help the Keydets forwards play with the graduation of Stan Okoye...will give depth to the front line and has experience as both a starter and reserve...Biology major.

2012-13: Played in 21 games averaging 5.1 minutes per game...reached double figures once with 10 points against Shenandoah when he hit five of seven shots from the floor and played a season-high 14 minutes...was three for three from the field against Longwood Feb. 6...blocked two shots against Central Penn Nov. 13.

2011-12: Played in 27 games and started six contests with five coming late in the season...scored a season-high eight points at UNC Asheville Jan. 5 when he hit all four field goal attempts...pulled down a season-high seven rebounds against Gardner-Webb February 11 and six rebounds against Milligan December 10 and Liberty February 14...shot 53.1% on the season...logged 18 blocks including a season-high four rejections in the BracketBusters game against William & Mary February 18.

HIGH SCHOOL: Averaged 12.0 points and 8.0 rebounds and averaged 3.0 blocks per game as a senior...scored in double figures in 12 games in 2010-11 and twice scored a season-high 18 points on a team that posted 22 wins...high school team won two 3A Maryland State Championships during his 3-year varsity career...also played AAU basketball with current Keydet point guard Rodney Glasgow.





Top Career Performances

Points - 8, at UNC Asheville, 1/5/12

Rebounds - 7, at Gardner-Webb, 2/11/12

Blocked Shots - 4, vs. William & Mary, 2/18/12

Assists - 2, vs. Alice Lloyd, 11/15/11

Steals - 1 (6x), Last at Coastal Carolina, 1/19/13

Watson's Career Numbers

					3 PT												
YEAR	G-GS	MIN-AVG	FG-FGA	PCT	FG-FGA	PCT	FT-FTA	PCT	REB	AVG	AST	TO	BLK	STL	PF-DQ	PTS	AVG
11-12	27-6	245-9.1	17-32	.531	0-0	.000	6-15	.400	61	2.3	7	9	18	4	33-0	40	1.5
12-13	21-0	107-5.1	13-23	.565	0-0	.000	7-15	.467	27	1.3	6	10	5	2	15-0	33	1.6
Totals	48-6	352-7.3	30-55	.545	0-0	.000	13-30	.433	88	1.8	13	19	23	6	48-0	73	1.5



#40 Jordan Weethee

R-Sophomore ♦ F ♦ 6-6, 210 Greensboro, N.C. High Point Christian

ONE-YEAR LETTERMAN/PSYCHOLOGY MAJOR


Returns this season after missing last year with a torn ACL...Keydets await his excellent 3-point shooting range which led to several big wins his freshman year...will add proven scoring punch in the years to come...Psychology major.

2012-13: Missed the season due to injury.

2011-12: Played in 33 games all in a reserve role and averaged nearly 15 minutes a game while finishing fifth on the team in scoring with a 6.6 points per game average...shot an astounding 9 of 13 from 3-point range in the Big South tournament to help propel VMI to the finals including five treys in win over Coastal Carolina in quarter-finals...scored a season-high 19 points at Longwood...pulled down a season-high five rebounds against Liberty and Milligan...hit double figures 10 times on the year including 15 points in his college debut against The Citadel Nov. 11...hit five three-pointers against Alice Lloyd on November 15...led the team in 3-point shooting percentage with a 40.3% mark.

HIGH SCHOOL: Averaged 17.9 points per game in 2010-11 with 9.3 rebounds and 2.0 assists...scored a career-high 36 points and also made nine three-pointers in one game against Charlotte Christian...completed his high school career with over 1,500 points and 75 three-point goals...Weethee played for Coach Brandon Clifford and helped his team to 18 wins during his senior year.





Top Career Performances

Points - 19, at Longwood, 12/12/11

Rebounds - 5 (2x), Last vs. Liberty, 1/10/12

3-Point FG Made - 5 (2x), Last vs. Coastal Carolina, 2/29/12

Blocked Shots - 2, vs. Milligan, 12/10/11

Assists - 3 (2x), Last at UNC Asheville, 3/3/12

Steals - 2 (2x), Last vs. Central Penn, 12/8/11

Weethee's Career Numbers

					3 PT												
YEAR	G-GS	MIN-AVG	FG-FGA	PCT	FG-FGA	PCT	FT-FTA	PCT	REB	AVG	AST	TO	BLK	STL	PF-DQ	PTS	AVG
11-12	33-0	485-14.7	76-178	.427	50-124	.403	17-21	.810	71	2.2	26	30	3	8	49-0	219	6.6
12-13								DID	NOT PLA	Y - INJUR'	Y						
Totals	33-0	485-14.7	76-178	.427	50-124	.403	17-21	.810	71	2.2	26	30	3	8	49-0	219	6.6



#32 Phillip Anglade

Sophomore ♦ F ♦ 6-5, 210

Long Island, N.Y.

Davidson Day School

ONE-YEAR LETTERMAN/ECONOMICS AND BUSINESS MAJOR

Should see his role on Keydet frontline grow in 2013-14...will be counted on for inside toughness and rebounding production with the graduation of Stan Okoye...coming off a very promising freshman campaign where he had an impact coming off the bench...could vie for a starting role at power forward...Economics and Business major.

2013-14: Played in all 31 games with five starts...started five consecutive games in February (Radford, Longwood, UNC Asheville, Radford, Campbell) and hit 12 of 14 shots from the floor in that role...played most of the year with an injured hand which affected his shooting especially from the line... averaged 2.9 points and 2.9 rebounds...shot 55% from the floor (38-68)...amassed a season-high I1 rebounds against Army Nov. I1 in the All-Military Classic...pulled down five or more rebounds in seven games...scored season-high eight points against Shenandoah January 2 when he hit all four shots from the floor...scored as season-high 9 points against Virginia University of Lynchburg...had seven rebounds against both Morgan State Dec. I and Longwood Feb. 6. ...blocked two shots at Radford.

HIGH SCHOOL: Helped lead Davidson Day to NCISAA 2A title game, received Most Outstanding Player award after averaging 13 points and 11.9 rebounds...2012 All-State...MVP of 2011 Augusta Christian Tournament and 2011 S.P.A.A. Tournament...All-Tournament for All-Stars Holiday Classic and Charlotte Sports Commission Hardwood Classic.





Top Career Performances

Points - 9, vs. Virginia Univ. of Lynchburg, 12/3/12

Rebounds - 11, vs. Army, 11/11/12

Blocked Shots - 2 (2x), Last at Radford, 1/30/13

Assists - 1, at Longwood, 2/6/13

Steals - 2 (2x), Last vs. Central Penn, 12/8/11

Anglade's Career Numbers

YEAR G-GS	MIN-AVG	FG-FGA	PCT	3 PT FG-FGA	PCT	FT-FTA	PCT	REB	AVG	AST	то	BLK	STL	PF-DQ	PTS	AVG
12-13 31-5	403-13.0	38-68	.559	0-0	.000	15-35	.429	89	2.9	1	9	18	14	41-0	91	2.9
Totals 31-5	403-13.0	38-68	.559	0-0	.000	15-35	.429	89	2.9	1	9	18	14	41-0	91	2.9



#23 Tim Marshall

Sophomore ♦ G ♦ 6-3, 185

Virginia Beach, Va.

Landstown

ONE-YEAR LETTERMAN/ECONOMICS AND BUSINESS MAJOR

Will give the perimeter game depth off the bench and could also contend for a starting role...has good range and is working to develop as a dependable 3-point shooter...looking to improve 3-point percentage consistency...good size for a shooting guard and thrives on the uptempo style of play...switching number to 23 after wearing 35 last season...Economics and Business major.

2012-13: Played in all 31 games his freshman year and averaged 15.3 points per game...ranked fifth on the team in scoring averaging 6.5 points per game...reached double figures scoring in five of the first 12 games the season...converted eight of 10 free throws on his way to a season-high 18 points against Campbell February 16...also tallied 18 points against Shenandoah January 2 when he nailed a season high five 3-pointers in six attempts... hit four of seven trays in a 14-point outing at George Washington...scored in double figures in three consecutive conference games in January (High Point, Gardner-Webb, Radford) averaging 11.8 points and shooting 35% from 3-point range...converted four three-point goals at Charleston Southern Feb. 21 on his way to a 15-point night...had six games of at least four 3-point goals.

HIGH SCHOOL: Averaged 14.6 points and 5.3 rebounds as a senior...First Team All-Beach District and All-Tidewater Honorable Mention...hit 57 three-point field goals...team won Beach District.





Top Career Performances

Points - 18 (2x), Last at Campbell, 2/16/13

Rebounds - 4, at Marist, 2/23/13


3-Point Field Goals - 5, vs. Shenandoah, 1/2/13

Assists - 2 (2x), Last at Virginia Tech, 11/15/12

Steals - 3, vs. Virginia Univ. of Lynchburg, 12/3/12

Marshall's Career Numbers

					3 PT												
YEAR G	G-GS	MIN-AVG	FG-FGA	PCT	FG-FGA	PCT	FT-FTA	PCT	REB	AVG	AST	TO	BLK	STL	PF-DQ	PTS	AVG
12-13 3	31-1	474-15.3	66-199	.332	48-157	.306	21-29	.724	43	1.4	14	25	0	17	45-0	201	6.5
Totals 3	31-1	474-15.3	66-199	.332	48-157	.306	21-29	.724	43	1.4	14	25	0	17	45-0	201	6.5



#15 Trey Chapman

Freshman ♦ F ♦ 6-6, 205 Greensboro, N.C. Wesleyan Christian

HIGH SCHOOL: Played at independent school power house Wesleyan Christian Academy (Greensboro, N.C.) coached by Keith Gatlin...started prep career at Greensboro Day.



#35 Julian Eleby

Freshman ♦ G ♦ 6-3, 190
Fayetteville, N.C.
Village Christian (Fork
Union)

HIGH SCHOOL: Scored 1,154 points and had 610 rebounds over two seasons at Village Christian to become the school's all-time leader in both categories...helped lead his team to a 27-7 record his senior year and was named All-Conference...was named Cape Fear Independent Conference Player of the Year his junior...hit eight three pointers in a game his senior year.



#12 Ot Elmore

Freshman ♦ G ♦ 6-3, 190
Charleston, W.Va.
South Charleston (Fork
Union)

HIGH SCHOOL: Averaged 16.3 points, 7.0 rebounds, and 4 assists per game at South Charleston High School in 2011-12...prepped last year at Fork Union Military Academy...son of Gay Elmore VMI '86 who was a two-time Southern Conference Player of the Year for the Keydets in 1986 and 1987 and finished his career as the school's then all-time leading scorer with 2,422 points – a mark that stood for 22 years.




The Keydets trap during last year's game at George Washington.



Above: Brian Brown and D.J. Covington defend against
Shenandoah.
Below: The VMI coaching staff looks on during the Big South
Championship semifinals.





#25 Craig Hinton

Freshman ♦ F ♦ 6-7, 195
Winston-Salem, N.C.
East Forsyth


HIGH SCHOOL: Averaged 17.0 points, 10.1 rebounds, and shot 59.7% from the floor and was named all-conference...averaged 15 points and 10 rebounds with two blocks per game his junior year for East Forsyth coached by Mike Muse...participated in National High School Slam Dunk competition on Final Four weekend.



#21 Tyrell Mason

Freshman ♦ G ♦ 6-3, 190
Stafford, Va.
Mountain View

HIGH SCHOOL: Named Second Team All-Commonwealth District his senior year and helped Mountain View become the first Stafford County team to win a regional championship...selected to play in the VHSCA East-West game...Scored II points to help lead Mountain View to the championship game title of the Pohanka Tournament...scored 19 points in Mountain View's regular season finale win over Orange.



#22 QJ Peterson

Freshman ♦ G ♦ 6-0, 170

Hedgesville, W.Va.

Hedgesville (Massanutten

Military)

HIGH SCHOOL: Played on the Massanutten Military Academy Prep team coached by Chad Myers in 2013-14... averaged 21 points per game, six rebounds, and four assists per game at Hedgesville High School his senior year of 2011-12 under coach Kelly Church...athletic combo guard.



Above: VMI huddles before playing Virginia Tech at Cassell Coliseum.

Below: Celebration of a win over BSC rival Campbell.



Rodney Glasgow (L) and Phillip Anglade (R) celebrate during a win over Elon at Cameron Hall.



Media Information

The 2013-14 season promises to be an exciting one and we will do everything we can to keep you up to date on the latest with Keydet basketball. If you have a special request or if we can be of further service to you, please don't hesitate to contact us.

WORKING MEDIA: Press and photography passes and parking permits will be supplied to those media outlets regularly covering VMI basketball well in advance of the season. All others are requested to call this office far enough in advance so the tickets can be mailed. Passes may also be left at will call at the Cameron Hall ticket office.

PRESS ROW: All media, both radio networks, and the statistical crew are situated on the east side of the court. Wireless internet access is available for media members on press row.

RADIO: Two telephone lines are already installed for the official visiting station, and a trade-out agreement is desirable. If additional lines are needed, contact VMI Athletic Communications.

GAME INFORMATION: All media covering VMI games will be provided updated statistics on both teams, rosters, and game notes which will include updated conference standings when applicable. Pizza, chocolate chip cookies and drinks will be provided prior to the game.

AFTER THE GAME: A complete statistical package with play-by-play will be available as soon after the game as possible. Both locker rooms are located on the left and right at the bottom of the ramp at the north end of the arena floor. Coaches will be interviewed outside their respective locker rooms and VMI players will be brought out upon request (contact VMI Athletic Communications staff on

press row).

INTERVIEWS: All player and staff interviews must be arranged through the VMI Athletic Communications Office.

DIRECTIONS TO CAMERON HALL:

Most of our annual visitors know how to get to the Keydet home arena, but for those who have never visited the city of Lexington, take

From the East, North, or South: Follow I-81 to Exit 188 B toward Lexington (U.S. 60 west). Follow U.S. 60 west to Nelson Street into town. Turn right at the intersection of Nelson and Main Streets. Follow Main Street .5 mile to the arena on the right.

From the West: Follow I-64 east to Exit 55 (U.S. II) and head south toward Lexington. Follow U.S. II toward Lexington for .5 mile. Stay to the right across the Maury River Bridge and follow U.S. II Business for .3 mile. Cameron Hall will be on your left.

KEYDETS ON THE WEB: Fans and media are encouraged to follow the team on the VMI athletic home page. Timely information on the basketball Keydets will be available to both media and fans alike. The VMI Keydets can be accessed on the world wide web at www.VMIKeydets.com.

ITS VMI, PLEASE: When referring to our athletic teams, it is requested that members of the media refer to this institution as "VMI", or "Virginia Military Institute", not "Virginia Military" or the cryptic "Va. Military". Any help in using the correct moniker would be greatly appreciated. In addition, please do not edit the red, white and yellow colors of the VMI logo traditionally provided.



VMI ATHLETIC COMMUNICATIONS



Wade Branner
Assoc.AD/Athletic Comm.
Basketball Contact
Office: 540-464-7515
Cell: 540-319-1271
Email: brannerwh@vmi.edu

Coverage: Football, Basketball, Rifle, Radio Network, Video Production



Brad Salois
Associate Athletic
Communications Director

Office: 540-464-7015
Cell: 940-642-9865
Email: saloisbj@vmi.edu

Coverage: Baseball, Indoor/Outdoor Track and Field, Cross Country,

Women's Soccer, Swimming and

Diving - Secondary Contact for Basketball and Football



John Stark
Assistant Athletic
Communications Director
Office: 540-464-7514
Cell: 570-809-1946
Email: starkjc@vmi.edu
Coverage: Lacrosse, Men's Soccer,

Wrestling, Water Polo - Secondary

Contact for Baseball and Track and Field

Contact Information

Athletic Department	.540-464-7251
Athletic Dept./Basketball Fax	.540-464-7790
Athletic Media Relations Fax	.540-464-7583
Press Row Phone	.540-463-6725
Basketball Office	.540-464-7384
Websitewww.V	MIKeydets.com

Athletic Communications Mailing Address:

VMI Athletic Communications Office 116 Smith Hall Lexington, VA 24450

Basketball Office Mailing Address:

VMI Basketball Office 204 Cameron Hall Lexington,VA 24450

Keydets on The Air

VMI RADIO NETWORK

Regular season games and tournament action of the 2013-14 Keydets can be heard on 96.7 3WZ, originating in Lexington. Wade Branner, "The Voice of the Keydets", returns to call his 27th season of VMI Basketball.

The pregame show airs 15 minutes before tip-off.

KEYDETS VIDEO AND AUDIO ON DEMAND/BROADCAST

Il VMI basketball home games and Big South Conference contests are available with live video on-demand on the Big South Network at www.bigsouthsports.com. This marks the first basketball season during which the Big South Network is free of charge and also available on mobile devices. Live audio of radio broadcasts is available at www.wrel.com and an alternate feed may be accessed at www.vmikeydets.com. The 2013 VMI basketball broadcast schedule is, at press time, as follows:

Nov. 8 vs. The Citadel - ESPNU Nov. 9 vs. Air Force/Army - ESPN3 Nov. 12 at Wake Forest - ESPN3 Nov. 18 at Virginia Tech - ESPN3

Dec. 30 at Clemson - ESPN3

Jan. 25 at Winthrop - ESPN3

Feb. 15 at Liberty - Liberty Flames Sports Network (LFSN)

KEYDETS ON SOCIAL MEDIA

The VMI Athletic Communications office is currently utilizing several methods to communicate with supporters and media interested in VMI athletics. The staff uses Twitter (@VMISID), the microblogging site, to provide updates at many VMI athletic events, including all home basketball games. Fans are encouraged to use special hashtags to join the discussion for each game. That game's hashtag will be made available in various pre-game materials, as well as on Twitter during the pre-game activities.

CoverItLive is also used to provide live blogs that include user questions at several VMI athletic events throughout the year.







Wade Branner returns to call another season of VMI Basketball in 2013-14.

2012-13 Statistics

RECORD:	OVERALL	HOME	AWAY	NEUTRAL
ALL GAMES	14-17	8-5	5-10	1-2
CONFERENCE	8-8	4-4	4-4	0-0
NON-CONFERENCE	6-9	4-1	1-6	1-2

					Total		3-Poir	nt	F-Thro	W		Rebou	ınds									
##	Player	gp-gs	min	avg	fg-fga	fg%	3fg-fga	3fg%	ft-fta	ft%	off	def	tot	avg	pf	dq	а	to	blk	stl	pts	avg
11	OKOYE, Stan	31-31	1010	32.6	236-523	.451	59-161	.366	135-202	.668	79	211	290	9.4	67	1	82	100	13	47	666	21.5
24	COVINGTON, D.J.	31-31	905	29.2	190-339	.560	1-7	.143	83-128	.648	93	131	224	7.2	93	5	26	64	93	39	464	15.0
01	GLASGOW, Rodney	28-27	851	30.4	106-245	.433	49-130	.377	66-80	.825	10	60	70	2.5	48	0	133	54	1	36	327	11.7
03	BROWN, Brian	31-29	806	26.0	89-233	.382	71-192	.370	16-19	.842	31	34	65	2.1	44	0	32	24	0	19	265	8.5
35	MARSHALL, Tim	31-1	474	15.3	66-199	.332	48-157	.306	21-29	.724	14	29	43	1.4	45	0	14	25	0	17	201	6.5
30	GORE, Nick	31-26	730	23.5	55-143	.385	19-72	.264	23-41	.561	38	97	135	4.4	69	2	75	38	4	30	152	4.9
23	ALBRITTON, Dorian	25-0	277	11.1	35-113	.310	25-92	.272	3-8	.375	12	24	36	1.4	28	0	14	17	0	5	98	3.9
32	ANGLADE, Phillip	31-5	403	13.0	38-68	.559	0-0	.000	15-35	.429	35	54	89	2.9	41	0	1	9	18	14	91	2.9
12	STEPHENSON, Gavin	22-0	194	8.8	17-51	.333	3-19	.158	11-16	.688	8	21	29	1.3	22	0	24	19	0	16	48	2.2
14	CARR, Joe	29-5			18-43	.419	1-13	.077	15-22	.682	18	35	53	1.8	52	2	50	37	1	23	52	1.8
34	WATSON, Jarid	21-0	107	5.1	13-23	.565	0-0	.000	7-15	.467	15	12	27	1.3	15	0	6	10	5	2	33	1.6
04	BURTON, Christian	13-0	62	4.8	7-21	.333	5-18	.278	1-7	.143	9	1	10	0.8	10	0	4	2	0	2	20	1.5
05	ABSHER, Drew	13-0	50	3.8	2-10	.200	1-8	.125	1-2	.500	1	5	6	0.5	2	0	4	5	0	0	6	0.5
00	Team	13-0	50	5.0	2-10	.200	1-0	.120	1-2	.000	54	52	106	0.0	2	0	7	5	U	0	0	0.0
	Total	31	6225		872-2011	.434	282-869	.325	397-604	.657	417		1183	38.2	538	10	465	409	135	250	2423	78.2
	Opponents	31	6225		889-1985		209-590		424-600	.707	423		1261		513	-	457	452				77.8
	оррононконии	0.	0220		000 1000		200 000	1001	.2. 000		0		.20.		0.10		101	.02	, 0			7 7 10
TE	AM STATISTICS		١	VMI	OP	P			Date	0	ppone	ent							Scor	·e		Att.
	ORING			423	241				11/10/12		The (l				L		76-8	4		180
Р	oints per game			78.2	77	.8			11/11/12	VS	s Army	Black	k Knig	hts			L		74-8	0		778
	coring margin			-0.4		-			11/13/12	С	ENTR	AL PE	ENN Č	OLLE	GE		W	,	116-8	31		570
	ELD GOALS-ATT		872-2		889-198	-			11/15/12		t Virgir						L		80-9			883
	eld goal pct			434	.44				11-21-12		Old	omini)	on				W		76-7		_	801
	POINT FG-ATT point FG pct		282-	869 325	209-59 .35				11/24/12	_	LON						W		90-8			272
	point FG pct pt FG made per game			9.1	.30				11/28/12 12/01/12		t West ISU	Virgin	ııa				L		69-9 80-8			531
	EE THROWS-ATT		397-		424-60				12/01/12		ISU IRGIN	14 11	LVNC	יו ום ווי	20		Lo:		оо-о 102-е			684 549
	ree throw pct			657	.70				12/8/12		t Wrigh			וטטווי	NG		L VV		59-9			500
	Throws made per game			12.8	13				12/22/12		Georg			ton			L		67-7			753
	BOUNDS		1	183	126	61			01/02/13		HENA			ton			w		0, , 110-5	_		540
R	ebounds per game		3	38.2	40	.7		*	01/05/13		Prest			eae			W		86-7	-		862
R	ebounding margin			-2.5		-		*	01/09/13		BERT			-3-			W		82-6			068
AS	SISTS			465	45	57		*	01/12/13	W	/INTHI	ROP					W		72-5		1	235
	ssists per game			15.0	14			*	01/16/13	С	AMPB	ELL					W		76-5	7		234
	RNOVERS			409	45			*	01/19/13	at	t Coas	tal Ca	rolina				L		49-7	2	2	419
	urnovers per game			13.2	14	.6		*	1-23-13	at	t High	Point					L		69-9	6	1	306
т.	urnavar marain			1 1					04/00//	_									40 0	_	_	000

* 01/26/13

* 01/30/13

* 02-06-13

* 02/08/13

02/13/13

02/16/13

02/19/13

02/21/13

2/23/13

at Radford

RADFORD

at Campbell

at MARIST

HIGH POINT

at Longwood

UNC ASHEVILLE

at Charleston Southern

GWU

Score by Periods	1st	2nd	OT	Totals
VMI	1185	1231	7	2423
Opponents	1138	1265	8	2411

+1.4

1.1

250

8.1

135

4.4

22034

13-1695

1.0

211

6.8

76

2.5

44757

3-961

15-2792

Turnover margin

Steals per game

Blocks per game

Home games-Avg/Game

Neutral site-Avg/Game

ATTENDANCE

STEALS

BLOCKS

Assist/turnover ratio

49-63

70-69

93-60

79-90

79-82

78-87

67-78

69-92

74-112

L

L

3320

1522

1536

4117

1172

2258

962

871

1254

⁸³⁻⁶⁶ 02-26-13 at LIBERTY 2198 W * 03/02/13 LONGWOOD W 94-80 2311 90-86 03/07/13 vs Longwood 2105 03/09/13 vs Charleston Southern 65-71 0

^{* -} Conference game

VMI Basketball VMI Team Game-by-Game Comparison (End of Season) All games

Opponent	1st	2nd	Score	Mar	Total FG	FG Pct	3-Pointers	3FG Pct	Free Throws	FT Pct	Rebo	unds	Assist	T/Over	Block	Steal	Fouls
The Citadel	34/34	42/50	76-84	(8)	27-68/27-54	.397/.500	14-37/7-19	.378/.368	8-10/23-28	.800/.821	33/39	(6)	17/18	18/19	2/0	7/11	24/10
Army Black Knights	36/46	38/34	74-80	(6)	29-72/29-58	.403/.500	9-28/6-24	.321/.250	7-15/16-22	.467/.727	40/41	(1)	15/7	13/17	3/4	9/3	17/15
CENTRAL PENN COLLEGE	52/36	64/45	116-81	+35	45-85/33-78	.529/.423	13-33/7-21	.394/.333	13-20/8-21	.650/.381	54/42	+12	28/14	21/27	8/0	17/12	17/16
Virginia Tech	30/46	50/49	80-95	(15)	30-73/36-68	.411/.529	8-37/11-24	.216/.458	12-15/12-15	.800/.800	33/44	(11)	15/16	10/13	6/2	5/7	13/15
Old Dominion	47/34	29/37	76-71	+5	29-60/30-73	.483/.411	6-21/7-19	.286/.368	12-20/4-8	.600/.500	34/47	(13)	17/18	13/18	10/5	12/9	10/16
ELON	43/46	47/35	90-81	+9	29-60/30-75	.483/.400	7-19/10-29	.368/.345	25-31/11-13	.806/.846	39/39	-	15/14	13/10	6/1	6/9	16/19
West Virginia	31/48	38/46	69-94	(25)	25-67/37-82	.373/.451	8-28/3-19	.286/.158	11-22/17-21	.500/.810	44/52	(8)	19/20	15/8	4/6	6/9	20/20
MSU	49/39	24/34	80-81	(1)	27-72/30-70	.375/.429	9-32/0-14	.281/.000	17-26/21-36	.654/.583	43/56	(13)	14/14	17/22	4/6	13/8	26/23
VIRGINIA U - LYNCHBURG	52/23	50/38	102-61	+41	35-77/21-64	.455/.328	9-36/5-17	.250/.294	23-33/14-21	.697/.667	56/39	+17	18/10	19/31	3/0	20/11	21/26
Wright State	28/38	31/54	59-92	(33)	17-48/33-63	.354/.524	6-19/7-21	.316/.333	19-34/19-22	.559/.864	29/39	(10)	11/18	18/13	3/2	1/6	21/24
George Washington	29/35	38/41	67-76	(9)	22-60/27-67	.367/.403	9-21/3-14	.429/.214	14-18/19-22	.778/.864	33/48	(15)	12/16	10/12	6/3	9/2	18/14
SHENANDOAH	61/28	49/26	110-54	+56	44-77/20-63	.571/.317	14-35/6-26	.400/.231	8-11/8-11	.727/.727	56/24	+32	27/9	13/16	4/2	11/5	15/16
Presbyterian College	38/29	48/48	86-77	+9	28-53/30-63	.528/.476	6-19/7-20	.316/.350	24-30/10-13	.800/.769	32/32	-	8/14	10/12	3/0	6/3	14/18
LIBERTY	38/28	44/41	82-69	+13	30-65/28-62	.462/.452	12-31/6-16	.387/.375	10-14/7-9	.714/.778	35/36	(1)	15/9	7/13	5/1	8/3	11/14
WINTHROP	35/32	37/22	72-54	+18	26-54/23-56	.481/.411	11-22/5-13	.500/.385	9-13/3-5	.692/.600	28/33	(5)	17/8	9/17	4/0	10/3	12/13
CAMPBELL	27/33	49/24	76-57	+19	23-51/23-58	.451/.397	9-22/5-16	.409/.313	21-31/6-8	.677/.750	31/37	(6)	13/10	9/16	3/1	8/5	12/20
Coastal Carolina	23/27	26/45	49-72	(23)	17-56/28-66	.304/.424	8-31/4-15	.258/.267	7-14/12-21	.500/.571	35/52	(17)	10/16	15/14	5/1	7/8	19/18
High Point	39/53	30/43	69-96	(27)	25-58/41-70	.431/.586	8-19/6-17	.421/.353	11-34/8-14	.324/.571	38/41	(3)	10/24	13/5	2/5	4/6	16/25
GWU	26/34	23/29	49-63	(14)	20-53/25-51	.377/.490	8-30/3-11	.267/.273	1-4/10-16	.250/.625	25/38	(13)	13/12	15/12	2/2	3/10	15/10
Radford	26/26	44/43	70-69	+1	25-62/21-64	.403/.328	7-19/9-23	.368/.391	13-20/18-33	.650/.545	53/42	+11	8/11	20/10	7/3	5/9	24/17
Longwood	40/26	53/34	93-60	+33	38-66/21-58	.576/.362	11-26/7-14	.423/.500	6-9/11-11	.667/1000	39/28	+11	20/13	13/16	5/1	7/6	15/8
UNC ASHEVILLE	43/44	36/46	79-90	(11)	29-71/29-63	.408/.460	9-32/9-17	.281/.529	12-19/23-31	.632/.742	47/37	+10	12/15	18/11	6/1	8/11	22/15
RADFORD	35/35	44/47	79-82	(3)	26-59/29-65	.441/.446	6-21/9-23	.286/.391	21-29/15-20	.724/.750	35/39	(4)	10/14	10/12	4/5	9/3	16/21
Campbell	30/40	48/47	78-87	(9)	28-73/28-58	.384/.483	6-32/6-16	.188/.375	16-25/25-31	.640/.806	41/42	(1)	15/22	16/19	2/4	12/10	23/20
HIGH POINT	28/26	39/52	67-78	(11)	26-63/27-55	.413/.491	7-25/10-21	.280/.476	8-15/14-20	.533/.700	35/34	+1	12/23	12/14	3/4	8/7	18/16
Charleston Southern	40/50	29/42	69-92	(23)	26-66/35-59	.394/.593	11-35/14-25	.314/.560	6-8/8-15	.750/.533	27/45	(18)	15/16	10/17	4/3	7/6	12/11
MARIST	37/56	37/56	74-112	(38)	28-77/41-64	.364/.641	10-39/12-21	.256/.571	8-14/18-27	.571/.667	33/47	(14)	16/27	14/17	3/6	7/9	21/14
LIBERTY	45/36	38/30	83-66	+17	31-68/22-62	.456/.355	13-34/4-19	.382/.211	8-11/18-26	.727/.692	46/38	+8	19/13	10/8	7/1	6/6	19/12
LONGWOOD	58/42	36/38	94-80	+14	33-68/31-64	.485/.484	16-37/6-18	.432/.333	12-14/12-18	.857/.667	34/38	(4)	25/16	10/16	4/3	8/5	16/13
Longwood	55/43	35/43	90-86	+4	29-61/29-58	.475/.500	7-21/7-19	.333/.368	25-30/21-25	.833/.840	27/42	(15)	12/10	4/11	1/1	7/2	20/20
Charleston Southern	30/25	35/46	65-71	(6)	25-68/25-74	.368/.338	5-28/8-19	.179/.421	10-15/13-17	.667/.765	48/50	(2)	7/10	14/6	6/3	4/7	15/14

Note: Game totals are displayed in the format TEAM/OPPONENT for each category

				Total		3-Point	ers	Free thr	ows		Rebou	ınds								
Opponent	Date	Score		fg-fga	pct	3fg-fga	pct	ft-fta	pct	off	def	tot	avg	pf	а	t/o	blk	stl	pts	avg
at The Citadel	11/10/12	76-84	L	27-68	.397	14-37	.378	8-10	.800	14	19	33	33.0	24	17	18	2	7	76	76.0
vs Army Black Knights	11/11/12	74-80	L	29-72	.403	9-28	.321	7-15	.467	19	21	40	36.5	17	15	13	3	9	74	75.0
CENTRAL PENN COLLEG	11/13/12	116-81	W	45-85	.529	13-33	.394	13-20	.650	15	39	54	42.3	17	28	21	8	17	116	88.7
at Virginia Tech	11/15/12	80-95	L	30-73	.411	8-37	.216	12-15	.800	10	23	33	40.0	13	15	10	6	5	80	86.5
at Old Dominion	11-21-12	76-71	W	29-60	.483	6-21	.286	12-20	.600	12	22	34	38.8	10	17	13	10	12	76	84.4
ELON	11/24/12	90-81	W	29-60	.483	7-19	.368	25-31	.806	10	29	39	38.8	16	15	13	6	6	90	85.3
at West Virginia	11/28/12	69-94	L	25-67	.373	8-28	.286	11-22	.500	13	31	44	39.6	20	19	15	4	6	69	83.0
MSU	12/01/12	80-81	Lot	27-72	.375	9-32	.281	17-26	.654	20	23	43	40.0	26	14	17	4	13	80	82.6
VIRGINIA U - LYNCHBUR	12/03/12	102-61	W	35-77	.455	9-36	.250	23-33	.697	21	35	56	41.8	21	18	19	3	20	102	84.8
at Wright State	12/8/12	59-92	L	17-48	.354	6-19	.316	19-34	.559	11	18	29	40.5	21	11	18	3	1	59	82.2
at George Washington	12/22/12	67-76	L	22-60	.367	9-21	.429	14-18	.778	11	22	33	39.8	18	12	10	6	9	67	80.8
SHENANDOAH	01/02/13	110-54	W	44-77	.571	14-35	.400	8-11	.727	20	36	56	41.2	15	27	13	4	11	110	83.2
at Presbyterian College	01/05/13	86-77	W	28-53	.528	6-19	.316	24-30	.800	9	23	32	40.5	14	8	10	3	6	86	83.5
LIBERTY	01/09/13	82-69	W	30-65	.462	12-31	.387	10-14	.714	15	20	35	40.1	11	15	7	5	8	82	83.4
WINTHROP	01/12/13	72-54	W	26-54	.481	11-22	.500	9-13	.692	9	19	28	39.3	12	17	9	4	10	72	82.6
CAMPBELL	01/16/13	76-57	W	23-51	.451	9-22	.409	21-31	.677	9	22	31	38.8	12	13	9	3	8	76	82.2
at Coastal Carolina	01/19/13	49-72	L	17-56	.304	8-31	.258	7-14	.500	6	29	35	38.5	19	10	15	5	7	49	80.2
at High Point	1-23-13	69-96	L	25-58	.431	8-19	.421	11-34	.324	17	21	38	38.5	16	10	13	2	4	69	79.6
GWU	01/26/13	49-63	L	20-53	.377	8-30	.267	1-4	.250	8	17	25	37.8	15	13	15	2	3	49	78.0
at Radford	01/30/13	70-69	W	25-62	.403	7-19	.368	13-20	.650	18	35	53	38.5	24	8	20	7	5	70	77.6
at Longwood	02-06-13	93-60	W	38-66	.576	11-26	.423	6-9	.667	13	26	39	38.6	15	20	13	5	7	93	78.3
UNC ASHEVILLE	02/08/13	79-90	L	29-71	.408	9-32	.281	12-19	.632	19	28	47	39.0	22	12	18	6	8	79	78.4
RADFORD	02/13/13	79-82	L	26-59	.441	6-21	.286	21-29	.724	11	24	35	38.8	16	10	10	4	9	79	78.4
at Campbell	02/16/13	78-87	L	28-73	.384	6-32	.188	16-25	.640	19	22	41	38.9	23	15	16	2	12	78	78.4
HIGH POINT	02/19/13	67-78	L	26-63	.413	7-25	.280	8-15	.533	15	20	35	38.7	18	12	12	3	8	67	77.9
at Charleston Southern	02/21/13	69-92	L	26-66	.394	11-35	.314	6-8	.750	13	14	27	38.3	12	15	10	4	7	69	77.6
at MARIST	2/23/13	74-112	L	28-77	.364	10-39	.256	8-14	.571	12	21	33	38.1	21	16	14	3	7	74	77.4
at LIBERTY	02-26-13	83-66	W	31-68	.456	13-34	.382	8-11	.727	17	29	46	38.4	19	19	10	7	6	83	77.6
LONGWOOD	03/02/13	94-80	W	33-68	.485	16-37	.432	12-14	.857	9	25	34	38.2	16	25	10	4	8	94	78.2
vs Longwood	03/07/13	90-86	W	29-61	.475	7-21	.333	25-30	.833	7	20	27	37.8	20	12	4	1	7	90	78.6
vs Charleston Southern	03/09/13	65-71	L	25-68	.368	5-28	.179	10-15	.667	15	33	48	38.2	15	7	14	6	4	65	78.2
VMI		2423		872-2011	.434	282-869	.325	397-604	.657	417	766	1183	38.2	538	465	409	135	250	2423	78.2
Opponents		2411		889-1985	.448	209-590	.354	424-600	.707	423	838	1261	40.7	513	457	452	76	211	2411	77.8

Games played: 31 Points/game: 78.2 FG Pct: 43.4 3FG Pct: 32.5 FT Pct: 65.7 Rebounds/game: 38.2 Assists/game: 15.0 Turnovers/game: 13.2 Assist/turnover ratio: 1.1 Steals/game: 8.1 Blocks/game: 4.4

2013-14 VMI Basketball Fact Book

Appropend Date Score GLASGOWRO BROWN,BRIA BURTON CHR ABSHER,DRE OKOYE,STAN STEPHENSON CAF
vs Army Black Knights 11/11/12 74-80 L 7-2-5 2-0-1 DNP DNP 31-8-3 5-2-1 CENTRAL PENN COLLEGE 11/13/12 116-81 w 17-3-9 20-3-2 3-0-1 0-0-1 16-9-3 54-3 4 at Virginia Tech 11/15/12 80-95 L 13-3-4 0-2-1 DNP DNP 13-7-1 8-4-1 dt 10 10 10 9-81 4-1 6 10 LELON 11/24/12 90-81 w 10-3-1 10 DNP 22-7-3 6-1-0 LELON 11/28/12 90-81 L 7-6-7 3-2-2 3-0-0 0-1-1 14-8-2 2-2-3 MSU MSU 12/01/12 80-81 L 7-6-7 3-2-2 3-0-0 0-1-1 14-8-2 2-2-3 MSU VIRGINIA U - LYNCHBURG 12/03/12 102-61 w 8-3-2 8-5-2 6-2-2 1-0-0 17-9-4 4-0-1 at Winghistal 4-0-1 4-0-1 4-0-1
CENTRÂL PENN ĈOLLEGE 11/13/12 116.81 w 17-3.9 20.3-2 3-0-1 0-0-1 16.9-3 5-4-3 at Virginia Tech 11/15/12 80.95 L 13.3-4 0-2-1 DNP DNP 13.7-1 8-4-1 (1 at Virginia Tech 11/15/12 80.95 L 13.3-4 0-2-1 DNP DNP 13.7-1 8-4-1 (1 at Virginia Tech 11/15/12 80.95 L 13.3-4 0-2-1 DNP DNP DNP 22.7-3 6-1-0 ELON 11/24/12 90.81 w 10.3-3 16-1-1 DNP DNP DNP 30-16-4 0-2-0 IT at West Virginia 11/28/12 69.94 L 7-6-7 3-2-2 3-0-0 0-1-1 14-8-2 2-2-3 (MSU 12/01/12 80.81 L 7-2-6 17-5-0 DNP DNP 29-11-3 0-0-0 (VIRGINIA U - LYNCHBURG 12/03/12 102.61 w 8-3-2 8-5-2 6-2-2 1-0-0 17-9-4 4-0-1 6 at Wirginia 12/22/12 59.92 L 6-0-8 0-0-0 0-0-0 2-0-0 7-10-2 3-1-1 4 at George Washington 12/22/12 59.92 L 6-0-8 0-0-0 0-0-0 2-0-0 7-10-2 3-1-1 4 at George Washington 12/22/12 10.2-61 w 11-2-6 9-1-3 2-3-0 0-1-1 21-6-6 2-4-3 at Presbyterian College 01/05/13 86-77 w 17-3-4 6-2-1 DNP DNP DNP 19-10-6 0-0-0 (SHENANDOAH 01/02/13 18-6-7 w 17-3-4 6-2-1 DNP DNP 39-8-0 DNP (SWINTHROP 01/12/13 72-54 w 8-1-4 8-1-0 DNP DNP 25-13-3 DNP (CAMPBELL 01/16/13 76-57 w 16-56 11-2-1 DNP DNP 25-13-3 DNP (CAMPBELL 01/16/13 49-72 L 16-1-0 7-3-2 0-0-0 0-0-0 16-12-4 0-0-0 (SWU 01/16/13 49-72 L 16-1-0 7-3-2 0-0-0 0-0-0 16-12-4 0-0-0 (SWU 01/16/13 70-59 w 15-2-3 0-1-1 DNP DNP 17-5-5 DNP (SWU 01/16/13 79-90 L 5-4-8 12-0 DNP DNP 23-15-1 0-1-0 (SWU 01/16/13 79-90 L 5-4-8 12-0 DNP DNP 33-15-1 0-1-0 (SWU 01/16/13 79-90 L 5-4-8 12-0 DNP DNP 33-15-1 0-1-0 (SWU 01/16/13 79-90 L 5-4-8 12-0 DNP DNP 33-15-1 0-1-0 (SWU 01/16/13 79-90 L 5-4-8 12-0 DNP DNP 33-15-1 0-1-0 (SWU 01/16/13 79-90 L 5-4-8 12-0 DNP DNP 33-15-1 0-1-0 (SWU 01/16/13 79-90 L 5-4-8 12-0 DNP DNP 33-15-1 0-1-0 (SWU 01/16/13 79-80 L 5-4-8 12-0 DNP DNP 33-15-1 0-1-0 (SWU 01/16/13 79-90 L 5-4-8 12-0 DNP DNP 33-15-1 0-1-0 (SWU 01/16/13 79-80 L 5-4-8 12-0 DNP DNP 33-15-1 0-1-0 (SWU 01/16/13 79-80 L 5-4-8 12-0 DNP DNP 33-15-1 0-1-0 (SWU 01/16/13 79-80 L 5-4-8 12-0 DNP DNP 33-15-1 0-1-0 (SWU 01/16/13 79-80 L 5-4-8 12-0 DNP DNP 33-15-1 0-1-0 (SWU 01/16/13 79-80 L 5-4-8 12-0 DNP DNP 33-15-1 0-1-0 (SWU 01/16/13 79-80 L 5-4-8 12-0 DNP DNP 33-
at Virginia Tech 11/15/12 80-95 L 13-3-4 0-2-1 DNP DNP 13-7-1 8-4-1 C 10/16 Dominion 11-21-12 76-71 w 13-1-5 5-1-1 DNP DNP 22-7-3 6-1-0 E ELON 11/24/12 90-81 w 10-3-3 16-1-1 DNP DNP 30-16-4 0-2-0 E ELON 11/24/12 90-81 w 10-3-3 16-1-1 DNP DNP 30-16-4 0-2-0 E W 10-3-3 16-1-1 DNP DNP 29-11-3 0-0-0 C 14 West Virginia 11/28/12 69-94 L 7-6-7 3-2-2 3-0-0 0-1-1 14-8-2 22-3 C MSU 12/01/12 80-81 L 7-2-6 17-5-0 DNP DNP DNP 29-11-3 0-0-0 C VIRGINIA U - LYNCHBURG 12/03/12 102-61 w 8-3-2 8-5-2 6-2-2 1-0-0 17-9-4 4-0-1 6 W 14 Wight State 12/8/12 59-92 L 6-0-8 0-0-0 0-0-0 2-0-0 7-10-2 3-1-1 4 at George Washington 12/22/12 67-76 L 12-2-1 10-4-0 DNP DNP DNP 19-10-6 0-0-0 C SHENANDOAH 01/02/13 110-54 w 11-2-6 9-1-3 2-3-0 0-1-1 21-6-6 2-4-3 2 W 11-2-6 9-1-3 DNP DNP 20-10-3 DNP 39-8-0 DNP C 20-10-3 DNP 39-8-0
at Old Dominion 11-21-12 76-71 w 13-1-5 5-1-1 DNP DNP 22-7-3 6-1-0 ELON 11/24/12 90-81 w 10-3-3 16-1-1 DNP DNP 30-16-4 0-2-0 ELON 11/24/12 90-81 w 10-3-3 16-1-1 DNP DNP 30-16-4 0-2-0 ELON 11/28/12 69-94 L 7-6-7 3-2-2 3-0-0 0-1-1 14-8-2 2-2-3 (MSU 12/20/112 69-94 L 7-6-6 17-5-0 DNP DNP 29-11-3 0-0-0 (VRGINIA U - LYNCHBURG 12/03/12 102-61 w 8-3-2 8-5-2 6-2-2 10-0 17-9-4 4-0-1 60 14 Wright State 12/8/12 59-92 L 6-0-8 0-0-0 0-0-0 2-0-0 7-10-2 3-1-1 4 at George Washington 12/22/12 67-76 L 12-2-1 10-4-0 DNP DNP DNP 19-10-6 0-0-0 (SHENANDOAH 01/02/13 110-54 w 11-2-6 9-1-3 2-3-0 0-1-1 21-6-6 2-4-3 2 at Presbyterian College 01/05/13 82-69 w 13-7-7 12-4-1 DNP DNP DNP 39-8-0 DNP (SHENANDOAH 01/02/13 72-54 w 8-1-4 8-1-0 DNP DNP DNP 20-10-3 DNP (SHINTHROP 01/12/13 72-54 w 8-1-4 8-1-0 DNP DNP DNP 25-13-3 DNP (SAMPBELL 01/16/13 76-57 w 16-5-6 11-2-1 DNP DNP DNP 25-13-3 DNP (SAMPBELL 01/16/13 76-57 w 16-5-6 11-2-1 DNP DNP DNP 17-5-3 DNP (SAMPBELL 01/16/13 49-83 L 10-2-3 0-2-1 DNP DNP 23-15-3 DNP (SAMPBELL 01/16/13 76-57 w 16-5-6 11-2-1 DNP DNP DNP 17-5-3 DNP (SAMPBELL 01/16/13 76-57 w 16-5-6 11-2-1 DNP DNP DNP 17-5-3 DNP (SAMPBELL 01/16/13 76-57 w 16-5-6 11-2-1 DNP DNP DNP 17-5-3 DNP (SAMPBELL 01/16/13 76-57 w 16-5-6 11-2-1 DNP DNP DNP 17-5-3 DNP (SAMPBELL 01/16/13 76-57 w 16-5-6 11-2-1 DNP DNP DNP 17-5-3 DNP (SAMPBELL 01/16/13 76-57 w 16-5-6 11-2-1 DNP DNP DNP 17-5-3 DNP (SAMPBELL 01/16/13 76-57 w 16-5-6 11-2-1 DNP DNP DNP 17-5-3 DNP (SAMPBELL 01/16/13 76-57 w 16-5-6 11-2-1 DNP DNP DNP 17-5-3 DNP (SAMPBELL 01/16/13 76-57 w 16-5-6 11-2-1 DNP DNP DNP 17-5-3 DNP (SAMPBELL 01/16/13 76-57 w 16-5-6 11-2-1 DNP DNP DNP 17-5-3 DNP (SAMPBELL 01/16/13 76-57 w 16-5-6 11-2-1 DNP DNP DNP 17-5-3 DNP (SAMPBELL 01/16/13 76-57 w 16-5-6 11-2-1 DNP DNP DNP 17-5-3 DNP (SAMPBELL 01/16/13 76-57 w 16-5-6 11-2-1 DNP DNP 17-5-3 DNP (SAMPBELL 01/16/13 76-57 w 16-5-6 11-2-1 DNP DNP 17-5-3 DNP 17-5-3 DNP (SAMPBELL 01/16/13 76-57 w 16-5-6 11-2-1 DNP DNP 17-5-3 3-2-0 (DNP DNP 11-1-1 DNP DNP 11-1-1
ELON 11/24/12 90-81 w 10-3-3 16-1-1 DNP DNP 30-16-4 0-2-0 If at West Virginia 11/28/12 69-94 L 7-6-7 3-2-2 3-0-0 0-1-1 14-8-2 2-2-3 CMSU 12/01/12 80-81 L 7-2-6 17-5-0 DNP DNP 29-11-3 0-0-0 (VIRGINIA U - LYNCHBURG 12/03/12 102-61 w 8-3-2 8-5-2 6-2-2 1-0-0 17-9-4 4-0-1 at George Washington 12/22/12 67-76 L 12-2-1 10-4-0 DNP DNP DNP 19-10-6 0-0-0 12-0-0 7-10-2 3-1-1 4 at George Washington 12/22/12 67-76 L 12-2-1 10-4-0 DNP DNP DNP 19-10-6 0-0-0 (VIRGINIA U - LYNCHBURG 12/03/12 59-92 L 6-0-8 0-0-0 DNP DNP DNP 19-10-6 2-1-1 21-6-6 2-4-3 2 4 Presbyterian College 01/05/13 86-77 w 17-3-4 6-2-1 DNP DNP DNP 39-8-0 DNP (VIRGINIA U - LYNCHBURG 12/03/13 86-77 w 17-3-4 6-2-1 DNP DNP 39-8-0 DNP (VIRGINIA U - LYNCHBURG 12/03/13 72-54 w 8-1-4 8-1-0 DNP DNP 20-10-3 DNP (VIRGINIA U - LYNCHBURG 12/03/13 72-54 w 8-1-4 8-1-0 DNP DNP 17-5-3 DNP (VIRGINIA U - LYNCHBURG 14/03/13 72-54 w 8-1-4 8-1-0 DNP DNP 17-5-3 DNP (VIRGINIA U - LYNCHBURG 14/03/13 72-54 w 8-1-4 8-1-0 DNP DNP 17-5-3 DNP (VIRGINIA U - LYNCHBURG 14/03/13 72-54 w 8-1-4 8-1-0 DNP DNP 17-5-3 DNP (VIRGINIA U - LYNCHBURG 14/03/13 72-54 w 8-1-4 8-1-0 DNP DNP 17-5-3 DNP (VIRGINIA U - LYNCHBURG 14/03/13 72-54 w 8-1-4 8-1-0 DNP DNP 17-5-3 DNP (VIRGINIA U - LYNCHBURG 14/03/13 72-54 w 8-1-4 8-1-0 DNP DNP 17-5-3 DNP (VIRGINIA U - LYNCHBURG 14/03/13 72-54 w 8-1-4 8-1-0 DNP DNP 17-5-3 DNP (VIRGINIA U - LYNCHBURG 14/03/13 72-54 w 8-1-4 8-1-0 DNP DNP 17-5-3 DNP (VIRGINIA U - LYNCHBURG 14/03/13 72-54 w 8-1-4 8-1-0 DNP DNP 17-5-3 DNP (VIRGINIA U - LYNCHBURG 14/03/13 72-54 w 8-1-4 8-1-0 DNP DNP 17-5-3 DNP (VIRGINIA U - LYNCHBURG 14/03/13 72-54 w 8-1-4 8-1-0 DNP DNP 17-5-3 DNP (VIRGINIA U - LYNCHBURG 14/03/13 72-54 w 8-1-4 8-1-0 DNP DNP 17-5-3 DNP (VIRGINIA U - LYNCHBURG 14/03/13 72-54 W 8-1-4 8-1-0 DNP DNP 17-5-3 DNP (VIRGINIA U - LYNCHBURG 14/03/13 72-54 W 8-1-4 8-1-0 DNP DNP 17-5-3 DNP (VIRGINIA U - LYNCHBURG 14/03/13 72-54 W 8-1-4 8-1-0 DNP DNP 17-5-3 DNP (VIRGINIA U - LYNCHBURG 14/03/13 72-54 W 8-1-4 12-0 DNP DNP 17-5-3 DNP (VIRGINIA U - LYNCHBURG 14/03/13 72-54 W 8-1-4 12-0 DNP DNP 1
at West Virginia 11/28/12 69-94 L 7-6-7 3-2-2 3-0-0 0-1-1 14-8-2 2-2-3 MSU 12/01/12 80-81 L 7-2-6 17-5-0 DNP DNP 29-11-3 0-0-0 C VIRGINIA U - LYNCHBURG 12/03/12 102-61 w 8-3-2 8-5-2 6-2-2 1-0-0 17-9-4 4-0-1 6 at George Washington 12/22/12 67-76 L 12-2-1 10-4-0 DNP DNP 19-10-6 0-0-0 0 SHENANDOAH 01/02/13 110-54 w 11-2-6 9-1-3 2-3-0 0-1-1 21-6-6 2-4-3 2-3-1 HIBERTY 01/09/13 82-69 w 13-7-7 12-4-1 DNP DNP 39-8-0 DNP UBIFARY 01/09/13 82-69 w 13-7-7 12-4-1 DNP DNP 20-10-3 DNP UBIFARY 01/09/13 82-69 w 13-7-7 12-4-1 DNP
MSU 12/01/12 80-81 L 7-2-6 17-5-0 DNP DNP 29-11-3 0-0-0 (VIRGINIA U - LYNCHBURG 12/03/12 102-61 w 8-3-2 8-5-2 6-2-2 1-0-0 17-9-4 4-0-1 6 at Wright State 12/8/12 59-92 L 6-0-8 0-0-0 0-0-0 2-0-0 7-10-2 3-1-1 4 at George Washington 12/22/12 67-76 L 12-2-1 10-4-0 DNP DNP DNP 19-10-6 0-0-0 SHENANDOAH 01/02/13 110-54 w 11-2-6 9-1-3 2-3-0 0-1-1 21-6-6 2-4-3 at Presbyterian College 01/05/13 86-77 w 17-3-4 6-2-1 DNP DNP DNP 39-8-0 DNP DNP 18-10-6 DNP DNP 18-10-6 0-0-0 (VIRGINIA STATE
at Weight State 12/8/12 59-92 L 6-0-8 0-0-0 0-0-0 2-0-0 7-10-2 3-1-1 42 at George Washington 12/22/12 67-76 L 12-2-1 10-4-0 DNP DNP 19-10-6 0-0-0 (SHENANDOAH 01/02/13 110-54 w 11-2-6 9-1-3 2-3-0 0-1-1 21-6-6 2-4-3 24 Tresbyterian College 01/05/13 86-77 w 17-3-4 6-2-1 DNP DNP DNP 39-8-0 DNP (IBERTY 01/09/13 82-69 w 13-7-7 12-4-1 DNP DNP DNP 20-10-3 DNP (IMERTY 01/09/13 72-54 w 8-1-4 8-1-0 DNP DNP DNP 25-13-3 DNP (IMERTY 01/19/13 72-54 w 8-1-4 8-1-0 DNP DNP DNP 25-13-3 DNP (IMERTY 01/19/13 72-54 w 8-1-4 8-1-0 DNP DNP DNP 17-5-3 DNP (IMERTY 01/19/13 72-54 w 16-5-6 11-2-1 DNP DNP DNP 17-5-3 DNP (IMERTY 01/19/13 72-54 w 16-5-6 11-2-1 DNP DNP DNP 17-5-3 DNP (IMERTY 01/19/13 76-57 w 16-5-6 11-2-1 DNP DNP DNP 17-5-3 DNP (IMERTY 01/19/13 49-67 w 16-5-6 11-2-1 DNP DNP DNP 17-5-3 DNP (IMERTY 01/19/13 49-63 L 10-2-3 0-2-1 DNP DNP DNP 14-5-2 DNP (IMERTY 01/19/13 49-63 L 10-2-3 0-2-1 DNP DNP DNP 14-5-2 DNP (IMERTY 01/19/13 49-63 L 10-2-3 0-2-1 DNP DNP DNP 14-5-2 DNP (IMERTY 01/19/13 79-90 L 5-4-8 12-0-0 DNP DNP 34-16-0 DNP (IMERTY 01/19/13 79-90 L 5-4-8 12-0-0 DNP DNP 34-16-0 DNP DNP 34-16-0 DNP (IMERTY 01/19/13 79-90 L 5-4-8 12-0-0 DNP DNP 34-16-0 DNP DNP 34-16-0 DNP (IMERTY 01/19/13 78-87 L 0-0-0 12-2-2 0-0-0 0-0-0 9-8-3 0-1-4 (IMERTY 01/19/13 78-87 L 0-0-0 12-2-2 0-0-0 0-0-0 9-8-3 0-1-4 (IMERTY 01/19/13 78-87 L 0-0-0 12-2-2 0-0-0 0-0-0 9-8-3 0-1-4 (IMERTY 01/19/13 78-87 L 0-0-0 12-2-2 0-0-0 0-0-0 9-8-3 0-1-4 (IMERTY 01/19/13 78-87 L 0-0-0 12-2-2 0-0-0 0-0-0 0-0-0 9-8-3 0-1-4 (IMERTY 01/19/13 78-87 L 0-0-0 12-2-2 0-0-0 0-0-0 0-0-0 9-8-3 0-1-4 (IMERTY 01/19/13 78-87 L 0-0-0 12-2-2 0-0-0 0-0-0 0-0-0 9-8-3 0-1-4 (IMERTY 01/19/13 78-87 L 0-0-0 0-1-0
at George Washington 12/22/12 67-76 L 12-2-1 10-4-0 DNP DNP 19-10-6 0-0-0 C SHENANDOAH 01/02/13 110-54 W 11-2-6 9-1-3 2-3-0 0-1-1 21-6-6 2-4-3
SHENANDOAH
at Presbyterian College 01/05/13 86-77 W 17-3-4 6-2-1 DNP DNP 39-8-0 DNP 01/09/13 82-69 W 13-7-7 12-4-1 DNP DNP 20-10-3 DNP 01/09/13 82-69 W 13-7-7 12-4-1 DNP DNP 20-10-3 DNP 01/12/13 72-54 W 8-1-4 8-1-0 DNP DNP 25-13-3 DNP 07-17-5-3 DNP 07-17-5-17-5-5-17-5-5-17-5-5-17-5-5-17-5-5-17-5-5-17-5-5-17-5-5-17-5-5-5
LIBERTY 01/09/13 82-69 w 13-7-7 12-4-1 DNP DNP 20-10-3 DNP 3
WINTHROP 01/12/13 72-54 w 8-1-4 8-1-0 DNP DNP 25-13-3 DNP 07-57 w 16-5-6 11-2-1 DNP DNP 17-5-3 DNP 17-5-3 DNP 17-5-3 DNP 18-5-6 11-2-1 DNP DNP 17-5-3 DNP 18-5-6 DNP DNP
CAMPBELL 01/16/13 76-57 W 16-5-6 11-2-1 DNP DNP 17-5-3 DNP at Coastal Carolina o1/19/13 49-72 L 16-1-0 7-3-2 0-0-0 0-0-0 16-12-4 0-0-0 (2-10 16-12-4 16) 11-2-1 11/10/12 76-84 L DNP 01-12-1 14-9-3 0-1-0 0-0-0 0-0-0 16-12-4 0-0-0 (2-10 16-12-4 16) 11-1-1 0-1-1-1 11-1-1 0-1-1-1-1
at Coastal Carolina
at High Point 1-23-13 69-96 L 3-3-2 11-2-0 2-1-0 0-2-0 20-6-2 2-3-1 0
GWU 01/26/13 49-63 L 10-2-3 0-2-1 DNP DNP 14-5-2 DNP 01/30/13 70-69 W 15-2-3 0-1-1 DNP DNP 23-15-1 0-1-0 at Longwood 02-06-13 93-60 W 5-1-11 15-1-0 0-1-0 0-1-1 27-7-3 3-2-0 (01/30/13 79-90 L 5-4-8 12-0-0 DNP DNP 34-16-0 DNP 24-16-0 DNP 24-16-0 DNP 25-16-1 DNP DNP 34-16-0 DNP 25-16-1 DNP DNP 34-16-0 DNP DNP DNP 31-9-2 DNP DNP DNP 31-9-2 DNP DNP DNP 31-9-2 DNP DNP DNP DNP 31-9-2 DNP
at Radford 01/30/13 70-69 w 15-2-3 0-1-1 DNP DNP 23-15-1 0-1-0 6 at Longwood 02-06-13 93-60 w 5-1-11 15-1-0 0-1-0 0-1-1 27-7-3 3-2-0 (0 UNC ASHEVILLE 02/08/13 79-90 L 5-4-8 12-0-0 DNP DNP 34-16-0 DNP RADFORD 02/13/13 79-82 L 15-1-3 6-0-1 DNP DNP 30-10-1 DNP At Campbell 02/16/13 78-87 L 0-0-0 12-2-2 0-0-0 0-0-0 9-8-3 0-1-4 1 HIGH POINT 02/19/13 67-78 L DNP 11-1-0 DNP DNP 22-6-2 0-0-1 4 At Charleston Southern 02/21/13 69-92 L DNP 15-5-1 0-0-1 0-0-0 14-6-3 0-0-2 4 At MARIST 2/23/13 74-112 L DNP 0-1-0 4-2-0 3-0-0 14-6-3 4-1-2 5 At LIBERTY 02-26-13 83-66 w 18-3-6 10-1-3 0-1-0 0-0-0 32-11-1 0-0-0 4 LONGWOOD 03/02/13 94-80 w 11-1-10 11-1-1 0-0-0 0-1-0 34-16-4 0-0-0 5 Vs Longwood 03/07/13 90-86 w 22-1-6 6-3-0 DNP DNP 31-9-2 DNP 0-1-0 Vs Charleston Southern 03/09/13 65-71 L 31-3-0 0-7-1 DNP DNP 12-14-3 DNP 0-1-2 Vs Charleston Southern 03/09/13 65-71 L DNP 15-9-1 8-2-3 2-2-0 DNP 0-1-2 Vs Army Black Knights 11/11/12 74-80 L DNP 2-3-1 14-9-3 6-11-0 0-0-0 7-0-1
UNC ASHEVILLE 02/08/13 79-90 L 5-4-8 12-0-0 DNP DNP 34-16-0 DNP 24 ALBRITTON, COVINGTON, GORE,NICK ANGLADE,PH WATSON,JAR MARSHALL,, T at The Citadel 11/11/12 76-84 L DNP 15-9-1 8-2-3 2-2-0 DNP 34-16-0 DNP 34-16-1 DNP 34-16
RADFORD 02/13/13 79-82 L 15-1-3 6-0-1 DNP DNP 30-10-1 DNP 02/16/13 78-87 L 0-0-0 12-2-2 0-0-0 0-0-0 9-8-3 0-1-4 14 14 15 15 15 15 15 15 15 15 15 15 15 15 15
at Campbell 02/16/13 78-87 L 0-0-0 12-2-2 0-0-0 0-0-0 9-8-3 0-1-4 17 HIGH POINT 02/19/13 67-78 L DNP 11-1-0 DNP DNP 22-6-2 0-0-1 42 at Charleston Southern 02/21/13 69-92 L DNP 15-5-1 0-0-1 0-0-0 14-6-3 0-0-2 42 at MARIST 2/23/13 74-112 L DNP 0-1-0 4-2-0 3-0-0 14-6-3 4-1-2 5 at LIBERTY 02-26-13 83-66 W 18-3-6 10-1-3 0-1-0 0-0-0 32-11-1 0-0-0 LONGWOOD 03/02/13 94-80 W 11-1-10 11-1-1 0-0-0 0-1-0 34-16-4 0-0-0 5 vs Longwood 03/07/13 90-86 W 22-1-6 6-3-0 DNP DNP 31-9-2 DNP 0-1-0 vs Charleston Southern 03/09/13 65-71 L 31-3-0 0-7-1 DNP DNP 12-14-3 DNP (0-1-10-14-14-3 DNP) (0-1-14-14-3 DNP) (0-1-14-3 DNP) (
HIGH POINT 02/19/13 67-78 L DNP 11-1-0 DNP DNP 22-6-2 0-0-1 42 Charleston Southern 02/21/13 69-92 L DNP 15-5-1 0-0-1 0-0-0 14-6-3 0-0-2 43 MARIST 2/23/13 74-112 L DNP 0-1-0 4-2-0 3-0-0 14-6-3 4-1-2 53 4-1-2 54 Charleston Southern 02/21/31 94-80 W 18-3-6 10-1-3 0-1-0 0-0-0 32-11-1 0-0-0 14-6-3 4-1-2 54 Charleston Southern 03/02/13 94-80 W 11-1-10 11-1-1 0-0-0 0-1-0 34-16-4 0-0-0 55 Charleston Southern 03/09/13 90-86 W 22-1-6 6-3-0 DNP DNP 31-9-2 DNP 0-1-0 03/09/13 90-86 W 22-1-6 0-3-0 DNP DNP 12-14-3 DNP 0-1-2 12-14-3 DNP 0-1-2 The Citadel 11/10/12 76-84 L DNP 15-9-1 8-2-3 2-2-0 DNP 0-1-2 VS Army Black Knights 11/11/12 74-80 L DNP 15-9-1 8-2-3 6-11-0 0-0-0 7-0-1
at Charleston Southern
at MARIST 2/23/13 74-112 L DNP 0-1-0 4-2-0 3-0-0 14-6-3 4-1-2 5 at LIBERTY 02-26-13 83-66 W 18-3-6 10-1-3 0-1-0 0-0-0 32-11-1 0-0-0 4-1-2 0 03/02/13 94-80 W 11-1-10 11-1-1 0-0-0 0-1-0 34-16-4 0-0-0 5 vs Longwood 03/07/13 90-86 W 22-1-6 6-3-0 DNP DNP 31-9-2 DNP 0-1-2 0-1-0 03/09/13 65-71 L 31-3-0 0-7-1 DNP DNP 12-14-3 DNP 0-1-2 0-1-0 03/09/13 65-71 L 31-3-0 0-7-1 DNP DNP 12-14-3 DNP 0-1-2 0-1-0 03/09/13 65-71 DNP 15-9-1 8-2-3 2-2-0 DNP 0-1-2 0-1-2 05/07/07-10 0-1-2 05/07/07-10 0-1-0
at LIBERTY 02-26-13 83-66 W 18-3-6 10-1-3 0-1-0 0-0-0 32-11-1 0-0-0 4 1 1 1 1 1 1 1 1 1 1 1 1 1 1 1 1 1 1
LONGWOOD 03/02/13 94-80 w 11-1-10 11-1-1 0-0-0 0-1-0 34-16-4 0-0-0 5 vs Longwood 03/07/13 90-86 w 22-1-6 6-3-0 DNP DNP 31-9-2 DNP 0 vs Charleston Southern 03/09/13 65-71 L 31-3-0 0-7-1 DNP DNP 12-14-3 DNP 0 23 24 30 32 34 35 Opponent Date Score ALBRITTON, COVINGTON, GORE,NICK ANGLADE,PH WATSON,JAR MARSHALL,T at The Citadel 11/10/12 76-84 L DNP 15-9-1 8-2-3 2-2-0 DNP 0-1-2 vs Army Black Knights 11/11/12 74-80 L DNP 2-3-1 14-9-3 6-11-0 0-0-0 7-0-1
vs Longwood vs Charleston Southern 03/07/13 03/09/13 90-86 65-71 w 22-1-6 1 6-3-0 0-7-1 DNP DNP DNP DNP 31-9-2 12-14-3 DNP DNP ONP DNP
vs Charleston Southern 03/09/13 65-71 L 31-3-0 0-7-1 DNP DNP 12-14-3 DNP ONP 23 24 30 32 34 35 Opponent Date Score ALBRITTON, COVINGTON, GORE,NICK ANGLADE,PH WATSON,JAR MARSHALL,T at The Citadel 11/10/12 76-84 L DNP 15-9-1 8-2-3 2-2-0 DNP 0-1-2 vs Army Black Knights 11/11/12 74-80 L DNP 2-3-1 14-9-3 6-11-0 0-0-0 7-0-1
Opponent Date Score ALBRITTON, COVINGTON, GORE,NICK ANGLADE,PH WATSON,JAR MARSHALL,T at The Citadel 11/10/12 76-84 L DNP 15-9-1 8-2-3 2-2-0 DNP 0-1-2 vs Army Black Knights 11/11/12 74-80 L DNP 2-3-1 14-9-3 6-11-0 0-0-0 7-0-1
at The Citadel 11/10/12 76-84 L DNP 15-9-1 8-2-3 2-2-0 DNP 0-1-2 vs Army Black Knights 11/11/12 74-80 L DNP 2-3-1 14-9-3 6-11-0 0-0-0 7-0-1
vs Army Black Knights 11/11/12 74-80 L DNP 2-3-1 14-9-3 6-11-0 0-0-0 7-0-1
vs Army Black Knights 11/11/12 74-80 L DNP 2-3-1 14-9-3 6-11-0 0-0-0 7-0-1 CENTRAL PENN COLLEGE 11/13/12 116-81 w 5-1-0 20-13-1 16-13-2 0-0-0 0-2-4 10-3-0
CENTRAL PENN COLLEGE 11/13/12 116-81 W 5-1-0 20-13-1 16-13-2 0-0-0 0-2-4 10-3-0
610 100 100 100 100 100 100 100 100 100
at Virginia Tech 11/15/12 80-95 L 6-2-1 23-0-1 3-2-1 6-3-0 2-2-0 6-1-2 at Old Dominion 11-21-12 76-71 w 9-1-2 13-10-1 2-6-5 6-1-0 DNP 0-0-0
ELON 11/24/12 90-81 W 3-4-1 20-3-1 4-4-5 5-4-0 2-1-0 0-1-0
at West Virginia 11/28/12 69-94 L 3-1-0 12-7-1 5-1-0 5-5-0 4-5-0 11-2-0
MSU 12/01/12 80-81 L 2-1-1 4-5-1 8-6-1 4-7-0 4-0-0 5-0-1
VIRGINIA U - LYNCHBURG 12/03/12 102-61 w 10-3-0 26-10-0 0-8-1 9-5-0 2-3-1 5-1-1
at Wright State 12/8/12 59-92 L 5-1-0 9-2-0 6-5-0 5-2-0 1-1-0 11-3-0
at George Washington 12/22/12 67-76 L 0-0-0 6-5-3 4-4-1 2-2-0 0-0-0 14-3-0
SHENANDOAH 01/02/13 110-54 w 10-4-0 9-8-2 8-8-2 8-2-0 10-5-0 18-3-1
at Presbyterian College 01/05/13 86-77 w 1-1-0 18-8-1 2-4-2 1-2-0 DNP 2-1-0
LIBERTY 01/09/13 82-69 W 3-0-0 18-5-2 10-0-2 0-1-0 DNP 3-2-0
WINTHROP 01/12/13 72-54 w 14-1-0 12-6-1 2-1-8 0-0-0 0-0-0 3-2-1 CAMPBELL 01/16/13 76-57 w 0-2-0 19-8-0 5-3-3 0-3-0 0-0-0 6-0-0
at Coastal Carolina 01/19/13 49-72 L 3-1-1 2-9-0 3-2-2 2-1-0 0-1-0 0-0-0
at High Point 1-23-13 69-96 L 0-0-1 13-5-0 7-3-2 0-6-0 0-1-0 11-3-0
GWU 01/26/13 49-63 L 0-3-3 11-10-1 0-0-1 0-1-0 0-0-0 14-1-0
at Radford 01/30/13 70-69 w DNP 6-13-2 4-3-1 6-4-0 DNP 10-2-0
at Longwood 02-06-13 93-60 w DNP 25-8-0 0-4-2 6-7-1 6-3-0 6-1-1
UNC ASHEVILLE 02/08/13 79-90 L DNP 15-15-1 7-3-1 4-4-0 DNP 0-0-1
DADEODD 02/12/12 70.02 5.2.1 16.2.0 5.40.4 2.2.0 DND 0.0.0
at Campbell 02/16/13 78-87 L 0-0-1 31-15-0 0-3-2 7-1-0 0-0-0 18-2-0
at Campbell 02/16/13 78-87 L 0-0-1 31-15-0 0-3-2 7-1-0 0-0-0 18-2-0 HIGH POINT 02/19/13 67-78 L 3-2-0 18-8-1 6-5-1 0-1-0 0-0-0 3-3-0
at Campbell 02/16/13 78-87 L 0-0-1 31-15-0 0-3-2 7-1-0 0-0-0 18-2-0 HIGH POINT 02/19/13 67-78 L 3-2-0 18-8-1 6-5-1 0-1-0 0-0-0 3-3-0 at Charleston Southern 02/21/13 69-92 L 3-1-1 16-5-1 0-3-1 0-0-0 2-1-0 15-1-2
at Campbell 02/16/13 78-87 L 0-0-1 31-15-0 0-3-2 7-1-0 0-0-0 18-2-0 HIGH POINT 02/19/13 67-78 L 3-2-0 18-8-1 6-5-1 0-1-0 0-0-0 3-3-0 at Charleston Southern 02/21/13 69-92 L 3-1-1 16-5-1 0-3-1 0-0-0 2-1-0 15-1-2 at MARIST 2/23/13 74-112 L 11-0-1 18-4-0 6-0-2 4-5-0 0-2-1 5-4-0
at Campbell 02/16/13 78-87 L 0-0-1 31-15-0 0-3-2 7-1-0 0-0-0 18-2-0 HIGH POINT 02/19/13 67-78 L 3-2-0 18-8-1 6-5-1 0-1-0 0-0-0 3-3-0 at Charleston Southern 02/21/13 69-92 L 3-1-1 16-5-1 0-3-1 0-0-0 2-1-0 15-1-2 at MARIST 2/23/13 74-112 L 11-0-1 18-4-0 6-0-2 4-5-0 0-2-1 5-4-0 at LIBERTY 02-26-13 83-66 w 0-2-0 9-7-0 3-8-6 0-5-0 DNP 7-0-0
at Campbell 02/16/13 78-87 L 0-0-1 31-15-0 0-3-2 7-1-0 0-0-0 18-2-0 HIGH POINT 02/19/13 67-78 L 3-2-0 18-8-1 6-5-1 0-1-0 0-0-0 3-3-0 at Charleston Southern 02/21/13 69-92 L 3-1-1 16-5-1 0-3-1 0-0-0 2-1-0 15-1-2 at MARIST 2/23/13 74-112 L 11-0-1 18-4-0 6-0-2 4-5-0 0-2-1 5-4-0

	E S I A	TIS	TICAL	RANKIN	1GS
		BIG :	SOUTH		
TEAM	Ov	erall		NC	AA
Scoring Offense	78.2	lst		78.2	6tł
Scoring Defense	77.8	llth		77.8	342nc
Scoring Margin	0.4	6th		-0.4	178th
Field Goal Pct.	43.4%	7th		43.4%	172nc
Free Throw Pct.	65.7%	10th		65.7%	280th
3-Point FG Pct.	32.5%	6th		32.5%	227th
3-Point FG Made	9.1	2nd		9.1	4th
Field Goal Pct. Def.	44.8%	9th		44.8%	262nd
3-Point FG Pct. Def.	35.4%	9th		35.4%	259tl
Rebounding	38.2	2nd			
Rebounding Defense	40.7	I2th			
Rebounding Margin	-2.5	I0th		-2.5	268tl
Offensive Rebounds	13.5	2nd			
Defensive Rebounds	24.7	3rd			
Blocked Shots	4.4	2nd		4.4	74th
Assists	15.0	lst		15.0	34tl
Steals	8.1	4th		8.1	48tl
Turnover Margin	+1.39	5th		+1.3	95tl
Assist/Turnover Ratio	1.14	2nd		1.13	66th
	_				
		SIG SC	DUTH		
INDIVIDUAL	Ov	erall		NC	AA
Scoring					
S. Okoye	21.5	İst		21.5	I Oth
D.J. Covington	15.0	10th		15.0	205tl
Rebounding					
S. Okoye	9.4	İst		9.4	32nd
D.J. Covington	7.2	6th		7.2	162nd
Offensive Rebounds					
D.J. Covington	3.0	T-1st			
S. Okoye	2.6	7th			
Defensive Rebounds					
S. Okoye	6.8	İst			
D.J. Covington	4.2	10th			
Field Goal Pct. (Min 5					
D.J. Covington	56.0%	lst		56.0%	25tl
S. Okoye	45.1%	9th		45.1%	163rd
3-Pointers Made Per G	ame				
B. Brown	2.3	6th		2.3	II7th
S. Okoye	1.9	I2th			
	1.8	I4th			
R. Glasgow					
Assists					
Assists R. Glasgow	4.8	5th		4.8	84tl
Assists R. Glasgow Assist/TO Ratio					84th
Assists R. Glasgow Assist/TO Ratio R. Glasgow	4.8 2.46	5th Ist		2.46	
Assists R. Glasgow Assist/TO Ratio R. Glasgow Steals	2.46	lst			
Assists R. Glasgow Assist/TO Ratio R. Glasgow Steals S. Okoye					84th
Assists R. Glasgow Assist/TO Ratio R. Glasgow Steals	2.46	lst			

VMI'S 2012-13 RECORD WHEN
Leading at the Half
Trailing at the Half
Tied at the Half
Leading with 5:00 Left
Trailing with 5:00 Left
Tied with 5:00 Left
Playing Overtime
Playing Games Decided by 5 pts. or less 3-2
Playing Games Decided by 10 pts. or less 2-6
Playing Games Decided by 20 pts. or more4-6
Outrebounding Opponent
Outrebounded by Opponent
Shooting 50% or Better
Shooting Less Than 50%
Opponent Shoots 50% or Better
Opponent Shoots Less Than 50% 13-10
Outshooting Opponent
Outshot by Opponent
Shooting 35% or Better from 3-PT 10-3
Shooting Less Than 35% from 3-PT
Opponent Shoots 35% or Better from 3-PT 9-9
Opponent Shoots Less Than 35% from 3-PT5-8
Outshooting Opponent from 3-PT
Outshot by Opponent from 3-PT
Scoring 80 or More 10-2
Scoring Less than 80
Scoring 90 or More
Scoring Less than 90
Scoring 100 or More
Scoring Less than 100
Opponent Scores 80 or More
Opponent Scores Less than 80
Opponent Scores 90 or More
Opponent Scores Less than 90
Opponent Scores 100 or More
Opponent Scores Less than 100
Committing 20 or More Turnovers
Committing Less Than 20 Turnovers 12-17
Forcing 20 or More Turnovers
Forcing Less Than 20 Turnovers
Forcing More Turnovers Than Opponent11-10
Committing More Turnovers Than Opponent3-7
Forcing and Causing Equal Turnovers
Playing an Morning/Afternoon Game 4-8
Playing a Night Game
Playing in November
Playing in December
Playing in January
Playing in February
Playing in March

2012-13 SUPERLATIVES

	INDIVIDUAL	
	VMI	OPPONENT
Points Scored	39, Stan Okoye at Presbyterian (1/5)	36, Michael Kessens, Longwood (3/7)
Points Scored In A Half	26, Stan Okoye at Presbyterian (1/5)	21, Arlon Harper, Charleston So. (3/9)
Offensive Rebounds	9, D.J. Covington vs. UNC Asheville (2/29)	7, Two Times
Defensive Rebounds	15, Stan Okoye vs. Elon (11/24)	15, Chavaughn Lewis, Marist (2/23)
Total Rebounds	16, Stan Okoye, Two Times	16, Three Times
Field Goals Made	14, D.J. Covington at Campbell (2/16)	13, Michael Kessens, Longwood (3/7)
Field Goal Attempts	27, Stan Okoye vs. UNC Asheville (2/8)	21, Michael Kessens, Longwood (3/7)
Field Goal Percentage (Min. 8 made)	90.9%, D.J. Covington vs. Va. Univ. of LYH (12/3)	1.000%, Shaquille Duncan, Morgan State (12/1)
3-Point Field Goals Made	7, Two Times	7, Mathiang Muo, Charleston Southern (2/21)
3-Point Field Goals Made In A Half	5, Three Times	5, Jack Isenbarger, Elon (11/24)
3-Point Field Goal Attempts	14, Brian Brown at The Citadel (11/10)	11, R.J. Price, Radford (1/30)
3-Point Field Goal Percentage (Min. 5 made)	66.7%, Stan Okoye at Liberty (2/26)	87.5%, Mathiang Muo, Charleston Southern (2/21)
Free Throws Made	12, Stan Okoye vs. Longwood (3/7)	12, Marshall Harris III, The Citadel (11/10)
Free Throw Attempts	14, Stan Okoye vs. Longwood (3/7)	13, Marshall Harris III, The Citadel (11/10)
Free Throw Percentage (Min. 6 made)	1.000%, Rodney Glasgow at Presbyterian (1/5)	1.000%, Four Times
Assists	11, Rodney Glasgow at Longwood (2/6)	14, Trey Freeman, Campbell (2/16)
Steals	7, Gavin Stephenson vs. Central Penn (11/13)	5, Chavaughn Lewis, Maris (2/23)
Blocked Shots	7,Two Times	3, Two Times

		TEAM		
	VMI HIGH	VMI LOW	OPPONENT HIGH	OPPONENT LOW
Points Scored	116, vs. Central Penn (11/13)	49, Two Times	112, at Marist (2/23)	54, Two Times
Points Scored In A Half	64, vs. Central Penn (11/13)	23, Two Times	56, at Marist (2/23) - 2X	22, vs. Winthrop (1/12)
Victory Margin	54, vs. Shenandoah (1/2)	48, at Marist (2/23)	See VMI H/L	See VMI H/L
Offensive Rebounds	21, vs. Va. Univ. of LYH (12/3)	6, at Coastal (1/19)	26, vs. Morgan State (12/1)	8, Two Times
Defensive Rebounds	39, vs. Central Penn (11/13)	17, vs. Gardner-Webb (1/26)	39, at Marist (2/23)	16, vs. Shenandoah (1/2)
Total Rebounds	56, Two Times	25, vs. Gardner-Webb (1/26)	56, vs. Morgan State (12/1)	24, vs. Shenandoah (1/2)
Rebound Margin	32, vs. Shenandoah (1/2)	18, at Charleston So. (2/21)	See VMI H/L	See VMI H/L
Field Goals Made	45, vs. Central Penn (11/13)	17, Two Times	41, Two Times	20, vs. Shenandoah (1/2)
Field Goal Attempts	85, vs. Central Penn (11/13)	48, at Wright State (12/8)	82, at West Virginia (11/28)	51, vs. Gardner-Webb (1/26)
Field Goal Percentage	57.6%, at Longwood (2/6)	30.4%, at Coastal (1/19)	64.1%, at Marist (2/23)	31.7%, vs. Shenandoah (1/2)
Field Goal Percentage In A Half	67.6&, vs. Shenandoah (1/2)	24.1%, vs. Morgan State (12/1)	69.2%, vs. High Point (2/19)	24.4%, Charleston So. (3/9)
3-Point Field Goals Made	16, vs. Longwood (3/2)	5, vs. Charleston So. (3/9)	14, at Charleston So. (2/21)	0, vs. Morgan State (12/1)
3-Point Field Goals Made In A Half	12, vs. Longwood (3/2)	I, Five Times	8, vs. Elon (11/24)	0, Five Times
3-Point Field Goal Attempts	39, at Marist (2/23)	19, Five Times	29, vs. Elon (11/24)	11, vs. Gardner-Webb (1/26)
3-Point Field Goal Percentage	50.0%, vs. Winthrop (1/12)	17.9%, vs. Charleston So. (3/9)	57.1%, at Marist (2/23)	0.0%, vs. Morgan State (12/1)
Free Throws Made	25, vs. Elon (11/24)	I, vs. Gardner-Webb (1/26)	25, at Campbell (2/16)	3, vs. Winthrop (1/12)
Free Throw Attempts	34, Two Times	4, vs. Gardner-Webb (1/26)	36, vs. Morgan State (12/1)	5, vs. Winthrop (1/12)
Free Throw Percentage	85.7%, vs. Longwood (3/2)	25.0%, vs. Gardner-Webb (1/26)	1.000%, at Longwood (2/6)	38.1%, vs. Central Penn (11/13)
Assists	28, vs. Central Penn (11/13)	7, vs. Charleston So. (3/9)	27, at Marist (2/23)	7, vs. Army (11/11)
Steals	20, vs. Va. Univ. of LYH (12/3)	I, at Wright State (12/8)	12, vs. Central Penn (11/13)	2, Two Times
Turnovers	21, vs. Central Penn (11/13)	7, vs. Liberty (1/9)	31, vs. Va. Univ of LYH (12/3)	5, at High Point (1/23)
Blocked Shots	10, at Old Dominion (11/21)	2, Four Times	6, Three Times	0, Five Times
Personal Fouls	26, vs. Morgan State (12/1)	10, at Old Dominion (11/21)	26, vs. Va. Univ of LYH (12/3)	8, at Longwood (2/6)

Italic- Occurred in Big South Tournament Game

2012-13 Starting Lineups

Nov. 10	at The Citadel	Glasgow	Brown	Okoye	Covington	Gore
Nov. 11	vs.Army	Glasgow	Brown	Okoye	Covington	Gore
Nov. 13	Central Penn College	Glasgow	Brown	Okoye	Covington	Gore
Nov. 15	at Virginia Tech	Glasgow	Brown	Okoye	Covington	Gore
Nov. 21	at Old Dominion	Glasgow	Brown	Okoye	Covington	Gore
Nov. 24	Elon	Glasgow	Brown	Okoye	Covington	Gore
Nov. 28	at West Virginia	Glasgow	Brown	Okoye	Covington	Gore
Dec. I	Morgan State	Glasgow	Brown	Okoye	Covington	Gore
Dec. 3	Va. Univ. of Lynchburg	Glasgow	Brown	Okoye	Covington	Gore
Dec. 8	at Wright State	Glasgow	Brown	Okoye	Covington	Gore
Dec. 22	at George Washington	Glasgow	Brown	Okoye	Covington	Gore
Jan. 2	Shenandoah	Glasgow	Brown	Okoye	Covington	Gore
Jan. 5	at Presbyterian College*	Glasgow	Brown	Okoye	Covington	Gore
Jan. 9	Liberty*	Glasgow	Brown	Okoye	Covington	Gore
Jan. 12	Winthrop*	Glasgow	Brown	Okoye	Covington	Gore
Jan. 16	Campbell*	Glasgow	Brown	Okoye	Covington	Gore
Jan. 19	at Coastal Carolina*	Glasgow	Brown	Okoye	Covington	Gore
Jan. 23	at High Point*	Glasgow	Brown	Okoye	Covington	Gore
Jan. 26	Gardner-Webb*	Glasgow	Brown	Okoye	Covington	Gore
Jan. 30	at Radford*	Glasgow	Brown	Okoye	Covington	Anglade
Feb. 6	at Longwood*	Glasgow	Brown	Okoye	Covington	Anglade
Feb. 8	UNC Asheville*	Glasgow	Brown	Okoye	Covington	Anglade
Feb. 13	Radford*	Glasgow	Brown	Okoye	Covington	Anglade
Feb. 16	at Campbell*	Carr	Brown	Okoye	Covington	Anglade
Feb. 19	High Point*	Carr	Brown	Okoye	Covington	Gore
Feb. 21	at Charleston Southern*	Carr	Brown	Okoye	Covington	Gore
Feb. 23	at Marist	Carr	Marshall	Okoye	Covington	Gore
Feb. 26	at Liberty*	Glasgow	Brown	Okoye	Covington	Gore
Mar. 2	Longwood*	Glasgow	Carr	Okoye	Covington	Gore
Mar. 5	BSC Tournament - QF	Glasgow	Brown	Okoye	Covington	Gore
Mar. 7	BSC Tournament - Semi	Glasgow	Brown	Okoye	Covington	Gore
I						

_				
2	STARTING	G LINE	JP BREA	KDOWN
2	Glasgow, Brown, O	koye, Covingto	on, Gore	11-11
2	Glasgow, Brown, O	koye, Covingto	on, Anglade	2-2
2	Carr, Brown, Okoye	e, Covington, A	Anglade	0-1
2	Carr, Brown, Okoye	e, Covington, 0	Gore	0-2
2	Carr, Marshall, Oko	ye, Covington	, Gore	0-1
1	Glasgow, Carr, Oko	ye, Covington	, Gore	I -O
2				
2	Cai	eer Games	2012-13	Career
1	Player	Played	Starts	Starts
2	Stan Okoye	123	31	101
2	Nick Gore	118	26	56
1	Rodney Glasgow	85	27	75
2	D.J. Covington	80	31	52
2	Joe Carr	65	5	6
2	Brian Brown	53	29	29
2	Jarid Watson	48	0	6
1	Phillip Anglade	31	5	5
1	Tim Marshall	31	1	1
1	Drew Absher	30	0	0
1	Dorian Albritton	25	0	0
1	Gavin Stephenson	22	0	0
-	Christian Burton	18	0	0
-				
-				
2				
-				
2				
1				
-				
: [1			

Tracking the Keydets in 2012-13

		Largest Lead	Largest Deficit	Best Run	Best Opp. Run	Pts. off TO	Pts in Paint	2nd Chance	Bench Pts.
Nov. 10	at The Citadel	П	10	16-4	11-0	20	26	15	6
Nov. II	vs. Army	4	16	N/A	N/A	9	31	10	20
Nov. 13	Central Pennsylvania College	37	2	19-2	9-0	35	59	14	27
Nov. 15	at Virginia Tech	4	31	16-0	16-3	16	38	18	28
Nov. 21	at Old Dominion	13	6	13-0	13-3	21	40	8	21
Nov. 24	Elon	10	4	12-2	12-2	12	32	11	10
Nov. 28	at West Virginia	5	36	11-0	42-20	15	30	5	28
Dec. I	Morgan State	13	6	12-2	11-2	27	30	24	15
Dec. 3	Virginia University of Lynchburg	41	None	21-2	9-4	31	50	21	43
Dec. 8	at Wright State	10	35	16-6	23-5	6	16	7	31
Dec. 22	at George Washington	4	10	14-4	8-0	Ш	20	11	16
Jan. 2	Shenandoah	56	None	23-0	9-2	21	50	21	52
Jan. 5	at Presbyterian College*	18	2	11-2	11-4	13	26	5	4
Jan. 9	Liberty*	19	4	12-2	8-0	16	28	15	9
Jan. 12	Winthrop*	21	5	17-4	14-5	28	26	8	17
Jan. 16	Campbell*	19	9	13-0	6-0	18	20	10	8
Jan. 19	at Coastal Carolina*	3	23	12-2	15-5	8	12	3	5
Jan. 23	at High Point*	3	35	11-4	20-4	4	28	13	15
Jan. 26	Gardner-Webb*	1	14	11-2	15-2	16	16	6	14
Jan. 30	at Radford*	10	8	13-5	12-2	7	28	26	20
Feb. 6	at Longwood*	33	None	11-0	8-2	10	46	18	15
Feb. 8	UNC Asheville*	6	15	10-4	22-4	15	32	26	9
Feb. 13	Radford*	8	9	12-1	13-2	8	38	16	10
Feb. 16	at Campbell*	1	16	9-0	21-5	22	36	22	18
Feb. 19	High Point*	13	14	13-2	25-10	11	28	12	6
Feb. 21	at Charleston Southern*	None	27	13-0	19-3	21	18	13	20
Feb. 23	at Marist	3	40	17-4	36-9	24	30	13	26
Feb. 26	at Liberty*	24	4	13-1	7-2	10	36	26	11
Mar. 2	Longwood*	21	5	16-0	9-3	27	30	10	19
<u>Mar.</u> 7	vs. Longwood - BSC Quarterfinals	17	6	12-0	18-8	19	42	7	0
Mar. 9	vs. Charleston So BSC Semifinals	9	10	10-4	14-2	I	30	14	6

2012-13 GAME BOX SCORES

GAME 1

The Citadel 84 (1-0), VMI 76 (0-1) Charleston, S.C. ● Nov. 10, 2012 Attendance: 1,180

		з-рі									
VMI	fg-fga	fg-fga	ft-fta	o-d-tot	pf	tp	а	to	blk	s	min
GLASGOW	4-10	3-8	0-0	0-5-5	4	11	4	5	0	1	37
BROWN	7-15	7-14	1-2	1-1-2	3	22	3	1	0	1	34
OKOYE	5-15	2-4	2-2	2-4-6	1	14	2	6	0	0	36
COVINGTO	N6-11	0-0	3-4	6-3-9	4	15	1	3	1	1	31
GORE	2-4	2-4	2-2	1-1-2	5	8	3	0	0	3	17
STEPHENS	ON2-5	0-2	0-0	1-0-1	3	4	1	0	0	0	12
CARR	0-1	0-1	0-0	0-3-3	1	0	1	1	0	1	6
ANGLADE	1-3	0-0	0-0	2-0-2	1	2	0	1	1	0	11
MARSHALL	. 0-4	0-4	0-0	0-1-1	2	0	2	1	0	0	16
TEAM				1-1-2							
Totals	27-68	14-37	8-10	14-19-33	24	76	17	18	2	7	200
TOTAL FG%: 39.7% 3-Pt. FG%: 37.8% F Throw %: 80.0%											

		3-pt									
CIT	fg-fga	fg-fga	ft-fta	o-d-tot	pf	tp	а	to	blk	s	min
HARRIS III	3-7	1-4	12-13	1-2-3	0	19	9	3	0	1	33
MILLER	2-8	0-4	2-2	0-0-0	1	6	5	3	0	3	19
BRAY	3-5	2-3	0-1	1-2-3	1	8	0	1	0	0	24
VAN SCYOO	5-10	2-5	6-8	2-5-7	3	18	0	3	0	3	31
GROSELLE	9-11	0-0	3-4	3-12-15	1	21	2	2	0	2	33
SETZEKORN	N 3-5	2-2	0-0	0-0-0	1	8	0	1	0	1	21
JENKINS	0-1	0-0	0-0	0-0-0	0	0	1	2	0	0	9
MOORE	1-3	0-0	0-0	1-1-2	0	2	0	2	0	1	16
ELMORE	1-1	0-0	0-0	0-1-1	1	2	0	0	0	0	7
MARSHALL	. 0-3	0-1	0-0	0-4-4	2	0	1	1	0	0	7
TEAM				3-1-4				1			
Totals	27-54	7-19	23-28	11-28-39	10	84	18	19	0	11	200
TOTAL FG 9	%: 50.09	% 3-Pt.	FG%: 3	6.8% F Th	ıroı	N %	: 82	2.19	6		

Score by Periods	<u>1st</u>	2nd	<u>Total</u>
VMI	34	42	76
The Citadel	34	50	84

GAME 2

Army 80 (1-1), VMI 74 (0-2) Charleston, S.C. ● Nov. 11, 2012 Attendance: 778

		3-pt									
VMI	fg-fga	fg-fga	ft-fta	o-d-tot	pf	tp	а	to	blk	s	min
GLASGOW	3-8	1-3	0-0	0-2-2	1	7	5	1	0	2	28
BROWN	1-8	0-5	0-0	0-0-0	2	2	1	1	0	1	26
OKOYE	12-21	4-5	3-7	3-5-8	3	31	3	2	0	2	34
COVINGTO	N 1-4	0-0	0-0	2-1-3	3	2	1	2	1	0	18
GORE	5-11	2-7	2-2	2-7-9	2	14	3	2	1	2	33
STEPHENS	ON2-4	1-2	0-0	0-2-2	3	5	1	3	0	0	12
CARR	0-0	0-0	0-0	0-0-0	0	0	0	1	0	1	5
ANGLADE	2-7	0-0	2-6	8-3-11	2	6	0	0	1	0	19
WATSON	0-0	0-0	0-0	0-0-0	0	0	0	0	0	0	4
MARSHALL	. 3-9	1-6	0-0	0-0-0	1	7	1	0	0	1	21
TEAM				4-1-5				1			
Totals	29-72	9-28	7-15	19-21-40	17	74	15	13	3	9	200
TOTAL FG9	6: 40.3%	6 3-Pt.	FG%: 3.	2.1% Fre	e Tł	irov	v%:	: 46	.7%		

		3-pt									
ARMY	fg-fga	fg-fga	ft-fta	o-d-tot	pf	tp	а	to	Ыk	s	min
COX	3-4	1-2	1-1	1-4-5	0	8	1	1	0	0	24
ELLIS	6-11	1-4	6-8	0-3-3	3	19	0	1	3	0	27
HERBECK	3-14	2-10	2-4	3-1-4	0	10	0	3	0	0	28
PLOMB	1-3	0-2	2-2	1-2-3	0	4	1	1	0	1	9
SPRINGER	3-4	0-0	1-2	2-3-5	3	7	0	0	0	0	20
LENOX	0-0	0-0	0-0	0-1-1	0	0	0	1	0	0	6
WILLIAMS	3-3	0-0	2-3	0-1-1	4	8	1	3	0	1	22
GRAMLING	2-6	0-2	0-0	1-4-5	0	4	4	0	0	0	16
LORD	0-0	0-0	0-0	0-0-0	0	0	0	1	0	0	0
WILSON	3-6	1-2	2-2	1-1-2	0	9	0	0	0	1	17
FERGUSON	1-2	0-0	0-0	0-2-2	2	2	0	0	0	0	3
TOOMEY	2-3	1-2	0-0	0-4-4	0	5	0	4	1	0	16
FELTON	0-0	0-0	0-0	0-0-0	1	0	0	0	0	0	0
STIRE	2-2	0-0	0-0	1-1-2	2	4	0	1	0	0	12
TEAM				1-3-4				1			
Totals	29-58	6-24	16-22	11-30-41	15	80	7	17	4	3	200
TOTAL FG	6 3-Pt.	FG%: 2	5.0% Fre	e Tł	irov	v%	: 72	.7%			

Score by Periods	1st	2nd	<u>Total</u>
VMI	36	38	74
Army	46	34	80

GAME 3

VMI 116 (1-2), Central Penn College 81 (4-1) Lexington, Va. ● Nov. 13, 2012 Attendance: 570

		3-pt									
CPC	fg-fga	fg-fga	ft-fta	o-d-tot	pf	tp	а	to	Ыk	s	min
DORSEY	9-20	0-1	3-6	2-4-6	3	21	2	3	0	2	29
KIRKLAND	3-9	1-2	3-4	1-1-2	4	10	2	3	0	2	18
DRAYTON	3-9	0-3	1-4	0-1-1	2	7	1	3	0	1	24
CLAGETT	2-6	0-2	0-0	1-2-3	1	4	2	7	0	3	28
ARNOLD	3-6	2-5	1-1	1-1-2	1	9	2	3	0	2	21
JALLOH	1-4	0-0	0-2	0-2-2	0	2	1	2	0	0	11
HENRY-MARSHAL	2-2	0-0	0-3	0-2-2	1	4	0	0	0	0	9
WILSON	3-7	2-5	0-0	2-1-3	1	8	2	2	0	2	19
MARSHALL	1-1	1-1	0-0	0-1-1	0	3	0	1	0	0	3
BARWIN	0-2	0-1	0-0	0-0-0	0	0	1	0	0	0	6
CHESTER	3-5	0-0	0-0	1-7-8	1	6	1	2	0	0	18
DAVIS	3-7	1-1	0-1	2-3-5	2	7	0	0	0	0	14
TEAM				3-4-7				1			
Totals	33-78	7-21	8-21	13-29-42	16	81	14	27	0	12	200
TOTAL FG%	6: 42.3%	6 3-Pt. I	FG%: 3	3.3% <i>Fre</i>	e Tł	irov	v%.	: 38	.1%		
	DORSEY KIRKLAND DRAYTON CLAGETT ARNOLD JALLOH HENRY-MARSHALL WILSON MARSHALL BARWIN CHESTER DAVIS TEAM Totals	DORSEY 9-20 KIRKLAND 3-9 DRAYTON 3-9 CLAGETT 2-6 ARNOLD 3-6 JALLOH 1-4 HENRYMARSHALL 2-2 MILSON 3-7 MARSHALL 1-1 BARWIN 0-2 CHESTER 3-5 DAVIS 7-7 EAM TeAM Totals 33-78	KPC fg-fga fg-fga DORSEY 9-20 0-1 KIRKLAND 3-9 1-2 DRAYTON 3-9 0-3 CLAGETT 2-6 0-2 ARNOLD 3-6 2-5 JALLOH 1-4 0-0 HENRY-MARSHALL 2-2 0-0 WILSON 3-7 2-5 MARSHALL 1-1 1-1 BARWIN 0-2 0-1 CHESTER 3-5 0-0 DAVIS 3-7 1-8 TEAM 1-1 1-1 TEAM 1-1 1-1	CPC fg-fga fg-fga ft-fta DORSEY 9-20 0-1 3-6 KIRKLAND 3-9 0-3 3-4 DRAYTON 3-9 0-2 0-0 DRAYTON 3-6 0-2 0-0 ARNOLD 3-6 2-5 1-1 JALLOH 1-4 0-0 0-2 HENRY-MARSHALL 2-2 0-0 0-3 WILSON 3-7 2-5 0-0 MARSHALL 1-1 1-1 0-0 BARWIN 0-2 0-1 0-0 CHESTER 3-5 0-0 0-0 DAVIS 3-7 1-1 0-0 DAVIS 3-7 1-1 0-0 TEAM	CPC fg-fgab fg-fgab ft-ftab o-d-tot DORSEY 9-20 0-1 3-6 2-4-6 KIRKLAND 3-9 1-2 3-4 0-1-1 DRAYTON 3-9 1-2 3-4 0-1-1 CLAGETT 2-6 0-2 0-0 1-2-3 ARNOLD 3-6 2-5 1-1 1-1-2 JALLOH 1-4 0-0 0-2 0-2-2 HENRY-MARSHALL 2-2 0-0 0-3 0-2-2 WILSON 3-7 2-5 0-0 2-1-3 MARSHALL 1-1 1-1 0-0 0-1-1 BARWIN 0-2 0-1 0-0 0-0 CHESTER 3-5 0-0 0-0 0-0 DAVIS 3-6 0-0 0-0 0-0 TEAM 3-4 0-0 0-0 0-0 AU 3-4 0-0 0-0 0-0 AU 0-0 0-0 0-0	CPC fg-fgab fg-fgab ft-ftab o-d-tot pf DORSEY 9-20 0-1 3-6 2-4-6 3 KIRKLAND 3-9 1-2 3-4 0-1-1 4 DRAYTON 3-9 0-2 0-0 1-2-3 1 CLAGETT 2-6 0-2 0-0 1-2-3 1 ARNOLD 3-6 2-5 1-1 1-1-2 1 JALLOH 1-4 0-0 0-2 0-2-2 0 WILSON 3-7 2-5 0-0 2-1-3 1 MARSHALL 1-1 1-1 0-0 0-1-1 0 BARWIN 0-2 0-1 0-0 0-1-1 0 CHESTER 3-5 0-0 0-0 0-0 0 DAVIS 3-6 0-0 0-0 0-0 0 TEAM 3-4 1-1 0-0 0-0 0 AUS 3-4 1-2 3-4-7 1<	CPC fg-fgab fg-fgab ft-ftab o-d-tot pf tp DORSEY 9-20 0-1 3-6 2-4-6 3 21 KIRKLAND 3-9 1-2 3-4 0-1-1 2 7 DRAYTON 3-9 0-2 0-0 1-2-3 1 4 CLAGETT 2-6 0-2 0-0 1-2-3 1 4 ARNOLD 3-6 2-5 1-1 1-1-2 1 9 JALLOH 1-4 0-0 0-2 0-2-2 0 2 WILSON 3-7 2-5 0-3 0-2-2 1 4 MARSHALL 1-1 1-1 0-0 0-1-1 0 3 3 BARWIN 0-2 0-1 0-0 0-0-0 0 0 0 0 CHESTER 3-5 0-0 0-0 0-0 0 0 0 0 DAVIS 3-6 0-0 0-0 <th>CPC fg-fga fg-fga ft-fa co-d-tot pf tp ta DORSEY 9-20 0-1 3-6 2-4-6 3 21 2 KIRKLAND 3-9 1-2 3-4 1-1-2 4 1 7 1 DRAYTON 3-9 0-3 1-4 0-1-1 2 7 1 CLAGETT 2-6 0-2 0-0 1-2-3 1 4 2 ARNOLD 3-6 2-5 1-1 1-1-2 1 9 2 1 JALLOH 1-4 0-0 0-2 0-2-2 0 2 1 4 2 WILSON 3-7 2-5 0-0 2-1-3 1 8 2 MARSHALL 1-1 1-1 0-0 0-1-1 0 0 0 0 0 0 0 1 1 1 0 1 1 0 1 1 0 0</th> <th>CPC fg-fga fg-fga ft-fta 0-d-tot ff fg d t d t g t g t t g t<</th> <th>CPC fg-fga fg-fga ft-fta o-d-tot ff fg tg tb bl d 2 2 3 0 c c 1 1 0 <</th> <th>CPC fg-fga fg-fga f-fta o-d-tot ff tp a to bls s DORSEY 9-20 0-1 3-6 2-46 3 21 2 3 0 2 KIRKLAND 3-9 0-3 3-4 1-1-2 4 10 2 3 0 2 DRAYTON 3-9 0-3 1-4 0-1-1 2 7 1 0 0 1 0 0 1 0 0 0 1 0</th>	CPC fg-fga fg-fga ft-fa co-d-tot pf tp ta DORSEY 9-20 0-1 3-6 2-4-6 3 21 2 KIRKLAND 3-9 1-2 3-4 1-1-2 4 1 7 1 DRAYTON 3-9 0-3 1-4 0-1-1 2 7 1 CLAGETT 2-6 0-2 0-0 1-2-3 1 4 2 ARNOLD 3-6 2-5 1-1 1-1-2 1 9 2 1 JALLOH 1-4 0-0 0-2 0-2-2 0 2 1 4 2 WILSON 3-7 2-5 0-0 2-1-3 1 8 2 MARSHALL 1-1 1-1 0-0 0-1-1 0 0 0 0 0 0 0 1 1 1 0 1 1 0 1 1 0 0	CPC fg-fga fg-fga ft-fta 0-d-tot ff fg d t d t g t g t t g t<	CPC fg-fga fg-fga ft-fta o-d-tot ff fg tg tb bl d 2 2 3 0 c c 1 1 0 <	CPC fg-fga fg-fga f-fta o-d-tot ff tp a to bls s DORSEY 9-20 0-1 3-6 2-46 3 21 2 3 0 2 KIRKLAND 3-9 0-3 3-4 1-1-2 4 10 2 3 0 2 DRAYTON 3-9 0-3 1-4 0-1-1 2 7 1 0 0 1 0 0 1 0 0 0 1 0

		3-pt									
VMI	fg-fga	fg-fga	ft-fta	o-d-tot	pf	tp	а	to	blk	s	min
OKOYE	7-12	0-2	2-4	3-6-9	1	16	3	4	1	1	21
GORE	6-10	2-5	2-4	2-11-13	0	16	2	1	0	2	29
COVINGTO	N8-17	0-0	4-5	5-8-13	4	20	1	2	5	2	23
GLASGOW	6-10	2-4	3-3	0-3-3	0	17	9	1	0	1	24
BROWN	7-12	5-9	1-2	2-1-3	2-	20	2	0	0	1	22
BURTON	1-2	1-2	0-0	0-0-0	0	3	1	0	0	0	4
ABSHER	0-0	0-0	0-0	0-0-0	0	0	1	0	0	0	4
STEPHENS	DN2-5	0-2	1-2	1-3-4	2	5	3	2	0	7	20
CARR	2-2	0-0	0-0	1-0-1	3	4	2	4	0	1	14
ALBRITTON	1 2-5	1-3	0-0	0-1-1	2	5	0	0	0	0	14
ANGLADE	0-0	0-0	0-0	0-0-0	0	0	0	0	0	0	2
WATSON	0-2	0-0	0-0	0-2-2	2	0	4	3	2	1	11
MARSHALL	. 4-8	2-6	0-0	0-3-3	1	10	0	4	0	1	12
TEAM				1-1-2							
Totals	45-85	13-33	13-20	15-39-54	17	116	28	21	8	17	200
TOTAL FG9	6: 52.9%	3-Pt. I	FG%: 3	9.4% Fre	e Tł	irou	1%:	: 65	.0%		

Score by Periods	1st	2nd	Total
Central Penn Colleg	je 36	45	81
VMI	52	64	116

GAME 4

Virginia Tech 95 (3-0), VMI 80 (1-3) Blacksburg, Va. ● Nov. 15, 2012 Attendance: 6,883

		3-pt									
VMI	fg-fga	fg-fga	ft-fta	o-d-tot	pf	tp	а	to	Ыk	s	min
OKOYE	5-10	0-3	3-5	1-6-7	1	13	1	3	0	0	27
COVINGTO	V10-17	0-1	3-4	0-0-0	1	23	1	0	3	0	28
GORE	1-5	0-4	1-1	1-1-2	1	3	1	1	0	0	20
GLASGOW	5-11	3-8	0-0	0-3-3	3	13	4	4	0	2	32
BROWN	0-4	0-4	0-0	1-12	0	0	1	0	0	0	16
STEPHENSO	N3-6	1-1	1-1	1-3-4	1	8	1	1	0	1	17
CARR	0-0	0-0	0-0	0-0-0	2	0	3	0	0	1	8
ALBRITTON	2-6	2-6	0-0	1-12	1	6	1	0	0	0	14
ANGLADE	1-2	0-0	4-4	1-2-3	1	6	0	0	2	0	13
WATSON	1-1	0-0	0-0	1-1-2	1	2	0	0	1	0	3
MARSHALL	2-11	2-10	0-0	1-0-1	1	6	2	1	0	1	22
TEAM				2-5-7				0			
Totals	30-73	8-37	12-15	10-23-33	13	80	15	10	6	5	200
TOTAL FG%	6: 41.1%	3-Pt. I	F G%: 2	1.6% <i>Fre</i>	e Th	irou	1%:	80	.0%		

		з-рт									
VT	fg-fga	fg-fga	ft-fta	o-d-tot	pf	tp	а	to	blk	s	min
RAINES	6-9	0-0	2-3	6-4-10	3	14	0	0	0	1	20
EDDIE	6-11	3-6	2-2	0-8-8	2	17	3	4	1	2	28
BARKSDALE	4-8	0-0	3-4	1-5-6	1	11	1	0	0	0	25
BROWN	4-12	2-6	1-2	0-4-4	2	11	4	4	0	0	24
GREEN	9-13	1-1	4-4	1-3-4	0	23	6	1	0	3	33
van ZEGERE	N 2-3	0-0	0-0	1-7-8	3	4	1	0	1	0	18
PATRICK	0-2	0-2	0-0	0-1-1	1	0	1	2	0	1	11
RANKIN	0-0	0-0	0-0	0-0-0	0	0	0	2	0	0	3
DONLON	0-0	0-0	0-0	0-0-0	0	0	0	0	0	0	1
BEYER	0-0	0-0	0-0	0-0-0	0	0	0	0	0	0	1
RACER	0-0	0-0	0-0	0-0-0	0	0	0	0	0	0	3
JOHNSTON	3-6	3-6	0-0	0-0-0	1	9	0	0	0	0	19
WOOD	2-4	2-3	0-0	0-2-2	2	6	0	0	0	0	14

0-1-1 36-68 11-24 12-15 9-35-44 15 95 16 13 2 7 200 Totals **TOTAL FG%:** 52.9% **3-Pt. FG%:** 45.8% **Free Throw%:** 80.0%

Score by Periods	1st	2nd	Total
VMI	30	50	80
Virginia Tech	46	49	95

TEAM

GAME 5

VMI 76 (2-0), Old Dominion 71 (1-4) Norfolk, Va. ● Nov. 21, 2012 Attendance: 6,801

		3-pt									
VMI	fg-fga	fg-fga	ft-fta	o-d-tot	pf	tp	а	to	Ыk	s	min
OKOYE	9-18	1-5	3-5	1-6-7	1	22	3	3	2	4	30
GORE	1-6	0-2	0-2	2-4-6	1	2	5	1	0	1	33
COVINGTO	N4-10	0-0	5-7	4-6-10	1	13	1	3	7	3	37
GLAGOW	5-10	1-6	2-4	1-0-1	3	13	5	2	0	2	35
BROWN	2-2	1-1	0-0	1-0-1	1	5	1	0	0	0	16
STEPHENSO	DN2-3	0-1	2-2	0-1-1	0	6	0	0	0	0	10
ALBRITTON	3-5	3-5	0-0	0-1-1	0	9	2	3	0	0	15
ANGLADE	3-5	0-0	0-0	0-1-1	1	6	0	0	1	2	18
MARSHALL	0-1	0-1	0-0	0-0-0	2	0	0	0	0	0	6
TEAM				3-3-6				1			
Totals	29-60	6-21	12-20	12-22-34	10	76	17	13	10	12	200
TOTAL FG%	6: 48.3%	6 3-Pt. F	G%: 28	3.6% Free	Thi	row	%:	60.0)%		

ODU	fg-fga	fg-fga	ft-fta	o-d-tot	pf	tp	а	to	blk	s	min
ROSS	5-8	0-0	0-0	6-3-9	3	10	1	3	2	1	30
PAINTER	1-6	0-0	0-0	3-6-9	2	2	0	0	2	1	19
BATTEN	7-14	4-7	3-4	1-3-4	1	21	4	1	0	0	22
CLARK	4-8	0-1	1-2	0-0-0	1	9	2	2	0	2	23
HILL	5-11	3-5	0-2	2-5-7	2	13	4	3	0	1	33
WRIGHT	1-6	0-1	0-0	1-3-4	0	2	0	4	0	1	19
BACOTE	3-11	0-5	0-0	1-1-2	2	6	3	2	0	1	21
PALMORE	2-6	0-0	0-0	3-0-3	4	4	3	1	1	2	22
LARSEN	2-3	0-0	0-0	0-3-3	1	4	1	1	0	0	11
TEAM				5-1-6				1			
Totals	30-73	7-19	4-8	22-25-47	16	71	18	18	5	9	200
TOTAL FG9	%: 41.1%	6 3-Pt.	FG%: 3	6.8% Fre	e Tl	irov	v%.	: 50	.0%		

Score by Periods	1st	2nd	Tota
VMI	47	29	76
Old Dominion	34	37	71

3-pt

GAME 6

VMI 90 (3-3), Elon 81 (4-2) Lexington, Va. ● Nov. 24, 2012

Attendance: 1,272

		o-μι									
ELON	fg-fga	fg-fga	ft-fta	o-d-tot	pf	tp	а	to	blk	s	miı
BEAUMON'	Г 5-13	0-2	2-2	3-3-6	5	12	6	0	0	1	32
TROUTMAN	N 7-16	0-0	2-2	3-5-8	2	16	0	1	0	3	28
HAMILTON	4-9	2-5	0-0	0-3-3	2	10	1	2	0	2	26
ISENBARGE	R8-13	6-10	3-5	1-1-2	3	25	0	1	0	2	37
KOCH	2-8	1-5	0-0	0-3-3	1	5	2	3	1	0	26
BONNEY	0-1	0-0	2-2	0-0-0	0	2	0	0	0	0	2
SAMSON	2-11	1-7	0-0	2-3-5	1	5	4	0	0	1	30
SABATO	1-3	0-0	0-0	1-2-3	1	2	1	2	0	0	10
EDOMWON	1YI0-0	0-0	0-0	0-0-0	2	0	0	0	0	0	1
WINTERS	1-1	0-0	2-2	1-3-4	2	4	0	1	0	0	8
TEAM				4-1-5							

Totals 30-75 10-29 11-13 15-24-39 19 81 14 10 1 9 200 TOTAL FG%: 40.0% 3-Pt. FG%: 34.5% Free Throw %: 84.6%

		3-pt									
VMI	fg-fga	fg-fga	ft-fta	o-d-tot	pf	tp	а	to	Ыk	s	min
OKOYE	10-19	1-2	9-13	1-15-16	1	30	4	3	2	3	34
GORE	2-5	0-1	0-0	1-3-4	1	4	5	1	2	1	30
COVINGTO	N 7-9	0-0	6-7	2-1-3	3	20	1	1	1	0	24
GLASGOW	1-3	1-2	7-8	1-2-3	4	10	3	4	0	0	32
BROWN	5-9	4-8	2-2	0-1-1	3	16	1	0	0	1	33
STEPHENSO	2N0-1	0-0	0-0	1-1-2	2	0	0	2	0	1	8
ALBRITTON	l 1-5	1-4	0-0	1-3-4	0	3	1	1	0	0	17
ANGLADE	2-4	0-0	1-1	2-2-4	2	5	0	0	1	0	12
WATSON	1-2	0-0	0-0	1-0-1	0	2	0	0	0	0	5
MARSHALL	. 0-3	0-2	0-0	0-1-1	0	0	0	0	0	0	5
TEAM				0-0-0							
Totals	20-60	7-10	25.21	10-20-20	16	۵n	15	12	6	6	200

TOTAL FG%: 48.3% **3-Pt. FG%:** 36.8% **Free Throw%:** 80.6%

Score by Periods	1st	2nd	<u>Total</u>
Elon	46	35	81
\/A/I	13	47	00

West Virginia 94 (2-3), VMI 69 (3-4) Morgantown, W.Va. ● Nov. 28, 2012

Attendance: 7,531

3-pt												
VMI fg-fga fg-fga ft-fta o-d-tot pf tp a to blk s mir												
OKOYE	6-14	1-4	1-6	3-5-8	3	14	2	2	0	0	32	
GORE	2-4	1-3	0-0	0-1-1	1	5	0	1	0	1	23	
COVINGTO	N5-12	0-0	2-3	3-4-7	3	12	1	3	3	1	24	
GLASGOW	2-6	0-2	3-3	0-6-6	0	7	7	4	0	2	29	
BROWN	1-5	1-5	0-0	1-1-2	2	3	2	1	0	0	18	
BURTON	1-1	1-1	0-0	0-0-0	0	3	0	0	0	0	1	
ABSHER	0-0	0-0	0-0	0-1-1	0	0	1	0	0	0	1	
STEPHENSO	DN0-3	0-1	2-2	0-2-2	0	2	3	1	0	0	10	
CARR	0-0	0-0	0-0	1-1-2	4	0	3	1	0	0	7	
ALBRITTON	I 1-7	1-6	0-2	0-1-1	1	3	0	1	0	0	15	
ANGLADE	2-5	0-0	1-2	2-3-5	3	5	0	0	0	1	14	
WATSON	1-2	0-0	2-4	2-3-5	0	4	0	0	1	0	8	
MARSHALL	4-8	3-6	0-0	0-2-2	3	11	0	1	0	1	18	
TEAM				1-1-2								
Totals	25-67	8-28	11-22	13-31-44	20	69	19	15	4	6	200	
TOTAL FG9	6: 37.39	% 3-Pt.	F G%: 2	8.6% F TI	۱ro۱	v %	: 50	0.09	6			

		3-pt										
WVU	fg-fga	fg-fga	ft-fta	o-d-tot	pf	tp	а	to	blk	s	min	
KILICLI	5-8	0-0	3-3	2-3-5	4	13	0	1	1	1	16	
HENDERSC	N4-11	1-3	1-2	1-6-7	2	10	2	1	0	0	29	
MURRAY	6-12	1-1	0-0	4-5-9	2	13	0	0	2	0	21	
STATEN	7-10	0-1	4-4	2-5-7	1	18	3	2	0	1	26	
HINDS	2-5	0-2	0-1	2-1-3	1	4	3	2	0	0	14	
RUTLEDGE	1-1	0-0	0-0	0-0-0	1	2	0	0	0	0	1	
HARRIS	4-9	1-3	1-2	1-3-4	3	10	1	1	1	1	16	
BROWN	1-7	0-3	0-0	1-4-5	1	2	2	0	0	0	15	
BROWNE	4-11	0-3	3-4	3-4-7	1	11	7	0	0	2	26	
DICKERSON	V 0-3	0-3	0-0	0-0-0	0	0	0	0	0	0	2	
ROMEO	0-1	0-0	0-0	0-0-0	0	0	0	0	0	0	4	
NOREEN	0-0	0-0	0-0	0-1-1	1	0	0	0	0	0	5	
MILES	3-4	0-0	5-5	1-2-3	3	11	2	1	2	4	25	
TEAM				0-1-1								
Totals	37-82	3-19	17-21	17-35-52	20	94	20	8	6	9	200	
TOTAL FG	TOTAL FG%: 60.9% 3-Pt. FG%: 59.1% F Throw %: 85.0%											

Score by Periods	1st	2nd	<u>Total</u>
VMI	50	31	81
Charleston Southern	58	56	114

GAME 8

Morgan State 81 (3-3), VMI 80 (3-5) (OT) Lexington, Va. ● Dec. 1, 2012

Attendance: 2,684

MSU	fg-fga	fg-fga	ft-fta	o-d-tot	pf	tp	а	to	blk	s	min
HEATH	2-2	0-0	0-0	1-2-3	2	4	2	0	0	0	8
JACKSON	4-14	0-5	7-9	3-6-9	5	15	5	3	1	2	40
CHILES	4-8	0-0	5-5	1-3-4	3	13	0	1	0	0	14
HUBBARD	5-15	0-3	5-8	5-5-10	1	15	2	4	1	2	40
BOZEMAN	1-7	0-4	2-2	2-3-5	2	4	3	4	1	1	41
BLACK	3-8	0-1	0-2	1-1-2	5	6	2	10	0	2	31
BAILEY	3-7	0-0	0-0	0-2-2	1	6	0	0	0	0	18
SIMPSON	0-1	0-1	1-2	0-1-1	0	1	0	0	0	0	3
RILEY	0-0	0-0	0-0	0-0-0	0	0	0	0	0	0	2
DUNCAN	8-8	0-0	1-8	7-7-14	4	17	0	0	3	1	28
TEAM				6-0-6							
Totals	30-70	0-14	21-36	26-30-56	23	81	14	22	6	8	225
TOTAL FG	%: 42.9%	6 3-Pt.	FG%: 0	.0% Free	Thi	ow	%:	58.3	3%		

		3-pt									
VMI	fg-fga	fg-fga	ft-fta	o-d-tot	pf	tp	а	to	blk	s	min
OKOYE	10-22	2-3	7-9	5-6-11	3	29	3	4	1	3	36
GORE	2-6	0-4	4-5	2-4-6	3	8	1	2	0	4	29
COVINGTON	l 2-6	0-0	0-1	3-2-5	5	4	1	0	1	1	23
GLASGOW	2-9	1-6	2-2	2-0-2	3	7	6	4	0	1	38
BROWN	6-13	5-12	0-0	3-2-5	0	17	0	1	0	1	36
STEPHENSO	N 0-1	0-1	0-0	0-0-0	0	0	0	0	0	0	2
CARR	0-1	0-0	0-0	0-1-1	2	0	1	1	0	1	5
ALBRITTON	1-5	0-2	0-0	1-0-1	2	2	1	1	0	0	12
ANGLADE	1-2	0-0	2-7	2-5-7	4	4	0	0	1	2	21
WATSON	1-1	0-0	2-2	0-0-0	1	4	0	1	1	0	6
Marshall	2-6	1-4	0-0	0-0-0	3	5	1	3	0	0	17
TEAM				2-3-5							
Totals	27-72	9-32	17-26	20-23-43	26	80	14	17	4	13	225
TOTAL FG9	6: 37.5%	6 3-Pt.	FG%: 2	8.1% <i>Fre</i>	e Tł	irov	v%.	: 65	.4%)	

 Score by Periods
 1st
 2nd
 OT
 Total

 Morgan State
 39
 34
 8
 81

 VMI
 49
 24
 7
 80

GAME 9

VMI 102 (4-5), Virginia U - Lynchburg 61 (5-9) Lexington, Va. ● Dec. 3, 2012

Attendance: 549

		3-pt									
VUL	fg-fga	fg-fga	ft-fta	o-d-tot	pf	tp	а	to	blk	s	min
GRAVELY	3-18	0-3	0-0	1-7-8	5	6	2	6	0	3	34
ZORNJAN	2-5	0-0	0-0	2-4-6	5	4	1	3	0	2	19
McPHAUL	0-4	0-2	9-12	0-3-3	4	9	2	6	0	0	30
ZIMIN	5-10	2-5	1-3	3-0-3	3	13	2	3	0	3	29
McKOY	0-1	0-0	0-0	1-2-3	2	0	0	2	0	1	13
SHEFFIELD	1-3	1-1	0-0	0-1-1	0	3	1	2	0	0	10
WILSON	0-2	0-2	0-0	0-2-2	1	0	0	0	0	0	4
JANENAS	1-2	0-0	0-0	1-0-1	2	2	2	5	0	2	25
KULBA	1-3	1-3	0-0	0-1-1	0	3	0	1	0	0	4
TALAVAE	1-3	1-1	0-0	0-0-0	0	3	0	1	0	0	10
SHAKHMET	OV7-13	0-0	4-6	3-3-6	4	18	0	1	0	0	22
TEAM				1-4-5				1			
Totals	21-64	5-17	14-21	12-27-39	26	61	10	31	0	11	200
TOTAL FG9	%: 32.89	6 3-Pt.	FG%: 2	9.4% Fre	e Tl	irov	v%	: 66	.7%		

		3-pt									
VMI	fg-fga	fg-fga	ft-fta	o-d-tot	pf	tp	а	to	blk	s	min
OKOYE	6-8	1-2	4-6	3-6-9	2	17	4	5	0	2	23
GORE	0-7	0-2	0-0	2-5-8	0	0	1	1	0	4	14
COVINGTO	N10-11	0-0	6-8	4-6-10	2	26	0	2	2	1	21
GLASGOW	1-5	1-5	5-6	0-3-3	0	8	2	2	0	0	19
BROWN	3-8	2-6	0-0	2-3-5	1	8	2	1	0	0	20
BURTON	2-8	2-7	0-0	2-0-2	3	6	2	0	0	1	13
ABSHER	0-1	0-1	1-2	0-0-0	0	1	0	0	0	0	5
STEPHENSO	DN2-4	0-2	0-0	0-0-0	2	4	1	3	0	4	15
CARR	2-2	0-0	2-4	1-2-3	2	6	4	1	1	3	17
ALBRITTON	I 4-9	2-5	0-0	0-3-3	2	10	0	2	0	0	15
ANGLADE	4-5	0-0	1-3	2-3-5	1	9	0	0	0	2	17
WATSON	0-1	0-0	2-2	1-2-3	3	2	1	2	0	0	11
MARSHALL	1-8	1-6	2-2	0-1-1	3	5	1	0	0	3	10
TEAM				3-1-4							
Totals	35-77	9-36	23-33	21-35-56	21	102	18	19	3	20	200
TOTAL FG%	6: 45.5%	3-Pt. I	F G%: 2	5.0% <i>Fre</i>	e Tl	irou	/%:	69	.7%		

Score by Periods	1st	2nd	Total
VUL	23	38	61
\/MI	52	50	102

GAME 10

Wright State 92 (6-3), VMI 59 (4-6) Dayton, Ohio ● Dec. 8, 2012 Attendance: 3,500

		3-pt									
VMI	fg-fga	fg-fga	ft-fta	o-d-tot	pf	tp	а	to	Ыk	s	min
OKOYE	3-8	0-1	1-2	4-6-10	2	7	2	8	0	0	27
COVINGTO	N 3-5	0-0	3-3	1-1-2	1	9	0	2	2	0	21
GORE	1-4	1-1	3-4	1-4-5	0	6	0	1	0	0	15
GLASGOW	1-7	1-3	3-6	0-0-0	3	6	8	2	0	1	28
BROWN	0-3	0-3	0-0	0-0-0	3	0	0	0	0	0	19
BURTON	0-1	0-1	0-2	0-0-0	2	0	0	1	0	0	8
ABSHER	1-1	0-0	0-0	0-0-0	0	2	0	0	0	0	6
STEPHENSO	ON1-2	0-1	1-2	0-1-1	0	3	1	0	0	0	11
CARR	0-0	0-0	4-7	1-1-2	0	4	0	0	0	0	7
ALBRITTON	l 2-6	1-4	0-0	0-1-1	3	5	0	0	0	0	14
ANGLADE	2-4	0-0	1-2	1-1-2	2	5	0	3	1	0	18
WATSON	0-1	0-0	1-2	1-0-1	2	1	0	0	0	0	6
MARSHALL	. 3-6	3-5	2-4	1-2-3	2	11	0	1	0	0	20
TEAM				1-1-2	1						
Totals	17-48	6-19	1934	11-18-29	21	59	11	18	3	1	200
TOTAL FG9	6: 35.4%	3-Pt. I	FG%: 3	1.6% Fre	e Th	rov	v%:	: 55	.9%		

		3-pt									
WSU	fg-fga	fg-fga	ft-fta	o-d-tot	pf	tp	а	to	blk	s	min
SLEDGE	3-4	0-0	0-0	2-3-5	3	6	0	0	0	0	13
ARCENEAU	X 7-10	3-5	5-6	0-4-4	0	22	7	3	0	3	29
DIXON	5-12	1-4	4-4	1-1-2	3	15	1	3	1	0	26
GRIFFIN	3-5	0-2	2-2	0-3-3	1	8	0	2	0	0	25
VEST	5-9	1-2	0-1	0-5-5	2	11	6	0	0	1	27
DRUMMON	ID 0-1	0-1	2-2	0-0-0	2	2	1	0	0	0	8
COLLIE	0-2	0-0	0-0	1-0-1	0	0	0	1	0	0	7
YOUNG	3-7	0-0	0-0	3-5-8	4	6	0	2	1	1	16
YOHO	2-4	2-4	0-0	1-0-1	0	6	2	0	0	0	13
PACHER	2-4	0-2	2-2	1-0-1	4	6	0	0	0	1	9
BRAMANTI	1-3	0-1	2-3	0-0-0	3	4	1	2	0	0	14
GOSSARD	2-2	0-0	0-0	2-0-2	1	4	0	0	0	0	6
RODDY	0-0	0-0	2-2	0-3-3	1	2	0	0	0	0	7
TEAM				2-2-4							
Totals	33-63	7-21	19-22	13-26-39	24	92	18	13	2	6	200
TOTAL FG9	%: 52.4%	6 3-Pt. I	FG%: 3	3.3% <i>Fre</i>	e Tl	irov	v%.	: 86	.4%		

Score by Periods	1st	2nd	<u>Total</u>
VMI	28	31	59
Wright State	38	54	92

GAME 11

George Washington 76 (5-6), VMI 67(4-7) Washington, D.C. ● Dec. 22, 2012 Attendance: 1,753

	3-pt									
g-fga	fg-fga	ft-fta	o-d-tot	pf	tp	а	to	Ыk	s	mir
5-16	1-3	8-12	4-6-10	4	19	6	3	0	2	36
2-9	0-0	2-2	2-3-5	4	6	3	0	5	1	31
2-4	0-1	0-0	1-3-4	3	4	1	0	0	0	16
5-12	2-5	0-0	0-2-2	1	12	1	0	0	2	29
3-10	2-6	2-2	1-3-4	1	10	0	3	0	3	28
10-0	0-0	0-0	0-0-0	0	0	0	1	0	0	2
0-0	0-0	0-0	0-0-0	1	0	1	1	0	0	8
0-1	0-1	0-0	0-0-0	1	0	0	1	0	0	4
1-1	0-0	0-0	0-2-2	1	2	0	0	1	1	21
0-0	0-0	0-0	0-0-0	1	0	0	0	0	0	3
4-7	4-5	2-2	1-2-3	0	14	0	1	0	0	22
			2-1-3	1						
2-60	9-21	14-18	11-22-33	18	67	12	10	6	9	200
	5-16 2-9 2-4 5-12 3-10 10-0 0-0 0-1 1-1 0-0 4-7	n-fga fg-fga 5-16 1-3 2-9 0-0 2-4 0-1 5-12 2-5 3-10 2-6 10-0 0-0 0-1 0-1 1-1 0-0 0-0 0-0 4-7 4-5	Afga fg-fga ft-fta 5-16 1-3 8-12 2-9 0-0 2-2 2-4 0-1 0-0 5-12 2-5 0-0 8-10 2-6 2-2 8-10 2-6 2-2 10-0 0-0 0-0 0-0 0-0 0-0 0-1 0-1 0-0 0-1 0-1 0-0 0-0 0-0 0-0 4-7 4-5 2-2	5-16 1-3 8-12 4-6-10 2-9 0-0 2-2 2-3-5-5 2-4 0-1 0-0 1-3-4 5-12 2-5 0-0 0-2-2 3-10 2-6 2-2 1-3-4 10-0 0-0 0-0 0-0 0-0 0-0 0-0 0-0 0-1 0-1 0-0 0-0 1-1 0-0 0-0 0-2-2 2-0 0-0 0-0 0-0 4-7 4-5 2-2 1-2-3 2-1-3	Afga fg-fga ft-fta o-d-tot pf 5-16 1-3 8-12 4-6-10 4 2-9 0-0 2-2 2-3-5 4 2-4 0-1 0-0 1-3-4 3 5-12 2-5 0-0 0-2-2 1 3-10 2-6 2-2 1-3-4 1 10-0 0-0 0-0-0 0 0-0-0 0 0-0 0-0 0-0-0 0 0-0-0 1 0-1 0-1 0-0 0-0-0 1 1-1 0-0 0-0 0-2-2 1 0-0 0-0 0-0-0 1 4-7 4-5 2-2 1-2-3 0 2-1-3 1	1-fga fg-fga ft-fta o-d-tot pf tp 1-16 1-3 8-12 4-6-10 4 19 2-9 0-0 2-2 2-3-5 4 19 2-4 0-1 0-0 1-3-4 3 4 5-12 2-5 0-0 0-2-2 1 12 8-10 2-6 2-2 1-3-4 1 0 10-0 0-0 0-0-0 0 0 0 0-0 0-0 0-0-0 1 0 0 0-1 0-1 0-0 0-0-0 1 0 0-1 0-1 0-0 0-2-2 1 2 0-0 0-0 0-0-0 1 0 0-1 0-0 0-0-0 1 0 0-1 0-0 0-0-0 1 0 0-0 0-0 0-0-0 1 0 0-0 0-0 0-0 0 0	1-fga fg-fga ft-fta o-d-tot pf tp a 15-16 1-3 8-12 4-6-10 4 19 6 3 2-9 0-0 2-2 2-3-5 4 6 3 4 1 5-12 2-5 0-0 0-2-2 1 12 1	1-fga fg-fga ft-fta o-d-tot pf tp a to 5-16 1-3 8-12 4-6-10 4 19 6 3 2-9 0-0 2-2 2-3-5 4 1 0 5-12 2-5 0-0 0-2-2 1 12 1 0 5-12 2-5 0-0 0-2-2 1 1 1 0 0 3 10-0 0-0 0-0 0-0-0 0 0 0 0 1 1 0-1 0-1 0-0 0-0-0 1 0 0 1	1-fga fg-fga ft-fta o-d-tot pf tp a to blk 5-16 1-3 8-12 4-6-10 4 19 6 3 0 0 2-9 0-0 2-2 2-3-5 4 6 3 0 0 2-4 0-1 0-0 1-3-4 3 4 1 0 0 0 5-12 2-5 0-0 0-2-2 1 12 10 0 0 0 0 0 0 8-10 2-6 2-2 1-3-4 1 10 0 0 0 0 1 10 0 0 0 1 0 1 0 0 0 0 0 0 0 0 0 0 0 0 0 </th <th>1-fga fg-fga ft-fta o-d-tot pf tp a to blk s 5-16 1-3 8-12 4-6-10 4 19 6 3 0 5 1 2-9 0-0 2-2 2-3-5 4 1 0 0 5 1 2-4 0-1 0-0 1-3-4 3 4 1 0 0 0 0 5-12 2-5 0-0 0-2-2 1 12 1 0</th>	1-fga fg-fga ft-fta o-d-tot pf tp a to blk s 5-16 1-3 8-12 4-6-10 4 19 6 3 0 5 1 2-9 0-0 2-2 2-3-5 4 1 0 0 5 1 2-4 0-1 0-0 1-3-4 3 4 1 0 0 0 0 5-12 2-5 0-0 0-2-2 1 12 1 0

Totals 22-60 9-21 14-18 11-22-33 18 67 12 10 6 9 20 TOTAL FG%: 36.7% 3-Pt. FG%: 42.9% Free Throw%: 77.8%

3-pt

GW	fg-fga	fg-fga	ft-fta	o-d-tot	pf	tp	а	to	blk	s	min
LARSEN	3-7	0-0	0-0	2-5-7	1	6	1	0	1	0	23
ARMWOOD	0 6-11	0-0	6-7	1-8-9	0	18	2	2	0	0	30
GARINO	2-9	1-3	0-0	1-3-4	2	5	3	1	0	1	30
KROMAH	1-7	0-2	3-3	5-0-5	1	5	3	2	0	0	23
McDONALI	D 2-8	0-2	3-4	1-4-5	5	7	4	3	1	0	25
SMITH	8-11	1-1	1-1	3-0-3	2	18	0	2	1	0	12
BYNES	0-1	0-1	4-4	1-3-4	1	4	2	1	0	0	18
SAVAGE	1-3	0-2	2-2	0-1-1	0	4	0	0	0	0	11
MIKIC	1-5	1-3	0-0	0-2-2	0	3	1	1	0	0	13
MARAGKO:	S 0-0	0-0	0-0	0-0-0	1	0	0	0	0	0	2
KOPRIVA	3-5	0-0	0-1	3-1-4	1	6	0	0	0	1	13
TEAM				2-2-4							
Totals	27-67	3-14	19-22	19-29-48	14	76	16	12	3	2	200
TOTAL FG9	6: 40.3%	6 3-Pt.	FG%: 2	1.4% Fre	e Tł	irov	v%	: 86	.4%		

Score by Periods	1st	2nd	Tota
VMI	29	38	67
George Washington	35	41	76

GAME 12

VMI 110 (5-7), Shenandoah 54 (3-9) Lexington, Va. ● Jan. 2, 2013 Attendance: 540

		3-pt									
SU	fg-fga	fg-fga	ft-fta	o-d-tot	pf	tp	а	to	Ыk	s	min
RODNEY	3-6	0-1	4-7	5-1-6	4	10	0	3	0	0	28
ALSTON	1-3	0-0	0-0	1-0-1	4	2	0	0	2	0	15
CARITHERS	9-19	3-9	1-1	0-2-2	2	22	3	3	0	2	34
ALMULLA	3-12	3-8	0-0	0-0-0	0	9	2	2	0	1	31
SERALE	4-10	0-2	3-3	0-2-2	1	11	1	0	0	0	23
DAVIS	0-2	0-2	0-0	0-0-0	0	0	0	0	0	0	1
LECSAINT	0-1	0-0	0-0	1-7-8	1	0	1	0	0	1	18
McEATHRO	N 0-1	0-1	0-0	0-0-0	0	0	1	1	0	0	8
BAGGETT	0-0	0-0	0-0	0-0-0	0	0	0	0	0	0	2
BRENNAN	0-1	0-0	0-0	0-0-0	0	0	0	0	0	0	2
MITCHELL	0-5	0-2	0-0	0-1-1	2	0	1	2	0	0	14
MURPH	0-0	0-0	0-0	0-0-0	0	0	0	0	0	0	2
STARKS	0-2	0-1	0-0	0-2-2	1	0	0	2	0	0	12
THOMAS	0-0	0-0	0-0	0-0-0	0	0	0	1	0	0	0
LEVENBERF	RY 0-1	0-0	0-0	0-0-0	1	0	0	2	0	1	10
TEAM				1-1-2							
Totals	20-63	6-26	8-11	8-16-24	16	54	9	16	2	5	200
TOTAL FG9	6: 31.79	6 3-Pt.	FG%: 2	3.1% Fre	e Tł	irov	v %	: 72	2.7%	,	

VMI	fg-fga	fg-fga	ft-fta	o-d-tot	pf	tp	а	to	Ыk	s	min
OKOYE	8-11	3-4	2-2	2-4-6	2	21	6	2	1	0	25
COVINGTO	N 4-7	0-0	1-1	2-6-8	1	9	2	0	3	1	16
GORE	4-4	0-0	0-0	2-6-8	1	8	2	0	0	2	17
GLASGOW	3-8	1-4	4-4	0-2-2	2	11	6	1	0	1	21
BROWN	3-6	3-6	0-0	0-1-1	2	9	3	0	0	1	19
BURTON	1-2	0-1	0-0	2-1-3	0	2	0	0	0	0	9
ABSHER	0-2	0-2	0-0	1-0-1	2	0	1	2	0	0	11
STEPHENSO	DN1-3	0-0	0-1	2-2-4	3	2	3	2	0	1	12
CARR	1-2	0-1	0-0	3-4-7	1	2	3	3	0	0	10
ALBRITTON	I 4-8	2-6	0-0	0-4-4	0	10	0	2	0	2	11
ANGLADE	4-4	0-0	0-0	1-1-2	0	8	0	1	0	1	18
WATSON	5-7	0-0	0-0	3-2-5	1	10	0	0	0	0	14
MARSHALL	6-13	5-11	1-3	1-2-3	0	18	1	0	0	2	17
TEAM				1-1-2							
Totals	44-77	14-35	8-11	20-36-56	15	110	27	13	4	11	200
TOTAL FG9	6: 57.1%	6 3-Pt.	F G%: 4	0.0% Fre	e Tl	irou	/%	: 72	.7%		

Score by Periods	<u>1st</u>	2nd	Tota
Shenandoah	28	26	54
VMI	61	49	110

VMI 86 (6-7, 1-0 BSC), Presbyterian College 77 (3-12, 0-1BSC)

Clinton, S.C. ● Jan. 5, 2013 Attendance: 862

		3-pt										
VMI	fg-fga	fg-fga	ft-fta	o-d-tot	pf	tp	а	to	blk	s	min	
OKOYE	12-22	3-8	12-14	2-6-8	0	39	0	1	0	3	37	
COVINGTON	V 7-8	0-0	4-6	3-5-8	3	18	1	3	1	0	28	
GORE	1-3	0-1	0-0	1-3-4	4	2	2	2	0	1	30	
GLASGOW	5-10	1-3	6-6	1-2-3	1	17	4	3	1	1	34	
BROWN	2-8	2-6	0-0	1-1-2	3	6	1	1	0	0	36	
CARR	0-0	0-0	0-0	1-1-2	0	0	0	0	0	0	7	
ALBRITTON	0-0	0-0	1-2	0-1-1	1	1	0	0	0	0	5	
ANGLADE	0-0	0-0	1-2	0-2-2	0	1	0	0	1	0	9	
MARSHALL	1-2	0-1	0-0	0-1-1	2	2	0	0	0	1	14	
TEAM				0-1-1								
Totals	28-53	6-19	24-30	9-23-32	14	86	8	10	3	6	200	
TOTAL FG	%: 52.89	% 3-Pt.	FG%: 3	1.6% F TI	۱ro۱	N %	: 80	0.09	6			

		3-pt									
PC	fg-fga	fg-fga	ft-fta	o-d-tot	pf	tp	а	to	Ыk	s	min
CLYBURN	7-12	0-0	1-2	5-1-6	3	15	1	1	0	1	30
TRUSS	5-5	0-0	1-2	2-1-3	4	11	1	1	0	1	16
DOWNING	4-8	3-5	1-2	1-5-6	2	12	3	2	0	0	37
MUTAKABE	3IR7-14	2-5	3-3	0-1-1	2	19	1	3	0	1	39
WASHINGT	ON3-11	2-4	0-0	2-2-4	2	8	6	5	0	0	36
ANDERSON	V 0-0	0-0	0-0	0-0-0	0	0	0	0	0	0	5
HARGRAVE	4-9	0-2	0-0	2-5-7	2	8	2	0	0	0	21
McTAVISH	0-4	0-4	4-4	0-4-4	3	4	0	0	0	0	16
TEAM				0-1-1							
Totals	30-63	7-20	10-13	12-20-32	18	77	14	12	0	3	200
TOTAL FG	%: 47.69	6 3-Pt.	FG%: 3	5.0% F TI	۱ro۱	N %	: 76	5.99	6		

Score by Periods	1st	2nd	<u>Total</u>
VMI	38	48	86
Presbyterian	29	48	77

GAME 14

VMI 82 (7-7, 2-0 BSC), Liberty (4-12, 0-2 BSC) Lexington, Va. ● Jan. 9, 2013 Attendance: 1,068

		3-pt									
LU	fg-fga	fg-fga	ft-fta	o-d-tot	pf	tp	а	to	blk	s	min
GIELO	6-12	0-2	0-1	5-2-7	1	12	2	1	1	0	27
CORONAD	O 4-6	0-0	0-0	4-5-9	4	8	1	0	0	2	21
MARSHALL	_ 5-9	5-7	0-0	0-0-0	0	15	1	3	0	0	34
SPEAKS	5-11	0-0	3-4	1-4-5	3	13	0	2	0	0	27
SANDERS	6-12	0-3	2-2	0-4-4	3	14	4	2	0	0	35
ROBERTS	0-4	0-2	0-0	0-0-0	1	0	0	0	0	1	10
DONLEY	1-2	1-2	0-0	0-1-1	0	3	1	1	0	0	13
SMITH	0-1	0-0	0-0	0-1-1	1	0	0	0	0	0	7
TAYLOR	1-1	0-0	0-0	0-0-0	0	2	0	0	0	0	6
VANDER PO	OL0-4	0-0	2-2	3-5-8	1	2	0	3	0	0	20
TEAM				1-0-1				1			
Totals	28-62	6-16	7-9	14-22-36	14	69	9	13	1	3	200
TOTAL FG	%: 45 29	6 3-Pt.	FG%: 3	7 5% Fre	e Tl	irov	1%	. 77	8%		

		3-pt									
VMI	fg-fga	fg-fga	ft-fta	o-d-tot	pf				blk	s	min
OKOYE	7-18	2-6	4-6	4-6-10	2	20	3	2	1	1	34
COVINGTON	8-12	0-0	2-4	3-2-5	3	18	2	1	4	0	37
GORE	3-4	2-2	2-2	0-0-0	3	10	2	1	0	0	23
GLASGOW	5-9	1-2	2-2	2-5-7	0	13	7	2	0	2	38
BROWN	4-11	4-11	0-0	2-2-4	0	12	1	0	0	3	35
CARR	1-2	1-1	0-0	0-1-1	2	3	0	0	0	0	6
ALBRITTON	1-5	1-5	0-0	0-0-0	0	3	0	0	0	0	8
ANGLADE	0-0	0-0	0-0	0-1-1	0	0	0	0	0	0	3
Marshall	1-4	1-4	0-0	1-1-2	1	3	0	1	0	2	16
TEAM				3-2-5							
Totals	30-65	12-31	10-14	15-20-35	11	82	15	7	5	8	200
TOTAL FG9	6:46 2%	3-Pt.	FG%: 3	8 7% Fre	o TI	rov	v%	• 71	4%		

Score by Periods	1st	2nd	Total
Liberty	28	41	69
VMI	38	44	82

GAME 15

VMI 72 (8-7, 3-0 BSC), Winthrop 54 (6-9, 0-3 BSC) Lexington, Va. ● Jan. 12, 2013 Attendance: 1,235

		3-pt									
WU	fg-fga	fg-fga	ft-fta	o-d-tot	pf	tp	а	to	blk	s	min
JEROME	3-6	0-0	2-3	0-1-1	2	8	3	5	0	1	27
BOURNE	1-2	0-0	0-0	2-1-3	3	2	0	0	0	1	19
BROWN	4-11	0-0	0-0	6-3-9	3	8	1	2	0	1	27
GAMBLE	7-14	2-4	0-0	0-4-4	1	16	1	4	0	0	36
SMITH	3-9	3-7	0-0	1-0-1	2	9	2	1	0	0	32
KING	2-4	0-1	0-0	0-5-5	1	4	0	1	0	0	16
DIOP	2-2	0-0	0-0	2-1-3	0	4	0	1	0	0	8
HENRY	0-4	0-1	1-2	0-1-1	0	1	1	2	0	0	17
JOHNSON	1-4	0-0	0-0	1-1-2	1	2	0	0	0	0	18
TEAM				1-3-4				1			
Totals	23-56	5-13	3-5	13-20-33	113	54	8	17	0	3	200
TOTAL FG%: 41.1% 3-Pt. FG%: 38.5% Free Throw%: 60.0%											

		3-pt									
VMI	fg-fga	fg-fga	ft-fta	o-d-tot	pf	tp	а	to	blk	s	min
OKOYE	8-16	2-6	7-8	5-8-13	2	25	3	1	0	0	39
COVINGTO	N5-12	0-0	2-5	3-3-6	2	12	1	4	4	4	37
GORE	1-3	0-2	0-0	0-1-1	2	2	8	2	0	1	33
GLASGOW	3-7	2-3	0-0	0-1-1	1	8	4	1	0	3	32
BROWN	3-5	2-3	0-0	0-1-1	3	8	0	0	0	1	18
CARR	0-1	0-0	0-0	0-1-1	0	0	0	0	0	1	8
ALBRITTON	1 5-6	4-5	0-0	0-1-1	0	14	0	1	0	0	20
ANGLADE	0-1	0-0	0-0	0-0-0	1	0	0	0	0	0	1
WATSON	0-0	0-0	0-0	0-0-0	0	0	0	0	0	0	2
MARSHALL	. 1-3	1-3	0-0	1-1-2	1	3	1	0	0	0	10
TEAM				0-2-2							
Totals	26-54	11-22	9-13	9-19-28	12	72	17	9	4	10	200
TOTAL FG9	6: 48.1%	3-Pt. I	FG%: 50	0.0% Fre	e Th	irou	/%:	69	.2%		

Score by Periods	1st	2nd	<u>Total</u>
Winthrop	32	22	54
VMI	35	37	72

GAME 16

VMI 76 (9-7, 4-0 BSC), Campbell 57 (8-10, 3-1BSC) Lexington, Va. ● Jan. 16, 2013 Attendance: 2,234

		3-pt									
Campbell	fg-fga	fg-fga	ft-fta	o-d-tot	pf	tp	а	to	blk	s	min
HARRIS	2-4	0-0	1-1	2-3-5	3	5	1	2	1	0	20
LEONARD	3-7	0-0	1-1	2-3-5	3	7	1	2	0	0	21
FREEMAN	4-14	2-2	0-0	2-3-5	1	10	3	2	0	1	39
RYAN	3-8	1-3	1-1	0-2-2	3	8	1	0	0	2	24
McCARTER	5-8	1-4	2-3	1-2-3	1	13	0	4	0	0	25
OLIVER	1-3	0-1	1-2	2-3-5	3	3	0	3	0	1	18
HOOKER	3-10	1-4	0-0	0-1-1	1	7	4	1	0	1	31
LEEK	1-3	0-2	0-0	2-2-4	3	2	0	1	0	0	15
MASON	1-1	0-0	0-0	0-0-0	0	2	0	0	0	0	2
KALPIC	0-0	0-0	0-0	0-1-1	2	0	0	0	0	0	5
TEAM				3-3-6							
Totals	23-58	5-16	6-8	14-23-37	20	57	10	16	1	5	200
TOTAL FG9	6: 39.7%	6 3-Pt.	FG%: 3	1.3% <i>Fre</i>	e Th	irou	1%:	75	.0%		

		3-pt									
VMI	fg-fga	fg-fga	ft-fta	o-d-tot	pf	tp	а	to	Ыk	s	min
OKOYE	4-15	1-4	8-10	1-4-5	2	17	3	3	0	3	39
COVINGTO	N 6-10	0-0	7-11	3-5-8	4	19	0	3	2	1	31
GORE	2-5	1-3	0-0	0-3-3	2	5	3	0	0	3	29
GLASGOW	4-6	3-4	5-6	0-5-5	0	16	6	1	0	0	34
BROWN	4-7	3-6	0-0	1-1-2	0	11	1	2	0	0	33
CARR	1-1	0-0	0-0	0-1-1	2	2	0	0	0	1	9
ALBRITTON	0-4	0-3	0-0	1-1-2	1	0	0	0	0	0	5
ANGLADE	0-0	0-0	0-2	2-1-3	1	0	0	0	1	0	7
WATSON	0-0	0-0	0-0	0-0-0	0	0	0	0	0	0	2
MARSHALL	2-3	1-2	1-2	0-0-0	0	6	0	0	0	0	11
TEAM				1-1-2							
Totals	23-51	9-22	21-31	9-22-31	12	76	13	9	3	8	200
TOTAL FG9	6: 45.1%	6 3-Pt.	FG%: 4	0.9% Fre	e Tl	irov	v%.	: 67	.7%		

1st	2nd	<u>Total</u>
33	24	57
27	49	76
	33	33 24

GAME 17

Coastal Carolina 72(9-8, 4-1 BSC), VMI 49 (8-8, 3-2 BSC) Conway, S.C. ● Jan. 19, 2013 Attendance: 2,419

		3-pt									
VMI	fg-fga	fg-fga	ft-fta	o-d-tot	pf	tp	а	to	Ыk	s	min
OKOYE	6-21	1-8	3-5	0-12-12	3	16	4	5	1	3	37
COVINGTO	N 1-7	0-0	0-4	1-8-9	4	2	0	1	4	1	32
GORE	1-3	1-3	0-0	1-1-2	2	3	2	4	0	0	24
GLASGOW	5-9	4-7	2-2	0-1-1	4	16	0	1	0	0	28
BROWN	2-7	1-6	2-2	1-2-3	0	7	2	1	0	0	33
BURTON	0-0	0-0	0-0	0-0-0	0	0	0	0	0	0	1
ABSHER	0-2	0-1	0-0	0-0-0	0	0	0	0	0	0	1
STEPHENS	0-0NC	0-0	0-0	0-0-0	0	0	0	0	0	0	1
CARR	0-0	0-0	0-0	0-0-0	3	0	1	3	0	2	13
ALBRITTON	V 1-3	1-3	0-0	0-1-1	3	3	1	0	0	0	10
ANGLADE	1-1	0-0	0-0	0-1-1	0	2	0	0	0	0	6
WATSON	0-0	0-0	0-0	1-0-1	0	0	0	0	0	1	4
MARSHALL	. 0-3	0-3	0-1	0-0-0	0	0	0	0	0	0	10
TEAM				2-3-5							
Totals	17-56	8-31	7-14	6-29-35	19	49	10	15	5	7	200
TOTAL FG9	6: 30.49	6 3-Pt. F	G%: 25	.8% Free	Thi	row	%:	50.0	0%		

		3-pt									
CCU	fg-fga	fg-fga	ft-fta	o-d-tot	pf	tр	а	to	blk	s	min
DIAGNE	4-9	0-3	1-3	1-8-9	2	9	4	1	1	1	24
NDIEGUEN	E 4-9	0-0	1-4	3-6-9	3	9	0	2	0	1	27
GILLIS	4-13	2-5	2-3	0-2-2	5	12	0	5	0	1	30
RAFFA	8-12	2-6	3-4	0-5-5	1	21	2	4	0	3	34
GREENWO	DD1-8	0-0	0-0	0-4-4	1	2	8	1	0	2	31
JAMES	0-0	0-0	0-0	0-0-0	0	0	0	0	0	0	1
ASHFORD	2-5	0-0	1-1	1-3-4	0	5	1	0	0	0	10
ENANGA	3-6	0-1	2-2	3-2-5	3	8	0	0	0	0	23
LJESKOVIC	0-0	0-0	0-0	0-0-0	3	0	0	1	0	0	6
DANIEL	1-1	0-0	0-0	0-1-1	0	2	1	0	0	0	7
CURTIS	0-2	0-0	2-4	2-2-4	0	2	0	0	0	0	6
ADDEY	1-1	0-0	0-0	0-1-1	0	2	0	0	0	0	1
TEAM				5-3-8							
Totals	28-66	4-15	12-21	15-37-52	18	72	16	14	1	8	200

Score by Periods	1st	2nd	Total
VMI	23	26	49
Coastal Carolina	27	45	72

GAME 18

TOTAL FG%: 42.4% **3-Pt. FG%:** 26.7% **Free Throw%:** 57.1%

High Point 69 (9-9, 4-2 BSC), VMI 69 (9-9, 4-2 BSC) High Point, N.C. ● Jan. 23, 2013 Attendance: 1,306

		JPL									
VMI	fg-fga	fg-fga	ft-fta	o-d-tot	pf	tp	а	to	Ыk	s	min
OKOYE	7-14	1-2	5-10	2-4-6	5	20	2	3	0	1	31
COVINGTO	N6-11	0-0	1-5	3-2-5	2	13	0	5	2	0	23
GORE	3-5	0-0	1-3	2-1-3	3	7	2	1	0	1	26
GLASGOW	1-7	1-5	0-0	0-3-3	1	3	2	0	0	1	25
BROWN	4-10	3-7	0-0	2-0-2	1	11	0	2	0	0	31
BURTON	1-1	0-0	0-3	1-0-1	0	2	0	0	0	0	4
ABSHER	0-0	0-0	0-0	0-2-2	0	0	0	1	0	0	7
STEPHENS	ON0-2	0-1	2-4	2-1-3	2	2	1	0	0	0	5
CARR	0-0	0-0	0-0	1-0-1	0	0	2	1	0	0	10
ALBRITTON	V 0-0	0-0	0-0	0-0-0	0	0	1	0	0	0	2
ANGLADE	0-2	0-0	0-2	2-4-6	0	0	0	0	0	0	15
WATSON	0-0	0-0	0-5	0-1-1	2	0	0	0	0	0	5
MARSHALL	. 3-6	3-4	2-2	2-1-3	0	11	0	0	0	1	16
TEAM				0-2-2							
Totals	25-58	8-19	11-34	17-21-38	16	69	10	13	2	4	200

Totals 25-58 8-19 11-34 17-21-38 16 69 10 13 2 4 200 TOTAL FG%: 43.1% 3-Pt. FG%: 42.1% Free Throw %: 32.4%

		3-pt									
HPU	fg-fga	fg-fga	ft-fta	o-d-tot	pf	tp	а	to	blk	s	min
BROWN	7-10	0-0	3-7	2-2-4	1	17	2	0	0	0	19
CHANEY	8-13	1-1	2-2	1-5-6	3	19	1	2	1	3	20
McGAUGH	Y 4-8	1-2	0-0	0-1-1	2	9	4	0	0	0	19
EDWARDS	1-3	0-2	0-0	0-0-0	2	2	3	0	2	0	19
WEARY	4-8	0-1	0-0	0-3-3	0	8	3	0	0	1	23
CHEEK	0-1	0-0	0-0	0-0-0	1	0	0	0	0	0	5
WALLACE	4-8	3-6	0-0	0-4-4	0	11	2	2	0	1	15
McINTYRE	3-4	0-1	2-2	0-0-0	1	8	0	0	0	0	9
DUNCAN	1-1	0-0	0-0	0-0-0	3	2	0	0	0	0	5
CUGINI	3-5	0-2	0-0	1-3-4	2	6	0	0	0	0	15
LAW	5-6	0-1	1-1	3-5-8	4	11	1	0	0	0	16
DRYE	0-1	0-0	0-2	0-0-0	1	0	0	0	1	0	5
SIMMS	0-1	0-0	0-0	1-0-1	1	0	8	0	0	1	15
HARRIS	0-0	0-0	0-0	0-4-4	0	0	0	0	0	0	5
MIKULIC	1-1	1-1	0-0	0-2-2	4	3	0	1	1	0	10
TEAM				2-2-4							
Totals	41-70	6-17	8-14	10-31-41	25	96	24	5	5	6	200
TOTAL FG9	6: 58.6%	6 3-Pt.	FG%: 3	5.3% <i>Fre</i>	e Tł	irov	v%:	: 57	.1%		

Score by Periods	1st	2nd	Tota
VMI	39	30	69
High Point	53	43	96

Gardner-Webb 63 (11-10, 3-4 BSC), VMI 49 (9-10, 4-3 BSC)

Lexington, Va. ● Jan. 26, 2013 Attendance: 3,320

		3-pt									
GWU	fg-fga	fg-fga	ft-fta	o-d-tot	pf	tp	а	to	Ыk	s	min
HARPER	4-6	0-0	2-2	3-3-6	1	10	3	3	1	0	26
HARTLEY	3-6	2-4	2-2	2-11-13	1	10	1	3	0	0	34
HILL	2-2	0-0	1-3	0-0-0	3	5	0	2	0	1	13
STRANGE	4-5	1-1	0-0	0-1-1	0	9	2	1	0	1	30
NEWSOME	5-13	0-1	3-5	2-2-4	0	13	4	0	0	1	31
BRANCH	1-2	0-0	0-0	0-3-3	2	2	1	1	0	2	12
LANDIS	0-5	0-2	0-0	0-0-0	1	0	0	0	0	3	19
IVEY	1-3	0-2	0-0	0-0-0	0	2	1	1	0	1	8
DAVIS	1-5	0-1	2-2	1-1-2	0	4	0	0	0	1	10
HENSLEY	1-1	0-0	0-0	0-0-0	0	2	0	0	0	0	3
BYRON	3-3	0-0	0-2	1-2-3	2	6	0	1	1	0	14
TEAM				2-4-6							
Totals	25-51	3-11	10-16	11-27-38	10	63	12	12	2	10	200
TOTAL FG%: 49.0% 3-Pt. FG%: 27.3% F Throw %: 62.5%											

		3-pt									
VMI	fg-fga	fg-fga	ft-fta	o-d-tot	pf	tp	а	to	blk	s	min
OKOYE	6-18	2-8	0-0	3-2-5	2	14	2	2	0	1	34
COVINGTO	N 5-6	0-0	1-2	1-9-10	1	11	1	3	2	0	34
GORE	0-1	0-1	0-2	0-0-0	2	0	1	2	0	0	16
GLASGOW	4-8	2-4	0-0	0-2-2	3	10	3	2	0	1	31
BROWN	0-6	0-5	0-0	2-0-2	1	0	1	1	0	0	26
CARR	0-0	0-0	0-0	0-0-0	2	0	2	3	0	0	14
ALBRITTON	I 0-3	0-2	0-0	0-3-3	0	0	3	1	0	1	15
ANGLADE	0-0	0-0	0-0	0-1-1	1	0	0	0	0	0	4
WATSON	0-0	0-0	0-0	0-0-0	0	0	0	0	0	0	1
MARSHALL	. 5-11	4-10	0-0	1-0-1	3	14	0	1	0	0	25
TEAM				1-0-1							
Totals	20-53	8-30	1-4	8-17-25	15	49	13	15	2	3	200
TOTAL FG	%: 37.79	% 3-Pt.	FG%: 2	6.7% F T	۱ro۱	N %	: 25	5.09	6		

Score by Periods	1st	2nd	<u>Total</u>
Gardner-Webb	34	29	63
VMI	26	23	49

GAME 20

VMI 70 (10-10, 5-3 BSC), Radford 69 (10-12, 4-4 BSC) Radford, Va. ● Jan. 30, 2013 Attendance: 1,522

		5 pt									
VMI	fg-fga	fg-fga	ft-fta	o-d-tot	pf	tp	а	to	blk	s	min
GLASGOW	4-10	4-5	3-3	1-1-2	2	15	3	1	0	2	27
BROWN	0-1	0-0	0-0	0-1-1	1	0	1	1	0	1	17
OKOYE	10-23	1-5	2-5	3-12-15	4	23	1	4	1	0	32
COVINGTO	N 2-7	0-0	2-4	4-9-13	4	6	2	4	4	1	37
ANGLADE	3-4	0-0	0-0	2-2-4	2	6	0	2	2	1	29
STEPHENS	0-0MC	0-0	0-0	0-1-1	0	0	0	1	0	0	3
CARR	2-3	0-1	2-2	3-3-6	3	6	0	1	0	0	14
GORE	1-5	0-1	2-4	1-2-3	4	4	1	3	0	0	21
MARSHALL	. 3-9	2-7	2-2	0-2-2	4	10	0	3	0	0	20
TEAM				4-2-6							
Totals	25-62	7-19	13-20	18-35-53	24	70	8	20	7	5	200
TOTAL FG9	6: 40.3%	6 3-Pt.	FG%: 3	6.8% <i>Fre</i>	e Tł	irov	/%	: 65	.0%		

		3-pt									
RU	fg-fga	fg-fga	ft-fta	o-d-tot	pf	tp	а	to	blk	s	min
GREEN	2-10	0-0	5-8	3-7-10	3	9	5	0	0	2	31
PRICE	9-16	6-11	2-4	0-0-0	2	26	2	2	0	1	34
SMITH	4-12	2-5	4-10	1-5-6	0	14	2	0	0	2	31
NOREEN	1-4	0-2	0-2	4-3-7	3	2	1	1	0	1	26
HOLCOMB	0-4	0-0	0-0	2-1-3	2	0	0	1	2	1	17
BROWN	0-1	0-0	0-0	0-0-0	1	0	0	1	0	0	3
OWENS	0-2	0-0	0-0	0-0-0	1	0	0	1	0	0	3
DAVIS	4-10	1-5	4-4	0-2-2	1	13	1	3	0	1	24
DYER	1-3	0-0	1-3	2-1-3	3	3	0	1	0	0	14
CARETHERS	0-3	0-0	2-2	1-3-4	1	2	0	0	1	1	13
WELLS	0-0	0-0	0-0	1-1-2	0	0	0	0	0	0	4
TEAM				3-2-5							
Totals	21-64	9-23	18-33	17-25-42	17	69	11	10	3	9	200
TOTAL FG9	6: 32.89	6 3-Pt.	FG%: 3	9.1% Fre	e Tl	irov	v%.	: 54	.5%		

Score by Periods	1st	2nd	<u>Total</u>
VMI	26	44	70
Radford	26	43	69

GAME 21

VMI 93 (11-10, 6-3 BSC), Longwood 60 (3-21, 0-10 BSC) Farmville Va. ● Feb. 6, 2013

Attendance: 1,536

		3-μι									
VMI	fg-fga	fg-fga	ft-fta	o-d-tot	pf	tp	а	to	blk	s	min
GLASGOW	2-5	1-3	0-0	0-1-1	1	5	11	2	0	1	29
BROWN	4-7	4-7	3-3	0-1-1	1	15	0	1	0	0	23
OKOYE	12-20	3-6	0-1	2-5-7	2	27	3	3	0	1	30
COVINGTO	N11-13	0-0	3-5	3-5-8	2	25	0	1	5	1	33
ANGLADE	3-3	0-0	0-0	1-6-7	2	6	1	0	0	1	25
BURTON	0-2	0-2	0-0	1-0-1	1	0	0	0	0	0	3
ABSHER	0-0	0-0	0-0	0-1-1	0	0	1	0	0	0	3
STEPHENS	DN1-2	1-1	0-0	0-2-2	0	3	0	0	0	0	3
CARR	0-1	0-0	0-0	0-1-1	0	0	1	2	0	2	15
GORE	0-2	0-1	0-0	2-2-4	3	0	2	0	0	0	15
WATSON	3-3	0-0	0-0	3-0-3	1	6	0	2	0	0	5
MARSHALL	. 2-8	2-6	0-0	0-1-1	2	6	1	2	0	1	16
TEAM				1-1-2							
Totals	38-66	11-26	6-9	13-26-39	15	93	20	13	5	7	200
TOTAL FG9	6: 57.6%	6 3-Pt.	FG%: 4	2.3% <i>Fre</i>	e Tl	irov	v%.	: 66	.7%		

		3-pt									
LW	fg-fga	fg-fga	ft-fta	o-d-tot	pf	tp	а	to	blk	s	min
WOODHOU	JSE1-5	1-3	2-2	0-2-2	0	5	6	4	0	1	34
CAREY	4-11	3-5	2-2	1-2-3	2	13	1	1	0	3	30
ROBINSON	4-6	2-3	2-2	0-0-0	1	12	3	2	0	1	23
KESSENS	5-13	0-0	1-1	4-5-9	2	11	0	2	1	1	31
DUBLIN	3-11	0-0	0-0	0-5-5	1	6	1	3	0	0	23
TAYLOR	0-2	0-1	2-2	0-0-0	0	2	0	0	0	0	3
SHOCKLEY	0-0	0-0	0-0	0-1-1	0	0	1	0	0	0	3
ZIEGLER	2-5	0-0	2-2	1-0-1	1	6	0	2	0	0	26
PARKER	1-2	1-2	0-0	0-0-0	0	3	1	0	0	0	10
STAINE	0-1	0-0	0-0	1-0-1	0	0	0	0	0	0	3
HAVENSTE	N 1-2	0-0	0-0	1-1-2	1	2	0	2	0	0	14
TEAM				3-1-4							
Totals	21-58	7-14	11-11	11-17-28	8	60	13	16	1	6	200
TOTAL FG9	6: 36.2%	3-Pt. I	FG%: 50	0.0% Fre	e Th	irov	1%:	: 10	0.09	6	

Score by Periods	1st	2nd	<u>Total</u>
VMI	40	53	93
Longwood	26	34	60

GAME 22

UNC Asheville 90 (15-10, 9-2 BSC), VMI 79 (11-11, 6-4 BSC) Lexington, Va. ● Feb. 8, 2013 Attendance: 4,117

		3-pt									
UNCA	fg-fga	fg-fga	ft-fta	o-d-tot	pf	tp	а	to	Ыk	s	min
ATKINSON	7-14	2-4	8-8	2-8-10	2	24	1	3	0	4	38
WEEKS	7-11	0-0	5-10	1-4-5	1	19	4	1	0	1	37
CUNNINGHAM	1-7	0-0	0-3	1-1-2	3	2	2	2	1	2	25
HORNSBY	7-16	2-4	8-8	1-8-9	1	24	4	1	0	1	40
MEYER	6-11	5-9	0-0	1-1-2	4	17	3	3	0	3	30
LITTLEJOHI	N 0-0	0-0	0-0	0-1-1	1	0	1	0	0	0	10
HUGHES	0-1	0-0	0-0	0-0-0	1	0	0	0	0	0	3
NWANNUN	IU 1-3	0-0	2-2	1-1-2	2	4	0	1	0	0	17
TEAM				4-2-6							
Totals	29-63	9-17	23-31	11-26-37	15	90	15	11	1	11	200
TOTAL FCO	1.16 00	2 04	FC0/ . F	2.00/ -	- 74		-0/	. 71	20/		

		3-pt									
VMI	fg-fga	fg-fga	ft-fta	o-d-tot	pf	tp	а	to	blk	s	min
OKOYE	13-27	4-11	4-6	3-13-16	4	34	0	5	0	0	35
COVINGTO	N 6-16	0-0	3-4	9-6-15	3	15	1	3	5	3	36
ANGLADE	2-2	0-0	0-1	4-0-4	3	4	0	0	1	1	15
GLASGOW	1-5	0-4	3-6	1-3-4	3	5	8	3	0	1	33
BROWN	4-8	4-8	0-0	0-0-0	2	12	0	1	0	1	33
CARR	0-2	0-0	2-2	1-3-4	1	2	1	4	0	2	11
GORE	3-5	1-3	0-0	0-3-3	4	7	1	1	0	0	19
MARSHALL	0-6	0-6	0-0	0-0-0	2	0	1	1	0	0	18
TEAM				1-0-1							
Totals	29-71	9-32	12-19	19-28-47	22	79	12	18	6	8	200
TOTAL FG%: 40.8% 3-Pt. FG%: 28.1% Free Throw%: 63.2%											

Score by Periods	1st	2nd	<u>Total</u>
JNC Asheville	44	46	90
/MI	43	36	79

GAME 23

Radford 82 (12-14, 6-6 BSC), VMI 79 (11-12, 6-5 BSC) Lexington, Va. ● Feb. 13, 2013

Attendance: 1,172

		3-pt									
RU	fg-fga	fg-fga	ft-fta	o-d-tot	pf	tp	а	to	blk	s	min
NOREEN	2-5	1-4	0-0	2-1-3	1	5	1	1	0	0	22
HOLCOMB	0-2	0-0	0-0	0-2-2	0	0	0	2	2	0	9
GREEN	7-16	0-1	6-7	6-10-16	4	20	4	2	1	0	37
PRICE	5-8	4-6	2-3	1-4-5	2	16	3	2	0	1	35
ANDERSON	l 4-10	2-5	0-0	0-1-1	2	10	3	0	1	1	30
BROWN	1-2	0-0	3-6	1-0-1	2	5	0	1	0	0	11
DAVIS	7-16	2-6	2-2	0-3-3	2	18	3	4	0	1	27
DYER	1-2	0-0	0-0	0-0-0	3	2	0	0	0	0	8
SMITH	0-1	0-1	0-0	0-1-1	0	0	0	0	0	0	3
CARETHERS	5 2-3	0-0	2-2	3-1-4	5	6	0	0	1	0	18
WELLS	0-0	0-0	0-0	0-0-0	0	0	0	0	0	0	0+
TEAM				1-2-3							
Totals	29-65	9-23	15-20	14-25-39	21	82	14	12	5	3	200
TOTAL FG%	6: 44.6%	6 3-Pt. F	G%: 39	9.1% Free	Thi	row	%:	75.0)%		

		3-pt									
VMI	tg-tga	fg-fga	ft-fta	o-d-tot	рŧ	tр	а	to	ЫK	s	min
OKOYE	10-25	1-4	9-12	3-7-10	2	30	1	1	0	2	37
COVINGTO	N 4-6	0-0	8-11	1-2-3	5	16	0	2	4	2	35
ANGLADE	1-1	0-0	0-0	0-3-3	4	2	0	0	0	0	22
GLASGOW	6-10	2-5	1-2	0-1-1	1	15	3	2	0	3	28
BROWN	2-5	2-4	0-0	0-0-0	0	6	1	1	0	0	24
CARR	0-1	0-1	0-0	0-0-0	1	0	0	1	0	0	11
ALBRITTON	I 1-5	1-5	2-2	2-1-3	1	5	1	0	0	1	14
GORE	2-5	0-1	1-2	3-7-10	1	5	4	1	0	1	24
MARSHALL	. 0-1	0-1	0-0	0-0-0	1	0	0	1	0	0	5
TEAM				2-3-5							
Totals	26-59	6-21	21-29	11-24-35	16	79	10	10	4	9	200
TOTAL FG%	6: 44.1%	6 3-Pt.	F G%: 2	8.6% Fre	e Tł	irov	v%:	:72	.4%		

Score by Periods	1st	2nd	<u>Total</u>
Radford	35	47	82
VMI	35	44	79

GAME 24

Campbell 87 (11-16, 6-7 BSC), VMI 78 (11-13, 6-6 BSC) Buies Creek, N.C. ● Feb. 16, 2013 Attendance: 2,258

VMI	fg-fga	fg-fga	ft-fta	o-d-tot	pf	tp	а	to	blk	s	min
OKOYE	3-15	0-4	3-4	3-5-8	3	9	3	5	0	3	33
ANGLADE	3-4	0-0	1-1	1-0-1	1	7	0	0	1	0	16
COVINGTO	N14-20	0-0	3-6	8-7-15	5-	31	0	4	1	4	35
BROWN	4-7	4-7	0-0	1-1-2	1	12	2	2	0	1	19
CARR	0-3	0-2	1-2	1-2-3	3	1	3	1	0	2	22
GLASGOW	0-0	0-0	0-0	0-0-0	0	0	0	1	0	0	5
BURTON	0-0	0-0	0-0	0-0-0	1	0	0	0	0	0	0+
ABSHER	0-0	0-0	0-0	0-0-0	0	0	0	0	0	0	0+
STEPHENS	ON0-2	0-2	0-0	0-1-1	2	0	4	0	0	0	12
ALBRITTON	V 0-5	0-5	0-2	0-0-0	4	0	1	2	0	1	17
GORE	0-1	0-1	0-0	2-1-3	2	0	2	1	0	0	15
WATSON	0-1	0-0	0-0	0-0-0	0	0	0	0	0	0	2
MARSHALL	4-15	2-11	8-10	0-2-2	1	18	0	0	0	1	24
TEAM				3-3-6							
Totals	28-73	6-32	16-25	19-22-41	23	78	15	16	2	12	200
TOTAL FG9	6: 38.4%	6 3-Pt.	F G%: 1	8.8% Fre	e Tł	irov	v %	: 64	1.0%	•	

		3-pt									
CU	fg-fga	fg-fga	ft-fta	o-d-tot	pf	tp	а	to	blk	s	min
LEEK	0-4	0-0	0-0	0-0-0	0	0	2	3	0	0	8
HARRIS	0-1	0-0	2-4	1-8-9	4	2	1	3	1	2	29
LEONARD	2-2	0-0	0-0	1-0-1	4	4	0	3	0	1	10
FREEMAN	4-8	2-2	0-0	1-4-5	1	10	14	2	0	0	38
HOOKER	2-7	0-4	7-10	1-2-3	0	11	2	2	0	3	35
OLIVER	7-9	0-0	3-3	1-3-4	2	17	1	0	2	0	23
PERRIN	0-0	0-0	0-0	0-0-0	0	0	0	0	0	0	0+
RYAN	9-14	3-6	6-6	1-2-3	2	27	1	3	0	3	28
McCARTER	3-9	1-4	7-8	4-6-10	4	14	1	3	1	1	18
KALPIC	0-2	0-0	0-0	0-1-1	3	0	0	0	0	0	5
BREMER	1-2	0-0	0-0	0-1-1	0	2	0	0	0	0	6
TEAM				2-3-5							
Totals	28-58	6-16	25-31	12-30-42	20	87	22	19	4	10	200
TOTAL FG9	6: 48.3%	3-Pt.	FG%: 3	7.5% Fre	e Tł	irov	v%:	80	.6%		

Score by Periods	1st	2nd	Total
VMI	30	48	78
Campbell	40	47	87

High Point 78 (16-10, 11-3 BSC), VMI 67 (11-14, 6-7 BSC) Lexington, Va. ● Feb. 19, 2013 Attendance: 962

		3-pt									
HPU	fg-fga	fg-fga	ft-fta	o-d-tot	pf	tp	а	to	blk	s	min
BROWN	10-16	0-0	1-1	2-7-9	4	21	0	0	1	1	31
CHANEY	2-3	0-0	4-4	1-3-4	3	8	2	1	1	0	28
McGAUGH	Y 4-8	3-6	1-2	1-2-3	0	12	2	1	0	2	26
EDWARDS	3-9	2-4	0-1	1-2-3	2	8	10	4	0	1	30
WEARY	3-7	2-4	3-4	1-1-2	2	11	2	4	0	1	25
WALLACE	1-4	1-3	0-0	0-2-2	1	3	4	1	0	1	15
CUGINI	2-3	2-2	1-2	2-0-2	0	7	0	1	1	0	9
LAW	2-2	0-0	0-2	1-1-2	0	4	0	0	1	0	9
SIMMS	0-1	0-0	2-2	0-2-2	1	2	2	1	0	1	15
MIKULIC	0-2	0-2	2-2	1-1-2	3	2	1	1	0	0	12
TEAM				1-2-3							
Totals	27-55	10-21	14-20	11-23-34	16	78	23	14	4	7	200
TOTAL FG	%: 49.19	% 3-Pt.	FG%: 4	7.6% F TI	۱ro۱	N %	: 70	0.09	6		

		3-pt									
VMI	fg-fga	fg-fga	ft-fta	o-d-tot	pf	tp	а	to	blk	s	min
OKOYE	9-17	2-5	2-6	3-3-6	1	22	2	2	0	4	37
COVINGTO	N8-13	0-0	2-3	5-3-8	4	18	1	1	2	2	31
GORE	2-5	0-1	2-4	2-3-5	2	6	1	3	0	1	26
BROWN	3-10	3-9	2-2	0-1-1	1	11	0	1	0	0	29
CARR	2-6	0-1	0-0	1-5-6	5	4	7	3	0	0	33
STEPHENSO	DN0-1	0-0	0-0	0-0-0	0	0	1	0	0	0	4
ALBRITTON	I 1-4	1-4	0-0	1-1-2	4	3	0	0	0	0	12
ANGLADE	0-0	0-0	0-0	0-1-1	0	0	0	0	1	1	13
WATSON	0-0	0-0	0-0	0-0-0	0	0	0	1	0	0	2
MARSHALL	. 1-7	1-5	0-0	2-1-3	1	3	0	1	0	0	13
TEAM				1-2-3							
Totals	26-63	7-25	8-15	15-20-35	18	67	12	12	3	8	200
TOTAL FG	%: 41.39	% 3-Pt.	FG%: 2	8.0% F Th	۱ro۱	v %	: 53	3 3 9	6		

Score by Periods	1st	2nd	<u>Total</u>
High Point	26	52	78
VMI	28	39	67

GAME 26

Charleston Southern 92 (16-9, 11-3 BSC), VMI 69 (11-15, 6-8 BSC) Marist North Charleston, S.C. ● Feb. 21, 2013 Attendance: 871

/tttc//dd/ftc: 07 i											
		3-pt									
VMI	fg-fga	fg-fga	ft-fta	o-d-tot	pf	tp	а	to	Ыk	s	min
OKOYE	5-15	3-9	1-2	0-6-6	1	14	3	1	0	0	31
GORE	0-3	0-2	0-0	2-1-3	2	0	1	0	1	0	25
COVINGTO	N7-13	0-0	2-3	3-2-5	2	16	1	4	3	1	28
BROWN	6-14	3-9	0-0	4-1-5	2	15	1	0	0	1	37
CARR	1-3	0-2	2-2	0-1-1	1	4	3	1	0	3	26
BURTON	0-0	0-0	0-0	0-0-0	0	0	1	0	0	1	2
ABSHER	0-0	0-0	0-0	0-0-0	0	0	0	1	0	0	2
STEPHENSO	DN0-1	0-1	0-0	0-0-0	1	0	2	2	0	1	11
ALBRITTON	I 1-4	1-4	0-0	1-0-1	1	3	1	0	0	0	8
ANGLADE	0-1	0-0	0-0	0-0-0	0	0	0	0	0	0	4
WATSON	1-2	0-0	0-0	1-0-1	0	2	0	1	0	0	6
MARSHALL	5-10	4-8	1-1	0-1-1	2	15	2	0	0	0	20
TEAM				2-2-4							
Totals	26-66	11-35	6-8	13-14-27	12	69	15	10	4	7	200
TOTAL FG%: 39.4% 3-Pt. FG%: 31.4% Free Throw%: 75.0%											

		3-pt									
CSU	fg-fga	fg-fga	ft-fta	o-d-tot	pf	tp	а	to	Ыk	s	min
MUO	8-10	7-8	0-0	1-3-4	0	23	2	2	0	1	37
FULLAH	2-2	0-0	0-0	1-3-4	3	4	1	0	0	1	11
HARPER	8-10	3-3	2-2	2-4-6	3	21	4	3	0	1	25
STRICKLAND	4-12	1-7	2-4	1-5-6	2	11	2	3	0	1	31
SEXTON	7-11	1-2	4-6	2-3-5	0	19	7	2	0	0	34
BERNARD	2-2	1-1	0-1	0-0-0	0	5	0	2	0	1	10
KENNEDY	0-1	0-1	0-2	0-2-2	1	0	0	0	0	0	4
DETER	0-2	0-2	0-0	0-0-0	0	0	0	0	0	0	2
WILLIAMS	0-0	0-0	0-0	0-0-0	0	0	0	1	1	1	2
GOMBWER	2-4	1-1	0-0	3-3-6	2	5	0	2	0	0	19
BOWEN	2-5	0-0	0-0	2-3-5	0	4	0	2	2	0	21
ODOM	0-0	0-0	0-0	0-0-0	0	0	0	0	0	0	2
DORLEUS	0-0	0-0	0-0	0-0-0	0	0	0	0	0	0	2
TEAM				4-3-7							
Totals	35-59	14-25	8-15	16-29-45	11	92	16	17	3	6	200
TOTAL FG9	6: 59.3%	6 3-Pt.	FG%: 5	6.0% Fre	e Tl	irov	v%.	: 53	.3%		

Score by Periods	1st	2nd	Total
VMI	40	29	69
Charleston Souther	n 50	42	92

GAME 27 SEARS BracketBusters

Marist 112 (8-20), VMI 74 (11-16) Poughkeepsie, N.Y.● Feb. 23, 2013

Attendance: 1,254

		3-pt									
VMI	fg-fga	fg-fga	ft-fta	o-d-tot	pf	tp	а	to	blk	s	min
OKOYE	5-12	1-4	3-5	0-6-6	1	14	3	3	0	2	25
GORE	2-5	2-4	0-2	0-0-0	3	6	2	1	0	0	21
COVINGTO	N8-13	1-4	1-2	0-4-4	3	18	0	2	2	1	20
CARR	2-5	0-1	1-1	0-0-0	5	5	7	1	0	2	17
MARSHALI	2-9	1-6	0-0	3-1-4	2	5	0	1	0	0	18
BROWN	0-2	0-2	0-0	0-1-1	0	0	0	1	0	1	7
BURTON	1-2	1-2	1-2	2-0-2	3	4	0	1	0	0	15
ABSHER	1-4	1-4	0-0	0-0-0	0	3	0	1	0	0	8
STEPHENS	ON1-6	0-1	2-2	0-1-1	1	4	2	1	0	1	22
ALBRITTON	V 4-13	3-11	0-0	0-0-0	1	11	1	1	0	0	19
ANGLADE	2-6	0-0	0-0	1-4-5	1	4	0	1	1	0	22
WATSON	0-0	0-0	0-0	1-1-2	1	0	1	0	0	0	6
TEAM				5-3-8							
Totals	28-77	10-39	8-14	12-21-33	21	74	16	14	3	7	200
TOTAL FG	%: 36.4%	6 3-Pt. I	FG%: 2	5.6% <i>Fre</i>	e Tl	irov	v%.	: 57	'.1%		

		3-pt									
MC	fg-fga	fg-fga	ft-fta	o-d-tot	pf	tp	а	to	blk	s	min
BOWIE	3-7	2-5	0-0	0-5-5	0	8	2	0	1	0	26
LEWIS	12-17	1-2	5-6	1-15-16	2	30	6	3	1	5	34
KEMP	6-7	0-0	1-2	1-3-4	4	13	1	2	2	0	20
MORTON	4-10	0-4	3-4	1-2-3	2	11	13	3	0	2	33
CURRY	5-6	4-4	2-2	0-3-3	1	16	3	3	0	0	22
PRICE	7-8	2-3	4-5	0-0-0	0	20	0	3	0	0	19
MARTIN	1-1	1-1	0-0	0-1-1	0	3	1	0	0	0	2
ALEXIS	0-0	0-0	0-2	0-0-0	0	0	0	0	0	0	2
WHITFIELD	0-1	0-0	0-0	0-0-0	0	0	1	0	0	0	2
THOMAS	0-1	0-0	0-0	0-1-1	1	0	0	1	0	0	8
RAMSEY	1-1	1-1	0-0	0-0-0	0	3	0	0	0	0	2
PRINSLOO	2-3	1-1	1-2	0-4-4	3	6	0	1	1	1	12
LAWRENCE	0-1	0-0	2-2	1-1-2	1	2	0	1	1	0	9
TRUOG	0-1	0-0	0-2	1-2-3	0	0	0	0	0	1	9
TEAM				3-2-5							

Score by Periods	1st	2nd	Total
VMI	37	37	74
Mariet	56	56	112

GAME 28

TOTAL FG%: 64.1% **3-Pt. FG%:** 57.1% **Free Throw%:** 66.7%

VMI 83 (12-16, 7-8 BSC), Liberty 66 (10-20, 5-10 BSC) Lynchburg, Va. ● Feb. 26, 2013 Attendance: 2,198

	3-pt									
fg-fga	fg-fga	ft-fta	o-d-tot	pf	tp	а	to	Ыk	s	min
11-18	6-9	4-6	4-7-11	3	32	1	3	0	1	38
N4-10	0-1	1-1	3-4-7	2	9	0	2	7	2	33
1-4	0-1	1-2	1-7-8	2	3	6	1	0	1	31
6-14	4-9	2-2	0-3-3	2	18	6	1	0	1	37
4-9	2-7	0-0	1-0-1	2	10	3	0	0	0	15
0-1	0-1	0-0	1-0-1	0	0	0	0	0	0	1
0-0	0-0	0-0	0-0-0	0	0	0	0	0	0	1
ON0-0	0-0	0-0	0-0-0	0	0	0	0	0	0	1
2-3	0-1	0-0	1-4-5	3	4	3	1	0	0	25
V 0-2	0-2	0-0	2-0-2	0	0	0	1	0	0	2
0-1	0-0	0-0	1-4-5	3	0	0	1	0	0	7
3-6	1-3	0-0	0-0-0	2	7	0	0	0	1	9
			3-0-3							
31-68	13-34	8-11	17-29-46	19	83	19	10	7	6	200
%: 45.6%	3-Pt. I	FG%: 3	8.2% <i>Fre</i>	e Th	irou	/%:	72	.7%		
	11-18 N4-10 1-4 6-14 4-9 0-1 0-0 ON0-0 2-3 N 0-2 0-1 - 3-6	fg-fga fg-fga 11-18 6-9 N4-10 0-1 1-4 0-1 6-14 4-9 4-9 2-7 0-1 0-1 0-0 0-0 ONNO-0 0-0 2-3 0-1 N 0-2 0-2 0-1 0-0 3-3 1-3	fg-fga fg-fga ft-fta 11-18 6-9 4-6 N4-10 0-1 1-1 1-4 0-1 1-2 6-14 4-9 2-2 4-9 2-7 0-0 0-1 0-1 0-0 0-0 0-0 0-0 0NNO-0 0-0 0-0 2-3 0-1 0-0 0-1 0-0 0-0 1-3 0-0 31-68 13-34 8-11	fg-fga fg-fga ft-fta o-d-tot 11-18 6-9 4-6 4-7-11 N4-10 0-1 1-1 3-4-7 1-4 0-1 1-2 1-7-8 6-14 4-9 2-2 0-3-3 4-9 2-7 0-0 1-0-1 0-1 0-1 0-0 0-0-0 0-0 0-0 0-0-0 0-0-0 0NO-0 0-0 0-0 1-4-5 0-2 0-2 0-0 2-0-2 0-1 0-0 0-0 1-4-5 3-6 1-3 0-0 0-0-0 3-0-3 31-68 13-34 8-11 17-29-46	fg-fga fg-fga ft-fta o-d-tot pf 11-18 6-9 4-6 4-7-11 3 N4-10 0-1 1-1 3-4-7 2 1-4 0-1 1-2 1-7-8 2 6-14 4-9 2-2 0-3-3 2 4-9 2-7 0-0 1-0-1 0 0-1 0-1 0-0 0-0-0 0 0NO-0 0-0 0-0 0-0-0 0 2-3 0-1 0-0 1-4-5 3 N 0-2 0-2 0-0 2-0-2 0 0-1 0-0 0-0 0-0-0 0 N 0-2 0-2 0-0 2-0-2 0 0-1 0-0 0-0 0-0-0 0 0-1 0-0 0-0 0-0-0 0 0-1 0-0 0-0 0-0-0 0 0-1 0-0 0-0 0-0-0 0 0-0	fg-fga fg-fga ft-fta o-d-tot pf tp 11-18 6-9 4-6 4-7-11 3 32 N4-10 0-1 1-1 3-4-7 2 9 1-4 0-1 1-2 1-7-8 2 3 6-14 4-9 2-2 0-3-3 2 18 4-9 2-7 0-0 1-0-1 0 0 0-1 0-1 0-0 1-0-1 0 0 0-0 0-0 0-0 0-0 0 0 0NOO 0-0 0-0 0-0 0 0 2-3 0-1 0-0 1-4-5 3 4 N 0-2 0-2 0-0 2-0-2 0 0 0-1 0-0 0-0 1-4-5 3 0 1-3 0-0 0-0 0-0 2-0-2 0 0 0-1 0-0 0-0 1-4-5 3 0 <td< td=""><td>fg-fga fg-fga fg-fga ft-ft-ft-ft-ft-ft-ft-ft-ft-ft-ft-ft-ft-f</td><td>fg-fga fg-fga ft-fta o-d-tot pf tp a to a a to a to a</td><td>fg-fga fg-fga ft-fta o-d-tot pf tp a to blk 11-18 6-9 4-6 4-7-11 3 32 1 3 0 N4-10 0-1 1-12 1-7-8 2 9 0 2 7 1-4 0-1 1-2 1-7-8 2 3 6 1 0 6-14 4-9 2-2 0-3-3 2 18 6 1 0 0-1 0-1 0-0 1-0-1 2 0 <t< td=""><td>fg-fga fg-fga ft-fta o-d-tot pf tp a to blk s 11-18 6-9 4-6 4-7-11 3 3 2 1 3 0 1 N4-10 0-1 1-1 3-4-7 2 9 0 2 7 2 1-4 0-1 1-2 1-7-8 2 3 6 1 0 1 0 1 0 1 0 1 0 <td< td=""></td<></td></t<></td></td<>	fg-fga fg-fga fg-fga ft-ft-ft-ft-ft-ft-ft-ft-ft-ft-ft-ft-ft-f	fg-fga fg-fga ft-fta o-d-tot pf tp a to a a to a to a	fg-fga fg-fga ft-fta o-d-tot pf tp a to blk 11-18 6-9 4-6 4-7-11 3 32 1 3 0 N4-10 0-1 1-12 1-7-8 2 9 0 2 7 1-4 0-1 1-2 1-7-8 2 3 6 1 0 6-14 4-9 2-2 0-3-3 2 18 6 1 0 0-1 0-1 0-0 1-0-1 2 0 <t< td=""><td>fg-fga fg-fga ft-fta o-d-tot pf tp a to blk s 11-18 6-9 4-6 4-7-11 3 3 2 1 3 0 1 N4-10 0-1 1-1 3-4-7 2 9 0 2 7 2 1-4 0-1 1-2 1-7-8 2 3 6 1 0 1 0 1 0 1 0 1 0 <td< td=""></td<></td></t<>	fg-fga fg-fga ft-fta o-d-tot pf tp a to blk s 11-18 6-9 4-6 4-7-11 3 3 2 1 3 0 1 N4-10 0-1 1-1 3-4-7 2 9 0 2 7 2 1-4 0-1 1-2 1-7-8 2 3 6 1 0 1 0 1 0 1 0 1 0 <td< td=""></td<>

		3-pt									
LU	fg-fga	fg-fga	ft-fta	o-d-tot	pf	tp	а	to	Ыk	s	min
SMITH	4-9	0-0	1-2	2-6-8	1	9	1	0	0	0	21
CORONADO	3-8	0-0	1-2	5-3-8	1	7	0	0	1	2	27
MARSHALL	2-9	1-4	0-1	0-2-2	2	5	3	0	0	1	29
SPEAKS	7-13	0-1	5-6	0-3-3	0	19	4	3	0	1	37
SANDERS	5-11	3-7	7-9	1-0-1	2	20	3	1	0	1	32
ROBERTS	0-4	0-2	0-0	0-1-1	1	0	1	0	0	0	16
DONLEY	0-2	0-2	1-2	1-0-1	2	1	1	0	0	0	11
GIELO	0-4	0-3	0-0	0-2-2	2	0	0	1	0	1	13
VANDER PC)L 1-2	0-0	3-4	3-1-4	1	5	0	3	0	0	14
TEAM				4-4-8							
Totals	2-2-62	4-19	18-26	16-22-38	12	66	13	8	1	6	200
TOTAL FG	%: 35.5%	6 3-Pt.	FG%: 2	1.2 Free	Thr	ow9	6: 6	9.2	%		

Score by Periods	1st	2nd	<u>Total</u>
VMI	45	38	83
Liberty	36	30	66


GAME 29

VMI 94 (13-16, 8-8 BSC), Longwood 80 (7-24, 4-12 BSC) Lexington, Va. ● March 2, 2013 Attendance: 2,311

		3-pt									
LW	fg-fga	fg-fga	ft-fta	o-d-tot	pf	tp	а	to	blk	s	min
KESSENS	7-12	0-0	3-4	2-5-7	4	17	2	3	1	1	36
DUBLIN	6-9	0-0	2-4	6-612	1	14	2	3	1	0	23
WOODHOU	JSE4-10	2-5	1-1	0-6-6	2	11	9	3	0	0	38
CAREY	5-14	2-8	1-2	0-3-3	1	13	1	2	0	4	38
ROBINSON	3-9	2-4	2-2	0-3-3	2	10	2	3	0	0	33
TAYLOR	0-0	0-0	0-0	0-0-0	0	0	0	0	0	0	1
SHOCKLEY	0-1	0-0	0-0	0-1-1	0	0	0	0	0	0	1
ZIEGLER	5-8	0-1	3-5	1-0-1	3	13	0	1	1	0	24
PARKER	0-0	0-0	0-0	0-0-0	0	0	0	0	0	0	2
STAINE	1-1	0-0	0-0	0-0-0	0	2	0	0	0	0	2
HAVENSTEI	N 0-0	0-0	0-0	0-0-0	0	0	0	0	0	0	2
TEAM				3-2-5				1			
Totals	31-64	6-18	12-18	12-26-38	13	80	16	16	3	5	200
TOTAL FG%	6: 48.4%	3-Pt. F	G%: 33	3.3% Free	Thi	ow	%:	66.7	7%		

		3-pt									
VMI	fg-fga	fg-fga	ft-fta	o-d-tot	pf	tp	а	to	blk	s	min
OKOYE	10-20	7-11	7-8	3-13-16	1	34	4	5	1	2	34
COVINGTO	N7-14	0-1	2-3	2-3-5	5	16	2	0	2	2	30
GORE	3-6	3-6	0-0	1-3-4	4	9	5	0	0	0	22
GLASGOW	4-10	1-6	2-2	0-1-1	1	11	10	1	0	2	38
CARR	2-3	0-1	1-1	2-0-2	2	5	2	2	0	0	16
BROWN	4-8	3-6	0-0	0-1-1	2	11	1	0	0	1	29
BURTON	0-1	0-1	0-0	0-0-0	0	0	0	0	0	0	1
ABSHER	0-0	0-0	0-0	0-1-1	0	0	0	0	0	0	1
STEPHENSO	0-0MC	0-0	0-0	0-0-0	0	0	0	0	0	0	1
ALBRITTON	0-0	0-0	0-0	0-0-0	0	0	0	0	0	0	1
ANGLADE	0-0	0-0	0-0	0-0-0	1	0	0	0	1	1	10
MARSHALL	3-6	2-5	0-0	0-0-0	0	8	1	1	0	0	17
TEAM				1-3-4				1			
Totals	33-68	16-37	12-14	9-25-34	16	94	25	10	4	8	200
TOTAL FG9	6: 48.5%	6 3-Pt.	FG%: 4	3.2% Fre	e Tł	irov	v%:	85	.7%		

Score by Periods	1st	2nd	Total
Longwood	42	38	80
VMI	58	36	94



GAME 30 Big South Conference Quarterfinals

No. 2 (North) VMI 90 (14-16), No. 6 (North) Longwood 86 (8-25)

Conway, S.C. ● March 7, 2013 Attendance: 2,105 (Session)

#6N LW	fg-fga	fg-fga	ft-fta	o-d-tot	pf	tp	а	to	blk	s	min
KESSENS	13-21	0-2	10-12	2-14-16	4	36	0	3	1	1	40
DUBLIN	3-7	0-0	2-2	4-3-7	2	8	1	2	0	0	21
WOODHOU	JSE6-9	4-6	0-0	1-4-5	5	16	9	2	0	0	39
CAREY	3-8	2-6	2-2	0-2-2	3	10	0	2	0	0	32
ROBINSON	1-6	1-5	2-2	0-4-4	1	5	0	0	0	1	39
SHOCKLEY	0-0	0-0	0-0	0-0-0	1	0	0	0	0	0	2
ZIEGLER	307	0-0	5-7	4-1-5	4	11	0	2	0	0	27
TEAM				1-2-3							
Totals	29-58	7-19	21-25	12-30-42	20	86	10	11	1	2	200

Totals 29-58 7-19 21-25 12-30-42 20 86 10 11 1 2 200 TOTAL FG%: 50.0% 3-Pt. FG%: 36.8% Free Throw %: 84.0%

		3-pt									
#2N VMI	fg-fga	fg-fga	ft-fta	o-d-tot	pf	tp	а	to	blk	s	min
OKOYE	8-17	3-6	12-14	3-6-9	2	31	2	2	1	2	36
COVINGTO	N12-18	0-0	2-2	2-4-6	5	26	0	1	0	1	31
GORE	2-7	1-4	0-0	0-4-4	5	5	4	0	0	1	26
GLASGOW	6-13	2-6	8-9	0-1-1	2	22	6	1	0	3	40
BROWN	1-4	1-3	3-4	1-2-3	1	6	0	0	0	0	36
CARR	0-0	0-0	0-1	0-0-0	2	0	0	0	0	0	8
ANGLADE	0-0	0-0	0-0	0-1-1	2	0	0	0	0	0	9
MARSHALL	0-2	0-2	0-0	0-1-1	1	0	0	0	0	0	14
TEAM				1-1-2							
Totals	29-61	7-21	25-30	7-20-27	20	90	12	4	1	7	200
TOTAL FG9	6: 47.5%	3-Pt.	FG%: 3.	3.3% Fre	e Th	irov	v%.	: 83	.3%		
	OKOYE COVINGTO GORE GLASGOW BROWN CARR ANGLADE MARSHALL TEAM Totals	OKOYE 8-17 COVINGTON 12-18 GORE 2-7 GLASGOW 6-13 BROWN 1-4 CARR 0-0 ANGLADE 0-0 MARSHALL 0-2 TEAM Totals 29-61	#2N VMI fg-fga fg-fga OKOYE 8-17 3-6 COVINGTON12-18 0-0 GORE 2-7 1-4 GLASGOW 6-13 2-6 BROWN 1-4 1-3 CARR 0-0 0-0 ANGLADE 0-0 0-0 MARSHALL 0-2 0-2 TEAM Totals 29-61 7-21	#2NVMI fg-fga fg-fga ft-fta OKOVE 8-17 3-66 12-14 COVINGTON12-18 0-0 2-2 GORE 2-7 1-4 0-0 GLASGOW 6-13 2-6 8-9 BROWN 1-4 1-3 3-4 CARR 0-0 0-0 0-1 ANGLADE 0-0 0-0 0-0 MARSHALL 0-2 0-2 0-0 TEAM Totals 29-61 7-21 25-30	#2N VMI fg-fga fg-fga ft-fta o-d-tot OKOYE 8-17 3-6 12-14 3-6-9 COVINGTON12-18 0-0 2-2 2-4-6 GORE 2-7 1-4 0-0 0-4-4 GLASGOW 6-13 2-6 8-9 0-1-1 BROWN 1-4 1-3 3-4 1-2-3 CARR 0-0 0-0 0-1 0-0-0 ANGLADE 0-0 0-0 0-0 0-1 MARSHALL 0-2 0-2 0-0 0-1-1 TEAM Totals 29-61 7-21 25-30 7-20-27	#2N VMI fg-fga fg-fga ft-fta o-d-tot pf OKOYE 8-17 3-6 12-14 3-6-9 2 COVINGTON12-18 0-0 2-2 2-4-6 5 GORE 2-7 1-4 0-0 0-4-4 5 GLASGOW 6-13 2-6 8-9 0-1-1 2 BROWN 1-4 1-3 3-4 1-2-3 1 CARR 0-0 0-0 0-1 0-0-0 2 ANGLADE 0-0 0-0 0-0 0-1-1 2 MARSHALL 0-2 0-2 0-0 0-1-1 1 TEAM Totals 29-61 7-21 25-30 7-20-27 20	#2N VMI	#2N VMI fg-fga fg-fga ft-fta o-d-tot pf tp a OKOVE 8-17 3-6 12-14 3-6-9 2 31 2 COVINGTON12-18 0-0 2-2 2-4-6 5 26 0 GORE 2-7 1-4 0-0 0-4-4 5 5 5 4 GLASGOW 6-13 2-6 8-9 0-1-1 2 2 22 6 BROWN 1-4 1-3 3-4 1-2-3 1 6 0 CARR 0-0 0-0 0-1 0-0-0 2 0 0 0 ANGLADE 0-0 0-0 0-1 1 0-0-0 2 0 0 AMASHALL 0-2 0-2 0-0 0-1-1 1 0 0 TEAM TEAM Totals 29-61 7-21 25-30 7-20-27 20 90 12	#2NVMI fg-fga fg-fga ft-ta 0-d-tot pf tp a to OKOVE 8-17 3-6 12-14 3-6-9 2 31 2 2 COVINGTON12-18 0-0 2-2 2-4-6 5 26 0 1 GORE 2-7 1-4 0-0 0-d-4 5 5 5 4 0 GLASGOW 6-13 2-6 8-9 0-1-1 2 2 22 6 1 BROWN 1-4 1-3 3-4 1-2-3 1 6 0 0 CARR 0-0 0-0 0-1 1 0-0-0 2 0 0 0 0 ANGLADE 0-0 0-0 0-1 0-0-0 2 0 0 0 0 ANGLADE 0-0 0-0 0-1 1 2 2 0 0 0 0 MARSHALL 0-2 0-2 0-0 0-1-1 2 0 0 0 0 TEAM TEAM 1-1-2 Totals 29-61 7-21 25-30 7-20-27 20 90 12 4	#2NVMI fg-fga fg-fga ft-fta o-d-tot pf tp a to blk OKOYE 8-17 3-6 12-14 3-6-9 2 31 2 2 1 COVINGTON12-18 0-0 2-2 2-4-6 5 26 0 1 0 GORE 2-7 1-4 0-0 0-4-4 5 5 5 4 0 0 GLASGOW 6-13 2-6 8-9 0-1-1 2 22 6 1 0 BROWN 1-4 1-3 3-4 1-2-3 1 6 0 0 0 0 CARR 0-0 0-0 0-1 0-0-0 2 0 0 0 0 ANGLADE 0-0 0-0 0-1 0-0-0 2 0 0 0 0 ANGLADE 0-0 0-0 0-1 1 2 0 0 0 0 0 MARSHALL 0-2 0-2 0-0 0-1-1 1 0 0 0 0 0 TEAM	#2NVMI fg-fga fg-fga ft-fta o-d-tot pf tp a to blk s OKOYE 8-17 3-6 12-14 3-6-9 2 31 2 2 1 2 COVINGTON12-18 0-0 2-2 2-4-6 5 26 0 1 0 1 0 1 GORE 2-7 1-4 0-0 0-4-4 5 5 5 4 0 0 1 GLASGOW 6-13 2-6 8-9 0-1-1 2 2 22 6 1 0 3 BROWN 1-4 1-3 3-4 1-2-3 1 6 0 0 0 0 0 0 CARR 0-0 0-0 0-1 0-0-0 2 0 0 0 0 0 0 OMARSHALL 0-0 0-0 0-0 0-1-1 2 0 0 0 0 0 MARSHALL 0-2 0-2 0-0 0-1-1 1 0 0 0 0 0 MARSHALL 0-2 1-2 Totals 29-61 7-21 25-30 7-20-27 20 90 12 4 1 7

Score by Periods	1st	2nd	Total
Longwood	43	43	86
VMI	55	35	90

GAME 31Big South Conference Semifinals

No. 1 (South) Charleston Southern 71 (19-11), No. 2 (North) VMI 65 (14-17)

Conway, S.C. ● March 9, 2013 Attendance: 2,598 (Session)

		3-pt									
#2N VMI	fg-fga	fg-fga	ft-fta	o-d-tot	pf	tp	а	to	blk	s	min
OKOYE	4-16	0-7	4-7	3-11-14	3	12	3	4	1	1	30
COVINGTO	N7-12	0-0	2-2	2-7-9	2	16	1	2	5	2	37
GORE	0-1	0-1	0-0	2-5-7	1	0	2	4	0	0	28
GLASGOW	12-23	4-8	3-4	1-2-3	2	31	0	2	0	0	40
BROWN	0-9	0-7	0-0	3-4-7	3	0	1	1	0	0	38
CARR	0-1	0-0	0-0	0-0-0	1	0	0	0	0	0	4
ALBRITTON	I 1-2	0-1	0-0	2-0-2	0	2	0	0	0	0	8
ANGLADE	0-0	0-0	1-2	0-0-0	1	1	0	0	0	0	2
WATSON	0-0	0-0	0-0	0-0-0	0	0	0	0	0	0	1
MARSHALL	. 1-4	1-4	0-0	0-2-2	2	3	0	1	0	1	12
TEAM				2-2-4							
Totals	25-68	5-28	10-15	15-33-48	15	65	7	14	6	4	200
TOTAL FG	%: 36.89	% 3-Pt.	FG%: 1	7.9% F TI	۱ro۱	N %	: 66	5.79	6		

		3-pt									
#1S CSU	fg-fga	fg-fga	ft-fta	o-d-tot	pf	tp	а	to	Ыk	s	min
MUO	0-1	0-0	0-0	0-1-1	4	0	0	2	0	0	19
FULLAH	0-1	0-0	0-0	0-2-2	0	0	0	0	1	0	6
HARPER	10-20	5-8	8-8	2-7-9	3	33	2	2	0	1	32
NIMLEY	6-20	1-5	1-2	3-9-12	0	14	4	1	1	1	36
SEXTON	0-7	0-1	0-0	0-0-0	1	0	1	0	0	1	21
BERNARD	1-5	0-1	0-0	2-6-8	1	2	2	1	0	1	20
STRICKLAN	ID 2-5	1-1	2-4	0-0-0	1	7	0	0	0	2	16
KENNEDY	1-3	1-2	2-2	0-0-0	2	5	1	0	1	0	14
GOMBWER	4-8	0-1	0-1	7-3-10	2	8	0	0	0	1	27
BOWEN	1-4	0-0	0-0	1-3-4	0	2	0	0	0	0	9
TEAM				3-1-4							
Totals	25-74	8-19	13-17	18-32-50	14	71	10	6	3	7	200
TOTAL FG	%: 33.89	% 3-Pt.	FG%: 4	2.1% F T	۱ro۱	N %	: 76	5.59	6		
Score by P	<u>Periods</u>	1st	2nd	<u>Total</u>							
#2N VMI		30	35	65							
#1S CSU		25	46	71							





YEAR-BY-YEAR RECORDS

									,
Year	Overall Record	Conference Record	Home Record	Away Record	Neutral	Points For	Points Against	Head Coach	Postseason
1908-09	3-3	Record	3-2	0-1	- INCULTAI	135	Hgainst 116	Pete Krebs	rostseason
1909-10	2-5		2-3	0-1		146	226	F.J. Pratt	-
1910-11	3-5	<u>-</u>	2-4	1-1		140	222	I. Mitchell	
1911-12	6-5		5-4	1-1		280	238	Alpha Brummage	
1912-13	8-4	-	6-I	2-3		340	224	Alpha Brummage	
1913-14	6-6		5-3	1-0	0-3	311	251	W.C. Raferty	
1914-15	8-2		8-0	0-0	0-3	269	189	F.H. Gaoton	-
1915-16	9-3		8-2	1-1	-	440	269	F.H. Gaoton	-
1916-17	9-5		9-2	0-3		465	349	F.H. Gaoton	-
1917-18	6-6		5-4	0-3	1-0	402	310	E.C. Abell	-
1918-19	8-6		7-3	1-2	0-I	515	316	E.C. Abell	-
1919-20		<u> </u>	8-0	1-2	2-0	481	188	Pinky Spruhan	-
1920-21	16-1		12-0	1-1	3-0	749	305	Pinky Spruhan	-
1921-22	11-7	<u> </u>	10-2	1-1	0-I	549	439		-
1922-23			5-4		0-1	295		Pinky Spruhan	
	8-6	-		3-0		329	247	W.C. Raferty	First David Co Con Townson
1923-24	9-5	-	7-3 5-2	1-1	1-1		293	W.C. Raferty	First Round SoCon Tournament
1924-25 1925-26	6-5	- 2.5		1-2	0-1	248	239	W.C. Raferty	First Round SoCon Tournament
	7-8	3-5	5-5	2-2	0-1	395	367	W.C. Raferty	First Round SoCon Tournament
1926-27	3-12	0-7	3-8	0-3	0-1	354	422	W.C. Raferty	First Round SoCon Tournament
1927-28	7-6	5-5	6-4	1-1	0-1	417	370	W.C. Raferty	First Round SoCon Tournament
1928-29	6-7	1-7	6-3	0-4	-	392	378	W.C. Raferty	
1929-30	4-10	2-6	4-6	0-4	-	386	444	W.C. Raferty	First Round SoCon Tournament
1930-31	4-12	2-8	4-6	0-6	-	408	497	W.C. Raferty	<u> </u>
1931-32	0-14	0-9	0-8	0-6	-	289	458	W.C. Raferty	<u> </u>
1932-33	4-11	2-8	4-5	0-6	-	362	496	W.C. Raferty	-
1933-34	4-10	3-6	3-4	1-6	-	335	452	W.C. Raferty	First Round SoCon Tournament
1934-35	3-14	2-9	2-7	1-7	-	448	575	Frank Summers	First Round SoCon Tournament
1935-36	3-14	0-10	3-8	0-6	-	570	738	Frank Summers	-
1936-37	6-11	5-11	3-6	2-5	1-0	571	647	Pooley Hubert	-
1937-38	4-11	2-7	2-7	2-4	-	414	511	J. Elmore	<u> </u>
1938-39	7-10	6-6	4-3	3-4	0-2	600	664	Jimmy Walker	First Round SoCon Tournament
1939-40	3-12	2-9	3-5	0-5	0-2	461	590	Jimmy Walker	-
1940-41	10-6	8-4	5-2	4-3	1-1	625	595	Jimmy Walker	SoCon Tournament Semifinalists
1941-42	7-11	5-9	5-4	2-6	0- I	711	727	Jimmy Walker	<u> </u>
1942-43	8-8	7-5	4-3	4-4	0- I	627	633	Pooley Hubert	First Round SoCon Tournament
1943-44	0-14	0-5	0-6	0-7	0- I	380	620	Joe Daher	<u>-</u>
1944-45	2-10	1-4	2-3	0-6	0- I	360	531	Joe Daher	-
1945-46	1-10	1-6	1-4	0-6	-	286	519	Jay McWilliams	
1946-47	4-15	1-11	4-8	0-7	-	934	1091	Lloyd Roberts	
1947-48	3-17	1-12	3-7	0-9	0- I	941	1128	Frank Summers	
1948-49	3-16	3-8	2-7	1-9	-	937	1213	Frank Summers	<u>-</u>
1949-50	4-17	2-11	2-7	2-10	-	1198	1477	Bill O'Hara	-
1950-51	3-18	3-11	2-10	1-8	-	1218	1471	Bill O'Hara	-
1951-52	3-21	2-13	1-7	2-14	-	1417	1795	Bill O'Hara	-
1952-53	5-19	1-14	3-7	2-12	-	1549	1852	Chuck Noe	-
1953-54	11-12	6-7	8-3	3-8	0-I	1683	1667	Chuck Noe	First Round SoCon Tournament
1954-55	8-15	4-9	6-4	2-10	0- I	1619	1821	Chuck Noe	First Round SoCon Tournament
1955-56	4-19	3-11	1-7	3-9	0-3	1579	1882	Jack Null	-
1956-57	4-22	1-13	4-7	0-12	0-3	1769	2106	Jack Null	-
1957-58	4-17	1-12	3-6	1-10	0-I	1357	1698	Jack Null	-
1958-59	5-13	2-11	3-5	2-8	-	1137	1311	L.F. Miller	-
1959-60	4-16	3-11	2-6	2-7	0-3	1467	1643	L.F. Miller	First Round SoCon Tournament
1960-61	5-17	3-11	3-4	2-9	0-4	1357	1698	L.F. Miller	First Round SoCon Tournament
1961-62	9-11	6-8	4-2	3-7	2-2	1469	1559	L.F. Miller	SoCon Tournament Semifinalists
1962-63	6-15	6-10	4-5	2-9	0-1	1552	1644	L.F. Miller	First Round SoCon Tournament
1963-64	12-12	7-7	6-2	3-9	3-I	1779	1853		SoCon Tournament Champs; NCAA 1st Round
1964-65	8-13	5-9	4-2	2-10	2-1	1560	1612	Gary McPherson	First Round SoCon Tournament
1965-66	5-18	5-11	4-3	1-9	0-6	1782	1880	Gary McPherson	First Round SoCon Tournament
1966-67	5-16	4-12	3-6	1-7	1-3	1558	1672	Gary McPherson	-
1967-68	9-12	8-7	7-2	2-8	0-2	1565	1637	Gary McPherson	First Round SoCon Tournament
1968-69	5-18	3-11	4-4	1-8	0-6	1725	1874	Gary McPherson	First Round SoCon Tournament
. 700-07	3-10	3-11	1-1	1-0	0-0	1123	10/7	Can y i ici ilei soli	rast Round 50Con Tournament

2013-14 VMI Basketball Fact Book

Points

For

Points

Against

Head

Coach

Postseason

Away

Record Record Neutral

Home

Conference

Record

Overall

Record

Year

Year	Record F	Record	<u>d l</u>	Record	Record	Neutra	ıl F	or	Against	Coad	:h			Postseasor	n
1969-70	6-19	3-10		5-5	0-10	1-4	16	505	1905	Mike Sc	huler		First Ro	and SoCon Tour	rnament
1970-71	1-25	1-11		1-10	0-10	0-5	16	26	2125	Mike Sc	huler		First Ro	and SoCon Tour	rnament
1971-72	6-19	2-10		5-7	0-10	1-2	16	63	2071	Mike Sc	huler		First Ro	and SoCon Tour	rnament
1972-73	7-19	3-9		6-6	0-11	1-2	16	523	2123	Bill	Blair		First Ro	and SoCon Tour	rnament
1973-74	6-18	3-9		5-8	1-7	0-3	15	94	1685	Bill	Blair		First Ro	and SoCon Tour	rnament
1974-75	13-13	6-6		9-6	3-4	1-3	21	04	2061	Bill	Blair		SoCon To	ournament Sem	ifinalists
1975-76	22-10	9-3		12-1	4-6	6-3	24	150	2164	Bill	Blair	SoCon To	urnament	Champs; NCA	A Elite 8
1976-77	26-4	8-2		14-0	3-2	9-3	24	121	2152	Charlie Sch	maus S	SoCon Tourr	nament Ch	amps; NCAA S	weet 16
1977-78	21-7	7-3		11-0	6-3	4-4	22	247	2067	Charlie Sch	maus		SoCon To	ournament Sem	ifinalists
1978-79	12-15	2-8		9-7	3-5	0-3	20)41	2154	Charlie Sch	maus		First Ro	and SoCon Tour	rnament
1979-80	11-16	6-10		7-8	4-8	-	19	969	2043	Charlie Sch			First Ro	and SoCon Tour	rnament
1980-81	4-23	3-13		1-10	3-10	0-3	17	743	2083	Charlie Sch				and SoCon Tour	
1981-82	1-25	1-15		1-9	0-14	0-2		506	2185	Charlie Sch					-
1982-83	2-25	1-15		2-14	0-11	-		86	1994	Marty Flet					_
1983-84	8-19	4-12		7-7	1-12			640	1862	Marty Flet					
1984-85	16-14	7-9		12-5	2-8	2-1		363	1816	Marty Flet			SoC	on Tournament	Finalists
1985-86	11-17	5-11		9-6	2-9	0-2		004	2081	Marty Flet				and SoCon Tour	
1986-87	11-17	5-11		9-5	2-11	0-2		991	2122	loe Car				and SoCon Tour	
1987-88		6-10		8-6	3-10	2-1		080	2188	Joe Car				on Tournament	
1988-89	13-17	5-9		9-4		0-2		38	2132						
	11-17				2-11					Joe Car				and SoCon Tour	
1989-90	14-15	7-7		11-1	1-11	2-3		239	2224	Joe Car				ournament Sem	
1990-91	10-18	5-9		6-5	4-10	0-3		97	2167	Joe Car				and SoCon Tour	
1991-92	10-18	3-11		6-7	4-8	0-3		27	2060	Joe Car				and SoCon Tour	
1992-93	5-22	3-15		3-8	1-12	1-2		785	2058	Joe Car				and SoCon Tour	
1993-94	5-23	2-16		4-9	0-13	1-1		391	2131	Joe Car		Sc		nament Quarte	
1994-95	10-17	6-8		8-5	2-11	0- I		54	2370	Bart Be			First Ro	and SoCon Tour	rnament
1995-96		10-4		12-1	5-8	1-1		358	2228	Bart Be	ellairs		SoCon T	ournament Sem	ifinalists
1996-97	12-16	7-7		7-5	4-10	1-1		70	2180	Bart Be	ellairs	Sc	Con Tour	nament Quarte	rfinalists
1997-98	14-13	8-7		9-4	4-8	0- I	20		2022	Bart Be	ellairs	Sc	Con Tour	nament Quarte	rfinalists
1998-99	12-15	9-7		8-5	4-9	0- I	18	397	2020	Bart Be	ellairs		First Ro	and SoCon Tour	rnament
1999-00	6-23	1-15		5-9	0-12	1-2	20)64	2247	Bart Be	ellairs		First Ro	and SoCon Tour	rnament
2000-01	9-19	5-11		7-6	2-12	0- I	19	05	2039	Bart Be	ellairs		First Ro	and SoCon Tour	rnament
2001-02	10-18	5-11		7-5	3-11	0-2	21	41	2300	Bart Be	ellairs		First Ro	and SoCon Tour	rnament
2002-03	10-20	3-13		5-7	2-11	3-2	19	952	2147	Bart Be	ellairs		SoCon To	ournament Sem	ifinalists
2003-04	6-22	4-12		6-6	0-13	0-3	16	808	1942	Bart Be	ellairs				-
2004-05	9-18	3-13		6-7	3-11	-	17	7 48	1893	Bart Be	ellairs				-
2005-06	7-20	2-14		5-9	2-11	-	19	924	2053	Duggar Bau	ıcom				-
2006-07	14-19	5-9		8-5	4-11	2-3	33	31	3240	Duggar Bau			Big Sou	th Tournament	Finalists
2007-08	14-15	6-8		8-6	6-7	0-2	26	549	2530	Duggar Bau		F		Big South Tour	
2008-09		13-5		13-3	10-5	1-0	30	002	2737	Duggar Bau				th Tournament	
2009-10	10-19	5-13		3-6	2-7	0-0		69	2799	Duggar Bau		F		Big South Tour	
2010-11		10-8		11-5	7-7	0- I		726	2545	Duggar Bau				ournament Sem	
2011-12	17-16	8-10		13-2	1-14	3-0		53 I	2660	Duggar Bau				th Tournament	
2012-13	14-17	8-8		8-5	5-10	1-2		123	2411	Duggar Bau		P		ournament Sem	
2012-13	1 1-17	0-0		0-3	3-10	1-2		123	2111	Duggar Dat	20111		ng south i	our nament och	iiiiiaiises
M	C 1	,	0 "	D :	<i>C C</i>		D :	A.I		•	V	0 "	D :	<i>C C</i>	ο.
		ears.	Overall	Pct.	Conje	rence	Pct.	Name		Seasons	Years		Pct.	Conference	Pct.
Pete Krebs	1908-09	1	3-3	.500		•			Roberts	1946-47		4-15	.211	1-11	.083
F.J. Pratt	1909-10	- 1	2-5	.286				Bill O'Hara		1949-52	3	10-56	.152	7-35	.167
						_	-	Classed	, NIaa	LOCA CC	_	24.47	.343	11-30	.268
J. Mitchell	1910-11	1	3-5	.375				Chucl	CINOE	1952-55	3	24-46			
	1910-11										3				.122
Alpha Brummage	1910-11 1911-13	2	14-9	.609		- -61		Jack N	Vull	1955-58	3	12-58	.171	5-36	.122
Alpha Brummage W.C. Raferty	1910-11 1911-13 1913-14,22-34	2	14-9 68-112	.609 .378		-61	.228	Jack N L.F. Mi	Null	1955-58 1958-64	3	12-58 41-83	.171 .331	5-36 27-58	.318
Alpha Brummage W.C. Raferty F.H. Gaoton	1910-11 1911-13 1913-14,22-34 1914-17	2 13 3	14-9 68-112 26-10	.609 .378 .722		- -61 -	.228	Jack N L.F. Mi Gary	Null iller McPherson	1955-58 1958-64 1964-69	3 6 5	12-58 41-83 32-77	.171 .331 .294	5-36 27-58 25-50	.318
Alpha Brummage W.C. Raferty F.H. Gaoton E.C. Abell	1910-11 1911-13 1913-14,22-34 1914-17 1917-1919	2 13 3 2	14-9 68-112 26-10 14-12	.609 .378 .722 .538			.228	Jack N L.F. Mi Gary Mike	Null iller McPherson Schuler	1955-58 1958-64 1964-69 1969-72	3 6 5 3	12-58 41-83 32-77 13-63	.171 .331 .294 .171	5-36 27-58 25-50 6-31	.318 .333 .162
Alpha Brummage W.C. Raferty F.H. Gaoton	1910-11 1911-13 1913-14,22-34 1914-17	2 13 3	14-9 68-112 26-10	.609 .378 .722			.228	Jack N L.F. Mi Gary	Null iller McPherson Schuler	1955-58 1958-64 1964-69	3 6 5	12-58 41-83 32-77	.171 .331 .294	5-36 27-58 25-50	.318
Alpha Brummage W.C. Raferty F.H. Gaoton E.C. Abell	1910-11 1911-13 1913-14,22-34 1914-17 1917-1919	2 13 3 2 3	14-9 68-112 26-10 14-12	.609 .378 .722 .538			.228	Jack N L.F. Mi Gary Mike S Bill Bl	Null iller McPherson Schuler	1955-58 1958-64 1964-69 1969-72	3 6 5 3	12-58 41-83 32-77 13-63	.171 .331 .294 .171	5-36 27-58 25-50 6-31	.318 .333 .162
Alpha Brummage W.C. Raferty F.H. Gaoton E.C. Abell Pinky Spruhan Frank Summers	1910-11 1911-13 1913-14,22-34 1914-17 1917-1919 1919-22 1934-36,47-49	2 13 3 2 3 4	14-9 68-112 26-10 14-12 38-9 12-61	.609 .378 .722 .538 .809	6-	- - - 39	- .228 - - - -	Jack N L.F. Mi Gary Mike S Bill Bl Charli	Null iller McPherson Schuler air	1955-58 1958-64 1964-69 1969-72 1972-76 1976-82	3 6 5 3 4 6	12-58 41-83 32-77 13-63 48-60 75-90	.171 .331 .294 .171 .444 .455	5-36 27-58 25-50 6-31 21-27 27-51	.318 .333 .162 .438 .346
Alpha Brummage W.C. Raferty F.H. Gaoton E.C. Abell Pinky Spruhan Frank Summers Pooley Hubert	1910-11 1911-13 1913-14,22-34 1914-17 1917-1919 1919-22 1934-36,47-49 1936-37,42-43	2 13 3 2 3 4 2	14-9 68-112 26-10 14-12 38-9 12-61 14-19	.609 .378 .722 .538 .809 .164	6- 12		- .228 - - - .133 .429	Jack N L.F. Mi Gary Mike S Bill Bl Charli Marty	Null iller McPherson Schuler air ie Schmaus Fletcher	1955-58 1958-64 1964-69 1969-72 1972-76 1976-82 1982-86	3 6 5 3 4 6 4	12-58 41-83 32-77 13-63 48-60 75-90 37-75	.171 .331 .294 .171 .444 .455	5-36 27-58 25-50 6-31 21-27 27-51	.318 .333 .162 .438 .346
Alpha Brummage W.C. Raferty F.H. Gaoton E.C. Abell Pinky Spruhan Frank Summers Pooley Hubert J. Elmore	1910-11 1911-13 1913-14,22-34 1914-17 1917-1919 1919-22 1934-36,47-49 1936-37,42-43 1937-38	2 13 3 2 3 4 2	14-9 68-112 26-10 14-12 38-9 12-61 14-19 4-11	.609 .378 .722 .538 .809 .164 .424	6-	- - - 39 -16	.228 - - - .133 .429	Jack N L.F. Mi Gary Mike : Bill Bl Charli Marty Joe C	Null McPherson Schuler air ie Schmaus Fletcher antafio	1955-58 1958-64 1964-69 1969-72 1972-76 1976-82 1982-86 1986-94	3 6 5 3 4 6 4 8	12-58 41-83 32-77 13-63 48-60 75-90 37-75 79-147	.171 .331 .294 .171 .444 .455 .330	5-36 27-58 25-50 6-31 21-27 27-51 17-47 36-88	.318 .333 .162 .438 .346 .266
Alpha Brummage W.C. Raferty F.H. Gaoton E.C. Abell Pinky Spruhan Frank Summers Pooley Hubert J. Elmore Jimmy Walker	1910-11 1911-13 1913-14,22-34 1914-17 1917-1919 1919-22 1934-36,47-49 1936-37,42-43 1937-38	2 13 3 2 3 4 2 1	14-9 68-112 26-10 14-12 38-9 12-61 14-19 4-11 27-39	.609 .378 .722 .538 .809 .164 .424 .267	6- 12- 2-	- - - 39 -16 -7	- .228 - - - .133 .429 .222	Jack N L.F. Mi Gary Mike S Bill Bl Charli Marty Joe C Bart E	Null iller McPherson Schuler air ie Schmaus Fletcher antafio Bellairs	1955-58 1958-64 1964-69 1969-72 1972-76 1976-82 1982-86 1986-94 1994-05	3 6 5 3 4 6 4 8	12-58 41-83 32-77 13-63 48-60 75-90 37-75 79-147 116-191	.171 .331 .294 .171 .444 .455 .330 .350	5-36 27-58 25-50 6-31 21-27 27-51 17-47 36-88 61-108	.318 .333 .162 .438 .346 .266 .290
Alpha Brummage W.C. Raferty F.H. Gaoton E.C. Abell Pinky Spruhan Frank Summers Pooley Hubert J. Elmore	1910-11 1911-13 1913-14,22-34 1914-17 1917-1919 1919-22 1934-36,47-49 1936-37,42-43 1937-38	2 13 3 2 3 4 2	14-9 68-112 26-10 14-12 38-9 12-61 14-19 4-11	.609 .378 .722 .538 .809 .164 .424	6- 12: 2:	- - - 39 -16	.228 - - - .133 .429	Jack N L.F. Mi Gary Mike S Bill Bl Charli Marty Joe C Bart E	Null McPherson Schuler air ie Schmaus Fletcher antafio	1955-58 1958-64 1964-69 1969-72 1972-76 1976-82 1982-86 1986-94	3 6 5 3 4 6 4 8	12-58 41-83 32-77 13-63 48-60 75-90 37-75 79-147	.171 .331 .294 .171 .444 .455 .330	5-36 27-58 25-50 6-31 21-27 27-51 17-47 36-88	.318 .333 .162 .438 .346 .266

RECORDS VS. ALL OPPONENTS

Alf Force 0 1 2012 2013 2013 2013 2013 2013 2013				First	Last				First	Last				First	Last
Abbrand I 2 1928 1955 Couliford I 0 1971 1972 Reached College 24 22 1971 1972 Abbrands I 0 1972 1972 1979 Herbert-Immons O 1 0 1972 1972 Reached Elect 2 0 1923 1924 Abbrand State 2 37 1972 1972 Herbert-Immons O 1 0 1 2000 2003 Representation of the College 2 1974 1974 Research State 2 37 1972 2003 Herbert-Immons O 1 2 1900 1974 1974 1974 1974 1974 1974 1975 Reached Gent Abbrand State 2 37 1972 2003 Herbert-Immons O 1 1 2000 2003 Science (PA) I 1 2 1900 2004 Array 4 7 1971 2013 High Point 9 12 2 2004 2013 Sci. [Array 6 1 7 1971 2013 High Point 9 1 2 2 2 2 2 2 2 2 2 2 2 2 2 2 2 2 2 2				Met	Met				Met	Met				Met	Met
Aberlager Breadland Alefaren Breadland Alefa		0											-		
Aderican Broadens 1		l I													
Aloce Loyd	•	i	-										-		
Arienss Mar. 1 2 1973 1991 2013 High Points 99 127 2010 2013 S. Jahris (HD) 6 7 1911 1934 Ariansa Sater College 3 0 2002 2007 2007 2007 2007 2007 2007		- 1	0	2012	2012		Ī	0		2003			2	1969	
Archaesis I 2 1955 1990 Howard 2 2 2 201 2008 St. Harry (MD) I 0 2002 2002 Archaesis State 0 1 1 1970 1977 1975 Introduction 1 1 1 1970 1977 1975 Introduction 1 1 1 1970 1972 John State 0 1 2 1970 1972 John State 0 1 2 1970 1972 John State 0 1 2 1970 1972 John State 0 1 2 1970 1972 John State 0 1 2 1970 1972 John State 0 1 2 1970 1972 John State 0 1 2 1970 1972 John State 0 1 1 1970 1972 John State 0 1 1 1970 1972 John State 0 1 1 1970 1972 John State 0 1 1 1970 1973 John State 0 1 1 1970 1974 John Sta	1.1						-								
Arlamas State 0 1 1 1967 1977 Illinos State 0 1 1 1982 1982 Salem College 3 0 1974 1978 Arlamas State 0 1 1 1982 1982 Salem College 3 0 1974 1978 Arlamas Christian 1 1 1 1970 1972 Jacksowills State 1 2 2 207 207 1976 Samberd 0 1 2072 2071 2071 2072 1974 1978 Arlamas Christian 1 1 1 1970 1979 Samberd 0 1 2072 2071 2071 2072 1974 1978 Arlamas Christian 1 1 1970 1979 Samberd 0 1 2072 2071 1974 1978 Samberd 0 1 2 2072 2071 1974 1975 Samberd 0 1 2072 2071 1974 1975 Samberd 0 1 1 1972 1979 Samberd 0 1 1 1972 1979 1979 Samberd 0 1 1 1972 1979 Samberd 0 1 1 19		4										-			
Ashford Gen-Hoop, 0 2 1944 1944 Indians State 0 2 1959 1976 Samford 0 2 1976 1980 1981 1970 1972 1970 1972 1981		0									, , ,				
Aubern 2 0 1920 1926 james Phalladon 7 14 1974 2088 Sewcare College 2 1 1928 1931		-													
Aventer Davierrity 0 2 0 1994 1986 Kant State 1 1 1967 1991 Shenandon 8 0 1987 2013 Baltimore NTCA 0 1 1990 1995 Kantscky Vesleyan 0 1 1996 1996 Steepher College 1 1 0 1978 1973 Baltimore NTCA 0 1 1999 1999 Kantscky Vesleyan 0 1 1996 1996 Steepher College 1 1 0 1978 1973 Baltimore NTCA 0 1 1999 1999 Kantscky Vesleyan 0 1 1996 1996 Steepher College 1 1 0 1978 1973 Baltimore NTCA 0 1 1990 1995 Kantscky Vesleyan 0 1 1996 1996 Steepher College 1 0 0 1978 1978 1978 Steepher College 1 1 0 1978 1978 1978 Steepher College 1 1 0 1978 1978 1978 Steepher College 1 1 0 1978 1978 1978 Steepher College 1 1 0 1978 1978 1978 Steepher College 1 1 0 1978 1978 1978 Steepher College 1 1 0 1978 1978 1978 Steepher College 1 1 0 1978 1978 1978 Steepher College 1 1 0 1978 1978 1978 Steepher College 1 1 0 1978 1978 1978 Steepher College 1 1 0 1978 1978 1978 Steepher College 1 1 0 1978 1978 1978 Steepher College 1 1 0 1978 1978 1978 Steepher College 1 1 0 1978 1978 1978 Steepher College 1 1 0 1978 1978 1978 1978 1978 1978 1978 1978	Atlantic Christian	-				Jacksonville State	-				Seton Hall				
Baltimore University 0 2 1980 1981 Kemuschy Wellegan 0 1 1974 1975 Baltimore TMCA 0 1 1990 1909						,									
Baltimore YMCA 0 1 909 909 Kentuck / Westleyan 0 1 906 960 Sleen's College 1 0 978 19															
Berhary Collège 2 0 975 978 Lafgyere 1 0 993 993 South Ashama 0 2 971 1975 2018 Englaymorn 0 6 2004 2006 Lafgyer Field 1 0 1976 2019 50th Carolina State 1 2007 2008 Englaymorn 1 0 1976 2013 2018		-													
Binghariston 0 1 2004 2004 Lebinon Walley 2 0 1976 1980 South Carolins State 1 2007 20		2				Lafayette	Ī				Ü	0			
Budefield							- 1								
Boston College						,						-			
Bridgewater 3							-					-			
Brown	•											-			
Buchnell 1 2 946 1985 Longwood 4 2 1983 2013 South Florida 0 1 1983		i													
Campbell 4 3 1979 2013 Louiselan Tech 0 1 1975 1975 Saunton Mil-Acad. 2 1 1 1909 1910 Camp Mande 0 1 1950 1950 Louiselan Tech 0 1 2004 2004 Settern 0 2 1917 1975 Camp Mande 0 1 1950 1950 1950 1950 1950 1950 1950		İ				Ö									
Camp Mende 4 3 1979 2013 Louisville 0 1 2004 2004 2005 Seeson 0 2 1970 1979 2079	California University	- 1	0	1977	1977	Louisiana State	0	2	1957	1966	Southwest Louisiana	0	- 1	1981	1981
Camp Mende													-		
Carbon-Newman 2 0 925 926 Unrichburg AC 1 0 1924 924 Takola 2 0 1922 1925 1926 Cadholit Unbriesty 0 2 1914 1922 Unrichburg Elix 3 0 1921 1923 UT-Chattanooga 11 37 1978 2003 Cathorillo 1 1 1947 1947 Unrichburg Elix 3 0 1921 1923 UT-Chattanooga 11 37 1978 2003 Cantenary (NJ) 2 1 1955 1955 Unrichburg Elix 3 0 1921 1923 UT-Chattanooga 11 37 1978 2003 Cantenary (NJ) 2 1 1953 1933 1933 1933 1933 1933 1934 Cantenary (NJ) 2 1 1952 1922 UT-Chattanooga 11 37 1978		-													
Catholic University 0 2 2 1914 1922							0					-			
Cederal Centeral P(N) 2 1 965 975 975 Venchburg Ells 3 0 1921 1923 UT-Chatanooga 11 37 1978 2003 Cent. Conn. St. 0 1 1993 1993 Maine 0 1 1982 1982 Teleas San-Antonio 0 2 1978 1979 Parkintan 0 1 1982 1982 Teleas San-Antonio 0 2 2014 2004 2							21								
Centerary (N)		Ĭ				Lynchburg Elks									
Central Florida		2	Ĭ								9				
Central Fenn		0	- 1	1993	1993	Maine	0	- 1	1982	1982	Texas San-Antonio	0	- 1	2004	2004
Charleston, Coll. of		-													
Charleston Southern 3		_													
Christopher Newport 3		-									, , ,				
Clemson													-		
Closeland St. 2															
Columbia Columbia	Clemson	-				Maryland Bible					Union-Theo. (Va.)		0		
Columbia Union						•	0								
Concord							I								
Connecticut		-													
Cornel		i	-				-				0				
Corpus Christi		0													
Daridson 0	Cornell	- 1													
Davidson 30 75 1910 2003 Navy 1 21 1919 2004 Virginia Medical College 1 0 1928 1928 Davis & Elkins 0 1 1952 1952 New Mexico State 0 1 1973 1973 Virginia Tech 43 87 1909 2013 Norton 0 3 1974 1974 New Orleans 0 1 2004 2004 Virginia Wesleyan 1 0 1975 1975 1975 Delaware 1 0 1924 1924 New Orleans 0 1 2004 2008 Wake Forest 4 18 1912 1979 1906 Norfolk NAS 1 2 1979 Warren Wilson 1 0 2000 2000 DePaul 1 0 1976 1976 Norfolk State 0 1 2003 2003 Washington & Lee 3 0 1941 1972 1972 Diuquesne 1 0 1977 1977 North Carolina State 7 21 1916 2005 Washington & Lee 3 0 1941 1972 1972 Norther Colorado 0 1 2000 2000 Washington & Callege 0 1 1923 1923 1923 1923 1924 Norther Colorado 0 1 2000 2000 Western Carolina 19 27 1978 2003 Eastern Mennonite 6 0 1989 2004 UNC Asheville 7 17 1989 2013 Western Michigan 0 1 1981						,									
Dayton 1 1952 1952 New Mexico State 0 1 1973 1973 Virginia Tech 43 87 1909 2013 2014						•					0 ,				
Dayton 0 3 1974 1994 New Orleans 0 1 2004 2004 Virginia Wesleyan 1 0 1975 1975 1975 1975 1975 1975 1975 1976 1977 197							-								
Delaware	Б.	-					-	i			_	1			
DePaul		Ī						i				4			
Duke	Denver	0	I	1956	1956		I	2	1950	1952	Warren Wilson	- 1	0	2000	2000
Duquesne		I													
East Carolina		9													
East Illinois		В											-		
East Tennessee State															
Florida Flor															
Emory & Henry 7 3 1912 1984 UNC Wilmington 0 1 2009 2010 West Virginia Tech 4 3 1951 1998 1980 N.C. Wesleyan 0 1 1973 1982 1983 West Virginia Wesleyan 5 1 1920 2009 1970	Eastern Mennonite		0	1989	2004	UNC Charlotte	0	3	1997	1999	West Liberty St.	- 1	0	1979	1979
Farleigh-Dickinson I I 1 1979 1980 N.C. Wesleyan 0 I 1983 1983 West Virginia Wesleyan 5 I 1920 2009 Ferrum 2 0 2000 2005 Ohio 0 I 1972 1972 William & Mary 40 76 1915 2012 Florida I 1 3 1921 2000 Ohio State 0 3 2007 2012 Winthrop 12 14 1992 2013 Florida International 0 I 1997 1997 Old Dominion 5 20 1968 2013 WiscGreen Bay 0 I 1976 1976 Florida Southern I 0 1970 1970 Oklahoma City I 0 1977 1977 Wofford 6 5 1970 2003 Florida State I 2 1964 1966 Oral Roberts 2 0 1988 2000 W.Wilson Hospital 0 2 1944 1944 Ft. Belvoir I 0 1947 1947 Pacific I 0 1976 1976 Wright State 0 I 2013 2013 Furman 32 56 1939 2003 Pennsylvania 0 2 1921 1961 Xavier I 0 1973 1973 Gallaudet I 0 1933 1933 Penn State I 3 1996 2007 Gardner-Webb 6 4 1971 2013 Pittsburgh 0 I 2012 2012 In 104 years, VMI has played 227 opponents, winning 837 George Mason I I 1980 2010 Presbyterian 6 4 1957 2013 games and losing 1417 games. George Washington 17 43 1913 2003 Quantico Marines 0 4 1947 1951 Bold face type denotes 2013-14 opponents. Georgia Southern 5 10 1993 2003 Randolph College 2 0 2009 2011 Georgia State 2 0 1979 1979 Randolph-Macon 10 0 1909 2001 Rice 0 1 1973 1973 VMI has never faced Bluefield State.															
Ferrum 2 0 2000 2005 Ohio 0 1 1972 1972 William & Mary 40 76 1915 2012 Florida		7													
Florida 1 3 1921 2000 Ohio State 0 3 2007 2012 Winthrop 12 14 1992 2013		2				,									
Florida International 0		ĺ													
Florida State I 2 1964 1966 Oral Roberts 2 0 1988 2000 W.Wilson Hospital 0 2 1944 1944 Ft. Belvoir I 0 1947 1947 Pacific I 0 1976 1976 Wright State 0 I 2013 2013 Furman 32 56 1939 2003 Pennsylvania 0 2 1921 1961 Xavier I 0 1973 1973 Gallaudet I 0 1933 1933 Penn State I 3 1996 2007 Gardner-Webb 6 4 1971 2013 Pittsburgh 0 I 2012 2012 In 104 years, VMI has played 227 opponents, winning 837 George Mason I I 1 1980 2010 Presbyterian 6 4 1957 2013 games and losing 1417 games. George Washington 17 43 1913 2013 Princeton 0 2 1964 2007 Georgetown 0 4 1913 2003 Quantico Marines 0 4 1947 1951 Bold face type denotes 2013-14 opponents. Georgia O 5 1926 1929 Radford 19 20 1976 2013 *- Formerly known as Baptist Georgia State 2 0 1993 2003 Randolph-Macon 10 0 1909 2001 Georgia State I I I I I I I I I I I I I I I I I I I		0													
Ft. Belvoir 1 0 1947 1947 Pacific 1 0 1976 1976 1976 Wright State 0 1 2013 2013	Florida Southern	- 1		1970	1970	Oklahoma City	I		1977	1977	Wofford			1970	2003
Furman 32 56 1939 2003 Pennsylvania 0 2 1921 1961 Xavier I 0 1973 1973 Gallaudet I 0 1933 1933 Penn State I 3 1996 2007 In 104 years, VMI has played 227 opponents, winning 837 George Mason I I 1 1980 2010 Presbyterian 6 4 1957 2013 games and losing 1417 games. George Washington I7 43 1913 2013 Princeton 0 2 1964 2007 Georgetown 0 4 1913 2003 Quantico Marines 0 4 1947 1951 Bold face type denotes 2013-14 opponents. Georgia O 5 1926 1929 Radford 19 20 1976 2013 *- Formerly known as Baptist Georgia State 2 0 1979 1979 Randolph-Macon I0 0 1909 2001 Rice 0 I 1973 1973 VMI has never faced Bluefield State.		l					2								
Gallaudet 1 0 1933 1933 Penn Śtate 1 3 1996 2007		1					I								
Gardner-Webb 6 4 1971 2013 Pittsburgh 0 1 2012 2012 2012 In 104 years,VMI has played 227 opponents, winning 837 games and losing 1417 games. George Mason 1 1 1980 2010 Presbyterian 6 4 1957 2013 games and losing 1417 games. George Washington 17 43 1913 2013 Princeton 0 2 1964 2007 Georgetown 0 4 1913 2003 Quantico Marines 0 4 1947 1951 Bold face type denotes 2013-14 opponents. Georgia 0 5 1926 1929 Radford 19 20 1976 2013 *- Formerly known as Baptist Georgia State 2 0 1979 2001 Randolph College 2 0 2009 2011 #- Formerly known as Central Wesleyan Georgia State 1 1979 1979 Randolph Macon 10 0 1909 2001 Rice <td></td> <td></td> <td></td> <td></td> <td></td> <td>,</td> <td>U</td> <td></td> <td></td> <td></td> <td>∧avier .</td> <td>ı</td> <td>U</td> <td>17/3</td> <td>17/3</td>						,	U				∧avier .	ı	U	17/3	17/3
George Mason I I 1980 2010 Presbyterian 6 4 1957 2013 games and losing 1417 games.							0				In 104 years, VMI has pla	ed 227	oppone	nts, winnin	g 837
George Washington															-
Georgetown 0 4 1913 2003 Quantico Marines 0 4 1947 1951 Bold face type denotes 2013-14 opponents.	•					•									
Georgia Southern 5 10 1993 2003 Randolph College 2 0 2009 2011 #- Formerly known as Central Wesleyan Georgia State 2 0 1979 1979 Randolph-Macon 10 0 1909 2001 Rice 0 1 1973 1973 VMI has never faced Bluefield State.	Georgetown	0		1913		_							3-14 opp	onents.	
Georgia State 2 0 1979 1979 Randolph-Macon 10 0 1909 2001 Rice 0 1 1973 1973 VMI has never faced Bluefield State.													A / I		
Rice 0 1973 973 VMI has never faced Bluefield State.											#- rormerly known as C	entral V	vesieyan		
	Georgia State	2	U	17/7	17/7	•					VMI has never faced I	Bluefie	ld State	٠.	
														-	

SINGLE-GAME RECORDS • INDIVIDUAL

MOST POINTS SCORED

1.	45	Reggie Williams vs. Virginia Intermont, 11/15/06
2. 43 Reggie Williams vs. Southern Virgi		Reggie Williams vs. Southern Virginia, 1/8/08
		Reggie Williams vs. Apprentice, 12/10/07
4.	42	Jason Conley vs. Western Carolina, 2/9/02
		Ron Carter vs. Long Beach State, 12/29/77
6.	41	Reggie Williams vs. Cornell, 12/1/06
		Norm Halberstadt vs. Richmond, 2/21/61
8.	40	Reggie Williams vs. Liberty, 1/27/07
		Reggie Williams vs. High Point, 1/10/07
10.	. 39	Austin Kenon vs. Liberty, 2/15/11
	39	Stan Okove at Presbyterian, 1/5/12

MOST POINTS SCORED IN A HALF

<u>I.</u>	30	Reggie Williams vs. Charleston Southern, 1/13/07	
2	27	John Goode vs. Fast Tennessee State 2/4/80	

MOST FIELD GOALS MADE

<u>I.</u>	19	Reggie Williams vs. Southern Virginia, 1/8/08
2.	18	Reggie Williams vs. West Va. Wesleyan, 11/14/07
		Reggie Williams vs. Virginia Intermont, 11/15/06
4.	17	Reggie Williams vs. Apprentice, 12/10/07
5.	16	Lewis Preston vs. Western Carolina, 2/10/92
		Bill Blair vs. Davidson, 1964
		Bill Blair vs. N.C. State, 2/23/63
		Norm Halberstadt vs. George Washington, 1962
		Norm Halberstadt vs. George Washington, 1961

MOST FIELD GOALS ATTEMPTED

1. 39 Bill Ralph vs. West Virginia, 1954

MOST FREE THROWS MADE

19 Gay Elmore vs. Davidson, 2/24/86 Ron Carter vs Siena, 1/4/78

MOST FREE THROWS ATTEMPTED

1. 22 Darren Sawyer vs. Marshall, 1/8/83



Reggie Williams owns six of VMI's nine all-time 40 point games.

MOST REBOUNDS

1.	31	Bill Ralph vs. Hampden-Sydney, 1954
2.	28	Steve Powers vs. Davidson, 1967
		Bobby Williamson vs. Lynchburg, 1955
4.	27	Karl Klinar vs. Hampden-Sydney, 1953
5.	26	Steve Powers vs. George Washington, 1967
6.	25	Charlie Schmaus vs. The Citadel, 1966
7.	24	Steve Powers vs. East Carolina, 1968
8.	23	Chuck Cotton vs. Presbyterian, 1957
		Chuck Cotton vs. Roanoke, 1958
9.	22	Dave Montgomery vs. The Citadel, 1/13/75
		Steve Powers vs. George Washington, 1968

MOST ASSISTS

<u>1.</u>	14	Bobby Prince vs. Western Carolina, 1/14/95
2.	13	Ron Burks vs. Lynchburg, 11/30/09
		Richard Little vs. High Point, 2/25/04
		Richard Little vs. James Madison, 2/9/04
		Richard Little vs. Chattanooga, 3/7/03
5.	12	Reggie Williams vs. Charleston Southern, 2/5/07
		Richard Little vs. Liberty, 11/23/02
		Mike Huffman vs. Hampden-Sydney, 12/8/84
_		· , ,

MOST BLOCKS

IA.	001	DECONS
<u>1.</u>	9	Eric Mann vs. The Citadel, 1/15/00
	9	D.J. Covington vs. Southern Virginia, 11/23/10
2.	7	Lewis Preston vs. Marshall, 1/18/92
	7	D.J. Covington at Old Dominion, 11/21/12
	7	D.J. Covington at Liberty, 2/26/13
3.	6	Matt Murrer vs. Charleston Southern, 2/5/07
		Eric Mann vs. Appalachian State, 2/24/01
		Lewis Preston vs. Furman, 3/4/93
		Lewis Preston vs. The Citadel, 2/2/92
		Lewis Preston vs. Bluefield, 11/26/90
		Mike Herndon vs. West Carolina, 1/19/85

MOST STEALS

<u>1.</u>	П	Travis Holmes vs. Bridgewater, 1/18/07
2.	10	Jason Bell vs. Furman, 2/10/98
3.	9	Chavis Holmes vs. Bridgewater, 1/18/07
4. 8 Keith Gabriel vs. High Point, 1/24/09 Chavis Holmes vs. Maryland Bible, 11		Keith Gabriel vs. High Point, 1/24/09
		Chavis Holmes vs. Maryland Bible, 11/18/08
Travis Holmes vs. William & Mary, 12/20/07		
		Travis Holmes vs. Charleston Southern, 1/13/07
		Jason Conley vs. Charleston Southern, 12/12/01
		Jason Bell vs. UNCG, 2/15/99
		Jason Bell vs. William & Mary, 1/26/95

BEST FIELD GOAL PERCENTAGE

(mm. 10 accemps)		
	<u>1.</u>	100 Lester Johnson vs. Radford, 12/12/94 (11-11)
	2.	92.3 Gay Elmore vs. Bluefield, 1/21/87 (12-13)
	3.	90.9 D.J. Covington vs. Va. U of LYH, 12/3/12 (10-1
	3.	90.0 Matt Murrer vs. SVU, 12/2/03 (9-10)
		Ramon Williams vs. JMU, 11/28/88 (9-10)

BEST FREE THROW PERCENTAGE

(min. 12 attempts)

	1. 100	Mike Manis vs. Old Dominion, 1968 (13-13)
		Robin Porter vs. West Virginia, 1/6/65 (13-13)
		Bobby Prince vs. UTC, 1/30/95 (12-12)
_		Gay Elmore vs. App. State, 2/11/84 (12-12)
		Gay Elmore vs. JMU, 11/25/84 (12-12)
_		John Kemper vs. Richmond, 1968 (12-12)

MOST 3-POINT FIELD GOALS MADE


<u>1.</u>	9	Fred Robinson vs. Charleston Southern, 1/13/07
2.	8	Austin Kenon at Radford, 3/7/09
	8	Austin Kenon vs. Liberty, 2/15/11
3,	7	Stan Okoye vs. Longwood, 3/2/13
		Austin Kenon vs. Longwood, 12/11/10
		Michael Sparks vs. Lynchburg, 11/30/09
		Austin Kenon at Radford, 1/21/09
		Austin Kenon vs. Coastal Carolina, 1/10/09
		Keith Gabriel vs. Charleston Southern, 1/3/09
		Austin Kenon vs. Winthrop, 12/3/08
		Reggie Williams vs. Charleston South., 2/11/08
		Austin Kenon vs. William & Mary, 12/20/07
		Fred Robinson vs. South Dakota State, 11/12/06
		Lawrence Gullette vs. Virginia, 12/19/94
		Ramon Williams vs. Richmond 2/2/89
		Ramon Williams vs. Oral Roberts, 1/2/88

MOST 3-POINT FIELD GOALS ATTEMPTED

_			
	1.	19	Austin Kenon at Radford, 3/7/09
-			Austin Kenon vs. High Point, 1/24/09
	3.	18	Keith Gabriel at UNC Asheville, 2/13/10
	4.	17	Austin Kenon vs. High Point, 2/28/09
		17	Fred Robinson vs. Charleston Southern, 1/13/07

BEST 3-POINT FIELD GOAL PERCENTAGE

1. 100 Ramon Williams vs. Western Carolina, 2/13/89 (5-5)



Fred Robinson sunk nine three-pointers in a single game against Charelston Southern on Jan. 13, 2007.

SINGLE-GAME RECORDS • TEAM

MOST POINTS SCORED

١.	156	vs. Columbia Union (W, 156-91), 11/28/07
		vs. Virginia Intermont (W, 156-95), 11/15/06
3.	151	vs. Central Penn (W, 151-92), 11/29/10
4.	144	vs. Southern Virginia (W, 144-127), 11/20/06
5.	135	vs. West Va. Wesleyan (W, 135-81), 11/14/07
		vs. Lees-McRae (W, 135-75), 12/6/06
7.	133	vs. Stevenson (W, 133-72), 11/20/08
8.	125	vs. Bridgewater (W, 125-95), 1/18/07
9.	123	vs. Southern Virginia (W, 123-85), 1/8/08
10.	122	vs. Milligan College (W, 122-73), 12/10/11

MOST POINTS SCORED IN A HALF

1414		CINTO COCKED III A HALI
1.	85	vs. Central Penn, 11/29/10 (2nd)
Ι.	84	vs. West Va. Wesleyan, 11/14/07 (1st)
2.	82	vs. Columbia Union, 11/28/07 (2nd)
3.	78	vs. Virginia Intermont, 11/15/06 (1st)
	78	vs. Virginia Intermont, 11/15/06 (2nd)

MOST POINTS ALLOWED

1.	134	vs. Seton Hall (L, 107-134), 12/12/09
Ī.	129	vs. Penn State (L, 111-129), 12/30/06
		vs. North Carolina (L, 89-129), 12/17/94
		vs. Davidson (L, 91-129), 2/1/64
4.	127	vs. Southern Virginia (W, 144-127), 11/20/06
5.	126	vs. Furman (L, 80-126), 3/2/72
6.	125	vs. California-Irvine (L, 96-125), 11/29/80
7.	122	vs. Liberty (L, 117-122), 1/27/07
		vs. Virginia Tech (L, 61-122), 12/17/83
9.	119	vs. West Virginia Tech (L, 74-119), 1955

FEWEST POINTS SCORED

	PEWESI FOINTS SCORED		
1.	32	vs. Coastal Carolina (L, 32-49), 1/26/04	
2.	33	vs. James Madison (L, 33-58), 11/28/82	
3.	36	vs.The Citadel (L, 36-47), 1/10/59	
4.	37	vs. Navy (L, 37-63), 11/27/81	
		vs. William & Mary (W, 37-35 OT), 2/22/72	
6.	38	vs. Old Dominion (L, 38-86), 12/1/04	
		vs. UT Chattanooga (L, 38-55), 1/4/84	
8.	39	vs. Davidson (L, 39-70), 2/2/71	
		vs. Richmond (L, 39-82), 1958	
10.	41	vs.Winthrop (L, 41-85), 1/23/08	
		vs.Virginia (L, 41-86), 12/4/82	
		vs. Baltimore (L, 41-46), 1/24/81	
		vs. Richmond (W, 41-33), 3/3/76	

FEWEST POINTS ALLOWED

١.	33	vs. Southern Virginia (W, 71-33), 11/22/04
		vs. Lebanon Valley (W, 43-33), 12/1/79
		vs. Richmond (W, 41-33), 3/3/76
4.	35	vs. William & Mary (W, 37-35 OT), 2/22/72
5.	37	vs. Bridgewater (W, 51-37), 2/5/75
6.	38	vs. Warren Wilson (W, 85-38), 11/20/99
		vs. Davidson (W, 70-38), 1/11/60
8.	42	vs. East Tennessee State (W, 43-42), 1/7/81
9.	43	vs. Bethany (W, 72-43), 1/20/75
		vs. Lynchburg (W, 79-43), 1953

MOST POINTS-TWO TEAMS

I.	271	vs. Southern Virginia (W, 144-127), 11/20/06
2.	251	vs. Virginia Intermont (W, 156-95), 11/15/06
3.	247	vs. Columbia Union (W, 156-91), 11/28/07
4.	243	vs. Central Penn (W, 151-92), 11/29/10
5	241	vs. Seton Hall (L. 107-134), 12/12/09

FEWEST POINTS-TWO TEAMS

1.	72	vs. William & Mary (W, 37-35 OT), 2/22/72
2.	74	vs. Richmond (W, 41-33), 3/3/76
3.	76	vs. Lebanon Valley (W, 43-33), 12/1/79
4.	81	vs. Coastal Carolina (L, 32-49), 1/26/04
5.	83	vs. The Citadel (L, 36-47), 1/10/59

LARGEST MARGIN OF VICTORY

١.	65	vs. Columbia Union (156-91), 11/28/07
2.	61	vs. Stevenson (133-72), 11/20/08
		vs. Virginia Intermont (156-95), 11/15/06
4.	60	vs. Lees-McRae (135-75), 12/6/06
5.	59	vs. Central Penn (151-92), 11/29/10
6.	58	vs. Albright (111-53), 11/22/96
7.	56	vs. Shenandoah (110-54), 1/2/13
8.	54	vs. West Va. Wesleyan, 11/14/07
		vs. Lynchburg (113-59), 12/20/97
10.	49	vs. Bluefield (95-46), 1/31/90
		vs. Milligan (122-73), 12/10/11

LARGEST MARGIN OF DEFEAT

١.	61	vs. Virginia Tech (61-122), 12/17/83
2.	59	vs. West Virginia (50-109), 12/2/57
3.	58	vs. Virginia Tech (60-118), 1959
4.	52	vs. George Washington (54-106), 12/17/55
		vs. George Washington (52-104), 1954

MOST FIELD GOALS MADE

I.	60	vs. Virginia Intermont, 11/15/06
2.	58	vs. Southern Virginia, 11/20/06
3.	57	vs. West Va. Wesleyan, 11/14/07
4.	56	vs. Columbia Union, 11/28/07
5.	54	vs. Central Penn, 11/29/10

FEWEST FIELD GOALS MADE

I. 10 vs. Coastal Carolina, 1/26/04

FEWEST FIELD GOALS ALLOWED

I. I2 vs. William & Mary, 2/22/72

MOST FIELD GOALS ATTEMPTED

١.	118	vs.Virginia Intermont, 11/15/06
2.	116	vs. West Va. Wesleyan, 11/18/09
3.	114	vs. West Va. Wesleyan, 11/14/07
4.	109	vs. Southern Virginia, 11/20/06
5.	107	vs. Columbia Union, 11/28/07
6.	99	vs. Bridgewater, 1/18/07
7.	94	vs. Mercer, 12/9/06
		vs. Central Penn, 11/29/10

BEST FIELD GOAL PERCENTAGE

. 71.4 vs. Appalachian State, 1987 (30-42)

MOST FREE THROWS MADE

I. 38 vs. West Virginia Tech, 1955

MOST FREE THROWS ATTEMPTED

I. 53 vs. The Citadel, 1956

FEWEST FREE THROWS MADE

I.	2	vs. Ohio State, 11/25/07	
		vs.William & Mary, 1/23/91	
		vs. Roanoke, 12/9/87	
		vs. UTC, 1984	
		vs. Old Dominion, 1/15/76	

FEWEST FREE THROWS ATTEMPTED

vs. Roanoke, 12/9/87

FEWEST FREE THROWS ALLOWED

I. I vs.Army, I 1/2 1/05

FEWEST FREE THROW ATT. ALLOWED

I. 2 vs. Army, 11/21/05

BEST FREE THROW PERCENTAGE

(min. 15 attempts)

. 97.3 vs. Richmond, 1968 (37-38)

MOST 3-POINT FIELD GOALS MADE

	. .	I CINTI LILLO GOALO MADE
<u>I.</u>	24	vs. Southern Virginia, 1/29/09
2.	22	vs. Lees-McRae, 12/6/06
3.	21	vs. Charleston Southern, 1/13/07
		vs. Virginia Intermont, 11/15/06
		vs. Central Penn, 11/29/10
5.	20	vs. Columbia Union, 11/28/07
		vs. Southern Virginia, 11/20/06
7.	19	vs. Campbell, 11/24/08
		vs. Stevenson, 11/20/08
		vs. Radford, 2/5/08
		vs. Bridgewater, 1/18/07
		vs. Penn State, 12/30/06
		vs. Cornell, 12/1/06
		vs. Howard, 11/25/06

MOST 3-POINT FIELD GOALS MADE IN A HALF

١.	18	vs. Southern Virginia, 1/29/09	
2.	16	vs. Charleston Southern, 2/11/08	

MOST 3-POINT FIFI D GOALS ATTEMPTED

IAI	<i>7</i> 31 3	POINT FIELD GUALS ATTEMPTED
١.	63	vs. West Va. Wesleyan, 11/18/09
2.	61	vs. Virginia Intermont, 11/15/06
3.	59	vs. Southern Virginia, 11/20/06
4.	56	vs. Charleston Southern, 1/13/07
5.	55	vs. West Va. Wesleyan, 11/14/07
		vs. Bridgewater, 1/18/07

BEST 3-POINT FIELD GOAL PERCENTAGE

I. 87.5 vs. Western Carolina, 1989 (7-8)

MOST REBOUNDS

I. 67 vs. Southeastern, 2/5/76

MOST ASSISTS

1.	39	vs. Virginia Intermont, 11/15/06
2.	38	vs. West Va. Wesleyan, 11/14/07
3.	36	vs. Southern Virginia, 11/20/06
4.	34	vs. Bridgewater, 1/18/07
5.	33	vs. Stevenson, 11/20/08

MOST STEALS

Ι.	35	vs.Virginia Intermont, 11/15/06			
2.	28	vs. Columbia Union, 11/28/07			
		vs. Southern Virginia, 11/20/06			
4.	26	vs. West Va. Wesleyan, 11/14/07			
		vs. Bridgewater, 1/18/07			
	1. 2. 4.	2. 28			

MOST BLOCKS

I. I5 vs. Appalachian State, 2003

MOST PERSONAL FOULS

١.	38	vs. Radford, 2/14/07	
2.	37	vs. Penn State, 12/30/06	
	37	vs. Furman, 1981	

MOST TURNOVERS

I. 41 vs. Marshall, 1984

MOST OVERTIME PERIODS

1. 4 vs. The Citadel (L, 78-81), 2/13/67

SINGLE-SEASON RECORDS • INDIVIDUAL

POINTS			FIELD GOALS MA	DE		FREE THROW PER	RCENT	AGE	BLOCKS		
I. Reggie Williams	928	2006-07	I. Reggie Williams	338	2006-07	(Min. 2 made per gam	ne)		I. D.J. Covington	93	2012-13
2. Jason Conley	820	2001-02	2. Jason Conley	285	2001-02	I. Andy Kolesar	.879	1979-80	2. Lewis Preston	65	1991-92
3. Ron Carter	736	1977-78	3. Ron Carter	274	1977-78	2. Andy Kolesar	.878	1978-79	3. Lewis Preston	64	1990-91
4. Gay Elmore	713	1986-87	4. Reggie Williams	269	2007-08	3. John Krovic	.875	1975-76	4. Matt Murrer	58	2006-07
5. Reggie Williams	695	2007-08	5. Gay Elmore	266	1986-87	4. John Mitchell	.868	1968-69	Eric Mann	58	2000-01
6. Chavis Holmes	681	2008-09	6. Ron Carter	246	1976-77	5. John Mitchell	.865	1966-67	6. D.J. Covington	57	2010-11
7. Stan Okoye	666	2012-13	7. Stan Okoye	236	2012-13	6. John Mitchell	.864	1967-68	7. Eric Mann	51	1999-00
8. Gay Elmore	637	1985-86	8. Gay Elmore	232	1985-86	7. Gay Elmore	.856	1994-85	8. Lewis Preston	48	1992-93
9. Chavis Holmes	615	2006-07	9. Ron Carter	231	1975-76	8. Bobby Prince	.855	1994-95	9. Eric Mann	47	1997-98
10. Ron Carter	613	1976-77	10. Charlie Schmaus	228	1965-66	9. Ralph Lawson	.850	1958-59	10. Stan Okoye	44	2009-10
						10. Austin Kenon	.844	2010-11			
SCORING AVERAG	GΕ		FIELD GOALS ATT	EMPT	ED				BLOCKS PER GAI	ME	
I. Jason Conley	29.3	2001-02	I. Reggie Williams	636	2006-07	FREE THROWS M.	ADE		I. D.J. Covington	3.0	2012-13
2. Reggie Williams	28.1	2006-07	2. Jason Conley	610	2001-02	I. Ron Carter	188	1977-78	2. Lewis Preston	2.4	1991-92
3. Reggie Williams	27.8	2007-08	3. Gay Elmore	535	1986-87	2. Reggie Williams	176	2006-07	3. Lewis Preston	2.3	1990-91
4. Ron Carter	26.3	1977-78	4. Charlie Schmaus	528	1965-66	3. Chavis Holmes	174	2008-09	4. D.J. Covington	2.3	2010-11
5. Charlie Schmaus	25.9	1965-66	5. Stan Okoye	523	2012-13	4. Gay Elmore	173	1985-86	5. Eric Mann	2.1	2000-01
6. Gay Elmore	25.5	1986-87	6. Ron Carter	515	1977-78	5. Jason Conley	171	2001-02	6. Matt Murrer	1.9	2006-07
7. John Mitchell	23.2	1968-69	7. Gay Elmore	511	1985-86	6. Gay Elmore	167	1984-85	7. Eric Mann	1.8	1997-98
8. Gay Elmore	22.8	1985-86	8. Reggie Williams	509	2007-08	7. Gay Elmore	158	1986-87	8. Lewis Preston	1.8	1992-93
9. Norm Halberstadt	22.5	1960-61	9. Ron Carter	492	1976-77	8. Gay Elmore	151	1983-84	9. Eric Mann	1.8	1999-00
10. Norm Halberstadt	22.4	1961-62	10. Norm Halberstadt	489	1960-61	9. Charlie Schmaus	139	1965-66	10. Stan Okoye	1.5	2009-10
						10. Travis Holmes	137	2008-09			
REBOUNDS			3-POINT FG MADI	E					STEALS		
I. Bill Ralph	330	1953-54	I. Austin Kenon	119	2008-09	FREE THROWS AT	ITEMP	TED	I. Travis Holmes	111	2006-07
2. Steve Powers	318	1966-67	2. Chavis Holmes	108	2006-07	I. Reggie Williams	267	2006-07	2. Chavis Holmes	105	2008-09
3. Bobby Williamson	316	1954-55	3. Austin Kenon	93	2010-11	2. Ron Carter	228	1977-78	3. Chavis Holmes	90	2006-07
4. Eric Mann	294	2000-01	4. Keith Gabriel	89	2008-09	3. Chavis Holmes	210	2008-09	4. Travis Holmes	87	2008-09
5. Stan Okoye	290	2012-13	5. Fred Robinson	85	2006-07	4. Jason Conley	209	2001-02	5. Jason Conley	82	2001-02
6. Steve Powers	285	1967-68	6. Keith Gabriel	84	2009-10	Gay Elmore	209	1985-86	6. Jason Bell	79	1997-98
7. Dave Montgomery	269	1974-75	7. Chavis Holmes	83	2008-09	6. Gay Elmore	207	1986-87	7. Willie Bell	78	2008-09
8. Dave Montgomery	267	1976-77	8. Chavis Holmes	82	2007-08	7. Nick Richardson	202	2000-01	8. Jason Bell	77	1998-99
9. Dave Montgomery	267	1977-78	9. Austin Kenon	80	2009-10	Stan Okoye	202	2012-13	9. Chavis Holmes	70	2007-08
10. Dave Montgomery	265	1975-76	10. Jason Conley	79	2001-02	9. Eric Mann	196	2000-01	10. Bobby Prince	65	1994-95
Charlie Schmaus	265	1965-66				10. Gay Elmore	195	1984-85			
			3-POINT FG ATTE	MPTEI					STEALS PER GAN	1E	
REBOUNDING AV	ERAGI	E	I. Austin Kenon	305	2008-09	ASSISTS			I. Chavis Holmes	3.4	2008-09
I. Steve Powers	15.1	1966-67	2. Fred Robinson	282	2006-07	I. Richard Little	216	2002-03	2. Travis Holmes	3.4	2006-07
2. Bill Ralph	14.3	1953-54	3. Chavis Holmes	277	2006-07	2. Bobby Prince	173	1994-95	3. Travis Holmes	3.2	2008-09
3. Bobby Williamson	13.7	1954-55	4. Keith Gabriel	262	2009-10	3. Richard Little	165	2003-04	4. Jason Bell	3.0	1998-99
4. Steve Powers	13.6	1967-68	5. Keith Gabriel	245	2008-09	4. Mike Huffman	164	1984-85	5. Jason Conley	2.9	2001-02
5. Charlie Schmaus	11.5	1965-66	6. Austin Kenon	242	2009-10	5. Bobby Prince	156	1995-96	6. Jason Bell	2.9	1997-98
6. Charlie Schmaus	11.2	1964-65	7. Reggie Williams	238	2006-07	6. Percy Covington	152	1989-90	7. Chavis Holmes	2.8	2006-07
7. Eric Mann	10.5	2000-01	8. Jason Conley	237	2001-02	7. Reggie Williams	146	2006-07	8. Percy Covington	2.5	1989-90
8. Karl Klinar	10.5	1953-54	9. Keith Gabriel	234	2011-12	8. Darryl Faulkner	134	1997-98	9. Willie Bell	2.4	2008-09
9. Dave Montgomery	10.3	1974-75	10. Chavis Holmes	228	2007-08	9. Rodney Glasgow	133	2012-13	10. Chavis Holmes	2.4	2007-08
10. Joe Gedro	9.8	1959-60				10. Matt Coward	132	2004-05			
			3-POINT FG PERC	ENTA	GE				*- Second Best In Nation	on in 197	76-77
FIELD GOAL PERC	CENTA	GE	(Min. 2 made per gam	ne)		ASSISTS PER GAM	ME				
(Min. 3 made per gam	ie)		I. Ramon Williams	.470	1988-89	I. Richard Little	7.2	2002-03			
I. Dave Montgomery*	.652	1976-77	2. Damon Williams	.450	1989-90	2. Bobby Prince	6.4	1994-95			
2. Matt Murrer	.650	2005-06	3. Chavis Holmes	.441	2008-09	Percy Covington	6.1	1989-90			
3. Matt Murrer	.582	2003-04	4. Ramon Williams	.429	1989-90	4. Richard Little	5.9	2003-04			
4. Dave Montgomery	.569	1974-75	5. Darryl Faulkner	.425	1996-97	5. Bobby Prince	5.6	1995-96			
5. Dave Montgomery	.563	1975-76	6. Austin Kenon	.419	2010-11	6. Mike Huffman	5.5	1984-85			
6. D.J. Covington	.560	2012-13	7. Michael Sparks	.393	2009-10	7. Darryl Faulkner	5.0	1997-98			
7. Mark Craft	.559	1988-89	8. Austin Kenon	.390	2008-09	8. Matt Coward	4.9	2004-05			
8. Jeff Gausepohl	.556	1962-63	9. Chavis Holmes	.390	2006-07	9. Rodney Glasgow	4.8	2012-13			
9. Jeff Gausepohl	.554	1964-65	10. Darryl Faulkner	.383	1997-98	10. Richard Little	4.6	2001-02			
IO MAII Province	E40	107/ 77									

10. Will Bynum

.549 1976-77

SINGLE-SEASON RECORDS • TEAM

31	NGLE-SEASUN	KECUKDS • IE	AIVI
IIGHEST WIN PERCENTAGE	MOST POINTS	HIGHEST FIELD GOAL PCT.	MOST REBOUNDS
.867 1976-77 26-4	I. 3331 2006-07 (33 games)	1520 1976-77 940-1806	I. 1265 1975-76 (32 games)
.750 2008-09 24-8	2. 3002 2008-09 (31 games)	2507 1975-76 992-1958	2. 1262 2006-07 (33 games)
1977-78 21-7	3. 2726 2010-11 (33 games)	3487 1988-89 821-1687	3. 1183 2012-13 (31 games)
.688 1976-76 22-10	4. 2649 2007-08 (29 games)	4487 1977-78 869-1786	4. 1178 1965-66 (23 games)
.643 1995-96 18-10	5. 2631 2011-12 (33 games)	5485 1974-75 864-1782	5. 1163 2010-11 (31 games)
OST WINS	HIGHEST POINTS PER GAME	LOWEST FIELD GOAL PCT.	REBOUNDS PER GAME
26 1976-77 26-4	I. 100.9 2006-07 (33 games)	1360 1953-54	1. 51.2 1965-66 (23 games)
24 2008-09 24-8	2. 93.8 2008-09 (32 games)	2372 1958-59 422-1133	2. 49.2 1964-65 (21 games)
22 1975-76 22-10	3. 91.3 2007-08 (29 games)	3373 1971-72 610-1634	3. 46.6 1966-67 (21 games)
21 1977-78 21-7	4. 88.6 2009-10 (29 games)	4374 1959-60 565-1512	4. 46.0 1971-72 (25 games)
18 1995-96 18-10	5. 87.9 2010-11 (31 games)	5378 1970-71 615-1626	5. 45.3 1960-61 (22 games)
18 2010-11 18-13	IOWEST DOINTS DED CAME	MOST EDEE TUDOWS MADE	LICHEST DEDOLIND MADGI
OST CONSECUTIVE WINS	LOWEST POINTS PER GAME	MOST FREE THROWS MADE	HIGHEST REBOUND MARGI
OST CONSECUTIVE WINS	1. 56.9 1982-83 (27 games)	I. 564 2011-12 (33 games)	1. 6.0 1954-55
21 12/4/76-2/14/77	2. 57.4 2003-04 (28 games)	2. 546 2008-09 (32 games)	2. 5.6 1977-78
10 12/3/08-1/12/09	3. 60.3 1983-84 (27 games)	3. 541 1976-77 (30 games)	3. 4.1 1974-75
1/14/78-2/11/78	4. 61.7 1981-82 (26 games)	4. 537 2006-07 (33 games)	4. 3.2 1964-65
2/11/76-3/18/76	5. 62.1 1984-85 (30 games)	5. 509 1977-78 (28 games)	5. 2.8 1975-76
7 2/3/96-2/17/96	LICUEST COODING MADOIN	MOST FREE TUROW ATTEMPTS	MOST ASSISTS
SET CONSECUTIVE HOME WIN	HIGHEST SCORING MARGIN	MOST FREE THROW ATTEMPTS	
OST CONSECUTIVE HOME WIN		1. 815 2006-07 (33 games)	1. 681 2006-07 (33 games)
35 2/5/76-12/16/78	2. 8.9 1975-76	2. 784 2011-12 (33 games)	2. 581 2008-09 (32 games)
13 2/27/95-2/17/96	3. 8.3 2008-09	3. 753 1976-77 (30 games)	3. 518 2007-08 (29 games)
12/6/89-1/12/91	4. 6.4 1977-78	4. 742 2008-09 (32 games)	4. 465 2012-13 (31 games)
2/10/11 -1/5/12	5. 5.8 2010-11	5. 712 2010-11 (31 games)	5. 462 2010-11 (31 games)
9 2/26/75-1/21/76	MOST DOINTS ALLOWED	HIGHEST FREE TUROW BOT	ACCIETE DED AAME
WEST WING	MOST POINTS ALLOWED	HIGHEST FREE THROW PCT.	ASSISTS PER GAME
WEST WINS	I. 3240 2006-07 (33 games)	1758 1979-80 461-608	1. 20.6 2006-07 (33 games)
l 1981-82 1-25	2. 2799 2009-10 (29 games)	2754 1967-68 421-558	2. 18.2 2008-09 (32 games)
1970-71 1-25	3. 2737 2008-09 (32 games)	3753 1995-96 469-623	3. 17.9 2007-08 (29 games)
2 1982-83 2-25	4. 2545 2010-11 (31 games)	4745 1986-87 360-483	4. 15.6 2001-02 (28 games)
4 Five Seasons	5. 2530 2007-08 (29 games)	5739 1959-60 337-456	5. 15.0 2012-13 (31 games)
OST CONSECUTIVE LOSSES	HIGHEST AVG. POINTS ALLOWE	D LOWEST FREE THROW PCT.	MOST BLOCKED SHOTS
24 2/14/70-2/8/71	I. 98.2 2006-07 (33 games)	1586 1957-58	1. 144 2009-10 (29 games)
23 2/4/81-1/28/82	2. 96.5 2009-10 (29 games)	2601 1969-70 387-644	2. 141 2010-11 (31 games)
18 1/3/82-2/23/82	2. 87.8 1994-95 (27 games)	3606 1972-73 352-581	3. 135 2012-13 (31 games)
17 12/6/99-2/12/00	3. 87.2 2007-08 (29 games)	4619 2000-01 412-666	4. 124 2011-12 (33 games)
16 1/17/93-3/4/93	. 85.0 1960-61 (22 games)	5620 1999-00 399-644	5. 119 2006-07 (33 games)
OST OVERTIME GAMES	LOWEST AVG. POINTS ALLOWE	D MOST 3-POINT FG MADE	BLOCKED SHOTS PER GAM
5 1984-85 2-3 record	1. 60.5 1984-85 (30 games)	I. 442 2006-07 (33 games)	1. 4.9 2009-10 (29 games)
4 1988-89 I-3 record	2. 67.6 1975-76 (32 games)	2. 438 2008-09 (32 games)	2. 4.6 2010-11 (31 games)
1971-72 2-2 record	3. 68.3 1983-84 (27 games)	3. 351 2010-11 (31 games)	3. 4.4 2012-13 (31 games)
3 1959-60 2-1 record	4. 69.4 2003-04 (28 games)	4. 336 2007-08 (29 games)	4. 3.8 1990-91 (28 games)
2 15 Seasons	5. 70.1 2004-05 (27 games)	5. 335 2009-10 (29 games)	5. 3.8 2011-12 (33 games)
OST 100-POINT GAMES	MOST FIELD GOALS MADE	MOST 3-POINT FG ATTEMPTS	MOST STEALS
17 2006-07 10-7 record	1. 1176 2006-07 (33 games)	I. 1383 2006-07 (33 games)	1. 490 2006-07 (33 games)
9 2008-09 9-0 record	2. 1009 2008-09 (32 games)	2. 1244 2008-09 (32 games)	2. 453 2008-09 (32 games)
9 2010-11 5-4 record	3. 992 1976-76 (32 games)	3. 1045 2007-08 (29 games)	3. 369 2007-08 (29 games)
8 2007-08 7-1 record	4. 945 2007-08 (29 games)	4. 1026 2009-10 (29 games)	4. 301 2009-10 (29 games)
5 1995-96 5-0 record	5. 940 1976-77 (30 games)	5. 978 2010-11 (31 games)	5. 297 1998-99 (27 games)
5 2009-10 3-2 record			
	MOST FIELD GOALS ATTEMPT		STEALS PER GAME
NSECUTIVE 100-POINT GAME	(8)	1440 1988-89 133-302	1. 14.8 2006-07 (33 games)
4 2/5/07-2/21/07	2. 2279 2008-09 (32 games)	2400 1989-90 173-432	2. 14.2 2008-09 (32 games)
1/18/07-1/27/07	3. 2125 2007-08 (29 games)	3382 1987-88 107-280	3. 12.7 2007-08 (29 games)
3 11/12/06-11/20/06	4. 2120 2009-10 (29 games)	4359 2010-11 351-978	4. 11.0 1998-99 (27 games)

CAREER RECORDS

1,000-POINT CLUB

— ,	DOO-I CIIVI CECD		
<u>1.</u>	Reggie Williams	2,556	2004-08
2.	Gay Elmore	2,422	1983-87
3.	Ron Carter	2,228	1974-78
4.	Stan Okoye	2.146	2009-13
5.	Chavis Holmes	2,065	2005-09
6.	Keith Gabriel	1,925	2008-12
7.	Austin Kenon	1,767	2007-11
8.	Travis Holmes	1,733	2005-09
9.	Ramon Williams	1,630	1986-90
10.	Damon Williams	1,622	1986-90
П.	Will Bynum	1,606	1973-77
12.	Radee Skipworth	1,588	2000-04
13.	John Krovic	1,559	1973-77
14.	Andy Kolesar	1,460	1977-81
15.	Cedric Wins	1,459	1981-85
16.	Lawrence Gullette	1,367	1991-96
17.	Jason Bell	1,365	1995-99
18.	Dave Montgomery	1,329	1974-78
19.	Charlie Schmaus*	1,328	1963-66
20.	Norm Halberstadt*	1,315	1959-62
21.	Dennis Johnson	1,253	1977-81
22.	Darren Sawyer	1,219	1981-85
23.	Matt Murrer	1,200	2002-07
24.	Bill Ralph*	1,175	1951-54
25.	Jonathan Penn	1,153	1989-93
26.	John Mitchell*	1,150	1966-69
27.	Lewis Preston	1,146	1989-93
28.	Darryl Faulkner	1,121	1993-98
29.	John Goode	1,096	1977-81
30.	Karl Klinar*	1,078	1951-54
31.	Nick Richardson	1,075	1997-01
32.	Aaron Demory	1,069	1996-00
33.	Jason Conley	1,042	2000-03
34.	Maurice Spencer	1,039	1993-97
	Bill Blair*	1,023	1961-64
36.	Greg Fittz	1,006	1987-91



Gay Elmore scored 2,422 points in his four-year Keydet career, which stood as the school record for 22 years.

SCORING AVERAGE

<u>I.</u>	Reggie Williams	22.8	2004-08
2.	Gay Elmore	21.4	1983-87
3.	Norm Halberstadt	21.2	1959-62
4.	Charlie Schmaus*	19.5	1963-66
5.	Ron Carter	19.2	1974-78
6.	John Mitchell*	17.7	1966-69
7.	Stan Okoye	17.4	2009-13
8.	Chavis Holmes	17.4	2005-09
9.	Bill Blair*	17.3	1961-64
10	Austin Kenon	16.8	2007-11

REBOUNDS

I. Dave Montgomery	1,068	1974-78
2. Stan Okoye	962	2009-13
3. Bill Ralph*	919	1951-54
4. Eric Mann	841	1996-01
5. Reggie Williams	820	2004-08
6. Ron Carter	809	1974-78
7. Karl Klinar*	760	1951-54
8. Charlie Schmaus*	715	1963-66
9. Steve Powers*	675	1965-68
10. Chuck Cotton	661	1955-59
	-	-

REBOUNDING AVERAGE

1.	Bill Ralph*	12.9	1951-54
2.	Karl Klinar*	11.2	1951-54
3.	Steve Powers*	10.9	1965-68
4.	Charlie Schmaus*	10.5	1963-66
5.	Dave Montgomery	9.2	1974-78
6.	Bill Coupland*	8.8	1954-57
7.	Bobby Watson*	8.4	1961-64
8.	Chuck Cotton	8.4	1955-59
9.	Eric Mann	7.8	1996-01
10	. Stan Okoye	7.8	2009-13
	•		

1987-91 FIELD GOAL PERCENTAGE

<u>. I.</u>	Dave Montgomery	.580	1974-78
2.	D.J. Covington	.574	2010-Pres.
3.	Jeff Gausepohl*	.552	1962-65
4.	Matt Murrer	.541	2003-07
5.	Will Bynum	.528	1973-77
6.	George Borojevich	.526	1973-77
7.	Lewis Preston	.523	1989-93
8.	Ron Carter	.518	1974-78
9.	Mike Herndon	.516	1981-85
10.	. Mark Craft	.507	1986-90

FIELD GOALS MADE

<u>I.</u>	Reggie Williams	933	2004-08
2.	Gay Elmore	873	1982-87
3.	Ron Carter	870	1974-78
4.	Stan Okoye	788	2009-13
5.	John Krovic	666	1973-77

FIELD GOALS ATTEMPTED

Ι.	Reggie Williams	1874	2004-08
2.	Gay Elmore	1858	1982-87
3.	Ron Carter	1679	1974-78
4.	Stan Okoye	1590	2009-13
5.	Keith Gabriel	1569	2008-12



Ron Carter held the career scoring record for eight seasons with his 2,228 points.

FREE THROW PERCENTAGE

I. John Mitchell*	.866	1966-69
2. Andy Kolesar	.849	1977-81
3. Bobby Prince	.841	1992-96
4. Mike Manis	.837	1967-69
5. Gay Elmore	.816	1983-87
6. Austin Kenon	.814	2007-11
7. Robin Porter	.807	1964-66
8. Damon Williams	.806	1986-90
9. Jason Conley	.799	2001-03
10. Maurice Spencer	.783	1993-97

FREE THROWS MADE

Ι.	Gay Elmore	653	1982-87
2.	Reggie Williams	494	2004-08
3.	Ron Carter	488	1974-78
4.	Stan Okoye	441	2009-13
5.	Chavis Holmes	431	2005-09
_			


FREE THROWS ATTEMPTED

<u>I.</u>	Gay Elmore	800	1982-87
2.	Reggie Williams	703	2004-08
3.	Ron Carter	671	1974-78
4.	Stan Okoye	665	2009-13
5.	Chavis Holmes	562	2005-09

3-POINT FG PERCENTAGE

10.	Lawrence Gullette	.349	1992-96
9.	Rodney Glasgow	.355	2010-Pres.
8.	Michael Sparks	.355	2008-12
7.	Bryan Woolsey	.380	1991-95
6.	Austin Kenon	.384	2007-11
5.	Chavis Holmes	.385	2005-09
4.	Darryl Faulkner	.395	1993-98
3.	Percy Covington	.396	1988-92
2.	Damon Williams	.419	1986-90
<u>I.</u>	Ramon Williams	.427	1986-90

CAREER RECORDS



Richard Little is VMI's career leader with 608 assists.

3-P0	INT	FG	M	ΔD	Œ

Ι.	Austin Kenon	349	2007-11
2.	Keith Gabriel	311	2008-12
3.	Chavis Holmes	306	2005-09
4.	Michael Sparks	227	2008-12
5.	Ramon Williams	206	1986-90

3-POINT FG ATTEMPTED

1.	Keith Gabriel	933	2008-12
2.	Austin Kenon	910	2007-11
3.	Chavis Holmes	795	2005-09
4.	Reggie Williams	649	2004-08
5.	Michael Sparks	640	2008-12

ASSISTS

10	. Rodney Glasgow	325	2010-Pres
9.	Darryl Faulkner	333	1993-98
8.	Travis Holmes	360	2005-09
7.	Reggie Williams	368	2004-08
6.	Ron Burks	382	2008-12
5.	Kelly Lombard	383	1975-79
4.	Percy Covington	432	1988-92
3.	Bobby Prince	452	1992-96
2.	Mike Huffman	480	1982-86
Ι.	Richard Little	608	2000-04

ASSISTS PER GAME

Ι.	Richard Little	5.3	2001-04
2.	Mike Huffman	4.3	1983-86
3.	Bobby Prince	4.3	1992-96
4.	Matt Coward	4.0	2003-06
5.	Darryl Faulkner	4.0	1993-98
6.	Percy Covington	4.0	1989-92
7.	Rodney Glasgow	3.8	2010-Present
8.	Kelly Lombard	3.4	1976-79
9.	Reggie Williams	3.3	2004-08
10	. Ron Burks	3.2	2008-12

BLOCKS

1.	Lewis Preston	202	1990-93
2.	Eric Mann	184	1997-01
3.	D.J. Covington	166	2010-Present
4.	Tim Allmond	110	2002-05
5.	Mike Herndon	103	1982-85
	Stan Okoye	103	2009-13
7.	Keith Gabriel	99	2008-12
8.	Matt Murrer	89	2003-07
9.	Stephen Sargent	64	2007-11
10.	Zach Batte	62	1998-03

STEALS

Ι.	Travis Holmes	309	2005-09
2.	Chavis Holmes	304	2005-09
3.	Jason Bell	240	1995-99
4.	Keith Gabriel	212	2008-12
5.	Percy Covington	196	1989-92
6.	Aaron Demory	180	1996-00
7.	Reggie Williams	175	2004-08
8.	Ron Burks	170	2008-12
9.	Willie Bell	169	2005-09
10. Richard Little		168	2001-04

STEALS PER GAME

1.	Travis Holmes	2.7	2005-09
2.	Chavis Holmes	2.6	2005-09
3.	Jason Bell	2.4	1994-99
4.	Darryl Faulkner	1.8	1993-98
5.	Percy Covington	1.8	1988-92

DOUBLE-FIGURE SCORING GAMES

١.	Gay Elmore	110	1983-87		
2.	Reggie Williams	103	2004-08		
	Stan Okoye	103	2009-13		
4.	Ron Carter	99	1974-78		
5.	Keith Gabriel	96	2008-12		
6.	Chavis Holmes	92	2005-09		
7.	Austin Kenon	91	2007-11		
8.	Cedric Wins	89	1981-85		
9.	John Krovic	85	1973-77		
	Radee Skipworth	85	2000-04		
	Travis Holmes	85	2005-09		
Current Leader - D.J. Covington, 40					

20+ POINT SCORING GAMES

Ι.	Gay Elmore	68	1983-87	
2.	Reggie Williams	64	2004-08	
3.	Ron Carter	60	1974-78	
4.	Chavis Holmes	54	2005-09	
5.	Stan Okoye	49	2009-Present	
6.	Keith Gabriel	35	2008-12	
7.	Jason Conley	34	2000-03	
8.	Norm Halberstadt*	32	1959-62	
	Damon Williams	32	1986-90	
	Austin Kenon	32	2007-11	
Current Leader - D.J. Covington, 8				

30+ POINT SCORING GAMES

1.	Reggie Williams	28	2004-08
2.	Gay Elmore	15	1983-87
3.	Jason Conley	12	2000-02
4.	Norm Halberstadt*	10	1959-62
	Charlie Schmaus*	10	1963-66
6.	Ron Carter	9	1974-78
	Stan Okoye	9	2009-13
8.	Keith Gabriel	8	2008-12
9.	Ramon Williams	6	1986-90
	Austin Kenon	6	2007-11
<u> </u>	Dadaa Dadaa	· Classau/DI Cavi	

Current Leader - Rodney Glasgow/D.J. Covington, I

CONSECUTIVE DOUBLE-FIGURE GAMES

1.	Damon Williams	63	1988-90
2.	Gay Elmore	50	1986-87
	Reggie Williams	50	2006-08
3.	Jason Conley	37	2001-02
4.	Gay Elmore	34	1984-85
5.	Ron Carter	33	1976-77
6.	Ramon Williams	31	1988-89
7.	Ron Carter	30	1977-78
	Chavis Holmes	30	2007-09
9.	John Mitchell	29	1967-68
10	. Jason Bell	28	1998-99
_	•		

MISCELLANEOUS RECORDS

MOST CONSECUTIVE FT MADE -

31, Gay Elmore, 1983-84

MOST CONSECUTIVE 20+ POINT GAMES-

19, Ron Carter, 1978

*- Three-year career, all others as indicated



Ramon Williams is the career leader in 3-Point FG Percentage and ranks seventh in career scoring.

ANNUAL LEADERS

	SCORING			REBOUNDING			FIELD GO	СТ.	FREE THROW PCT.			
Year	Leader	Pts.	Avg.	Leader	Reb.	Avg.	Leader FG	Pct.	FG-FGA	Leader F1	Pct.	FT-FTA
1953-54	Bill Ralph	447	19.4	Bill Ralph	330	14.3	Karl Klinar	.413	124-300	Don Colwell	.739	68-92
1954-55	Bobby Williamson	280	12.2	Bobby Williamson	316	13.7	Bobby Williamson	.466	83-178	Frank Walter	.826	53-64
1955-56	Bill Coupland	314	13.7	Bill Coupland	181	7.9	Bill Coupland	.432	115-266	Don Nyman	.714	70-98
1956-57	Bill Coupland	334	12.8	Chuck Cotton	224	9.7	Ralph Lawson	.456	104-228	Dave Goode	.708	75-106
1957-58	Chuck Cotton	226	13.3	Chuck Cotton	152	8.9	Ralph Lawson	.445	109-245	Ralph Lawson	.649	61-94
1958-59	Chuck Cotton	272	16.0	Chuck Cotton	135	7.9	Chuck Cotton	.414	99-239	Ralph Lawson	.850	68-80
1959-60	Norm Halberstadt	372	18.6	Joe Gedro	195	9.8	Roy Quinn	.432	98-227	Roy Quinn	.776	52-67
1960-61	Norm Halberstadt	495	22.5	Frank Oley	163	7.8	Norm Halberstadt	.409	200-489	Norm Halberstadt	.754	68-80
1961-62	Norm Halberstadt	448	22.4	Bobby Watson	218	9.1	John Yurachek	.475	76-160	Norm Halberstadt	.733	66-90
1962-63	Bill Blair	418	19.9	John Yurachek	180	9.0	Jeff Gausepohl	.556	70-126	Bill Blair	.812	82-101
1963-64	Bill Blair	432	18.0	Bobby Watson	218	9.1	Jeff Gausepohl	.547	70-128	Jeff Gausepohl	.769	93-121
1964-65	Charlie Schmaus	389	18.5	Charlie Schmaus	235	11.2	Jeff Gausepohl	.554	72-130	John Prosser	.795	62-78
1965-66	Charlie Schmaus	595	25.9	Charlie Schmaus	265	11.5	John Hartung	.471	73-155	Robin Porter	.816	129-158
1966-67	John Kemper	297	14.1	Steve Powers	318	15.1	John Mitchell	.435	117-269	John Mitchell	.865	45-52
1967-68	John Kemper	383	18.2	Steve Powers	285	13.6	John Mitchell	.459	134-292	John Mitchell	.864	70-81
1968-69	John Mitchell	533	23.2	Denny Clark	174	7.6	John Mitchell	.483	217-449	John Mitchell	.868	99-114
1969-70	Jan Essenburg	348	13.9	Fred Allison	184	7.4	Jim Gillespie	.479	80-167	Jerry Renfro	.728	83-114
1970-71	Jan Essenburg	411	15.8	Jan Essenburg	168	6.5	Jim Sefick	.452	118-261	Jerry Renfro	.791	53-67
1971-72	Charlie Tyler	316	12.6	Bob Frank	203	8.1	David Lester	.466	88-189	Bob Frank	.688	75-109
1972-73	Gordie Rawlyk	254	9.8	Charlie Tyler	177	6.8	David Lester	.511	92-180	Steve Chapin	.806	50-62
1973-74	John Krovic	345	14.4	Charlie Tyler	159	6.6	John Krovic	.488	156-320	Will Bynum	.738	48-65
1974-75	John Krovic	389	15.0	Dave Montgomery	269	10.3	Dave Montgomery	.569	116-204	Will Bynum	.808	59-73
1975-76	Ron Carter	574	17.9	Dave Montgomery	265	8.3	Dave Montgomery	.563	126-224	John Krovic	.875	70-80
1976-77	Ron Carter	613	20.4	Dave Montgomery	267	8.9	Dave Montgomery	.652	161-247	Will Bynum	.767	115-150
1977-78	Ron Carter	736	26.3	Dave Montgomery	267	9.5	Ron Carter	.532	274-515	Ron Carter	.825	188-228
1978-79	Andy Kolesar	399	14.8	John Goode	139	5.8	John Goode	.509	112-220	Andy Kolesar	.878	79-90
1979-80	Andy Kolesar	498	19.2	John Goode	203	7.5	Andy Kolesar	.544	202-371	Andy Kolesar	.879	94-107
1980-81	Andy Kolesar	376	13.9	Geoff Hinshelwood	156	6.0	John Goode	.532	109-205	Andy Kolesar	.805	66-82
1981-82	Mark Vest	425	16.3	Mark Vest	155	6.0	Mark Vest	.469	168-358	Mark Vest	.793	88-111
1982-83	Darren Sawyer	379	15.2	Darren Sawyer	124	5.0	Cedric Wins	.450	158-351	Cedric Wins	.750	75-100
1983-84	Gay Elmore	478	18.3	Gay Elmore	148	5.7	Cedric Wins	.477	133-279	Gay Elmore	.821	151-184
1984-85	Gay Elmore	579	20.0	Darren Sawyer	157	5.2	Cedric Wins	.521	188-361	Gay Elmore	.856	167-195
1985-86	Gay Elmore	637	22.8	Mark Current	166	6.1	Darrin McDonald	.484	177-366	Gay Elmore	.828	173-209
1986-87	Gay Elmore	713	25.5	Mark Current	214	7.6	Mark Current	.542	173-319	Gay Elmore	.763	158-207
1987-88	Damon Williams	488	16.3	Bobby Gardner	202	6.7	Lennon Mings	.514	91-177	Damon Williams	.817	76-93
1988-89	Ramon Williams	523	18.7	Mark Craft	234	8.4	Mark Craft	.559	109-195	Damon Williams	.802	93-116
1989-90	Damon Williams	579	20.7	Mark Craft	249	8.6	Percy Covington	.516	83-161	Ramon Williams	.824	70-85
1990-91	Greg Fittz	485	17.3	Greg Fittz	190	6.8	Lewis Preston	.515	85-165	Erek Perry	.745	82-110
1991-92	Jonathan Penn	539	19.3	Lewis Preston	205	7.6	Lewis Preston	.545	189-347	Jonathan Penn	.777	129-166
1992-93	Lewis Preston	450	16.7	Lewis Preston	193	7.1	Lewis Preston	.504	177-351	Lewis Preston	.800	96-120
1993-94	Lawrence Gullette	271	11.3	Jonathan Goodman	237	8.5	Jonathan Goodman	.493	113-229	Jonathan Goodman	.640	71-111
1994-95	Lawrence Gullette	442	16.4	Lawrence Gullette	175	6.5	Bobby Prince	.439	94-214	Bobby Prince	.855	100-117
1995-96	Lawrence Gullette	444	15.9	Brent Conley	236	8.4	Lester Johnson	.514	91-177	Bobby Prince	.838	93-111
1996-97	Maurice Spencer	405	15.0	Eric Mann	113	4.8	Jason Bell	.460	91-198	Maurice Spencer	.779	60-77
1997-98	Jason Bell	439	16.3	Eric Mann	191	7.3	Aaron Demory	.488	103-211	Darryl Faulkner	.812	69-85
1998-99	Jason Bell	492	18.9	Aaron Demory	164	6.3	Jason Bell	.467	179-383	Jason Bell	.734	102-139
1999-00	Nick Richardson	302	12.6	Eric Mann	229	7.9	Aaron Demory	.520	130-250	Nick Richardson	.614	70-114
2000-01	Eric Mann	377	13.5	Eric Mann	294	10.5	Eric Mann	.516	130-252	Eric Mann	.597	117-196
2001-02	Jason Conley	820	29.3	Jason Conley	224	8.0	Radee Skipworth	.473	151-319	Jason Conley	.818	171-209
2002-03	Radee Skipworth	558	18.6	Radee Skipworth	173	5.8	Radee Skipworth	.463	208-449	Radee Skipworth	.665	109-164
2003-04	Radee Skipworth	367	16.0	Radee Skipworth	143	6.2	Matt Murrer	.582	106-182	Radee Skipworth	.713	77-108
2004-05	Reggie Williams	419	15.5	Preston Beverly	138	5.1	Reggie Williams	.431	134-357	Reggie Williams	.796	78-98
2005-06	Reggie Williams	514	19.0	Matt Murrer	212	7.9	Matt Murrer	.650	130-200	Reggie Williams	.750	126-168
2006-07	Reggie Williams	928	28.1	Reggie Williams	263	8.0	Reggie Williams	.531	338-636	Chavis Holmes	.744	131-176
2007-08	Reggie Williams	695	27.8	Reggie Williams	242	9.7	Reggie Williams	.528	269-509	Travis Holmes	.773	116-150
2008-09	Chavis Holmes	681	22.0	Travis Holmes	166	6.1	Chavis Holmes	.512	212-414	Chavis Holmes	.829	174-210
2009-10	Austin Kenon	535	18.4	Stan Okoye	192	6.6	Stan Okoye	.520	159-306	Austin Kenon	.842	133-158
2010-11	Austin Kenon	514	18.4	Stan Okoye	249	8.0	D.J. Covington	.615	96-156	Austin Kenon	.844	119-141
2011-12	Keith Gabriel	576	17.5	Stan Okoye	231	7.2	Stan Okoye	.519	200-385	Michael Sparks	.775	69-89
2012-13	Stan Okoye	666	21.5	Stan Okoye	290	9.4	D.J. Covington	.560	190-339	Rodney Glasgow	.825	66-80
			== 0/ =				· •			, ,		

Minimums- FG %: Three Made Per Game; FT %: Two Made Per Game

CAMERON HALL RECORDS

■ TEAM	■ INDIVIDUAL
MOST POINTS:	
	MOST FIELD GOALS MADE:
FEWEST POINTS:	
MOST POINTS TWO TEAMS:271 (VMI 144, Southern Virginia 127), Nov. 20, 2006	
FEWEST POINTS TWO TEAMS:81, Coastal Carolina 49 VMI 32, Jan. 26, 2004	
MOST FIELD GOALS MADE:60, VMI vs. Virginia Intermont, Nov. 15, 2006	
FEWEST FIELD GOALS MADE:10,VMI vs. Coastal Carolina, Jan. 26, 2004	BEST FIELD GOAL PERCENTAGE:
MOST FIELD GOALS ATTEMPTED: 118, VMI vs. Virginia Intermont, Nov. 15, 2006	
MOST 3-PT FIELD GOALS MADE:24,VMI vs. Southern Virginia, Jan. 29, 2009	
	MOST 3-PT FIELD GOALS ATTEMPTED:
MOST FREE THROWS MADE:	
	BEST 3-PT FIELD GOAL PERCENTAGE:
MOST FREE THROWS ATTEMPTED:51,VMI vs Radford, Dec. 2, 1995	
MOST FREE THROWS MADE TWO TEAMS:	MOST FREE THROWS MADE:19, Gay Elmore (VMI) vs Davidson Feb. 24, 1986
54,VMI vs. Winthrop, Dec. 2, 2010;VMI vs Radford, Dec. 2, 1995;VMI vs Marshall, Feb.	MOST FREE THROWS ATTEMPTED:
21,1983	
MOST FREE THROWS ATTEMPTED TWO TEAMS:	BEST FREE THROW PERCENTAGE:
FEWEST FREE THROWS MADE:	MOST REBOUNDS:
FEWEST FREE THROWS ATTEMPTED:	
	MOST ASSISTS:
MOST PERSONAL FOULS:	MOST STEALS:
MOST PERSONAL FOULS TWO TEAMS:	MOST BLOCKED SHOTS:
MOST OVERTIME PERIODS:3,VMI vs Furman, Jan. 21,1989	HIGHEST SCORING HALF:
BEST FIELD GOAL PERCENTAGE:72.7%, Bridgewater vs.VMI, Jan. 18, 2007	
BEST 3-PT FIELD GOAL PERCENTAGE:	
	■ CAMERON HALL FACTS
` ,	YEAR OPENED:
	RESULT OF FIRST GAME:VMI 49 Virginia 76, Dec. 5,1981 (Attn. 4,460)
	FIRST VMI VICTORY:VMI 67 Appalachian St. 62 (OT) Jan. 30,1982
	FIRST VMI DEFEAT:VMI 49,Virginia 76, Dec. 5,1981 (Attn. 4,460)
	LARGEST HOME CROWDS:
-	
LOWEST SCORING HALF:	
-	
LARGEST MARGIN OF VICTORY:	
FEWEST TURNOVERS:	
VMI vs The Citadel, Feb. 7,1987; Western Carolina vs VMI, Jan. 25,1986; VMI vs The	
Citadel, Feb. 25, 1985; VMI vs William & Mary, Feb. 6, 1985	

TEAM AWARD WINNERS

J	C	hr	1	E.	Į	•	e	ľ	ıp	е	ľ	"(68	A۷	vard	1

(Most Valuable Player)					
200)6	Reggie Williams			
200)7	Reggie Williams			
200	8(Reggie Williams			
200)9	Chavis Holmes			
201	0	Austin Kenon			
201	1	Keith Gabriel			

Roge	er E. Towne '36 Awar
(Most	Outstanding Senior)
1966	Charlie Schmaus
1967	Not Awarded
1968	Steve Powers & John Kempe
1969	Johnny Mitchess
1970	Jim Gillespie
1971	Jan Essenberg
1972	Not Awarded
1973	Not Awarded
1974	Not Awarded
1975	Steve Chapin
1976	Curt Reppart
1977	Will Bynum
1978	Ron Carter
1979	Kelly Lombard
1980	Steve Wagner
1981	John Goode
1982	Bill Nivison
1983	Gary Mackin
1984	Tom Joynes
1985	Cedric Wins
1986	Mike Huffman
1987	Gay Elmore
1988	Bobby Gardner
1989	Steven Dorsey
1990	Damon & Ramon Williams
1991	Greg Fittz
1992	Percy Covington
1993	Lewis Preston

1994 Jonathan Goodman 1995 Not Awarded Lawrence Gullette & Bobby Prince 1996

Maurice Spencer 1998 Darryl Faulkner

Jason Bell 1999 Aaron Demory 2000 200 I Eric Mann Not Awarded 2002 2003 Ben Rand 2004 Radee Skipworth 2005 Tim Allmond 2006 Chavis Holmes*

2007 2008 Adam Lonon^ 2009 Adam Lonon^ 2010 Not Awarded

Matt Murrer

*- Awarded to Top Freshman in 2006 ^- Awarded to Outstanding Cadet-Athlete

from 2008-09

'54 Award

Robe	ert W. Wentz Jr. 't
(Spirit o	ofVMI)
1991	Thad Tegtmeyer
1992	Charlie Petzold
1993	Juan Banks
1996	Lester Johnson
1997	B.J. Grinage
1998	Mike Spinelli
1999	Matt Matheny
2000	Andre Quarles

2001	Nick Richardson
2002	Renard Phillips
2003	Mike Gilbert
2004	Richard Little
2005	Sam Mielnik
2006	Fred Robinson
2007	Jack Castleberry
2008	Carl Josey
2009	Ron Burks
2010	Nick Gore
2011	Ron Burks

Award

Robert L. Watson '64			
(Leading Rebounder Award)			
1978	Dave Montgomery		
1979	John Goode		
1980	John Goode		
1981	Geoff Hinshelwood		
1982	Mark Vest		
1983	Mike Herndon		
1984	Gay Elmore		
1985	Darren Sawyer		
1986	Mark Current		
1987	Mark Current		
1988	Bobby Gardner		
1989	Mark Craft		
1990	Mark Craft		
1991	Greg Fittz		
1992	Lewis Preston		
1993	Lewis Preston		
1994	Jonathan Goodman		
1995	Lawrence Gullette		
1996	Brent Conley		
1997	Eric Mann		
1998	Eric Mann		
1999	Aaron Demory		
2000	Eric Mann		
2001	Eric Mann		
2002	Jason Conley		
2003	Zach Batte		
2004	Sam Mielnik		
2005	Preston Beverly		
2006	Matt Murrer		

Glies H. Miller '24 Award

Reggie Williams

Reggie Williams

Travis Holmes

2010 Stan Okoye

2011 Stan Okoye

(Most Outstanding Sophomore, 1972-2005) (Most Improved Player, 2006-2010) (Team Before Self - 2011)

1972 David Lester 1973 Steve Chapin 1974 Curt Reppart Will Bynum 1975

2007

2008

2009

1976 Ron Carter 1977 Kelly Lombard

1978 Steve Wagner 1979 Andy Kolesar 1980 Bill Nivison 1981 Ed Kluckowski

1982 Tony Yelverton 1983 Darren Sawyer 1984 Mike Huffman

1985 Gay Elmore Bobby Gardner 1987 Lennon Mings

1988 Damon & Ramon Williams

1989	Greg Fittz
1990	Percy Covington
1991	Lewis Preston
1992	Jonathan Goodman
1993	Bryan Woolsey
1994	Lawrence Gullette
1995	Not Awarded
1996	Bryan Taueg
1997	Jason Bell
1998	Aaron Demory
1999	Nick Richardson
2002	Radee Skipworth
2003	Tim Allmond & Preston Beverly
2004	Tadas Mankevicius
2005	Matt Coward
2006	Matt Murrer
2007	Fred Robinson
2008	Chavis Holmes
2009	Willie Bell
2010	Rodney Glasgow
2011	Wayne Whiting

GTE/CoSIDA Academic All-Americans

1760	Andy Kolesar
1981	Andy Kolesar
1995	Bobby Prince (Third team)
1996	Bobby Prince (Third team)

GTE/CoSIDA Academic All-District III

1991	Charlie Petzol
1995	Bobby Prince
1996	Bobby Prince

1989 Kenny Johnson

SoCon Academic Honor Roll

	Charlie Petzold
1990	Kenny Johnson
	Charlie Petzold
1991	Charlie Petzold
1993	Bobby Prince
	Bryan Woolsey
1994	Bobby Prince
	Bryan Woolsey
1995	Bobby Prince
	Bryan Woolsey
1996	Lester Johnson
	Bobby Prince
	Mike Spinelli

1998	Richard Bruce
	Mike Spinelli
2002	Zach Batte
2003	Zach Batte
	Isaac Cecil
	Tadas Mankevicius

Big South Conference Presidential Honor Roll

2004	Tadas Mankevicius
	Fred Robinson
2005	Tadas Mankevicius
	Fred Robinson
2006	Tadas Mankevicius
	Fred Robinson
2007	Adam Lonon
	Fred Robinson
2008	Joey Cantafio
	Adam Lonon
2009	Carl Josey
	Adam Lonon
2010	Stan Okoye
2011	Stan Okoye
	loe Carr

Big South Conference

SCHO	iar-Athiete le
2004	Tadas Mankevicius
2005	Tadas Mankevicius
2006	Tadas Mankevicius
2007	Fred Robinson
2008	Adam Lonon
2011	Stan Okoye

NCAA Post-Graduate Scholarship Recipients

OUL	maisinp itoo
1969	Johnny Mitchell
1971	Jan Essenburg
1977	Will Bynum
1981	Andy Kolesar
1987	Gay Elmore
1996	Bobby Prince

All years listed are first year of season, E.G. 2011 is 2011-12 season. No team awards were given out for the 2012-13 season.



Dave Montgomery was the first recipient of the Robert L. Watson '64

CONFERENCE HISTORY

BIG SOUTH CONFERENCE (2003-PRESENT)

■ BIG SOUTH STANDINGS

	W	L	Finish
2003-04	4	12	7th
2004-05	3	13	9th
2005-06	2	14	9th
2006-07	5	9	6th
2007-08	6	8	T-5th
2008-09	13	5	2nd
2009-10	5	13	8th
2010-11	10	8	4th
2011-12	8	10	7th
2012-13	8	8	North-2nd

■ ALL-BIG SOUTH CONFERENCE

2004 -	Radee Skipworth (2nd team)
2006-	Reggie Williams (2nd team)
2007-	Reggie Williams (1st team)
2008-	Reggie Williams (1st team)
	Chavis Holmes (2nd team)
2009-	Chavis Holmes (1st team)
	Travis Holmes (2nd team)
2011-	Austin Kenon (1st team)
2012 -	Stan Okoye (2nd team)
2013 -	Stan Okoye (1st team)

■ BIG SOUTH PLAYER OF THE YEAR

2013 - Stan Okoye

■ DEFENSIVE PLAYER OF THE YEAR

2007- Travis Holmes 2013 - D.J. Covington

■ DEFENSIVE PLAYER OF THE YEAR

2007- Travis Holmes 2013 - D.J. Covington

■ FRESHMAN OF THE YEAR

2011- D.J. Covington

■ ALL-FRESHMAN TEAM

2005- Reggie Williams
2006- Travis Holmes
2011- D.J. Covington
Rodney Glasgow

■ ALL-BIG SOUTH TOURNAMENT

2007- Reggie Williams, Travis Holmes 2009- Chavis Holmes, Austin Kenon 2011 - Keith Gabriel, Stan Okoye

■ VaSID HONORS

2011 Freshman of the Year -D.J. Covington 2011 All-State Honorable Mention-Austin Kenon 2012 - All-State Honorable Mention Stan Okoye

VMI IN THE BIG SOUTH CHAMPIONSHIP

2003-04 High Point 75, VMI 43

Danny Gathings had 18 points, and High Point's defense held VMI to 15 points in the first half to spoil the Keydets' Big South postseason debut and hand VMI a 75-43 loss March 2, 2004 in High Point, N.C.

2006-07 VMI 79, Liberty 78 VMI 91, High Point 81 Winthrop 84, VMI 81

In one of the great runs in recent Keydet athletic history, a simple defensive change helped VMI advance to its first Big South Championship final. By moving to a more traditional defense and away from the patented VMI pressure, VMI befuddled a Liberty team that won both games during the regular season, and then did the same to High Point two days later. In the process, the Keydets ended the collegiate careers of Liberty's Larry Blair and High Point's Arizona Reid, two of the best players in Big South history, but VMI's time ran out in Rock Hill, S.C. on March 3, 2007. That day, the Keydets nearly knocked off a Winthrop team that went on to win an NCAA First Round game (and become the first Big South team to ever do so), but a Reggie Williams fall-away three-pointer as time expired was wide-right and VMI fell just short.

2007-08 Liberty 103, VMI 88

After VMI defeated Liberty in the first round the prior season, ending the career of perhaps the best player in Flames' history, Liberty returned the favor the following year. By defeating VMI 103-88 in the tournament's opening round, Liberty ended the collegiate career of Reggie Williams, who retired as (and remains) the Big South's all-time leading scorer with 2,556 points.

2008-09 VMI 96, Coastal Carolina 76 VMI 78, Liberty 58 Radford 108, VMI 94

For the second time in three years, the Keydets made a deep run in the conference tournament. The run began at home, as VMI won the first postseason game ever played at Cameron Hall, and the first such game played in Lexington since 1978, by defeating Coastal Carolina 96-76. VMI then defeated Liberty 78-58 in Radford, moving on to the conference finals. The defense of Ron Burks was key to both wins, as the then-freshman helped shut down CCU's Joseph Harris and LU's Seth Curry. Unfortunately for VMI, Art Parakhouski had 26 points and 18 rebounds for the Highlanders in the title game, overcoming Austin Kenon's championship game record 34 points and sending Radford to the NCAA

2009-10 Coastal Carolina 82, VMI 73

After struggling through a 5-13 conference season, VMI drew the #8 seed for the conference tournament and a date with #1 Coastal Carolina. The Keydets fell 82-73 to end their year.

2010-11 VMI 78, Winthrop 73 Coastal Carolina 89, VMI 81

VMI earned its third trip to the conference semifinals in five years with a 78-73 win over Winthrop at Cameron Hall on March I, but succumbed to top-seeded Coastal Carolina 89-81 in Conway, S.C. to end its season. The loss ended the career of Austin Kenon, VMI's all-time leading three-point shooter and #5 all-time leading scorer.

2011-12 VMI 55, Radford 53 VMI 85, Coastal Carolina 68 VMI 75, Winthrop 55 UNC Asheville 80, VMI 64

After earning the #7 seed in a somewhat disappointing regular season, VMI eked out a 55-53 win over Radford to open the 2011-12 Big South Championship. The Keydets then shocked #2 Coastal Carolina, a team that had beaten them by 17 just four days prior, before routing Winthrop to advance to the title game. A second-half UNC Asheville run, however, ended the stunning NCAA bid. It was VMI's third conference finals appearance in six years.

2012-13 VMI 90, Longwood 86 Charleston Southern 71, VMI 65

After grabbing a first-round bye late in the season, the Keydets had the #2 North seed and drew Longwood. A spirited Lancer squad, led by freshman Michael Kessens' 36 points and 16 rebounds (this would be Kessens' only BSC Tourney game, as he would transfer to Alabama the following season), gave the Keydets all they could handle, but BSC POTY Stan Okoye's 31 points and nine rebounds moved the Keydets to the next round. Charleston Southern, however, proved to be too much and the VMI season ended with a 71-65 loss.

Furman 94,VMI 81 **SOUTHERN CONFERENCE** Second Team **■ SOCON PLAYER OF THE YEAR** 1976 VMI 71, Davidson 69 1960 - Norm Halberstadt 1977 - Ron Carter (1924-2003)1961 - Norm Halberstadt VMI 71, App. State 64 1978 - Ron Carter **SOCON STANDINGS** 1962 - Norm Halberstadt VMI 41, Richmond 33 1986 - Gay Elmore (Since Conference Realignment) 1963 - Bill Blair 1987 - Gay Elmore 1977 VMI 88, East Carolina 77 W L Finish VMI 69, App. State 67 (OT) 1965 - Joe Kruszewski 2002 - Jason Conley T953-54 6 6th 1966 - Robin Porter 1978 VMI 95, Davidson 80 1954-55 4 9 8th Marshall 76,VMI 71 1968 - John Kemper, Steve Powers ■ SOCON FRESHMAN OF THE YEAR 1955-56 3 11 9th App. State 73, VMI 63 1969 - John Mitchell 1979 1982 - Mark Vest 1956-57 I0th 13 1980 Furman 87, VMI 75 1971 - Jan Essenburg 1983 - Mike Huffman 1957-58 12 10th 1975 - John Krovic 1981 UTC 89, VMI 63 1984 - Gay Elmore 9th 1958-59 2 11 1976 - Will Bynum 1985 VMI 65, W. Carolina 63 (OT) 1986 - Darrin McDonald 1959-60 3 7th П 1987 - Renard Johnson VMI 71, UTC 69 (OT) 1978 - Dave Montgomery 1960-61 3 П 8th 1980 - Andy Kolesar Marshall 70,VMI 65 1996 - Brent Conley 1961-62 6 8 6th 1986 Davidson 71,VMI 62 1985 - Cedric Wins 2002 - Jason Conley 1962-63 6 10 7th 1987 Davidson 92, VMI 63 1989 - Damon Williams 1963-64 4th 1988 1990 - Ramon Williams VMI 78, Furman 73 ■ SOCON COACH OF THE YEAR 9 1964-65 8th 1991 - Greg Fittz VMI 79, ETSU 60 1977 - Charlie Schmaus 1965-66 П 7th UTC 75, VMI 61 1992 - Lewis Preston, Jonathan Penn 1985 - Marty Fletcher 1966-67 12 9th 1989 1993 - Lewis Preston Furman 81,VMI 73 1995 - Bart Bellairs 1967-68 8 4th VMI 83, UTC 69 1990 1995 - Lawrence Gullette 1968-69 3 П 8th ETSU 99, VMI 94 1997 - Darryl Faulkner ■ SOCON RECORD HOLDERS 1969-70 3 10 8th 1998 - Jason Bell 2003 - Radee Skipworth App. State 100, VMI 72 1991 **Individual Records** 1970-71 7th П 1992 UTC 84, VMI 49 HIGHEST FIELD GOAL PCT. 2 1971-72 10 7th 1993 Furman 76, VMI 51 (GAME) -1972-73 9 8th Lester Johnson, 1.000 (11-11), 1995 MOST REBOUNDS (GAME) -1994 VMI 84, Marshall 62 ■ ALL-SOCON TOURNAMENT TEAM 1973-74 3 9 7th Davidson 71, VMI 61 First Team 1974-75 6 6 4th (tie) 1995 Ga. Southern 94,VMI 71 1962 - Norm Halberstadt Bill Ralph, 31 vs Hampden-Sydney, 1975-76 9 3 2 lst 1996 VMI 91, Furman 89 (OT) 1964 - Bill Blair, Charlie Schmaus 1976-77 8 1st (tie) W. Carolina 97, VMI 93 1966 - Charlie Schmaus 3 1977-78 2nd 1997 VMI 87, Furman 84 (OT) 1975 - Will Bynum **■ SOCON TOURNAMENT RECORDS** 1978-79 8th UTC 84, VMI 62 1976 - Will Bynum, Ron Carter, John **Individual Records** 1979-80 6 10 6th (tie) 1998 The Citadel 77,VMI 66 Krovic **MOST BLOCKED SHOTS** 1980-81 3 13 8th 1999 Furman 57, VMI 49 1977 - Ron Carter, Dave (GAME) 1981-82 15 9th 2000 Wofford 81,VMI 72 Montgomery, John Krovic 6, by Lewis Preston vs. Furman, 1993 9th 1982-83 15 1978 - Ron Carter 2001 Ga. Southern 76,VMI 59 (tied with two others) 1983-84 12 9th MOST ASSISTS (GAME) 2002 The Citadel 80, VMI 70 1985 - Gay Elmore 1984-85 5th (tie) 2003 1988 - Damon Williams, Ramon VMI 62, Furman 56 13, Richard Little vs. Chattanooga, 1985-86 5 П 7th VMI 66, Davidson 60 Williams 1986-87 П 6th Chattanooga 77, VMI 58 1990 - Damon Williams Team Records 1987-88 6 10 7th 2003 - Radee Skipworth **MOST 3-POINT FIELD GOALS** 1988-89 5 9 7th **■ NCAA TOURNAMENT** (GAME) 1989-90 7 4th (tie) First Round - East Regionals 1964 **Second Team** Ì 7, by VMI vs. Western Carolina, 5 1990-91 9 6th Princeton 86 VMI 60 1960 - Norm Halberstadt 1996 1991-92 3 Π 6th (tie) First Round - East Regionals VMI 81 Tennessee 75 1976 1964 - Joe Kruszewski **FEWEST POINTS ALLOWED** 1992-93 3 15 9th 1965 - John Prosser 1977 - Will Bynum 2 1993-94 16 I0th Semifinals - East Regionals 33, by VMI vs. Richmond, 1976 1994-95 6 8 4th North VMI 71 DePaul 66 (OT) 1985 - Cedric Wins, Darren Sawyer. **FEWEST FIELD GOALS** 1995-96 10 4 2nd North Finals - East Regionals ALLOWED (GAME) 12, by VMI vs. Richmond, 1976 Mike Huffman 1996-97 7 4th North Rutgers 91 VMI 75 1988 - Bobby Gardner 1997-98 8 3rd North 1977 First Round - East Regionals 1990 - Ramón Williams **FEWEST FREE THROWS** 7 1998-99 9 4th North 1996 - Brent Conley, Maurice VMI 73 Duquesne 66 ALLOWED (3 GAMES) -1999-00 1 15 6th North Semifinals - East Regionals Kentucky 93 VMI 78 Spencer 16, by VMI, 1976 5th North 2000-01 5 ш 2001-02 5 ш 5th North **■ SOCON TOURNAMENT MVP** 2002-03 3 13 5th North ■ ALL-SOUTHERN CONFERENCE 1976 - Ron Carter First Team 1977 - Dave Montgomery **■ SOCON TOURNAMENT** 1964 - Bill Blair 1985 - Gay Elmore 1954 Richmond 84, VMI 66 1965 - Charlie Schmaus 1955 West Virginia 73, VMI 66 1966 - Charlie Schmaus ■ ALL-SOCON FRESHMAN TEAM West Virginia 90, VMI 83 1960 1976 - Ron Carter 1982 - Mark Vest, Cedric Wins West Virginia 89,VMI 71 VMI 76, Furman 61 1961 1977 - Ron Carter, Will Bynum 1983 - Mike Huffman 1962 1978 - Ron Carter 1984 - Gay Elmore Virginia Tech 70, VMI 66 1980 - Andy Kolesar 1984 - Gay Elmore 1986 - Darrin McDonald Davidson 108,VMI 71 1963 1987 - Renard Johnson, Ramon VMI 77, Furman 73 1964 1985 - Gay Elmore Williams VMI 82, Davidson 81 1986 - Gay Elmore 1989 - Percy Covington VMI 61, GW 56

1992 - Bobby Jones

1995 - Bryan Taueg

1996 - Brent Conley

2002 - Jason Conley

2001 - Radee Skipworth

Johnson

1993 - Lawrence Gullette

1994 - Darryl Faulkner, Warren

Davidson 86, VMI 73

Furman 126, VMI 80

Davidson 88, VMI 77

Richmond 69, VMI 59

VMI 85, Richmond 81

West Virginia 95,VMI 80 Furman 62,VMI 52 Davidson 99,VMI 75 Davidson 72,VMI 46

William & Mary 69,VMI 65

1965

1966

1968

1969

1970

1971

1972

1973

1974

1975

1987 - Gay Elmore

1999 - Jason Bell 2001 - Eric Mann

2002 - Jason Conley

1989 - Ramon Williams

1990 - Damon Williams

1998 - Darryl Faulkner

1996 - Lawrence Gullette

YEAR-BY-YEAR RESULTS

269-189

-		-	-	-	-	-
7	.90	152.	л.	a	n	a

Overall Record: 3-3		
Head Coach: Pete Krebs		
Baltimore YMCA	L	23-25
Staunton Military	W	19-7
Virginia	L	14-33
Randolph-Macon	W	47-19
at Virginia	L	17-23
Virginia Tech	W	15-9

135-116

1909-1910 (2-5)

Overall Record: 2-5		
Head Coach: F.J. Pratt		
Davidson	W	26-17
Virginia	L	17-22
Lynchburg YMCA	L	17-40
Virginia Tech	L	14-37

Staunton Military

at Virginia

Overall Record: 3-5

Tennessee

Virginia Tech

at Staunton Military

19-39 21-56 146-226

21-19

18-35

32-15

1910-1911

Head Coach: J. Mitchell		
Roanoke	W	20-8
St. John's (Md.)	L	11-33
Maryland	L	14-17
Virginia	L	8-35

at Duke 17-52 at Lynchburg YMCA 41-23 140 -222

1911-1912

Overall Record: 6-5 Head Coach: Alpha Brummage

Lynchburg	L	16-35
Emory & Henry	L	21-25
Roanoke	W	33-7
Hampden-Sydney	W	45-10
Guilford	W	18-11
Virginia	L	15-16
Wake Forest	W	23-14
Lynchburg	L	20-52
at Roanoke	W	34-19
at Roanoke YMCA	L	19-39
Roanoke YMCA	W	36-10

280-238

1912-1913

Overall Record: 8-4 Head Coach: Alpha Brummage

rieau Coacii. Alpha bi ullillage		
Lynchburg YMCA	W	24-22
South Carolina	W	26-13
at Roanoke	W	44-6
North Carolina	W	55-6
at St. John's (Md.)	L	10-48
at Georgetown	L	11-26
at Virginia	L	15-38
at Virginia Tech	W	31-13
Duke	W	28-10
George Washington	W	28-12
Virginia Christian	W	48-6
St. John's (Md.)	L	20-24

1913-1914

Overall Record: 6-6 Hoad Coach: W/C Paforty

riead Coacii. VV.C. Naicity		
George Washington	L	14-20
South Carolina	W	38-5
Catholic	L	12-19
Maryland	W	44-5
Kentucky	W	32-18
Elon	L	15-16
Emory & Henry	W	42-7
vs. N.C. State (Neutral)	L	20-29
Wake Forest	W	26-25
vs.Virginia (Neutral)	L	15-51

at North Carolina W 37-29 311-251

1914-1915

Overall Record: 8-2		
Head Coach: F.H. Gaoton		
George Washington	W	20-15
Union Theological Seminary	W	25-15
Roanoke	W	26-23
vs.Virginia (Neutral)	L	18-40
Duke	W	33-15
Emory & Henry	W	39-I
Elon	W	35-15
vs.Virginia Tech (Neutral)	L	21-22
North Carolina	W	28-24
William & Mary	W	24-13

1915-1916

Overall Record: 9-3

	4	40-26
at Virginia Tech	W	25-1
N.C. State	W	46-2
Wake Forest	L	22-4
North Carolina	L	23-2
Duke	W	34-2
Elon	W	47-2
William & Mary	W	45-I
at Virginia	L	26-3
Richmond	W	38-I
George Washington	W	42-I
West Virginia	W	28-1
Virginia Christian	W	64-1
nead Coach: r.m. Gaoton		

1916-1917

Overall Record: 9-5

Head Coach: F.H. Gaoton		
Virginia Christian	W	79-12
Hampden-Sydney	W	20-14
William & Mary	W	42-20
Richmond	W	32-23
Randolph-Macon	W	30-16
West Virginia	W	32-29
Virginia	W	30-19
Duke	L	29-31
N.C. State	W	34-10
at North Carolina	L	22-33
at Duke	L	24-42
at N.C. State	L	22-29
North Carolina	W	47-34
Virginia Tech	L	22-37

1917-1918

465-349

Overall Record: 6-6

O TCI all ItCCOI a. 0 0		
Head Coach: E.C. Abell		
Lynchburg	L	19-27
Hampden-Sydney	W	37-22
vs. Davidson (Neutral)	W	29-12
Elon	L	21-22
at Virginia	L	43-54
William & Mary	W	53-24
Duke	W	51-26
Virginia	L	25-26
Virginia Tech	L	26-31
Tennessee	W	41-19
N.C. State	W	35-18
at Virginia Tech	L	22-29

1918-1919

Overall Record: 8-6		
Head Coach: E.C. Abell		
Roanoke	L	22-2
Randolph-Macon	W	51-13
Virginia Christian	W	75-0
St. John's (Md.)	W	31-19
William & Mary	W	66-
Virginia Tech	W	31-19
at Navy	L	17-39
Davidson	W	60-10

North Carolina	L	28-42
at Virginia	W	33-25
at Virginia Tech	L	20-32
Duke	W	32-19
Virginia	L	25-33
vs.Virginia Tech (Neutral)	L	24-30

1919-1920		
Overall Record: -		
Head Coach: Pinky Spruhan		
Roanoke YMCA	W	54-18
Hampden-Sydney	W	40-2
at Roanoke	W	60-14
Randolph-Macon	W	53-10
Virginia Tech	W	31-25
Auburn	W	45-19
vs. Virginia (Neutral)	W	44-13
West Virginia Wesleyan	W	30-15
at Virginia Tech	L	14-23
St. John's (Md.)	W	36-10
Duke	W	46-13
vs. Virginia Tech (Neutral)	W	28-26
		481-188

1920-1921

Overall Record: 6-		
Head Coach: Pinky Spruhan		
Roanoke YMCA	W	58-15
Roanoke	W	54-11
Lynchburg Elks	W	42-12
Richmond	W	57-18
The Citadel	W	71-8
Virginia Tech	W	45-21
North Carolina	W	38-23
Lynchburg Elks	W	28-27
at Pennsylvania	L	15-40
Florida	W	60-20
St. John's (Md.)	W	33-12
Georgia Tech	W	53-16
vs. Duke (Neutral)	W	66-11
vs.Virginia (Neutral)	W	31-15

1921-1922 (11-7)

N.C. State

at Virginia Tech

vs. Virginia Tech (Neutral)

Overali Record: 11-7		
Head Coach: Pinky Spruhan		
Lynchburg	W	34-14
Emory & Henry	W	35-16
Roanoke Elks	W	49-20
Hampden-Sydney	W	44-8
Virginia Tech	W	30-20
Elon	W	41-18
St. John's (Md.)	W	40-24
Tennessee	W	26-19
Virginia	L	23-25
Kentucky	W	37-32
vs.Virginia Tech (Neutral)	L	25-26
N.C. State	W	25-11
North Carolina	L	26-31
at Virginia	L	17-34
at Catholic	L	27-54
at George Washington	L	20-3 I
at Takola	W	36-29
at VPI	L	19-27
		549-439

Overall Record: 8-6

Head Coach: W.C. Raferty

Washington (Md.)	L	15-26
Lynchburg	W	3-2
Roanoke	W	20-19
Virginia Tech	L	19-22
Randolph-Macon	W	47-9
North Carolina	L	20-26
vs.Virginia (Neutral)	L	8-20
Florida	L	15-19
vs.Virginia Tech (Neutral)	L	16-42

at 2/nembar g 2mb		95-247
at Lynchburg Elks	W	19-13
at Takola	W	18-16
at Virginia Tech	W	21-20
George Washington	W	20-4
South Carolina	W	24-9

1923-1924

515-316

Overall Record: 9-5		
Head Coach: W.C. Raferty		
Virginia Tech	W	22-11
North Carolina	L	25-40
at Virginia	L	23-32
vs.Virginia Tech (Neutral)	W	20-15
Maryland	W	21-12
Bridgewater	L	15-26
Roanoke	W	30-11
Wake Forest	L	14-18
Roanoke Elks	W	26-22
Lynchburg A.C.	W	28-22
William & Mary	W	38-20
at Delaware	W	25-19
Hampden-Sydney	W	23-11
vs. Maryland (Neutral)	L	19-34

329-293

1924-1925

Overall Record: 6-5

Head Coach: W.C. Raferty		
Bridgewater	L	17-19
Wake Forest	W	17-14
Virginia Tech	W	30-29
Lincoln Memorial	W	21-10
at Virginia	L	21-27
Carson-Newman	W	18-16

30-29 21-10 21-27 18-16 North Carolina 19-26 19-27 at Virginia Tech W Hampden-Sydney 26-16 W 40-28 at Roanoke

20-27 248-239

1925-1926

Overall Record: 7-8

45-20

26-11

27-25 749-305

W

W

vs. Mississippi (Neutral)

Head Coach: W.C. Raferty		
Bridgewater	L	17-27
Maryland	L	21-30
Georgia	L	22-30
Lynchburg	W	41-20
at Roanoke	W	26-18
at Richmond	L	16-22
at Virginia Tech	L	18-20
Virginia	L	25-29
Auburn	W	41-25
North Carolina	L	22-39
at Virginia	W	25-17
Carson-Newman	W	25-23
Virginia Tech	W	26-19
Lynchburg	W	33-16
vs. Kentucky (Neutral)	L	25-32
		005 2/7

1926-1927

Overall Record: 3-12

• 10. am 110001 ar 5 . 2		
Head Coach: W.C. Raferty		
Bridgewater	W	31-25
Richmond	L	23-48
Lynchburg	W	38-23
Elon	L	21-23
N.C. State	L	24-30
at Virginia	L	9-17
Virginia Tech	L	30-33
Roanoke	W	32-19
Virginia	L	20-27
Duke	L	19-22
Maryland	L	15-32
South Carolina	L	40-42
at Virginia Tech	L	20-26
at Roanoke	L	18-19
vs. Georgia (Neutral)	L	14-36
		354-422

2013-14 VMI Basketball Fact Book

Head Coach: W.C. Raferty St. John's (Md.) W 26.24	at Virginia vs. William & Mary (Neutral) Virginia Tech at Maryland William & Mary Richmond 1940-1941 all Record: 10-6 I Coach: Jimmy Walker vs. William & Mary (Neutral) North Carolina Maryland Virginia att William & Mary at Richmond N.C. State at Virginia Tech at Virginia Tech Richmond at Maryland at N.C. State at Virginia Tech Richmond at Maryland at N.C. State at Virginia Tech Richmond at Maryland at N.C. State at Vake Forest vs. Washington & Lee (Neutral) South Carolina 1941-1942 all Record: 7-11 I Coach: Jimmy Walker Bridgewater William & Mary vs. Duke (Neutral)	L W W W L W L W W L	33-6 32-4 28-2 24-2 32-4 50-3 25-2 36-5 21-5 61-59 35-4 42-3 43-3 18-2 40-2 40-2 40-2 40-2 33-3 44-4 43-3 36-3 25-59
Ne. Sate L 22-31 Color	at Virginia Tech Richmond at Virginia vs. William & Mary (Neutral) Virginia Tech at Maryland William & Mary Richmond 1940-1941 all Record: 10-6 Coach: Jimmy Walker vs. William & Mary (Neutral) North Carolina Maryland Virginia at William & Mary at Richmond N.C. State at Virginia Virginia Tech at Virginia Tech at Virginia Tech at Virginia Tech at Virginia Tech at Virginia Tech at Walker vs. Washington & Lee (Neutral) South Carolina	W	32-4 28-2 24-2 32-4 50-3 25-2 36-5 21-5 35-4 30-5 64-3 42-3 43-3 18-2 40-2 26-4 40-2 35-3 39-2 41-2 35-3 39-3 39-3 39-3 39-3 39-3 39-3 39-3
Duke	Richmond at Virginia vs. William & Mary (Neutral) Virginia Tech at Maryland William & Mary Richmond 1940-1941 all Record: 10-6 Coach: Jimmy Walker vs. William & Mary (Neutral) North Carolina Maryland Virginia at William & Mary at Richmond N.C. State at Virginia Tech at Virginia Tech Richmond at Maryland at N.C. State at Virginia Tech at Virginia Tech at Virginia Tech at Virginia Tech Richmond at Maryland at N.C. State at Virginia Tech At Maryland at N.C. State at Washington & Lee (Neutral) South Carolina 1941-1942 all Record: 7-11 Coach: Jimmy Walker Bridgewater William & Mary vs. Duke (Neutral)	L L L L L L W W W W W W W W W W L L W W W W L L W W W W W L L W	35-4 30-5 36-5 31-5 61-59 35-4 30-5 64-3 42-3 43-3 18-2 40-2 40-2 40-2 40-3 33-3 39-2 41-2 35-3 35-3 43-3 39-2 41-3 35-3 43-3 39-2 41-3 35-3 43-3 39-2 41-3 41-3 41-3 41-3 41-3 41-3 41-3 41-3
Bridgewater	vs. William & Mary (Neutral) Virginia Tech at Maryland William & Mary Richmond 1940-1941 all Record: 10-6 I Coach: Jimmy Walker vs. William & Mary (Neutral) North Carolina Maryland Virginia att William & Mary at Richmond N.C. State at Virginia Tech at Virginia Tech at Virginia Tech at Virginia Tech at Virginia Tech strichmond at Maryland at N.C. State at Wake Forest vs. Washington & Lee (Neutral) South Carolina 1941-1942 all Record: 7-11 Coach: Jimmy Walker Bridgewater William & Mary vs. Duke (Neutral)	L W L L L W W W W W W W W L W W W L L W W W W L L L W W W W L L W W W W W W W W W W W W W W L L W W W W L L W W W W L L W W W W L L W W W W L L W W W W L L W W W W L L W W W W L L W W W W L L W W W W L L W W W L W W W L L W W W L W W W L L W W W L W W W L W W W L W W W L W W W L W W W L W W W L W W W L W W W L W W W L W W W L W W W L W W W W L W W W W W L W	32-4 50-3 36-5 21-5 61-59 35-4 30-5 64-3 42-3 40-2 26-4 60-5 33-3 39-2 41-2 39-3 44-4 39-3 36-3
Alabama	vs. William & Mary (Neutral) Virginia Tech at Maryland William & Mary Richmond 1940-1941 all Record: 10-6 I Coach: Jimmy Walker vs. William & Mary (Neutral) North Carolina Maryland Virginia att William & Mary at Richmond N.C. State at Virginia Tech at Virginia Tech at Virginia Tech at Virginia Tech at Virginia Tech Sichmond at Maryland at N.C. State at Wake Forest vs. Washington & Lee (Neutral) South Carolina 1941-1942 all Record: 7-11 Coach: Jimmy Walker Bridgewater William & Mary vs. Duke (Neutral)	W	32-4 50-3 36-5 21-5 61-59 35-4 30-5 64-3 42-3 40-2 26-4 60-5 33-3 39-2 41-2 39-3 44-4 39-3 36-3
Maryland	Virginia Tech at Maryland William & Mary Richmond 1940-1941 all Record: 10-6 Coach: Jimmy Walker vs. William & Mary (Neutral) North Carolina Maryland Virginia at William & Mary at Richmond N.C. State at Virginia Tech at Virginia Tech Richmond at Maryland virginia Tech Richmond at Maryland At Wake Forest vs. Washington & Lee (Neutral) South Carolina	L L L W W W L L W W W L L W W W L L L L	25-2 36-5 21-5 61-59 35-4 30-5 64-3 42-3 48-2 40-2 26-4 60-5 33-3 39-2 41-2 41-3 44-4 39-3 36-3
South Carolina L 28-32 at Duke L 24-45 Virginia Tech W 38-36 at N.C. State L 15-29 at Virginia Tech L 18-23 289-458	William & Mary Richmond 1940-1941 all Record: 10-6 Coach: Jimmy Walker vs. William & Mary (Neutral) North Carolina Maryland Virginia at William & Mary at Richmond N.C. State at Virginia Virginia Tech at Virginia Tech at Virginia Tech at Virginia Tech at Washington & Lee (Neutral) South Carolina 1941-1942 all Record: 7-11 Coach: Jimmy Walker Bridgewater William & Mary vs. Duke (Neutral)	L L L W W W L W W W W L L W W W L L W W W L L L W W W W L L W W W W L L W W W W L L W W W L L W W W L L W W W L L W W W L L W W W M L L W W W W	36-5 21-5 61-59 35-4 30-5 64-3 42-3 18-2 40-2 26-4 60-5 33-3 39-2 41-2 39-3 44-4 39-3 36-3
Mirginia Medical College	Richmond 1940-1941 all Record: 10-6 1 Coach: Jimmy Walker vs. William & Mary (Neutral) North Carolina Maryland Virginia at William & Mary at Richmond N.C. State at Virginia Tech at Virginia Tech Richmond at Maryland at N.C. State at Varyland at N.C. State at Varyland at N.C. State at Varyland at N.C. State at Washington & Lee (Neutral) South Carolina 1941-1942 all Record: 7-11 Coach: Jimmy Walker Bridgewater William & Mary vs. Duke (Neutral)	L	35-4 30-5 64-3 42-3 48-2 40-2 26-4 60-3 33-3 39-2 41-2 35-3 44-4 39-3 36-3
Authority Auth	1940-1941 all Record: 10-6 l Coach: Jimmy Walker vs. William & Mary (Neutral) North Carolina Maryland Virginia at William & Mary at Richmond N.C. State at Virginia Tech at Virginia Tech Richmond at Maryland at N.C. State at Wake Forest vs. Washington & Lee (Neutral) South Carolina 1941-1942 all Record: 7-11 l Coach: Jimmy Walker Bridgewater William & Mary vs. Duke (Neutral)	L L W W W L W U L W W W U L	35-4 30-5 64-3 42-3 40-2 26-4 60-5 33-9-2 41-2 35-3 44-4 39-3 36-3
North Carolina L 18-28 1932-1933 1936-1937 1937-1938	all Record: 10-6 Coach: Jimmy Walker vs.William & Mary (Neutral) North Carolina Maryland Viriginia at William & Mary at Richmond N.C. State at Virginia Virginia Tech at Virginia Tech at Virginia Tech at Virginia Tech at Virginia Tech at Virginia Tech at Unginia Tech at Jimmy Maryland at N.C. State at Washington & Lee (Neutral) South Carolina 1941-1942 all Record: 7-11 Coach: Jimmy Walker Bridgewater William & Mary vs. Duke (Neutral)	L W W W L W L W W L	35-4 30-5 64-3 42-3 18-2 40-2 26-4 60-5 33-3 39-2 41-2 35-3 44-4 39-3 36-3
Nirginia L 18-28 N.C. State W 36-29 Sewanee W 44-21 Georgia L 36-47 at Virginia Tech W 29-11 ws. Georgia (Neutral) L 37-46 417-370 A17-370 A17-3	all Record: 10-6 Coach: Jimmy Walker vs.William & Mary (Neutral) North Carolina Maryland Viriginia at William & Mary at Richmond N.C. State at Virginia Virginia Tech at Virginia Tech at Virginia Tech at Virginia Tech at Virginia Tech at Virginia Tech at Unginia Tech at Jimmy Maryland at N.C. State at Washington & Lee (Neutral) South Carolina 1941-1942 all Record: 7-11 Coach: Jimmy Walker Bridgewater William & Mary vs. Duke (Neutral)	L W W L W U W U W W W U W W U U W U U W U	30-5 64-3 42-3 18-2 40-2 26-4 60-5 33-3 39-2 41-2 35-3 44-4 39-3 36-3
N.C. State W 36-29 Sewanee W 44-21 Georgà L 36-47 at Virginia Tech W 29-11 W 25-24 Maryland L 29-56 Maryland L 29-56 Maryland L 29-56 Maryland L 29-56 Maryland L 29-56 Maryland L 29-56 Maryland L 29-36 Maryland L 29-45 M	all Record: 10-6 Coach: Jimmy Walker vs.William & Mary (Neutral) North Carolina Maryland Viriginia at William & Mary at Richmond N.C. State at Virginia Virginia Tech at Virginia Tech at Virginia Tech at Virginia Tech at Virginia Tech at Virginia Tech at Unginia Tech at Jimmy Maryland at N.C. State at Washington & Lee (Neutral) South Carolina 1941-1942 all Record: 7-11 Coach: Jimmy Walker Bridgewater William & Mary vs. Duke (Neutral)	L W W L W U W U W W W U W W U U W U U W U	30-5 64-3 42-3 18-2 40-2 26-4 60-5 33-3 39-2 41-2 35-3 44-4 39-3 36-3
North Carolina L 23-34 Coverall Record: 4-10	Coach: Jimmy Walker vs. William & Mary (Neutral) North Carolina Maryland Virginia at William & Mary at Richmond N.C. State at Virginia Virginia Tech at Virginia Tech at Virginia Tech at Virginia Tech at Virginia Tech at Waryland at N.C. State at Washe Forest vs. Washington & Lee (Neutral) South Carolina 1941-1942 all Record: 7-11 Coach: Jimmy Walker Bridgewater William & Mary vs. Duke (Neutral)	L W W L W U W U W W W U W W U U W U U W U	30-5 64-3 42-3 18-2 40-2 26-4 60-5 33-3 39-2 41-2 35-3 44-4 39-3 36-3
Accorgin L 36-47 St. John's (Md.) W 26-24 Maryland W 30-29 St. John's (Md.) W 26-24 Maryland W 30-29 St. John's (Md.) W 26-25 Mirginia Tech L 37-40 St. John's (Md.) W 26-25 Mirginia Tech L 37-40 St. John's (Md.) W 26-25 Mirginia Tech L 34-38 St. John's (Md.) L 25-32 Mirginia Tech L 34-38 St. John's (Md.) L 25-32 Mirginia Tech L 34-38 St. John's (Md.) L 25-32 Mirginia Tech L 32-49 Mirginia Tech L 32-49 Mirginia Tech L 32-49 Mirginia Tech L 32-49 Mirginia Tech L 32-49 Mirginia Tech L 32-49 Mirginia Tech L 32-49 Mirginia Tech L 32-49 Mirginia Tech L 27-30 At Virginia Tech L 27-30 At	vs.William & Mary (Neutral) North Carolina Maryland Virginia at William & Mary at Richmond N.C. State at Virginia Virginia Tech at Virginia Tech Richmond at N.C. State at Virginia Tech Richmond at Maryland at N.C. State at Waryland at N.C. State at Washington & Lee (Neutral) South Carolina 1941-1942 all Record: 7-11 L'Oach: Jimmy Walker Bridgewater William & Mary vs. Duke (Neutral)	L W W L W U W U W W W U W W U U W U U W U	30-5 64-3 42-3 18-2 40-2 26-4 60-5 33-3 39-2 41-2 35-3 44-4 39-3 36-3
Agrical Part	North Carolina Maryland Virginia at William & Mary at Richmond N.C. State at Virginia Virginia Tech at Virginia Tech at Virginia Tech at Virginia Tech Richmond at Maryland at N.C. State at Wake Forest vs. Washington & Lee (Neutral) South Carolina 1941-1942 all Record: 7-11 I Coach: Jimmy Walker Bridgewater William & Mary vs. Duke (Neutral)	L W W L W U W U W W W U W W U U W U U W U	30-5 64-3 42-3 18-2 40-2 26-4 60-5 33-3 39-2 41-2 35-3 44-4 39-3 36-3
South Carolina L 37-46 South Carolina L 37-50 South Carolina	Maryland Virginia at William & Mary at Richmond N.C. State at Virginia Virginia Tech at Virginia Tech Richmond at Maryland at N.C. State at V.S. State at V.S. State at Varginia Tech Richmond at Maryland at N.C. State at Vake Forest vs. Washington & Lee (Neutral) South Carolina 1941-1942 all Record: 7-11 I Coach: Jimmy Walker Bridgewater William & Mary vs. Duke (Neutral)	W W U U W U W W U W W U W W U U U U U U	64-3 42-3 43-3 18-2 40-2 26-4 60-5 33-3 39-2 41-2 35-3 44-4 39-3 36-3
Virginia Virginia	Virginia at William & Mary at Richmond N.C. State at Virginia Virginia Tech at Virginia Tech Richmond at Maryland at N.C. State at Wake Forest vs. Washington & Lee (Neutral) South Carolina 1941-1942 all Record: 7-11 I Coach: Jimmy Walker Bridgewater William & Mary vs. Duke (Neutral)	W W L W W W W L W U W U U W U U U U U U	42-3 43-3 18-2 40-2 26-4 60-5 33-3 39-2 41-2 35-3 44-4 39-3 36-3
1928-1929	at William & Mary at Richmond N.C. State at Virginia Virginia Tech at Virginia Tech Richmond at Maryland at N.C. State at Wake Forest vs. Washington & Lee (Neutral) South Carolina 1941-1942 all Record: 7-11 I Coach: Jimmy Walker Bridgewater William & Mary vs. Duke (Neutral)	W L W W L W W L L W D L L W D M L W D M L L W D M L L W D M L L M D M D M D M D M D M D M D M D	43-3 18-2 40-2 26-4 60-5 33-3 39-2 41-2 35-3 44-4 39-3 36-3
A	at Richmond N.C. State at Virginia Virginia Tech at Virginia Tech Richmond at Maryland at N.C. State at Wake Forest vs. Washington & Lee (Neutral) South Carolina 1941-1942 all Record: 7-11 I Coach: Jimmy Walker Bridgewater William & Mary vs. Duke (Neutral)	L W L W W W L W	18-2 40-2 26-4 60-5 33-3 39-2 41-2 35-3 44-4 39-3 36-3
North Carolina L 17-36 A 17-36	N.C. State at Virginia Virginia Tech at Virginia Tech Richmond at Maryland at N.C. State at Wake Forest vs. Washington & Lee (Neutral) South Carolina 1941-1942 all Record: 7-11 Coach: Jimmy Walker Bridgewater William & Mary vs. Duke (Neutral)	W L W W L W D W L W D W L L W D W L L W D W L L W D W L L W D W D	40-2 26-4 60-5 33-3 39-2 41-2 35-3 44-4 39-3 36-3
Bridgewater	at Virginia Virginia Tech at Virginia Tech Richmond at Maryland at N.C. State at Wake Forest vs. Washington & Lee (Neutral) South Carolina 1941-1942 all Record: 7-11 I Coach: Jimmy Walker Bridgewater William & Mary vs. Duke (Neutral)	L W W W L W	26-4 60-5 33-3 39-2 41-2 35-3 44-4 39-3 36-3
Duke L 15-3 Sich mond L 27-35 Elon W 41-25 At Nary L 21-27 at Naryland L 27-30 at Virginia Tech L 23-37 At Virginia Tech L 23-37 At North Carolina L 21-27 At North Carolina L 21-27 At North Carolina L 21-27 At North Carolina L 20-34 At North Carolina	Virginia Tech at Virginia Tech Richmond at Maryland at N.C. State at Wake Forest vs. Washington & Lee (Neutral) South Carolina 1941-1942 all Record: 7-11 I Coach: Jimmy Walker Bridgewater William & Mary vs. Duke (Neutral)	W W W L W) W	60-5 33-3 39-2 41-2 35-3 44-4 39-3 36-3
Seorgia L 22-34 N.C. State L 24-39 At Maryland L 28-45 At Maryland L 29-45 At Virginia Tech L 23-33 At Virginia Tech L 23-33 At Virginia Tech L 23-33 At North Carolina L 23-37 At North Carolina L 23-37 At North Carolina L 19-32 At North Carolina L 19-32 At Richmond L 27-45 At Virginia Tech L 23-37 At North Carolina L 19-32 At North Carolina L 19-32 At North Carolina L 19-32 At Richmond L 27-45 At Virginia Tech L 23-37 At North Carolina L 19-32 At Virginia L 23-37 At North Carolina L 19-32 At North Carolina L 19-32 At North Carolina L 19-32 At Richmond L 27-45 At Virginia Tech L 20-34 At Virginia Tech L 20-34 At Virginia L 20-34 At North Carolina L 19-32 At North Carolina L 11-37 At Richmond L 20-34 At North Carolina L 17-31 At Richmond L 20-34 At North Carolina L 20-34 At North C	at Virginia Tech Richmond at Maryland at N.C. State at Wake Forest vs. Washington & Lee (Neutral) South Carolina 1941-1942 all Record: 7-11 Coach: Jimmy Walker Bridgewater William & Mary vs. Duke (Neutral)	W W L W) W	33-3 39-2 41-2 35-3 44-4 39-3 36-3
William & Mary L 21-27 at Navy L 19-51 at North Carolina L 32-44 at Nirginia Tech L 23-33 at Virginia Tech L 23-33 Davidson W 38-37 Virginia L 23-37 at North Carolina L 19-31 at North Carolina L 23-37 at North Carolina L 19-31 at North Carolina L 23-37 at North Carolina L 19-31 at Virginia Tech L 23-37 at North Carolina L 19-31 at Virginia Tech L 23-37 at North Carolina L 19-31 at Virginia Tech L 23-37 at North Carolina L 19-32 at Virginia Tech L 23-37 at North Carolina L 19-32 at Virginia Tech L 23-37 at North Carolina L 19-32 at Virginia Tech L 20-34 at Virginia Tech L 20-34 at Virginia Tech L 20-34 at Virginia	Richmond at Maryland at N.C. State at Wake Forest vs. Washington & Lee (Neutral) South Carolina 1941-1942 all Record: 7-11 I Coach: Jimmy Walker Bridgewater William & Mary vs. Duke (Neutral)	W W L W	39-2 41-2 35-3 44-4 39-3 36-3
Nignia lech W 42-19 at Navy L 19-51 at Navy L 19-51 at North Carolina L 32-41 at Virginia L 27-30 at Virginia L 23-37 at N.C. State L 23-37 at North Carolina L 19-32 at Virginia W 32-19 at North Carolina L 30-38 at Virginia W 35-33 at North Carolina L 19-32 at Virginia W 35-33 at North Carolina L 19-32 at Virginia W 35-33 at North Carolina L 11-37 william & Mary W 29-25 at Virginia Tech L 31-32 at Virginia Tech L 31-32 at Virginia Tech L 30-38 below the solution of the solution o	at Maryland at N.C. State at Wake Forest vs. Washington & Lee (Neutral) South Carolina 1941-1942 all Record: 7-11 Coach: Jimmy Walker Bridgewater William & Mary vs. Duke (Neutral)	W L W) W L	41-2 35-3 44-4 39-3 36-3
Act North Carolina L 29-25 at Maryland L 29-45 at Virginia L 29-45 At Virginia L 29-45 At Virginia L 29-45 At Virginia L 29-45 At Virginia L 29-45 At Virginia L 29-45 At Virginia L 29-45 At Virginia L 2	at N.C. State at Wake Forest vs. Washington & Lee (Neutral) South Carolina 1941-1942 all Record: 7-11 Coach: Jimmy Walker Bridgewater William & Mary vs. Duke (Neutral)	L W) W L	35-3 44-4 39-3 36-3
Activing Activity	at Wake Forest vs. Washington & Lee (Neutral) South Carolina 1941-1942 all Record: 7-11 I Coach: Jimmy Walker Bridgewater William & Mary vs. Duke (Neutral)	W) W L	44-4 39-3 36-3
Maryland	vs.Washington & Lee (Neutral) South Carolina 1941-1942 all Record: 7-11 I Coach: Jimmy Walker Bridgewater William & Mary vs. Duke (Neutral)) W L	39-3 36-3
Activity Activity	South Carolina 1941-1942 all Record: 7-11 Coach: Jimmy Walker Bridgewater William & Mary vs. Duke (Neutral)	L	36-3
Davidson	1941-1942 all Record: 7-11 I Coach: Jimmy Walker Bridgewater William & Mary vs. Duke (Neutral)		
Virginia L 23-37 at N.C. State L 32-42 at North Carolina L 19-32 392-378 Toyon Carolina L 19-32 392-378 Toyon Carolina L 19-32 Toyon Carolina L 19-32 Toyon Carolina L 19-32 Toyon Carolina L 19-32 Toyon Carolina L 19-32 Toyon Carolina L 19-37	all Record: 7-11 Coach: Jimmy Walker Bridgewater William & Mary vs. Duke (Neutral)	62	25-59
At N.C. State L 32-42 at North Carolina L 19-32 392-378 Taylor 1929-1930	all Record: 7-11 Coach: Jimmy Walker Bridgewater William & Mary vs. Duke (Neutral)		
Act North Carolina L 19-32 St. John's (Md.) L 21-29 St. John's (Md.) L 21	all Record: 7-11 Coach: Jimmy Walker Bridgewater William & Mary vs. Duke (Neutral)		
North Carolina L 18-38 Head Coach: J. Elmore	Coach: Jimmy Walker Bridgewater William & Mary vs. Duke (Neutral)		
North Carolina L 11-37 1929-1930 Tight 1929-1930 Tig	Bridgewater William & Mary vs. Duke (Neutral)		
1929-1930	William & Mary vs. Duke (Neutral)		
Act North Carolina L 17-31 17-	vs. Duke (Neutral)	W	67-3
Head Coach: W.C. Raferty		L .	42-4
Hampden-Sydney		L	47-5
Bridgewater W 32-30 Duke L 32-45 Virginia L 20-31		W	57-3
St. John's (Md.) L 25-32 William & Mary W 23-19 at Virginia Tech L 25-28 N.C. State L 22-29 at Maryland L 27-36 Richmond L 34-38 Virginia W 34-26 at Navy L 19-31 at Maryland L 33-43 at Virginia Tech L 35-39 Richmond L 19-37 at Navy L 32-46	Virginia	L	21-2
N.C. State	at North Carolina	L .	28-4
Virginia W 34-26 at Navy L 19-31 at Navy L 33-43 at Virginia Tech L 35-39 Richmond L 19-37 at Navy L 32-46	Wake Forest	L	43-4
at Virginia Tech L 35-39 Richmond L 19-37 at Navy L 32-46	at Maryland	W	46-4
Richmond L 17-37 North Carolina L 22.49	Wake Forest	L	34-6
	at Virginia Tech	W	26-2
Virginia lech VV 43-26	Virginia Tech Furman	W	43-4
Servance L 2231 at virginia VV 20-25	at Richmond	L	43-3 29-4
355-452	at William & Mary	L	32-3
Tial yiard	at Virginia	W	49-3
130T1333	George Washington	W	36-3
Overall Record: 5-14	at Maryland	1	36-3
at Maryland L 23-39 Tennessee L 20-28 Scheber (Md.) W 20-19 Tennessee L 20-28 Tennessee L 20-28 Tennessee L 20-28 Tennessee L 20-28 Tennessee L 20-28 Tennessee L 20-28 Tennessee L 20-28 Tennessee L 20-28 Tennessee L 20-28	at George Washington	L	32-4
St. John's (Fid.)	at George Washington		11-72
at maryland L 24-37		,,	11-72
at Ivay	1942-1943		
North Carolina L 17-21	all Record: 8-8		
Virginia L 27-55	I Coach: Pooley Hubert		
Virginia lecii VV 40-23	William & Mary	W	41-3
32. Johns (1.14.) L 23.22 at Duke VV 32-27	Duke	T.	43-4
at South Carollia L 20-36	Virginia Tech	W	43-3
VVIIII A TIATY L Z3-Z7	Maryland	w	35-3
Duke L 21-20		W	39-2
acting from the control of the contr	at North Carolina	L	35-3
at virginia L 20-27	Richmond	ī	27-3
Richmond E 37-33		W	42-3
at North Carolina L 20-33	George Washington	Ľ	39-4
VVIIIIdill X Tidi y L 30-73	at William & Mary	W	41-3
at Normond E 30-17	at Richmond	W	48-3
at viii L ZT-ZJ (M/II) 0 M (M/II) 4F 2I		L	35-3
William & Mary L 28-29 448-575 at Villiam & Mary VV 45-31 Sewanee W 45-28 at Richmond W 37-36	at Maryland	W	36-3
5011410	at George Washington	L	45-6
1303-1300	at Navy	L	37-4
at North Carolina L 21-30 Overall Record: 3-14	vs. Duke (Neutral)	L	41-5
408 407 11 1 6 1 1 114	.s. Dunc (1 4cuti ai)		27-63
408-497 Head Coach: N/A 1939-1940		02	
1931-1932 at Maryland L 29-44 1939-1940			
1931-1932 at Maryland L 29-44 at Navy L 23-37 Overall Record: 3-12	1943-1944		
1931-1932 at Maryland L 29-44 1939-1940 Overall Record: 0-14 at Navy L 23-37 Maryland L 32-53 Head Coach: Jimmy Walker	1943-1944 all Record: 0-14		
at Maryland L 29-44 1939-1940 Overall Record: 3-12 Overall Record: 0-14 Maryland L 32-53 Head Coach: Jimmy Walker Head Coach: W.C. Raferty William & Mary W 41-37 Davidson L 31-32 Overall Record: 3-12	all Record: 0-14		
at Maryland L 29-44 1939-1940 1931-1932 Overall Record: 0-14 Maryland L 32-33 Head Coach: Jimmy Walker Head Coach: W.C. Raferty William & Marry W 41-37 Davidson L 31-32 Overall Record: 3-12 St. John's (Md.) L 6-25 Virginia Tech L 26-31 Davidson L 31-32 Overall Record: 3-12 Virginia Tech L 26-31 Davidson L 31-32 Overall Record: 3-12	all Record: 0-14 I Coach: Joe Daher	ı	
At Maryland L 29-44 29	all Record: 0-14 I Coach: Joe Daher at Woodrow Wilson Hospital		25-2
At Maryland L 29-44 29	all Record: 0-14 I Coach: Joe Daher at Woodrow Wilson Hospital Virginia	L L	

36-43

at Virginia	1	16-58	Richmond	W	61-54	1951-1952				1954-1955		
Virginia Tech	<u> </u>	20-46	at Virginia	L	47-61	1951-1952 Overall Record: 3-21			0		Cor. 4	L_Q /Q+I-
at Emory & Henry	L	38-51	at Roanoke	L	43-55	Head Coach: Bill O'Hara				rall Record: 8-15 So d Coach: Chuck Noe	con: 4	1-9 (8th
at Virginia Tech	ī	17-39	George Washington	ī	45-51	Roanoke	1	56-58	Пеа	Hampden-Sydney	W	83-74
Ashford General Hospital	L	35-42	Roanoke	L	37-49	at William & Mary	ī	53-80		Lynchburg	w	83-6
Ashford General Hospital	L	36-42	William & Mary	L	52-53	at Wake Forest		56-75		at Tennessee	L	46-78
Woodrow Wilson Hospital	L	30-36	vs. N.C. State (Neutral)	L	47-90	at Duke	L	45-102		at East Tennessee State	L	62-83
Maryland	L	29-31	at Virginia Tech	L	51-59	at Maryland	L	39-57		at Richmond	L	74-94
Apprentice	L	32-52		94	1-1128	at Connecticut	L	47-63		at Virginia	ī	84-106
at Richmond	L	19-65				at Connecticut	L	55-74		at George Washington	L	52-104
		380-620	1948-1949			at Morris Harvey	ī	55-78		Richmond Professional Inst.	w	87-64
			Overall Record: 3-16			at Virginia	Ĺ	60-89		at West Virginia	Ľ	59-7
1944-1945			Head Coach: Frank Summers			George Washington	L	62-77		William & Mary	L	65-88
Overall Record: 2-10			William & Mary	L	54-77	at Richmond	W	78-67		West Virginia	L	77-10
Head Coach: Joe Daher			George Washington	ī	45-71	Norfolk NAS	W	76-71		Virginia	L	72-87
Lynchburg	W	47-10	at Richmond	W	65-52	at Navy	L	54-59		at Hampden-Sydney	W	66-58
Virginia	L	24-43	at William & Mary	L	37-75	at Furman	L	76-80		at Davidson	L	65-68
at Maryland	ī	28-46	Virginia	ī	47-63	at West Virginia	L	66-91		at The Citadel	W	78-59
at Hampden-Sydney	ī	23-46	Roanoke	ī	39-52	at Davis & Elkins	L	59-76		Richmond	L	54-78
at William & Mary	ī	24-43	at Roanoke	ī	37-48	at George Washington	L	60-75		at William & Mary	L	65-89
at Richmond	Ť	29-55	at Maryland	ī	45-53	at Maryland	L	46-64		Virginia Tech	W	76-74
vs. West Virginia (Neutral)	ī	27-68	Furman	W	68-66					<u> </u>		
at Virginia Tech	L	29-42	at Virginia Tech	L	53-66	Virginia Tech	<u>L</u>	54-73		at West Virginia Tech	L L	74-119
at Virginia lech	<u> </u>	35-52	Davidson	L	31-51	Virginia West Virginia		80-86 49-84		at Virginia Tech The Citadel	W	70-78 88-62
Maryland	W	35-32	Clemson	L	43-64		L					
Hampden-Sydney	L	25-42	Richmond	W	70-51	William & Mary	L	71-86		Davidson	W	73-5
Virginia Tech	L	34-57	at Virginia	L	52-65	Richmond	L \A'	64-77		West Virginia *	L	66-7
virginia lecii		34-57	at Virginia at Quantico Marines	L	49-65	at Virginia Tech	W	56-53				19-182
		300-331				4050 40		7-1795	*- Sc	outhern Conference Tournam	ent	
1945-1946			at West Virginia Virginia Tech	L L	48-96 48-59	1952-19 9 Overall Record: 5-19	3 3			40FF 40FC		
Overall Record: - 0				L	55-70	Head Coach: Chuck Noe			_	1955-1956		
			at Maryland			George Washington	L	66-87			Con: 3-	II (9th
Head Coach: Jay McWilliams		20. 47	at George Washington	L	52-69 7-1213	Lynchburg	W	61-53		d Coach: Jack Null		
Marine Institute	L	28-47		93	7-1213	Virginia	- **	62-69		at Hampden-Sydney	W	55-52
Richmond	W	30-28	4040 4050			Maryland	L	37-54		at East Tennessee State	L	58-104
at Hampden-Sydney	L	30-33	1949-1950			Roanoke	W	72-66		at Richmond	L	54-96
at Virginia Tech	L	28-58	Overall Record: 4-17			at George Washington	1	64-98		vs. Roanoke !	L	71-75
Virginia	L	20-51	Head Coach: Bill O'Hara			North Carolina	L	62-79	DI7	at George Washington \$	L	54-106
Virginia Tech	L	24-48	Camp Meade	L	52-67	at Virginia	L	78-89	D29	vs. Denver &	L	75-84
at Virginia	L	19-56	Norfolk NAS	L	66-83	at William & Mary	L	64-88	D30	vs. Boston College &	L	70-72
at George Washington	L	25-48	at Quantico Marines	L	65-68	Richmond	L	65-75		at West Virginia	L	65-89
William & Mary	L	28-39	at Navy	L	26-76	at Duke	- L	55-78]13	Hampden-Sydney	L	63-75
at Richmond	L	22-51	Virginia	L	55-78	at North Carolina	L	58-97	J14	George Washington	L	48-73
at William & Mary	L	32-60	William & Mary	L	43-68	Hampden-Sydney	W	76-46]17	William & Mary	L	72-8
		286-519	Virginia Tech	L	41-73	at Lynchburg	W	69-62	J28	Virginia	L	77-78
			at Richmond	W	72-64	William & Mary	L	54-88	130	at West Virginia %	L	67-103
1946-1947			at Maryland	L	53-65	at Marshall	- L	73-83	,	at The Citadel	W	76-59
Overall Record: 4-15			at George Washington	L	72-83	at West Virginia	ī	63-98		at Davidson	W	86-73
Head Coach: Lloyd Roberts			at Roanoke	W	60-59	at Virginia Tech	L	67-83	F8	Virginia Tech	Ľ	56-64
Cedarville	W	62-47	Maryland	W	62-61	at Maryland	ī	41-67	FII	at William & Mary	L	78-89
Fort Belvoir	W	55-51	at Wake Forest	L	57-74	at Richmond	-	76-87	F16	Richmond	L	68-90
Quantico Marines	Ť	51-54	at Davidson	ī	47-68	at Roanoke	ī	74-77	FI8		i	91-107
Langley Field	W	55-43	at Furman	ī	55-58	West Virginia	L	70-94		at Virginia	W	
	Ľ			ī	62-70	at Virginia Tech	W	90-64	F21	The Citadel		90-59
at Virginia Virginia Tech	_ <u>L</u>	47-62 52-53	Richmond	<u> </u>	64-71	at East Tennessee State	1	52-70	F23	Davidson	L	73-79
	-		at Virginia			at Last lennessee state	15/	19-1852	F25	at Virginia Tech	L	56-9
Maryland		50-64	at William & Mary	L	57-74		, ,		F27	at Roanoke	L	76-79
George Washington	L	44-53	Clemson	L \A/	73-83	1953-1954				BL 1: 5	157	79-1882
Richmond	<u>L</u>	52-60	Roanoke	W	58-56		oCon: 6	-7 (6th)		me Played in Staunton, Va.		
Wake Forest	L	44-54	at Virginia Tech	L ,	58-78	Head Coach: Chuck Noe		. (521)		ame Played in Arlington, Va.		
Clemson	W	64-63		119	8-1477	Lynchburg	W	79-43		ame Played in Fayetteville, V		
William & Mary	L	56-63	4050 4054			Hampden-Sydney	W	81-65	%- G	ame Played in Bluefield, W.V	a.	
at Virginia Tech	L	41-47	1950-1951			Davidson	W	69-59				
at Hampden-Sydney	L	48-65	Overall Record: 3-18 Head Coach: Bill O'Hara			at Richmond	L	62-75		1956-1957		
			mean Coach: Bill () Hara						Ove		on: I-I	3 (10th
at Richmond	Ĺ	51-53		1	44 51	George Washington	L	50-66				
at Richmond at William & Mary	L	32-66	Norfolk NAS	L	44-51	George Washington at William & Mary	L L	67-71		d Coach: Jack Null		
at Richmond at William & Mary at George Washington	Ĺ	32-66 48-81	Norfolk NAS at Roanoke	L	51-74					d Coach: Jack Null at West Virginia	L	
at Richmond at William & Mary at George Washington at Maryland	L	32-66 48-81 45-53	Norfolk NAS at Roanoke Duke	L L	51-74 66-86	at William & Mary	L	67-71	Hea		L L	
at Richmond at William & Mary at George Washington	L L L	32-66 48-81 45-53 37-59	Norfolk NAS at Roanoke Duke Wake Forest	L L	51-74 66-86 60-68	at William & Mary at West Virginia Wesleyan	L	67-71 81-84	Hea DI	at West Virginia		79-9
at Richmond at William & Mary at George Washington at Maryland	L L L	32-66 48-81 45-53	Norfolk NAS at Roanoke Duke Wake Forest at West Virginia Tech	L L L	51-74 66-86 60-68 69-76	at William & Mary at West Virginia Wesleyan at Hampden-Sydney	L L	67-71 81-84 60-65	DI D4	at West Virginia Virginia at Tennessee	L	79-9 60-8
at Richmond at William & Mary at George Washington at Maryland Virginia	L L L	32-66 48-81 45-53 37-59	Norfolk NAS at Roanoke Duke Wake Forest at West Virginia Tech at Morris Harvey	L L L	51-74 66-86 60-68 69-76 60-71	at William & Mary at West Virginia Wesleyan at Hampden-Sydney West Virginia Wesleyan	L L W	67-71 81-84 60-65 72-64	DI D4 D8 D12	at West Virginia Virginia at Tennessee	L L	79-9 60-8 81-6
at Richmond at William & Mary at George Washington at Maryland	L L L	32-66 48-81 45-53 37-59	Norfolk NAS at Roanoke Duke Wake Forest at West Virginia Tech at Morris Harvey George Washington	L L L L	51-74 66-86 60-68 69-76 60-71 56-79	at William & Mary at West Virginia Wesleyan at Hampden-Sydney West Virginia Wesleyan at Lynchburg	L L W	67-71 81-84 60-65 72-64 97-57	DI D4 D8 D12	at West Virginia Virginia at Tennessee Randolph-Macon at Richmond	L L W	79-9 60-8 81-6 68-8
at Richmond at William & Mary at George Washington at Maryland Virginia	L L L	32-66 48-81 45-53 37-59	Norfolk NAS at Roanoke Duke Wake Forest at West Virginia Tech at Morris Harvey George Washington Richmond	L L L L	51-74 66-86 60-68 69-76 60-71 56-79 56-64	at William & Mary at West Virginia Wesleyan at Hampden-Sydney West Virginia Wesleyan at Lynchburg Virginia	L L W W	67-71 81-84 60-65 72-64 97-57 76-78	DI D4 D8 D12 D16	at West Virginia Virginia at Tennessee Randolph-Macon	L L W L	79-9 60-8 81-6 68-8 63-7
at Richmond at William & Mary at George Washington at Maryland Virginia 1947-1948 Overall Record: 3-17	L L L	32-66 48-81 45-53 37-59	Norfolk NAS at Roanoke Duke Wake Forest at West Virginia Tech at Morris Harvey George Washington Richmond at Virginia		51-74 66-86 60-68 69-76 60-71 56-79 56-64 47-50	at William & Mary at West Virginia Wesleyan at Hampden-Sydney West Virginia Wesleyan at Lynchburg Virginia at The Citadel	L L L W	67-71 81-84 60-65 72-64 97-57 76-78 77-57	DI D4 D8 D12 D16	at West Virginia Virginia at Tennessee Randolph-Macon at Richmond at George Washington @ vs. LSU #	L W L L	79-9 60-8 81-6 68-8 63-7 67-8
at Richmond at William & Mary at George Washington at Maryland Virginia 1947-1948 Overall Record: 3-17 Head Coach: Frank Summers	L L L	32-66 48-81 45-53 37-59 234-1091	Norfolk NAS at Roanoke Duke Wake Forest at West Virginia Tech at Morris Harvey George Washington Richmond at Virginia at Richmond	L L L L	51-74 66-86 60-68 69-76 60-71 56-79 56-64 47-50 53-52	at William & Mary at West Virginia Wesleyan at Hampden-Sydney West Virginia Wesleyan at Lynchburg Virginia at The Citadel at Davidson	L L W W L	67-71 81-84 60-65 72-64 97-57 76-78 77-57 63-75	D1 D4 D8 D12 D16 D27 D28	at West Virginia Virginia at Tennessee Randolph-Macon at Richmond at George Washington @ vs. LSU # vs. Furman #	L W L L L L-ot	79-9 60-8 81-6 68-8 63-7 67-8 79-8
at Richmond at William & Mary at George Washington at Maryland Virginia 1947-1948 Overall Record: 3-17 Head Coach: Frank Summers Lynchburg	L L L	32-66 48-81 45-53 37-59 234-1091	Norfolk NAS at Roanoke Duke Wake Forest at West Virginia Tech at Morris Harvey George Washington Richmond at Virginia at Richmond Virginia	L L L L L L W	51-74 66-86 60-68 69-76 60-71 56-79 56-64 47-50 53-52 49-60	at William & Mary at West Virginia Wesleyan at Hampden-Sydney West Virginia Wesleyan at Lynchburg Virginia at The Citadel at Davidson William & Mary	L L W W L W	67-71 81-84 60-65 72-64 97-57 76-78 77-57 63-75 81-62	D1 D4 D8 D12 D16 D27 D28	at West Virginia Virginia at Tennessee Randolph-Macon at Richmond at George Washington @ vs. LSU # vs. Furman # vs. Hardin-Simmons #	L W L L L L-ot	79-9 60-8 81-6 68-8 63-7 67-8 79-8 45-7
at Richmond at William & Mary at George Washington at Maryland Virginia 1947-1948 Overall Record: 3-17 Head Coach: Frank Summers Lynchburg at George Washington	L L L L	32-66 48-81 45-53 37-59 ?34-1091 54-34 40-59	Norfolk NAS at Roanoke Duke Wake Forest at West Virginia Tech at Morris Harvey George Washington Richmond at Virginia at Richmond Virginia West Virginia	L L L L L L L L	51-74 66-86 60-68 69-76 60-71 56-79 56-64 47-50 53-52 49-60 67-99	at William & Mary at West Virginia Wesleyan at Hampden-Sydney West Virginia Wesleyan at Lynchburg Virginia at The Citadel at Davidson William & Mary Virginia Tech	L L W W L W	67-71 81-84 60-65 72-64 97-57 76-78 77-57 63-75 81-62 82-78	D1 D4 D8 D12 D16 D27 D28	at West Virginia Virginia at Tennessee Randolph-Macon at Richmond at George Washington @ vs. LSU # vs. Furman # vs. Hardin-Simmons # Roanoke	L W L L L L-ot U	79-9 60-8 81-6 68-8 63-7 67-8 79-8 45-7 69-6
at Richmond at William & Mary at George Washington at Maryland Virginia 1947-1948 Overall Record: 3-17 Head Coach: Frank Summers Lynchburg at George Washington Bridgewater	L L L L V	32-66 48-81 45-53 37-59 234-1091 54-34 40-59 72-32	Norfolk NAS at Roanoke Duke Wake Forest at West Virginia Tech at Morris Harvey George Washington Richmond at Virginia at Richmond Virginia West Virginia at Quantico Marines	L L L L L L L L	51-74 66-86 60-68 69-76 60-71 56-79 56-64 47-50 53-52 49-60 67-99 39-62	at William & Mary at West Virginia Wesleyan at Hampden-Sydney West Virginia Wesleyan at Lynchburg Virginia at The Citadel at Davidson William & Mary Virginia Tech at West Virginia	L L L W W L W L	67-71 81-84 60-65 72-64 97-57 76-78 77-57 63-75 81-62 82-78 56-81	D1 D4 D8 D12 D16 D27 D28	at West Virginia Virginia at Tennessee Randolph-Macon at Richmond at George Washington @ vs. LSU # vs. Furman # vs. Hardin-Simmons # Roanoke The Citadel	L L W L L L U U L L L-ot L U L	79-9 60-8 81-6 68-8 63-7 67-8 79-8 45-7 69-6 71-8
at Richmond at William & Mary at George Washington at Maryland Virginia 1947-1948 Overall Record: 3-17 Head Coach: Frank Summers Lynchburg at George Washington Bridgewater Maryland	L L L L V L W L	32-66 48-81 45-53 37-59 934-1091 54-34 40-59 72-32 46-53	Norfolk NAS at Roanoke Duke Wake Forest at West Virginia Tech at Morris Harvey George Washington Richmond at Virginia at Richmond Virginia West Virginia at Quantico Marines at Virginia Tech	L L L L L L L L L	51-74 66-86 60-68 69-76 60-71 56-79 56-64 47-50 53-52 49-60 67-99 39-62 60-85	at William & Mary at West Virginia Wesleyan at Hampden-Sydney West Virginia Wesleyan at Lynchburg Virginia at The Citadel at Davidson William & Mary Virginia Tech at West Virginia Richmond at Virginia	L L L W W L W L W	67-71 81-84 60-65 72-64 97-57 76-78 77-57 63-75 81-62 82-78 56-81 76-94 80-99	D1 D4 D8 D12 D16 D27 D28 D30 J5 J7 J9	at West Virginia Virginia at Tennessee Randolph-Macon at Richmond at George Washington @ vs. LSU # vs. Furman # vs. Hardin-Simmons # Roanoke The Citadel at Navy	L L U L L L-ot L L L L L L L L L L L L L L L L L L L	79-9 60-8 81-6 68-8 63-7 67-8 79-8 45-7 69-6 71-8 57-8
at Richmond at William & Mary at George Washington at Maryland Virginia 1947-1948 Overall Record: 3-17 Head Coach: Frank Summers Lynchburg at George Washington Bridgewater Maryland at William & Mary	L L L L L W L	32-66 48-81 45-53 37-59 34-1091 54-34 40-59 72-32 46-53 39-53	Norfolk NAS at Roanoke Duke Wake Forest at West Virginia Tech at Morris Harvey George Washington Richmond at Virginia at Richmond Virginia West Virginia at Quantico Marines at Virginia	L L L L L L L L L L L	51-74 66-86 60-68 69-76 60-71 56-79 56-64 47-50 53-52 49-60 67-99 39-62 60-85 41-46	at William & Mary at West Virginia Wesleyan at Hampden-Sydney West Virginia Wesleyan at Lynchburg Virginia at The Citadel at Davidson William & Mary Virginia Tech at West Virginia Richmond at Virginia West Virginia Tech	L L W W L W L L W W L W W L W W L L W	67-71 81-84 60-65 72-64 97-57 76-78 77-57 63-75 81-62 82-78 56-81 76-94 80-99 79-75	D1 D4 D8 D12 D16 D27 D28	at West Virginia Virginia at Tennessee Randolph-Macon at Richmond at George Washington @ vs. LSU # vs. Furman # vs. Hardin-Simmons # Roanoke The Citadel at Navy at Hampden-Sydney	L L W L L L-ot L U L L L L L L L L L L L L L L L L L	79-9 60-8 81-6 68-8 63-7 67-8 79-8 45-7 69-6 71-8 57-8 83-9
at Richmond at William & Mary at George Washington at Maryland Virginia 1947-1948 Overall Record: 3-17 Head Coach: Frank Summers Lynchburg at George Washington Bridgewater Maryland at William & Mary Richmond	L L L W L L L L L L	32-66 48-81 45-53 37-59 34-1091 54-34 40-59 72-32 46-53 39-53 34-50	Norfolk NAS at Roanoke Duke Wake Forest at West Virginia Tech at Morris Harvey George Washington Richmond at Virginia at Richmond Virginia West Virginia at Quantico Marines at Virginia Tech Maryland at William & Mary	L L L L L L L L L L L L L L L L L L L	51-74 66-86 60-68 69-76 60-71 56-79 56-64 47-50 53-52 49-60 67-99 39-62 60-85 41-46 67-87	at William & Mary at West Virginia Wesleyan at Hampden-Sydney West Virginia Wesleyan at Lynchburg Virginia at The Citadel at Davidson William & Mary Virginia Tech at West Virginia Richmond at Virginia West Virginia Tech The Citadel	L L L W W L W L W	67-71 81-84 60-65 72-64 97-57 76-78 77-57 63-75 81-62 82-78 80-99 79-75 91-55	D1 D4 D8 D12 D16 D27 D28 D30 J5 J7 J9 J13	at West Virginia Virginia at Tennessee Randolph-Macon at Richmond at George Washington @ vs. LSU # vs. Furman # vs. Hardin-Simmons # Roanoke The Citadel at Navy at Hampden-Sydney Presbyterian	L L W L L L-ot L L W L W	79-96 60-8- 81-66 68-8 63-7: 67-86 79-8 45-7: 69-6 71-8 57-8: 83-9.
at Richmond at William & Mary at George Washington at Maryland Virginia 1947-1948 Overall Record: 3-17 Head Coach: Frank Summers Lynchburg at George Washington Bridgewater Maryland at William & Mary Richmond Virginia	L L L W L L L L L L	32-66 48-81 45-53 37-59 934-1091 54-34 40-59 72-32 46-53 39-53 39-53 35-56	Norfolk NAS at Roanoke Duke Wake Forest at West Virginia Tech at Morris Harvey George Washington Richmond at Virginia at Richmond Virginia West Virginia at Quantico Marines at Virginia Tech Maryland at William & Mary Furman	L L L L L L L L L L L L L L L L L L L	51-74 66-86 60-68 69-76 60-71 56-79 56-64 47-50 53-52 49-60 67-99 39-62 60-85 41-46 67-87 68-70	at William & Mary at West Virginia Wesleyan at Hampden-Sydney West Virginia Wesleyan at Lynchburg Virginia at The Citadel at Davidson William & Mary Virginia Tech at West Virginia Richmond at Virginia West Virginia Tech The Citadel	L L L W W L W L W U U W L W U U U U U U	67-71 81-84 60-65 72-64 97-57 76-78 77-57 63-75 81-62 82-78 56-81 76-94 80-99 79-75 91-55 74-117	DI D4 D8 D12 D16 D27 D28 D30 J5 J7 J9 J13	at West Virginia Virginia at Tennessee Randolph-Macon at Richmond at George Washington @ vs. LSU # vs. Furman # vs. Hardin-Simmons # Roanoke The Citadel at Navy at Hampden-Sydney Presbyterian George Washington	L L W L L L-ot L U L L L L L L L L L L L L L L L L L	79-9(60-8- 81-6(68-8) 63-77 67-8(79-8 45-77 69-6(71-8 57-8; 83-9; 94-8; 54-76
at Richmond at William & Mary at George Washington at Maryland Virginia 1947-1948 Overall Record: 3-17 Head Coach: Frank Summers Lynchburg at George Washington Bridgewater Maryland at William & Mary Richmond Virginia at Maryland	L L L L L L L L L L L L L L L L L L L	32-66 48-81 45-53 37-59 934-1091 54-34 40-59 72-32 46-53 39-53 34-50 35-56 48-63	Norfolk NAS at Roanoke Duke Wake Forest at West Virginia Tech at Morris Harvey George Washington Richmond at Virginia at Richmond Virginia West Virginia at Quantico Marines at Virginia Tech Maryland at William & Mary Furman Davidson	L L L L L L L L L L L L L L L L L L L	51-74 66-86 60-68 69-76 60-71 56-79 56-64 47-50 53-52 49-60 67-99 39-62 60-85 41-46 67-87 68-70 87-74	at William & Mary at West Virginia Wesleyan at Hampden-Sydney West Virginia Wesleyan at Lynchburg Virginia at The Citadel at Davidson William & Mary Virginia Tech at West Virginia Richmond at Virginia West Virginia Tech The Citadel	L L W W L W L L W W L W W L W W L L W	67-71 81-84 60-65 72-64 97-57 76-78 77-57 63-75 81-62 82-78 56-81 76-94 80-99 79-75 91-55 74-117 64-63	D1 D4 D8 D12 D16 D27 D28 D30 J5 J7 J9 J13	at West Virginia Virginia at Tennessee Randolph-Macon at Richmond at George Washington @ vs. LSU # vs. Furman # vs. Hardin-Simmons # Roanoke The Citadel at Navy at Hampden-Sydney Presbyterian George Washington at Virginia	L L L L-ot L L L L L L L L L L L L L L L L L L L	47-7 79-90 60-84 81-66 68-85 63-77 67-86 45-75 69-65 71-8 57-82 83-93 94-87 54-78
at Richmond at William & Mary at George Washington at Maryland Virginia 1947-1948 Overall Record: 3-17 Head Coach: Frank Summers Lynchburg at George Washington Bridgewater Maryland at William & Mary Richmond Virginia	L L L W L L L L L L	32-66 48-81 45-53 37-59 934-1091 54-34 40-59 72-32 46-53 39-53 39-53 35-56	Norfolk NAS at Roanoke Duke Wake Forest at West Virginia Tech at Morris Harvey George Washington Richmond at Virginia at Richmond Virginia West Virginia at Quantico Marines at Virginia Tech Maryland at William & Mary Furman	L L L L L L L L L L L L L L L L L L L	51-74 66-86 60-68 69-76 60-71 56-79 56-64 47-50 53-52 49-60 67-99 39-62 60-85 41-46 67-87 68-70	at William & Mary at West Virginia Wesleyan at Hampden-Sydney West Virginia Wesleyan at Lynchburg Virginia at The Citadel at Davidson William & Mary Virginia Tech at West Virginia Richmond at Virginia West Virginia Tech The Citadel	L L W W L L W W L L L W W L L L W L L L W W L L L L W L L L L W L L L L L W L L L L W L L L L W L L L L L W L L L L L W L	67-71 81-84 60-65 72-64 97-57 76-78 77-57 63-75 81-62 82-78 56-81 76-94 80-99 79-75 91-55 74-117	DI D4 D8 D12 D16 D27 D28 D30 J5 J7 J9 J13	at West Virginia Virginia at Tennessee Randolph-Macon at Richmond at George Washington @ vs. LSU # vs. Furman # vs. Hardin-Simmons # Roanoke The Citadel at Navy at Hampden-Sydney Presbyterian George Washington	L L W L L L-ot L U U L L L L L L L L L L L L L L L L	79-90 60-84 81-66 68-85 63-72 67-88 79-81 45-75 69-63 71-81 57-82 83-93 94-87

46-65

1218-1471

*- Southern Conference Tournament

Virginia Tech

at Davidson

53-63

54-55

at Maryland

at West Virginia %

at The Citadel

57-89

F4

2013-14 VMI Basketball Fact Book

F9	at Davidson	L	56-66
	at Roanoke	L	67-82
FI4	at William & Mary	L	66-83
FI8	William & Mary	L	58-65
	Richmond	L	68-76
F22	at Virginia Tech	L	42-80
	Virginia Tech	L	70-82

@- Game Played in Fort Myer, Va.

#- Louisiana Invitational Tourn. in Shreveport, La. %- Game Played in Bluefield, W.Va.

1957-1958

T301-T300					
Ove	Overall Record: 4-17 SoCon: 1-12 (10th)				
Hea	Head Coach: Jack Null				
D2	at West Virginia	L	50-109		
D4	Hampden-Sydney	W	77-73		
D7	at Memphis	L	58-72		
	at Vanderbilt	L	74-105		
DI2	Roanoke	W-ot	82-77		
	at Richmond	L	59-65		
J4	Davidson	L	52-56		
JH	Virginia Tech	L	63-86		
	Richmond	W	66-62		
	at Navy	L	51-80		
J20	at Randolph-Macon	W	68-52		
FI	Virginia	L	69-79		
F8	at The Citadel	L	63-77		
	at Davidson	L	65-76		
	at West Virginia	L	58-104		
FI4	William & Mary ^	L	61-79		
FI7	The Citadel	L	54-86		
FI9	at Roanoke	L	68-73		
	at William & Mary	L	78-96		
	George Washington	L	59-92		
	at Virginia Tech	L	82-99		
1357-1698					

^- Game Played in Waynesboro, Va.

1958-1959

Overall Record: 5-13 Head Coach: L.F. Miller		SoCon: 2-1	I (9th)	
D2	at West Virginia %	L	71-82	
	at Bridgewater	W	63-54	
DI0	at Hampden-Sydney	W	84-65	
	at Richmond	L	39-82	
	at William & Mary	L	69-82	
	Roanoke	W	81-63	
JIO	at The Citadel	L	36-47	
J12	at Davidson	L	70-75	
	at George Washington@	L	63-79	
	Hampden-Sydney	L	68-78	
	Virginia Tech	W	81-78	
	Richmond	L	61-70	
	William & Mary	L	60-86	
	The Citadel	L	46-47	
	Davidson	W	64-60	
	at Virginia	L	66-85	
	at West Virginia	L	55-99	
	Virginia Tech	L	60-118	
	1137-1311			

%- Game Played in Bluefield, W.Va. @- Game Played in Fort Myer, Va.

1959-1960

		•			
Ove	Overall Record: 4-16 SoCon: 3-11 (7th)				
Head	Coach: L.F. Miller				
D3	William & Mary	L	78-79		
D5	at Bridgewater	L	68-70		
D8	George Washington	L	77-90		
DI0	Hampden-Sydney	W-3ot	108-96		
DI4	at West Virginia	L	76-91		
DI8	at Kentucky Wesleyan #	L	90-102		
DI9	vs. Middle Tennessee #	L	61-74		
J6	Virginia	L	71-83		
J 9	at The Citadel	L	53-74		
JH	at Davidson	W	70-38		
JI6	at Richmond	W-ot	77-76		
JI9	Virginia Tech	L-ot	9395		
FI	at West Virginia	L	71-101		
F5	The Citadel	L	45-76		
F9	Davidson	W	72-60		
FII	at George Washington	L	78-95		
FI2	at William & Mary	L	67-89		

F15 Richmond L 58-64 F19 at Virginia Tech L 71-100 F25 West Virginia * L 83-90 1467-1643

#- All-America Tourn. in Owensboro, Ky.
*Southern Conference Tourn. in Richmond, Va.

1960-1961

Overall Record: 5-17		SoCon: 3-11 (8th)	
Head Coach: L.F. Miller			
DI	at Kentucky	L	56-72
D3	at Pennsylvania	L	80-84
D8	Davidson	W	72-68
DI0	at William & Mary	L	58-66
DI3	at Virginia	W	75-63
DI7	George Washington	L	86-90
D29	at Richmond #	L	90-100
D30	vs.Virginia#	L	68-76
J5	at West Virginia	L	72-87
J7	The Citadel	L	69-70
JI2	at Virginia Tech	L	63-78
J14	at Richmond	L	62-69
J17	at George Washington	W	93-77
J28	Bucknell	W	101-79
J3 I	West Virginia %	L	91-102
F4	at Davidson	L	79-88
F6	Virginia Tech	L	85-86
F8	at The Citadel	L	83-91
FI7	William & Mary	L	77-86
F21	Richmond	W	78-75
F25	at Morris Harvey	L	85-88
M2	West Virginia*	L	71-89
1694-1784			

#Richmond Invitational in Richmond, Va. %- Game Played in Bluefield, W.Va. *Southern Conference Tourn. in Richmond, Va.

1961-1962

Overall Record: 9-11		SoCon: 6-8 (6th)			
Head	Head Coach: L.F. Miller				
D2	at Clemson	L	84-87		
D5	at West Virginia	L	56-90		
D9	Davidson	W	84-60		
DI4	at George Washington	L	85-105		
D29	vs. George Washington #	W	75-67		
D30	vs. Georgetown #	L	59-67		
J3	at West Virginia	L	79-101		
J6	Virginia Tech	L	75-97		
JIO	The Citadel	W-ot	71-69		
JI3	at Richmond	L	52-72		
J16	William & Mary	W	74-71		
J3 I	George Washington	W	80-72		
F3	at The Citadel	W	73-70		
F7	Richmond	L-ot	81-82		
FI0	at Davidson	W	68-66		
FI4	at Virginia Tech	L	71-85		
FI7	at William & Mary	L	84-102		
F24	at Marshall	W	76-65		
MI	Furman *	W	76-61		
M2	Virginia Tech *	L	66-70		
	1469-1559				

#- Richmond Invitational in Richmond, Va.

*- Southern Conference Tournament

1962-1963

Overall Record: 6-15		SoCon: 6-10 (7th)				
Head	Head Coach: L.F. Miller					
DI	East Carolina	L	66-76			
D4	West Virginia!	L	74-100			
D8	at Davidson	L	62-64			
DII	George Washington	W	74-73			
DI5	Furman	W	88-68			
J3	at West Virginia	L	74-86			
J5	The Citadel	W	106-71			
J8	at Virginia Tech	L	70-74			
JH	Richmond	W	79-77			
J15	at William & Mary	L	71-80			
J26	at Marshall	L	82-98			
J28	Clemson	L	58-68			
FI	Virginia Tech	L	66-77			
F5	at George Washington	L	69-81			
F8	Davidson	L	57-64			
FII	at Furman	L	85-91			
FI2	at The Citadel	W-ot	70-65			

FI5	William & Mary	L	65-75
F20	at Richmond	W	85-60
F23	at N.C. State	L	72-88
F28	Davidson *	L	69-108

1552-1644 *- Southern Conference Tourn. in Richmond, Va. !- Game Played in Charleston, W. Va.

1963-1964

Southern Conference Champions

Overall Record: 2- 2		SoCon:	7-7 (4th)			
Head	Head Coach: L.F. Miller					
N30	at N.C. State	L	57-69			
D2	at Tennessee	L	59-71			
D6	William & Mary	L	51-56			
DI0	at George Washington	W	80-75			
DI3	at West Virginia	W	68-64			
DI5	Furman	W	64-51			
D20	at Clemson	L	80-100			
D31	at Vanderbilt	L	71-87			
J4	Florida State	W	83-72			
J7	Davidson	L	58-70			
J9	at West Virginia	L	73-75			
J28	East Carolina	W	86-78			
FI	at Davidson	L	91-129			
F4	George Washington	W	94-75			
F8	at Richmond	L	90-96			
FII	The Citadel	W	89-88			
FI5	at William & Mary	W	70-65			
FI8	Richmond	W	98-83			
F2I	at The Citadel	L	77-79			
F22	at Furman	L	64-70			
F27	vs. Furman *	W	77-73			
F28	vs. Davidson *	W	82-81			
ΜI	vs. George Washington *	W	61-56			
M9	Princeton #	L	60-86			
			70 1050			

*- Southern Conference Tourn. in Charlotte, N.C. #- NCAA East Regional in Philadelphia, Pa.

1964-1965

Ove	rall Record: 8-13	SoCon: 5	-9 (8th)			
Head	Head Coach: Gary McPherson					
D2	at Florida	L	59-68			
D3	at Florida State	L	72-76			
D9	Virginia	W	95-75			
DII	West Virginia!	L	73-79			
D15	at Davidson	L	69-91			
DI7	at William & Mary	L	63-66			
D29	at Centenary #	W	91-86			
D30	vs. Arkansas #	W	72-70			
J2	at George Washington	L	62-70			
J4	The Citadel	W	71-70			
J6	at West Virginia	L	79-87			
JI2	at Richmond	L	65-71			
JI8	at Georgia Tech	L	71-82			
J30	at Furman	W	98-83			
F2	Davidson	L	78-84			
F5	at The Citadel	L	72-84			
F6	at Furman	W	69-67			
FI0	William & Mary	W	61-57			
FI6	Richmond	L	80-81			
FI8	George Washington	W	87-79			
F25	Davidson *	L	73-86			
1560-1612						

!- Game Played in Charleston, W. Va. #- Gulf South Classic in Shreveport, La.

*- Southern Conference Tourn. in Charlotte, N.C.

1965-1966

	T302-T	300		
Overall Record: 5-18 SoCon: 5-11 (7th)				
Head	d Coach: Gary McPher	rson		
DI	West Virginia!	L	58-69	
D4	Richmond	L	73-77	
D8	at West Virginia	L	75-93	
DI4	Davidson	L	64-67	
DI7	at Centenary #	L	77-78	
DI8	vs. LSU#	L	70-73	
D20	vs. Florida State +	L	64-65	
D21	vs. Columbia +	L	73-80	
J3	at George Washington	n W	97-74	
J8	William & Mary	W	89-74	
JIO	Furman	W	90-83	
113	at Richmond	L	88-103	

		170	
F24	West Virginia *	L	80-95
FI9	at Virginia	L	65-79
FI5	at Furman	L	72-73
FI4	at The Citadel	L	69-71
FI2	at William & Mary	L	67-94
F8	The Citadel	W	80-77
F5	George Washington	W	109-92
FI	at Davidson	L	84-97
<u>j</u> 29	East Carolina	L	80-93
]17	at East Carolina	L	85-87
J15	at Georgia Tech	L	73-86

!- Game Played in Charleston, W. Va.

#- Gulf South Classic in Shreveport, La.

+- Tampa Invitational in Tampa, Fla.

*- Southern Conference Tourn. in Charlotte, N.C.

1966-1967

Overall Record: 5-16		SoCon: 4-12 (9th)	
Hea	d Coach: Gary McPherso	n	
DI	at N.C. State	L	58-67
D3	Richmond	L	74-76
D7	at West Virginia	L	75-99
DI0	Furman	W	105-96
DI3	Davidson	L	80-82
D20	at Richmond	L	65-89
D28	at Arkansas State #	L	71-81
D29	vs. Kent State #	W-ot	66-63
J7	at East Carolina	L	72-79
JH	George Washington	L	62-65
J14	Wake Forest	L	70-71
J16	West Virginia!	L	77-91
J28	East Carolina	W	68-67
J30	George Washington @	L	66-71
F3	The Citadel	L	70-73
F7	at William & Mary	L	57-64
FII	at Furman	W	71-57
FI3	at The Citadel	L-4ot	78-81
FI7	William & Mary	W	81-67
F21	at Davidson	L	69-73
F24	Samford	L	71-81

1558-1672

#- Arkansas State Invitational in Jonesboro, Ark. !- Game Played in Charleston, W. Va.

@- Game Played in Fort Myer, Va.

1967-1968

Ove	Overall Record: 9-12 SoCon: 8-7 (4th)			
Hea	d Coach: Gary McPherson		(')	
D2	at Davidson	L	73-80	
D4	at Samford	L	79-80	
D7	Virginia	L	79-84	
DII	Furman	W	83-80	
D16	Old Dominion	W	96-88	
D20	at William & Mary	L	82-96	
D22	at West Virginia	L	57-77	
J3	West Virginia ~	W	92-90	
J6	at Wake Forest	L	60-92	
J9	Richmond	W	91-85	
J27	George Washington	W	70-58	
J30	at Georgia Tech	L	70-90	
F2	The Citadel	W	81-67	
F5	William & Mary	W	68-62	
F7	George Washington @	L	59-60	
FI0	at Furman	L	73-76	
FI2	at The Citadel	W	87-77	
FI5	East Carolina	W	69-64	
FI7	at Richmond	L	76-86	
F24	at East Carolina	L	68-79	
F29	Furman *	L	52-62	
1565-1637				

~- Game Played in Beckley, W. Va.

@- Game Played in Fort Myer, Va.

 $*Southern\ Conference\ Tourn.\ in\ Charlotte,\ N.C.$

1968-1969

Overall Record: 5-18 SoCon: 3-11 (8th)			
Head	d Coach: Gary McPherso	on	
N30	at Davidson	L	72-82
D2	at The Citadel	L	70-88
D5	Furman	W	83-55
DI0	at George Washington	L	72-83
DI9	Richmond #	L	80-90
D27	Utah +	L	75-83
D28	Rutgers +	L	72-79
D30	at Indiana State	L	53-73
J8	West Virginia!	L	65-68
JII	Richmond	L	74-89
J15	at West Virginia	W	87-84
JI8	Davidson	L	64-66
J20	East Carolina	L	75-83
J25	at Furman	L	68-71
J27	Old Dominion	W	99-93
J30	William & Mary	W	72-71
F5	Georgia Tech \$	L	74-87
F8	at Richmond	L	88-104
FIO	The Citadel	L	77-79
FI5	at William & Mary	L	78-83
FI8	George Washington	W	90-86
F22	at East Carolina	L	62-78
F27	Davidson *	L	75-99

1725-1874

- #- Big 5 Tournament in Salem, Va.
- +- Utah Classic in Salt Lake City, Utah
- !- Game Played in Beckley, W. Va.
- \$- Game Played in Salem, Va.
- *- Southern Conference Tourn. in Charlotte, N.C.

1969-1970

Ove	rall Record: 6-19	SoCon: 3-	10 (8th)		
Head	Head Coach: Mike Schuler				
DI	Atlantic Christian	W	82-76		
D3	at Navy	L	66-71		
D6	at George Washington	L	78-80		
DI0	at Virginia	L	44-65		
D18	vs.William & Mary #	L	64-75		
D20	vs. Richmond #	L	61-69		
D29	vs. Stetson +	L	61-62		
D30	vs. Florida Southern +	W	66-60		
J5	at Old Dominion	L	72-94		
J8	at Davidson	L	52-95		
JIO	at East Carolina	L	66-108		
JI3	Richmond	W	71-70		
J17	at The Citadel	L	70-84		
J21	Roanoke	L	79-90		
J24	Wofford	W	78-64		
J29	Old Dominion	L	55-90		
J3 I	East Carolina	L	49-63		
F2	George Washington	L	79-107		
F5	Furman	W	67-66		
FI0	William & Mary	W	74-68		
FI4	at William & Mary	L	58-77		
FI7	The Citadel	L	61-68		
FI9	at Richmond	L	54-78		
F2I	at Furman	L	52-53		
F26	Davidson *	L	46-72		

- 1605-1905 #- Big 5 Tournament in Hampton, Va.
- +- Gold Coast Classic in West Palm Beach, Fla.
- *- Southern Conference Tourn. in Charlotte, N.C.

1970-1971

	TO LO-TO LT			
Ove	rall Record: 1-25	SoCon: -	I (7th)	
Head	d Coach: Mike Schuler			
DI	vs.Virginia #	L	52-81	
D3	vs. Richmond #	L	57-75	
D5	at Army	L	47-82	
D7	Old Dominion	L	85-94	
DI9	at William & Mary	L	49-75	
D23	at Toledo	L	46-79	
J2	at Furman	L	68-93	
J4	at South Alabama +	L	67-80	
J6	vs.Trinity +	L	70-95	
J9	East Carolina	L	63-71	
JI2	Gardner-Webb	L	72-95	
JI6	The Citadel	L-ot	64-66	
J20	Roanoke	L	73-96	
J23	at Old Dominion	L	56-95	

		162	6-2125
M4	William & Mary *	L	65-69
F24	at Davidson	L	64-109
F20	at Richmond	L	77-93
FI6	William & Mary	L	69-85
FI3	Furman	L	79-88
FI0	at Navy	L	47-65
F8	Richmond	W	73-63
F4	at The Citadel	L	65-91
F2	Davidson	L	39-70
J30	at East Carolina	L	67-78
J27	George Washington	L	67-78
J25	Eastern Illinois	L	45-59

#- Big 5 Tournament in Hampton, Va.

Overall Record: 6-19

- +- Senior Bowl Tournament in Mobile, Ala.
- *- Southern Conference Tourn. in Charlotte, N.C.

1971-1972

SoCon: 2-10 (7th)

0 10	an necord. 0-17	30Con. 2-10 (7th)	
Hea	d Coach: Mike Schuler		
DI	West Virginia Wesleyan	W 95-78	
D4	Atlantic Christian	L-ot 101-105	
DII	at Richmond	L 61-73	
D20	vs.Virginia #	L 51-93	
D21	vs.Virginia Tech #	W 57-56	
J3	at Roanoke	L 69-96	
J5	at Eastern Illinois	L 71-111	
J8	at East Carolina	L 57-62	
JIO	Old Dominion	L 82-96	
JI2	Wofford	W 80-63	
JI5	The Citadel	L-ot 62-68	
JI8	Davidson	L 57-73	
J20	at George Washington	L 66-104	
J22	Furman	L 62-97	
J25	at William & Mary	L 59-76	
J29	East Carolina	L 56-66	
FI	at Ohio	L 60-98	
F3	at Davidson	L 61-84	
F7	Roanoke	L 66-87	
FI2	at Furman	L 66-104	
FI4	at The Citadel	L 60-87	
FI6	West Virginia Tech	W 68-59	
F22	William & Mary	W-ot 37-35	
F24	Richmond	W-2ot 79-74	
M2	Furman *	L 80-126	
	1663-2071		

- #- Big 5 Tournament in Roanoke, Va.
- *- Southern Conference Tourn. in Greenville, S.C.

1972-1973

Overall Record: 7-19		SoCon: 3	8-9 (8th)
Head	d Coach: Bill Blair		
D2	Hampden-Sydney	W	95-81
D4	George Washington	L	73-85
D6	at Virginia	L	67-85
D9	Richmond	W	71-60
DI8	at Texas A&M-Corpus Chri	sti L	50-57
D20	at Rice	L	56-72
D22	at New Mexico State #	L	57-86
D23	vs. Xavier #	W	60-59
J3	at Wake Forest	L	57-71
J6	at East Carolina	L	63-81
JI0	Roanoke	L	55-56
JI3	Appalachian State	W	82-68
JI8	Furman	L	49-86
J20	West Virginia Tech	W	87-60
J27	East Carolina	L	45-71
J29	The Citadel	L	67-69
J3 I	at William & Mary	L	59-77
F3	at Roanoke	L	58-66
F6	Davidson	L	88-105
FI0	at Furman	L	60-94
FI2	at The Citadel	L	62-75
FI5	Morris Harvey	L +	60-65
FI7	at Old Dominion	L	56-72
F20	William & Mary	W	66-64
F22	at Richmond	L	84-113
MI	Davidson *	L	77-88
1623-2123			

- +- Forfeited because of ineligible player
- #- New Mexico State Invit. in Las Cruces, N.M. *- Southern Conference Tourn. in Richmond, Va.

1973-1974

1973-1974			
Overall Record: 6-18 SoCon: 3-9 (7th)			
Head	d Coach: Bill Blair		
DI	at Virginia Tech	L	51-62
D3	Hampden-Sydney	W	89-54
D5	West Virginia Tech	L	48-49
D8	at Appalachian State	W	74-65
DI2	James Madison	W	58-54
DI5	Towson	L	65-66
D28	at Arkansas #	L	86-96
D29	vs. Connecticut #	L	78-80
J5	at Davidson	L	62-76
J10	Salem	W	85-82
JI2	East Carolina	L	58-59
J14	The Citadel	W	70-63
]19	Loyola (Md.)	L	69-71
J22	at William & Mary	L	68-85
J26	at East Carolina	L	55-57
J29	Richmond	L	65-81
F2	at Dayton	L	60-76
F6	William & Mary	L	65-67
F9	at Richmond	L	78-84
FI3	Appalachian State	W	62-59
FI6	at Furman	L	66-80
FI8	at The Citadel	L	47-65
F2 I	Shepherd	L	76-85
F27	at Richmond *	L	59-69
		159	4-1685

#- Razorback Classic in Little Rock, Ark. *- Southern Conference Tournament

1974-1975			
Ove	rall Record: 13-13	SoCon: 6-6	(T-4th)
Head	d Coach: Bill Blair		
N30	Virginia Tech	L	64-96
D5	at Appalachian State	W	98-81
DI0	at East Carolina	L	68-73
DI4	Richmond	L	90-95
J4	at Middle Tennessee	L	89-93
J6	at South Alabama #	L	96-116
<u>J</u> 7	vs. Louisiana Tech #	L	73-85
JH	at Richmond	W	98-95
JI3	The Citadel	W	108-101
J15	Christopher Newport	W	86-66
JI8	Towson	W	67-65
J20	Bethany	W	72-43
J22	William & Mary	W	71-69
J25	East Carolina	L	80-82
J27	Appalachian State	W	73-55
J30	Shepherd	W	96-83
F3	at George Washington	L	79-90
F5	Bridgewater	W	51-37
F8	at The Citadel	W	82-68
FII	Davidson	L-20	t 93-94
FI5	Old Dominion	L	69-84
FI9	at William & Mary	L-ot	66-67
F22	Furman	L	68-80
F26	Virginia Wesleyan	W	99-68
MI	at Richmond *	W	85-81
M5	at Furman *	L	81-94

2104-2061

#- Senior Bowl Tournament in Mobile, Ala. *- Southern Conference Tournament

1975-1976 **Southern Conference Champions** NCAA East Region Finalists

Overall Record: 22-10 SoCon: 9-3 (1st			9-3 (Ist)	
Head	d Coach: Bill Blair			
N29	Lebanon Valley	W	92-70	
DI	Liberty	W	106-58	
D3	at James Madison	L	76-82	
D6	East Carolina	W	73-56	
D8	Georgia Tech	W	68-53	
DII	Radford	W	112-65	
DI3	Richmond	W	65-60	
D29	at Indiana State #	L	60-88	
D30	vs. Pacific #	W	72-59	
J3	Virginia ^	L	63-74	
J7	at Furman	W	82-67	
JIO	Salem	W	108-84	
JI2	at The Citadel	L	74-78	
JI5	at Old Dominion	L	70-72	

MI8	vs. DePaul +	W-ot	71-66
MI3	vs. Tennessee @	W	81-75
M3	vs. Richmond *	W	41-33
M2	vs. Appalachian State *	W	71-64
F28	Davidson!	W	71-69
F24	Southern Wesleyan	W	85-48
F21	Appalachian State	W	78-74
FI8	at Richmond	W	74-67
FI4	The Citadel	W	76-59
FII	at Davidson	W	92-76
F7	at William & Mary	L	62-68
F5	Southeastern	W	97-57
F2	at Georgia Tech	L	56-66
J29	Wisconsin Green Bay	L-ot	74-76
J24	at East Carolina	W	74-60
J2 I	William & Mary	W	84-78
J17	at Appalachian State	L	67-71

^- Game Played in Roanoke, Va.

#- Indiana Hall of Fame Classic in Terre Haute, Ind. !- Southern Conference Tourn. in Lexington, Va.

- *- Southern Conference Tourn. in Greenville, S.C. @- NCAA Eastern Regionals in Charlotte, N.C.
- +- NCAA Eastern Regionals in Greensboro, N.C.

1976-1977 **Southern Conference Champions** NCAA East Region Semifinalists

Over	rall Record: 26-4	SoCon: 8-2	(T-Ist)
Head	d Coach: Charlie Schmau	ıs	
N26	vs. James Madison #	W	85-77
N27	at Virginia #	L	50-55
D4	at East Carolina	W	78-67
D8	Radford	W	74-52
DII	Old Dominion	W	62-60
D28	vs. Tulane!	W	75-66
D29	vs. California!	W	73-71
D30	at Oklahoma City!	W	69-58
J5	Roanoke	W	73-57
j8	Emory & Henry	W	107-71
]10	Appalachian State	W	74-54
]12	William & Mary	W	92-79
<u> </u>	at The Citadel	W	68-62
<u>j</u> 20	at Richmond	W	88-79
J22	East Carolina	W	67-58
J24	Southern Wesleyan	W	104-97
 J29	The Citadel	W	88-70
]31	Furman	W	99-86
F2	Hampden-Sydney	W	94-78
F7	Marshall @	W	97-90
F9	Morris Harvey	W	98-84
FI2	Richmond	W	92-87
FI4	Davidson	W	83-68
FI6	at William & Mary	L	84-86
FI9	at Appalachian State	L	58-62
F22	Randolph-Macon	W	81-75
F26	vs. East Carolina *	W	88-77
M2	vs. Appalachian State *	W-ot	69-67
MI2	Duquesne +	W	73-66
MI7	Kentucky &	L	78-93
		242	1-2152
	V TO 60 . 61		

#- U.Va. Tipoff in Charlottesville, Va.

!- All College Tournament in Oklahoma City, Okla. @- Game Played in Roanoke, Va.

*- Southern Conference Tourn. in Roanoke, Va.

+- NCAA Eastern Regionals in Raleigh, N.C

&- NCAA Eastern Regionals in College Park, Md.

1977-1978

Overall Record: 21-7 SoCon: 7-3 (2nd			
d Coach: Charlie Schmaus			
vs. Roanoke #	W	64-50	
at Virginia #	L	70-90	
Liberty	W	105-68	
Alderson Broaddus	W	107-90	
Chattanooga	W	81-72	
James Madison	W	86-68	
at Appalachian State	L	77-92	
at Toledo!	L	68-91	
vs. Long Beach State!	L	97-106	
vs. Cleveland State +	W	71-66	
at Siena +	W	72-61	
Southern Wesleyan	W	98-79	
	d Coach: Charlie Schmaus vs. Roanoke # at Virginia # Liberty Alderson Broaddus Chattanooga James Madison at Appalachian State at Toledo! vs. Long Beach State! vs. Cleveland State + at Siena +	d Coach: Charlie Schmaus vs. Roanoke # W at Virginia # L Liberty W Alderson Broaddus W Chattanooga W James Madison W at Appalachian State L at Toledo! L vs. Long Beach State! L vs. Cleveland State + W at Siena + W	

2013-14 VMI Basketball Fact Book

JI2	at Furman	L	79-102
]14	at Western Carolina	W	77-68
J17	Marshall	W	79-71
J2 I	Salem	W	84-70
J23	at Davidson	W	89-69
J25	at Old Dominion	W	69-60
J28	at The Citadel	W	79-61
FI	Richmond	W	110-90
F4	at Roanoke	W	61-47
F8	at Richmond	W	66-51
FII	The Citadel	W	84-72
FI3	at Marshall	L	71-88
FI5	William & Mary @	W	60-59
FI8	Appalachian State	W	77-70
F25	Davidson *	W	95-80
M3	Marshall &	L	71-76
		22	17 2067

- #- UVA Tipoff in Charlottesville, Va.
- !- Blade Grass City Classic in Toledo, Ohio
- +- Siena College Tournament in Loudonville, N.Y. @- Game Played in Hampton, Va.
- *- Southern Conference Tourn. in Lexington, Va.
- &- Southern Conference Tourn. in Roanoke, Va.

1978-1979

Overall Record: 12-15		SoCon: 2-8 (8th)			
Head	Head Coach: Charlie Schmaus				
N27	UNC Greensboro	W	114-91		
N29	Radford	W	90-88		
N30	West Liberty State	W	86-83		
D2	Virginia Tech!	L	66-79		
D6	at James Madison	L	71-93		
D9	Bethany	W	90-73		
DI3	at Appalachian State	L	82-103		
DI6	Georgia State	W	75-72		
D28	vs. UCF #	L	91-108		
D29	vs. Stetson #	L	89-98		
JIO	at The Citadel	L	83-91		
J17	Appalachian State	L	58-73		
J20	at Chattanooga	W	64-56		
J22	Cleveland State	W-ot	75-72		
J24	Richmond	L	78-90		
J27	Western Carolina	L	65-76		
J3 I	Christopher Newport	W	75-49		
FI	Campbell	W	78-74		
F3	Fairleigh Dickinson	W	79-77		
F5	at Marshall	W	63-58		
F8	at Georgia State	W	76-72		
FI0	Davidson	L	54-81		
FI2	The Citadel	L	69-72		
FI4	Marshall	L	66-88		
FI9	Furman	L	65-80		
F21	at Richmond	L	76-79		
F24	at Appalachian State *	L	63-73		
2041-2154					

- !- Game Played in Roanoke, Va.
- #- Tangerine Bowl Tourn. in Winter Park, Fla.
- *- Southern Conference Tournament

1979-1980

Overall Record: - 6 SoCon: 6- 0 (T-6th)						
Head	Head Coach: Charlie Schmaus					
DI	Lebanon Valley	W	43-33			
D3	Davidson	L	73-74			
D6	Bluefield	W	99-66			
D8	at Appalachian State	L	57-66			
DI0	at Chattanooga	W	56-55			
DI2	Concord	W	101-80			
DI5	Marshall	L	58-60			
J5	at Cleveland State	L	82-102			
<u>J</u> 7	at Davidson	W-ot	70-69			
JI0	at East Tennessee State	L	65-97			
JI2	at Marshall	W	75-63			
JI6	Charleston Southern	W	102-82			
JI8	UVA-Wise	L	76-87			
J21	at Western Carolina	W	72-71			
J24	George Mason	W	95-81			
J26	Furman	L	67-84			
J28	The Citadel	W	72-71			
J30	Baltimore	L	60-7 I			
F2	at Richmond	L	92-104			
F4	East Tennessee State	L	78-89			

		1969-2043	
F23	at Furman *	L	75-87
FI8	at Furman	L	75-107
FI6	at The Citadel	L-ot	77-79
FI4	Appalachian State	L	49-55
FII	Western Carolina	W	78-73
F9	Chattanooga	L	55-59
F7	at Fairleigh Dickinson	L	71-78

*Southern Conference Tournament

Overall Record: 4-23

1980-1981

SoCon: 3-13 (8th)

Head Coach: Charlie Schmaus				
N28	at UCLA	L	61-99	
N29	at UC Irvine	L	96-125	
D3	Furman	L-ot	82-87	
D6	at Chattanooga	L	53-63	
D9	Navy	L	61-71	
DI2	at Louisiana-Lafayette #	L	52-80	
DI3	vs.Western Michigan #	L	68-89	
J3	Marshall	L	81-99	
J7	at East Tennessee State	W	43-42	
JIO	at Furman	L	63-75	
JI2	at The Citadel	W	58-49	
JI4	at Charleston Southern	W	57-44	
JI7	at Appalachian State	L	68-78	
JI9	East Tennessee State	L	67-68	
J21	at Davidson	L	63-79	
J24	at Baltimore	L	41-46	
J26	Marshall	L	53-63	
J29	Richmond	L	73-79	
J31	Western Carolina	L	71-86	
F2	The Citadel	W	65-62	
F4	William & Mary @	L	63-75	
F7	at Western Carolina	L	75-91	
F9	Appalachian State	L	51-70	
FII	Davidson	L	82-95	
FI6	Chattanooga	L	68-90	
FI9	at Campbell %	L	65-89	
F28	at Chattanooga *	L	63-89	
1743-2083				

- #- Bayou Classic in Lafayette, La. @- Game Played in Roanoke, Va.
- %- Game Played in Raleigh, N.C.

Overall Record: 1-25

*- Southern Conference Tournament

1981-1982

SoCon: I-I5 (9th)

• • • •	un recordi i 25		13 (741)	
Head Coach: Charlie Schmaus				
N27	at Navy	L	37-63	
D2	at William & Mary	L	57-84	
D5	Virginia	L	49-76	
D8	James Madison	L	43-64	
D9	at Richmond	L	48-83	
J4	at Marshall	L	63-90	
J6	at Maine	L	71-81	
J8	vs. Illinois State #	L	56-74	
J9	vs. Manhattan #	L	75-84	
JI3	Old Dominion	L	51-88	
JI6	Western Carolina	L	57-72	
JI8	The Citadel	L	61-72	
J21	at Chattanooga	L	61-81	
J23	at Western Carolina	L	69-99	
J25	at Davidson	L	58-72	
J28	at East Tennessee State	L	68-92	
J30	Appalachian State	W-ot	67-62	
FI	at Davidson	L	63-79	
F4	at Virginia Tech	L	76-101	
F6	East Tennessee State	L	69-104	
F8	Chattanooga	L	50-80	
FII	Marshall	L	67-103	
FI3	at Furman	L	80-102	
F15	at The Citadel	L	74-91	
F20	at Appalachian State	L	58-91	
F22	Furman	L	83-92	
1606-2185				
#- Worcester Co. National Classic in Worcester, Mass.				

1982-1983

Overall Record: 2-25		SoCon:	I-15 (9th)
Head Coach: Marty Fletcher			
N28	at James Madison	L	33-58
N30	Longwood	L	49-54

D4	at Virginia	L	41-86
D7	at Old Dominion	L	45-71
DII	North Carolina Wesleyan	L	47-58
DI3	Emory & Henry	W	75-70
J3	at South Florida	L	76-93
J8	at Marshall	L	64-95
J15	at Furman	L	58-87
]17	at The Citadel	L	50-57
J22	at Davidson	L	43-75
J24	at Appalachian State	L	61-69
]27	Navy	L	53-57
]29	Chattanooga	L	68-82
J3 I	Western Carolina	L	55-75
F3	Richmond	L	69-75
F5	at Western Carolina	L	50-64
F7	Chattanooga	L	54-64
F9	East Tennessee State	L	63-86
FI4	Appalachian State	L	61-65
FI6	William & Mary	L	65-83
FI9	at East Tennessee State	L	64-83
F2 I	Marshall	L	91-110
F23	Virginia Tech	L	54-72
F26	The Citadel	W	65-63
F28	Furman	L	64-65
M3	Davidson	L	68-83
		15	86_1994

1983-1984

Overall Record: 8-19		SoCon: 4-	2 (9th)
Head	d Coach: Marty Fletcher		
N28	Emory & Henry	W	75-48
N30	at Navy	L	57-73
D3	Radford	L	64-75
D5	Bridgewater	W	83-73
D7	Averett	W	75-58
DI0	Old Dominion	L	65-82
DI7	at Virginia Tech	L	61-122
J4	at Chattanooga	L	38-55
J7	at East Tennessee State	W	62-56
J9	at Richmond	L	58-61
JH	at Marshall	L	53-79
JI4	at Appalachian State	L	54-74
JI6	Chattanooga	L	49-56
JI8	at William & Mary	L	55-73
J21	at Bucknell	L	49-66
J23	East Tennessee State	L	55-56
J28	at Davidson	L	55-62
J30	Western Carolina	W-ot	68-65
F4	at Western Carolina	L	82-86
F6	at Furman	L	58-70
F8	at The Citadel	L	61-65
FII	Appalachian State	W	67-58
FI3	Davidson	L	44-47
FI6	Marshall	L	61-99
F20	The Citadel	W	64-62
F22	James Madison	W-ot	62-60
F27	Furman	L	65-81
		164	0-1862

1984-1985

1984-1985					
Ove	Overall Record: 16-14 SoCon: 7-9 (T-5th)				
Head	d Coach: Marty Fletcher				
N25	at James Madison	L-ot	64-67		
N26	Bridgewater	W	86-46		
N28	at Old Dominion	L	50-56		
DI	Lynchburg	W	76-60		
D3	Virginia	L	57-68		
D6	Radford	W	53-51		
D8	Hampden-Sydney	W	80-55		
J5	at Marshall	W	58-54		
JI4	Chattanooga	L	60-78		
JI7	at Appalachian State	W	52-47		
JI9	Western Carolina	W	60-57		
J21	Davidson	W	57-51		
J24	Furman	W	71-62		
J26	at Chattanooga	L	54-70		
J28	Marshall	L	63-65		
J30	Bluefield	W	81-61		
F2	Bucknell	L	60-63		
F4	East Tennessee State	W	60-53		
F6	William & Mary	W	50-48		
F9	Appalachian State	W	64-56		
FI2	at The Citadel	L-ot	61-64		

		1943	1914
M3	Marshall *	Ĺ	65-70
M2	Chattanooga *	W-ot	71-69
ΜI	Western Carolina *	W-ot	65-63
F27	Richmond	W	48-47
F25	The Citadel	L	53-69
F23	at East Tennessee State	L-ot	70-71
F21	at Davidson	L	63-71
FI8	at Western Carolina	L	54-61
FI4	at Furman	L	58-63

*- Southern Conference Tourn. in Asheville, N.C.

1985-1986

SoCon: 5-11 (7th)

Overall Record: | |-|7

Head	d Coach: Marty Fletcher		
N23	Christopher Newport	W	63-52
N25	Averett	W	106-67
N26	Radford	W	69-59
D2	James Madison	W	91-88
D4	at Virginia	L	58-101
DI0	at Richmond	L	61-69
DII	Lynchburg	W	76-72
D30	at Kentucky %	L	55-93
j9	at Appalachian State	W	63-56
JH	at East Tennessee State	L	74-88
J16	Marshall	L	82-84
JI8	Furman	W	71-64
J20	The Citadel	W	66-64
J22	at William & Mary	L	64-71
J25	Western Carolina	L	55-57
J27	Chattanooga	L	70-72
J30	at Marshall	L	77-85
FI	at Davidson	L	68-75
F3	East Tennessee State	L	74-77
F8	at The Citadel	W	83-76
FI0	at Furman	L-ot	70-72
FI2	Bluefield	W	70-68
FI5	at Chattanooga	L	64-74
FI7	at Western Carolina	L-ot	96-99
FI9	Virginia Tech	L	73-88
F22	Appalachian State	L	67-69
F24	Davidson	W	76-70
F28	Davidson *	L	62-71
		200	4-2081

%- Game Played in Louisville, Ky.

*- Southern Conference Tourn. in Asheville, N.C.

1986-1987

Ove	Overall Record: II-I7 SoCon: 5-II (6th)				
Head	d Coach: Joe Cantafio				
N30	Shenandoah	W	80-64		
DI	at James Madison	L	68-74		
D3	at Virginia	L	69-81		
D6	Richmond	W	68-57		
D8	Elon	W	77-72		
DI0	at Radford	L	51-56		
DII	Roanoke	W	70-59		
D22	at Tennessee	L	60-99		
j7	at Virginia Tech	L	68-99		
JIO	at East Tennessee State	L	66-68		
JI2	Appalachian State	W	68-64		
JI5	Marshall	L	71-83		
JI7	at Furman	L	71-90		
JI9	at The Citadel	L-ot	78-82		
J21	Bluefield	W	113-83		
J24	at Western Carolina	W	65-56		
J26	at Chattanooga	L	63-75		
J29	at Marshall	L	77-104		
J3 I	Davidson	L	65-90		
F7	The Citadel	W	68-62		
F9	Furman	L-ot	78-84		
FII	William & Mary	W	76-68		
FI4	Chattanooga	L	60-75		
FI6	Western Carolina	L	62-64		
FI9	East Tennessee State	W	81-65		
F21	at Appalachian State	W	86-84		
F23	at Davidson	L	69-72		
F27	Davidson *	L	63-92		
	1991-2122				

st- Southern Conference Tourn. in Asheville, N.C.

1987-1988

Overall Record: 13-17		SoCon: 6-10 (7th)				
Head	Head Coach: Joe Cantafio					
N30	Bridgewater	W-ot	78-77			
D2	Radford	L	68-88			
D5	at Georgetown	L	45-81			
D9	Roanoke	L	50-5 I			
DI2	Shenandoah	W	71-55			
D28	at Texas	L	76-85			
J2	at Oral Roberts	W	84-78			
J6	at Richmond	L	55-88			
JII	at William & Mary	L	59-69			
JI3	Davidson	L	64-66			
JI6	at East Tennessee State	L	65-86			
JI8	at Appalachian State	L	82-98			
J21	Marshall	L	62-64			
J23	Furman	W	69-60			
J25	The Citadel	W	77-63			
J27	Bluefield	W	94-80			
J30	Western Carolina	L	79-80			
FI	Chattanooga	W	68-61			
F4	at Marshall	L-ot	91-95			
F6	at Davidson	W	59-55			
F8	East Tennessee State	L	61-77			
FII	James Madison	W	71-66			
FI3	at The Citadel	L	59-64			
FI5	at Furman	L	64-82			
F20	Appalachian State	W	66-65			
F27	at Chattanooga	L	70-77			
F29	at Western Carolina	W	75-69			
M4	Furman *	W	78-73			
M5	East Tennessee State *	W	79-60			
M6	Chattanooga *	L	61-75			
2080_2188						

*- Southern Conference Tourn. in Asheville, N.C.

1988-1989

Overall Record: - 7		SoCon: 5-9 (7th)	
Head	d Coach: Joe Cantafio		
N28	at James Madison	L	92-94
DI	Shenandoah	W	78-58
D5	at Tennessee	L-2ot	82-84
D8	Eastern Mennonite	W	96-50
DI0	UNC Greensboro	W	76-55
D30	at N.C. State	L	79-105
J7	at UNC Asheville	L	70-74
]9	at Marshall	W	63-61
J14	at Western Carolina	L	71-75
J16	at Chattanooga	L-ot	76-80
J19	Virginia Tech!	L-ot	83-90
J21	Furman	W-ot	91-82
J23	The Citadel	L	61-73
J25	Bluefield	W	95-75
J28	East Tennessee State	L	81-91
J30	at Appalachian State	L	69-76
F2	Richmond	L	79-87
F4	Marshall	W	65-63
F6	William & Mary	W	66-64
F9	at Radford	W	76-66
FII	Chattanooga	W	68-66
FI3	Western Carolina	W	79-66
FI6	at Virginia	L	79-92
FI8	at The Citadel	L	79-88
F20	at Furman	L	71-87
F25	Appalachian State	L	60-67
F27	at East Tennessee State	L	80-82
M3	Furman *	L	73-81
2138-2132			

!- Game Played in Roanoke, Va.

*- Southern Conference Tourn. in Asheville, N.C.

1989-1990

Ove	rall Record: 14-15	SoCon: 7-7	(T-4th)
Head	d Coach: Joe Cantafio		
N27	Lynchburg	W	87-65
N30	UNC Asheville	L	77-83
D2	James Madison!	L	61-91
D4	at Richmond	L-ot	77-78
D6	UNC Greensboro	W	76-50
D21	at Texas	L	74-98
D23	at Arkansas \$	L	61-92
D28	vs. Brown #	W	82-59

D29	at Mount St. Mary's #	L	77-86
8	at Marshall	L	68-72
13	at Western Carolina	L	66-72
15	at Virginia	L	78-89
118	Radford	W	95-64
20	at Furman	L	71-94
22	at The Citadel	L	73-89
24	Chattanooga	W	75-72
27	East Tennessee State	W	78-77
29	Appalachian State	W	73-71
3 I	Bluefield	W	95-46
F3	Marshall	W-ot	82-77
F5	at William & Mary	W	86-66
FI0	at Chattanooga	L	63-78
FI2	Western Carolina	W	70-56
FI6	The Citadel	W	77-76
FI9	Furman	W	84-75
F24	at Appalachian State	L	75-80
F26	at East Tennessee State	L	81-100
M2	Chattanooga *	W	83-69
M3	East Tennessee State *	L	94-99
		222	0 2224

- !- Game Played in Roanoke, Va.
- \$- Game Played in Little Rock, Ark.
- #- Mount St. Mary's Holiday Tournament in Emmittsburg, Md.
- *- Southern Conference Tourn. in Asheville, N.C.

1990-1991

Ove	rall Record: 10-18	SoCon:	5-9 (6th)
Head	d Coach: Joe Cantafio		
N23	at Virginia Tech	L	77-79
N26	Bluefield	W	91-76
N28	Bridgewater	W	65-48
N30	at Liberty	W	69-61
D3	at Radford	L	61-62
D7	at Cornell #	L	80-93
D8	vs. Kent State #	L	61-65
D18	at Alabama	L	45-79
D20	at Vanderbilt	L	60-79
J5	at Furman	L	67-87
J7	at The Citadel	W	77-65
JIO	at UNC Asheville	W	74-66
JI2	Western Carolina	W	85-74
JI4	Chattanooga	L	67-73
JI9	Marshall	L	71-77
J2 I	Richmond	W	80-75
J23	William & Mary	L	46-58
J26	East Tennessee State	L	66-97
J28	at Appalachian State	L	72-78
F2	The Citadel	W	85-67
F4	Furman	W	80-79
F9	at Chattanooga	L	73-101
FII	at Western Carolina	L	64-80
FI6	at Marshall	W	96-95
F21	at James Madison	L	67-82
F23	Appalachian State	L	70-83
F25	East Tennessee State	L	76-88
ΜI	Appalachian State *	L	72-100

#- U.S. Air Cornell Classic in Ithaca, N.Y.

*- Southern Conference Tourn. in Asheville, N.C.

1991-1992

Ove	rall Record: 10-18	SoCon: 3-11	(T-6th)
Head	d Coach: Joe Cantafio		
N25	Shenandoah	W	100-71
N29	at Weber State #	L	65-83
N30	vs.Army #	L	53-59
D4	Radford	W	79-69
D7	Liberty	L	55-64
DI8	at Wake Forest	L	43-74
D30	at Dayton	L	56-84
J8	at Richmond	L	59-76
ĴΠ	at Western Carolina	W	79-74
JI3	at Chattanooga	L	69-83
JI6	Winthrop	W	67-52
JI8	at Marshall	W-2c	t 74-69
J22	Bluefield	W	105-71
J25	East Tennessee State	L	68-80
J27	Appalachian State	L	67-80
J29	UNC Asheville	W	62-51

FI	at The Citadel	L	60-66
-3	at Furman	L	57-74
-8	Chattanooga	L	75-85
-10	Western Carolina	L	88-89
F13	at Winthrop	W	71-63
-15	Marshall	L	72-79
-18	at William & Mary	W	76-68
-22	at Appalachian State	L	65-88
-24	at East Tennessee State	L	84-92
-29	Furman	L	65-72
M2	The Citadel	W	64-60
M6	Chattanooga *	L	49-84
	1927-2060		7-2060

#- Weber State Military Tourn. in Ogden, Utah *- Southern Conference Tourn. in Asheville, N.C.

1992-1993

SoCon: 3-15 (9th)

Overall Record: 5-22

Head	d Coach: Joe Cantafio		
DI	Bluefield	W	91-63
D5	at Richmond	L	65-77
D7	at Radford	L-ot	88-91
DII	vs. Central Connecticut St. #	L-ot	77-84
DI2	vs. Lafayette #	W	62-56
J2	at Georgia Tech	L	52-78
]6	at East Tennessee State	L	54-71
]9	Western Carolina	W	67-56
]10	Chattanooga	L	62-71
J13	at Appalachian State	W	93-86
]16	The Citadel	W	76-74
J17	Georgia Southern	L	70-73
J23	at Davidson	L	64-75
J24	at Furman	L	61-73
J27	at Marshall	L	66-80
J30	Appalachian State	L	55-64
J31	East Tennessee State	L	70-96
F3	William & Mary	L	67-77
F6	Marshall	L	69-78
FI0	at Virginia Tech	L	44-75
FI3	at Chattanooga	L	70-93
FI4	at Western Carolina	L	51-84
F20	at Georgia Southern	L	63-69
F2 I	at The Citadel	L	53-69
F27	Furman	L	69-85
F28	Davidson	L	70-84
M4	Furman *	L	51-76
		170	0 2050

#- Marist Pepsi Classic Tourn. in Poughkeepsie, N.Y. *- Southern Conference Tourn. in Asheville, N.C.

1993-1994 Overall Record: 5-23 SoCon: 2-16 (10th)

Head	d Coach: Joe Cantafio			J
N29	Bluefield	W	97-58	
DI	Richmond	L	55-74	
D6	at Virginia Tech	L	59-82	
DII	Radford	L	61-79	
D22	at Dayton	L	73-85	
J5	at Wake Forest	L	44-72	
J8	at Western Carolina	L	58-68	
JI0	at Chattanooga	L	62-82	
JI2	Appalachian State	L	70-74	
J15	at The Citadel	L	50-63	
JI7	at Georgia Southern	L	61-83	
J20	East Tennessee State	L-ot	92-93	į
J22	Davidson	L	60-78	
J24	at Furman	L	55-67	
J27	Marshall	W	82-78	
J29	at Appalachian State	L	64-74	
F2	Shenandoah	W	104-77	
F5	at Marshall	L	64-78	
F9	at William & Mary	L	68-79	
FI2	Chattanooga	L	72-92	
FI4	Western Carolina	W	79-76	
FI6	at East Tennessee State	L	69-97	
FI9	Georgia Southern	L	61-63	
F2 I	The Citadel	L	57-80	
F26	Furman	L	64-67	
F28	at Davidson	L	65-79	
M3	Marshall *	W	84-62	į
M4	Davidson *	L	61-71	į
		189	1-2131	į

*- Southern Conference Tourn. in Asheville, N.C.

1994-1995

	20072000		
	rall Record: 10-17 SoCon	: 6-8 (4th	-North)
Head	d Coach: Bart Bellairs		
N28	Centenary (N.J.)	W	93-76
N29	Bluefield	W	96-72
D3	Richmond	L	85-105
D7	at Virginia Tech	L	75-110
DI0	at Radford	L	93-99
DI7	at North Carolina	L	89-129
DI9	at Virginia	L	73-100
J 7	at Alabama	L	67-93
<u>J</u> 9	at Navy	L	83-101
JI4	at Western Carolina	L-ot	77-90
J16	Marshall	L	87-112
J21	at Davidson	L	75-83
J23	East Tennessee State	L	69-89
J26	William & Mary	L	86-95
J28	at Appalachian State	W	89-85
J30	Chattanooga	W	72-63
F4	Georgia Southern	W	84-79
F6	at The Citadel	L	69-84
FII	at East Tennessee State	W	80-78
FI3	at Furman	L	59-60
FI5	Lynchburg	W	84-66
FI8	at Marshall	L	62-107
F20	Davidson	W	81-75
F22	Army	W	91-67
F25	Appalachian State	L	89-92
F27	The Citadel	W	75-66
M2	vs. Georgia Southern *	L	71-94
		215	4-2370

*- Southern Conference Tourn. in Asheville, N.C.

1995-1996 Overall Record: 18-10 SoCon: 10-4 (2nd-North)

		. (
Head	d Coach: Bart Bellairs		
N25	at N.C. State	L	78-104
N28	Washington & Lee	W	100-62
N30	at Penn State	L	73-99
D2	Radford	W	110-103
D4	Lynchburg	W	107-74
D9	at Virginia Tech	L	67-99
D21	Eastern Mennonite	W	91-62
J3	Winthrop	W	101-78
J6	at Richmond	W	77-65
J15	at Marshall	L	71-78
J17	at William & Mary	L	49-90
J22	at East Tennessee State	W	96-86
J27	Appalachian state	W	84-64
J29	at Chattanooga	L	69-71
J31	at Davidson	L	79-86
F3	Wofford	W	80-66
F5	The Citadel	W	91-52
F7	at Georgia Southern	W	71-48
FIO	East Tennessee State	W	82-79
FI2	Furman	W	83-57
FI4	Western Carolina	W	90-73
FI7	Marshall	W	103-94
FI9	Davidson	L	76-95
F22	North Carolina	L	76-99
F24	at Appalachian State	W	85-75
F26	at The Citadel	W	85-83
MI	Furman *	W-ot	91-89
M2	Western Carolina *	L-ot	93-97
		235	8-2228

*- Southern Conference Tourn. in Greensboro, N.C.

1006 1007

	1996-1997		
Ove	rall Record: 2- 6 SoCon:	7-7 (4th	n-North)
Head	d Coach: Bart Bellairs		
N22	Albright	W	111-53
N24	at Wake Forest	L	63-92
D5	at Navy	L	62-68
D7	Washington & Lee	W	112-67
DI0	at Radford	L	68-70
DI5	North Carolina	L	61-105
DI8	Eastern Mennonite	W	107-61
D21	at Winthrop	W	96-78
D30	at Florida International	L	63-91
<u>J4</u>	at Charlotte	L	76-96

J6	at Appalachian State	L	72-77
J8	at Richmond	L	77-83
JH	Chattanooga	L	76-91
JI3	Georgia Southern	W	75-61
JI6	at Wofford	L	65-86
JI8	at The Citadel	W	86-76
J20	at East Tennessee State	W	57-54
J25	at Furman	W	62-60
J27	Marshall	W	97-92
FI	at Davidson	L	67-77
F3	Appalachian State	W	78-65
F8	The Citadel	L	74-81
FI0	at Western Carolina	L	65-84
F15	at Marshall	L	77-79
FI7	Davidson	L	77-97
F23	East Tennessee State	W	97-75
F27	Furman *	W-ot	87-84
F28	Chattanooga *	Ĺ	62-84
2170-2187			0-2187

*- Southern Conference Tourn. in Greensboro, N.C.

1997-1998

_	7331-7330			
	rall Record: 14-13 SoCon:	8-7 (3rd-l	North)	
Head	d Coach: Bart Bellairs			
NI5	at Wake Forest	L	70-88	
NI8	Elon	W	85-69	
N25	at Old Dominion	L	69-94	
D2	West Virginia Tech	W	95-54	
D6	Charlotte	L	70-88	
DI4	Penn State	W	71-68	
D20	Lynchburg	W	113-59	
D22	at Virginia	L	55-92	
D31	at Virginia Tech	W	73-65	
J3	at Georgia Southern	W-2ot	76-73	
J6	UNC Greensboro	W	68-65	
JIO	Appalachian State	L	71-76	
JI2	at Davidson	W	61-58	
JI4	Shenandoah	W	97-64	
JI7	at Western Carolina	W	80-78	
JI9	The Citadel	L	62-67	
J24	at Chattanooga	L	66-79	
J26	at UNC Greensboro	L	60-72	
J3 I	Western Carolina	W	94-80	
F2	at Wofford	W	92-80	
F7	at Army	L	76-78	
FIO	Furman	W-ot	87-81	
FI4	at Appalachian State	L	74-94	
FI6	Davidson	L	66-90	
FI9	at East Tennessee State	L	66-78	
F21	East Tennessee State	W	74-65	
F27	vs.The Citadel *	L	66-77	
		2037	7-2022	

 $\mbox{\ensuremath{\raisebox{.4ex}{$*$}}}\mbox{\ensuremath{\ensuremath{\raisebox{.4ex}{$*$}}}\mbox{\ensuremath{\ensuremat$

1998-1999

Overall Record: 12-15 SoCon: 9-7 (4th-North) Head Coach: Bart Bellairs				
NI4	Elon	L	84-85	
NI6	at Penn State	L	66-90	
N24	at Old Dominion	L	69-103	
N30	Wake Forest	L	61-75	
D2	at Elon	L	69-70	
D5	Randolph-Macon	W	81-55	
D7	at UNC Greensboro	W	86-84	
DI0	at UNC Charlotte	L	57-92	
DI8	Shenandoah	W	90-53	
D22	at Virginia	L	64-82	
J2	at East Tennessee State	W	58-55	
J4	Davidson	L	64-85	
J9	at Appalachian State	L	64-100	
JH	at Western Carolina	W	91-72	
J16	Georgia Southern	W	65-59	
JI8	Wofford	W	58-56	
J23	Western Carolina	W	85-73	
J25	at Davidson	L	66-76	
J27	Southern Virginia	W	85-67	
J30	at Furman	L	51-84	
FI	at The Citadel	W-ot	74-72	
F6	East Tennessee State	L	81-83	
F8	at College of Charleston	L	59-85	
FI3	Appalachian State	L	65-83	
FI5	UNC Greensboro	W	82-67	
F20	Chattanooga	W	73-57	

F25	vs. Furman *	L	49-57
		12	97_2020

*- Southern Conference Tourn. in Greensboro, N.C.

1999-2000Overall Record: 6-23 SoCon: 1-15 (6th-North)

Head Coach: Bart Bellairs

	a Coucin Dar e Denamo		
NI9	Southern Virginia	W	99-73
N20	Warren Wilson	W	85-38
N2I	at Virginia	L	57-98
N26	vs. Oral Roberts!	W	56-44
N28	at Hawaii !	L	61-78
DI	Bluefield	W	82-76
D2	Ferrum	W	97-65
D6	Virginia Tech	L	46-65
D8	Old Dominion	L	62-71
DI8	at Notre Dame	L	66-79
D21	at Virginia Commonwealth	L	86-101
D28	at Florida	L	68-113
J4	at UNC Greensboro	L	71-82
J8	College of Charleston	L-ot	69-77
JIO	at Chattanooga	L	73-84
JI5	The Citadel	L-ot	84-87
JI7	at Appalachian State	L	72-97
J22	at Davidson	L	69-80
J24	UNC Greensboro	L	61-75
J29	East Tennessee State	L	64-75
J3 I	at Georgia Southern	L	67-69
F5	Western Carolina	L	82-85
F7	at Wofford	L	69-83
FI2	at East Tennessee State	L	60-72
FI4	Appalachian State	W	78-69
FI9	at Western Carolina	L	71-88
F21	Davidson	L	58-71
F26	Furman	L	68-71
M2	Wofford *	L	72-81

!- United Airlines Invitational in Honolulu, Hawaii *- Southern Conference Tourn. in Greenville, S.C.

2000-2001Overall Record: 9-19 SoCon: 5-11 (5th-North)

Head	d Coach: Bart Bellairs	,	
NI8	at Virginia Tech	L	68-92
N20	at James Madison	L	69-87
N29	Howard	W	74-57
D2	at Howard	L	88-91
D4	Virginia	L	70-89
D6	Morehead State	L	48-57
DI6	at Old Dominion	L	81-89
DI8	Randolph-Macon	W	75-62
D20	Mary Washington	W	77-47
D28	at South Carolina	L	68-82
J3	at Appalachian State	L	72-81
]6	Western Carolina	W	70-69
]10	at Furman	W	71-66
]13	at The Citadel	L	64-79
]15	UNC Greensboro	L	69-73
J20	at Davidson	L	60-68
J24	East Tennessee State	L	60-74
]27	at Western Carolina	L	62-82
J30	Davidson	L	67-70
F3	Chattanooga	W	83-77
F5	at UNC Greensboro	L	58-79
FIO	Wofford	W	68-60
FI2	Georgia Southern	L	73-78
FI5	at Charleston Southern	W	63-57
FI7	at College of Charleston	L	53-71
F2 I	at East Tennessee State	L	62-75
F24	Appalachian State	W	73-51
ΜI	vs. Georgia Southern *	L	59-76
		190	05-2039

*- Southern Conference Tourn. in Greenville, S.C.

2001-2002

	2001	L-2002		
Ove	rall Record: 10-18	SoCon: 5-	-11 (5t	h-North)
Hea	d Coach: Bart Bella	airs		
NI6	Mary Washington		W	76-51
N28	at Morehead State		L	87-98
D3	at Virginia Tech		L	73-74
D5	at Kentucky		L	57-99
D8	St. Mary's (Md.)		W	98-72
DI2	Charleston Southe	rn	W	90-69
D15	Eastern Mennonite	2	W	77-51
D22	at Villanova		L	91-104
D28	at Richmond!		W	82-80

D00	1 14 15 1		0404
D29	vs. James Madison!	L	84-94
J2	Western Carolina	L	80-90
J5	at Georgia Southern	L	60-100
J8	UNC Greensboro	L	74-80
JI2	at East Tennessee State	L	90-101
][6	at Davidson	L	68-79
JI9	College of Charleston	L	55-63
J21	at Appalachian State	W	93-91
J24	at Virginia	L	59-93
J26	Furman	W	76-68
J30	East Tennessee State	L	77-96
F2	at Wofford	L	68-78
F4	Appalachian State	W	88-81
F9	at Western Carolina	W-ot	97-91
FII	at Chattanooga	L	64-91
FI6	at UNC Greensboro	L	71-74
FI8	The Citadel	L	55-75
F23	Davidson	W	81-77
F28	vs.The Citadel *	L	70-80
		214	1-2300

!- Spider Invitational in Richmond, Va. *- Southern Conference Tourn. in Charleston, S.C.

2002-2003

_	2002-2003			
	rall Record: 10-20 SoCon:	3-13 (5th	-North)	
	d Coach: Bart Bellairs			
N23	Liberty	W	68-54	
N25	at Tennessee	L	56-88	
DI	at St. Francis (Pa.)	W	76-59	
D5	at Virginia Tech	L	66-71	
D7	UVA-Wise	W	77-66	
DI0	at Liberty	L	69-77	
DI4	Eastern Mennonite	W	100-57	
D20	Mary Washington	L	56-60	
D28	vs. Norfolk State !	L	69-70	
D29	vs. Harvard!	W	71-67	
D31	at Georgetown	L	48-55	
J5	at Western Carolina	L	56-78	
JII	Georgia Southern	L	84-91	
]13	at UNC Greensboro	L	57-76	
118	East Tennessee State	L	62-67	
J21	Davidson	W	61-60	
24	Appalachian State	L	68-85	
27	at College of Charleston	L	56-81	
FI	at Furman	L	55-61	
F4	at East Tennessee State	L	76-93	
F8	Wofford	L-ot	93-94	
FIO	at Appalachian State	L	64-83	
FI5	Western Carolina	L	58-61	
FI8	Chattanooga	L	52-77	
F22	UNC Greensboro	W	61-60	
F24	at The Citadel	W	68-59	
MI	at Davidson	L	49-84	
M5	vs. Furman *	W	62-56	
M6	vs. Davidson *	W	66-60	
M7	vs. Chattanooga *	L	58-77	
1952-2147				

!- Spider Invitational in Richmond, Va. *- Southern Conference Tourn. in Charleston, S.C.

2003-2004

		VVT		
Ove	rall Record: 6-22	Big Sout	h: 4-	12 (7th)
Head	d Coach: Bart Bellairs			
N20	vs. Washington State!		L	46-66
N22	vs. Texas-San Antonio	!	L	52-68
N23	vs. Binghamton!		L	63-72
D2	Southern Virginia		W	85-62
D5	Virginia		L	56-78
DI0	at Virginia Tech		L	56-80
DI3	Eastern Mennonite		W	107-94
D21	St. Francis (Pa.)		L	62-66
D23	at Louisville		L	56-107
D29	at Old Dominion		L	52-74
J3	at UNC Asheville		L	48-6
J8	Radford		W	69-58
JIO	at Winthrop		L	62-78
JI4	at High Point		L	57-78
J17	Birmingham-Southern		L	49-82
J20	at Liberty		L	46-66
]26	Coastal Carolina		L	32-49
]28	Charleston Southern		W	53-50
J3 I	Winthrop		W	68-6
F4	at Radford		L	46-63
F9	at James Madison		L	65-76
FII	UNC Asheville		L	51-59
FI4	at Coastal Carolina		L	44-60
FI6	at Charleston Souther	'n	L	49-64
F21	Liberty		W	61-52
F25	High Point		L	75-76

F28	at Birmingham-Southern	L	55-67
M2	at High Point *	L	43-75

!- BPTop of the World Classic in Fairbanks, Alaska *- Big South Tournament

2004-2005

Over	rall Record: 9-18 Big S	outh: 3-1	3 (9th)	
Head	d Coach: Bart Bellairs		, ,	
N22	Southern Virginia	W	71-33	
N28	at Navy	W	78-73	
DI	at Old Dominion	L	38-86	
D4	Virginia Tech	W	72-66	
D8	at Longwood	W-ot	69-64	
DII	Towson	L	69-84	
DI3	Bluefield	W	77-70	
D28	at New Orleans	L	49-62	
D31	at Tulane	L	74-82	
J5	at Loyola (Md.)	L	69-70	
J8	Charleston Southern	L	67-78	
JI0	Coastal Carolina	L	68-79	
J15	at UNC Asheville	L	77-87	
]19	Radford	L	62-78	
J24	at Liberty	L	71-91	
J26	at High Point	L	72-88	
J29	Birmingham-Southern	L	59-66	
J31	at Winthrop	L	49-66	
F5	at Coastal Carolina	L	70-75	
F7	at Charleston Southern	L	50-56	
FI0	Longwood	W	65-52	
FI2	UNC Asheville	L	72-77	
FI4	at Radford	W	67-54	
FI7	Liberty	W	73-67	
FI9	at Birmingham-Southern	L	48-60	
F23	Winthrop	L	48-63	
F26	High Point	W	69-61	
1748-1893				

2005-2006

Overall Record: 7-20 Big South: 2-14 (9th			
Head	d Coach: Duggar Baucom	- I	
N2I	Army	L	49-53
N23	at N.C. State	L	55-75
N26	at James Madison	L	61-74
N30	Old Dominion	L	62-77
D2	UVA-Wise	W	80-50
D5	Ferrum	W	97-74
D8	at Army	W	72-63
DI0	Southern Virginia	W	105-59
D21	at Towson	W	80-78
D29	Loyola (Md.)	L	79-87
D31	at Maryland	L	68-99
J5	Charleston Southern	L	73-76
J7	Coastal Carolina	W	88-77
<u>JI2</u>	High Point	L	90-100
][4	Liberty	W	84-68
JI8	at Birmingham-Southern	L	53-75
J2 I	at UNC Asheville	L	65-83
J26	at Radford	L	77-101
J30	Winthrop	L	69-74
F2	at Liberty	L	67-71
F4	Birmingham-Southern	L	59-74
F8	at Winthrop	L	65-98
FII	UNC Asheville	L	74-82
FI5	at High Point	L	72-73
FI8	at Charleston Southern	L	48-59
F20	at Coastal Carolina	L	63-76
F23	Radford	L	69-77
		192	4-2053

2006-2007

	_000 <u>-</u> _00	,,	
Over	rall Record: 14-19	ig South:	5-9 (6th)
Head	d Coach: Duggar Baucon	n	
NI0	at Ohio State!	L	69-107
NII	vs. Princeton!	L	68-73
NI2	vs. South Dakota State!	W	104-89
NI5	Virginia Intermont	W	156-95
N20	Southern Virginia	W	144-127
N22	at James Madison	L	87-89
N25	at Howard	L	111-116
N28	at Army	L	72-79
DI	vs. Cornell @	L	94-99
D2	vs. Jacksonville State @	L	85-87
D6	Lees-McRae	W	135-75
D9	Mercer	L	103-105
DII	South Carolina State	W	99-87
D20	at Richmond	W	93-84
D30	at Penn State	L	111-129
J6	at Winthrop	L	76-108

JI0	High Point	L	104-115
J13	Charleston Southern	W	116-83
JI5	Coastal Carolina	L	97-99
JI8	Bridgewater	W	125-95
J22	at UNC Asheville	W	102-97
J25	Radford	W	103-94
J27	at Liberty	L	117-122
J3 I	Winthrop	L	96-109
F3	at Coastal Carolina	L	99-108
F5	at Charleston Southern	W	105-97
FIO	UNC Asheville	W	102-88
FI4	at Radford	L	107-114
F21	Liberty	L	108-118
F24	at High Point	L	92-109
F27	at Liberty *	W	79-78
MI	vs. High Point #	W	91-81
M3	at Winthrop *	L	81-84
		33	31-3240

- !- BCA Classic in Columbus, Ohio
- @- William & Mary Tip-Off Classic in Williamsburg, Va.
- *- Big South Conference Tournament
- #- Big South Conference Tourn. in Rock Hill, S.C.

2007-2008

	2007-2008		
Ove	rall Record: 14-15 Big So	uth: 6-8	(T-5th)
Head	d Coach: Duggar Baucom		
N9	vs. Northern Colorado!	L	97-104
NI0	vs. Dartmouth !	L	87-98
NI4	West Virginia Wesleyan	W	135-81
N2I	James Madison	W	90-83
N25	at Ohio State	L	57-90
N28	Columbia Union	W	156-91
DI	Army	L	69-71
D4	at South Carolina State	L	88-89
D8	Howard	W	95-59
DI0	Apprentice	W	112-96
D20	at William & Mary	W	83-72
D30	at Richmond	L	69-71
J2	at Mercer	W	102-99
J8	Southern Virginia	W	123-85
JI2	at Charleston Southern	W-ot	93-91
JI4	at Coastal Carolina	W	107-100
J19	UNC Asheville	L-ot	87-90
J23	at Winthrop	L	41-85
J28	Liberty	L	81-87
F2	at High Point	L	71-90
F5	Radford	L	102-108
F9	Coastal Carolina	W	88-83
FII	Charleston Southern	W	109-85
FI6	at UNC Asheville	W	97-75
F20	Winthrop	L	70-80
F23	at Radford	L-ot	83-86
F26	at Liberty	W	81-79
MI	High Point	L	88-99

!- Air Force Classic in USAFA, Colo.

at Liberty

*- Big South Conference Tournament

2008-2009

88-103 2649-2530

Overall Record: 24-8 Big South: 13-5 (2nd				-5 (2nd)		
Head	Head Coach: Duggar Baucom					
NI4	at Kentucky		W	111-103		
NI6	at Virginia		L	97-107		
NI8	Maryland Bible		W	118-72		
N20	Stevenson		W	133-72		
N24	at Campbell		W	97-92		
N29	at Jacksonville State		L	67-95		
D3	Winthrop		W	92-74		
D6	at UNC Asheville		W	114-105		
D9	Campbell		W	88-76		
DI3	Southern Wesleyan		W	113-94		
D21	at Army		W	62-55		
D31	Richmond		W	73-70		
J3	at Gardner-Webb		W	96-92		
J5	at Charleston South	ern	W	93-90		
JIO	Coastal Carolina		W	103-102		
JI2	Presbyterian		W	90-75		
JI7	Liberty		L	80-91		
J2 I	at Radford		W	87-72		
J24	High Point		W	92-85		
J29	Southern Virginia		W	113-92		
F2	UNC Asheville		L-ot	95-103		
F4	at Winthrop		W-ot	110-106		
F7	Gardner-Webb		W	94-88		

		20	02 272
M7	at Radford*	L	94-108
M5	vs. Liberty #	W	78-58
M3	Coastal Carolina *	W	96-76
F28	at High Point	W	81-7
F24	at Liberty	W	109-72
F21	Radford	L	90-97
FI6	at Presbyterian	L	57-6
FI4	at Coastal Carolina	L	97-100
F9	Charleston Southern	W	82-76

*- Big South Conference Tournament #- Big South Conference Tourn. in Radford, Va.

2009-2010

	2003-2010	,			
Ove	rall Record: 10-19 Big	South: 5	-13 (8th		
Head	d Coach: Duggar Baucom				
NI3	Army	W	93-86		
NI6	at Richmond	L	59-103		
NI8	West Virginia Wesleyan	W	111-92		
N24	at UNC Wilmington	L	95-115		
N30	Lynchburg	W	108-93		
D3	Coastal Carolina	L	97-11		
D5	Charleston Southern	W	103-9		
D9	at Virginia Tech	L	73-98		
DI2	at Seton Hall	L	107-134		
D22	at George Mason	L	86-89		
J2	Liberty	L	102-110		
<u>J</u> 7	at Winthrop	L	63-96		
j9	at Presbyterian	L 7	5-89 (OT		
jii	Randolph	W	99-88		
JI4	UNC Asheville	L	84-97		
]16	Gardner-Webb	L	84-92		
J21	at Radford	L	91-109		
J23	at High Point	W	94-9		
J26	Southern Virginia	W	99-87		
J28	at Liberty	L	73-9		
F2	Radford	L	84-11		
F4	Presbyterian	W	97-78		
F6	Winthrop	L	83-87		
FII	at Gardner-Webb	W	92-85		
FI3	at UNC Asheville	L	97-114		
FI6	High Point	W	91-84		
F25	at Charleston Southern	L	85-95		
F27	at Coastal Carolina	L	71-10		
M2	at Coastal Carolina*	L	73-82		
	2569-2799				

*- Big South Conference Tournament

2010-11

Overall Record: 18-13 Big South: 10-8 (4th)				
	d Coach: Duggar Baucom	147	104.45	
NI2	Randolph	W	106-65	
NI4	at UMBC	W	94-77	
NI6	UVA-Wise	W	120-88	
N18	Jacksonville State	W	65-55	
N23	Southern Virginia	W	94-78	
N27	at West Virginia	L	66-82	
N29	Central Penn College	W	151-92	
D2	Winthrop	L 82	-88 (OT)	
D4	Presbyterian College	L	78-92	
D8	at VCU	L	80-86	
DII	Longwood	W	114-82	
DI9	at Marshall	L	70-98	
D31	at UNC Asheville	W	83-72	
<u>J2</u>	at Gardner-Webb	W	97-76	
<u>J</u> 6	Coastal Carolina	L	87-109	
j8	Charleston Southern	L	80-88	
]13	at Radford	W	105-71	
J15	at High Point	W	97-91	
j20	at Liberty	L	82-100	
J27	Gardner-Webb	W	85-66	
29	UNC Asheville	L	87-100	
F3	at Charleston Southern	L	90-101	
F5	at Coastal Carolina	L	86-99	
FIO	High Point	W	87-74	
FI2	Radford	W	71-58	
F15	Liberty	W	79-69	
F19	at Morgan State	L	62-67	
	N BracketBuster)			
F24	at Presbyterian College	W	80-74	
F26	at Winthrop	W	89-85	
MI	*#5 Winthrop	W	78-73	
M3	+at #1 Coastal Carolina	L	81-89	
		27	46-2545	
*- Big South Championships at Cameron Hall				
+-Big South Championships at Conway, S.C.				
	, ccam championships at	wuy	,	

2011-12

Overall Record: 17-16 Big South: 8-10 (7th)						
Head	Head Coach: Duggar Baucom					
NII	vs.The Citadel^	W, 103-100				
NI2	at Air Force^	L, 65-75				
NI5	Alice Lloyd	W, 101-74				
NI9	UMBC	W, 84-79				
N23	at Ohio State	L, 74-107				
DI	at Coastal Carolina	L, 78-87				
D3	at Charleston Southern	L, 81-114				
D6	at Pitt	L, 70-97				
D8	Central Penn	W, 109-86				
DI0	Milligan	W, 122-73				
DI2	at Longwood	L, 89-110				
D22	at Old Dominion	L, 73-81				
D31	Presbyterian College	W, 78-70 (OT)				
J2	Gardner-Webb	W, 76-72				
J5	at UNC Asheville	L, 85-94				
<u>J</u> 7	at Winthrop	L, 84-91				
JIO	Liberty	W, 71-57				
JI4	Radford	W, 80-76				
JI9	High Point	W, 88-77				
J2 I	at Campbell	L, 73-80				
J26	at Radford	W, 65-60				
F2	UNC Asheville	L, 86-89				
F4	Winthrop	W, 86-79				
F9	at Presbyterian College	L, 74-94				
FII	at Gardner-Webb	L, 61-77				
FI4	at Liberty	L, 69-78				
FI8	William & Mary	W, 73-65				
F23	Charleston Southern	W, 90-81				
F25	Coastal Carolina	L, 64-81				
F27	Radford*	W, 55-53				
F29	vs. Coastal Carolina+	W, 85-68				
MI	vs. Winthrop+	W, 75-55				
M3	at UNC Asheville+	L, 64-80				
	·	2631-2660				

^ - All-Military Classic at Colorado Springs, Colo.

*- Big South Championships at Cameron Hall +-Big South Championships at Asheville, N.C.

2012-13

2012-13		
Overall Record: 14-17 Big South: 8-8 (2nd-N)		
Head Coach: Duggar Baucom		
NI0	at The Citadel^	L, 76-84
NII	vs. Army^	L, 74-80
NI3	Central Penn College	W, 116-81
NI5	at Virginia Tech	L, 80-95
N2I	at Old Dominion	W, 76-71
N24	Elon	W, 90-81
N28	at West Virginia	L, 69-94
DI	Morgan State	L, 80-81 (OT)
D3	Virginia - Lynchburg	W, 102-61
D8	at Wright State	L, 59-92
D22	at George Washington	L, 67-76
J2	Shenandoah	W, 110-54
J5	at Presbyterian College	W, 86-77
J9	Liberty	W, 82-69
J12	Winthrop	W, 72-54
]16	Campbell	W, 76-57
J19	at Coastal Carolina	L, 49-72
J23	at High Point	L, 69-96
J26	Gardner-Webb	L, 49-63
J30	at Radford	W, 70-69
F6	at Longwood	W, 93-60
F8	UNC Asheville	L, 79-90
FI3	Radford	L, 79-82
FI6	at Campbell	L, 78-87
FI9	High Point	L, 67-78
F21	at Charleston Southern	L, 69-92
F23	at Marist	L, 74-112
F26	at Liberty	W, 83-66
M2	Longwood	W, 94-80
M7	vs. Longwood+	W, 90-86
M9	vs. Charleston Southern+	L, 65-71
		2423-2411

^ - All-Military Classic at Charleston, S.C.

2631-2660 +-Big South Championships at Conway, S.C.

The 2008-09 team, including Travis Holmes and Austin Kenon (middle), defeated Kentucky at Rupp Arena to open its season.



LETTERWINNERS (1953-2013)

A-A-A-A

Drew Absher, 2011-13 Dorian Albritton, 2013 Fred Allison, 1971-73 Tim Allmond, 2002-05 Phillip Anglade, 2013 Robert Ayers, 1965-67

B-B-B-B-B

Juan Banks, 1992-93 Bernie Banas, 1981 Zach Batté, 1999, 2002-03 Curtis Beach, 1967 Jason Bell, 1997-99 Willie Bell, 2007-09 Bob Benninger, 1972-74 Preston Beverly, 2002-03, 2005-06 Bill Blair, 1962-64 Aaron Blosser, 2009 George Borojevich, 1974-77 Rodney Brewer, 1971-73 Brian Brown, 2012-13 Peyton Brown, 1967-69 Quinn Brownfield, 2008 Richard Bruce, 1998-2001 Ron Burks, 2009-12 Christian Burton, 2012-13 Will Bynum, 1974-77 Charles Byrd, 1954-55 Howard Byrd, 1996 Robert Byrd, 1961-63

C-C-C-C-C

loey Cantafio, 2008-09 loe Carr, 2010-13 Ron Carter, 1975-78 Jack Castleberry, 2004, 2006-07 Marty Chadwick, 1991 Steve Chapin, 1973-75 Sean Christiansen, 2005-06 Denny Clark, 1967-69 Tim Cole, 2000 Donald Colwell, 1952-54 Brent Conley, 1996 Jason Conley, 2002 Donald Coombs, 1956 lack Cooper, 1965-66 Chuck Cotton, 1956-59 William Coupland, 1955-57 D.J. Covington, 2011-13 Percy Covington III, 1989-92 Matt Coward, 2004-05 Mark Craft, 1988-90 Marty Cristo, 1979-81 Mark Current, 1984, 86-87

D-D-D-D

Aaron Demory, 1997-2000 Bob DeVos, 1967-68 Chris Dinunzio, 1997-98 Stephen Dorsey, 1985 Steven Dorsey, 1986,88-89 Jim Doyle, 1970-72

E-E-E-E-E

Esau Eatman, 2003 Weldon Eddins, 1960-62 Gay Elmore, 1984-87 Jan Essenburg, 1969-71 Chi Chi Ezekwe, 2004

F-F-F-F

Darryl Faulkner, 1994, 1997-98 Richard Fencel, 1953-54 Greg Fittz, 1989-91 Bob Frank, 1972-74 Richard Fravel, 1960 James French, 1957 Mike Frick, 1968

G-G-G-G

Keith Gabriel, 2009-12 Bobby Gardner, 1985-87 Johnny Garnett, 1975 Jeff Gausepohl, 1963-65 loe Gedro, 1960-62 Mike Gilbert, 2001, 2003 Jim Gillespie, 1968-70 Rodney Glasgow, 2011-13 Dave Goode, 1957-59 John Goode, 1978-81 Jonathan Goodman, 1992-94 Nick Gore, 2010-13 Mark Grigsby, 2000 B. J. Grinage, 1995, 1997 Lawrence Gullette, 1993-96 John Gupton, 1965-67 Tim Gundlach, 1971-73 Tom Guthrie, 1970-71 James Guy, 1964

H-H-H-H-H

Norm Halberstadt, 1960-62 Alan Hansen, 1973 Jeremy Harper, 2000-01 Alex Harrington, 1997 Jack Hartung, 1964-66 Roy Heddleston, 1970 Steve Heflin, 1982 Mike Herndon, 1982-85 Geoff Hinshelwood, 1979-81 Chavis Holmes, 2006-09 Travis Holmes, 2006-09 Hunter Houston, 2008-10 Mike Huffman, 1983-86 Christian Hunter, 2008

|-|-|-|

Walt lykovich, 1968-70

J-J-J-J-J

Justin Jarman, 2006 Dennis Johnson, 1978-81 Kenny Johnson, 1990-91 Lester Johnson, 1994-96 Renard Johnson, 1987 Warren Johnson, 1994-95 Bobby Jones, 1992 Levar Joseph, 2003, 2005 Carl Josey, 2007-10

K-K-K-K-K

Pat Kelley, 1976-78 John Kemper, 1966-68 Gary Kempel, 1962-63 Austin Kenon, 2008-11 Karl Klinar, 1952-54 Ed Kluckowski, 1982-83 Andy Kolesar, 1978-81 John Krovic, 1974-77 Joe Kruszewski, 1964-66 James Kyle, 1956-57

L-L-L-L-L

Jerry Lawson, 1958-60 Ralph Lawson, 1956-59 Gene Lazaroff, 1960-62 David Lester, 1972-74 Richard Little, 2001-04 Kelly Lombard, 1976-78 Adam Lonon, 2007-10 James Lowe, 1955

M-M-M-M

Gary Mackin, 1981-82 Charles MacLeod, 1955-57 Mike Manis, 1968-69 Tadas Mankevicius, 2003-06 Eric Mann, 1997-98, 2000-01 Tim Marshall, 2013 Matt Matheny, 1997-99 Nick Matson, 2007 Craig McCargo, 2006 Darrin McDonald, 1986 John McDowell, 1953-55 Tommy McHugh, 1983-86 James McKemie, 1954-55 Ricky Mears, 1988 Sam Mielnik, 2004-05 Lennon Mings, 1987-90 John Mitchell, 1967-69 Dave Montgomery, 1975-78 Marshall Mundy, 1954 Matt Murrer, 2004-07

N-N-N-N

Harlan Niehaus, 1976-77 Bill Nivison, 1980-81 Donald Nyman, 1953-56

0-0-0-0

Stan Okoye, 2010-13 Frank Oley, 1958-61 Larry Osborne, 1995-96

P-P-P-P

Wayland Parker, 1972 John Patrick, 1970 Jonathan Penn, 1991-93 Erek Perry, 1991 Chris Peta, 1982-83 Charlie Petzold, 1990-92 Dusty Pflugner, 2006-07 Renard Phillips, 1999-2001 J.T. Piribek, 2007 Robin Porter, 1965 Steve Powers, 1966-68 Daron Pressley, 2001-02 Lewis Preston, 1990-93 Bobby Prince, 1993-96 John Prosser, 1963-65

Q-Q-Q-Q-Q

Roy Quinn, 1957-59 Andre Quarles, 1996, 1999-2000

R-R-R-R

Bill Ralph, 1952-54 Ben Rand, 2002-03 Gordie Rawlyk, 1973-74 Greg Ray, 1982 Jerry Renfro, 1970-72 Curt Reppart, 1973-76 Nick Richardson, 1998-2001 Fred Robinson, 2004-07 Bobby Ross, 1956

S-S-S-S-S

Jeryl Salmond, 1977-79 Stephen Sargent, 2008-10 Tom Savage, 1979-81 Darren Sawyer, 1982-85 Bill Schafer, 1970 Charlie Schmaus, 1964-66 Clarence Scott, 1987 lan Sears, 1982-83 Jim Sefick, 1969-71 Lee Seibert, 1970-71 lim Shanley, 1986 Radee Skipworth, 2001-04 Dave Slomski, 1976-77 Saul Smith, 1976 Harold Snyder, 1954-55 Gale Sommers, 1970-71 George Southard, 1956-59 Michael Sparks, 2009-12 Maurice Spencer, 1994-97 Mike Spinelli, 1995-98 Sean Spriggs, 1991-94 Dan Stephens, 1976 Bill Stephens, 1971 Gavin Stephenson, 2013

T-T-T-T

Thomas Tait, 1953-55 Bryan Taueg, 1995-97 Thad Tegtmeyer, 1991 John Thomas, 1969-70 Steve Tooker, 1984-85, 87-88 Aaron Trombley, 1999-2000 Adam Trombley, 2000 Charlie Tyler, 1972-74

U-U-U-U-U

Quinton Upshur, 2012

V-V-V-V

Mark Vest, 1982

W-W-W-W

Steve Wagner, 1977-80 Frank Walter, 1953-55 Tom Watjen, 1975 Bobby Watson, 1962-64 Jarid Watson, 2012-13 Jordan Weethee, 2012 Bob Wentz, 1952-54 Wayne Whiting, 2009-12 Robert Williamson, 1955 Damon Williams, 1987-90 Ramon Williams, 1987-90 Reggie Williams, 2005-08 Cedric Wins, 1982-85 Bryan Woolsey, 1992-94 Steve Wolf, 1972-74 Ralph Wright, 1967

Y-Y-Y-Y

Tony Yelverton, 1982 John Yurachek, 1961-63

2013-14 PHOTO ROSTER



#I Rodney Glasgow 5-10 ♦ 170 ♦ G ♦ Sr. Brooklyn, N.Y. ♦ Good Counsel (Md.) Kings Mountain, N.C. ♦ Kings Mountain



#3 Brian Brown 5-11 ♦ 185 ♦ G ♦ Jr.



#4 Christian Burton 5-10 ♦ 170 ♦ G ♦ Jr. Virginia Beach, Va. ♦ Kellam



#5 Drew Absher 5-10 ♦ 170 ♦ G ♦ Sr. Mocksville, N.C. ♦ The Gunnery (Conn.)



#12 Ot Elmore 6-3 ♦ 190 ♦ G ♦ Fr. Charleston, W. Va. ♦ Fork Union



#15 Trey Chapman 6-6 ♦ 205 ♦ F ♦ Fr. Greensboro, N.C. ♦ Wesl. Christian



#21 Tyrell Mason 6-3 ♦ 190 ♦ G ♦ Fr. Stafford, Va. ♦ Mountain View



#22 QJ Peterson 6-0 ♦ 170 ♦ G ♦ Fr. Hedgesville, W. Va. ♦ Massanutten Mil.



#23 Tim Marshall 6-3 ♦ 185 ♦ G ♦ So. Virginia Beach, Va. ♦ Landstown



#24 D.J. Covington 6-9 ♦ 235 ♦ F ♦ Sr. Virginia Beach, Va.♦ Norfolk Acad.



#25 Craig Hinton 6-7 ♦ 195 ♦ F ♦ Fr.




#32 Phillip Anglade 6-5 ♦ 210 ♦ F ♦ So. Winston-Salem, N.C. ♦ E. Forsyth Long Island, N.Y. ♦ Davidson Day (Va.)



#34 Jarid Watson 6-7 ♦ 215 ♦ C ♦ Jr. Burtonsville, Md. ♦ Springbrook



#35 Julian Eleby 6-3 ♦ 190 ♦ G ♦ So. Fayetteville, N.C. ♦ Fork Union



#40 Jordan Weethee 6-6 ♦ 220 ♦ F ♦ R-So. Greensboro, N.C. ♦ High Point Christian



Duggar Baucom Head Coach Ninth Season