



The Tar Heels were off to Omaha in 1960 for the first College World Series appearance in school history.

1867: The Tar Heels played their first recorded game, routing an all-star team from Raleigh, 34-17.

1891: Baseball returned to Carolina after 23 years and UNC was 1-2 against collegiate competition.

1921: Manly Lewellyn recorded 11 straight victories to lead the Tar Heels to the first of three consecutive state titles.

1932: Bunn Hearn returned to coach the Tar Heels, remaining as head coach for 15 seasons and compiling a 214-133-2 record along the way.

1933: Carolina won the first of six Southern Conference titles in the Hearn era. Hearn's teams would also win a pair of Ration League titles in 1943 and 1945.

1934: The Tar Heels recorded the best winning percentage in school history as they were victorious in 21 of 23 games

1947: Walter Rabb took over the program after Hearn suffered a stroke. Hearn remained at Carolina for another 10 years, but Rabb is credited as being the head coach during that time.

1948: Kenny Black hit .337 and Vinnie DiLorenzo won nine games to lead Carolina to its first NCAA Tournament. The Tar Heels traveled to Kalamazoo, Mich., for the Eastern Regional where they defeated Illinois and lost to Yale and Lafayette.

1954: The Atlantic Coast Conference, formed in May 1953, conducted its first baseball championship season. The Tar Heels placed fifth with a 7-8 league record.

1957: Walter Rabb was officially named head coach, although he is credited for all wins and losses since 1947 when he, in effect, took over the program following Coach Hearn's stroke.

1960: Carolina went 22-7, won its first ACC title and advanced to its first-ever College World Series. The Tar Heels were defeated in the CWS by Minnesota and Oklahoma State.

1964: Walter Rabb was named ACC Coach of the Year after the Tar Heels posted a spotless 14-0 ACC record to win their second league title. All-America pitcher Bill Haywood was 10-1 and leading hitter Ken Willard hit 11 home runs with 40 RBI. No other team in ACC baseball history has ever been undefeated in conference play.

1966: Two-sport star Danny Talbott hit .395 to lead the Tar Heels to their second College World Series appearance. Charlie Carr led the team with a .397 average and relief ace George McRae was 4-0 with a 1.71 ERA.

1967: Garry Hill won all eight of his decisions and allowed just seven earned runs in 89 innings for a 0.70 ERA, the third-best single-season mark in ACC history.

1968: Dave Lemonds went 7-1 with a 1.49 ERA and 96 strikeouts and was named National Player of the Year by The Sporting News.

1970: Eddie Hill, a first-team All-ACC first baseman in 1968 and 1969, was ACC Player of the Year, batting .357 and pitching his way to a 5-1 record and 1.07 ERA.

1972: Carolina played its first game at the new Boshamer Stadium on March 21, 1972, a 3-2 win over High Point in the season opener. Mike Roberts earned first-team All-ACC honors for the third consecutive season.

1977: Walter Rabb retired as head coach following the season, ending a 31-year career which produced a 540-358-9 record, four ACC championships and two trips to the College World Series.

1978: Rookie coach Mike Roberts guided the Tar Heels to a 38-17 season and thirdplace finish at the College World Series. The Tar Heels won the South Regional at Auburn, Ala., and split four contests in Omaha, losing to eventual national champion Southern California 3-2. ACC Player of the Year Greg Norris was 14-2 with a 1.75 ERA and 118 strikeouts and finished the regular season with a no-hitter vs. East Tennessee State.

1979: Jim Atkinson, an All-ACC selection in 1977 and 1978, hit .359 with 16 home runs and 52 RBI to earn ACC Player of the Year honors.

1980: Scott Bradley became the third Tar Heel in as many years to be named the ACC Player of the Year, batting .386 with 10 homers and 63 RBI. Bradley hit .351 during his three-year career and was an All-America choice in 1980 and 1981. The Tar Heels won the ACC regular-season title for the first time since 1969.

1982: Pete Kumiega's suicide squeeze bunt scored the winning run in the 12th inning of the ACC Tournament Championship Game, giving the Heels a 3-2 win over Virginia.

1983: Scott Bankhead won all nine of his decisions, and Carolina won 40-plus games for the first time in history. The 42-10 Tar Heels placed six players on the All-ACC team and won the ACC Tournament for the second straight year.

1984: Scott Bankhead went 11-0 and struck out 124, and catcher B.J. Surhoff hit .400 with 27 extra-base hits and 53 RBI, in leading the Tar Heels to regular-season and tournament ACC titles. Carolina set a then-school record with 44 wins and Bankhead and Surhoff each earned first-team All-America honors. Surhoff set single-season UNC standards with 98 base hits and 65 runs scored. Bankhead and Surhoff also competed on the U.S. Olympic baseball team. Bankhead was the 16th choice of the Kansas City Royals in the June amateur draft.

1985: B.J. Surhoff became the first and only Carolina player to be named first-team All-America in consecutive years following a .388 campaign in which he hit 14 homers and drove in 57 runs. Walt Weiss batted .351 and earned first-team ACC honors. The Milwaukee Brewers selected B.J. Surhoff as the No. 1 pick in the draft. Walt Weiss was the 11th pick in the first round by Oakland.

1987: Outfielder Devy Bell set an ACC career record with 57 home runs.

1989: John Thoden won 12 games and Jesse Levis hit .341 to lead the Tar Heels to a 41-18-1 record, ACC regular-season title and College World Series berth. Carolina defeated second-ranked Mississippi State twice on the Bulldogs' home field to win the South Regional championship. Thoden, a Baseball America third-team All-America selection, was 12-1 with a 2.45 ERA and earned MVP honors at the South Regional. Michael Hoog's complete game, 2-1 victory over MSU in the regional semifinals typified the entire season—terrific pitching and timely hitting. Mike Roberts was named the ACC and Atlantic Region Coach of the Year. Levis led the team in eight offensive categories, was a third-team All-America and was drafted in the fourth



The Tar Heels captured the first of three straight Atlantic Coast Conference titles in 1982.

Carolina Baseball Through The Years

round by the Cleveland Indians.

1990: The Tar Heels won a school-record 51 games, captured the ACC regular season and tournament championships and entered the NCAA Tournament as the top seed at the Northeast Regional. Michael Hoog set UNC career records in wins (30), starts (60), innings (390) and strikeouts (289). Steve Estroff hit .389 with 15 home runs and 73 RBI and was a Baseball America second-team All-America, and shortstop Ron Maurer set a UNC record with a 31-game hitting streak. Jim Dougherty went 12-2 with a 1.71 ERA and Paul Shuey earned Freshman All-America honors with an 8-1 record and eight saves. Carolina set an ACC record March 3 by scoring 19 runs in the fifth inning in a 23-0 win over Seton Hall.

1992: Paul Shuey was the second overall pick in the draft when the Cleveland Indians selected him in the first round.

1993: Carolina won a then-school record 30 games at home, and advanced to the finals of the NCAA Central I Regional. Thad Chrismon tied for first in the nation with an ACC-record 18 saves and was named first-team All-America by Collegiate Baseball. Chad Holbrook finished his career with UNC's highest career totals in hits, stolen bases, triples, games played and at bats.

1994: DH Cookie Massey was a second-team All-America selection by the NCBWA, the ABCA and Collegiate Baseball and named first-team All-ACC.

1995: Carolina earned a No. 3 seed in the NCAA Tournament Atlantic II Regional in Coral Gables, Fla. Sean Murphy set a then-UNC record for strikeouts in a season with 125. Thad Chrismon received All-ACC honors for the third consecutive year. Chrismon finished his career leading both the ACC and UNC with 141 career appearances and 41 saves.

1996: First baseman Michael Stoner was named first-team All-ACC.

1997: Brian Roberts was named the national Freshman of the Year and set school records with a .427 batting average, 102 hits, 24 doubles and 47 stolen bases.

1998: Carolina reached the finals of the NCAA Tournament Atlantic I Regional before losing to No. 1-ranked Miami. Brian Roberts was named UNC's first ACC Player of the Year after batting .353 with 13 home runs, 49 RBI and 63 stolen bases, a total that led the nation. Jarrett Shearin joined Roberts on the first-team All-ACC squad after hitting .346 with 14 homers, 68 RBI and 28 steals. Derrick DePriest set a school record and led the ACC with 44 pitching appearances, going 7-3 with a 3.15 ERA.

1999: Under new head coach Mike Fox, Carolina made its fifth NCAA Tournament appearance of the 1990s. UNC began the season with the best start in school history, 22-2, which included a Carolina-record 16-game winning streak. Carolina peaked at No. 3 in Baseball America's national rankings, also a Tar Heel record, during the strong start. The Heels were led by one of the nation's finest pitching staffs (team ERA of 3.73 ranked eighth nationally), including weekend starters Mike Bynum, Ryan Snare and Kyle Snyder, as well as reliever Derrick DePriest, who posted the nation's lowest ERA (1.71). Snyder and Bynum were both first-round draft picks in the Major League Baseball Draft. Jarrett Shearin finished his career ranked No. 1 in runs, doubles, RBI and hits in the UNC record book. Tyrell Godwin and Dan Moylan earned first-team All-ACC honors.

2000: One year after getting off to its best start in school history, Carolina eclipsed that with a UNC-record 21-game winning streak to open 2000. The Tar Heels went on to post a 46-17 record, their third consecutive 40-win season and the second most victories in school history. The Tar Heels peaked at an all-time-high No. 2 in the Collegiate Baseball and Baseball Weekly polls and earned their third consecutive NCAA Tournament berth. Adam Greenberg earned Freshman All-America honors and was named the ACC Rookie of the Year. Five Tar Heels were named either first-


or second-team All-ACC, including Derrick DePriest and Tyrell Godwin, who were also both All-America selections. Seven Tar Heels were selected in the MLB Draft, including Godwin, who was a first-round supplemental pick of the Texas Rangers.

2001: UNC failed to win at least 40 games and earn an NCAA Tournament bid for the first time since 1997. Second baseman Russ Adams (first-team) and utility player Jason Howell (second-team) were named All-ACC. Adams was the first UNC second baseman to earn first-team All-ACC honors since Roy Clark did so in 1979. Head coach Mike Fox earned his 100th win at Carolina on March 9, becoming the fastest Tar Heel coach to reach the 100-win plateau.


2002: Carolina finished a record-setting 2002 season 43-21, 17-7 in the ACC, its highest league finish since 1990. Adam Greenberg and Chris Maples earned first-team All-ACC honors. Maples established new single-season school records for extra-base hits (48), total bases (190) and at bats (274), while his 23 home runs and 24 doubles were each just one shy of matching school records. His 79 RBI were just two shy of the school record of 81 set in 1985. Greenberg became UNC's career leader with 17 triples. Maples, Greenberg and Russ Adams all earned All-America honors, marking just the second time in school history that three Tar Heels were so honored. As a team, the Tar Heels had a record-setting season at the plate, establishing new school records for batting average (.325), hits (752), doubles (153), home runs (108), runs (541), extra-base hits (279), total bases (1265), runs batted in (491) and slugging percentage (.546).

2003: The Tar Heels (42-23) swept to a win at the NCAA Starkville Regional for their first Regional title since 1989. Jeremy Cleveland had one of the finest seasons in school history, batting .410 and setting a school record with 103 hits. He earned first-team All-ACC and All-America honors. Seniors Sean Farrell and Chad Prosser wrapped their Carolina careers with second-team All-ACC honors, as did Ryan Blake. Prosser and Farrell ended the season ranked first and second in career hits at Carolina. On the mound, freshman Adam Kalkhof went 7-2 with a 4.26 ERA and earned Freshman All-America accolades. Head coach Mike Fox picked up his 200th win at UNC and led the Tar Heels to the NCAA Tournament and their fourth 40-win season in his five years. The Tar Heels also tallied 753 hits as a team, eclipsing the school record set in 2002.

2004: Carolina went 43-21 and 14-10 in the ACC en route



Sean Farrell earned Regional MVP honors, as the Tar Heels captured the NCAA Starkville Regional in 2003.



Carolina capped a record-setting 2006 season with a runner-up finish at the College World Series.

to its third straight NCAA Tournament berth. The Tar Heels were once again sent to the NCAA Columbia Regional and reached the Regional final before falling to the host Gamecocks. Juniors Marshall Hubbard and Chris Iannetta each captured All-America honors, with Hubbard picking up first-team accolades from USA Today Sports Weekly. He also set a single-season school record with 83 RBI. Iannetta was a finalist for the Johnny Bench Award, presented annually to the nation's top catcher. Rookie hurlers Daniel Bard Andrew Miller and Robert Woodard led the Tar Heels on the mound and earned 22 of the team's 43 wins. Bard (8-4, 3.88) was named ACC Freshman of the Year and both Bard and Miller (6-3, 2.93) were named to Baseball America's All-Freshman Team, Senior closer Michael Gross earned eight saves to lead the veteran bullpen.

2005: The Tar Heels went 41-19-1 and won a then-school-record 32 games at Boshamer Stadium. Carolina reached its fourth straight NCAA Tournament and went 1-2 at the NCAA Gainesville Regional. The Tar Heel pitching staff, led by All-ACC picks Robert Woodard and Andrew Miller, posted an ERA of 3.17 for Carolina's lowest mark since 1990. Woodard led the ACC with a 2.11 ERA. A trio of freshmen - Chad Flack, Josh Horton and Seth Williams - earned Louisville Slugger Freshman All-America honors, while Horton and Flack both earned all-conference accolades. Flack set a UNC rookie record with 15 home runs.

2006: Carolina enjoyed a breakthrough season under head coach Mike Fox with a school-record 54 victories and the Tar Heels' fifth trip to the College World Series and first since 1989. Carolina was led by Baseball America National Player of the Year and Roger Clemens Award Winner Andrew Miller, who was 13-2 with a 2.48 ERA and a school-record 133 strikeouts. In the bullpen, senior Jonathan Hovis led the nation with a 1.17 ERA, and sophomore Andrew Carignan topped the ACC with 15 saves. First baseman Chad Flack and All-America shortstop Josh Horton, who won the ACC batting title, each broke the school record for single season hits. Catcher Tim Federowicz picked up freshman All-America honors and set a UNC rookie record with 62 RBI. The Tar Heels, who pounded out a school record 785 hits, won the ACC's Coastal Division with a 22-8 record before winning the NCAA Chapel Hill Regional (the Tar Heels' first at home since 1983) and Tuscaloosa Super Regional en route to Omaha for the CWS.

National Players Of The Year Car




DAVE LEMONDS 1968 The Sporting News National Player of the Year

- Lemonds' No. 22 jersey was retired in a ceremony prior to the start of the April 13, 1996, game with Clemson.
- Earned player of the year honors after compiling a 7-1 record with a 1.49 ERA.
- Struck out 96 batters in just 72.1 innings.
- Also earned first-team All-America and All-ACC honors.
- Selected by the Chicago Cubs in the first round of the 1968 draft and posted a 2.99 ERA in 99.1 big-league innings.




B.J. SURHOFF 1985 The Sporting News National Player of the Year

- Surhoff's No. 9 jersey is one of two retired numbers at Carolina.
- Earned player of the year honors with a .388 average, 14 home runs, 19 doubles and 57 RBI.
- Only player in UNC history to earn first-team All-America honors in back-to-back seasons.
- Won the 1985 Anthony J. McKevlin Award as the ACC's top athlete that year.
- Selected No. 1 overall by the Milwaukee Brewers in the 1985 draft and hit .282 over 19 seasons with the Brewers, Orioles and Brayes.




ANDREW MILLER 2006 Baseball America National Player of the Year

- Went 13-2 with a 2.48 ERA and a school-record 133 strikeouts to claim player of the year honors.
- Won the 2006 Roger Clemens Award as the nation's top pitcher.
- Also picked up first-team All-America, ACC Pitcher of the Year and first-team All-ACC accolades.
- Won UNC's Patterson Medal as the school's top male athlete.
- Selected No. 6 overall by the Detroit Tigers in the 2006 draft and made his major league debut in Yankee Stadium Aug. 30, 2006.



Page 50 2007 UNC Baseball Media Guide





YEAR-BY-YEAR ALL-AMERICAS

YEAR	-BY-YEAK ALL-AMEN	IIUA5
	100000000000000000000000000000000000000	-34
1948	Emmett Cheek, C	ABCA, 1st
1949	Rip Ryan, SS	ABCA, 1st
1949	Sid Varney, C	ABCA, 2nd
1955	Connie Gravitte, OF	ABCA, 2nd
1957	Jim Raugh, P	ABCA, 3rd
1960	Wayne Young, P	ABCA, 2nd
1961	Jim Mooring, OF	ABCA, 1st
1964	Bill Haywood, P	ABCA, 2nd
1966	Danny Talbott, 1B	ABCA, 2nd; TSN, 1st
1968	Dave Lemonds, P	ABCA, 1st; TSN, 1st
1978	Greg Norris, P	ABCA, 1st
1980	Scott Bradley, 3B	ABCA, 2nd
1981	Scott Bradley, C	ABCA, 3rd
1983	Scott Bankhead, P	ABCA, 3rd
1984	Scott Bankhead, P	ABCA, 1st; BA, 1st
1984	B.J. Surhoff, C	ABCA, 1st; BA, 2nd;
		TSN, 1st
1985	B.J. Surhoff, C	ABCA, 1st; BA, 1st
1989	John Thoden, P	BA, 3rd
1989	Jesse Levis, C	ABCA, 3rd
1990	Steve Estroff, 1B	BA, 2nd
1993	Thad Chrismon, P	CB, 1st
1994	Cookie Massey, DH	
		NCBWA, 2nd; CB, 2nd
1994	Thad Chrismon, P	CB, 2nd
1994	Manny DaSilva, C	CB, 2nd
1996	Michael Stoner, 1B	CB, 2nd
1997	Brian Roberts, SS	NCBWA, 2nd;
1998	Prion Doborto CC	CB, 3rd
1990	Brian Roberts, SS	NCBWA, 1st; CB, 2nd; TSN, 2nd
2000	Derrick DePriest, P	NCBWA, 2nd;
2000	Demok Ber Hest, 1	CB, 3rd
2000	Tyrell Godwin, OF	NCBWA, 2nd;
		BA, 3rd; CB, 3rd
2002	Russ Adams, IF	BA, 1st; NCBWA, 3rd
2002	Adam Greenberg, Ol	
2002	Chris Maples, 3B	CB, 1st; BA, 2nd
2003	Jeremy Cleveland, O	
2004	Marshall Hubbard, O	
	NCBWA	A, 2nd; BA, 3rd; CB, 3rd
2004	Chris lannetta, C	BA, 3rd; CB, 3rd
2006	Josh Horton, SS	BA, 2nd; CB, 3rd
2006	Andrew Miller, P	ABCA, 1st; BA, 1st;
		CB, 1st; NCBWA, 1st
I		

ABCA: Coaches; NCBWA: Writers; BA: Baseball America; CB: Collegiate Baseball; TSN: The Sporting News; SW: USA Today Sports Weekly

RUSS ADAMS, SS/3B/2B

1ST, BASEBALL AMERICA (2002) • 3RD, NCBWA (2002)

Year	AVG.	G	AB	R	Н	2B	3B I	HR	RBI
2000	.322	50	143	26	46	7	1	0	19
2001	.331	57	239	52	79	13	2	1	41
2002	.370	63	254	75	94	20	3	7	55
Totals	.344	170	636	153	219	40	6	8	115

SCOTT BANKHEAD, P

3RD, ABCA (1983) • 1ST, ABCA (1984) 1ST, BASEBALL AMERICA (1984)

Year	ERA	W-L	Sv	G/GS	IP	Н	ВВ	K
1982	4.11	4-3	- 0	11/11	61.1	58	32	48
1983	2.38	9-0	0	11/11	75.2	54	22	85
1984	1.50	11-0	0	14/14	96.0	65	29	124
Totals	2.47	24-3	0	36/36	233.0	177	83	257

SCOTT BRADLEY, C/3B

2ND, ABCA (1980) • 3RD, ABCA (1981)

Year	AVG.	G	AB	R	Н	2B	3B HR	RBI	
1979	.309	49	204	28	53	11	3 2	31	
1980	.386	56	249	59	96	22	2 10	63	
1981	.352	51	216	42	76	11	2 12	50	
Totals	.336	156	669	129	225	44	7 24	144	

EMMETT CHEEK, C

1ST, ABCA (1948) STATISTICS UNAVAILABLE

THAD CHRISMON. P

1ST, COLLEGIATE BASEBALL (1993) 2ND, COLLEGIATE BASEBALL (1994)

Year	ERA	W-L	Sv	G/GS	IP	Н	BB	K
1992	3.34	8-3	1	32/5	113.1	109	46	70
1993	2.93	5-3	18	38/1	89.0	66	25	95
1994	2.37	6-2	10	35/0	64.2	46	23	53
1995	2.86	7-4	12	36/0	63.0	60	20	61
Totale	2 05	26-12	41	1/11/6	330 0	291	11/	270

JEREMY CLEVELAND, OF

2ND, COLLEGIATE BASEBALL (2003)

Year	AVG.	G	AB	R	Н	2B	3B	HR	RBI	
2001	.277	55	202	38	56	10	0	2	34	
2002	.333	51	171	32	57	11	0	10	31	
2003	.410	65	251	74	103	20	1	19	65	
Totals	346	171	624	1///	216	41	1	31	130	

MANNY DASILVA, C

2ND, COLLEGIATE BASEBALL (1994)

Year	AVG.	G	AB	R	Н	2B	3B	HR	RBI	
1992	.293	49	164	39	48	14	0	5	30	
1993	.339	62	224	45	76	12	3	15	66	
1994	.399	55	233	61	93	12	1	14	46	
Totals	.349	166	621	145	217	38	4	34	142	



Carolina Baseball All-Americas

DERRICK DEPRIEST, P

2ND, NCBWA (2000) • 3RD, COLLEGIATE BASEBALL (2000)

Year	ERA	W-L	Sv	G/GS	IP	Н	ВВ	K
1997	5.92	1-0	0	9/4	24.1	30	6	13
1998	3.15	7-3	7	44/1	114.1	112	35	76
1999	1.71	7-6	7	36/1	73.2	73	22	72
2000	2.89	4-5	12	35/1	74.2	69	31	66
Totals	2.95	19-14	26	124/7	285.6	284	94	227

STEVE ESTROFF. 1B

2ND, BASEBALL AMERICA (1990)

/ear	AVG.	G	AB	R	Н	2B	3B	HR	RBI	
1988	.204	25	49	9	10	1	1	2	9	54
1989	.268	47	138	20	37	10	0	3	18	
1990	.389	63	229	51	89	20	3	15	73	
1991	.273	42	154	20	42	14	0	2	25	
Totals	.312	177	570	100	178	45	4	22	125	

TYRELL GODWIN, OF

2ND, NCBWA (2000) • 3RD, BASEBALL AMERICA (2000) 3RD, COLLEGIATE BASEBALL (2000)

Year	AVG.	G	AB	R	Н	2B	3B	HR	RBI	
1998	.337	40	83	19	28	8	2	4	17	
1999	.371	58	221	56	82	13	5	7	58	
2000	.363	57	226	50	82	6	4	11	67	
Totals	362	155	530	125	102	27	11	22	1/12	

CONNIE GRAVITTE. OF

2ND, ABCA (1955)

Year	AVG.	G	AB	R	Н	2B	3B I	ΗR	RBI	
1952	.276	16	58	10	16	4	1	3	13	
1953	.285	27	105	22	30	8	3	4	20	
1954	.346	23	78	25	27	4	1	6	16	
1955	.356	24	87	25	31	6	1	7	15	
Totals	.317	90	328	82	104	22	6	20	64	

ADAM GREENBERG. OF

3RD, BASEBALL AMERICA (2002)

Year	AVG.	G	AB	R	н	2B	3B F	IR	RBI	
2000	.386	61	254	69	98	15	7	8	39	
2001	.310	57	210	52	65	13	3	2	30	
2002	.337	64	267	80	90	17	7	17	57	
Totals	.324	182	731	201	253	45	17 :	27	126	

BILL HAYWOOD, P


2ND, ABCA (1964)

Year	ERA	W-L	Sv	G/GS	IP	Н	BB	K
1963	1.65	6-4	-	16/4	71.0	62	15	62
1964	1.13	10-1	-	16/4	87.1	55	24	83
Totals	1.36	16-5	-	32/8	158.1	117	39	145



2007 UNC Baseball Media Guide Page 57

All-Americas Carolina Baseball



MARSHALL HUBBARD, OF

1ST, USA TODAY SPORTS WEEKLY (2004) • 2ND NCBWA (2004) • 3RD, BASEBALL AMERICA (2004) 3RD, COLLEGIATE BASEBALL (2004)

Year	AVG.	G	AB	R	Н	2B	3B HR R	BI
2004	.352	64	250	55	88	21	3 17	83
Totals	.352	64	250	55	88	21	3 17	83

JOSH HORTON, SS

2ND, BASEBALL AMERICA (2006) 3RD, COLLEGIATE BASEBALL (2006)

Totals	.375	126	464	91	174	28	4	9	94	
2006	.395	68	271	62	107	17	1	7	59	
2005	.347	58	193	29	67	11	3	2	35	
Year	AVG.	G	AB	R	н	2B	3B F	ΉK	KBI	

CHRIS IANNETTA, C

3RD, BASEBALL AMERICA (2004) 3RD, COLLEGIATE BASEBALL (2004)

Year	AVG.	G	AB	R	Н	2B	3B	HR	RBI	
2002	.333	51	165	35	55	7	0	9	34	
2003	.319	65	232	44	74	13	2	8	55	
2004	.336	64	244	61	82	19	0	15	71	
Totals	.329	180	641	140	211	39	2	32	160	

DAVE LEMONDS. P

1ST, ABCA (1968) • 1ST, THE SPORTING NEWS (1968)

Year	ERA	W-L	Sv	G/GS	IP	Н	BB	K
1968	1.49	7-1	-	13/8	72.1	41	39	96
Totals	1.49	7-1	-	13/8	72.1	41	39	96

JESSE LEVIS, C

3RD, ABCA (1989)

Year	AVG.	G	AB	R	Н	2B	3B HR	RBI	
1987	.344	43	122	35	42	12	0 1	18	
1988	.317	60	205	47	65	13	0 10	37	
1989	.341	60	229	41	78	11	0 6	38	
Totale	333	163	556	123	185	36	0 17	93	

CHRIS MAPLES, 3B

1ST, COLLEGIATE BASEBALL (2002) 2ND, BASEBALL AMERICA (2002)

Year	AVG.	G	AB	R	Н	2B	3B	HR	RBI	
1999	.240	36	25	7	6	0	0	2	11	
2000	.306	53	111	21	34	9	1	0	21	
2001	.288	57	198	35	57	11	1	7	39	
2002	.347	64	274	62	95	24	1	23	79	
Totals	.316	210	608	125	192	44	3	32	150	

COOKIE MASSEY, DH

2ND, COLLEGIATE BASEBALL (1994) • 2ND, ABCA (1994) 2ND, NCBWA (1994)

Year	AVG.	G	AB	R	Н	2B	3B HR	RBI	
1993	.283	62	223	44	63	12	0 18	50	
1994	.345	46	197	56	68	17	0 22	49	
Totale	312	108	420	100	131	20	0.40	aa	

ANDREW MILLER, P

1ST, ABCA (2006) • 1ST BASEBALL AMERICA (2006) 1ST, COLLEGIATE BASEBALL (2006) • 1ST, NCBWA (2006)

Year	ERA	W-L	Sv	G/GS	IP	Н	ВВ	K
2004	2.93	6-3	0	18-15	89.0	64	48	88
2005	2.98	8-4	0	16-16	96.2	78	52	104
2006	2.48	13-2	1	20-18	123.1	100	40	133
Totals	2.77	27-9	1	54-49	309.0	242	140	325

JIM MOORING, OF

1ST, ABCA (1961)

Year	Avg.	G	AB	R	Н	2B	3B I	HR	RBI	
1961	.427	19	75	13	32	4	3	3	21	
Totals	.427	19	75	13	32	4	3	3	21	

GREG NORRIS. P

1ST, ABCA (1978)

Year	ERA	W-L	Sv	G/GS	IP	Н	BB	K
1977	2.64	4-0	-	9/7	61.1	40	31	64
1978	1.75	14-2	-	16/16	133.2	78	65	118
1979	4.18	5-4	-	15/8	60.1	52	49	55
Totals	2.54	23-6	-	40/31	255.1	170	145	237

JIM RAUGH, P

3RD, ABCA (1957)

Year	ERA	W-L	Sv	G	IP	Н	BB	K
1955	2.70	5-5	-	12	82.0	71	27	61
1956	2.71	6-4	-	14	80.0	62	31	59
1957	1.81	7-3	-	13	93.2	58	28	81
Totals	2.39	18-12	-	39	255.2	191	86	201

BRIAN ROBERTS, SS

2ND, NCBWA (1997) • 3RD, COLLEGIATE BASEBALL (1997) 1ST, NCBWA (1998) • 2ND, COLLEGIATE BASEBALL (1998) 2ND, THE SPORTING NEWS (1998)

Year	AVG.	G	AB	R	Н	2B	3B F	lR	RBI	
1997	.427	60	239	63	102	24	1	8	44	
1998	.353	65	258	79	91	21	2	13	49	
Totals	.388	125	497	142	193	45	3 :	21	93	

RIP RYAN, SS

1ST, ABCA (1949)

Year	Avg.	G	AB	R	Н	2B	3B I	ΗR	RBI	
1947	N/A									
1948	N/A									
1949	.359	-	117	29	42	6	8	1	25	

MICHAEL STONER. 1B

2ND, COLLEGIATE BASEBALL (1996)

Year	AVG.	G	AB	R	Н	2B	3B HR	RBI	
1995	.320	61	253	47	81	15	1 12	41	
1996	.346	56	228	55	79	14	2 20	65	
Totals	.333	117	481	102	160	29	3 32	106	

B.J. SURHOFF, C

1ST, ABCA (1984) • 1ST, THE SPORTING NEWS (1984) 2ND, BASEBALL AMERICA (1984) • 1ST, ABCA (1985) 1ST, BASEBALL AMERICA (1985)

Year	AVG.	G	AB	R	н	2B	3B HR	RBI	20
1983	.386	52	207	45	80	16	3 7	49	
1984	.400	57	245	65	98	11	5 11	51	ш
1985	.388	58	224	77	87	19	0 14	57	0.1
Totals	.392	167	676	187	265	46	8 32	157	7.44

DANNY TALBOTT, 1B

1ST, THE SPORTING NEWS (1966) • 2ND, ABCA (1966)

Year	Avg.	G	AB	R	H	2B	3B I	HR	RBI	
1965	.362	28	105	11	38	12	2	1	24	٦
1966	.395	34	129	23	51	10	3	3	21	
1967	.305	27	105	20	32	3	3	0	18	
Totals	.357	89	339	54	121	25	8	4	63	

JOHN THODEN, P

3RD, BASEBALL AMERICA (1989)

Year	ERA	W-L	Sv	G/GS	IP	Н	ВВ	K
1987	5.14	1-0	0	7/7	35.0	38	13	26
1988	2.86	7-3	0	13/12	85.0	90	23	61
1989	2.42	12-1	0	19/19	133.2	110	25	98
Totals	2.94	20-4	0	39/40	253.2	238	61	185

SID VARNEY, C

2ND, ABCA (1949)

Year	Avg.	G	AB	R	н	2B	3B I	HR	RBI	
1947	N/A									
1948	N/A									
1949	360		97	16	35	9	2	2	22	

WAYNE YOUNG, P

2ND, ABCA (1960)

Year	ERA	W-L	Sv	G	IP	Н	BB	K
1958	0.90	7-3	-	13	100.1	53	37	78
1959	2.40	6-3	-	12	74.1	67	33	53
1960	1.50	9-3	-	14	108.0	76	29	69
Totals	1.53	22-9	-	39	282.2	196	99	200



Carolina Baseball ACC Honors



ALL-ATLANTIC COAST CONFERENCE

(1st) Connie Gravitte, OF (2nd) Joe Mosier, 1B; Fred Dale, SS; Joe Morgan, P

1955 (1st) Harry Lloyd, UT; Connie Gravitte, OF (2nd) Albert Long, UT; Jim Raugh, P 1956 (2nd) Chuck Hartman, 2B; Jim Raugh, P

1957 (1st) Dick Hudson, UT; Jim Raugh, P (2nd) Don Lewis, 2B; Jim Legette, C

1958 (1st) Carson Oldham, 2B; Gerald Griffin, UT; Wayne Young, P (2nd) Alton Pons, 3B

1959 (2nd) Harold Workman, SS; John Burgwyn, OF; Wayne Young, P

(1st) Ferg Norton, 3B; Gerald Griffin, OF; 1960 John Burgwyn, OF; Wayne Young, P

1961 (1st) Ferg Norton, 3B; Jim Mooring, OF (2nd) Len Dellolio, 1B; Paul Swing, UT; Nick Warren, P

1962 (1st) Paul Swing, 2B

(2nd) Buddy Tilden, OF; Heyward Hull, OF

1963 (2nd) Heyward Hull, OF

(1st) Jim Speight, SS; Ken Willard, OF; 1964 Bill Haywood, P

1965 (1st) Danny Talbott, 1B; Dick Prindle, 2B (1st) Danny Talbott, 1B; Danny Walker, P; 1966

Charlie Carr. OF 1967 (1st) Charlie Carr, OF; Garry Hill, P

(2nd) Danny Talbott, 1B-3B; Charlie Thomas, 2B; Skip Hull, C

1968 (1st) Skip Hull, C; Charlie Carr, OF; Dave Lemonds, P (2nd) Ron Lemonds, 3B

1969 (1st) Tom Buskey, P; Eddie Hill, 1B; Skip Hull, C

(2nd) Charlie Thomas, 2B; Ron Lemonds,

1970 (1st) Eddie Hill, 1B; Mike Roberts, C (2nd) Eddie Hill, P-OF

1971 (1st) Mike Roberts, C (2nd) Jack Gillis, OF; Bobby Elliot, 3B; Jim Chamberlain, P

1972 (1st) Mike Roberts, C (2nd) Bobby Guthrie, 3B; Dale Lydecker, OF; Mike Merritt, P; Jim Chamberlain, P

1973 (1st) Mike Merritt, P (2nd) Jack Leachman, 1B

1974 (1st) Bobby Guthrie, 2B; Dale Lydecker, OF; Mike Merritt, P (2nd) Bill Paschall, P

1975 (1st) Chris Knepp, C (2nd) Steve Rackley, 2B; Bill Paschall, P;

Mike Merritt, P (1st) Steve Rackley, OF

(2nd) Early Jones, OF; Bill Paschall, P (1st) Randy Warrick, 3B

1977 (2nd) Jim Rouse, DH

(1st) Greg Norris, P; Jim Atkinson, 3B (1st) Roy Clark, 2B; Jim Atkinson, 3B 1978 1979 (2nd) Bill Gallagher, P

1980 (1st) Scott Bradley, 3B; Dwight Lowry, C; Lloyd Brewer, DH

(2nd) P.J. Gay, OF; Mark Ochal, P 1981 (1st) Scott Bradley, C; Joe Reto, DH (2nd) Joe Reto, 1B; Chris Pittaro, SS; Greg Schuler, OF; Drex Roberts, OF; Mark Ochal, P

1982 (1st) Pete Kumiega, 1B

(2nd) Chris Pittaro, SS; Greg Schuler, OF 1983 (1st) Scott Bankhead, P; B.J. Surhoff, C; Drex Roberts, DH

(2nd) Jeff Hubbard, 3B; Walt Weiss, SS; Pete Kumiega, 1B

(1st) Walt Weiss, SS; Jeff Hubbard, 3B; 1984 Todd Wilkinson, OF; B.J. Surhoff, C; Scott Bankhead, P

(2nd) Roger Williams, P; B.J. Surhoff, DH 1985 (1st) Scott Johnson, OF; B.J. Surhoff, C; Walt Weiss, SS; Roger Williams, P

1986 (1st) Scott Johnson, OF (2nd) Devy Bell, OF

1988 (2nd) Jesse Levis, C; Ron Maurer, SS

1989 (1st) Jesse Levis, C

(2nd) Ron Maurer, SS; John Thoden, P

1990 (1st) Steve Estroff, 1B; Ron Maurer, SS; Paul Shuev. RP (2nd) Dave Arendas, 2B; Jim Dougherty, SP: Brad Woodall, RP

1991 (1st) Brad Woodall, UT

1993 (1st) Cookie Massey, DH (2nd) Thad Chrismon, RP; Chad Holbrook,

OF; Keith Grunewald, SS

1994 (1st) Cookie Massey, DH; Thad Chrismon,

(2nd) Manny DaSilva, C 1995 (2nd) Thad Chrismon, RP

(1st) Michael Stoner, 1B 1996 (2nd) Corey Richardson, RP

1997 (1st) Brian Roberts, SS

(2nd) Mike Bynum, SP; Rodney Nye, UT 1998 (1st) Brian Roberts, SS; Jarrett Shearin,

(2nd) Chris LaMarsh, DH

1999 (1st) Tyrell Godwin, OF; Dan Moylan, C





(2nd) Derrick DePriest, RP; Chris LaMarsh. DH: Jarrett Shearin. OF 2000 (1st) Derrick DePriest, RP (2nd) Ryan Earey, 1B/DH/P; Tyrell Godwin, OF; Adam Greenberg, OF; Ryan Snare, P

2001 (1st) Russ Adams, 2B (2nd) Jason Howell, UT 2002 (1st) Adam Greenberg, OF

(1st) Chris Maples, UT 2003 (1st) Jeremy Cleveland, OF

(2nd) Ryan Blake, AL; Sean Farrell, OF; Chad Prosser, AL

(1st) Daniel Bard, SP; Marshall Hubbard, OF; Chris Iannetta, C (2nd) Greg Mangum, AL; Andrew Miller,

2005 (1st) Robert Woodard, SP (2nd) Chad Flack, 1B; Josh Horton, SS; Andrew Miller, SP

2006 (1st) Jay Cox, OF; Josh Horton, SS; Andrew Miller, SP (2nd) Robert Woodard, SP

(1st) denotes first-team (2nd) denotes second-team AL denotes at-large selection

ACC 50TH ANNIVERSARY TEAM

Scott Bankhead Scott Bradley B.J. Surhoff Walt Weiss

ACC PLAYER OF THE YEAR

Eddie Hill 1970 1978 **Greg Norris** 1979 Jim Atkinson Scott Bradley 1980 Brian Roberts 1998

ACC PITCHER OF THE YEAR

2006 Andrew Miller

ACC ROOKIE OF THE YEAR

1997 Brian Roberts Adam Greenberg 2000 2004 Daniel Bard

ACC COACH OF THE YEAR

1964 Walter Rabb 1989 Mike Roberts

ACC ATHLETE OF THE YEAR

1966 Danny Talbott 1985 B.J. Surhoff

Team Awards Parolina Baseball



FRANCIS "TRIPP" BOURNE AWARD Most Dedicated Player

MO9f	DGUIGALGU FIA
1970	Bobby Elliott
1971	Jim Rhodes
1972	Tom Gillis
1973	Bobby Guthrie
1974	Jim Baldwin
1975	Bill Paschall
1976	Mike Fox
1977	Brad Lloyd
1978	Roy Clark
1979	Scott Bradley

1980 Scott Bradley1981 Tom Daily1982 Pete Kumiega1983 Kenny Anderson

1984 Todd Wilkinson 1985 Walt Weiss 1986 Devy Bell

1987 Devy Bell 1988 Jesse Levis, Tom

1988 Jesse Levis, Tom Nevin
1989 Jesse Levis
1990 Todd Nichols
1991 Mark Kinaston

1992 Cy Richardson1993 Michael Jerzembeck

1994 Ethan Stein



Page 6 2007 UNC Baseball Media Guide

1995	Crandel Coltrane, Ethan Stein
1996	Crandel Coltrane, Jeremy Sessoms
1997	Justin Raniszeski
1998	Richie Grimsley
1999	Dan Moylan
2000	B.J. Finnerty
2001	Bart Walker
2002	Sean Farrell
2003	Ryan Blake, Mark Griffin
2004	Mark Griffin
2005	Jonathan Hovis
2006	Mike McKee

S.H. BASNIGHT AWARD

Most Valuable Player/Pitcher

	MOST	valuable Player/
	1957	Al Pons
	1958	Jim Raugh
	1959	John Burgwyn
	1960	Wayne Young
	1961	Tommy Camp
	1962	David Murr
	1963	Roland Tilden
	1964	Jim Speight
	1965	Charles Flemming
	1966	Robert Walker
	1967	Danny Talbott
	1968	Charlie Carr
ĺ	1969	Floyd Hull
	1970	Eddie Hill
	1971	Bobby Elliott
	1972	Mike Roberts
	1973	Jack Leachman
	1974	Bobby Guthrie
	1975	Bruce Arrowood

1976 Bill Paschall 1977 Randy Warrick 1978 Matt Wilson 1979 Jim Atkinson James Parks 1980 1981 Scott Bradley 1982 Chris Pittaro Pete Kumiega 1983 1984 Scott Bankhead 1985 B.J. Surhoff 1986 Devy Bell 1987 Howard Freiling

1988 Tom Nevin, Michael Hoog1989 John Thoden

1990 Ron Maurer, Jim Dougherty1991 Brad Woodall

1992 Chad Holbrook, Paul Shuey
1993 Chad Holbrook, Thad Chrismon
1994 Manny DaSilva & Cookie Massey,
Brian Willman

1995 David Boone & Michael Stoner,

Sean Murphy 1996 Michael Stoner, Ethan Stein Brian Roberts, 1997 Rodney Nye & Scott McAllister Brian Roberts, Derrick DePriest 1998 Tyrell Godwin, Derrick DePriest 1999 2000 Adam Greenberg, Ryan Snare Russ Adams, Jason Howell 2001 2002 Chris Maples, Scott Autrey Jeremy Cleveland, Daniel Moore 2003 2004 Chris Iannetta, Michael Gross Chad Flack, Robert Woodard 2005 Chad Flack & Josh Horton, 2006

Jonathan Hovis & Andrew Miller

WALTER RABB AWARD

Most Improved Player

1978 Lloyd Brewer 1979 Bill Musser 1980 Paul Gay Chris Kahler 1981 1982 Tom Daily 1983 Jeff Hubbard, Todd Wilkinson 1984 Bill Douglas 1985 Scott Johnson 1986 Paul Devlin

1987 Howard Freiling, Darrin Campbell1988 Chris Lauria, Ron Maurer

1989 Brad Woodall
1990 Steve Estroff
1991 Matt Wooten
1992 Chris Cox
1993 Manny DaSilva
1994 Manny DaSilva

1995 Richie Grimsley, Jim Wallace

1996 Corey Richardson
1997 Gregg Donohue
1998 Jarrett Shearin
1999 Clay Hooper
2000 Chris Elmore
2001 Brandon Russell


2002 Michael Gross, Jeremy Cleveland

2003 Scott Senatore
2004 Ross Cook Jor

2004 Ross Cook, Jonathan Hovis

2005 Justin Webb

2006 Jay Cox, Benji Johnson



Carolina Baseball U.S. National Team



Tim Federowicz played with the U.S. National Team that went 28-2-1 en route to the FISU World Championship in 2006. He drove in seven runs and struck out 10 in 5.2 innings on the mound.

CAROL	INA'S U.S. NATIONAL TEAM PLAYERS
1955	Bill Lore, Pan American Games
1959	Ferg Norton, Pan American Games
1975	Chris Knepp, Pan American Games
1978	Greg Norris, World Championships
1980	Scott Bradley, World Championships
1982	Brad Powell, World Championships
	Howard McCullough, (Coach) All-Star Tour
1984	Scott Bankhead, Olympic Games
	B.J. Surhoff, Olympic Games
	Roger Williams, World Championships
1985	Scott Johnson, Intercontinental Cup
	Matt Merullo, Intercontinental Cup
1986	Jesse Levis, U.S. Olympic Festival &
	Junior World Championships
1987	Kreg Gresham, U.S. Olympic Festival &
1000	Junior World Championships
1988	Jesse Levis, Harbor Tournament (Taiwan)
1989	Donnie Leshnock, U.S. Olympic Festival
4004	Brad Woodall, Presidential Cup (Taiwan)
1991	Donnie Leshnock, Pre-Pan American Games Tour
1993	Paul Shuey, Pan American Games Jim Wallace, U.S. Olympic Festival
1993	A.Y. Yoder, U.S. Olympic Festival
1995	Chris Elmore, U.S. Olympic Festival
1997	Brian Roberts, U.S. National Team
1331	Ryan Snare, U.S. National Team Trials
1999	Tyrell Godwin, U.S. National Team
2000	Adam Greenberg, U.S. National Team Trials
2003	Daniel Bard, U.S. Junior National Team
2004	Daniel Bard, U.S. National Team

Tim Federowicz, U.S. National Team

2006

TOP 15 USA BASEBALL NATIONAL TEAM COLLEGIATE PROGRAMS (1984-2005)


USA Baseball conducted a comprehensive study of U.S. National Team participation by collegiate baseball programs in the summer of 2005. Out of the 117 colleges and universities which have sent players to participate with the National Team, UNC ranked 13th overall.

		Α	В	C 1	Total
1.	Stanford	24	33	19	76
2.	Georgia Tech	17	19	10	46
3.	Miami (Fla.)	15	17	13	45
4.	Southern California	13	18	13	44
	Cal State Fullerton	14	17	13	44
6.	Florida State	13	14	10	37
7.	Clemson	9	13	9	31
8.	Texas	10	12	8	30
	Arizona State	10	11	9	30
10.	Wichita State	8	13	8	29
11.	Texas A&M	8	10	8	26
12.	Long Beach State	8	9	8	25
13.	NORTH CAROLINA	9	9	6	24
	Louisiana State	8	9	7	24
	Tennessee	7	9	8	24

- A Total # of USA National Team players produced from 1984-2005
- B Total # of participations on the USA National Team by those players
- C Total # of years (out of 22) the program has produced at least one USA National Team player



Daniel Bard pitched with the U.S. National Team, which won gold at the FISU II World University Baseball Championships in Tainan, Taiwan, in 2004.



Scott Bankhead was one of four Tar Heels featured in USA Baseball's 25th Anniversary Box Set from Upper Deck in 2004.

Major League Baseball Draft Car

	RESULTS & SIGNINGS (SINCE
1966	Danny Talbott, Orioles
1967	Garry Hill, Braves Mike Flanagan, Astros
1968	Dave Lemonds, Cubs (1)
Male	Charlie Carr, Mets (38)
malified /	Bruce Bolick, Pirates
1969	Tom Buskey, Indians
1970	Eddie Hill, Reds (14)
1971	Pres Ruddell, Twins
19/1	Greg Pavlick, Mets (2) Larry Kiser, Phillies (3)
1972	Mickey Hickerson, White Sox (2)
	Mike Roberts, Royals (34)
1973	Jim Chamberlain, Phillies
1974	John Danneman, Independent
	Dale Lydecker, Mets
1975 1976	Mike Merritt, Angels (12)
1976	Bill Paschall, Royals (3) Steve Rackley, Cubs
1978	Dave Barnett, Expos
	Kevin Haeberle, Twins
1979	Blaine Smith, Astros (16)
	Jim Atkinson, Royals (20)
	Roy Clark, Mariners (24)
	Monte DeRatt, Blue Jays Greg Norris, Braves
	Greg Robinson, Rangers
1980	Dwight Lowry, Tigers (11)
	David Kirk, Padres (34)
	Shayne Hammond, Dodgers
1981	Scott Bradley, Yankees (3)
	Craig Shumock, Padres (8) Mark Ochal, Padres (12)
	James Parks, Cardinals
	Eddie Waynick, Red Sox
1982	Chris Pittaro, Tigers (6)
	Dave Droschak, Cardinals
1983	Drex Roberts, Blue Jays (7)
	Pete Kumiega, Cubs Greg Schuler, Orioles
1984	Scott Bankhead, Royals (1)
	Jeff Hubbard, Orioles
	Chris Kahler, Indians
	Jim Thrift, Athletics
1985	Todd Wilkinson, Expos (15)
1900	B.J. Surhoff, Brewers (1) Walt Weiss, Athletics (1)
	Blaine Deabenderfer, Athletics (1)
	Roger Williams, Cubs (4)
	Steve McGuire, Angels (10)
	Brad Powell, Orioles (15)
	Greg Karpuk, Indians (18)
1986	Tim McGee, Red Sox Matt Merullo, White Sox (7)
.000	Gordon Douglas, Giants (13) DNS
	Scott Johnson, Indians (21)
	Bill Robinson, Mets (23)
4605	Tim Kirk, Pirates (30)
1987	Howard Freiling, Dodgers (8)
	David Trautwein, Mets (22) Doug Torborg, Pirates (27)
	Todd Kopczynski, Rangers (37)
	Paul Devlin, Red Sox
1988	Darin Campbell, Indians (22)
1989	Jesse Levis, Indians (4)
	Scott Lodgek, Mariners (7)
1990	John Thoden, Expos (11) Ron Maurer, Dodgers (23)
1330	Michael Hoog Braves



Carolina first-rounders Daniel Bard (2006), Paul Shuey (1992), B.J. Surhoff (1985) and

Andr	ew Miller (2006).
1991	Jim Dougherty, Astros (26)
	Brad Woodall, Braves
1992	Paul Shuey, Indians (1)
	Donnie Leshnock, Yankees (5)
	Mark Kingston, Brewers (41)
1993	Michael Jerzembeck, Yankees (5)
	Keith Grunewald, Rockies (12)
	Derek Manning, Athletics (26)
	Chris Cox, Braves (32)
1994	Manny DaSilva, Athletics (18)
	Chris Madonna, Mets
1995	Sean Murphy, Rockies (31)
	Brian Willman, Reds (31) DNS
	Thad Chrismon, Braves
	Hanes Torbett, Mets
1996	Ethan Stein, Royals (12)
	Brian Whitlock, Indians (28)
	Mike Stoner, Diamondbacks
1997	Jim Wallace, Astros (16)
	Brett Kaplan, Pirates (43)
1998	Jarrett Shearin, Mariners (11) DNS
1999	Kyle Synder, Royals (1)
	Mike Bynum, Padres (1-supplemental)
	Brian Roberts, Orioles (1-supplemental)
	Jarrett Shearin, Royals (14)
2000	Tyrell Godwin, Rangers (1-sup.) DNS
	Ryan Snare, Reds (2)
	Eric Henderson, Brewers (4)
	Ryan Earey, Padres (6)
	Dan Moylan, Cardinals (8)
	Derrick DePriest, Expos (17)


Chris Elmore, Red Sox (17) Clay Hooper, Yankees 2001 Tyrell Godwin, Blue Jays (3) Jason Howell, Red Sox Ralph Roberts, Braves 2002 Russ Adams, Blue Jays (1) Chris Maples, Tigers (6) Scott Autrey, Devil Rays (7) Adam Greenberg, Cubs (9)

Daniel Moore, Padres (2) Jeremy Cleveland, Rangers (8) Ryan Blake, Marlins (22) Sean Farrell, Athletics (25) Chad Prosser, Astros (28)

Sammy Hewitt, Rangers (34) DNS 2004 Chris Iannetta, Rockies (4) Marshall Hubbard, Mariners (8) Garry Bakker, White Sox (11) Kevin Brower, Tigers (33) Michael Gross, Cardinals (33) Bo Dickerson, Cardinals 2005 Mike Daniel, Nationals (7) Justin Webb, Marlins (23) Matt Ellington, Marlins Adam Kalkhof, Royals

2006 Andrew Miller, Tigers (1) Daniel Bard, Red Sox (1) Jay Cox, Rockies (22) Robert Woodard, Cardinals (48) DNS Jonathan Hovis, Yankees

Teams listed are the organizations with which the players first signed. The numbers following the teams are draft rounds. DNS - Did not sign



Michael Hoog, Braves

lina Basehall Tar Heels In Major League Baseball

UO99 WINNIA										
Year	Team	AVG.	G	AB	R	Н	2B	3B	HR	RBI
2004	Tor.	.306	22	72	10	22	2	1	4	10
2005	Tor.	.256	139	481	68	123	27	5	8	63
2006	Tor.	.219	90	251	31	55	14	- 1	3	28
Totals	5	.249	251	804	109	200	43	7	15	101

CHRIS IANNETTA

 Year
 Team
 AVG.
 G
 AB
 R
 H
 2B 3B
 HR
 RBI

 2006
 Col.
 .260
 21
 77
 12
 20
 4
 9
 2
 10

ANDREW MILLER

 Year
 Team
 ERA
 W-L
 Sv
 G/GS
 IP
 H
 BB
 K


 2006
 Det.
 6.10
 0-1
 0
 8/0
 10.1
 8
 10
 6

BRIAN ROBERTS

Year	Team	AVG.	G	AB	R	Н	2B	3B	HR	RBI
2001	Balt.	.253	75	273	42	69	12	3	2	17
2002	Balt.	.227	37	128	18	29	6	0	1	11
2003	Balt.	.270	112	460	65	124	22	4	5	41
2004	Balt.	.273	159	641	107	175	50	2	4	53
2005	Balt.	.314	143	561	92	176	45	7	18	73
2006	Balt.	.286	138	563	85	161	34	3	10	55
Totals	•	.280	664	2626	409	734	169	19	40	250


KYLE SNYDER

Year	Team	ERA	W-L	Sv	G/GS	IP	Н	BB	K
2003	K.C.	5.17	1-6	0	15/15	85.1	94	21	39
2004	K.C.	Ir	ijured -	Did					
2005	K.C.	6.75	1-3	0	13/3	36.0	55	10	19
2006	Bos.	6.56	4-5	0	17/11	60.1	87	20	57
Total	s .	5 95	6-14	0	45/29	181 2	236	51	115











TAD HEELS IN MIL	OR LEAGUE BASEBALL (2006	CTATI	etine	21							
Name	iun league dagedall (2000 Team		AB	R R	Н	2B	3B	HR	RBI	BB	к
Russ Adams	Syracuse (AAA, Blue Jays)	Avg. .311	161	21	5 0	9	3	0	15	17	23
	Lake Elsinore (A, Padres)	.275	305	30	84	18	2	1	37	25	62
Jeremy Cleveland	Mobile (AA. Padres)	.278	90	9	25	7	0	1	10	6	18
Jay Cox	Casper (Rookie, Rockies)	.242	149	25	36	8	1	2	20	31	49
Mike Daniel	Vermont (A, Nationals)	.304	181	29	55	8	3	3	18	16	52
WIKE Darliel	Savannah (A, Nationals)	.193	181	20	35	5	1	4	16	26	52
Tyrell Godwin	New Orleans (AAA, Nationals)	.248	411	49	102	22	7	7	45	32	68
Adam Greenberg		.179	84	9	15	2	0	0	1	9	27
Adam Greenberg	West Tenn (AA, Cubs) Iowa (AAA, Cubs)	.118	17	1	2	0	0	0	0	0	5
	Jacksonville (AA, Dodgers)	.228	219	36	50	9	3	1	17	51	70
Marshall Hubbard		.265	226	40	60	17	0	6	34	27	40
Marshall Hubbard	Inland Empire (A, Mariners)	.289	242	29	70	15	1	5	33	30	58
Obaile Jean-Atte	San Antonio (AA, Mariners)	.321	156	38	50	10	2	5 11	26	24	26
Chris Iannetta	Tulsa (AA, Rockies)				53	11	2	3	20	24	29
Obside Manufact	Colo. Springs (AAA, Rockies)	.351	151	23 52	96	27	1	20	71		
Chris Maples	Erie (AA, Tigers)	.281	342	3	96 7	1	0	20	5	24	93
D M I	Toledo (AAA, Tigers)	.206	34							1	3
Dan Moylan	Palm Beach (A, Cardinals)	.267	15	1	4	0	0	0	4	6	
	Springfield (AA, Cardinals)	.310	58	5	18	2	0	1	4	11	7
Justin Webb	Greensboro (A, Marlins)	.000	8	0	0	0	0	0	0	0	2
	Jupiter (A, Marlins)	.000	2	0	0	0	0	0	0	0	1
	Jamestown (A, Marlins)	.231	156	24	36	12	2	2	26	22	37
	_				_	_					
Name	Team	ERA	W	Ļ	Sv	G	IP	H	BB	K	
Garry Bakker	Winston-Salem (A, White Sox)	4.36	1	1	8	45	53.2	37	26	46	
Derrick DePriest	Wichita (AA, Royals)	7.01	0	4	1	24	34.2	44	18	23	
Jonathan Hovis	Staten Island (A, Yankees)	1.73	5	1	0	25	26.1	25	13	30	
Adam Kalkhof	Burlington (A, Royals)	0.00	0	0	0	4	3.2	4	1	1	
Andrew Miller	Lakeland (A, Tigers)	0.00	0	0	0	3	5.0	2	1	9	
Ralph Roberts	Mississippi (AA, Braves)	13.50	0	1	0	2	4.0	7	4	2	
	Myrtle Beach (A, Braves)	5.65	5	1	0	31	57.1	37	34	46	
Ryan Snare	Wichita (AA, Royals)	6.62	2	2	0	7	35.1	48	20	26	

Tar Heels In Major League Baseball

PNS	ITION	PIA	VFRS	
		FLA	וחודו	

SCOTT BRADLEY											
Year Team	AVG.	G	AB	R	H	2B	3B	HR	RBI		
1984 N.Y.(A)	.286	9	21	3	6	1	0	0	2		
1985 N.Y.(A)	.163	19	49	4	8	2	1	0	1		
1986 Chi.(A)	.286	9	21	3	6	0	0	0	0		
1986 Sea.	.302	68	199	17	60	8	3	5	28		
1987 Sea.	.278	102	342	34	95	15	1	5	43		
1988 Sea.	.257	103	335	45	86	17	1	4	33		
1989 Sea.	.274	103	270	21	74	16	0	3	37		
1990 Sea.	.223	101	233	11	52	9	0	1	28		
1991 Sea.	.203	83	172	10	35	7	0	0	11		
1992 Sea.	.000	2	1	0	0	0	0	0	0		
1992 Cin.	.400	5	5	1	2	0	0	0	1		
Totals	.257	604	1648	149	424	75	6	18	184		

VERNON VAN DUKE DUNCAN

rear	ream	AVG.	G	AD	ĸ	п	2D	3D	пк	KDI
1913	Phi.	.417	8	12	3	5	1	0	0	1
1914	Bal.	.287	157	557	99	160	20	8	2	53
1915	Bal.	.267	146	531	68	142	18	4	2	43
Totals	5	.279	311	1100	170	307	39	12	4	97

TYRELL GODWIN

Year	Team	AVG.	G	AB	R	Н	2B	3B	HR	RBI
2005	Wash.	.000	3	3	0	0	0	0	0	0

ARCHIBALD "MOONLIGHT" GRAHAM

Year	Team AVG.	G	AB	R	Н.	2B	3B	HR	RBI	
1905	N.Y.(N) .000	1	0	0	0	0	0	0	0	

ADAM GREENBERG

Year	Team AVG.	G	AB	R	Н	2B	3B	HR	RBI
2005	Chi.(N) .000	1	0	0	0	0	0	0	0

THOMAS ANDREW IRWIN

Year	Team	AVG.	G	AB	R	н	2B	3B	HR	RBI
1938	Cle.	.111	3	9	1	1	0	0	0	0

WILFRED IVY JOHNSTON

Year	Team	AVG.	G	AB	R	Н	2B	3B	HR	RBI
1924	Brook.	.250	4	4	1	1	0	0	0	0

JESSE LEVIS

Year	Team	AVG.	G	AB	R	Н	2B	3B	HR	RBI
1992	Cle.	.279	28	43	2	12	4	0	1	3
1993	Cle.	.175	31	63	7	11	2	0	0	4
1994	Cle.	1.000	1	1	0	1	0	0	0	0
1995	Cle.	.333	12	18	1	6	2	0	0	3
1996	Mil.(A)	.236	104	233	27	55	6	1	1	21
1997	Mil.(A)	.285	99	200	19	57	7	0	1	19
1998	Mil.(A)	.351	22	37	4	13	0	0	0	4
1999	Cle.	.154	10	26	0	4	0	0	0	3
2001	Mil.(N)	.242	12	33	6	8	2	0	0	3
Totals	s	.255	319	654	66	167	23	1	3	60

DWIGHT LOWRY

rour rourn	A. O.	_	710				00		
1984 Det.	.244	32	45	8	11	2	0	2	7
1986 Det.	.307	56	150	21	46	4	0	3	18
1987 Det.	.200	13	25	0	5	2	0	0	1
1988 Minn.	.000	7	7	0	0	0	0	0	0
Totals	.273	108	227	29	62	8	0	5	26

JAMES BAUGH MALLORY

Year	Ieam	AVG.	G	AB	R	H	2B	3B	HK	KBI
1940	Wash.	.167	4	12	2	2	0	0	0	0
1945	N.Y.	.298	37	94	10	28	1	0	0	9
1945	St.L.	.233	13	43	3	10	2	0	0	5
Totals	s	.268	54	149	15	40	3	0	0	14

MATT MERULLO

Year	Team	AVG.	G	AB	R	Н	2B	3B	HR	RBI
1989	Chi.(A)	.222	31	81	5	18	1	0	1	8
1991	Chi.(A)	.229	80	140	8	32	1	0	5	21
1992	Chi.(A)	.180	24	50	3	9	1	1	0	3
1993	Chi.(A)	.050	8	20	1	1	0	0	0	0
1994	Cle.	.100	4	10	1	1	0	0	0	0
1995	Minn.	.282	76	195	19	55	14	1	1	27
Tatal	_	224	222	406	27	116	17	2	7	<u> </u>

JOHN PEACOCK

Year Team	AVG.	G	AB	K	н	ZB	3B	HK	KBI
1937 Bos.(A)	.313	9	32	3	10	2	1	0	6
1938 Bos.(A)	.303	72	195	29	59	7	1	1	39
1939 Bos.(A)	.277	92	274	33	76	11	4	0	36
1940 Bos.(A)	.282	63	131	20	37	4	1	0	13
1941 Bos.(A)	.284	79	261	28	74	20	1	0	27
1942 Bos.(A)	.266	88	286	17	76	7	3	0	25
1943 Bos.(A)	.202	48	114	7	23	3	1	0	7
1944 Bos.(A)	.000	4	4	0	0	0	0	0	0
1944 Phi.	.225	83	253	21	57	9	3	0	21
1945 Phi.	.203	33	74	6	15	6	0	0	6
1945 Brook.	.255	48	110	11	28	5	1	0	14
Totals	.262	619	1734	175	455	74	16	1	194

CHRIS PITTARO

Year	Team	AVG.	G	AB	R	н	2B	3B	HK	KBI
1985	Det.	.242	28	62	10	15	3	1	0	7
1986	Minn.	.095	11	21	0	2	0	0	0	0
1987	Minn.	.333	14	12	6	4	0	0	0	0
Total	s	.221	53	95	16	21	3	1	0	7

LEW RIGGS

Year	Team	AVG.	G	AB	R	H	2B	3B	HR	RBI
1934	St.L.	.000	2	1	0	0	0	0	0	0
1935	Cin.	.278	142	532	73	148	26	8	5	46
1936	Cin.	.257	141	538	69	138	20	12	6	57
1937	Cin.	.242	122	384	43	93	17	5	6	45
1938	Cin.	.252	142	531	53	134	21	13	2	55
1939	Cin.	.158	22	38	5	6	1	0	0	1_
1940	Cin.	.292	41	72	8	21	7	1	1	9
1941	Brook.	.305	77	197	27	60	13	4	5	36
1942	Brook.	.278	70	180	20	50	5	0	3	22
1946	Brook.	.000	1	4	0	0	0	0	0	0
Totals	5	.262	760	2477	298	650	110	43	28	271

ERNEST "MULE" SHIRLEY

Year Team	AVG.	G	AB	R	Н	2B	3B	HR	RBI
1924 Wash.	.234	30	77	12	18	2	2	0	16
1925 Wash.	.130	14	23	2	3	1	0	0	2
Totals	.210	44	100	14	21	3	2	0	18

FRED STEM

Year	Team	AVG.	G	AB	R	Н	2B	3B	HR	RBI
1908	Bos.(N	.278	20	72	9	20	0	1	0	3
1909	Bos.(N	.208	73	245	13	51	2	3	0	11
Total	s .	224	93	317	22	71	2	4	0	14

GEORGE "SNUFFY" STIRNWEISS

Year Team	AVG.	G	AB	R	Н	2B	3B	HR	RBI
1943 N.Y.(A)	.219	83	274	34	60	8	4	1	25
1944 N.Y.(A)	.319	154	643	125	205	35	16	8	43
1945 N.Y.(A)	.309	152	632	107	195	32	22	10	64
1946 N.Y.(A)	.251	129	487	75	122	19	7	0	37
1947 N.Y.(A)	.256	148	571	102	146	18	8	5	41
1948 N.Y.(A)	.252	141	515	90	130	20	7	3	22
1949 N.Y.(A)	.261	70	157	29	41	8	2	0	11
1950 N.Y.(A)	.000	7	2	0	0	0	0	0	0
1950 St.L.	.218	93	326	32	71	16	2	1	24
1951 Cle.	.216	50	88	10	19	1	0	1	4
1952 Cle.	.000	1	0	0	0	0	0	0	0
Totals	.268	1028	3695	604	989	157	68	29	281

B.J. SURHOFF

Year	Team	AVG.	G	AB	R	Н	2B	3B	HR	RBI
1987	Mil.	.299	115	395	50	118	22	3	7	68
1988	Mil.	.245	139	493	47	121	21	0	5	38
1989	Mil.	.248	126	436	42	108	17	4	5	55
1990	Mil.	.276	135	474	55	131	21	4	6	59
1991	Mil.	.289	143	505	57	146	19	4	5	68
1992	Mil.	.252	139	480	63	121	19	1	4	62
1993	Mil.	.274	148	552	66	151	38	3	7	79
1994	Mil.	.261	40	134	20	35	11	2	5	22
1995	Mil.	.320	117	415	72	133	26	3	13	73
1996	Balt.	.292	143	537	74	157	27	6	21	82
1997	Balt.	.284	147	528	80	150	30	4	18	88
1998	Balt.	.279	162	573	79	160	34	1	22	92
1999	Balt.	.308	162	673	104	207	38	1	28	107
2000	Balt.	.292	103	411	56	120	27	0	13	57
2000	Atl.	.289	44	128	13	37	9	2	1	11
2001	Atl.	.271	141	484	68	131	33	1	10	58
2002	Atl.	.293	25	75	5	22	5	0	0	9
2003	Balt.	.295	93	319	32	94	20	0	5	41
2004	Balt.	.309	100	343	40	106	12	1	8	50
2005	Balt.	.257	91	303	30	78	11	2	5	34
Totals	S	.282	2313	8258	1062	2326	440	42	188	1153



Walt Weiss was the 1988 American League Rookie of the Year and played 14 total seasons with Oakland, Colorado and Atlanta.

JAMES "SHAG" THOMPSON

Year Te	am	AVG.	G	AB	R	Н	2B	3B	HR	RBI
1914 Ph	ni.	.172	16	29	3	5	0	1	0	2
1915 Ph	ni.	.333	17	33	5	11	2	0	0	2
1916 Ph	ni.	.000	15	17	4	0	0	0	0	0
Totals		.203	48	79	12	16	2	1	0	4

WALT WEISS

Year	Team	AVG.	G	AB	R	Н	2B	3B	HR	RBI
1987	Oak.	.462	16	26	3	12	4	0	0	1
1988	Oak.	.250	147	452	44	113	17	3	3	39
1989	Oak.	.233	84	236	30	55	11	0	3	21
1990	Oak.	.265	138	445	50	118	17	1	2	35
1991	Oak.	.226	40	133	15	30	6	1	0	13
1992	Oak.	.212	103	316	36	67	5	2	0	21
1993	Fla.	.266	158	500	50	133	14	2	1	39
1994	Colo.	.251	110	423	58	106	11	4	1	32
1995	Colo.	.260	137	427	65	111	17	3	1	25
1996	Colo.	.282	155	517	89	146	20	2	8	48
1997	Colo.	.270	121	393	52	106	23	5	4	38
1998	Atl.	.280	96	347	64	97	18	2	0	27
1999	Atl.	.226	110	279	38	63	13	4	2	29
2000	Atl.	.260	80	192	29	50	6	2	0	18
Totals	s	.258	1495	4686	623	1207	182	31	25	386


BURGESS WHITEHEAD

Year	Team	AVG.	G	AB	R	Н	2B	3B	HR	RBI
1933	St.L.	.286	12	7	2	2	0	0	0	1
1934	St.L.	.277	100	332	55	92	13	5	1	24
1935	St.L.	.263	107	338	45	89	10	2	0	33
1936	N.Y.(N	.278	154	632	99	176	31	3	4	47
1937	N.Y.(N	.286	152	574	64	164	15	6	5	52
1939	N.Y.(N	.239	95	335	31	80	6	3	2	24
1940	N.Y.(N	.282	133	568	68	160	9	6	4	36
1941	N.Y.(N	.228	116	403	41	92	15	4	1	23
1946	Pitt.	.220	55	127	10	28	1	2	0	5
Total	s	.266	924	3316	415	883	100	31	17	245

LARRY WOODALL

rear	ream	AVG.	G	AD	- r	п	20	3D	пк	KDI
1920	Det.	.245	18	49	4	12	1	0	0	5
1921	Det.	.363	46	80	10	29	4	1	0	14
1922	Det.	.344	50	125	19	43	2	2	0	18
1923	Det.	.277	71	148	20	41	12	2	1	19
1924	Det.	.309	67	165	23	51	9	2	0	25
1925	Det.	.205	75	171	20	35	4	1	0	13
1926	Det.	.233	67	146	18	34	5	0	0	15
1927	Det.	.280	88	246	28	69	8	6	0	39
1928	Det.	.210	65	186	19	39	7	1	0	13
1929	Det.	.000	1	1	0	0	0	0	0	0
Totals	s	.268	548	1317	161	353	52	15	1	161

Basehall Tar Heels In Major League Baseball



Former Tar Heels Chris Pittaro, Scott Bradley and Dwight Lowry.

PITCHERS

	NATE ANDREWS											
Year	Team	ERA	W-L	Sv	G/GS	IP	Н	ВВ	K			
1937	St.L.	4.00	0-0	0	4/0	9.0	12	3	6			
1939	St.L.	6.75	1-2	0	11/1	16	24	12	6			
1940	Cle.	6.00	0-1	0	6/0	12	16	6	3			
1941	Cle.	11.57	0-0	0	2/0	2.1	3	2	1			
1943	Bos.(N)	2.57	14-20	0	36/34	283.2	253	75	80			
1944	Bos.(N)	3.22	16-15	2	37/34	257.1	263	74	76			
1945	Bos.(N)	4.58	7-12	0	21/19	137.2	160	52	26			
1946	Cin.	3.95	2-4	0	7/7	46.1	50	8	13			
1946	N.Y.(N)	6.00	1-0	0	3/2	12.0	17	4	5			
Total	S	3.46	41-54	2	127/97	773.1	798	236	216			

SCOTT BANKHEAD

Year	Team	ERA	W-L	Sv	G/GS	IP	Н.	BB	K
1986	K.C.	4.61	8-9	0	24/17	121	121	37	94
1987	Sea.	5.42	9-8	0	27/25	149.1	168	37	95
1988	Sea.	3.07	7-9	0	21/21	135	115	38	102
1989	Sea.	3.34	14-6	0	33/33	210.1	187	63	140
1990	Sea.	11.08	0-2	0	4/4	13	18	7	10
1991	Sea.	4.90	3-6	0	17/9	60.2	73	21	28
1992	Cin.	2.93	10-4	1	54/0	70.2	57	29	53
1993	Bos.	3.50	2-1	0	40/0	64.1	59	29	47
1994	Bos.	4.54	3-2	0	27/0	37.2	34	12	25
1995	N.Y.(A)	6.00	1-1	0	20/1	39.0	44	16	20
Totals	s	4.18	57-48	12	267/110	901	876	289	614

TOM RIISKEY

Year	Team	ERA	W-L	Sv	G/GS	IP	Н.	BB	<u> </u>
1973	N.Y.(A)	5.40	0-1	1	8/0	16.2	18	4	8
1974	Cle.	3.19	2-6	17	51/0	93	93	33	40
1974	N.Y.(A)	6.35	0-1	1	4/0	5.2	10	3	3
1975	Cle.	2.57	5-3	7	50/0	77	69	29	29
1976	Cle.	3.63	5-4	1	39/0	94.1	88	34	32
1977	Cle.	5.29	0-0	0	21/0	34	45	8	15
1978	Tor.	3.38	0-1	0	8/0	13.1	14	5	7
1979	Tor.	3.43	6-10	7	44/0	78.2	74	25	44
1980	Tor.	4.46	3-1	0	33/0	66.2	68	26	34
Totals	s	3.66	21-27	34	258/0	479.1	479	167	212

MIKE BYNUM

Year	Team	ERA	W-L	Sv	G/GS	IP	Н.	BB	K_
2002	S.D.	5.27	1-0	0	14/3	27.1	33	15	17
2003	S.D.	8.75	1-4	0	13/5	36.0	44	15	35
2004	S.D.	54.00	0-1	0	2/0	0.2	1	3	0
Totals	s	7.73	2-5	0	29/8	64.0	78	33	52

CLAUDE CROCKER

Year	Team	ERA	W-L	Sv	G/GS	IP	Н	BB	K
1944	Brook.	10.80	0-0	0	2/0	3.1	6	5	1
1945	Brook.	0.00	0-0	1	1/0	2	2	1	1
Totals	:	6.75	0-0	1	3/0	5.1	8	6	2

JIM DOUGHERTY

Year	Team	ERA	W-L	Sv	G/GS	IP	Н	BB	K	
1995	Hou.	4.92	8-4	0	56/0	67.2	76	25	49	
1996	Hou.	9.00	0-2	0	12/0	13	14	11	6	
1998	Oak.	8.25	0-2	0	9/0	12	17	7	3	
1999	Pitt.	9.00	0-0	0	2/0	2.0	3	3	1_	
Total	s	5.99	8-8	0	79/0	94.2	110	46	59	

BILL HAYWOOD

Year	Team	ERA	W-L	Sv	G/GS	IP	Н	BB	K
1968	Wash.	4.70	0-0	0	14/0	23.0	27	12	10

BUNN HEARN

Year	Team	ERA	W-L	Sv	G/GS	IP	Н	BB	K
1910	St.L.	5.08	1-3	0	5/5	39	49	16	14
1911	St.L.	13.50	0-0	0	2/0	2.2	7	0	1
1913	N.Y.(N)	2.77	1-1	0	2/2	13	13	7	8
1915	Pitt.	3.38	6-11	0	29/17	175.2	187	37	49
1918	Bos.(N)	2.49	5-6	0	17/12	126.1	119	29	30
1920	Bos.(N)	5.65	0-3	0	11/4	43	54	11	9
Totals	s	3.56	13-24	0	66/40	399.2	429	100	111

HARRY HEDGEPETH

Year	ream	EKA	VV-L	٥v	G/G5	IP	н	BB	<u> </u>	
1913	Wash.	0.00	0-0	1	1/0	1	1	0	0	

GARRY HILL

Year	Team	ERA	W-L	Sv	G/GS	IP	Н	BB	K
1969	Atl.	15.43	0-1	0	1/1	2.1	6	1	2

JOHN HUMPHRIES

rear	ream	EKA	VV-L	٥v	6/63	IF	п	DD	<u> </u>
1938	Cle.	5.23	9-8	6	45/6	103.1	105	63	56
1939	Cle.	8.26	2-4	2	15/1	28.1	30	32	12
1940	Cle.	8.29	0-2	1	19/1	33.2	35	29	17
1941	Chi.(A)	1.84	4-2	1	14/6	73.1	63	22	25
1942	Chi.(A)	2.68	12-12	0	28/28	228.1	227	59	71
1943	Chi.(A)	3.30	11-11	0	28/27	188.1	198	54	51
1944	Chi.(A)	3.67	8-10	1	30/20	169	170	57	42
1945	Chi.(A)	4.24	6-14	1	22/21	153	172	48	33
1946	Phi.	4.01	0-0	0	10/1	24.2	24	9	10
Totals	S	3.78	52-63	12	211/111	1002	1024	373	317

MIKE JERZEMBECK

Year	Team	ERA	W-L	Sv	G/GS	IP	н	BB	_K
1998	N.Y.(A)	12.79	0-1	0	3/2	6.1	9	4	1

CLYDE KING

rear ream	ERA	44-L	٥v	6/63	II.	п	DD	
1944 Brook.	3.09	2-1	0	14/3	43.2	42	12	14
1945 Brook.	4.09	5-5	3	42/2	112.1	131	48	29
1947 Brook.	2.77	6-5	0	29/9	87.2	85	29	31
1948 Brook.	8.03	0-1	0	9/0	12.1	14	6	5
1951 Brook.	4.15	14-7	6	48/3	121.1	118	50	33
1952 Brook.	5.06	2-0	0	23/0	42.2	56	12	17
1953 Cin.	5.21	3-6	2	35/4	76	78	32	21
Totals	4.14	32-25	11	200/21	496	524	189	150

DAVE LEMONDS											
Year	Team	ERA	W-L	Sv	G/GS	IP	Н	ВВ	K		
1969	Chi.(N)	3.86	0-1	0	2/1	4.2	5	5	0		
1972	Chi.(A)	2.95	4-7	0	31/18	94.2	87	38	69		
Totals	S	2.99	4-8	0	33/19	99.1	92	43	69		

BILL PASCHALL

Year Team	ERA	W-L	Sv	G/GS	IP	H	BB	K
1978 K.C.	3.38	0-1	1	2/0	8	6	0	5
1979 K.C.	6.59	0-1	0	7/0	13.2	18	5	3
1981 K.C.	4.50	0-0	0	2/0	2.0	2	0	1
Totals	5.32	0-2	1	11/0	23.2	26	5	9

PAUL SHUEY

Year	Team	ERA	W-L	Sv	G/GS	IP	Н	BB	K
1994	Cle.	8.49	0-1	5	14/0	11.2	14	12	16
1995	Cle.	4.26	0-2	0	7/0	6.1	5	5	5
1996	Cle.	2.85	5-2	4	42/0	53.2	45	26	44
1997	Cle.	6.20	4-2	2	40/0	45.0	52	28	46
1998	Cle.	3.00	5-4	2	43/0	51.0	44	25	58
1999	Cle.	3.53	8-5	6	72/0	81.2	68	40	103
2000	Cle.	3.39	4-2	0	57/0	63.2	51	30	69
2001	Cle.	2.82	5-3	2	47/0	54.1	53	26	70
2002	Cle.	2.41	3-0	0	39/0	37.1	31	10	39
2002	L.A. (N)	4.40	5-2	1	28/0	30.2	25	21	24
2003	L.A. (N)	3.00	6-4	0	62/0	69.0	50	33	60
Totals	s	3.57	45-27	22	451/0	504.1	438	256	534

RYAN SNARE

Year	Team	ERA	W-L	Sv	G/GS	IP	Н_	BB	<u>K</u>
2004	Texas	10.80	0-0	0	1/0	3.1	5	2	0

GEORGE TURBEVILLE

Year Team	ERA	W-L	Sv	G/GS	IP	Н	BB	K
1935 Phi.	7.63	0-3	0	19/6	63.2	74	69	20
1936 Phi.	6.39	2-5	0	12/6	43.2	42	32	10
1937 Phi.	4.77	0-4	0	31/3	77.1	80	56	17
Totals	6.14	2-12	0	62/15	184.2	196	157	47

MARSHALL WILLIAMS

Year 1	Геат	ERA	W-L	Sv	G/GS	IP	Н	вв	K
1916 F	Phi.	7.89	0-6	0	10/4	51.1	71	31	17

BRAD WOODALL

Year Team	ERA	W-L	Sv	G/GS	IP	Н	ВВ	K
1994 Atl.	4.50	0-1	0	1/1	6	5	2	2
1995 Atl.	6.10	1-1	0	9/0	10.1	13	8	5
1996 Atl.	7.32	2-2	0	8/3	19.2	28	4	20
1998 Mil.	4.96	7-9	0	31/20	138	145	47	85
1999 Chi.(N)	5.63	0-1	0	6/3	16	17	6	7
Totalo	E 24	10 14	_	EE/27	100	200	67	110



Paul Shuey was a standout reliever for 10 seasons with the Indians and Dodgers.