

2000 Courtney Dunlap, Todd Duncan, Nick Sosnowski, Thiago Orso

2001 Dave Hartzel, Sean Broadbent, Joel Wallace, Doug Drazin

2002 Sean Broadbent, Andy Munoz, Chris Sullivan, Tim Johnson

2003 Scott Dickens, Eric McCollum, Doug Drazin, Sean Broadbent

2004 Chris Sullivan, Eric McCollum, Andy Munoz, Sean Broadbent

2005 Eric Lynn, Bryon Tansel, Blaine Dolcetti, Nick McCollum

2006 Chris Sullivan, Bryon Tansel, Luke Ortego, Eric Lynn

2007 Marcin Unold, Luke Ortego, Chris Tansel, **Nick Bonucchi**

2008 Marcin Unold, Chris Tansel,
Nick Bonucchi, Andy Kellogg

800 Freestyle Relay

2000 Thiago Orso, Courtney Dunlap, Yoav Ritter, Mick Sosnowski

2001 Dave Hartzel, Nick Sosnowski, Haitham Hassan, Sean Broadbent

2002 Marc Gray, Josh Smith, Andy Schmit, Andy Munoz

2003 Scott Dickens, Scott Lutz, Nick McCollum, Sean Broadbent

2004 Nick McCollum, Aroldo Nery, Bryon Tansel, Andy Munoz

2005 Bryon Tansel, Blaine Dolcetti, Aroldo Nery, Nick McCollum

2006 Dawid Tatarczyk, N. McCollum, Anthony Serio, Luke Ortego

200 Medley Relay

2000 Ido Meron, Mark Quinn, Yoav Ritter, Courtney Dunlap

2001 Haitham Hassan, Joel Wallace, Jim Kanak, Doug Drazin

2003 Eric Lynn, Scott Dickens, Bryant Steele, Doug Drazin

2004 Chris Sullivan, Hunor Ma'Te', Eric Gusa, Sean Broadbent

2005 Eric Lynn, Zoltan Horvath, Blaine Dolcetti, Chris Tansel

2006 Eric Lynn, Zoltan Horvath, Chris Sullivan, Bryon Tansel

2007 Marcin Unold, Zoltan Horvath, Chris Tansel, Luke Ortego

2008 Marcin Unold, Zoltan Horvath, Chris Tansel, **Nick Bonucchi**

400 Medley Relay

2000 Ido Meron, Mark Quinn, Yoav Ritter, Thiago Orso

2001 Dave Hartzel, Haitham Hassan, Jim Kanak, Sean Broadbent

2002 Joel Wallace, Jim Kanak, Blaine Dolcetti, Andy Munoz

2003 Eric Lynn, Scott Dickens Ehud Segal, Sean Broadbent

2004 Chris Sullivan, Hunor Ma'Te', Blaine Dolcetti, Sean Broadbent

2005 Eric Lynn, Zoltan Horvath, Blaine Dolcetti, Bryon Tansel

2006 Eric Lynn, Zoltan Horvath, Chris Sullivan, Bryon Tansel

2007 Marcin Unold, Zoltan Horvath,
Aaron Holdsworth, Nick
Bonucchi

2008 Marcin Unold, Zoltan Horvath, Chris Tansel, **Andy Kellogg**

CONFERENCE HONORS

Swimmer of the Year

2000 Thiago Orso2001 Haitham Hassan

2002 Marc Gray

2003 Scott Dickens (CO)

2004 Chris Sullivan

2005 Bryon Tansel

2006 Chris Sullivan2007 Zoltan Horvath

2008 Marcin Unold

Newcomer of the Year

2000 Drew Williams

2001 Sean Broadbent

2003 Scott Dickens

2004 Hunor Ma'te'

2005 Zoltan Horvath

2007 Marcin Unold

2008 John Ledda, Jr.

Diver of the Year

2002 Chris Gawronski

2005 Ryan Kish

Coach of the Year

2000 Pete Hovland

2001 Pete Hovland (CO)2003 Pete Hovland (CO)

2004 Pete Hovland

ALL-SUMMIT LEAGUE

First Team

Nick Bonucchi - 2007, '08

Sean Broadbent - 2001, '03, '04 Scott Dickens - 2003 Blaine Dolcetti - 2002, '04, '05 Doug Drazin - 2003

Patrick Downing - 2008

Courtney Dunlap - 2000 Pat Foley - 2001

Chris Gawronski - 2002

Marc Gray - 2000, '02

Eric Gusa - 2004

David Hartzel - 2001

Haitham Hassan - 2001

Aaron Holdsworth - 2006, '07, '08

Zoltan Horvath - 2005, '06, '07, '08 Jim Kanak - 2001, '02

Andy Kellogg - 2007, '08

Erich Kelly - 2000

Ryan Kish - 2005

Chris Lutz - 2003

Eric Lynn - 2003, '05, '06

Hunor Ma'te' - 2004

Nick McCollum - 2003, '04, '05, '06

Ido Meron - 2000

Andy Munoz - 2002, '04

Aroldo Nery - 2004, '05

Thiago Orso - 2000

Luke Ortego - 2006, '07

Mike Parrish - 2003

Mark Quinn - 2000, '01

Yoav Ritter - 2000

Andy Schmidt - 2001

Ehud Segal - 2003

Anthony Serio - 2006, '08

James Sewell - 2003

Josh Smith - 2002

Tony Smucler - 2004

Bryant Steele - 2003

Chris Sullivan - 2004, '06

Bryon Tansel - 2005, '06, '08

Chris Tansel - 2005, '06, '07, '08

Dawid Tatarczyk - 2006, '07

Mike Templeton- 2006

Eddie Toro - 2008

Marcin Unold - 2007, '08

www.ougrizzlies.com







Second Team

Wesley Brown - 2000
Blaine Dolcetti - 2003
Colin Dolcetti - 2000, 01, 02
Todd Duncan - 2000
Doug Fiore - 2003, 04
Marc Gray - 2001
Spencer Haskins - 2002

Aaron Holdsworth - 2007

Ryan Kish - 2008

Jon Kulduk - 2000

Jason Manasseri - 2006, '07, '08

Sam Megli - 2008 Martin Moen - 2003, '04 Luke Ortego - 2007

Andy Schmidt - 2002

Anthony Serio - 2007

Josh Smith - 2001 Tony Smucler - 2003 Nick Sosnowski - 2000, '01

Mike Templeton - 2007 Eddie Toro - 2007

John Van Portfleet - 2004

Justin Veneklase - 2008

Joel Wallace - 2001 Drew Williams - 2000

GLIAC

Athlete of the Year

1981 Tracy Huth Tracy Huth 1982 1983 Tracy Huth Tracy Huth 1984 1985 Jeff Cooper 1986 Mark VanderMey 1987 Mark VanderMey 1988 Mark VanderMey 1989 Tim Hickey Doug Allen 1990 Carl Boyd 1991 Jon Teal 1992 Chris Zoltak 1993 David Paxton 1994 Mark Gole 1996

Coach of the Year

1985 Pete Hovland 1987 Pete Hovland (CO) 1989 Pete Hovland 1990 Pete Hovland 1991 Pete Hovland



Chris Sullivan, a multple-event champion at the Summit League Championship, still holds Oakland University records in the 50 free, 100 free and 100 fly, as well as swimming legs on the OU record 200 and 400 free relay teams.



Zoltan Horvath made All-Summit League first team every year of his tenure at Oakland University and also won the 100 breast every year at the Summit League Championship. Horvath also holds the Oakland record in the 200 IM and was named conference Swimmer of the Year in 2007.





ALL-AMERICA

DIVISION I (1998-Present)

Georgi Kinsela 2000 Tanya Korniyenko 2004

DIVISION II (1964-1997)

DIVISION II (
Gina Allesandri	1994, '95, '96, '97
Becki Bach	1993, '94, '96, '97
Jessie Bailey	1994, '95, '96, '97
Ingrid Bartnik	1991, '92
Heather Bockmann	1996, '97
	,
Amy Comerford	1991, '92, '93, '94
Marsha Dahlgren	1982
Sheila Dempsey	1990, '91
Patty Doherty	1982, '83, '84
Karen Enneking	1982, '83, '84 1981, '82, '83, '84
Laura Fisher	1991, '92, '93
	1090 (00 (01
Deanna Fridley	1989, '90, '91 1995, '96, '97
Clarice Gelmine	1995, '96, '97
Bonnie Gleffe	1984, '85
Dana Goerke	1986
Lisa Guilfoyle	1989, '90, '91
Betsy Hansen	1997
Liz Hawes	1995, '96, '97
Katie Ill	1989, '90, '91, '92
Ann Jacobson	1990
Angie Johnson	1991, '92, '93, '94
Ginnie Johnson	1986, '88, '89
Laura Juncker	1991, '92, '93, '94 1986, '88, '89 1995, '96, '97
Nikki Kelsey	1987, '88, '89, '90
	1988, '89, '90, '91
Dana Kennedy	
Allison Klump	1986
Jennifer Kunishima	1991
Kerry Leavoy	1989, '90, '91, '92
Danni Lentine	1992, '93
Ellen Lessig	1993, '94, '95, '96
Heidi Mader	1992
Tammy McGinnis	1982
Jill Mellis	1995, '96, '97 1994, '95, '96, '97
Colleen Murphy	1994, '95, '96, '97
Kristen Naglekirk	1993, '94, '95, '96
Debbie Nickels	1993, '94, '96
Sue Novitsky	1988
Lee Ann O'Neill	1986, '87
Cindi Parker	1990 '92
Jodi Parker	1990, '92 1992, '93, '94, '95
Jackie Parks	1982, '83, '84
Kryston Peterson	1982
Shelly Pilarski	1988, '89
Kim Pogue	1983, '84, '85, '86
Michelle Rademache	r 1994, '95, '96
Michelle Rademache Lyn Schermer	1989, '90, '91, '92
Nancy Schermer	1985, '86, '87, '88
Linda Scott	1983, '84, '85, '86
Renee Shaw	1991
Kristi Spicer	1986, '88
Jennifer Stair	1994, '95, '96
Shelly Staniek	1982
Sarah Stanwood	1983, '84, '85
Shelley Steyaert	1988
Beth Surowiec	1991, '92, '93
Ellen Surowiec	1995, '96
Shannon Taylor	1991 '92 '93
Mandy Terrell	1991, '92, '93 1995, '96
	1995, 90
Jill Thompson	1988

Kathy VanHouten 1989, '90, '91, '92 Lisa Van Tatanhove 1996, '97 Kathy VanValkenburg1982, '83, '84, '85 Mary Vincent 1982, '83, '84

NCAA CHAMPIONS

DIVISION II (1964-1997)

1981

Kathy Van Valkenberg - 100 IM

1982

Karen Enneking - 50, 100 & 200 Breast Kathy Van Valkenberg - 50 Back

1983

Karen Enneking - 50 & 200 Breast

1984

Mary Vincent - 1 Meter Springboard

1989

Nikki Kelsey - 1 Meter Springboard Lyn Schermer - 200 Free

1990

Nikki Kelsey - 3 Meter Springboard Lyn Schermer - 200 IM

1991

Lisa Guilfoyle - 50 & 100 Free

1992

Ingrid Bartnik- 3 Meter Springboard Amy Comerford - 100 Back

1993

Amy Comerford - 100 Back Ellen Lessig - 50 Free Kristen Nagelkirk - 200 Free

1994

Amy Comerford - 100 /200 Back, 200 IM Ellen Lessig - 50 Free Kristen Nagelkirk - 100, 200 & 500 Free Debby Nickels - 1,650 Free

1995

Kristen Nagelkirk - 200 Free

RELAYS

200 Medley

	200 micurcy
1982	K. Van Valkenberg, K. Enneing,
	Marsha Dahlgren, Jackie Parks
1992	Amy Comerford, Cindi Parker,
	Katie Ill, Laura Fischer
1993	Amy Comerford, Angie
	Johnson Laura Fischer, Ellen
	Lessig
1994	Amy Comerford, Angie

Johnson Gisa Alessandri, Ellen Lessig **1995** Liz Hoews, Jill Mellis,

1995 Liz Hoews, Jill Mellis, Gisa Alessandri, Ellen Lessig

200 Freestyle

1990	Lisa Guilfoyle, Kerry Leavoy,
	Dana Kennedy, Lyn Schermer
1991	Lisa Guilfoyle, Kerry Leavoy,
	Dana Kennedy, Lyn Schermer
1992	Kerry Leavoy, Amy Comerford,
	Jodi Parker, Laura Fischer
1993	Laura Fischer, Amy Comerford,
	Angie Johnson, Ellen Lessig
1994	Amy Comerford, Jodi Parker,
	Angie Johnson, Ellen Lessig
1995	Jodi Parker, Laura Junker,
	Ellen Surowiec, Ellen Lessig
1996	Lisa Van Tatenhove, Jill Mellis,
	Laura Juncker, Ellen Lessig

400 Freestyle

1990	Lisa Guilfoyle, Kerry Leavoy,
	Dana Kennedy, Lyn Schermer
1991	Lisa Guilfoyle, Kerry Leavoy,
	Dana Kennedy, Lyn Schermer
1992	Laura Fischer, Jodi Parker,
	Kerry Leavoy, Lyn Schermer
1993	Laura Fischer, Ellen Lessig,
	Jodi Parker, Kristen Naglekirk
1994	Ellen Lessig, Jodi Parker,
	Angie Johnson, Kristen Naglekirk
1995	Ellen Lessig, Laura Juncker,
	Jodi Parker, Kristen Naglekirk
1996	Lisa Van Tatenhove, K. Naglekirk,
	Laura Juncker, Ellen Lessig

800 Free

1993	Jodi Parker, Ellen Lessig, Shannor
	Taylor, Kristen Naglekirk
1994	Ellen Lessig, Jennifer Stair,
	Jodi Parker, Kristen Naglekirk
1995	Laura Juncker, Jennifer Stair,
	Jodi Parker Kristen Naglekirk

SUMMIT LEAGUE CHAMPIONS


50 Freestyle

2000	Danielle Ward
2001	Tamara Swaby
2002	Tamara Swaby
2003	Oksana Strelets
2004	Oksana Strelets
2006	Riley Rigoli
2007	Rachel Beardsley
2008	Sarah Ludema


100 Freestyle

2000	Danielle Ward
2001	Kelly Carlin
2002	Danielle Ward
2003	Oksana Strelets
2004	Oksana Strelets
2005	Line Jensen
2006	Riley Rigoli
2007	Riley Rigoli
2008	Sarah Ludem





			women's Honor Roi		
	200 Freestyle	1	100 Breaststroke	ı	Moceri, Holly Miller, Danielle Ward
	_	2000	Kellyann Williams	2003	Oksana Strelets, Christina Moceri,
2000	Gracie Bender	2001	Shelley Aurit	2004	Karoline Freytag, Danielle Ward
2001 2002	Danielle Ward Danielle Ward	2002	Shelley Aurit	2004	Oksana Strelets, Jenna DeJonge, Karoline Freytag, Line Jensen
2003	Danielle Ward	2003	Maria Musialczyk	2005	Jenna DeJonge, Chrissy Hager,
2004	Line Jensen	2006 2008	Melissa Jaeger Emily Wike		Karoline Freytag, Line Jensen
2005	Line Jensen	2000	-	2006	Riley Rigoli, Elaine Shalla,
2006 2008	Carolyn Routh Lauren Patterson		200 Breaststroke	2007	Chrissy Hager, Carolyn Routh Riley Rigoli, Sarah Ludema ,
_000		2000 2001	Kristen Lesnau Shelley Aurit		Rachel Beardsley, Elaine Shalla
	500 Freestyle	2001	Shelley Aurit	2008	Kelli Dewey, Sarah Ludema,
2000 2001	Rachelle Atrasz Danielle Ward	2003	Shelley Aurit		Riley Rigoli, Chrissy Hager
2002	Angela Simetkosky	2004	Maria Musialczyk		400 Freestyle Relay
2003	Angela Simetkosky	2005 2006	Maria Musialczyk Kim Bacon		
2004	Angela Simetkosky	2008	Emily Wike	2000	Becky Kelly, Heather Kelly, Kellyann Williams, Gracie
2005 2006	Karoline Freytag Sophia Gustafsson		200 IM		Bender
2008	Sophia Gustafsson	2001	Shelley Aurit	2001	Danielle Ward, Kelly Carlin,
	1,650 Freestyle	2001	Shelley Aurit		Megan Carney, Yvonne Lynn
2000	Rachelle Atrasz	2003	Tanya Korniyenko	2002	Tamara Swaby, Christina Moceri, Holly Miller, Danielle Ward
2000	Danielle Ward	2004	Line Jensen	2003	Danielle Ward, Karoline
2002	Angela Simetkosky	2005 2006	Line Jensen Amanda Burwell		Freytag, Holly Miller, Oksana
2003	Angela Simetkosky	2007	Amanda Burwell	2004	Strelets
2004 2005	Angela Simetkosky Karoline Freytag	2008	Agnes Solan	2004	Oksana Strelets, Jenna DeJonge, Tanya Korniyenko, Line Jensen
2006	Sophia Gustafsson		400 IM	2005	Karolina Freytag, Riley Rigoli,
	100 Butterfly	2000	Rachelle Atrasz		Melissa Jaeger, Line Jensen
2001	Tamara Swaby	2001	Heather Kelly	2006	Riley Rigoli, Melissa Jaeger, Elaine Shalla, Carolyn Routh
2001	Tamara Swaby	2002	Tara Berringer	2007	Elaine Shalla, Rachel Beardsley,
2003	Tanya Korniyenko	2003 2004	Tara Berringer Amanda Burwell		Sarah Ludema, Riley Rigoli
2004	Tanya Korniyenko	2005	Amanda Burwell	2008	Sarah Ludema, Lauren Patterson, Riley Rigoli, Agnes Solan
2005 2006	Melissa Jaeger Melissa Jaeger	2006	Amanda Burwell		erson, kney kigon, Agnes solan
2007	Kristen Hamilton	2007 2008	Amanda Burwell Sophia Gustafsson		800 Freestyle Relay
2008	Kristen Hamilton	2000	_	2000	D. 1. 1 At D. 1 17.11
	200 Butterfly		1-Meter Springboard	2000	Rachel Atrasz, Becky Kelly, Gracie Bender, Danielle Ward
2001	Tamara Swaby	2001 2002	Laura Sorley Devon Cunningham	2001	Tamara Swaby, Angela Simesky,
2002	Tamara Swaby	2002	Linda Keskey	2006	Karoline Freytag, Line Jensen
2003 2004	Tanya Korniyenko Tanya Korniyenko	2004	Linda Keskey	2006	Riley Rigoli, Elaine Shalla, Chrissy Hager, Carolyn Routh
2005	Melissa Jaeger	2005	Becky Renkola	2007	Riley Rigoli, Sarah Ludema ,
2006	Melissa Jaeger	2006 2008	Linda Keskey Chelsea Oates		Rachel Beardsley, Elaine Shalla
	100 Backstroke		3-Meter Springboard	2008	Agnes Solan, Lauren Patterson, Sophia Gustafsson, Sarah
2001	Yvonne Lynn	2000			Ludema
2002	Tara Berringer	2000 2002	Kazi Murr Devon Cunningham		
2003 2004	Tara Berringer Tara Berringer	2003	Linda Keskey		200 Medley Relay
2004	Renie Green	2004	Linda Keskey	2000	Sara Hadley, Kellyann Williams,
2006	Tara Baxter	2005 2006	Becky Renkola Andrea Endres		Rachel Atrasz, Danielle Ward
2007	Sara Ludema	2008	Chelsea Oates	2001	Yvonne Lynn, Shelley Aurit,
2008	Agnes Solan			2002	Tamara Swaby, Danielle Ward Tara Berringer, Shelley Aurit,
	200 Backstroke		200 Freestyle Relay		Tamara Swaby, Danielle Ward
2001	Yvonne Lynn	2000	Danielle Ward, Kellyann	2003	Oksana Strelets, Maria Musialczyk,
2002 2003	Tara Berringer Tara Berringer		Williams, Sara Harley, Gracie	2004	Tanya Korniyenko, Danielle Ward Oksana Strelets, Shelley Aurit,
2004	Tara Berringer	2001	Bender		Tanya Korniyenko, Jenna DeJonge
2005	Tara Berringer	2001	Tamara Swaby, Yvonne Lynn, Megan Cagney, Veronica	2005	Renie Green, Maria Musialczyk,
2006 2007	Amanda Burwell Amanda Burwell		Frolova	2006	Melissa Jaeger, Jenna DeJonge Amanda Burwell, M. Musialczyk,
2007	Agnes Solan	2002	Tamara Swaby, Christina		Melissa Jaeger, Riley Rigoli
	•				5, 5



Amanda Burwell, Riley Rigoli, Rachel Beardsley, Sarah

Ludema

2007 Agnes Solan, Emily Wike, Kristen Hamilton, Kelli Dewey

400 Medley Relay

2000 Kristen Kursiss, Kellyann Williams, Rachel Atrasz, Danielle Ward

2001 Yvonne Lynn, Shelley Aurit, Tamara Swaby, Kelly Carlin

2002 Tara Berringer, Shelley Aurit, Tamara Swaby, Danielle Ward

2004 Tara Berringer, Lindsay Unrath, Tanya Korniyenko, Oksana Strelets

2005 Renie Green, Maria Musialczyk, Melissa Jaeger, Jenna DeJonge

2006 Amanda Burwell, Maria Musialczyk, Melissa Jaeger, Riley Rigoli

2007 Sarah Ludema, Kim Bacon, Kristen Hamilton, Riley Rigoli

2008 Agnes Solan, Emily Wike, Kristen Hamilton, Sarah Ludema

CONFERENCE HONORS

Swimmer of the Year

2000 Rachelle Atrasz 2001 Tamara Swaby 2002 Tamara Swaby Tanva Kornivenko 2003 2004 Tanya Korniyenko 2005 Line Jensen 2006 Melissa Jaeger 2007 Amanda Burwell 2008 Sophia Gustafsson

Newcomer of the Year

2000 Danielle Ward 2001 Shelley Aurit 2002 Tara Berringer 2004 Amanda Burwell 2005 Kim Bacon 2006 Sophia Gustafsson

2008 **Agnes Solan**

Diver of the Year

2000 Kazi Murr

2002 Devon Cunningham 2003 Linda Keskey

2004 Linda Keskev 2005 Becky Renkola

2006 Linda Keskev 2008 Chelsea Oates

Coach of the Year

2000 Scott Teeters 2001 **Pete Hovland** 2002 **Pete Hovland** 2005 Pete Hovland 2006 **Pete Hovland**

2008 **Pete Hovland** ALL-SUMMIT LEAGUE

First Team

Rachelle Atrasz - 2000 Shelley Aurit - 2001, '02, '03, '04 Kim Bacon - 2006, '07

Tara Baxter - 2006

Rachel Beardsley - 2007 Tara Berringer - 2002, '03, '04, '05 Gracie Bender - 2000 Amanda Burwell - 2004, '05, '06, '07 Kelly Carlin - 2001 Devon Cunningham - 2002 Jenna DeJonge - 2004, '05

Kelli Dewey - 2008

Andrea Endres - 2006 Karoline Freytag - 2003, '04, '05 Rennie Green - 2005

Sophia Gustafsson - 2006, '08

Chrissy Hager - 2005, '06, '08 Kristen Hamilton - 2007, '08 Melissa Jaeger - 2005, '06 Line Jensen - 2004, '05 Heather Kelly - 2001 Linda Keskey - 2003, '04, '06 Tanva Kornivenko - 2003, '04 Kristin Lesnau - 2000

Sarah Ludema - 2007, '08

Yvonne Lynn - 2001 Holly Miller - 2003, '05 Christian Moceri - 2003 Kazi Murr - 2000 Maria Musialczyk - 2003, '04, '05, '06

Chelsea Oates - 2008 Lauren Patterson - 2008

Becky Renkola - 2005 Riley Rigoli - 2005, '06, '07, '08 Carolyn Routh - 2006 Elaine Shalla - 2005, '06, '07 Angela Simetkosky - 2002, '03, '04

Agnes Solan - 2008

Oksana Strelets - 2003, '04 Tamara Swaby - 2001, '02 Lindsay Unrath - 2004 Danielle Ward - 2000, '02, '03

Emily Wike - 2008

Katie Wilke - 2007 Kellyann Williams - 2000

Second Team

Kim Bacon - 2005

Tara Baxter - 2007

Veronica Frolova - 2001 Rennie Green - 2002

Sophia Gustafsson - 2007

Liz Herrington - 2004

Julie Hintermeister - 2008

Heather Kelly - 2000 Kristen Kursiss - 2000 Jessica Lau - 2001, '02 Kristin Lesnau - 2001 Jordan Longhurst - 2001

Sara Ludema - 2007

Erin Meredith - 2003, '06

Holly Miller - 2002, '04 Riley Rigoli - 2007 Carolyn Routh - 2005 Angela Simetkosky - 2001 Lindsey Unrath - 2002, '03 Kelsey Winthrow - 2002 Leslie Wyatt - 2007

GLIAC

Athlete of the Year

1990 Nikki Kelsey 1994 Amy Comerford

Coach of the Year

1993 **Pete Hovland**




Freshman Chelsea Oates had a strong conference debut in 2008, setting league meet records in the one-meter and three-meter diving events at the Summit League Championship.





							into A				
	1976 GLIAC			1989 GLIAC	1		1999 NIC			2003 NIC	
P1.	School	Pts.	Pl.		Pts.	P1	School School	Pts.	P1	School School	Pts.
1.	Oakland	311	1.		797	1.		569.5	1.	SMU	771
2.	Wayne State	180									
3.	Northern Michigan	172	2.		422	2.	Western Kentucky	534.5	2.	Hawaii	676
4.	Ferris State	48	3.	Grand Valley State	332	3.	Southern Illinois	523.5	3.	Western Kentucky	538
			4.	Michigan Tech	222	4.	Oakland	395.5	4.	Oakland	528
	1977 GLIAC		5.	Wayne State	208	5.	Northern Arizona	371	5.	Florida Atlantic	398
P1.	School	Pts.				6.	Florida Atlantic	473	6.	Louisiana-Monroe	301
1.	Oakland	292		1990 GLIAC		7.	Northeast Louisiana	ı 337	7.	Denver	230
2.	Northern Michigan	188	P1.	School	Pts.	8.	Evansville	242			
3.	Wayne State	183	1.	Oakland	798.5	9.	Charleston	93		2004 Mid-Con	
4.	Ferris State	53	2.	Ferris State	402.5				Pl.	School	Pts.
			3.	Grand Valley State	374.5		2000 Mid-Con		1.	Oakland	935
- To 1	1978 GLIAC	-	4.	Wayne State	211	P1.	School	Pts.	2.	Western Illinois	680
	School	Pts.	5.	· ·	201	1.	Oakland	973.5		IUPUI	671
1. 2.	Oakland Northern Michigan	258 184	Ο.	mienigan reen	201	2.	Western Illinois	804	4.		500
3.	Wayne State	160	ı	1991 GLIAC		3.	Valparaiso	511	٦.	varparaiso	300
4.	Ferris State	108	Pl.		Pts.		IUPUI	507.5		2004 NIC	
٦.	Terris State	100			815	4.	IUPUI	307.3	D1		D4-
	1979, 80 GLIAC		1.				2000 3770			School	Pts.
	No championship me	eet	2.	Ferris State	368	1	2000 NIC		1.	SMU	903
	то симприоновир и		3.	Grand Valley State	345		School	Pts.	2.	Hawaii	876
	1981 GLIAC		4.	Michigan Tech	293	1.	Cincinnati	726	3.	Oakland	536
P1.	School	Pts.	5.	Wayne State	134	2.	Western Kentucky	501.5	4.	Denver	467
1.	Oakland	607				3.	Oakland	548.5	5.	Florida Atlantic	356
2.	Wayne State	475		1992 GLIAC		4.	Florida Atlantic	545.5	ı		
3.	Ferris State	340	P1.	School	Pts.	5.	Louisiana-Monroe	407.5		2005 Mid-Con	
4.	Michigan Tech	178	1.	Oakland	708	6.	SW Missouri State	296	Pl.	School	Pts.
			2.	Ferris State	437				1.	Oakland	808
	1982 GLIAC		3.	Grand Valley State	358		2001 Mid-Con		2.	Western Illinois	643
Pl.	School	Pts.	4.		183	P1.	School	Pts.	3.	Centenary	598
1.	Oakland	687	1.	way no state	105	1.	Oakland	1,042		IUPUI	573
2.	Wayne State	458		1993 GLIAC		2.	Western Illinois	593	5.		387
3.	Ferris State	254 174	Pl.		Pts.		IUPUI	548	٥.	varparaiso	307
4.	Michigan Tech	1/4								2005 NTO	
	1983 GLIAC		1.		804	4.	Valparaiso	513		2005 NIC	D.
P1.	School	Pts.	2.		458					School	Pts.
1.	Oakland	540	3.	Grand Valley State	340		2001 NIC	_	1.	SMU	1005.5
2.	Ferris State	505.5	4.	Wayne State	340		School	Pts.	2.	Hawaii	740.5
3.	Wayne State	465.5				1.	SMU	892.5	3.	Oakland	644
4.	Michigan Tech	163	ı	1994 GLIAC		2.	Cincinnati	581	4.	South Dakota State	313
	Ü		P1.	School	Pts.	3.	Oakland	499			
	1984 GLIAC		1.	Oakland	789	4.	Texas Christian	454.5		2006 Mid-Con	
P1.	School	Pts.	2.	Grand Valley State	384.5	5.	Western Kentucky	355	P1.	School	Pts.
1.	Oakland	643	3.	Ferris State	349	6.	Florida Atlantic	346	1.	Oakland	1,013
2.	Ferris State	535	4.	Wayne State	290.5	7.	Louisiana-Monroe	228	2.	IUPUI	480
3.	Wayne State	273							3.	Western Illinois	433.5
4.	Michigan Tech	213	ı	1995 GLIAC			2002 Mid-Con		4.	Eastern Illinois	421.5
	1005 01140		N	No championship n	neet	P1	School	Pts.	5.	Centenary	344
D1	1985 GLIAC School	Pts.	1	to championship h	ileet	1.	Oakland	966.5	6.	Valparaiso	303
	Oakland	522	ı	1996 GLIAC		2.	Western Illinois			South Dakota State	254
1. 2.	Ferris State	485	D1	School	Pts.		IUPUI	735.5 636	/·	Journ Dakota State	234
3.	Michigan Tech	297								2005 M:4 C	
4.	Wayne State	249	1.		706	4.	Valparaiso	375	P1	2007 Mid-Con	
5.	Grand Valley State	144	2.	Grand Valley State	406		2002 3770			School	Pts.
		-	3.	Wayne State	351		2002 NIC		1.	Oakland	982
	1986 GLIAC		4.	Ashland	296		School	Pts.	2.	Centenary	603.5
	School	Pts.	5.	Gannon	196	1.	SMU	923	3.	Eastern Illinois	460.5
1.	Oakland	457				2.	Hawaii	576	4.	Western Illinois	402
2.	Ferris State	261.5		1997 GLIAC		3.	Oakland	558	5.	South Dakota State	331
3.	Wayne State	131	P1.	School	Pts.	4.	Western Kentucky	514	6.	IUPUI	307
4.	Grand Valley State	122.5	1.	Oakland	698	5.	Florida Atlantic	399	7.	Valparaiso	187
5.	Michigan Tech	59	2.	Ashland	385	6.	Louisiana-Monroe	206	ı		
	1007 01140		3.	Grand Valley State	311	7.	Cincinnati	104		2008 Summit Leas	gue
Pl.	1987 GLIAC School	Pts.	4.	Wayne State	266				P1.	School	Pts.
1.	Oakland	952	5.	· ·	252		2003 Mid-Con		1.	Oakland	1,050
2.	Ferris State	637		· · · ·	~-	P1.	School	Pts.	2.	Centenary	556
3.	Wayne State	388.5	199	8 Nat. Independen	it Con.	1.	Oakland	933	3.	Western Illinois	461
4.	Grand Valley State	344	Pl.		Pts.	2.	Western Illinois	751	4.	Eastern Illinois	443
5.	Michigan Tech	276.5	1.		687		IUPUI	657	5.	IUPUI	359
	0		2.	Southern Illinois	620		Valparaiso	372	6.	South Dakota State	278
	1988 GLIAC					4.	vaipaiaisu	3/4	Ο.	Journ Dakota State	4/0
Pl.	School	Pts.	3.	Northeast Louisiana							
1.	Oakland	691	4.	Florida Atlantic	473				ı		
2.	Ferris State	385	5.		404						
3.	Wayne State	313	6.	Western Kentucky	377						
4.	Grand Valley State	193	7.	SW Missouri State	239						
5.	Michigan Tech	158	8.	Charleston	110	I			I		







	1989 GLIAC	
P1.	School	Pts.
1. 2.	Oakland Northern Michigan	730.5 476.5
3.	Ferris State	350
4.	Grand Valley State	317
5.	Hillsdale	116
	1990 GLIAC	
P1.	School	Pts.
1.	Oakland	720
2.	Northern Michigan	640
3. 4.	Ferris State Grand Valley State	275 245
5.	Michigan Tech	107
6.	Hillsdale	79
7.	Wayne State	1
	1991 GLIAC	
P1.	School	Pts.
1.	Oakland	728
2. 3.	Northern Michigan Grand Valley State	597 291
3. 4.	Ferris State	246
5.	Michigan Tech	119
6.	Hillsdale	56
7.	Wayne State	0
	1992 GLIAC	
P1.	School	Pts.
1.	Northern Michigan	718
2. 3.	Oakland Grand Valley State	589 296
4.	Ferris State	233
5.	Wayne State	121
	1993 GLIAC	
P1.	School	Pts.
1.	Oakland	625
2. 3.	Northern Michigan	512 356.5
3. 4.	Ferris State Grand Valley State	317
5.	Hillsdale	203
6.	Wayne State	68
	1994 GLIAC	
P1.	School	Pts.
1.	Oakland	678
2. 3.	Northern Michigan Grand Valley State	449 356
3. 4.	Ferris State	355
5.	Hillsdale	137
	1995 GLIAC	
P1.	School School	Pts.
1.	Oakland	771
2.	Northern Michigan	512
3. 4.	Grand Valley State Hillsdale	356 189
5.	Wayne State	3
	1000 01140	
P1.	1996 GLIAC School	Pts.
1.	Oakland	738.5
2.	Northern Michigan	503.5
3.	Grand Valley State	261
4. 5.	Gannon Ashland	216 203
6.	Hillsdale	114
_	Wayne State	21
7.	wayne state	21

		N S COMM
		ome
		<u></u>
	1997 GLIAC	
Pl.	School	Pts.
1.	Oakland	648
2. 3.	Northern Michigan Ashland	477 408
3. 4.	Grand Valley State	240
5.	Gannon	153
6.	Hillsdale	136
7.	Wayne State	112
199	8 National Indepe	ndent
	Conference	
Pl.	School	Pts.
1.	Cincinnati	813
2.	Southern Illinois	514
3. 4.	Florida Atlantic Illinois State	480
5.	Oakland	443.5 420.5
6.	Western Kentucky	264
7.	Houston	252
8.	Charleston	171
9.	Northeast Louisiana	162
10.	Illinois	99
	1999 NIC	
Pl.	School	Pts.
1.	Cincinnati	649
2.	Northern Arizona	469
3.	Oakland	458.5
4.	Houston Western Kentucky	400.5
5. 6.	Southern Illinois	348 299
7.	Illinois State	298
8.	Florida Atlantic	259
9.	Evansville	234
10.	Charleston	125
11.	Northeast Louisiana	121
m 1	2000 Mid-Con	-
Pl. 1.	School Oakland	Pts.
2.	Western Illinois	1,068
2. 3.	Valparaiso	592 526
3. 4.	IUPUI	470
5.	Youngstown State	382
٥.	Tourigotown otato	502
	2000 NIC	
P1.	School	Pts.
1.	Cincinnati	726
2.	Oakland	608
3.	Houston	549
4.	Western Kentucky	501.5
5.	Florida Atlantic	395
6.	Northern Arizona	365
7.	Louisiana-Monroe	165
8. 9.	SW Missouri State Illinois State	158 37.5
9.	minus state	37.3
	2001 Mid-Con	
P1.	School	Pts.
1.	Oakland	1,093
2.	Valparaiso	675
3.	Western Illinois	550
4.	IUPUI	427

4. IUPUI5. Youngstown State

9	iii9fai A	
	2001 NIC	
Pl.	School	Pts.
1.	Cincinnati	696
2. 3.	Oakland Northern Arizona	622 564
3. 4.	Western Kentucky	488
5.	Florida Atlantic	452
6.	Houston	421
7.	Louisiana-Monroe	181
8.	Illinois State	172
	2002 Mid-Con	
P1.	School	Pts.
1. 2.	Oakland	1,047 757
3.	Western Illinois Valparaiso	562
4.	IUPUI	401
	2002 NIC	
P1.	School	Pts.
1.	Oakland	746
2.	Northern Arizona	715
3.	Florida Atlantic	667.5
4. 5.	Western Kentucky Louisiana-Monroe	583.5 257
6.	Cincinnati	186
	2002 35 1 6	
P1.	2003 Mid-Con School	Pts.
1.	Oakland	1,017
2.	Western Illinois	622
3.	Valparaiso	604
4.	IUPUI	562
n1	2003 NIC	T
Pl. 1.	School Oakland	Pts. 896
2.	Northern Arizona	895
3.	Florida Atlantic	692
4.	North Florida	433
5.	Western Kentucky	206
_	2004 Mid-Con	
Pl. 1.	School Oakland	Pts.
2.	IUPUI	1,057 630
3.	Western Illinois	598
4.	Valparaiso	522
	2004 NIC	
Pl.	School	Pts.
1. 2.	Oakland Northern Arizona	918 855.5
2. 3.	Florida Atlantic	855.5 710
4.	North Florida	420
5.	Gardner-Webb	283.5
	2005 Mid-Con	
P1.	School	Pts.
1.	Oakland	996
2.	Western Illinois	614
3. 4.	Valparaiso IUPUI	529 502
4. 5.	Centenary	271
	-	
P1.	2005 NIC School	Pts.
1.	Oakland	984
2.	North Florida	899
3.	South Dakota State	419

	2006 Mid-Co	on
P1.	School	Pts.
1.	Oakland	970
2.	Eastern Illinois	583
3.	Western Illinois	548
4.	IUPUI	348
5.	Centenary	316
6.	South Dakota State	241
7.	Valparaiso	223
	2007 Mid-Co	011
Pl.	School	Pts.
1.	Oakland	902
2.	Western Illinois	525
3.	Eastern Illinois	486
4.	South Dakota State	396.5
5.	Centenary	387
6.		339.5
7.	IUPUI	261
	2008 Summit Lo	eague
Pl.	School	Pts.
1.	Oakland	1,023
2.	Western Illinois	568
3.	South Dakota State	482
4.	Centenary	431
5.	Eastern Illinois	398
6.	IUPUI	324



With plenty of school spirit and support surrounding the Golden Grizzlies, it's no wonder they have been so successful in the past decades.





427 364





50 FREESTYLE CHRIS SULLIVAN 2003

1.	Chris Sullivan	19.63	2003
2.	Raffi Karapetian	20.09	1996
3.	Hilton Woods	20.23	1988
4.	Morgan Bailey	20.36	1994
5.	Nick Bonucchi	20.40	2008
6.	Marcin Unold	20.40	2008
7.	Sean Broadbent	20.48	2001
8.	Chris Zoltak	20.58	1995
9.	Dave Rogowski	20.61	1989
10.	Eric McIlguham	20.62	1992



100 FREESTYLE CHRIS SULLIVAN 2006

1.	Chris Sullivan	42.91	_ 2006
2.	Marcin Unold	43.89	2008
3.	Hilton Woods	44.16	_ 1990
4.	Jon Teal	44.65	_ 1991
5.	Sean Broadbent	44.74	_ 2003
6.	Morgan Bailey	44.92	_ 1994
7.	Tim Johnson	44.98	_ 2002
8.	Andy Kellogg	44.99	2008
9.	Raffi Karapetian	45.06	_ 1996
10.	Ken Ehlen	45.16	_ 1996



200 FREESTYLE MARCIN UNOLD 2008

1.	Marcin Unold	1:35.87_	2008
2.	Andrew Coupland_	1:37.80	_ 2003
3.	Hilton Woods	1:38.35	1989
4.	Dave Hartzel	1:38.43	_ 2001
5.	Tim Johnson	1:38.50	_ 2002
_			
6.	Dawid Tatarczyk _	_ 1:38.74	2006
	Mark VanderMey _	_	=
7.	· -	_1:38.95 _	1988
7. 8.	Mark VanderMey _	1:38.95 1:38.95	1988 2005
7. 8. 9.	Mark VanderMey Byron Tansel	1:38.95 1:38.95 1:39.27	1988 2005 1997



500 FREESTYLE DAVE HARTZEL 2000

 1. Dave Hartzel
 4:27.60
 2001

 2. Tim Johnson
 4:27.63
 2002

 3. Aaron Holdsworth
 4:28.24
 2008

 4. James Collins
 4:28.32
 1996

 5. Andy Schmit
 4:29.25
 2001

7. Erik Strom ______ 4:30.23 ____ 1989 8. Andrew Coupland ___ 4:30.90 ____ 2003 9. Thiago Orso ______ 4:31.28 ___ 1997

6. David Paxton _____4:29.27 ___ 1995

9. Thiago Olso _____4:31.28 ___1997 10. Bruce VerBurg ____4:32.07 ___1987



1000 FREESTYLE ANDY SCHMIT 1999

1.	Andy Schmit	_9:23.83	1999
2.	David Paxton	_9:29.77	1995
3.	Matt Croghan	9:33.05	1985
4.	Loren Zook	_9:33.75	1991
5.	Dave Hartzel	_9:34.14	2001
6.	James Collins	9:35.31	1997
7.	Mike Schmidt	_9:37.50	1983
8.	Tracy Huth	_9:37.75	1984
9.	Eric Newton	_9:38.02	1993
10.	Kirk Raddatz	_9:38.33	1987




ANDY SCHMIT 2001

1.	Andy Schmit	15:35.69 2001
2.	David Paxton	15:39.97 1995
3.	Matt Croghan	15.45.78 1985
4.	Mike Schmidt	15:49.66 1983
5.	Loren Zook	15:51.01 1991
6.	Marc Gray	15:52.20 2002
7.	Tracy Huth	15:53.44 1983
8.	Mike Sammons	15:54.27 1983
9.	James Collins	15:54.39 1996
10.	Erik Strom	15:55.67 1989



100 BUTTERFLY CHRIS SULLIVAN 2006

1.	Chris Sullivan	_ 46.76 _	2006
2.	Chris Tansel	48.46_	2008
3.	Eric McIlquham	48.60_	1992
4.	Aaron Holdsworth	48.67_	2008
5.	Haitham Hassan	48.70 _	2001
6.	Chris Zoltak	48.89	1995
7.	Eric Dresbach	49.64	1989
8.	Rich Orr	49.76_	1991
9.	Yoav Ritter	49.83	1997
10.	Thiago Orso	_ 50.06 _	1999





200 BUTTERFLY AARON HOLDSWORTH 2008

1.	Aaron Holdsworth	1:47.54_	2008
2.	Doug Allen	_1:49.52	_ 1991
3.	Eric Dresbach	1:49.64	_ 1989
4.	Yoav Ritter	_1:50.89	_ 1997
5.	Jason Manasseri _	1:51.34	2008
6.	Alan Faust	_1:51.35	_ 1983
7.	Eddie Toro	1:51.58	2008
8.	Ehud Segal	_1:51.60	_ 2003
9.	Tracy Huth	_1:51.64	_ 1984
10.	Mike Nation	_1:51.78	_ 1987



100 BACKSTROKE MARCIN UNOLD 2008

- /8			
1.	Marcin Unold	46.55	2008
2.	Chris Zoltak	48.75	_ 1995
3.	Haitham Hassan	49.61	_ 2001
4.	Morgan Bailey	49.86	1994
5.	Eric Lynn	50.06	_ 2004
6.	Rich Orr	50.39	_ 1991
7.	Carl Boyd	50.43	_ 1992
8.	Chris Sullivan	50.49	_ 2004
9.	Jens Kristensen	50.87	_ 1994
10.	Can Kulduk	50.94	_ 2001



200 BACKSTROKE MARCIN UNOLD 2008

1.	Marcin Unold	1:42.03	2008
	Dave Hartzel		
	Chris Zoltak		
	Andrew Coupland_		
	Mike Templeton		
	Haitham Hassan		
7.	Nick McCollum	1:49.28	2005
8.	Ehud Segal	1:49.64	2003
9.	Carl Boyd	1:49.96	1991
10.	Ido Meron	1:50.08	1999



100 BREASTSTROKE SCOTT DICKENS 2003

1.	Scott Dickens	53.95	2003
2.	Hunor Ma'Te'	54.55	2004
3.	Mark VanderMey	55.01	1988
4.	Zoltan Horvath	55.04	2008
5.	Mohamed Awad	55.80	2004
6.	Marty Moen	56.08	2003
7.	Jim Surowiec	56.32	1990
8.	Matt Michaels	56.39	1991
9.	Jay Judson	56.48	1995
10.	Randy Teeters	_57.11	1996





200 FREESTYLE RELAY



200 BREASTSTROKE SCOTT DICKENS 2003

1.	Scott Dickens	1:57.62 2003
2.	Mark Vandermey	1:58.77 1988
3.	Zoltan Horvath	1:59.50 2008
4.	Scott Dickens	2:00.92 2003
5.	Hunor Ma'Te'	2:01.00 2004
6.	Mohamed Awad _	2:01.12 2004
7.	Jay Judson	2:01.22 1995
8.	Mark Quinn	2:01.80 2002
9.	Ayman Khattab	2:02.54 2001
10.	Randy Teeters	2:02.81 1996



200 IM ZOLTAN HORVATH 2008

1.	Zoltan Horvath	1:48.26 2008
2.	Scott Dickens	1:49.06 2003
3.	Mark VanderMey _	_ 1:50.31 1988
4.	Haitham Hassan	1:50.60 2001
5.	Randy Teeters	1:50.79 1996
6.	Thiago Orso	1:50.84 1999
7.	Arthur Albiero	1:51.17 1995
8.	Doug Allen	1:51.47 1991
9.	Jay Judson	1:51.60 1996
10.	Issac Farnsworth	1:51.86 1994





400 IM NICK McCOLLUM 2005

1.	Nick McCollum_	3:57.09	2005
2.	Randy Teeters	3:57.89	1996
3.	David Paxton	3:58.20	1997
4.	Eddie Toro	3:58.68_	2008
5.	Doug Allen	3:59.42	1991
6.	Issac Farnsworth_	3:59.64	1994
7.	Tracy Huth	4:00.17	1984
8.	Dave Hartzel	4:01.33	2001
9.	Arthur Albiero	4:02.04	1995
10.	Mike McCloskey _	4:03.51	1984

1.	1:19.47 Sullivan, Lynn, Drazin, Broadbent	2003
2.	1:20.30 Sullivan, Johnson, Drazin, Broadbent	2002
3.	1:20.70 Sullivan, B.Tansel, Lynn, C.Tansel	2006
4.	1:20.95 Teal, McIlquham, Seifert, Orr	1991
5.	1:21.08 McIlquham, Seifert, Pritchett, Teal	1992
6.	1:21.13 Woods, Teal, Orr, McIlquham	1990
7.	1:21.46 Karapetian, Snyder, Gole, Teeters	1996
8.	1:21.54 Bailey, Peters, Stump, Pritchett	1993
9.	1:21.91 McIlquham, Pritchett, Orr, Teal	1990
10.	1:21.97 Woods, Teal, Seifert, McIlquham	1990
400	FREESTYLE RELAY	
1.	2:56.65 Sullivan, Coupland, Dickens, Broadbent	2003
2.	2:57.88 Sullivan, Hartzel, Johnson, Broadbent	2002
3.	2:58.16Unold, C.Tansel, Bonucchi, Kellogg	2008
4.	2:58.56 Sullivan, Munoz, B.Tansel, Broadbent	2004
ન.	2.30.30 Sumvan, Munoz, B. lanser, Broaubent	2004
5.	2:59.18 Sullivan, B.Tansel, Ortego, Lynn	
		2006
5.	2:59.18 Sullivan, B.Tansel, Ortego, Lynn	2006 1990
5. 6.	2:59.18 Sullivan, B.Tansel, Ortego, Lynn	2006 1990 1996
5. 6. 7.	2:59.18Sullivan, B.Tansel, Ortego, Lynn2:59.58McIlquham, Teal, Kovach, Woods2:59.60Ehlen, Kristensen, Zoltak, Karapetian	2006 1990 1996 1991
5. 6. 7. 8.	2:59.18Sullivan, B.Tansel, Ortego, Lynn2:59.58McIlquham, Teal, Kovach, Woods2:59.60Ehlen, Kristensen, Zoltak, Karapetian2:59.87Seifert, McIlquham, Kovach, Teal	2006 1990 1996 1991 1993
5. 6. 7. 8. 9.	2:59.18 Sullivan, B.Tansel, Ortego, Lynn	2006 1990 1996 1991 1993
5. 6. 7. 8. 9.	2:59.18 Sullivan, B.Tansel, Ortego, Lynn	2006 1990 1996 1991 1993
5. 6. 7. 8. 9.	2:59.18 Sullivan, B.Tansel, Ortego, Lynn	2006 1990 1996 1991 1993 1997
5. 6. 7. 8. 9. 10.	2:59.58 McIlquham, Teal, Kovach, Woods	2006 1990 1996 1991 1997 2006 2008
5. 6. 7. 8. 9. 10.	2:59.18 Sullivan, B.Tansel, Ortego, Lynn	2006 1990 1996 1991 1997 2006 2008
5. 6. 7. 8. 9. 10. 800 1. 2.	2:59.18 Sullivan, B.Tansel, Ortego, Lynn	2006 1990 1996 1993 1997 2008 1996 1997
5. 6. 7. 8. 9. 10. 800 1. 2. 3.	2:59.18 Sullivan, B.Tansel, Ortego, Lynn	2006 1990 1996 1993 1997 2008 1996 1997

200 MEDLEY RELAY

1.	1:28.17Unold, Horvath, C.Tansel, Bonucchi	2008
2.	1:28.19 Lynn, Dickens, Sullivan, Broadbent	2003
3.	1:29.25 Lynn, Ma'Te', Sullivan, Broadbent	2004
4.	1:29.26Unold, Horvath, C. Tansel, Ortego	2007
5.	1:30.27 Orr, Michaels, McIlquham, Seifert	1991

 7.
 6:41.05
 Collins, Ehlen, Albiero, Kristensen
 1995

 8.
 6:41.74
 Collins, Kristensen, Ehlen, Paxton
 1994

 9.
 6:42.20
 Woods, Harris, Teal, Kovach
 1990

 10.
 6:43.09
 VerBurg, Larson, Cooper, VanderMey
 1987

400 MEDLEY RELAY

٠.	3:13.34Undid, 1101 vatil, C. lalisel, Rendgg	2000
2.	3:16.77Unold, Horvath, C. Tansel, Kellogg	2007
3.	3:17.39 Drazin, Dickens, Steele, Sullivan	. 2003
ł.	3:18.35 Lynn, Horvath, Sullivan, B. Tansel	. 2006
5.	3:18.40 Unknown	. 1992








50 FREESTYLE OKSANA STRELETS 2002

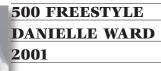
441			
1.	Oksana Strelets	22.99	_ 2002
2.	Lisa Guilfoyle	23.41	_ 1991
3.	Ellen Lessig	23.59	_ 1993
4.	Sarah Ludema	23.76	2008
5.	Laura Fischer	23.82	_ 1992
6.	Tamara Swaby	23.83	_ 2001
7.	Dana Kennedy	23.88	_ 1989
8.	Kelli Dewey	23.90	2008
9.	Kerry Leavoy	23.95	_ 1991
10.	Riley Rigoli	24.00	_ 2006



100000			
1.	Danielle Ward	50.06	2003
2.	Oksana Strelets	50.14	2003
3.	Nancy Schermer	50.37	1988
4.	Lisa Guilfoyle	50.93	1991
5.	Tamara Swaby	51.20	2002
6.	Kristen Nagelkirk	51.24	1994
7.	Line Jensen	51.36	2003
	Ellen Lessig	51.44	1993
9.	Lyn Schermer	51.75	1992
10.	Riley Rigoli	51.79	2006

200 FREESTYLE DANIELLE WARD 2001

1.	Danielle Ward	_1:49.56 _	2001
2.	Agnes Solan	1:49.65_	_ 2008
3.	Nancy Schermer	_1:49.85 _	1988
4.	Line Jensen	_1:50.95 _	2003
5.	Kristen Nagelkirk	_1:51.03 _	1994
6.	Lyn Schermer	_1:51.65 _	1992
7.	Lisa Guilfoyle	_1:51.94 _	1991
8.	Lauren Patterson	1:52.07	_ 2008
9.	Laura Juncker	_1:52.10 _	1997
10.	Karoline Freytag	_1:52.14 _	2003



1967 (1991)			
1.	Danielle Ward	_4:51.64	2001
2.	Nancy Schermer	_4:56.74	1985
3.	Angela Simetosky	4:56.86	2003
4.	Kristen Nagelkirk	_4:57.44	1993
5.	Rachelle Atrasz	_4:58.76	2000
6.	Karoline Freytag	_4:59.29	2004
7.	Sophia Gutsafsson	4:59.91 _	2008
8.	Shannon Taylor	_5:00.01	1993
9.	Kim Pogue	_5:00.56	1985
10.	Laura Juncker	5:02.14	1997



1000 FREESTYLE DANIELLE WARD 2001

100000			
1.	Danielle Ward	10:11.32	_ 2001
2.	Sophia Gustafssor	1 10:21.09	2008
3.	Agnes Solan	10:22.83_	2008
4.	Amanda Burwell	10:26.84	_ 2004
5.	Karoline Freytag	10:27.34	_ 2005
6.	Debby Nickles	10:27.35	_ 1994
7.	Nancy Schermer	10:27.69	_ 1987
8.	Kim Pogue	10:28.60	_ 1984
9.	Rachael Girard	10:28.70	_ 2007
10.	Angela Simetosky	10:31.31	_ 2002

1650 FREESTYLE DANIELLE WARD 2001

1.	Danielle Ward	16:47.28	2001
2.	Angela Simetosky	17:00.91	_ 2003
3.	Debby Nickles	17:04.53 _	_ 1994
4.	Sophia Gustafsson	17:06.13	2006
5.	Nancy Schermer	17:06.91	_ 1985
6.	Kim Pogue	17:10.07	_ 1985
7.	Shannon Taylor	17:17.27	_ 1992
8.	Deanna Fridley	17:24.03	_ 1990
9.	Carolyn Routh	17:29.37	_ 2007
10.	Rachelle Atrasz	17:29.60	_ 2000



100 BUTTERFLY TANYA KORNIYENKO 2004

1.	Tanya Korniyenko	53.82	2004
2.	Melissa Jaeger	55.01	2006
3.	Oksana Strelets	55.69	2004
4.	Tamara Swaby	56.53	2001
5.	Gracie Bender	57.26	2000
6.	Kristen Hamilton	57.43	2008
7.	Line Jensen	57.50	2003
8.	Linda Hein	57.63	1979
9.	Amy Comerford	57.64	1992
10.	Betsy Hansen	57.67	1997





200 BUTTERFLY TANYA KORNIYENKO 2004

1.	Tanya Korniyenko	1:59.03	2004
2.	Melissa Jaeger	2:01.32	2004
3.	Betsy Hansen	2:05.06	1997
4.	Peggy Strauss	2:05.52	1998
5.	Tamara Swaby	2:05.63	2001
6.	Julie Hintermeiste	er 2:06.08	2008
	Julie Hintermeiste Amanda Burwell		
7.		2:06.30	2006
7. 8.	Amanda Burwell	2:06.30 2:06.86	2006
7. 8. 9.	Amanda Burwell Rachelle Atrasz	2:06.30 2:06.86 2:07.12 _	2006 2000 2008



100 BACKSTROKE AGNES SOLAN 2008

1.	Agnes Solan	54.65 _	2008
2.	Agnes Solan	54.74	2008
3.	Amy Comerford	55.49	1992
4.	Yvonne Lynn	55.94	2001
5.	Tara Berringer	56.41	2003
6.	Oksana Strelets	57.57	2001
7.	Sarah Ludema	57.69	2007
8.	Renie Green	57.91	2004
9.	Jenna DeJonge	58.33	2004
10.	Tara Baxter	58.84	_ 2006



200 BACKSTROKE AGNES SOLAN 2008

1.	Agnes Solan	_ 1:58.95 _	2008
2.	Amy Comerford	2:01.26	1992
3.	Tara Berringer	2:02.01	2003
4.	Amanda Burwell	2:02.65	2005
5.	Yvonne Lynn	2:02.92	2001
6.	Clarice Gelmine	2:05.07	1997
7.	Erin Meredith	2:05.49	2003
8.	Kristen Kursiss	2:05.54	2000
9.	Jessie Bailey	2:05.77	1996
10.	Sarah Ludema _	_ 2:06.18_	2007



100 BREASTSTROKE GEORGI KINSELA 2000

1.	Georgi Kinsela	1:03.35	_ 2000
2.	Maria Musialczyk	1:03.40	_ 2003
3.	Melissa Jeager	1:03.50	_ 2006
4.	Lindsay Unrath	1:04.93	_ 2005
5.	Emily Wike	1:05.12	2008
6.	Shelley Aurit	1:05.29	_ 2002
7.	Lisa Guilfoyle	1:05.30	_ 1991
8.	Jill Mellis	1:05.63	_ 1997
9.	Veronika Frolova_	1:05.72	_ 2000
10.	Kim Bacon	1:06.04	2005



200 BREASTSTROKE GEORGI KINSELA 2000

1.	Georgi Kinsela	2:15.12 _	2000
2.	Shelley Aurit	2:17.67 _	2002
3.	Maria Musialczyk _	2:19.51 _	2004
4.	Emily Wike	2:20.13_	2008
5.	Danni Lentine	2:20.67 _	1992
6.	Lindsay Unrath	2:21.54 _	2005
7.	Kim Bacon	2:21.78 _	2005
8.	Jill Mellis	2:23.12 _	1997
9.	Veronika Frolova	2:23.71 _	2000
10.	Heather Bockmann	_2:23.75 _	1997



200 IM LINE JENSEN 2003

1.	Line Jensen	2:02.38	_ 2003
2.	Tanya Korniyenko_	2:03.82	_ 2004
3.	Melissa Jaeger	_ 2:03.92	_ 2005
4.	Amanda Burwell	2:04.56	_ 2006
5.	Agnes Solan	_ 2:05.52	2008
6.	Georgi Kinsela	2:05.62	_ 2000
7.	Amy Comerford	2:05.99	_ 1994
8.	Lyn Schermer	2:06.12	_ 1990
9	Tararifan Chain	2:06.94	1995
0.	Jennifer Stair	2:00.94	_ 1993
	Shelley Aurit	2:00.94 2:08.19	_ 2002



400 IM AMANDA BURWELL 2006

1.	Amanda Burwell	4:24.61	_ 2006
2.	Sophia Gustafsson	4:26.18 _	2008
3.	Lyn Schermer	4:29.19	_ 1992
4.	Tanya Korniyenko	4:29.30	_ 2004
5.	Kristen Kursiss	4:29.41	_ 2000
6.	Jennifer Stair	_4:29.85	_ 1995
7.	Sophia Gustafsson	4:31.33 _	2004
8.	Sophia Gustafsson	4:31.47	2006
9.	Julie Hintermeiste	r 4:31.99	2006
10.	Shelley Aurit	4:32.13	_ 2004

200 FREESTYLE RELAY

1.	1:32.62 Strelets, Jensen, Freytag, Ward	2003
	1:32.90 Strelets, DeJonge, Freytag, Jensen	
3.	1:33.28 Ward, Swaby, Moceri, Strelets	2002
4.	1:33.81 Strelets, Swaby, Ward, Frolova	2001
5.	1:34.27 Guilfoyle, Leavoy, Kennedy, Schermer	1991

400 FREESTYLE RELAY

1.	3:21.23 Ward, Jensen, Freytag, Strelets	2003
2.	3:23.21 Strelets, Freytag, Korniyenko, Jensen	2004
3.	3:24.19 Strelets, Swaby, Miller, Ward	2002
4.	3:24.55 Ward, Lynn, Swaby, Strelets	2001
	3:25.03 Fischer, Lessig, Parker, Nagelkirk	

800 FREESTYLE RELAY

1.	7:26.57 Jensen, Freytag, Miller, Ward	2003
2.	7:27.80 Jensen, Freytag, Miller, Korniyenko	2004
3.	7:28.89Solan, Ludema, Gustafsson, Patterson	2008
4.	7:29.18 Ward, Freytag, Strelets, Swaby	2002
	7:32.72 Freytag, Jaeger, Miller, Jensen	

200 MEDLEV RELAY


200	J MEDLET RELAT	
1.	1:43.03 Berringer, Musialczyk, Korniyenko, Strelets	2004
2.	1:44.15 Green, Musialczyk, Jaeger, Jensen	2005
3.	1:44.51 Lynn, Frovola, Korniyenko, Ward	2001
4.	1:44.57 Lynn, Frolova, Kinsela, Ward	2000
5.	1:45.00Solan, Wike, Hamilton, Dewey	2008

400 MEDLEY RELAY

3:45.10 Green, Musialczyk, Korniyenko, Strelets	2004
3:46.00 Lynn, Frolova, Korniyenko, Strelets	2001
3:47.51Solan, Wike, Hamilton, Ludema	2008
3:47.99 Green, Musialczyk, Jaeger, Freytag	2005
3:49.05 Burwell, Musialczyk, Jaeger, Rigoli	2006
	3:46.00 Lynn, Frolova, Korniyenko, Strelets



Head Coach Pete Hovland, the coaching staff and his men's and women's swimming and diving teams celebrate in the OU Aquatics Center after securing their ninth consecutive conference championship title in 2008.





Dr. Gary D. Russi President, Oakland University Southwestern Oklahoma, '69

Gary Russi has served as Oakland University's president since 1996, and he held the position of interim president from 1995 to 1996. Under his leadership Oakland completed its first strategic plan, 1995 - 2005. The 10-year plan paved the way for Oakland's unprecedented growth - in stature and size - and is helping the university realize its 2020 vision.

In April 2005 Russi announced the university's first-ever comprehensive campaign, "Innovation and

Opportunity - The Campaign for Oakland University," with a goal of raising \$110 million by 2010. The campaign is designed to propel the university to the next level in providing a comprehensive liberal education, raising funds for professorships, scholarships, research endowments, academic programs and improved facilities. The university has raised more than \$100 million toward its goal through September 2008.

Oakland University is a top-rated academic institution that is widely recognized as a university on the rise. With a steadily growing student population which topped 18,000 in fall 2007, Russi has worked with the Oakland community to maintain the highest caliber of academic quality and to build an infrastructure that retains the best features of a small campus setting while offering a large array of programs and services. With Russi's support, OU has forged numerous partnerships and alliances in Michigan – and throughout the world. Together with business and industry, local health care organizations, corporations, and educational institutions, these collaborations are creating opportunities for achievement and growth.

Under Russi's leadership, Oakland has introduced more than 56 new academic degree programs since 1995 and full-time faculty has grown to more than 500. These new programs and faculty members have drawn a greater number - and an even more talented group - of students to the university. Average high school GPAs and ACT scores of incoming freshmen continue to rise.

Russi's commitment to experiential learning with flexible class schedules, high quality facilities and classroom technologies, and a wide array of student services and research opportunities is helping Oakland grow into a distinctive university focused on delivering a unique and progressive undergraduate and graduate education.

In addition, during Russi's tenure, Oakland has invested - often with state support - more than \$190 million to enrich environments for teaching, researching, learning, and living. Capital improvements include a \$43-million Science and Engineering Building, a \$37-million Recreation and Athletics Center, the \$17.5-million R. Hugh and Nancy Elliott Hall of Business and Information Technology, the \$32-million Carlotta and Dennis Pawley Hall, \$21-million new student apartments and numerous building and facilities upgrades. This trend will continue with the Campaign for Oakland University's goal of further capital enhancements to support the university's growth.

In 1998, Oakland University moved to NCAA Division I competition and adopted a new mascot identity, the Golden Grizzlies. Recognized as a conference leader in student-athlete graduation rates, Oakland has earned 16 regular season Summit League championships (formerly Mid-Continent Conference) and 37 league championships in its first nine years of Division I competition.

Administrative Experience

Russi joined Oakland University in 1993 as vice president for academic affairs where he was responsible for all academic programs, aca-

demic support services, research and several university wide administrative services. In 1995 he assumed the role of interim president. He held both positions until he was named president in 1996. Russi is also a professor of Health Sciences.

Prior to joining Oakland, Russi was vice president for research and strategic planning at Drake University in Des Moines, Iowa where he served as the university's chief research administrator and promoted institutional direction and support for faculty research endeavors. While there he was instrumental in focusing university staff resources and budgets to strengthen faculty research. Russi was also very involved there, as he is at Oakland, in supporting and promoting undergraduate student research projects. As vice president for research and strategic planning, Russi also led and managed the application of state-of-the-art information technology in the university's administrative, educational and research activities.

Russi's administrative career at Drake University began in 1973 as a project coordinator in development and fund raising where he authored, co-authored and/or managed 42 funded grant or contract projects ranging from \$200 to \$900,000. From there he progressed through a variety of administrative positions, including department chair for the Clinical Externship Program, director of university planning, vice provost for planning and budgeting, and executive assistant to the president.

Russi participated in the American Council on Education (ACE) Fellows Program in Academic Administration from 1982-1983 where he served as special assistant to the executive vice president and provost of the University of Nebraska.

Teaching and Research

Russi's teaching and research experience began at Southwestern Oklahoma State University where he was an undergraduate research assistant in chemistry from 1967-1969. His professional teaching and research career began in 1969 when he joined Kansas University as a teaching/research assistant in pharmacology and toxicology. During his tenure at Drake University he held the positions of assistant professor, associate professor and professor of pharmacology and toxicology.

From 1973 to 1984, Russi published 18 abstracts and articles in professional journals. Between 1970 and 2006, he co-authored eight scientific articles, dissertations and abstracts. And from 1973 to 1991, he completed 13 invited scientific book reviews.

Awards and Community Service


Russi has achieved numerous honors and awards for his many achievements, including the Executive of the Year Award, Mayor's Business Council, City of Rochester Hills (2008), Quality People, Quality County Award, Oakland County (2008), Lifetime Achievement Award from Sunrise Pinnacle Awards (2008), Honorary Alumni Award (2007) from Oakland University, Who's Who in Education, Crain's Detroit (2005), State of Michigan Commission on Higher Education and Economic Growth (2004), George Wibby Athletic Award from Oakland University (2002), Mentor for the American Council on Education Academic Administrator Fellow (2000), Distinguished Alumni Award from Southwestern Oklahoma State University (1998), Honorary Member of Golden Key National Honour Society at Oakland University (1993 to present), Merck Research Award at Southwestern Oklahoma State University (1969) and Rho Chi Society Undergraduate Research Award at Southwestern Oklahoma State University (1969).

Russi currently serves as co-chair of the Oakland County Business Roundtable and vice chair of Oakland County Automation Alley. He is a member of the Citizens Research Council of Michigan and the Detroit Renaissance Board of Directors, and serves on the Board of the Oakland County Health Initiative.

Educational Background

Russi earned his bachelor of science degree in pharmacology from Southwestern Oklahoma State University and his doctor of philosophy degree in pharmacology and toxicology from the University of Kansas.







Tracy Huth Director of Athletics Second Year Oakland, '85

When one thinks of Oakland University athletics, one of the first names that comes to mind is that of second-year Director of Athletics Tracy Huth. After all, Huth has been involved with Oakland University athletics as a student-athlete, coach, and administrator since the 1980-81 academic year.

Huth was appointed Director of Athletics in October 2007 after serving as the interim director for one year, and immediately put in motion an ambitious plan to enhance the overall Oakland University athletics experience, both for student-athletes and fans alike. The result thus far has been a more fanfriendly atmosphere at all OU events, and increasing student-athlete success both athletically and academically.

During his first year as OU's Director of Athletics, Oakland placed more student-athletes on The Summit League Academic All-League teams than any other institution, and Golden Grizzly teams captured league titles in men's and women's soccer and men's and women's swimming and diving; and saw the school's first individual league champion in track and field. The OU basketball programs were the only teams in The Summit League to beat ranked opponents, and Oakland University also played host to The Summit League women's soccer and men's and women's swimming and diving championships. In the coming year, OU will host the men's soccer championship and will once again host the men's and women's swimming and diving championships.

Prior to making the move into the athletics director's office, Huth served over nine years as an Associate Athletics Director and Assistant Athletics Director, including a one-year stint OU's Senior Associate Athletics Director where he was in charge of supervising the department's operations. While an assistant director, Huth's primary responsibilities were in the areas of program supervision, student-athlete services, and compliance.

During his time as a departmental administrator, Huth has been involved in several league and national committees. In March 2006, Huth was appointed to a four-year term on the NCAA Swimming & Diving Committee. He has also served on the NCAA's Academic/Eligibility/Compliance Cabinet (2001-05) and served as the tournament manager for the first and second-round games in the 2006 NCAA Men's Basketball Tournament hosted by Oakland at the Palace of Auburn Hills. Huth currently serves as a member of The Summit League Joint Council, the league's Budget Committee and Competition Committee, and also chairs the Men's & Women's Swimming & Diving Sport Committee.

The strides made by the athletics program during Huth's tenure should come as no surprise to anyone familiar with his track record as a coach. Huth spent 11 years as the head coach of OU's women's swimming and diving program, establishing the Oakland program as the premier program in the country at the Division II level. His teams finished in the top three nationally in nine consecutive seasons, winning five consecutive national championships and three consecutive second-place finishes from 1990-97. Huth was named the NCAA Division II Coach of the Year three times for his team's accomplishments

Only Kenyon College (17 consecutive Division III titles from 1984-2000) and Truman State University (six consecutive Division II titles from 2001-06) have posted more consecutive national championships in women's swimming and diving, while only Texas (five consecutive Division I titles from 1984-88) and Stanford (five consecutive Division I titles from 1992-96) have matched the total of five straight, which stood as a Division II record until 2006.

Huth began his coaching career at Oakland in 1985 as an assistant coach with the men's swimming and diving program, a position he held for two years before taking the reins of the women's program. Huth remained as the women's head coach until 1998, when he stepped down to focus on his position as Assistant Athletics Director as OU made the move to Division I

But before Huth became well-known as the highly-successful coach of OU's women's swimming program, he earned recognition as one of the top swimmers in the nation.


Arguably the most accomplished student-athlete in OU history, Huth earned a rare 24 All-America honors, claiming 13 individual national championships. Huth was a four-time national champion in both the 200- and 400-yard individual medley, and was named NCAA Division II Swimmer of the Year three times. He remains the only swimmer in NCAA history to have won both the 200 and 400 IM four times.

In 2002 Huth had the unique honor of being selected to the Oakland University Lepley Hall of Honor for a second time. He and is the only member to be enshrined twice. Originally named to the Hall in 1990 for his swimming accomplishments as a student-athlete, his second honor was in recognition of his coaching accomplishments.

Huth earned his bachelor's degree in secondary education from Oakland in 1985, and in 1996, Huth earned his master's degree in sports administration from Wayne State University. He currently resides in Clarkston and has two children, Kara (an incoming freshman at OU and member of Images) and Chance.

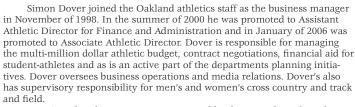








Associate Athletics
Director
External Operations
Oakland, '88



A native of Rochester, Dover came to Oakland in 1998 from the Palace of Auburn Hills and Palace Sports and Entertainment where he worked from 1991-1998. Prior to The Palace, Dover worked in public accounting from 1988–91.

Dover, a 1988 graduate of Oakland with a bachelor's degree in accounting, received his masters of finance degree in 1998 from Walsh College. He is a member of Collegiate Directors of Athletics and the College Athletic Business Managers Association. Dover resides in Rochester, Michigan with his wife Janice and their two children, Harrison and Haley.



Joe Impellizzeri
Assistant Athletics Director
Development
Olivet, '84

Joe Impellizzeri is in his second year as the Associate Director of Athletics for Development at Oakland University. Impellizzeri is responsible for securing private gifts and managing donor relations.

Before joining Oakland, Impellizzeri spent five years as a Director of Resource Development for the United Way for Southeastern Michigan. Most recently, Impellizzeri was responsible for raising nearly \$8 million to fully fund the start-up and first three years of operations of United Way 2-1-1. During his tenure at United Way Impellizzeri also increased the overall revenue from leadership and major gifts five percent, from \$12.9 million to \$13.5 million.

Prior to his time at United Way, Impellizzeri spent four years at the College for Creative Studies in Detroit, the last two as the Vice President for External Relations, leading a fundraising effort that resulted in a record \$2.96 million in 2001.

A native of Fraser, Michigan, Impellizzeri earned a bachelor's degree in history and political science from Olivet College in 1984. While at Olivet, Impellizzeri was a three-year member of the Comets' baseball team. In 1995, Impellizzeri earned a master's in sports management and sports administration from Ohio State University. Impellizzeri resides in Macomb Township, Michigan with his wife Heidi and their three daughters, Audrey, Katherine and Sarah.



Stacy Mosley
Associate Athletics Director
External Operations

External Operations Senior Woman Administrator Cal Poly, '93

Stacy Mosely joined the Oakland athletics staff in May 2008. Along with direct oversight of facility and event management, baseball, men's and women's golf and men's and women's soccer, Mosely will also serve as the Senior Woman Administrator for the Golden Grizzlies.

Administrator for the Golden Grizzlies.

Prior to her efforts at Miami (FL) where she spent one year as the Associate Director of Alumni Programs, Mosely worked 12 years at Northern Illinois University in various positions. She was most recently an Assistant Athletic Director in charge of marketing and promotions and worked four years as the Assistant A.D. in charge of internal operations where she supervised baseball, men's soccer, women's gymnastics and golf. Mosely also served as the Tournament Director for the men's golf championship (2003) and women's gymnastics championship (2005) for the Mid-American Conference.

championship (2005) for the Mid-American Conference.

Along with those accomplishments, Mosely assisted with the development of a \$200,000 contract with Adidas to supply free athletic apparel for the Huskies and expanded women's basketball media coverage through radio broadcasts and telecasts.

Mosely graduated from California Polytechnic State University with a bachelor's degree in psychology and human development in June 1993. She went on to earn her master's degree in sports management in May 1996. Mosely is married to Marquis Mosely who is a former football coach at Miami (FL) and is currently a pilot.



Holly Kerstner

Assistant Athletics Director Student-Athlete Services Concordia, '95


Holly Kerstner joined the Oakland University athletic department staff in 2006 as the Assistant Athletic Director for Student Athlete Services, a position created to help student-athletes succeed in the classroom as well as in competition

Kerstner will oversee the Grizzly Center for Graduates and Champions, the new academic center for student-athletes which will provide tutorial support and other resources to assist them in the classroom. She will also serve as the administrator of the Grizzly tennis, volleyball and softball teams. Additionally, Kerstner will oversee the Lifeskills program which aids student-athletes in making the transition between university life and post-graduation responsibilities.

Prior to joining the Grizzy staff Kerstner served a four-year stint at Radford University as the Director of Student-Athlete Support Services. She oversaw all academic services, including the tutorial center and advising. Kerstner was also the Student Athlete Advisory Committee advisor at Radford.

Kerstner spent four years at the University of Detroit as the Director of Advising and Academic Services before moving along to Radford. Her duties included admitting, advising and counseling student-athletes, as well as conditionally admitting students and overseeing the learning center.







Rob Beam Volleyball



Brian Costello Men's/Women's Golf



Beckie Francis Women's Basketball



Pete HovlandM/W Swimming/Dive



Greg Kampe Men's Basketball



Glenn MacDonald Softball



John Musachio Baseball



Nick O'Shea Women's Soccer



Gary Parsons
Men's Soccer



Heather Redshaw
Women's Tennis



Paul Rice



Colby BrownAsst. Athletic Trainer



Kate Burke
Coord. of Promotions



John Ciecko Asst. Athletic Trainer



Gina DeMartis

Business Assistant



Tom Ford
Head Athletic Trainer



Schenette Fowler
Accounting Clerk



Sarah Judd
Dir., MBB Operations



Scott MacDonald
Dir. of Media Relations



Sarah Preisinger
Dir., WBB Operations



Elisabeth Putnam
Facility Coordinator



Sylvia Rowe
Accounting Coordinator



De'Andre Shepard
Academic Advisor



Paul Smith
Asst. Dir., Media Relations



Robby StewartFaculty Athletics Rep.



Chad ThompsonCoord. of Annual Giving



Eddie Turner Equipment Manager



Anne Williams

Compliance Coordinator



Todd Wohlfeil
Strength & Conditioning



2009 Men's NCAA Qualifying Standards

	25-Yard		25-Meter		50-Meter			
	'A' Cut	'B' Cut	'A' Cut	'B' Cut	'A' Cut	'B' Cut		
50 Free	19.35	20.02	21.60	22.25	22.51	23.29		
100 Free	42.26	43.73	47.17	48.58	48.97	50.68		
200 Free	1:33.61	1:36.88	1:44.48	1:47.61	1:48.22	1:52.01		
500 Free	4:15.68	4:24.62	3:43.70	3:50.41	3:51.39	3:59.48		
1650 Free	14:51.15	15:22.34	14:48.49	15:15.14	15:23.48	15:55.80		
100 Back	46.69	48.32	52.11	53.68	55.92	57.88		
200 Back	1:41.53	1:45.08	1:53.32	1:56.71	1:59.59	2:03.78		
100 Breast	52.87	54.72	59.01	1:00.78	1:01.77	1:03.93		
200 Breast	1:54.25	1:58.24	2:07.52	2:11.33	2:13.16	2:17.82		
100 Fly	46.04	47.65	51.39	52.93	53.05	54.90		
200 Fly	1:42.95	1:46.55	1:54.90	1:58.34	1:58.88	2:03.04		
200 IM	1:44.13	1:47.77	1:56.22	1:59.70	2:01.51	2:05.76		
400 IM	3:44.88	3:52.75	4:10.99	4:18.51	4:19.98	4:29.08		
200 Free Relay	1:17.69	1:20.40	1:26.71	1:29.31	1:30.34	1:33.49		
400 Free Relay	2:52.47	2:58.50	3:12.49	3:18.26	3:19.85	3:26.84		
800 Free Relay	6:23.26	6:36.67	7:07.75	7:20.58	7:22.06	7:37.53		
200 Medley Rela		1:28.65	1:35.61	1:38.47	1:39.84	1:43.33		
400 Medley Rela		3:14.80	3:30.07	3:30.07	3:36.89	3:47.58		
1-Meter Diving – 290/300* 3-Meter Diving – 310/320* Platform Diving – 290/300*								
* = qualifying point total when using six optional dives with standard D.D.								

2009 Women's NCAA Qualifying Standards

	25-Yard		25-Meter		50-Meter	
	'A' Cut	'B' Cut	'A' Cut	'B' Cut	'A' Cut	'B' Cut
50 Free	21.93	22.80	24.48	25.45	25.18	26.18
100 Free	47.84	49.75	53.40	55.53	54.74	56.93
200 Free	1:44.02	1:48.18	1:56.10	2:00.74	1:59.02	2:03.78
500 Free	4:38.46	4:49.59	4:03.63	4:13.36	4:10.42	4:20.43
1650 Free	15:53.38	16:31.51	15:50.53	16:28.55	16:17.83	16:56.94
100 Back	53.01	55.13	59.17	1:01.53	1:02.15	1:04.64
200 Back	1:53.37	1:57.90	2:06.53	2:11.59	2:12.29	2:17.58
100 Breast	59.99	1:02.38	1:06.96	1:09.63	1:08.96	1:11.71
200 Breast	2:10.32	2:15.53	2:25.45	2:31.27	2:28.43	2:34.37
100 Fly	52.02	54.10	58.06	1:00.39	59.32	1:01.69
200 Fly	1:54.95	1:59.54	2:08.30	2:13.42	2:10.48	2:15.69
200 IM	1:56.13	2:00.77	2:09.61	2:14.79	2:13.95	2:19.30
400 IM	4:07.33	4:17.22	4:36.04	4:47.08	4:42.35	4:53.64
200 Free Relay	1:28.35	1:31.88	1:38.61	1:42.55	1:44.44	1:45.49
400 Free Relay	3:14.93	3:22.72	3:37.56	3:46.26	3:43.04	3:51.95
800 Free Relay	7:02.07	7:18.95	7:51.07	8:09.91	8:02.92	8:22.24
200 Medley Rela	y 1:37.81	1:41.72	1:49.17	1:53.53	1:52.56	1:57.06
400 Medley Rela	y 3:32.56	3:41.06	3:57.24	4:06.72	4:03.21	4:12.94
1-Meter Diving – 2	55/265*	3-Meter Di	ving – 270/28	0* Platf	orm Diving -	- 260/225#

¹⁻Meter Diving – 255/265* 3-Meter Diving – 270/280* Platform 1
* = qualifying point total when using six optional dives with standard D.D.
= qualifying point total when using five optional dives with standard D.D.