



THE MIAMI (OHIO) GAME

Kentucky (0-1, 0-0 SEC)

8/31	vs. WKU [ESPNews] (Nashville, Tenn.) L, 26-35
9/7	Miami (Ohio) [Fox South]	Noon
9/14	Louisville [ESPN]	Noon
9/28	Florida*	TBA
10/5	at South Carolina*	TBA
10/12	Alabama*	TBA
10/24	at Mississippi State* [ESPN]	7:30 p.m.
11/2	Alabama State	TBA
11/9	Missouri*	TBA
11/16	at Vanderbilt*	TBA
11/23	at Georgia*	TBA
11/30	Tennessee*	TBA
Note: a	Il times Eastern and subject to char	nge
* SEC	game	

Miami (Ohio)

8/31	at Marshall	L, 14-52		
9/7	at Kentucky	Noon		
9/21	Cincinnati	TBA		
9/28	at Illinois	TBA		
10/5	Central Michigan*	1 p.m.		
10/12	at Massachusetts*	3 p.m.		
10/19	Akron*	1 p.m.		
10/26	at Ohio*	2 p.m.		
11/5	Bowling Green*	8 p.m.		
11/13	at Kent State*	8 p.m.		
11/19	Buffalo*	8 p.m.		
11/29	at Ball State*	TBA		
Note: all times Eastern and subject to change				
* MAC	game	-		

ABOUT THE GAME

TV • FSN

Play-by-Play Pete Pranica Analyst Ovie Mughelli

RADIO • UK IMG SPORTS NETWORK

Play-by-Play	Tom Leach
Analyst	Jeff Piecoro
Sideline	Dick Gabriel

SATELLITE RADIO

Channel TBA - Sirius Channel TBA - XM

INTERNET/RADID • LIKATHLETICS.COV/GAMEDAY Live Audio - free; Live Stats - free; Live Blog - free

TICKETS • available, call 800-928-2287

SATURDAY, SEPT. 7 • NOON ET • FSN

LEXINGTON, KY. • COMMONWEALTH STADIUM (67,942)

UK Media Relations • (859) 257-3838 • www.UKathletics.com • Tony Neely (tneely@uky.edu), Susan Lax (slax0@uky.edu), Evan Crane (wecran2@uky.edu), Jake Most (jake.most@uky.edu)

WILDCATS TO MAKR 2013 COMMONWEALTH DEBUT VS. MIAMI (OH)

The University of Kentucky football team takes the field at Commonwealth Stadium for the first time this season on Saturday to square off against Miami (Ohio) at Noon ET.

Kentucky is opening the 41st season of football in Commonwealth Stadium. UK has won seven-consecutive home-openers since the 2006 season, adding to its all-time record of 93-23-6 in home debuts. This is the third time in school history that Kentucky has opened its home schedule against Miami (Ohio), holding a 2-1 record in those games.

The Wildcats are coming off a 35-26 loss to WKU last Saturday in the season opener at LP Field in Nashville, Tenn. Eleven Wildcats made their first career starts, including five on offense and six on defense against WKU, which is a school record for most first-time starts in a game dating back to records kept since 1993.

Kentucky has played Miami 12 times in a series that dates back to 1894. UK has a 7-4-1 advantage in the all-time series. The Wildcats will face the RedHawks for the third time in Commonwealth Stadium, and UK is 5-3-1 overall against Miami in Lexington. Kentucky won the last meeting between the two teams during the 2009 season at Paul Brown Stadium in Cincinnati, Ohio.

Miami dropped its season opener to Marshall last weekend as the RedHawks gave up 38 unanswered points to fall 52-14 after being tied 14-14 at halftime.

GAME CENTER

к	ENTUCKY WILDCATS	MIA	MI (OHIO) REDHAWKS		
Record:	0-1, 0-0 Southeastern Conference	Record:	0-1, 0-0 Mid-American Conference		
Ranking:	Not ranked	Ranking:	Not ranked		
Last game:	L, 35-26 vs. WKU (Nashville, Tenn.)	Last game:	L, 52-14 at Marshall		
Coach:	Mark Stoops (Iowa, 1989)	Coach:	Don Treadwell (Miami (Ohio), 1982)		
Record:	0-1 (First season)	Record:	8-16 (Third season)		
at UK:	0-1 (First season)	at MU:	8-16 (Third season)		
vs. MU:	0-0	vs. UK:	0-0		
Series Record vs. Miami (Ohio):					
Overall:	UK leads series 7-4-1	Last Meeting	: UK def. Miami (Ohio) 42-0 at		
in Lexington:	UK leads series 5-3-1		Paul Brown Stadium in Cincinnati		

Quick Notes

- Kentucky is in its first season under head coach Mark Stoops, who was hired on Nov. 27, 2012 as the 37th head coach in school history. Since arriving, Stoops has reenergized the UK fan base, evident by a school-record 50,000 fans at the Blue-White Scrimmage earlier this spring.
- Stoops started the fall with 55 returning lettermen, including 12 primary starters from last season. The head coach inherited a young team that has some experience as 31 returners have started a game.
- UK was one of the nation's most inexperienced teams last season as 14 true freshmen ranking sixth most nationally - saw playing time. A total of 27 freshmen played, including redshirt freshmen, which was fourth most in the country.
- The youth movement continued in game one of the 2013 season as UK had 11 first-time starters in the game against the Hilltoppers, which is a school record for first-time starters in a game according to records kept back to the 1993 season. A total of 10 newcomers (six true freshmen) saw action.
- The Kentucky football program is in its 123rd season of intercollegiate football.
- The Wildcats are entering their 41st season at Commonwealth Stadium, holding a 136-116-4 all-time record.
 UK has an all-time record of 93-23-6 in home openers. The Wildcats have won seven consecutive home
- openers dating back to the 2006 season.

 Junior wide receiver Demarco Robinson had a good first game for UK with his first career receiving touchdown and 197 all-purpose yards. Robinson ranks first in the SEC in punt return yardage 27 yards per return.
 Senior linebacker Avery Williamson currently leads all SEC players with 14 tackles after his strong game vs.

WKU. Williamson now has nine double-digit tackles games in his career including five of his last six games.

Senior kicker Joe Mansour made the first two field goals of his career vs. WKU from 22 yards and 30 yards.

🗊 @UKFootball, @UKCoachStoops 📑 🗍 Uni

UNIVERSITY OF KENTUCKY FOOTBALL FAN PAGE



Head Coach Mark Stoops First Season

- Named the 37th head coach of the Kentucky football program on Nov. 27, 2012

- First task as UK coach was to put together a bright and energetic coaching staff. Accomplished that feat by hiring two of the best up-and-coming coordinator sin the game in D.J. Eliot and Neal Brown.

- Inherited a recruiting class ranked in the 60s by the national evaluation services before Stoops and Co. hit the trail hard to sign a top-30 class, securing the highest recruiting class ranking in school history.

- Offseason momentum paced the way for a school record 50,831 fans at UK's spring game - which was the sixth highest spring game attendance in the nation.

- Accomplished major defensive turnarounds at Arizona and Florida State. Full breakdowns at both places below.

- During Stoops' three seasons at FSU, the Seminoles went 10-4, 9-4 and 12-2, including wins over South Carolina in the 2010 Chick-fil-A Bowl, Notre Dame in the 2011 Champs Sports Bowl and Northern Illinois in the 2013 Orange Bowl.

- Developed many players to NFL careers, including Antoine Cason, Michael Johnson, Philip Buchanon, Kelly Jennings, Brandon Meriweather, Ed Reed, Antrel Rolle, Mike Rumph, Sean Taylor and Brian Lee.

PERSONAL

Born: July 9, 1967 <u>Hometown:</u> Youngstown, Ohio <u>Alma Mater:</u> Iowa, 1989 <u>Family:</u> Wife, Chantel; Sons, Will and Zack.

COACHING EXPERIENCE

<u>1990-91</u> - Iowa Graduate Assistant Coach <u>1992-95</u> - Nordonia HS Assistant Coach (DB) <u>1996</u> - South Florida Assistant Coach (DB) <u>1997-99</u> - Wyoming Assistant Coach (DB) <u>2000</u> - Houston Co-Defensive Coord./Safeties <u>2001-2003</u> - Miami (Fla.) Assistant Coach (DB) <u>2004-2009</u> - Arizona Defensive Coord./DB <u>2010-12</u> - Florida State Defensive Coord./DB **2013 - Present - Kentucky Head Coach**

HEAD COACHING RECORD

Total:		0-1	0-0
2013	Kentucky	0-1	0-0
Year	<u>School</u>	<u>Overall</u>	<u>SEC</u>

SCAN CODE FOR STOOPS FULL BIO:



WHAT THEY'RE SAYING ABOUT MARK STOOPS

"He is one of those assistant coaches who has been elevating his game as a defensive coordinator ... He has great pedigree being a Stoops brother and the fact that he has worked with some outstanding head coaches helps his cause. I think he is ready to go (be a head coach). That is a great choice (for Kentucky)." – ESPN analyst Kirk Herbstreit

"The more I learn about the youngest of the college-coaching Stoops brothers, the more I like about what Mitch Barnhart did in luring him to Lexington. Stoops turned around Florida State's defense in short order, which was impressive (and why he got the job), but I really like the way he's gone about hiring a young, respected staff."- Travis Haney of ESPN.com, who rated Stoops as the second-best coaching hire in the nation.

"I think he's one of the big reasons for the turnaround at Florida State. He's just done a fantastic job. I think Jimbo Fisher himself would say he's probably the biggest reason for their turnaround." – Legendary Florida State Head Coach Bobby Bowden

"If it was a 3-2 pitch in the bottom of the ninth with the game on the line, then Mitch Barnhart has hit a long drive that's headed straight for the seats. Time will tell if it's a round-tripper, but from this vantage point it sure looks like Barnhart has hit a home run ... " – John Clay, *Lexington Herald-Leader*

"If new Kentucky coach Mark Stoops' results are any indication, UK's defense can expect quick and sustained improvement. As a defensive coordinator at Florida State (2010-12) and Arizona (2003-09), Stoops inherited defenses ranked outside the top 100 in yards per game. Both teams improved to the top 25 by the end of his time." – Aaron Smith, CatsIllustrated.com

"I'm very proud of him. Very happy for him. He got an opportunity to go on and further his career and it's something he wants to do. I'm happy for him. I think he's a hard worker. He cares about what he does. He's very diligent about what he does. He truly loves coaching." -- Florida State Head Coach Jimbo Fisher

"I was more happy for Coach Stoops than anything. He's a coach that's put in his work. He doesn't have to explain that it's best for him and his family and sets him up for what he needs. That's a blessing for him. He's a great man and he deserves it." -- Florida State defensive back Lamarcus Joyner



STOOPS' IMPROVEMENTS AS DEFENSIVE COORDINATOR

* indicates the season before Stoops arrived

		TIDNAL RANK Scoring Defense 107	INGS Rush Defense 84	Pass Defense	Pass Efficiency Def.
2004	61	55	30	101	83
2005	86	64	93	72	66
2006	49	35	42	69	62
2007	53	59	47	71	33
2008	24	33	39	23	14
2009	25	53	29	33	37

FLORIDA STATE - NATIONAL RANKINGS

		Scoring Defense	RANKINGS Rush Defense	Pass Defense	Pass Efficiency Def.
2009*	108	94	108	77	110
2010	42	20	29	71	37
2011	4	4	2	20	25
2012	2	7	4	6	4

<u>Game Notes vs. Miami (Ohio)</u>

Series Record vs. Miami (Ohio)

• Kentucky leads the all-time series against Miami (Ohio) 7-4-1, including a 5-3-1 mark in Lexington. Kentucky won the first five meetings in the series before Miami (Ohio) won four the next five meetings with the two teams tying in 1917. The series is tied 1-1 in games played in Oxford, Ohio, and UK lead 1-0 in games played in Cincinnati.

• The two teams last faced to start the 2009 season at Paul Brown Stadium in Cincinnati with the Wildcats posting a 42-0 victory. More about that game can be found below.

• Miami (Ohio) has won three of the last five meetings in games played in Lexington. Two of the last three meetings in Lexington have been home openers for the Wildcats with each team earning wins.

• Biggest UK win: 47 (47-0) in 1903 in Lexington ... Biggest Miami (Ohio) win: 14 (14-0) in 1920 in Oxford.

- · Games decided by 7 points or less: Miami (Ohio) leads 3-2
- Current streak: UK has won two consecutive

SCOUTING MIAMI (OHIO)

• Miami (Ohio) is coming off a 52-14 season-opening loss on the road to the Marshall Thundering Herd. The two teams were tied at 14-14 going into halftime before the Herd scored 38 second-half points to take control of the game and claim the win.

• The RedHawks, which return 47 letterwinners from 2012, including 16 starters (5 offense, 7 defense, 4 special teams), were led offensively in the game by quarterback Austin Boucher, who went 10-for-22 for 165 yards and a touchdown. Steve Marck and Rokeem Williams were the top receivers with Marck catching four passes for 41 yards and a touchdown, while Williams had three catches for 77 yards. Austin Gearing was the leading rusher for the RedHawks carrying the ball six times for 27 yards, while Dawan Scott had two carries for 21 yards.

• Jay Mastin lead the team on the defensive side of the ball with 12 tackles and an interception, while Kent Kern had 13 tackles and 0.5 tackles for loss. J'Terius Brown caused some problems in the backfield with 3.5 tackles for loss and one sack, while Dayonne Nunley had three pass breakups to go along with six tackles.

• The RedHawks went 4-8 last season, including a 3-5 mark in the MAC. This is the third season for MU under head coach Don Treadwell, who has an 8-16 record.

Kentucky-Miami (Ohio) Ties

 Although they never overlapped in their coaching careers, UK head coach Mark Stoops and Miami (Ohio) head coach Don Treadwell have familiar backgrounds. Stoops was born and raised in Youngstown, Ohio, while Treadwell spent six seasons as an assistant coach at Youngstown State University, winning an NCAA I-AA National Championship.

• Kentucky has 13 players on its 2013 roster from the state of Ohio in Braylon Heard (Youngstown), Tyler Brause (Sycamore), Jared Leet (Powell), Marcus McWilson (Youngstown), Cody Quinn (Middletown), Jaleel Hytchye (Cincinnati), Demitrious Davis (Youngstown), Chris Davis (Youngstown), Matthew Adolph (Dublin), Zach Myers (Miamisburg), Kyle Meadows (West Chester), Teven Eatmon-Nared (Bucyrus) and Kyle Budde (Mason). None of the players are from Oxford.

• Miami (Ohio) has one player on its 2013 roster from the state of Kentucky in Florence, Ky., native Trevan Brown. Brown is a sophomore offensive lineman for the Redhawks out of Boone County High School.

	Comparison Stats	
Kentucky		Miami (Ohio)
0-1	Record	0-1
0-0	Conference Record	0-0
26.0	Scoring/Game	14.0
15.0	First Downs/Game	9.0
419.0	Total Offense/Game	239.0
216.0	Rushing Yards/Game	74.0
203.0	Passing Yards/Game	165.0
24.7	Kickoff Returns (avg.)	19.0
27.0	Punt Returns (avg.)	9.5
33.3	Punting (avg.)	40.2
224:58	Time of Possession/Game	28:13
40.0	Third Down Conv. (pct.)	15.0
100.0	Fourth Down Conversion (pct.)	0.0
+1	Turnover Margin	+-0
35.0	Points Allowed/Game	52.0
487.0	Total Yards Allowed/Game	591.0
216.0	Rush Yards Allowed/Game	304
271.0	Pass Yards Allowed/Game	287

2013 SEC STANDINGS

EASTERN DIVISI	ON			
Team	SEC	Pct.	All	Pct.
Florida	0 - 0	.000	1 - 0	1.000
Missouri	0 - 0	.000	1 - 0	1.000
South Carolina	0 - 0	.000	1 - 0	1.000
Tennessee	0 - 0	.000	1 - 0	1.000
Georgia	0 - 0	.000	0 - 1	.000
Kentucky	0 - 0	.000	0 - 1	.000
Vanderbilt	0 - 1	.000	0 - 1	.000
WESTERN DIVISI	ON			
Team	SEC	Pct.	All	Pct.
Ole Miss	1 - 0	1.000	1 - 0	1.000
Alabama	0 - 0	.000	1 - 0	1.000
Arkansas	0 - 0	.000	1 - 0	1.000
Auburn	0 - 0	.000	1 - 0	1.000
LSU	0 - 0	.000	1 - 0	1.000
Texas A&M	0 - 0	.000	1 - 0	1.000
Mississippi St.	0 - 0	.000	0 - 1	.000
micoloolppi ot.	0 - 0	.000	0-1	.000



This Week in the SEC ...

Saturday, Aug. 31

Florida at Miami, 12:00 PM - ESPN Miami (Ohio) at Kentucky, 12:00 PM - FSN WKU at Tennessee, 12:21 PM - SEC Network Alcorn State at Miss. St., 3:30 PM - CSS Toledo at Missouri, 3:30 PM - ESPNU South Carolina at Georgia, 4:30 PM - ESPN UAB at LSU, 7:00 PM - ESPNU Sam Houston St. at Texas A&M, 7:00 PM - PPV Samford at Arkansas, 7:00 PM - PPV SE Missouri St. at Ole Miss, 7:00 PM - PPV Arkansas State at Auburn, 7:30 PM - FSN Austin Peay at Vanderbilt, 7:30 PM - CSS





	Kentucky's	Top Career	RUSHERS		
# Player	Years	Att.	Yards	Avg.	TDs
1. Sonny Collins	1972-1975	777	3,835	4.9	26
2. Moe Williams	1993-1995	618	3,333	5.4	26
3. Rafael Little	2004-2007	580	2,996	5.2	16
4. Mark Higgs	1984-1987	532	2,892	5.4	25
5. George Adams	1981-1984	638	2,648	4.2	25
6. Derrick Locke	2007-10	518	2,618	5.1	22
7. Artose Pinner	1999-2002	438	2,105	4.8	17
8. Marc Logan	1983-1986	389	1,769	4.5	11
9. Derrick Ramsey	1975-1977	446	1,764	3.9	25
10. Anthony White	1996-1999	364	1,758	4.8	11
11. Rodger Bird	1963-1965	397	1,699	4.2	21
12. Derek Homer	1997-2000	353	1,689	4.8	11
13. Ivy Joe Hunter	1985-1988	361	1,687	4.7	19
14. Bill Leskovar	1949-1951	324	1,664	5.1	9
15. Steve Campassi	1972-1975	370	1,609	4.3	8
16. Al Baker	1986-1990	378	1,534	4.1	15
17. Mike Fanuzzi	1971-1974	344	1,484	4.3	16
18. Bobby Cravens	1956-1958	323	1,448	4.5	6
19. Tony Dixon	2004, 2006-2008	345	1,388	4.0	16
20. Alfred Rawls	1988-1989	286	1,370	4.8	16
21. Randy Brooks	1976-1980	358	1,314	3.7	6
22. Randall Cobb	2008-10	228	1,313	5.8	22
23. Don Phelps	1946-1949	295	1,297	4.4	15
24. Chris Hill	1975-1978	260	1,264	4.9	4
25. Rod Stewart	1975-1978	268	1,250	4.7	9
26. Raymond Sanders	2010-present	247	1,176	4.7	8
27. Doug Kotar	1971-1973	293	1,167	3.9	5
28. Damon Hood	1991-1994	281	1,144	4.1	9
29. Shawn Donigan	1978-1982	264	1,120	4.2	4
30. Roger Gann	1967-1969	281	1,047	3.7	4
31. Dicky Lyons	1966-1968	328	1,042	3.2	18
32. Tom Fillion	1951-1953	208	1,017	4.9	8
33. Terry Samuels	1990-1993	247	1,012	4.1	5

MILESTONES TO WATCH FOR ...

- Senior running back Raymond Sanders has 1,176 career rushing yards and needs 74 more to tie Rod Stewart for 25th place on the UK career rushing list.

- Senior running back Jonathan George has 749 career rushing yards and needs just 251 more to become the 34th player in school history with 1,000 career rushing yards.

- Sophomore punter Landon Foster is 8 punts away from qualifying for UK's career punt records. His career average of 42.59 yards per punt over 67 career punts would rank second all-time.

- Junior defensive end Bud Dupree has nine career sacks, needing eight more to tie for fourth most all-time in school history.

Meilinger Selected to College Football Hall of Fame

Steve Meilinger, a two-year first-team All-American who excelled at several positions on offense and defense for the Kentucky Wildcats, has been named to the College Football Hall of Fame.

Meilinger played at Kentucky from 1951-53 under Coach Paul "Bear" Bryant. Meilinger helped the Wildcats to a record of 20-10-3, including an 8-4 mark in 1951 that was capped by a Cotton Bowl win over Texas Christian. UK was ranked in the nation's top 20 all three seasons in the final Associated Press and United Press International rankings. He was a freshman (ineligible to play at that time because of NCAA rules regarding firstyear players) on the 1950 Kentucky squad that went 11-1 and is the national champion according to the Sagarin Computer Ratings.

Known as "Mr. Anywhere" for the Wildcats, he split time between end, halfback and quarterback on offense; on defense, he played end, linebacker and defensive back – basically, every position on the field except the interior offensive and defensive lines, a remarkable combination. On special teams, he was a two-year starting punter and also returned punts and returned kickoffs.


Meilinger set Kentucky's career records for pass receptions, receiving yardage and touchdowns with 75 catches for 1,210 yards and 16 touchdowns. He also rushed 134 times for 714 yards and five TDs and passed for 127 yards and a TD. On defense, no tackle stats were kept during that era but he made six pass interceptions.

Meilinger was a first-team All-American as a junior by the Newspaper Enterprise Association and the All-Players team. He was first-team All-America as a senior according to the NEA, American Football Coaches Association/Colliers Magazine and the All-America Board.

On the league level, he was named first-team All-Southeastern Conference all three of his varsity seasons, the first of only five Wildcats in school history to be a three-time first-team All-SEC selection.

To read more, scan the code below:





NATIONAL POLLS

THE ASSOCIATED PRESS POLL (PRESEASON)

			4.400
1	Alabama (58)	0-0	1498
2	Ohio State (1)	0-0	1365
3	Oregon	0-0	1335
4	Stanford	0-0	1294
5	Georgia (1)	0-0	1249
6	South Carolina	0-0	1154
7	Texas A&M	0-0	1104
8	Clemson	0-0	1083
9	Louisville	0-0	1042
10	Florida	0-0	894
11	Florida State	0-0	845
12	LSU	0-0	802
13	Oklahoma State	0-0	755
14	Notre Dame	0-0	748
15	Texas	0-0	677
16	Oklahoma	0-0	579
17	Michigan	0-0	531
18	Nebraska	0-0	382
19	Boise State	0-0	328
20	TCU	0-0	323
21	UCLA	0-0	286
22	Northwestern	0-0	199
23	Wisconsin	0-0	185
24	USC	0-0	134
25	Oregon State	0-0	129

Others receiving votes: Michigan State 95, Baylor 92, Virginia Tech 86, Miami (FL) 85, Arizona State 53, Kansas State 43, Fresno State 36, Vanderbilt 19, Washington 17, Northern Illinois 16, Ole Miss 11, Utah State 8, Georgia Tech 6, Cincinnati 3, Arizona 3, North Carolina 3, Penn State 2, Brigham Young 1

USA TODAY/ESPN COACHES POLL (PRESEASON)

1	Alabama (58)	0-0	1545
2	Ohio State (3)	0-0	1427
3	Oregon	0-0	1397
4	Stanford	0-0	1262
5	Georgia	0-0	1250
6	Texas A&M (1)	0-0	1215
7	South Carolina	0-0	1136
8	Clemson	0-0	1047
9	Louisville	0-0	1010
10	Florida	0-0	930
11	Notre Dame	0-0	872
12	Florida State	0-0	844
13	LSU	0-0	797
14	Oklahoma State	0-0	726
	Texas	0-0	622
16	Oklahoma	0-0	620
17		0-0	589
18	Nebraska	0-0	426
19	Boise State	0-0	420
20	TCU	0-0	400
21	UCLA	0-0	202
22		0-0	186
23		0-0	172
24	USC	0-0	165
25	Oregon State	0-0	135

Others receiving votes: Kansas State 113, Miami (FL) 101, Michigan State 89, Baylor 80, Virginia Tech 65, Fresno State 62, Arizona State 51, Ole Miss 32, Vanderbilt 29, Utah State 23, Brigham Young 20, North Carolina 19, Northern Illinois 19, Tulsa 9, San Jose State 8, Ohio 8, Arizona 5, Cincinnati 3, East Carolina 3, Mississippi State 3, Kent State 3, Washington 3, UCF 2, Tennessee 1, Toledo 1, Rutgers 1, Arkansas 1, Arkansas State 1

2013 UK Opponents in Bold

ON THIS DATE IN WILDCAT HISTORY

• Saturday marks just the fourth time in program history that Kentucky has played on Sept. 7, holding a 2-1 record all-time on games played on this date.

• This will mark the second time that Kentucky has played Miami (Ohio) on Sept. 7 after taking down the Redhawks 23-20 in Lexington on Sept. 7, 1991.

• One of the most historic games in UK history was played on Sept. 7, 2002 when the Wildcats defeated Texas-El Paso 77-17 for the second-most points ever scored by UK team in a game.

• The Wildcats' lone loss on this date came in 1996 when UK fell to Cincinnati in Cincinnati 24-3.

LAST TIME VS. MIAMI (OHIO)

Kentucky shined on both sides of the ball in the 2009 season opener against Miami (Ohio) as the defense secured its first shutout in 13 years in Cincinnati's Paul Brown Stadium with 41,037 in the stands.

The game marked UK's largest margin of victory in a lidlifter in 25 years and also improved its non-conference winning streak to 15 consecutive games.

After the teams battled through a scoreless first quarter, UK dominated the rest of the game. Early in the second quarter, safety Calvin Harrison intercepted Miami quarterback Daniel Raudabaugh and returned the ball 42 yards to the Miami 47. That set up a four-play Wildcat scoring drive that culminated in a 27-yard touchdown pass from quarterback Mike Hartline to wide receiver Randall Cobb down the left sideline to give UK a 7-0 lead. After the Kentucky defense forced the RedHawks into a three-and-out possession, the Wildcats started another scoring drive from their 42. Tailback Derrick Locke starred on the seven-play drive, gaining two first downs before capping it off with a 16-yard touchdown from the Wildcat formation to push the score to 14-0.

With less than five minutes to play in the half, Hartline directed another UK touchdown drive. This time wide receiver Chris Matthews took the spotlight, hauling in a 22-yard pass from Hartline for a first down just shy of Miami's red zone. On the next play, the pair teamed up again for a 21-yard score. Matthews' first touchdown of his career at Kentucky gave the Cats a 21-0 advantage going into the locker rooms.

UK's offensive explosion continued in the second half. On the first drive of the third quarter, Hartline connected with Cobb for 34 yards to the Miami 37. Cobb later scored on an 11-yard scramble on a direct snap in the Wildcat formation, giving UK a four-touchdown lead. Midway through the third, cornerback Trevard Lindley picked off Raudabaugh deep in Miami territory, taking the ball 25 yards to the house and increasing the score to 35-0. Tailback Moncell Allen rushed for the Cats' final score of the game to open the fourth stanza – a 9yard plunge into the end zone yielding the final score.

UK had 488 yards total offense, going over 200 in both rushing and receiving for the first time in two years. Meanwhile, the UK defense limited the RedHawks to 10 first downs and 188 total yards. Lindley, who added three pass breakups to his interception TD, was named Southeastern Conference Defensive Player of the Week.

KENTUCKY VS. THE CURRENT ALIGNMENT OF THE MID-AMERICAN CONFERENCE

• Kentucky is 27-7-1 all-time against teams that make up the current alignment of the Mid-American Conference.

Miami (Ohio) is the only team UK is scheduled to play this season from the Mid-American Conference.

This marks the eighth consecutive season that UK has played a team from the current alignment of the MidAmerican Conference.

Overall Record: 27-7-1

Akron1-0
Ball State1-0
Bowling Green
Buffalo0-0
Central Michigan6-0
Eastern Michigan0-0
Kent State
Massachusetts0-0
Miami (Ohio)
Northern Illinois0-0
Ohio
Toledo0-0
Western Michigan0-0

Getting Fresh

 The Wildcats were one of the youngest teams in the nation last season and 2013 has started along the same path as 10 newcomers to the 2013 squad, including six freshmen, saw action in the season opener vs. WKU.

• In fact, UK had 11 first-time starters in the game against the Hilltoppers, which is a school record for first time starters in a game according to records kept back to the 1993 season.

• Below are true freshmen and redshirt freshmen that have seen time this season, as well as first-time starters:

	Ken	TUCKY'S CAR	EER 1,	000 Ya	RD RE	CEIVE	R5
#	Player	Years	Rec	Yards	Avg	TD	Career TD Rank
1.	Craig Yeast	1995-98	208	2,899	13.9	28	1st
2.	Keenan Burton	2003-07	189	2,376	12.6	25	2nd
3.	Derek Abney	2000-03	197	2,339	11.9	18	T3rd
4.	Dicky Lyons Jr.	2004, 2006-08	141	1,752	12.4	18	T3rd
5.	Quentin McCord	1996-2000	112	1,743	15.6	15	7th
6.	La'Rod King	2009-12	134	1,706	12.7	17	T5th
7.	Randall Cobb	2008-10	144	1,661	11.5	13	T9th
8.	Anthony White	1996-99	194	1,520	7.8	8	
9.	Felix Wilson	1977-79	90	1,508	16.8	10	
10.	Tom Hutchinson	1960-62	94	1,483	15.7	9	
11.	Kevin Coleman	1995-98	107	1,428	13.3	13	T9th
12.	Larry Seiple	1964-66	72	1,422	19.8	10	
13.	Jacob Tamme	2004-07	133	1,417	10.6	11	
14.	Rafael Little	2004-07	131	1,324	10.1	5	
	James Whalen	1997-99	120	1,324	11.0	13	T9th
16.	Rick Kestner	1963-65	82	1,280	15.6	10	
17.	Chris Matthews	2009-10	93	1,279	13.7	12	
18.	Derek Smith	1999-01	89	1,224	13.8	9	
19.	Phil Logan	1987-90	83	1,219	14.7	7	
20.	Steve Meilinger	1951-53	75	1,210	16.1	17	T5th
21.	Steve Johnson	2006-07	72	1,200	16.6	14	8th
22.	Derek Homer	1997-2000	129	1,052	8.2	2	

True Freshmen:

Offense - WR Ryan Timmons, RB Jojo Kemp, WR Alex Montgomery Defense - DE Jason Hatcher, LB/DB Blake McClain, CB Jaleel Hytchye

Redshirt Freshmen:

Offense - C Zach Myers

First-time Starters:

WKU - C Zach Myers, OT Jordan Swindle, WR Daryl Collins, WR Javess Blue, OG Teven Eatmon-Nared, DE Za'Darius Smith, LB Kory Brown, LB Khalid Henderson, CB Nate Willis, S Eric Dixon, CB Fred Tiller.

Tough Schedule Awaiting Young Wildcats

The Wildcats consistently play one of the toughest schedules in the nation and 2013 appears to be no different for Mark Stoops and Co. According to numerous online web sites and publications, Kentucky plays one of - if not the - toughest schedules in the country in 2013. In fact, GAMEDAYR.com and Fansided.com rank UK's strength of schedule No. 1 nationally, while 4DOWN20.com ranks it third-hardest and Phil Steele's College Football ranks it ninth-hardest.

According to the preseason rankings by the Associated Press and USA Today/ESPN Coaches Poll, UK will
play five teams that are currently ranked in both polls, including No. 1 Alabama. In fact, Kentucky will have a
stretch towards the beginning of the season where they will face No. 9/9 Louisville, then have a bye week
before facing No. 10/10 Florida, No. 6/7 South Carolina and No. 1/1 Alabama in consecutive weeks.

 Of UK's 12 opponents this season eight played in a bowl game in 2012, including three teams that played in BCS bowls.

OFFENSIVE HIGHLIGHTS

The Wildcats scored 26 points in their opener vs. WKU, rushing for 216 yards and passing for 203. It was
the first time that Kentucky has rushed for over 200 yards and passed for over 200 yards since 2010 against
Vanderbilt.

• UK also had 419 yards of total offense in the season opener, which was the most for a UK offense in a season lid-lifter since 2010.

• UK averaged 6.8 yards per rushing play in the WKU game. When the three quarterback sacks are factored out, the Wildcats averaged 8.0 yards per rush.

• Kentucky was a perfect 4-for-4 in the redzone in the season opener, marking the first time a UK offense had converted every trip into the redzone into points since its 2012 battle against Georgia.

• The Wildcats scored 26 points in the season opener vs. WKU, which is the most in a season opener game for UK since 42 points to start the 2009 season.

• Kentucky is in its first year under new offensive coordinator Neal Brown, who played at Kentucky in the late 1990s, and is bringing back the high-powered "Air Raid" offense that fans saw during that period.

The basic premise has remind the same in the offense, although Brown and Co. has added new wrinkles.
 UK will use a spread attack and look to compete a high percentage of passes, focusing on getting the ball to

Kentucky I	Ву Тне	Numbers
West East Non-Conference Home Road Neutral site Neutral site Day Day TV Games CBS ESPN ESPNU ESPNU ESPNU ESPNU ESPNews SEC Network Fox Sports South		
UK scores on first po Opponent scores on UK scores first Opponent scores first UK leads after 1st qu Opponent leads after Teams are tied after UK leads at halftime Opponent leads at ha Teams are tied at ha UK leads after 3rd q Opponent leads after Teams are tied after Game goes to overti	first posse st r 1st quarter 1st quarter lftime uarter r 3rd quarter 3rd quarter	ssion0-1 0-0 0-0 0-1 0-1 0-0 0-0 0-1 0-0 0-0 0-0 0-1 0-1
Scoring less than 20 Scoring 20+ points Scoring 30+ points Allowing less than 20 Allowing 20+ points Allowing 30+ points	0 pts	
UK has more total ya Opponent has more UK has more rushin Opponent has more UK has more passin Opponent has more Rushing for less that Rushing for less that Rushing for 200+ ya Passing for 200+ ya Passing for 300+ yat	total yards g yards rushing yar g yards passing ya n 100 yards) yards rds	
UK has 100-yard rus Opponent has 100-y	sher ard rusher	
No turnovers One or two turnovers 3 or more turnovers No takeaways 3 or more takeaways	S	
UK has more penalti Opponent has more Teams have equal p	penalties.	
UK has more time of Opp. has more time		
UK defense scores Opponent defense s UK returns KO/Punt Opponent returns KO Playing on natural g Playing on artificial s Wearing blue uniforr Wearing white unifor Wearing white unifor Wearing blue jerseys Wearing black unifor	cores for touchdo D/Punt for T rass surface ms ms ms/blue pan s/white pant	



Commonwealth Stadium

On game day, Commonwealth Stadium often becomes the third-largest city in Kentucky.

> The Cats are in their 41st season at Commonwealth Stadium.

> Since its opening in 1973, Kentucky has played 256 games within the friendly confines of Commonwealth Stadium. UK has a 136-116-4 record (.546) in Commonwealth.

> Since the 1999 expansion, UK has averaged 63,701 fans per game and ranked in the nation's top 30 teams in attendance for 12 seasons. Both the single game and season attendance record has been broken in recent years.

> The crowd of 71,024 vs. Florida on Oct. 20, 2007 was the largest crowd in the 40-year history of Commonwealth Stadium. The previous stadium record was 71,022 for the 1999 Tennessee game.

> The playing surface is named C.M. Newton Field in honor of the former UK Director of Athletics.

Commonwealth Stadium Renovations on the Way:

Kentucky has received legislative approval for a \$110 million renovation of football facilities, primarily Commonwealth Stadium. The stadium project features a new look for the exterior fo the stadium, redesigned concourses, additional suites, a new press box and upgraded support facilities. Plans are in the design process, with construction expected to begin in 2014 and completion targeted for 2015. Shown above is an artist conception of what the stadium exterior might look like.

Facts and Figures on Commonwealth Stadium:

Seating Capacity: 67,942, including the Commonwealth Suites. With game workers, media, etc., total attendance can exceed 70,000.

<u>Video Boards</u>: Video boards by Daktronics measuring at 39 by 79 feet, each, bring a total of 6,162 square feet of video capability. The video boards put UK among the nation's leaders in video square footage.

Sound System: Sportsound system will deliver pounding bass energy, smooth mid- and high-range frequencies, and high-impact entertainment. Components of the sound system include a main speaker cluster behind the end zone, under-balcony speakers and concourse speakers.

Ribbon Boards: Commonwealth Stadium's interior seating bowl has LED ribbon boards, allowing fans a more enjoyable experience.

Game Day Experiences

The "Cat Walk." Fans are encouraged to greet the team when the Wildcats arrive for the "Cat Walk." The team buses will arrive at the Nutter Field House approximately two hours and 15 minutes before the game and the players will make the "Cat Walk" to their stadium entry point at Gate 1. Fans are encouraged to line up on the sidewalk and cheer the players as they enter the stadium. A siren will be sounded while the team buses are on their way to the stadium. That's the fans' cue to proceed to the Cat Walk area to greet the team.

Wildcat Refuge: Fans of all ages, but especially the younger Wildcats, will enjoy playing at the Wildcat Refuge,

located outside of the southwest corner (outside Gate 9) of Commonwealth Stadium. There are five giant inflatable games that are available two hours before kickoff.

<u>UK Marching Band Will Parade Around Stadium:</u> The UK Marching Band will parade around the stadium, beginning approximately one hour prior to kickoff. The and parade will begin at and return to Gate 4.



		10 CWS ENDANCES
1. 2. 3. 4. 5. 6. 7. 8. 9. 10.	71,022 71,017 71,011 70,988 70,981 70,971 70,967 70,902	Florida, 2007 Tennessee, 1999 Georgia, 2002 Florida, 2009 Louisville, 2009 Tennessee, 2009 Florida, 1999 Alabama, 2009 LSU, 2007 Georgia, 2010

TRACKING KENTUCKY'S 2013 OPPONENTS						
Opponent	UK vs. Opp	Opp. Record	Last game	Next Up		
WKU	L, 35-26	1-0	def. UK 35-26 (N)	at Tennessee (9/7) - 12:21 p.m. ET		
Miami (Ohio)	9/7	0-1	lost vs. Marshall 52-14 (A)	at Kentucky (9/7) - Noon ET		
Louisville	9/14	1-0	def. Ohio 49-7 (H)	vs. EKU (9/7) - Noon ET		
Florida	9/28	1-0	def. Toledo 24-6 (H)	at Miami (Fla.) (9/7) - Noon ET		
South Carolina	10/5	1-0	def. North Carolina 27-10 (H)	at Georgia (9/7) - 4:30 p.m. ET		
Alabama	10/12	1-0	def. Virginia Tech 35-10 (N)	at Texas A&M (9/14) - 3:30 p.m. ET		
Mississippi State	10/24	0-1	lost vs. Oklahoma State 21-3 (N)	vs. Alcorn State (9/7) - 3:30 p.m. ET		
Alabama State	11/2	0-1	lost vs. Jacksonville State 24-22 (H)	at Jackson State (9/7) - 6 p.m. ET		
Missouri	11/16	1-0	def. Murray State 58-14 (H)	vs. Toledo (9/7) - 3:30 p.m. ET		
Vanderbilt	11/16	0-1	lost vs. Ole Miss 39-35 (H)	vs. Austin Peay (9/7) - 7:30 p.m. ET		
Georgia	11/23	0-1	lost vs. Clemson 38-35 (A)	vs. South Carolina (9/7) - 4:30 p.m. ET		
Tennessee	11/30	1-0	def. Austin Peay 45-0 (H)	vs. Western Kentucky (9/7) - 12:21 p.m. ET		

playmakers in space to operate and move the chains to generate points.

The Quarterbacks:

• Sophomore Jalen Whitlow got the starting nod for Kentucky at quarterback in the season opener, leading UK to two touchdown drives. Whitlow scored the first UK touchdown of the season with his legs when he ran in from 19 yards out. Whitlow finished the game 10-15 in the air for 78 yards, while rushing seven times for 75 yards, which was a carer high.

• Fellow sophomore Maxwell Smith came off the bench in the second half to perform well, completing 8-of-13 passes for 125 yards and a touchdown. Smith's pass efficiency is 167.7, which is fifth best in the SEC.

• Smith began the 2012 season as the starter before being injured and taking a medical hardship. In three full games and one series of a fourth game, Smith completed 103 of 150 passes (68.7 percent) for 975 yards and eight touchdowns in 2012.

• Whitlow, who came in as a true freshman to see a majority of the snaps last season, started the final seven games, completing 54 percent of his throws for 801 yards and three touchdowns. He also showed playmaking ability with his feet, rushing for 206 net yards and three TDs.

• Sophomore Patrick Towles and freshman Reese Phillips are the other options at quarterback. Towles completed 19 of 40 passes last season for 233 yards and one touchdown, while Phillips was an early enrollee whoplayed well in the Blue-White Spring Game.

The Receivers and Tight Ends:

• Seven different receivers/tight ends caught a pass in the season opener vs. WKU with junior wide receiver Demarco Robinson leading the way with five catches for 69 yards and a touchdown - the first touchdown of his career.

• Junior college newcomer Javess Blue and tight end Anthony Kendrick also had strong games with three catches apiece. Kendrick had 56 total receiving yards, including a long reception of 27 yards, while Blue had 25 yards in his first game with UK.

• True freshmen Ryan Timmons and Alex Montgomery also caught a pass in the season opener, while sophomore wide receiver A.J. Legree had an 18-yard catch. Timmons also had a 33-yard rush in the game.

• In addition to Kendrick, senior tight end Jordan Aumiller got the start, while junior college transfer Steven Borden caught his first career pass for 13 yards. UK's tight ends corps combined for 69 yards vs. WKU, which is the most since UK's tight ends had over 80 yards receiving vs. Middle Tennessee State in 2008.

• A young team overall, the Wildcats are very young at wide receiver and did not have a returning wideout with a touchdown reception entering the season. UK's top returners from last year include junior Demarco Robinson, who had 28 catches for 297 yards, and sophomores Daryl Collins, 17 catches for 171 yards, and A.J. Legree, 12 catches for 113 yards.

The Running Backs:

• The Wildcats rushed for 216 yards vs. WKU, which is the most rushing yards for UK in a season opener since 2010. Senior Raymond Sanders lead the way with 98 yards on 14 carries, moving into 26th place on UK's all-time rushing list.

• Senior Jonathan George rushed seven times for 12 yards and a touchdown, while freshman Jojo Kemp rushed once for nine yards.

• Kentucky's depth at running back took a hit before fall camp even began when it was announced that sophomore Josh Clemons would miss the 2013 season with a injury. However, UK looks to have plenty of consistent options to fill the void.

The Offensive Line:

· Three of the five starters against WKU were first-time starters for the Wildcats in left guard Teven Eatmon-

POSITION CHANGES

 The following players have made position

 changes since last seson:
 To

 Name
 From
 To

 Alvin "Bud" Dupree
 LB/DE
 DE

 Jeff Witthuhn
 QB
 FB

 Ronnie Shields
 TE
 WR/TE

PRONUNCIATION GUIDE

Jeff Badet: bah-DETT Daron Blavlock: same as "Darren" Javess Blue: JAY-vess Tvler Brause: BROW-zee Teven Eatmon-Nared: Teven rhymes with "seven"; EET-mon NAR-id John Gruenschlaeger: GRU-en-shlay-ger Khalid Henderson: kah-LEED Farrington Huegenin: HUEG-in-in Jaleel Hytchye: HICH, same as "hi" plus the "ch" sound Jabari Johnson: jah-BAR-ee Tristian Johnson: TRIS-tin Shaquille Love: shah-KEEL Joe Mansour: MAN-soo-er Regie Meant: same as "Reggie" Dyshawn Mobley: DAY-shawn MOBE-lee TraVaughn Paschal: TRAY-vaun PASS-cal Donte Rumph: RUMP Erico Smith: ERIC-o Za'Darius Smith: zah-DARE-ee-us Jon Toth: TOETH (long "o" sound) Patrick Towles: TOLES (long "o" sound)

2013	STAT LEADERS
<u>UK</u> Jalen Whitlow Maxwell Smith	PASSING COMP-ATT-INT-YDS-TD 10-15-0-78-0 8-13-0-125-1
<u>Miami (Ohio)</u> Austin Boucher Austin Gearing	10-22-1-165-1 0-1-0-0-0
<u>UK</u> Raymond Sanders Jalen Whitlow	<u>RUSHING</u> <u>ATT-YDS-TD</u> 14-98-0 7-75-1
<u>Miami (Ohio)</u> Austin Gearing Dawan Scott	6-27-0 1-21-0
<u>UK</u> Demarco Robinsor Anthony Kendrick Javess Blue	RECEIVING COMP-YDS-TD 5-69-1 3-56-0 3-25-0
<u>Miami (Ohio)</u> Steve Marck Rokeem Williams Dawan Scott	4-41-1 3-77-0 2-41-0
<u>UK</u> Avery Williamson Khalid Henderson	TACKLES TACKLES 14 10
<u>Miami (Ohio)</u> Kent Kern Jay Mastin	13 12

STAT SUPERLATIVES

Here are some career statistical superlatives among current players:

<u>Most Games Played:</u> Avery Williamson (38), Donte Rumph (35), Jonathan George (35), Tyler Robinson (34), Kevin Mitchell/Joe Mansour (31), Raymond Sanders (30)

<u>Most Games Started:</u> Donte Rumph (19), Alvin Dupree (16), Darrian Miller (15), Kevin Mitchell (14), Avery Williamson (13)

<u>Consecutive Games Started:</u> Alvin Dupree (16), Avery Williamson/Kevin Mitchell/Darrian Miller (13)

<u>Games with Double-Figure Tackles:</u> Avery Williamson (9), Alvin Dupree (2), Miles Simpson (1), Khalid Henderson (1)

Consecutive Games with Double-Figure Tackles: Avery Williamson/Khalid Henderson (1) Nared, center Zach Myers and right tackle Jordan Swindle. Junior Darrian Miller and senior Kevin Mitchell anchored the lineup up front in game one.

• The line blocked well at times in the opener, helping UK rush for 216 yards - the most in a season opener since 2010.

• The Wildcats averaged 6.8 yards per rushing attempt vs. WKU. When quarterback sacks are not included, UK averaged 8.0 yards per rush.

DEFENSIVE HIGHLIGHTS

• In the opener vs. WKU, UK had two players with 10 or more tackles for the first time since Sept. 29, 2012 vs. South Carolina.

• The Kentucky defense was stiff on third down vs. WKU, only allowing the Hilltoppers to convert 2-of-10 third-down chances.

• If there are two coaches that have a proven track record to turn a program defensively it is new UK head coach Mark Stoops and defensive coordinator D.J. Eliot. Stoops' transformations speak for themselves with his impressive turnarounds at Florida State and Arizona, and Eliot, who is entering his first season as a defensive coordinator, has a history of success and is considered one of the brightest young defensive minds in the game.

• Stoops and Eliot use a base 4-3 defensive alignment with the flexibility to play numerous fronts and coverages. At Florida State, the coaches' system was adept against the run and the pass, turning the defense into a championship unit and one of the best defenses in the nation.

The Defensive Line:

• Junior college transfer Za'Darius Smith led the defensive line vs. WKU with five tackles and a sack. Smith, who was a highly rated junior college prospect, earned the start in his first career game.

• Junior defensive end Bud Dupree had three tackles and a quarterback hurry in the game. Backup ends TraVaughn Paschal and Jason Hatcher had four tackles and three tackles, respectively.

• Senior defensive tackle Donte Rumph had three tackles and a tackle for loss vs. WKU.

The Linebackers:

• Avery Williamson led Kentucky defense vs. WKU with 14 tackles - his ninth career double-digit tackle game - with a fumble recovery. Williamson now has 208 career tackles.

• Sophomore Khalid Henderson had a career game vs. WKU with a career-high 10 tackles and his first-ever fumble forced.

• Junior Kory Brown, who earned his first career start in the game, made four tackles and a tackle for loss in the first quarter before missing the remainder of the game with an injury.

• Freshman Blake McClain saw his first time as a linebacker/nickelback in the opener with seven tack-les and a fumble forced.

The Defensive Backs:

• Sophomore Fred Tiller, who earned his first career start vs. WKU, had seven tackles and a fumble recovery in the game, while safety Ashely Lowery had six tackles.

KENTUCKY IN OVERTIME

Kentucky has a 2-5 record in overtime games, 2-4 home and 0-1 away:

- Oct. 4, 1997: Kentucky 40, Alabama 34 (home, 1 OT)
- Sept. 2, 2000: Louisville 40, Kentucky 34 (away, 1 OT)
- Nov. 1, 2003: Arkansas 71, Kentucky 63 (home, NCAA record 7 OT)
- Oct. 13, 2007: Kentucky 43, LSU 37 (home, 3 OT)
- Nov. 24, 2007: Tennessee 52, Kentucky 50 (home, 4 OT)
- Nov. 28, 2009: Tennessee 30, Kentucky 24 (home, 1 OT)
- Sept. 15, 2012: WKU 32, Kentucky 31 (home, 1 OT)

INJURY REPORT

Out for the season: RB Josh Clemons - Achilles tendon

NATIONAL AWARD WATCH LISTS

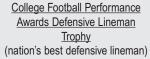


AVERY WILLIAMSON Butkus Award (nation's best linebacker)

<u>College Football Performance</u> <u>Awards Linebacker Trophy</u> (nation's best linebacker)

Lott IMPACT Trophy (players who have made the biggest IMPACT on their teams both on and off the field)

ALVIN "BUD" DUPREE



LANDON FOSTER Ray Guy Award (nation's best punter)

College Football Performance Awards Punter Trophy (nation's best punter)

2013 TEAM CAPTAINS

Game captains for the 2013 season will be decided on a week-by-week basis. They are listed below.

WKU	.Raymond Sanders, Kevin Mitchell, Avery Williamson, Mister Cobble
Miami (Ohio)	ТВА
Louisville	ТВА
	TBA
	ТВА
Alabama	ТВА
Mississippi State	ТВА
	ТВА
Missouri	ТВА
Vanderbilt	ТВА
	ТВА
Tennessee	ТВА

• Junior college transfer Nate Willis started at cornerback and had four tackles and a pass breakup.

• Junior safety Eric Dixon started his first game with five tackles.

• At cornerback. sophomore Cody Quinn led the team in pass breakups last season with five but did not see action in the opener due to injury. Freshman Jaleel Hytchye provides depth at the position with outstanding speed.

 Safety is a position the Wildcats have some depth and experience with returning starter Ashely Lowery.
 Senior Dakotah Tyler, junior Eric Dixon and sophomores Glenn Faulkner, Daron Blaylock and Zack Blaylock provide much needed depth at the position.

SPECIAL TEAM HIGHLIGHTS

• Senior placekicker Joe Mansour kicked his first field goal as a UK player vs. WKU, hitting from 22 yards and 30 yards. Mansour also handled kickoffs with three touchbacks.

• Sophomore punter Landon Foster punted six times for a 39.5 average, pinning WKU inside the 20vard line once.

 Junior Demarco Robinson handled most the kick returns vs. WKU with 74 yards from kickoff returns and 54 yards from punt returns. Robinson returned one punt 33 yards.

Record-Setting Spring Game is Sixth Nationally in Attendance

Everyone had heard about the way fans were gobbling up tickets to Kentucky's 2013 Blue/White Spring Game. It seemed a certainty that UK would set a school record for spring game attendance, but even the most optimistic experts could not have predicted the scene on the evening of April 13 in Commonwealth Stadium.

Fans came out early to tailgate, many of them taking advantage of a shuttle to and from Keeneland Race Course. When it was time for the Cat Walk, they lined up nine and 10 deep to cheer on the Wildcats as they walked into the stadium. Gates opened shortly after that and the stands were quickly full.

"I remember going out on the field and thinking, 'This looks like a game,'" Coach Mark Stoops said.

By the first quarter, an estimated 50,831 fans were in

Commonwealth Stadium, shattering the previous school record for spring game attendance by more than 30,000. Just as impressively, the showing gave UK the sixth-largest attendance of any spring game in the nation.

They cheered as the Blue team held on for a 24-23 victory, giving the Cats a taste of what the atmosphere at Commonwealth will be like on Saturdays this fall.

"I really appreciate the fan support, just an unbelievable atmosphere," Stoops said. "I was amazed. You heard the numbers (of tickets distributed) but you never know who is going to show up. It was overwhelming, It was fantastic.

"Our players really felt that, the energy of the Cat Walk. Just to see the stadium, and they (the fans) were energetic and into the game, it was a great feeling. It will help our program."

As Stoops noted, the enthusiasm of the evening is still making an impact on Kentucky football. The coach has noted that recruits who were there on April 13 often commented on the fan turnout and energy.

REMARKABLE RECRUITING

Of all the impact that new coach Mark Stoops and his staff have made in a short period of time, the largest mark undoubtedly has come in recruiting.

It didn't take long for Stoops and staff to establish themselves. Three weeks after being named head coach, Stoops inked two junior-college players, defensive end Za'Darius Smith and tight end Steven Borden. Smith was ranked as the nation's No. 1 strongside end by one national recruiting service. He ended spring practice as a starting end and Borden will be in the mix of receivers who will see game action.

When Stoops took over in late November, UK was ranked in the 60s by the national recruiting services. Despite the late start in recruiting, in only two months there were 14 new commitments and UK's ranking had soared to as high as No. 29 by Rivals.com.

New Coordinators Riding Wave of Success

Kentucky's new offensive and defensive coordinators, Neal Brown and D.J. Eliot, come to Lexington riding a wave of success in recent seasons.

Brown was offensive coordinator and quarterbacks

HONORING THE CATS IN 2013

Avery Williamson, Senior, LB, #40 - Third-Team Preseason All-SEC by media - Third-Team Preseason All-SEC by coaches - Second-Team Preseason All-SEC by CollegeSportsMadness.com - Second-Team Preseason All-SEC by *Phil* Steele's College Football

Alvin "Bud" Dupree, Junior, DE, #2

 Third-Team Preseason All-SEC by media
 Third-Team Preseason All-SEC by coaches
 Third-Team Preseason All-SEC by CollegeSportsMadness.com
 Fourth-Team Preseason All-SEC by *Phil* Steele's College Football

Landon Foster, Sophomore, P, #9 - Third-Team Preseason All-SEC by CollegeSportsMadness.com - Fourth-Team Preseason All-SEC by *Phil Steele's College Football*

INTERCEPTIONS				
Avery Williamson Ashely Lowery Total:	2013 0 0 0 0	<u>Career</u> (TDs) 2 1 5		
Ashely Lowery	0 0 0	2 1 5		

TRACKING	THE SACK	Leaders
	<u>2013</u>	<u>Career</u>
Za'Darius Smith	1	1.0
Alvin "Bud" Dupre	e 0	9.0
Donte Rumph	0	5.0
Avery Williamson	0	3.0
Mister Cobble	0	3.0
Tristian Johnson	0	1.5
Mike Douglas	0	1.0
Miles Simpson	0	1.0
Alvin Davis	0	1.0
Eric Dixon	0	1.0

DOUBLE-FIGURE TACKLERS

<u>3</u> <u>Career</u>
9
2
1
1

coach the last three years at Texas Tech. In all three seasons, Tech ranked in the nation's top-seven teams in passing offense, top 15 in total offense and top 25 in scoring offense, and increased production in all three categories each year since 2010. TTU finished the 2012 season scoring 37.5 points per game, passing for 355.9 yards per game, and piling up 495.8 total offensive yards per game.

Eliot served as defensive ends coach under coordinator Mark Stoops the last three seasons at Florida State. The FSU defense zoomed from 108th in the nation in total defense in 2009, the year before their arrival, to second in the nation in that category last season. The 2012 FSU defense allowed a mere 254.1 yards per game.

With Stoops having resigned to assume the Kentucky head coaching post in December, Eliot took over as defensive coordinator for FSU during the 2013 Orange Bowl. FSU's opponent was Northern Illinois, which entered the game averaging more than 40 points and 485 yards per game. Under Eliot's guidance, the FSU defense limited the Huskies to only 10 points and 259 total yards.

George, Mitchell, Williamson Visit Ethiopia

Three UK seniors, running back Jonathan George, offensive guard Kevin Mitchell and linebacker Avery Williamson, enjoyed an interesting experience in May as the Wildcats traveled to Ethiopia for an educational/service trip.

Guided by UK senior associate director of athletics Jason Schlafer, the players visited families, played with children, distributed food and did work projects. George told the most poignant story.

"We visited a leprosy community and there was an older man who didn't have any legs," George recalled. "He walked around with flip-flops on his hands and he used his hands to get around with. We were bagging food and charcoal for the people and he came in and started helping with his hands. He helped us bag the food that wasn't just for him but for other people as well. He had a bike that he rode on and pedaled with his hands and that's how he got around."

Warford Taken in Third Round of NFL Draft

Kentucky had one player selected in April's National Football League draft, offensive guard Larry Warford, who was tabbed in the third round by the Detroit Lions. Four other Wildcats signed free-agent contracts. During the last six years, 45 Wildcats have been drafted or signed as free agents.

CATS IN THE NFL

A total of 13 former Kentucky Wildcats are currently on National Football League rosters. Here is the list, along with their years at UK:

Arizona Cardinals

#29 Alfonso Smith, RB (2007-10) #95 Ricky Lumpkin, DT (2007-10) <u>Atlanta Falcons</u> #91 Corey Peters, DT (2006-09) Buffalo Bills

SENIOR • TB • JONATHAN GEORGE

• Had a unique combination of accomplishments in high school. In addition to his football exploits, Jonathan was a state track champion in the 200and 400-meter dashes and also a state champion in his weight class in wrestling as a junior and senior

 Had an interesting experience in May as he spent a week in Ethiopia on an educational/service trip

SENIOR • DT • TRISTIAN JOHNSON

• Studied abroad during the summer of 2012 in Central Europe with teammates Trevino Woods, Aaron Boyd and E.J. Fields in a "Leadership Lessons from Prague" program

 Chosen by the NCAA to represent UK at the NCAA Sports Forum in Indianapolis, Ind., over the summer

• Aspires to be a Division I football coach

SENIOR • TE • ANTHONY KENDRICK

• Originally from New Orleans, La., but family was displaced to Katy, Texas by Hurricane Katrina

SENIOR • DT • DONTE RUMPH

 Nickname is "Uncle Rumph" because he orignally signed with UK in 2008 but spent the 2008 and 2009 seasons at Fork Union (Va.) Military Academy
 His uncle, Chris Rumph, is currently the defensive line coach at Alabama

SENIOR • RB • RAYMOND SANDERS

• Has a twin sister, Raven, who is a senior at Georgia State University

SENIOR • LB • AVERY WILLIAMSON

• Had an interesting experience in May as he spent a week in Ethiopia on an educational/service trip

JUNIOR • TE/WR • STEVEN BORDEN

• Father, Steve, was a professional wrestler, better known as "Sting" ... He is a 14-time world champion.

SENIOR • LB • TYLER BRAUSE

• Valedictorian of his senior class, graduating with a 4.0 grade-point average at Wynford High School in Sycamore, Ohio

 Two-time SEC Academic Honor Roll member with a major in kinesiology

JUNIOR • LB/S • KORY BROWN

• Comes from an athletic family as older brother, Omar, was a safety at Marshall and currently plays for the Baltimore Ravens ... Another brother, Evan McKelvey, is a sophomore linebacker at Marshall

JUNIOR • S • ERIC DIXON

Was a member of the school choir in high school, making several public appearances
Can play the piano and drums

JUNIOR • S • ASHELY LOWERY

DID YOU KNOW?

• Well known for an amazing play during his senior year of high school when he picked up a fumbled snap, made an unscripted run around right end and hurdled a defender en route to a touchdown. The play became known as the "Lowery Leap," was shown on ESPN and became an internet sensation, drawing more than a million views as of this writing

SOPHOMORE • OG • JOHN GRUENSCHLAEGER

• Standing at 6-11, he's the tallest player ever to play football at Kentucky

SOPHOMORE • OL • ZACH WEST

• Has earned the distinction of being an Eagle Scout

REDSHIRT FRESHMAN • OL • ZACH MYERS

• Father, Brad, was an offensive lineman at UK from 1984-87, blocking for three of the top rushers in UK history - George Adams, Mark Higgs and Marc Logan

REDSHIRT FRESHMAN • DL • LANGSTON NEWTON

Younger brother of former UK quarterback
Morgan Newton

• Won the Indiana state championship in both the shot put and discus throw as a senior and holds school records in both

 Had full scholarship offers in track and field from nationally prominent schools

• Performs the shot put and discus throw for the Kentucky track and field team

SOPHOMORE • QB • PATRICK TOWLES

• Grandson of Baseball Hall of Fame pitcher (and former United States Senator) Jim Bunning

SOPHOMORES • DARON AND ZACK BLAYLOCK

Fraternal twins

FRESHMAN • WR • RYAN TIMMONS

• Five-time Kentucky state champion in track ... Won the 100-meter dash as a sophomore, junior and senior ... Also the 200-meter state titlist as a junior and senior #13 Steve Johnson, WR (2006-07) **Carolina Panthers** #65 Garry Williams, OL (2005-08) Cincinnati Bengals #69 DeQuin Evans, DE (2009-10) Denver Broncos #52 Wesley Woodyard, LB (2004-07) #84 Jacob Tamme, TE (2004-07) #59 Danny Trevathan, LB (2008-11) **Detroit Lions** #75 Larry Warford, G (2009-12) Green Bay Packers #8 Tim Masthay, P (2005-08) #18 Randall Cobb, WR (2008-10) Jacksonville Jaguars #22 Winston Guy, S (2008-11)

DID YOU KNOW?

- The Kentucky cheerleaders have won an unprecedented 19 national cheerleading championships, including 15 of the last 19, at the annual Universal Cheerleaders Association championships.

- Wildcat superfan Jim Brown had an attendance streak of 423 consecutive home games, but had to miss the Alabama game on Oct. 3, 2009 because of illness. He had seen every home game since 1938, with the exception of 1944 (military service, World War II). For more on Brown, see the feature story on page 108 of the UK football media guide.

- Kentucky is one of only 10 schools that have won an NCAA men's basketball championship while also having a claim on a national championship in football.

- UK is one of only seven universities in the U.S. that have programs in agriculture, engineering, law, medicine and pharmacy on a single campus.

FAMILY TIES AT KENTUCKY

- Student assistant Sam Simpson's father (also named Sam) played football at Kentucky from 1977-79.

- OL Zach Myers is the son of former UK offensive lineman Brad Myers (1984-87). Brad blocked for three of the top rushers in UK history - George Adams, Mark Higgs and Marc Logan.

- DL Langston Newton is the younger brother of former UK quarterback Morgan Newton. Langston's twin brother J.J. Newton is a student manager with the UK football team.

- There are two sets of twins on the team this season in Daron and Zack Blaylock and Chris and Demitrious Davis. The Blaylocks were freshmen last season and saw significant playing time for UK, while the Davis' recently transfered from Pittsburgh and will sit out the 2013 season.

	SEC	NCAA	STAT
Scoring Offense	12th	T64th	26.0
Scoring Defense	T11th	T82nd	35.0
Total Offense	9th	57th	419.0
Total Defense	12th	T87th	487.0
Rushing Offense	8th	T37th	216.0
Rushing Defense	12th	T87th	216.0
Pass Offense	9th	66th	203.0
Pass Defense	11th	79th	271.0
Pass Efficiency	8th	57th	137.0
Pass Defense Effic.	13th	84th	156.1
Kickoff Returns	6th	28th	24.7
Punt Return Avg.	1st	3rd	27.0
Interceptions	T10th	-	0.0
Punting	13th	86th	33.3
Kickoff Coverage	13th	T58th	36.0
Field Goals	T1st	-	2-for-2; 1.00
PAT Kicking	13th	-	2-for-3; .667
Sacks By	T10th	59th	1.0
Sacks Against	T10th	81st	3.0
First Downs	13th	T88th	15.0
Opp. First Downs	T10th	T69th	22.0
3rd-Down Conv.	T8th	T56th	40.0%[6-15]
Opp 3rd-Down Conv.	4th	T14th	20.0% [2-10]
4th-Down Conv.	T1st	T1st	100.0% [1-1]
Opp 4th-Down Conv.	T9th	T34th	100.0% [1-1]
Fewest Penalties/game	11th	T83rd	69.0
Opp Penalties	T10th	-	35.0
Time of Possession	13th	98th	24:58
Turnover Margin	T4th	T22nd	+1/1.00
Redzone Offense	T1st	T1st	100.0% [4-4]
Redzone Defense	5th	T34th	83.3% [5-6]

CATS IN THE STATS

	<u>SEC</u>	<u>NCAA</u>	<u>Stat</u>
Rushing- Sanders	11th	62nd	98.0
Passing Efficiency- Smith	5th	26th	167.7
Whitlow	14th	73rd	110.3
Passing/game- Smith	11th	91st	125.0
Total Offense- Whitlow	11th	98th	153.0
Receptions/Game- D. Robinson	T6th	82nd	5.0
Receiving Yards/Game- D. Robinson	T11th	97th	69.0
Punting- Foster	12th	61st	39.5
Punt Return- D. Robinson	1st	2nd	27.0
Kickoff Returns- D. Robinson	5th	22nd	24.7
All-Purpose- D. Robinson	4th	12th	197.0
Sanders	T14th	101st	115.0
Field Goals/game- Mansour	T3rd	15th	2.0
Field Goal %- Mansour	T1st	-	100.0
Scoring (Kick)- Mansour	8th	123rd	8.0
Sacks- Smith	T4th	28th	1.0
Tackles- Williamson	1st	9th	10.0
Henderson	T9th	53rd	7.0
Tiller/McClain	T20th	-	5.5
Fumbles Forced- Henderson/McClain	T1st	2nd	1.0
Fumbles Recover- Tiller, Williamson	T1st	5th	1.0

UK IN THE SEC/NCAA STATS

2013 KENTUCKY FOOTBALL DEPTH CHART (as of Sun. Sept. 2)

PR

		r	_
 	ויג ב	1	_
		-	

- TE 86 Jordan Aumiller, 6-4, 232, Sr-3L 82 Anthony Kendrick, 6-3, 233, Sr-2L 85 Steven Borden, 6-3, 237, Jr-JC
- LT 77 Darrian Miller, 6-5, 284, Jr-2L 72 Jon Toth, 6-5, 285, Fr-RS
- LG 75 Zach West, 6-4, 308, So-1L 76 Teven Eatmon-Nared, 6-7, 330, Jr-1L
- C 57 Zach Myers, 6-3, 277, Fr-RS 64 Max Godby, 6-4, 280, Jr-Sq
- RG 79 Kevin Mitchell, 6-6, 289, Sr-3L 71 Jack Gruenschlaeger, 6-11, 350, So-1L
- RT 70 Jordan Swindle, 6-7, 290, So-1L 58 Shaquille Love, 6-4, 313, So-Sq
- WR 9 Demarco Robinson, 5-10, 158, Jr-2L 13 Jeff Badet, 6-0, 170, Fr-HS
- WR 1 Ryan Timmons, 5-10, 185, Fr-HS 23 Daryl Collins, 5-11, 205, So-1L 80 Ronnie Shields, 6-5, 227, Jr-2L
- WR 8 Javess Blue, 6-0, 190, Jr-JC
 17 Alexander Montgomery, 6-2, 210, Fr-HS
 6 A.J. Legree, 6-1, 189, So-1L
- QB 11 Maxwell Smith, 6-4, 218, So-1L 2 Jalen Whitlow, 6-2, 220, So-1L
- FB 39 D.J. Warren, 6-0, 226, Jr-2L 43 Cody Jones, 5-11, 215, Sr-1L
- RB 4 Raymond Sanders, 5-8, 187, Sr-3L 25 Jonathan George, 5-10, 209, Sr-3L 3 Jojo Kemp, 5-10, 190, Fr-HS

SPECIALISTS

- SNAP 59 Kelly Mason, 6-3, 224, So-1L 81 Kyle Budde, 6-6, 220, Jr-Sq
- HOL 13 Jared Leet, 6-3, 187, So-1L 9 Landon Foster, 6-1, 208, So-1L
- K 88 Joe Mansour, 6-2, 189, Sr-3L 99 Austin McGinnis, 5-10, 175, Fr-HS
- P 9 Landon Foster, 6-1, 208, So-1L 88 Joe Mansour, 6-2, 189, Sr-3L
- KOR 4 Raymond Sanders, 5-8, 187, Sr-3L 9 Demarco Robinson, 5-10, 158, Jr-2L 33 Dyshawn Mobley, 5-11, 209, So-1L 23 Daryl Collins, 5-11, 205, So-1L

9 Demarco Robinson, 5-10, 158, Jr-2L
23 Daryl Collins, 5-11, 205, So-1L
8 Javess Blue, 6-0, 190, Jr-JC

DEFENSE


- DE 2 Alvin Dupree, 6-4, 252, Jr-2L 6 Jason Hatcher, 6-3, 250, Fr-HS DT 99 Donte Rumph, 6-3, 320, Sr-3L 51 Tristian Johnson, 6-1, 265, Sr-3L 97 Mister Cobble, 6-0, 338, Sr-2L DT 50 Mike Douglas, 6-4, 288, Jr-2L 92 Christian Coleman, 6-3, 285, Jr-2L DE 94 Za'Darius Smith, 6-6, 254, Jr-JC 91 Farrington Huguenin, 6-4, 262, So-1L SLB 34 Kory Brown, 6-0, 203, Jr-1L 8 Josh Forrest, 6-3, 233, So-1L MLB 40 Avery Williamson, 6-1, 238, Sr-3L 32 Miles Simpson, 6-2, 225, Jr-2L WLB 41 TraVaughn Paschal, 6-4, 242, Jr-1L 22 Khalid Henderson, 6-1, 218, So-1L NICKEL 24 Blake McClain, 5-11, 190, Fr-HS 15 Marcus McWilson, 6-1, 210, Fr-HS CB 21 Nate Willis, 6-0, 180, Jr-JC 38 Eric Simmons, 6-0, 203, Jr. S 5 Ashely Lowery, 6-1, 211, Jr-2L 18 Glenn Faulkner, 6-2, 193, So-1L S 28 Eric Dixon, 5-11, 187, Jr-2L 7 Daron Blaylock, 6-1, 214, So-1L
- CB 3 Fred Tiller, 6-0, 171, So-1L 19 Jaleel Hytchye, 5-10, 175, Fr-HS

2013 GAME REVIEWS



WESTERN KENTUCKY 35, KENTUCKY 26

AUG. 31, 2013 • LP FIELD – NASHVILLE, TENN.



Western Kentucky got ahead early and withstood a fourth-quarter Kentucky rally as the Hilltoppers won the season opener – UK's first game under new coach Mark Stoops – by a tally of 35-26.

The teams traded scores in the first half and WKU went into halftime with a 21-17 lead. WKU tallied three 3-yard touchdown runs while the Wildcats got a 22-yard field goal by Joe Mansour, a 19-yard touchdown run by quarterback Jalen Whitlow and a five-yard TD by running back Jonathan George. The Hilltoppers increased the advantage to 35-17 early in the fourth quarter before the Wildcats rallied.

Quarterback Maxwell Smith entered the game and directed a pair of scoring drives, ending with a 30-yard Mansour field goal and a 34-yard touchdown pass to

Demarco Robinson, but it was not enough as WKU held on to win.

Kentucky had good balance on offense, with more than 200 yards rushing and passing, the first time the Wildcats had done both in the same game since the 2010 season. As the starting QB, Whitlow completed 10 of 15 passes for 78 yards and also rushed for a career-high 75 yards and a touchdown. Smith completed 8 of 13 for 125 yards and a TD. Raymond Sanders led the ground game with 98 rushing yards.

Senior linebacker Avery Williamson led the Kentucky defense with 14 tackles, the ninth double-figure game of his career, He also had a fumble recovery, one of two fumbles recovered by the Cats. Linebacker Khalid Henderson had a career-high 10 tackles and caused a fumble.

Wide receiver Demarco Robinson turned in a fine all-around performance. He led UK in receiving with five catches for 69 yards, including a 34-yard TD, and also provided spark on special teams with two punt returns for 54 yards and a 24.7 average on kickoff returns.

Scoring Summary

Kentucky	3	14	0	9	-	26
WKU	7	14	7	7	-	35

WKU - Simpson 3 run (Schwettman kick) ... 10:53 1st qtr.

UK - Mansour 22 FG ...4:35 1st qtr.

WKU - Andrews 3 run (Schwettman kick) ... 14:21 2nd qtr.

UK - Whitlow 19 run (Mansour kick) ... 12:47 2nd qtr.

WKU - Simpson 3 run (Schwettman kick) ... 7:46 2nd qtr.

UK - George 5 run (Mansour kick) ... 3:55 2nd qtr.

WKU –Henry 9 pass from Doughty (Schwettman kick) ... 1:50 3rd qtr. WKU – Allen 14 run (Schwettman kick) ... 13:32 4th qtr.

UK - Mansour 30 FG ... 9:52 4th qtr.

UK - Robinson 34 pass from Smith, M. (Mansour kick failed) ... 1:37 4th qtr.

Team Statistics First Downs Rush Attempts/Net Rushing Yds.	Kentucky 15 32/216	WKU 22 41/216
Passing C/A/I	18-28-0	27-34-0
Net Passing Yards	203	271
Offensive Plays	60	75
Total Offense	419	487
Fumbles/Lost	2/1	3/2
Penalties/Yards	10/69	5/35
Punts/Average	6/39.5	5/43.2
Third-Down Conversions	6 of 15	2 of 10
Time of Possession	28:58	35:02

Individual Statistics

Rushing (ATT-YARD-TD)

Kentucky - Sanders 14-98, Whitlow 7-75-1, Timmons 1-33, George 7-12-1, Kemp 1-9, Smith 2-(-11).

WKU - Andrews 20-99-1, Allen 10-92-1, Simpson 8-34-2, Team 2-(-4), Doughty 1-(-5)

Passing (COMP-ATT-INT-YARDS-TD) Kentučky – Whitlow 10-15-0-78-0, Smith 8-13-0-125-1 WKU – Doughty 27-34-0-271-1

Receiving (REC-YARDS-TD)

Kentucky - Robinson 5-69-1, Kendrick 3-56, Blue 3-25, Sanders 3-17, Legree 1-18, Borden 1-13, Timmons 1-6, Montgomery 1-(-1) WKU – Henry 6-65-1, McNeal 6-57, Taylor 4-23, Higbee 3-41, Andrews 3-37, Norris 2-28, German 2-15, Allen 1-5-0

Tackles

Kentucky - Williamson 14, Henderson 10, Tiller 7, McClain 7 WKU - Boyd 10, Dowling 8, Jackson 8

2013 Kentucky Football Statistics Kentucky Combined Team Statistics (as of Sep 01, 2013) All games

								-		90									
RECORD	:					ov	ERAI	LL		H	IOME	AWAY			NE	UTF	RAI		
ALL GAN	MES	• • •		• • • •	•	(0	-1-(C)		(0)-0-0)	(0-0-	0)		(0)-1-	-0))	
CONFERI	ENCE.				•	(0	-0-0)		(0)-0-0)	(0-0-	0)		(0	-0-	-0))	
NON-CON						-	-1-0	-		-)-0-0)	(0-0-	-		-)-1-	-		
					-			- /			,		• /			_	- ,		
DATE	OPPONEN					/L	SCORE		TEND		TEAM STATISTIC				UK			PP	
Aug 31, 2013 vs	WKU					L	26-35	4	7623		FIRST DOWNS			:	15			22	
											Rushing				9			13	
RUSHING				Loss		-		. 5	Avg/(3	Passing Penalty				6			8	
Raymond Sanders	1	14		1	 98	7.0			98.0	- 0	RUSHING YARDAG			2	0 16		2	1 16	
Jalen Whitlow	1	7	81	6	75			50			Rushing Atte				32			41	
Ryan Timmons	1	1		0	33				33.		Average Per	-			.8			.3	
Jonathan George	1	7	16	4	12	1.7	1	8	12.	0	Average Per			216	.0		216	.0	
Jojo Kemp	1	1	9	0	9	9.0	0	9	9.	0	TDs Rushing.				2			4	
Maxwell Smith	1	2	0	11	-11	-5.5	6 0	0	-11.	0	PASSING YARDAG	£		2	03		2	71	
Total	1	32		22	216	6.8		50	216.	0	Comp-Att-Int			18-28		27	7-34		
Opponents	1	41	230	14	216	5.3	4	21	216.	0	Average Per				.2			.0	
											Average Per			11			10		
PASSING	GP	Eff	iic Cn	mp-Att	-Int	Pct	Yds	TD	Lng i	Avg/G	-	er Game		2	03.0		2	71.0	
Jalen Whitlow		110.	25	10 15			78		24	70 0	TDS Passin TOTAL OFFENS	ng			1 419			1 487	
Maxwell Smith		167.		10-15 8-13-		66.7 61.5			34			er Play			419 7.0			407 6.5	
Total		136.		18-28		64.3			34		-	er Game		4	19.0		4	87.0	
Opponents		156.		27-34			271		25		KICK RETURNS				3-74			2-41	
0,,,,,,,,,,,,,,,,,,,,,,,,,,,,,,,,,,,,,,	-							-			PUNT RETURNS:			2-			4-		
RECEIVING	GP	No.	Yds	Avg	, TD	Long	Avg/G				INT RETURNS: #	-Yards		0	-0		0	-0	
											FUMBLES-LOST			2	-1		3	-2	
Dem. Robinson	1	5	69	13.8	31	34	69.0				PENALTIES-Yard	ls		10-	69		5-	35	
Anth. Kendrick	1	3	56	18.7	0	27	56.0				PUNTS-AVG	•••••		6-39	.5	5	5-43	.2	
Javess Blue	1	3					25.0				TIME OF POSSES			24:			35:		
Raymond Sanders	1	3		5.7			17.0				3RD-DOWN Conve			6/:			2/		
A.J. Legree	1	1		18.0			18.0				4TH-DOWN Conve	ersions		1	/1		1	/1	
Steven Borden	1	1					13.0							• • • •					
Ryan Timmons	1	1					6.0 -1.0				INTERCEPTIONS		Yds	-	TD L	ong			
	1			-1.0		0	-1.0												
	1	1 18			1	34	203 0				Total				٥	٥			
Total	1 1 1	18 27		11.3			203.0 271.0				Total Opponents	. 0	0	0.0		0 0			
Total Opponents FIELD GOALS F	1	18 27	203 271	11.3 10.0) 1	25	271.0	0-99	Lg B	lk	Opponents	. 0 . 0 No.	0	0.0		0	FC	120	Blk
Total Opponents FIELD GOALS F	1 1 FGM-FGA	18 27 Pct	203 271 01-19	11.3 10.0 9 20-2) 1 29 30-	25	271.0			lk 0	Opponents	. 0 . 0 No.	0 0 Yds	0.0 0.0 Avg	0 Long	0 7 TB			
Total Opponents FIELD GOALS F	1 1	18 27 Pct	203 271 01-19	11.3 10.0 9 20-2) 1 29 30-	25 -39 40	271.0	0-99 0-0			Opponents PUNTING Landon Foster	. 0 . 0 <u>No.</u>	0 0 Yds 237	0.0 0.0 Avg 39.5	0	0 7 TB 5 1	 0	1	
Total Opponents FIELD GOALS F	1 1 FGM-FGA	18 27 Pct	203 271 01-19 0-0	11.3 10.0 9 20-2) 1 29 30- 1-	25 -39 40 -1 0	271.0 -49 5 				Opponents PUNTING	. 0 . 0 . No. 6 . 6	0 2 Yds 237 237	0.0 0.0 Avg 39.5	0 Long 46 46	0 7 TB 5 1 5 1	 0 0	1 1	
Total Opponents FIELD GOALS F Joe Mansour	1 1 FGM-FGA 2-2 1	18 27 Pct	203 271 01-19 0-0	11.3 10.0 9 20-2 1-1) 1 29 30- 1- PATS	25 -39 40 -1 0	271.0 -49 5 	0-0	30	0	Opponents PUNTING Landon Foster Total Opponents	. 0 . 0 . No. . 6 . 5	0 9 9 237 237 216	0.0 0.0 Avg 39.5 39.5 43.2	0 Long 46 46 49	0 y TB 5 1 5 1 0 0	0 0 1	1 1	
Total Dpponents FIELD GOALS E Joe Mansour SCORING	1 1 FGM-FGA 2-2 1 TD	18 27 Pct 00.0 FGs	203 271 01-19 0-0 s Ki	11.3 10.0 9 20-2 1-1 ick) 1 29 30- . 1- PATs Rush	25 -39 40 -1 0 RCV P	271.0 -49 5 	0-0 DXP	30 Saf Pe	0 0 0	Opponents PUNTING Landon Foster Total Opponents PUNT RETURNS	0 0 	0 9 9 237 237 216	0.0 0.0 Avg 39.5 39.5	0 Long 46 46 49	0 y TB 5 1 5 1 0 0	0 0 1	1 1	
Total Opponents FIELD GOALS F Joe Mansour SCORING Joe Mansour	1 1 FGM-FGA 2-2 1 TD 0	18 27 Pct 00.0 FGs	203 271 01-19 0-0 s Ki 2 2	11.3 10.0 9 20-2 1-1 ick 2-3) 1 29 30- - 1- PATs Rush 0-0	25 -39 40 -1 0 Rcv F	271.0 -49 5 Pass 1 0-0	0-0 DXP 0	30 Saf Po 0	oints	Opponents PUNTING Landon Foster Total Opponents PUNT RETURNS	0 0 No. 6 6 5 3 N	0 Yds 237 237 216 0. Y	0.0 0.0 Avg 39.5 39.5 43.2	0 Long 46 46 49 vg TD	0 7 TB 5 1 5 1 0 0 0 Long	0 0 1	1 1	
Total Opponents FIELD GOALS F Joe Mansour SCORING Joe Mansour Joe Mansour	1 1 FGM-FGA 2-2 1 TD 	18 27 Pct 00.0 FGs 2-2 0-0	203 271 01-19 0-0 s Ki 2 2 0 0	11.3 10.0 9 20-2 1-1 ick 2-3 0-0) 1 29 30- - 1- PATs Rush 0-0 0-0	25 -39 40 -1 0 RCV F	271.0 -49 5 	0-0 DXP 0 0	30 Saf Po 0 0	 0 0 0 0 0 1 1 5 6	Opponents PUNTING Landon Foster Total Opponents PUNT RETURNS Dem. Robinson	0 0 No. 6 6 5 5 5 . N 2	0 Yds 237 237 216 0. Y	0.0 0.0 39.5 39.5 43.2 ds A	0 Long 46 46 49 vg TD 	0 7 TB 5 1 5 1 0 0 0 Long 33	0 0 1	1 1	
Total Opponents FIELD GOALS F Joe Mansour SCORING Joe Mansour Jonathan George Jalen Whitlow	1 1 FGM-FGA 2-2 1 TD 0 1 1	18 27 Pct 00.0 FGs 2-2 0-0 0-0	203 271 01-19 0-0 s Ki 2 2 2 2 0 0 0 0	11.3 10.0 9 20-2 1-1 ick 2-3 0-0 0-0) 1 29 30- PATs Rush 0-0 0-0 0-0	25 -39 40 -1 0 Rev F 0 0 0	271.0 -49 5 	0-0 DXP 0 0 0	30 Saf Po 0 0 0	 0 0 0 0 0 8 6 6 6	Opponents PUNTING Landon Foster Total Opponents PUNT RETURNS Dem. Robinson Total	0 0 No. 6 6 5 5 5	0 Vds 237 237 216 0. Y 54 54	0.0 0.0 39.5 39.5 43.2 ds A 27.0 27.0	0 Long 46 49 vg TD 0 0	0 7 TB 5 1 5 1 9 0 0 Long 33 33	0 0 1	1 1	
Total Opponents FIELD GOALS F Joe Mansour SCORING Joe Mansour Jonathan George Jalen Whitlow Dem. Robinson	1 1 FGM-FGA 2-2 1 TD 0 1 1 1	18 27 Pct 00.0 FGs 2-2 0-0 0-0 0-0	203 271 01-19 0-0 5 Ki 2 2 2 2 0 0 0 0	11.3 10.0 9 20-2 1-1 ick 2-3 0-0 0-0 0-0) 1 29 30- PATs Rush 0-0 0-0 0-0 0-0	25 -39 40 -1 0 Rcv F 0 0 0 0	271.0 -49 5 	0-0 DXP 0 0 0 0	30 Saf Po 0 0 0 0	 0 8 6 6 6 6	Opponents PUNTING Landon Foster Total Opponents PUNT RETURNS Dem. Robinson	0 0 No. 6 6 5 5 5	0 Vds 237 237 216 0. Y 54 54	0.0 0.0 39.5 39.5 43.2 ds A 27.0 27.0	0 Long 46 49 vg TD 0 0	0 7 TB 5 1 5 1 0 0 0 Long 33	0 0 1	1 1	
Total Opponents FIELD GOALS F Joe Mansour SCORING Joe Mansour Jonathan George Jalen Whitlow Dem. Robinson Total	1 1 FGM-FGA 2-2 1 TD 0 1 1 3	18 27 Pct 00.0 FGs 2-2 0-0 0-0 0-0 2-2	203 271 01-19 0-0 2 2 2 2 0 0 0 0 2 2 2 2	11.3 10.0 9 20-2 1-1 ick 2-3 0-0 0-0 0-0 2-3) 1 29 30- 29 30- 20 40- 20 40- 200- 20 40- 20 40- 20- 20 40- 20- 20- 20- 20- 20- 20- 20- 20- 20- 2	25 -39 40 -1 0 Rcv F 0 0 0 0 0 0	271.0 -49 5 	0-0 DXP 0 0 0 0 0 0	30 Saf Po 0 0 0 0 0 0 0	 0 0 0 8 6 6 6 6 26	Opponents PUNTING Landon Foster Total Opponents PUNT RETURNS Dem. Robinson Total Opponents	0 0 No. 6 6 5 5 5 N 2 2 2 2	0 Yds 237 237 216 0. Y 54 54 17	0.0 0.0 39.5 39.5 43.2 ds A 27.0 27.0 4.2	0 Long 46 46 49 vg TD 0 0 0	0 7 TB 5 1 5 1 0 0 0 Long 33 33 6	0 0 1	1 1	
Total Opponents FIELD GOALS F Joe Mansour SCORING Joe Mansour Jonathan George Jalen Whitlow Dem. Robinson Total	1 1 FGM-FGA 2-2 1 TD 0 1 1 3	18 27 Pct 00.0 FGs 2-2 0-0 0-0 0-0	203 271 01-19 0-0 2 2 2 2 0 0 0 0 2 2 2 2	11.3 10.0 9 20-2 1-1 ick 2-3 0-0 0-0 0-0) 1 29 30- PATs Rush 0-0 0-0 0-0 0-0	25 -39 40 -1 0 Rcv F 0 0 0 0 0 0	271.0 -49 5 	0-0 DXP 0 0 0 0	30 Saf Po 0 0 0 0	 0 8 6 6 6 6	Opponents PUNTING Landon Foster Total Opponents PUNT RETURNS Dem. Robinson Total	0 0 No. 6 6 5 5 2 2 4 No.	0 Yds 237 237 216 0. Y 54 54 17 Yds	0.0 0.0 39.5 39.5 43.2 ds A 27.0 27.0 27.0 4.2	0 Long 46 49 vg TD 0 0	0 7 TB 5 1 5 1 0 0 0 Long 33 33 6	0 0 1	1 1	
Total Opponents FIELD GOALS F Joe Mansour SCORING Joe Mansour Joathan George Jalen Whitlow Dem. Robinson Total Opponents SCORE BY QUARTERS	1 1 FGM-FGA 2-2 1 TD 0 1 1 1 3 5 5 5 1s	18 27 Pct 00.0 FGs 2-2 0 0-0 0-0 0-0 2-2 0-0 0-0 0-0 0-0 0	203 271 01-19 0-0 2 2 0 0 0 0 2 2 2 0 5	11.3 10.0 9 20-2 1-1 ick 2-3 0-0 0-0 2-3 5-5 rd 4t) 1 29 30- 29 30- 20 1- 20 1-	25 -39 40 -1 0 Rcv F 0 0 0 0 0 0 0 0 0 0 0 0 0 0 0 0	271.0 -49 5 	0-0 DXP 0 0 0 0 0 0	30 Saf Po 0 0 0 0 0 0 0	 0 0 0 8 6 6 6 6 26	Opponents PUNTING Landon Foster Total Opponents PUNT RETURNS Dem. Robinson Total Opponents KICK RETURNS Dem. Robinson	0 0 No. 6 6 5 3 N 2 2 2 4 4 3	0 Yds 237 216 0. Y 54 54 17 Yds 7	0.0 0.0 39.5 39.5 43.2 ds A 27.0 27.0 27.0 4.2 4.2 4.2 24.7	0 Long 46 49 Vg TD 0 0 0 TD L 	0 7 TB 5 1 5 1 5 0 0 Long 33 33 6 Long 26	0 0 1	1 1	
Total Opponents FIELD GOALS F Joe Mansour SCORING Joe Mansour Jonathan George Jalen Whitlow Dem. Robinson Total Opponents SCORE BY QUARTERS	1 1 FGM-FGA 2-2 1 TD 0 1 1 1 3 5 5 5 1s 	18 27 Pct 00.0 FGs 2-2 0-0 0-0 0-0 2-2 0-0 0-0 0-0 0-0 2-2 0-0	203 271 01-19 0-0 s Ki 2222 000 0000 2220 00000 2220 000000 000000	11.3 10.0 9 20-2 1-1 ick 2-3 0-0 0-0 0-0 2-3 5-5 rd 4t) 1 29 30- 29 30- 20 1- 20 1-	25 -39 40 -1 0 Rev E 0 0 0 0 0 0 0 0 0 0 0 0 0 0 0 0 0 0 0	271.0 -49 5 	0-0 DXP 0 0 0 0 0 0	30 Saf Po 0 0 0 0 0 0 0	 0 0 0 8 6 6 6 6 26	Opponents PUNTING Landon Foster Total Opponents PUNT RETURNS Dem. Robinson Total KICK RETURNS Dem. Robinson Total	0 0 No. 6 . 6 . 5 3 N 2 . 2 2 2 4 No. 3 3 3	0 0 Vds 237 237 216 54 54 54 17 74 74 74 74	0.0 0.0 39.5 39.5 43.2 27.0 27.0 27.0 4.2 4.2 4.2 24.7 24.7	0 Long 46 49 Vg TD 0 0 0 TD L 0 0 0	0 y TB 5 1 5 1 0 0 0 Long 33 33 6 26 26	0 0 1	1 1	
Total Opponents FIELD GOALS F Joe Mansour SCORING Joe Mansour Jonathan George Jalen Whitlow Dem. Robinson Total Opponents SCORE BY QUARTERS Kentucky	1 1 FGM-FGA 2-2 1 TD 0 1 1 1 3 5 5 5 1s 	18 27 Pct 00.0 FGs 2-2 0-0 0-0 2-2 0-0 0-0 2-2 0-0 0-0 2-2 1 0-0 0-0 0-0 2-2 1 0-0 0-0 1 2-1 1 1 1 1 1 1 1 1 1 1 1 1 1 1 1 1 1	203 271 01-19 0-0 2 2 0 0 0 0 2 2 2 0 5	11.3 10.0 9 20-2 1-1 ick 2-3 0-0 0-0 0-0 2-3 5-5 rd 4t 0) 1 29 30- 29 30- 20 1- 20 1-	25 -39 40 -1 0 Rcv F 0 0 0 0 0 0 0 0 0 0 0 0 0 0 0 0	271.0 -49 5 	0-0 DXP 0 0 0 0 0 0	30 Saf Po 0 0 0 0 0 0 0	 0 0 0 8 6 6 6 6 26	Opponents PUNTING Landon Foster Total Opponents PUNT RETURNS Dem. Robinson Total Opponents KICK RETURNS Dem. Robinson	0 0 No. 6 . 6 . 5 3 N 2 . 2 2 2 4 No. 3 3 3	0 0 Vds 237 237 216 54 54 54 17 74 74 74 74	0.0 0.0 39.5 39.5 43.2 ds A 27.0 27.0 27.0 4.2 4.2 4.2 24.7	0 Long 46 49 vg TD 0 0 0 TD L 	0 7 TB 5 1 5 1 5 0 0 Long 33 33 6 Long 26	0 0 1	1 1	
Total Opponents FIELD GOALS F Joe Mansour SCORING Joe Mansour Jonathan George Jalen Whitlow Dem. Robinson Total Opponents SCORE BY QUARTERS Kentucky	1 1 FGM-FGA 2-2 1 TD 0 1 1 1 3 5 5 5 1s 	18 27 Pct 00.0 PGs 2-2 0-0 0-0 0-0 2-2 0-0 0-0 1 7 1	203 271 01-19 0-0 s Ki 2222 0000 2222 0000 2222 0000 14 14	11.3 10.0 9 20-2 1-1 ick 2-3 0-0 0-0 0-0 2-3 5-5 rd 4t 0) 1 29 30- - 1- PATS Rush 0-0 0-0 0-0 0-0 0-0 0-0 0-0 0-0 0-0 0-	25 -39 40 -1 0 Rev F 0 0 0 0 0 0 0 0 0 0 0 0 0 0 0 0 0 0 0	271.0 -49 5 	0-0 DXP 0 0 0 0 0 0	30 Saf Po 0 0 0 0 0 0 0	 0 0 0 8 6 6 6 6 26	Opponents PUNTING Landon Foster Total Opponents PUNT RETURNS Dem. Robinson Total Opponents Dem. Robinson Total Dem. Robinson Total ALL PURPOSE	0 No. 6 6 5 5 2 2 2 4 No. 3 3 2	0 0 Vds 237 237 216 54 54 54 17 74 74 74 74	0.0 0.0 39.5 39.5 43.2 43.2 27.0 27.0 4.2 27.0 4.2 24.7 24.7 20.5	0 Long 46 49 vg TD 0 0 0 TD L 	0 7 TB 1 1 1 1 0 0 0 0 0 0 0 0 0 0 0 0 0	0 0 1 9	1 1	
Total Opponents FIELD GOALS F Joe Mansour SCORING Joe Mansour Joe Mansour Joe Mansour Jonathan George Jalen Whitlow Dem. Robinson Total Opponents Kentucky Opponents	1 1 FGM-FGA 2-2 1 TD 0 1 1 1 3 5 5 5 1s G	18 27 Pct 00.0 FGs 2-2 0-0 0-0 0-0 2-2 0-0 0-0 1 2-2 0-0 0-0 1 2-2 1 7 1 Plays	203 271 01-19 0-0 s Ki 2222 0000 2222 0000 2222 20005 nd 3r 14 14 14	11.3 10.0 9 20-2 ick 2-3 0-0 0-0 0-0 2-3 5-5 rd 4t 0 7 h Pass) 1 29 30- PATS Rush 0-0 0-0 0-0 0-0 0-0 0-0 0-0 0-0 0-0 0-	25 -39 40 -1 0 Rev F 0 0 0 0 0 0 0 0 0 0 0 0 0 0 0 0 0 0 0	271.0 -49 5 	0-0 DXP 0 0 0 0 0 0	30 Saf Po 0 0 0 0 0 0 0	 0 0 0 8 6 6 6 6 26	Opponents PUNTING Landon Foster Total Opponents PUNT RETURNS Dem. Robinson Total Opponents Dem. Robinson Total Dem. Robinson Total ALL PURPOSE		0 0 237 237 216 54 54 17 Yds 74 74 74 41	0.0 0.0 39.5 39.5 43.2 ds Ar 27.0 27.0 27.0 4.2 Avg 24.7 24.7 24.7 20.5 Rec	0 Long 46 46 49 0 0 0 TD L 0 0 0 0 0 0 0 0 0 0 0 0 0 0 0 0 0 0 0	0 7 TB 1 1 1 1 0 0 0 0 0 0 0 0 0 0 0 0 0	0 0 1 9	1 1 2 2 Tot	Avg
Total Opponents FIELD GOALS F Joe Mansour SCORING Joe Mansour Joe Mansour Jone Mansour	1 1 FGM-FGA 2-2 1 TD 0 1 1 1 3 5 5 5 1s G	18 27 Pct 00.0 FGs 2-2 0-0 0-0 0-0 2-2 0-0 0-0 1 2-2 0-0 0-0 1 2-2 1 7 1 Plays	203 271 01-19 0-0 s Ki 2 2 0 0 0 0 0 0 2 2 2 0 5 nd 3r 14 14 s Rush	11.3 10.0 9 20-2 1-1 ick 2-3 0-0 0-0 2-3 5-5 rd 4t 7 h Pass) 1 29 30- - 1- PATS Rush 0-0 0-0 0-0 0-0 0-0 0-0 0-0 0-0 0-0 0-	25 -39 40 -1 0 Rev F 0 0 0 0 0 0 0 0 0 0 0 0 0 0 0 0 0 0 0	271.0 -49 5 	0-0 DXP 0 0 0 0 0 0	30 Saf Po 0 0 0 0 0 0 0	 0 0 0 8 6 6 6 6 26	Opponents PUNTING Landon Foster Total Opponents PUNT RETURNS Dem. Robinson Total Opponents MICK RETURNS Dem. Robinson Total Opponents ALL PURPOSE		0 9 9 237 237 216 0. Y 54 54 17 Yds 74 74 41 ush	0.0 0.0 39.5 39.5 43.2 ds A ⁴ 27.0 27.0 27.0 4.2 Avg 24.7 24.7 20.5 Rec	0 Long 46 46 49 0 0 0 TD L 0 0 0 0 0 0 0 0 0 0 0 0 0 0 0 0 0 0 0	0 y TB 5 1 5 1 0 0 0 Long 0 Long 0 20 20 26 26 21 COR	0 0 1 g	1 1 2 7 197	Avg 197
Total Opponents FIELD GOALS F Joe Mansour Joe Mansour Joe Mansour Joachan George Jalen Whitlow Dem. Robinson Total SCORE BY QUARTERS Copponents TOTAL OFFENSE Jalen Whitlow	1 1 FGM-FGA 2-2 1 TD 0 1 1 3 5 S 1s G	18 27 Pet 00.0 FGs 2-2 0-0 0-0 0-0 0-0 0-0 0	203 271 01-19 0-0 s Ki 2222 0000 2222 00000 2220 5 nd 3r 14 s Rush 2 75	11.3 10.0 9 20-2 1-1 ick 2-3 0-0 0-0 2-3 5-5 rd 4t 7 h Pass 5 5 78) 1 9 30- PATs Rush - 1- 0-0 0-0 0-0 0-0 0-0 0-0 0-0 0	25 -39 40 -1 0 Rev F 0 0 0 0 0 0 0 0 0 0 0 0 0 0 0 0 0 0 0	271.0 -49 5 	0-0 DXP 0 0 0 0 0 0	30 Saf Po 0 0 0 0 0 0 0	 0 0 0 8 6 6 6 6 26	Opponents PUNTING Landon Foster Total PUNT RETURNS Dem. Robinson Total Opponents KICK RETURNS Dem. Robinson Total Opponents ALL PURPOSE Dem. Robinson	0 No. 6 6 5 3 N 2 2 2 2 4 No. 3 3 3 3 3 3 3 	0 9 237 216 237 216 54 54 17 74 74 74 41 ush 0	0.0 0.0 39.5 39.5 43.2 ds A 27.0 27.0 27.0 4.2 24.7 24.7 24.7 24.7 20.5 Rec 69 17	0 Long 46 46 49 vg TD 0 0 0 0 TD L 0 0 0 0 0 PR K 54 0	0 y TB 5 1 5 1 5 1 0 0 0 Long 0 Long 20 20 21 COR 74	0 0 1 g IR 0	1 1 2 2	Avg 197 115
Joe Mansour SCORING Joe Mansour Jonathan George Jalen Whitlow Dem. Robinson Total Opponents SCORE BY QUARTERS CORE BY QUARTERS COPPONENTS Copponents	1 1 FGM-FGA 2-2 1 TD 0 1 1 1 3 5 5 1s 1	18 27 Pct 00.0 FGs 	203 271 01-19 0-0 s Ki 2222 0000 2222 00000 2220 5 nd 3r 14 s Rush 2 75	11.3 10.0 9 20-2 1-1 2-3 0-0 0-0 2-3 5-5 rd 4t 7 h Pass 5 78 1 125) 1 9 30- PATs Rush - 1- PATs Rush 0-0 0-0 0-0 0-0 0-0 0-0 0-	25 -39 40 -1 0 Rev F 0 0 0 0 0 0 0 0 0 0 0 0 0	271.0 -49 5 	0-0 DXP 0 0 0 0 0 0	30 Saf Po 0 0 0 0 0 0 0	 0 0 0 8 6 6 6 6 26	Opponents PUNTING Landon Foster Total Opponents PUNT RETURNS Dem. Robinson Total Opponents Dem. Robinson Total Dem. Robinson Total ALL PURPOSE Dem. Robinson Raymond Sander	0 No. 6 . 6 . 5 3 N 2 . 2 . 2 . 2 . 4 No. 3 . 3 . 3 . 3 . 3 . 3 . 3 . 1 . 1	0 9 237 237 216 54 54 54 17 Yds 74 74 74 41 ush 0 98	0.0 0.0 39.5 39.5 43.2 ds A 27.0 27.0 4.2 24.7 24.7 20.5 Rec 17 203	0 Long 46 46 49 vg TD 0 0 0 TD L 0 0 0 0 0 0 0 0 0 0 0 0 0	0 7 TB 5 1 5 1 0 0 0 Long 33 33 6 26 26 21 COR 74 0	0 0 1 9 1 9	1 1 2 2 197 115 547	()

2013 Kentucky Football Statistics Kentucky Overall Defensive Statistics (as of Sep 01, 2013) All games

DEI	FENSIVE LEADERS	GP			Tackles- Total		-Sacks- No-Yds							Saf
40	A. Williamson	1	6	8	14	•	•	•	•	•	1-0			•
22	Khal. Henderson	1	4	6	10	•	•	•	•	•	•	1	•	•
24	Blake McClain	1	4	3	7	•	•	•	•	•	•	1	•	•
3	Fred Tiller	1	4	3	7	•	•	•	•	•	1-0	•	•	•
5	Ashely Lowery	1	2	4	б	•	•	•	•	•	•	•	•	•
28	Eric Dixon	1	2	3	5	•	•	•	•	•	•	•	•	•
94	Za'Darius Smith	1	2	3	5	1.0-5	1.0-5	•	•	•	•	•	•	•
21	Nate Willis	1	2	2	4	•	•	•	1		•	•	•	•
51	Tris. Johnson	1	•	4	4	•	•	•	•	•	•	•	•	•
41	Tra. Paschal	1	2	2	4	•	•	•	•	•	•	•	•	•
34	Kory Brown	1	2	2	4	1.0-2	•	•	•	•	•	•	•	•
6	Jason Hatcher	1	1	2	3	•	•	•	•	•	•	•	•	•
99	Donte Rumph	1	1	2	3	1.0-3	•	•	•	•	•		•	•
50	Mike Douglas	1	2	1	3	•	•	•	•	•	•	•	•	•
2	Alvin Dupree	1	1	2	3	•	•	•	•	1	•	•	•	•
7	Daron Blaylock	1	•	2	2	•	•	•	•	•	•	•	•	•
59	Kelly Mason	1	1	1	2	•	•	•	•	•	•	•	•	•
26	Tre Dunn	1	1	1	2	•	•	•	•	•	•	•	•	•
6	A.J. Legree	1	•	1	1	•	•	•	•	•	•	•	•	•
54	Malc. McDuffen	1	•	1	1	•	•	•	•		•	•	•	•
8	Josh Forrest	1	1		1	•	•	•	•	•	•	•	•	•
8	Javess Blue	1	•	1	1	•	•	•	•	•	•	•	•	•
	Total	1	38	54	92	3-10	1-5	•	1	1	2-0	2	•	•
	Opponents	1	35	22	57	10-31	3-18	•	3	•	1-0	2	•	•

				2	013	GAMI	E-BY-	GAM	E ST/	ATS				
Game	Score	First D	Downs	Time of Pos	session	Rushing (No-Yds-TD))	Passing (Cmp-Att-Int-	Yds-TD)	Total Offens (Plays-Yds-		3rd Down C	Conv.	Fumbles-Lost
KENTUCKY vs. WKU	26 35	15 22		24:58 35:02		32-216-2 41-216-4		18-28-0-20 27-35-0-27	3-1	60-419-3 75-487-5		6-of-15 2-of-10		2-1 3-2
						GAME-	BY-GAME	RUSHING						
(No-Yds-TD) vs. WKU		George 7-12-1	Kemp 1-9-0	Mobley 0-0-0	Sanders 14-98-0	Timmons 1-33-0	Warren 0-0-0	Whitlow 7-75-1	<u> </u>					
						GAME-B	Y-GAME	RECEIVIN	G					
(Rec-Yds-TD) vs. WKU		Blue 3-25-0	Borden 1-13-0	Collins 0-0-0	George 0-0-0	Kendrick 3-56-0	Legree 1-18-0	Montgomer 1-(-1)-0	y D. Robii 5-69-1	nson T. Ro 0-0-0	binson)	Sanders 3-17-0	Shields 0-0-0	Timmons 1-6-0
						GAME-	BY-GAME	E PASSING						
(Cmp-Att-Int-Yds vs. WKU	s-TD)		Smith 8-13-0-125-		/les P	Phillips DNP		itlow 15-0-78-0						
GAME-BY-G	AME F	PUNTING			GAME-I	BY-GAME	FIELD GO	DALS						
(No-Yds-Avg-LG vs. WKU	6-ln20)	Foster 6-237-39.5	-46-1		FG Made vs. WKU	(Miss)	Mansour 22, 30							
					GAM	E-BY-GAM	IE DEFEN	ISIVE STA	TISTICS					
						DE	FENSIVE	ELINE						
(Tackles, Tackle Game vs. WKU	s-for-Lo	ss, Sacks) Cobble 0-0-0	Coleman DNP	Davis 0-0-0	Douglas 3-0-0	Dupree 3-0-0	Hatcher 3-0-0	Huguenin 0-0-0	T.Johnson 4-0-0	Paschal 4-0-0	Rumph 3-1-0	Z. Smith 5-1-1		
						L	INEBACK	ERS						
(Tackles, Tackle Game vs. WKU	es-for-Lo	ss, Sacks, P Brause DNP	ass Breakup Brown 4-1-0-0	s) Dunn 2-0-0-0	Forrest 1-0-0-0	Hendersor 10-0-0-0	McClain 7-0-0-0	McDuffen 1-0-0-0	Simpson 0-0-0-0	Williamson 14-0-0-0	ı			
						DEF	ENSIVE	BACKS						
(Tackles, Pass E Game vs. WKU	Breakup		Z. Blaylock DNP	Dixon 5-0-0	Faulkner 0-0-0	Hytchye 0-0-0	Lowery 6-0-0	Quinn DNP	Tiller 7-0-0	Willis 4-1-0				

GAME-BY-GAME STARTERS

Offensive Starters

WKU	<u>TE</u> Aumiller	<u>LT</u> Miller	<u>LG</u> Eatmon-Nared	<u>C</u> Myers	<u>RG</u> Mitchell	<u>RT</u> Swindle	<u>WR</u> D. Robinson	<u>WR</u> Collins	<u>WR</u> Blue	<u>RB</u> Sanders	<u>QB</u> Whitlow
Defensive	Starters										
	DE	DT	DT	<u>DE</u>	MLB	<u>WLB</u>	<u>SLB</u>	<u>CB</u>	<u>S</u>	<u>S</u>	<u>CB</u>
WKU	Dupree	Rumph	Cobble	Z. Smith	Williamson	Henderson	Brown	Willis	Lowery	Dixon	Tiller

WHEN WAS THE LAST TIME

KENTUCKY

Scored 40 points: 47 vs. Kent State, Sept. 8, 2012 Scored 50 points: 63 vs. Western Kentucky, Sept. 11, 2010 Shut Out an Opponent: vs. Miami (42-0), Sept. 5, 2009 Shut Out an Opponent in the 2nd half: vs. Samford, Nov. 17, 2012 Scored on first series: FG vs. WKU, Aug. 31, 2013 Scored a TD on first series: vs. Tennessee, Nov. 24, 2012 Had 25 First Downs: 28 vs. WKU, Sept. 15, 2012 Had 30 First Downs: 37 vs. Tennessee, Nov. 24, 2007 Had 250 yards rushing: 342 vs. Samford, Nov. 17, 2012 Had 300 yards rushing: 342 vs. Samford, Nov. 17, 2012 Had below 50 yards rushing: 41 vs. WKU, Sept. 15, 2012 Had 300 yards passing: 332 vs. WKU, Sept. 15, 2012 Had 400 yards passing: 430 vs. Tennessee, Nov. 24, 2007 Had below 50 yards passing: 15, vs. Tennessee, Nov. 26, 2011 Had 500 yards total offense: 539 vs. Kent State, Sept. 8, 2012 Had below 200 yards total offense: 179, at Missouri, Oct. 27, 2012 Held opp. below 100 yards rushing: -2 vs. Samford, Nov. 17, 2012 Held opp. below 50 yards rushing: -2 vs. Samford, Nov. 17, 2012 Held opp. below 100 yards passing: 87 at Missouri, Oct. 27, 2012 Held opp. below 50 yards passing: 15 vs. Western Kentucky, Sept. 27, 2008 Held opponent below 200 yards total offense: 102 vs. Samford, Nov. 17, 2012 Held opp. below 100 yards total offense: 91 vs. Vanderbilt, Nov. 16, 1996 Recorded a safety: vs. Kent State, Sept. 8, 2012 Recorded zero penalties: vs. Auburn, Oct. 17, 2009 Had a player with 30 rush attempts: 31 by Artose Pinner vs. Vanderbilt, Nov. 16, 2002 Had a player rush for 100 yards: 123 by Raymond Sanders vs. Samford, Nov. 17, 2012 Had a true freshman rush for 100 yards: 126 by Josh Clemons, vs. Central Michi gan, Sept. 10, 2011 Had a player rush for 200 yards: 224 by Artose Pinner vs. Vanderbilt, Nov. 16, 2002 Had 2 players rush for 100 yards: Randall Cobb (170) and Derrick Locke (145) vs. Vanderbilt, Nov. 13, 2010 Had a player with 3 rushing touchdowns: 3 by CoShik Williams vs. Charleston Southern, Nov. 6, 2010 Had a player with 50 pass attempts: 60 by Maxwell Smith, vs. WKU, Sept. 15, 2012 Had a player with 60 pass attempts: 60 by Maxwell Smith, vs. WKU, Sept. 15, 2012 Had a player with 30 pass completions: 37 by Maxwell Smith, vs. WKU, Sept. 15, 2012 Had a player with 300 passing yards: 332 by Maxwell Smith, vs. WKU, Sept. 15, 2012 Had 2 players pass for 100 yards: Jared Lorenzen (146) and Shane Boyd (140) vs. LSU, Oct. 13, 2001 Had a player with 3 or more touchdown passes: 4 by Maxwell Smith, vs. Kent State, Sept. 8, 2012 Had a player with 10 pass receptions: 10 by La'Rod King vs. Tennessee, Nov. 24, 2012 Had a player with 100 yards receiving: 100 by Aaron Boyd vs. Kent State, Sept. 8, 2012 Had 2 players with 100 yards receiving: 116 by Matt Roark and 102 by La'Rod King, vs. Ole Miss, Nov. 5, 2011 Had a player with 3 touchdown receptions: 3 by Dicky Lyons, Jr. vs. Florida, Oct. 20.2007 Had a player with 100 rushing and 100 receiving yards in the same game: Rafael Little (132 rushing, 114 receiving) vs. Vanderbilt, Nov. 11, 2006 Had a 100-vard rusher and a 100-vard receiver in the same game: Raymond Sanders (115 rushing), Aaron Boyd (100 receiving) Had a player score a TD by rushing and receiving in the same game: Jonathan George, vs. Kent State, Sept. 8, 2012 Had a player throw a TD pass and score a rushing and receiving TD in the same

game: Randall Cobb vs. Auburn, Oct. 9, 2010 Had a player throw a TD pass, score a receiving TD and score on a punt

- return for a TD in the same game: Randall Cobb vs. WKU, Sept. 11, 2010 Had a player return a kickoff for a TD: Derrick Locke (100 yards) vs. Louisville, Sept. 19, 2009 Had a player return a punt for a TD: Randall Cobb (50 yards) vs. WKU, Sept. 11, 2010 Had a player return an interception for a TD: Sam Maxwell (56 yards) vs. Ten nessee, Nov. 28, 2009 Had a player recover/return a fumble for a TD: Tristian Johnson (25 yards) vs. Samford, Nov. 17, 2012 Had two defensive TDs in the same game: Ashton Cobb (28 yards) and Myron Pryor (72 yards) vs. Louisville, Aug. 31, 2008 Had a player block a punt: DeMarcus Sweat vs. South Carolina, Sept. 30, 2012 Had a player block a field goal: Collins Ukwu at Florida, Sept. 22, 2012 Had a player block a PAT: Farrington Huguenin vs. Tennessee, Nov. 24, 2012 Had a player return a blocked FG for a TD: David Jones (57 yards) vs. Vanderbilt, Nov. 15, 2008 Had a player return a blocked punt for a TD: Andrew Hopewell (6 yards), vs. Arkansas, Nov. 1, 2006 Had a field goal of 50 yards or more: Craig McIntosh (50 yards) vs. Pittsburgh, Jan.8, 2011 Played an overtime game: Sept. 15, 2012 vs. WKU (10T) - (L, 32-31) Won an overtime game: Oct. 13, 2007 vs. LSU (3OT) - (W, 43-37) **OPPONENTS** Scored 40 points: 40 by Vanderbilt, Nov. 3, 2012 Scored 50 points: 54 by South Carolina, Oct. 8, 2011 Shut Out Kentucky: 0-40 by Vanderbilt, Nov. 3, 2012 Shut Out Kentucky in 2nd half: at Vanderbilt, Nov. 3, 2012 Rushed for 300 yards: 405 by Florida, Sept. 24, 2011 Passed for 300 yards: 427 by Georgia, Oct. 20, 2012 Had 500 yards of total offense: 504 by Georgia, Oct. 20, 2012 Recorded a safety: Louisville, Aug. 31, 2008 Blocked a Kentucky punt: vs. Louisville, Sept. 17, 2011 Blocked a Kentucky field goal: Florida, Sept. 25, 2010 Blocked a Kentucky PAT: Eastern Kentucky, Nov. 7, 2009 Had a player with 30 rush attempts: 34. Antonio Andrews (WKU). Sept. 15. 2012 Had a player with 100 yards rushing: 108 by Kendial Lawrence (MU), Oct. 27, 2012 Had a player with 200 yards rushing: 252 by Anthony Dixon (Mississippi State), Oct. 31, 2009 Had two players with 100 yards rushing: 108 by Senorise Perry and 105 by Jeremy Wright (Louisville), Sept. 2, 2012 Had a player with 40 pass attempts: 43, Spencer Keith (Kent State), Sept. 8, 2012 Had a player with 20 pass completions: 27, Brandon Doughty (WKU), Aug. 31, 2013 Had a player with 300 yards passing: 427, Aaron Murray (Georgia), Oct. 20, 2012 Had two players with 100 yards passing: 169 by Stephen Garcia and 105 by Chris Smelley (South Carolina), Oct. 11, 2008 Had a player with 10 pass receptions: 13, Harry Douglas (Louisville), Sept. 15, 2007 Had a player with 100 yards receiving: 188, Tavarres King and 103, Malcolm Mitchell (Georgia), Oct. 20, 2012 Had two players with 100 yards receiving: 188, Tavarres King and 103, Malcolm Mitchell (Georgia), Oct. 20, 2012 Had a player return a kickoff for a TD: Gabriel Chambers (Jacksonville State), 99 yards, Oct. 22, 2011 Had a player return a blocked FG for a TD: Neiko Thorpe (69 yards) vs. Auburn, Oct. 17. 2009 Had a player return a blocked punt for a TD: Chris Rainey (23 yards) vs. Florida, Sept. 26, 2009 Had a player return an interception for a TD: Jaylen Watkins (Florida), 26 yards, Sept. 22, 2012
 - Had a player return a fumble for a TD: E.J. Gaines (MU), 13 yards, Oct. 27, 2012

2013 SCORING DRIVE ANALYSIS

	KEN	ITUCKY GAN		IE SCORI					GAM	E-OPEN	IING	DRIVE	s
Game WKU WKU WKU WKU	Plays/Yards 9/36 4/75 4/64 11/62 8/59	<u>Time (Poss.)</u> 4:07 1:34 1:33 3:40 1:47	Qtr./Clock 1/4:35 2/12:47 2/3:55 4/9:52 4/1:37	Res. FG TD FG TD	Ma D. Robinson 3	<u>Scori</u> ansour 22 yd fie Whitlow 19 George 5 ansour 30 yd fi 34 yd pass fror	ing Play eld goal 9 yd run 5 yd run eld goal n Smith	Game WKU MU(OH) UofL UF USC BAMA MSU ASU MU VU UGA UT	U <u>Res/Pts</u> Punt/0	K <u>Yds.</u> 0		Oppon <u>Res/Pts.</u> TD/7	
								Totals/aj	pg 0/0	0/0		717	75/75
								SE	COND I	HALF C	PEN	ING DF	RIVES
										ΙK		Oppon	
								Game WKU MU(OH) UofL UF USC BAMA MSU ASU MU VU UGA UT	<u>Res/Pts</u> Punt/0	<u>Yds.</u> 34		Res/Pts. Punt/0	<u>Yds.</u> 8
								Totals/aj	pg 0/0	34/34		0/0	8/8
									GAME-I	BY- <u>gai</u>	NE U	k d <u>riv</u>	ES
									otal Drive				<u>to</u> <u>4</u> D
	KI	ENTUCKY TO						WKU MU(OH)	13	3	2	0 5	1 1-
<u>Yds.</u> 1-9	TD Drive		. <u>Time</u>)-00:59	<u>TDs</u>	Plays 1		TDs -	UofL					

	UT								
	Totals/	apg 0/0	34/34		0/0)	8/8	8	
		GAME-	BY-GAN	IE U	K DR	RIVI	ES		
	Game	Total Drive	<u>s TD</u>	FG	MFG	P	<u>T0</u>	<u>4DN</u>	1
	WKU	13	3	2	0	5	1	1-1	
	MU(OH)							
TDs	UofL								
<u>TDs</u> - - 2	UF								
-	USC								
2	BAMA								
- - 1 - - - - -	MSU								
-	ASU								
-	MU								
-	VU								
-	UGA								
-	UT								
-									
-	Totals	13	3	2	0	5	1	1-1	

	KENTUCKY TOUCHDOWN DRIVE ANALYSIS										
Yds.	TD	Drive	Poss. Time	<u>TDs</u>	<u>Plays</u>	<u>TDs</u>					
1-9	1	-	00:00-00:59	-	1	-					
10-19	1	-	01:00-01:59	3	2	-					
20-29	-	-	02:00-02:59	-	3	-					
30-39	1	-	03:00-03:59	-	4	2					
40-49	-	-	04:00-04:59	-	5	-					
50-59	-	1	05:00-05:59	-	6	-					
60-69	-	1	06:00-06:59	-	1	-					
70-79	-	1	07:00-07:59	-	8	1					
80-89		I	08:00-08:59	-	9	-					
90-99	-	-	09:00-09:59	-	10	-					
	-	-	10:00-10:59	-	11	-					
Total	3	3	11:00-11:59	-	12	-					
			12:00-12:59	-	13 14	-					
			13:00-13:59 14:00-14:59	-	14	-					
			15:00 - +	-	16	-					
			13.00	-	10	-					