

BYU Women's Basketball

Athletic Communications • 30 Smith Fieldhouse • Provo, Utah • 84602 801-422-8948 office • 801-422-0633 fax • website: www.byucougars.com

Women's Basketball Contact: Norma Collett • 801-422-4908 office • 801-372-0989 cell • email: norma _collett @byu.edu

BYU Women's Basketball - (03/3/12)
Game #31:BYU (24-6, 12-4) vs. either San Diego, Santa Clara or Portland

2011-12 SCHEDULE/Results

Date	Opponent	Time/Results
Nov. 3	Western Oregon, Exh	W 90-61
Nov. 4	Dixie State College, Exh	W 91-54
Nov. 11	Duke (BYUtv)	L 55-61
Nov. 14	@ Tulsa	W 64-61
Nov. 16	@ Kansas State	L 46-59
Nov. 19	@ Weber State	
Nov. 23	Wisconsin (BYUtv)	
Nov. 26	Eastern Washington (BYUtv)	W 77-58
Nov. 29	@ BYU-Hawaii	W 88-27
Dec. 1	vs. Arizona @ BYU-H	W 82-73
Dec. 3	vs. Syracuse @ BYU-H	W 83-59
Dec. 8	Southern Utah (BYUtv)	
Dec. 10	Utah (BYUtv)	W 63-58
Dec. 17	@ Utah State	W 73-65
Dec. 22	Nevada (BYUtv)	W 84-53
Dec. 31	@ St. Mary's*	L 48-54
Jan. 2	@ Portland*	W 79-53
Jan. 5	LMU* (BYUtv)	W 80-47
Jan. 7	@ San Francisco*	W 76-67
Jan. 12	Pepperdine* (BYUtv)	W 80-56
Jan. 14	@ San Diego*	
Jan. 19	@ LMU*	
Jan. 21	Portland* (BYUtv)	W 76-55
Jan. 25	@ Seattle University	W 69-57
Jan. 28	@ Santa Clara*	W 74-64
Feb. 2	@ Pepperdine*	L 49-61
Feb. 4	St. Mary's* (BYUtv)	
Feb. 9	Gonzaga* (BYUtv)	W 70-40
Feb. 16	San Francisco*(BYUtv)	
Feb. 18	San Diego* (BYUtv)	W 64-50
Feb. 23	Santa Clara* (BYUtv)	W 84-57
Feb. 25	@ Gonzaga*	L 60-77
Feb. 29-M	ar. 5 @ WCC Tournament	
Mar. 3	@ WCC Semifinal vs. SD/SCU/POR	
Mar. 5	@ WCC Championship vs	Noon

Home Games played at Marriott Center
All Times Local to Site *Indicates WCC Games

2011-12 BASKETBALL STAFF

Head Coach:	Jeff Judkins (Utah '78)
Office Phone:	
Best time to call:	
Assistant Coach:	Chris Boettcher (BYU, '94)
Office Phone:	
Email address:	chris_boettcher@byu.edu
Assistant Coach:	Melinda Bendall (BYU, '07)
Office Phone:	
Email address:	melinda_bendall@byu.edu
Assistant Coach:	Ray Stewart (UVU, '00)
Office Phone:	801-422-7682
Email address	ray_stewart@byu.edu
Dir. of Operations:	. Wendy Anae (CS Fullerton, '90)

IN WCC SEMIFINAL GAME

Game #30 - BYU	(24-5, 12-3) vs. San Diego/Santa Clara/Portland 3/3/12
Tip Off:	2:30 p.m., approx. PST
Arena:	Orleans Arena
Live TV:	BYUtv, Dave McCann & Steve Cleveland
Live Radio:	TY Brandenburg, BYU Radio, Sirius XM 143 & byuradio.org
Live Stats:	byucougars.com
Series History: (vs.	SD) BYU leads the series 3-0
Series History: (vs.	SCU) BYU leads the series 4-1
Series History: (vs.	POR) BYU leads the series 10-4

The BYU women's basketball team finished competing in its first season as a member of the West Coast Conference with a 24-6 overall record, a 12-4 mark in league play tied for second place in the league race with San Diego.

By virtue of their sweep over the Toreros, the Cougars earned the No. 2 seed at the 2012 Zappos.com WCC Championships, which will be played at the Orleans Arena in Las Vegas, Feb. 29 to Mar. 5.

BYU received a bye into the semifinals and will play on Saturday, Mar. 3, at approximately 2:30 p.m. PST. They will play the winner of the quarterfinal game between San Diego and either Santa Clara or Portland.

The winners of the semifinal games advance to the championship game on Monday, Mar. 5 at noon, PST. The title game will air live on ESPNU. The winner receives an automatic bid to the 2012 NCAA Tournament.

2011-12 BYU Probable Starters

No	. Name	Pos.	Ht.	Yr.	PPG	KPG
32	Dani Peterson	F	6-1	Sr	6.6	5.2
35	Kristen Riley	C	6-3	Sr	11.8	7.9
33	Haley Steed	G	5-4	Sr	8.8	4.9
04	Kim Parker	G	5-11	So	10.1	3.2
21	Lexi Eaton	G	5-10	Fr	10.2	3.0

2011-12 Bench Players

No. Name		Pos.	Ht.	Yr.	PPG	RPG
05	Jennifer Hamson	C	6-7	So	8.8	5.4
12	Stephanie Vermunt	G/F	6-0	So	6.6	2.3
02	Stephanie Rovetti	G	5-6	Fr/RS	2.5	1.0
11	Xojian Harry	G	5-11	Fr	2.5	0.6
41	Mórgan Bailey	F	6-2	Fr/RS	1.9	1.5
03	Ashley Garfield	G	5-11	Fr	2.0	1.1
10	Alexis Kaufusi	F	6-1	Jr	1.5	1.2
30	Kylie Brown^	G	5-7	Fr	0.8	0.1
14	Mackenzie Nielson	G/F	6-0	Fr	0.2	0.6
01	Sadi Dias	G	5-7	Fr	0.0	0.0
50	Valerie Nawahine^	G	5-7	Fr	0.0	0.5
55	Kari Ryser^	G	5-8	So	0.0	0.0

[^] Indicates walk-on for 2011-12.

Page 2

BYU 2011-12 Quick Facts University Information

Team Information

 2011-12 Overal Record:
 24-6, 12-4

 2010-11 Overal Record:
 25-9

 2010-11 MWC Record/Finish:
 15-1/1st

 Coach Judkins Overall Record:
 229-114/10

 Letterwinners R/L:
 7/4

 Starters R/L:
 2/3

 Newcomers:
 5

Roster Breakdown

Letterwinners Returning: (7)

Haley Hall – 5-4 Sr. G (8.5 ppg, 3.3 rpg)
Jennifer Hamson – 6-7 Fr. C (7.7 ppg, 5.1 rpg)
Alexis Kaufusi – 6-1 So. F (4.9 ppg, 2.8 rpg)
Kim Parker – 5-11 Fr. G (5.0 ppg, 2.5 rpg)
Dani Peterson – 6-1 Jr. F (4.0 ppg, 3.1 rpg)
Kristen Riley – 6-3 Sr. F (8.9 ppg, 5.4 rpg)
Stephanie Vermunt – 6-0 Fr. G/F (3.4 ppg, 1.5 rpg)

Letterwinners Lost: (4)

Marie Beck - 5-8 Sr. G (0.2 ppg, 0.4 rpg) Mindy Bonham – 5-10 Sr. G (13.0 ppg, 3.7 rpg) Jazmine Foreman - 5-5 Sr. G (5.9 ppg, 2.6 rpg) Coriann Fraughton - 5-5 Sr. G (11.5 ppg, 7.2 rpg)

Starters Returning: (2)

Haley Hall – 5-4 Sr. G (8.5 ppg, 3.3 rpg) Jennifer Hamson – 6-7 Fr. C (7.7 ppg, 5.1 rpg)

Starters Lost: (3)

Mindy Bonham – 5-10 Sr. G (13.0 ppg, 3.7 rpg) Jazmine Foreman - 5-5 Sr. G (5.9 ppg, 2.6 rpg) Coriann Fraughton - 5-5 Sr. G (11.5 ppg, 7.2 rpg)

Returning Redshirts: (2)

Morgan Bailey – 6-2 Fr. C, Orem, UT/Timpanogos HS Stephanie Rovetti – 5-6 Fr. G, Reno, NV/Reno HS

Newcomers: (5)

Sadi Dias - 5-7 Fr. G, St. George, UT/Pine View HS Lexi Eaton - 6-0 Fr. G/F, Mapleton, UT/Springville HS

Ashley Garfield - 5-11 Fr. G, Morgan, UT/Morgan HS Xojian Harry - 5-11 Fr. G, Bountiful, UT/Viewmont HS

MacKenzie Nielson - 6-0 Fr. F, Springville, UT/Springville HS

2011-12 TEAM SUMMARY

- ✓ Shooting from field: (.438, 789-1802)
- ✓ Shooting from 3-point line: (.347, 203-585)
- ✓ Shooting from free-throw line: (.737, 367-498)
- ✔ Average points per game: 71.6
- ✔ Average rebounds per game: 40.9
- ✓ Average assists per game: 19.3
- ✔ Average steals per game: 9.4
- ✓ Average blocks per game: 6.0
- ✓ Average turnovers per game: 16.0

2011-12 Player Summary

- ♦ Leading scorer: Senior Kristen Riley averages 11.8 points
- ♦ Leading rebounder: Riley averages 7.9 boards per game
- ♦ Assist & Steals leader: Senior Haley Steed 215 and 66 respectively.
- ♦Top blocker: Jennifer Hamson 73 total
- ♦Best field goal percentage: Hamson (.567, 93-164)
- ♦Best free throw percentage: Kim Parker (.850, 51-60)
- ♦Best 3-pt field goal percentage: Stephanie Vermunt (.478, 44-92)

TEAM CAPTAINS SELECTED

Seniors Haley Steed and Kristen Riley were chosen by their teammates as co-captians for the 2011-12 season. It marks Steed's fourth straight co-captain selection.

WINNINGEST COACH IN BYU HISTORY

□ BYU head coach Jeff Judkins became the all-time winningest coach in BYU women's basketball history, picking up his 220th career win when the Cougars defeated Pepperdine, 80-56, Jan. 12, 2012. Judkins' record on that night was 220-111 (.665) in his 11th season as head coach of the women's program. He passed former BYU coach Courtney Leishman (1977-89), who finished at BYU with a 219-124 (.638) record.

RECORD BREAKING PLAYERS

☐ Haley Steed has recorded 537 assists as of 02/26/12, which places her in second place all-time. She needs 76 to tie for first place with Valerie Cravens who dished out a career 613. With the 11 assists she dished out in the home game vs. Santa Clara she set the all-time season record for total assists with 207 and as of 2/26/12 her season total is at 214.

☐ Steed has 214 steals to date for eighth place all-time and needs 15 to tie for seventh place with Karina Zapata's career high 229. ☐ Steed has made 184 3-pointers as of 02/26/12 putting her in fourth place overall. She needs 20 to tie for third place with Cougar standout Kari Gallup.

☐ Kristen Riley has 81 blocks as of 02/26/12, placing her in fifth place all-time. She needs 44 to tie for fourth place with the 125 recorded by All-American Jill Adams.

☐ Riley has grabbed 715 rebounds as of 02/26/12, which puts her tied with Danielle Cheesman for sixth place all-time. She needs to grab 43 to tie with Lisa Rathbun for fifth place overall with 758.

AP Top 25 Poll, 2/27/12 - Week 16 Rk. School

- 1. Baylor (29-0)
- 2. Stanford (26-1)
- 3. Notre Dame (27-2)
- 4. Connecticut (26-3)
- 5. Duke (24-4)*
- 6. Maryland (25-4)
- 7. Miami, Fla. (25-4)
- 8. Delaware (26-1)
- |9. Penn State (23-5) |10. Kentucky (24-5)
- 11.Wisconsin-Green Bay (25-1)
- 12.Georgetown (22-6) 13. Tennessee (21-8)
- 14. Ohio State (24-5)
- |15. Georgia Tech (22-7)
- 16. Georgia (22-7)
- 17. Texas A&M (20-7)
- 18. St. John's (20-8)
- 19. St. Bonaventure (27-2)
- 20. Louisville (20-8)
- 21. Purdue (21-8)
- 22. Gonzaga (25-4)
- 23. Rutgers (20-8)
- 24. Nebraska (21-7)
- 25. South Caroline (21-8)

*Denotes BYU Opponent

player to reach 1,000 points in her career. She needs two to tie with Scarlett Overly's 1,022 points for 20th place in the prestigious 1,000 points club. ☐ Riley has played in a total of 126 games as of 2/26/12, which puts her in third place all-time. One more contest would put her tied in second place with Erin Thorn's 127 total career games played. ☐ As of 02/26/12, 6-7 sophomore center Jennifer Hamson has tallied 118 blocks for a fifth-place rank overall. She needs seven to tie for fourth place

 \square Riley has a total of 1,020 points as of 02/26/12, becoming BYU's 22nd

2011-12 Season Honors

Kristen Riley - WCC Player of the Year, All-Conference Team

Lexi Eaton - WCC Co-Newcomer of the Year, All-Freshman Team

Haley Steed - WCC All-Conference Team

all-time with the 125 recorded by Jill Adams.

Jennifer Hamson - Primetime Performers Weekly Honor Roll by CollegeSports360.com on 2/15/12.

Jennifer Hamson - Madness West Coast Women's Basketball Player of the Week by College Sports Madness on 2/13/12.

Jennifer Hamson - WCC All Academic Team

Kim Parker - WCC All Academic Team

Kim Parker - WCC Player of the Week, 2/13/12

Kim Parker - WCC Player of the Week, 12/5/11

Kristen Riley - WCC Player of the Month for January 2/8/12

Kristen Riley - WCC Player of the Week 1/30/12

USA Today ESPN Div. I Top 25 Coaches' Poll. 2/28/12 - Week 16 Rk. School

- 1. Baylor (30-0)
- 2. Stanford (26-1)
- 3. Notre Dame (28-2)
- 4.Connecticut (26-3)
- 5. Maryland (25-4)
- 6. Duke (24-4)*
- 7. Miami, Fla. (25-4)
- 8. Delaware (26-1)
- 9. Kentucky (24-5)
- 10. Tennessee (21-8)
- |11.Wisconsin-Green Bay (25-1)
- 12. Penn State (23-5)
- 13. Texas A&M (20-8)
- 14 .Georgetown (22-7)
- 15. Georgia (22-7)
- 16. Ohio State (24-5)
- 17. Louisville (21-8)
- 18. Georgia Tech (22-7)
- 19. Rutgers (21-8)
- 20. Gonzaga (25-4)*
- 21. St. Johns (21-8)
- 22. St. Bonaventure (27-2)
- 23. DePaul (21-9)
- 24. Nebraska (21-7)
- 25. Purdue (21-8)
- *Denotes BYU Opponent Receiving Votes:

Cougs Break Into Top 25

On Feb. 13, the Cougar team returned to the AP Top 25 at No. 23 after its 70-40 upset victory over Gonzaga on 2/9/12.

Entering the week of Feb. 6, BYU fell out of the top-25 AP Poll after the loss at Pepperdine on 2/2/12. However, they did receive 28 votes.

The week of Jan. 23 and with an 18-3, 7-1 mark the team broke into the AP Poll with a No. 23 ranking. They received votes 1 the week of 1/16/12 as well as the week of 12/26/11 when the Cougars were 11-2.

The week of 12/26/11 they also received one vote in the USA Today ESPN Coaches Poll. On Jan. 24 they got 5 votes in the USA Today ESPN Coaches Poll. In the poll for the week of Jan. 31 the team got 8 votes. In the poll released on Feb. 7 they got 4 votes and on Feb. 14 they had 18 votes.

LAST TIME IN THE POLLS

The last time that BYU was ranked in the polls was in the 2006-07 season.

On Monday, Nov. 13, 2006, the Cougars were ranked No. 24

On Friday, Nov. 17, 2006, the Cougars were ranked No. 18

On Wednesday, Nov. 27. 2006, the Cougars were ranked No. 23

On Saturday, Dec. 2, 2006, the Cougars were ranked No. 22

BYU Women's BASKETBALL

PAGE 4

2011-12 NCAA Ranking Summary - (as of	02/27/12)
Category -Team	Rank
Assists Per Game	2nd
Assist Turnovers Ratio	6th
Blocked Shots	10th
Field-Goal Percentage Defense	15th
Scoring Margin	18th
Field-Goal Percentage	20th
Won-Loss Percentage	24th
Three-Point Field Goals Per Game	28th
Three-Point Field Goal Percentage	31st
Scoring Offense	32nd
Rebound Margin	41st
Free-Throw Percentage	42nd
Category - Player	Rank
Assist Turnover Ratio - H. Steed	2nd
Assists Per Game - H. Steed	5th
Blocked Shots Per Game - J.Hamson	18th

2011-12 BYU record when	
Category	Record
BYU leads at the half	20-0
Opponent leads at the half	3-6
Score is tied at the half	1-0
Game goes into overtime	0-0
BYU shoots 50% or better	7-0
Opponnet shoots 50% or better	0-0
BYU makes five or more 3-pointers	20-3
Opponent makes five or more 3-pointers	9-3
BYU outrebounds opponent	17-3
Opponent outrebounds BYU	4-3
Rebounds are equal	3-0
BYU has 16 and under turnovers	14-2
Opponent has 16 and under turnovers	11-4
BYU has 17-20 turnovers	8-2
Opponent has 17-20 turnovers	6-2
BYU has more than 20 turnovers	2-2
Opponent has more than 20 turnovers	8-0

Double Doubles						
Player #5 Hamson	2011-12 14 pts/10 rbs vs. Portland, 1/21/12 10 pts/10 rbs vs. Nevada, 12/22/11	Career				
		16 pts/13 rbs @ TCU, 1/19/11				
#10 Kaufusi		12 pts/11 rbs vs. SUU, 11/24/09 10 pts/11 rbs vs. UNM, 1/27/10				
#32 Peterson	11 pts/13 rbs vs. Santa Clara, 2/23/ 14 pts/10 rbs vs. SY @ Laie, 12/3/11	12 same				
#33 Steed	11 pts/14 asts vs. Pepperdine, 1/12 12 pts/15 rbs vs. No. 8 Duke, 11/11/					
#35 Riley	17 pts/13 rbs vs. Santa Clara, 2/23/12 pts/13 rbs vs. San Diego, 2/18/1 16 pts/11 rbs vs. San Francisco, 2/1 11 pts/10 rbs vs. No. 18 Gonzaga, 2/15 pts/13 rbs @ Pepperdine, 2/2/12/17 pts/11 rbs @ Santa Clara, 1/28/16 pts/10 rbs @ Seattle, 1/25/12/22 pts/10 rbs @ LMU, 1/19/12/17 pts/11 rbs @ St. Mary's, 12/31/1/15 pts/12 rbs vs. AZ @ Laie, 12/1/1	2 16/12 16/9/12 2 12				

TEAM HIGHLIGHTS/NOTABLES (2011-12)

- ▶ Coach Judkins' record in home openers stands at 9-2 after the 55-61 loss to No. 8 Duke on 11/11/11.
- ▶ With the win over Pac-12 opponent and in-state rival Utah, coach Judkins improved his record against the Pac-12 to 13-7.
- ▶ In 20 of the 30 games played to date, the Cougars have outrebounded their opponents:

```
vs. Duke, 41-36
@ Tulsa, 41-38
@ Weber State, 43-36
vs. Eastern Washington, 49 -43
@ BYU-H, 46-34
vs. SUU, 54-49
@ Utah State, 45-30
vs. Nevada, 40-32
@ Portland, 45 -36
vs. LMU, 42-25
@ San Francisco, 41-33
vs. Pepperdine, 42-31
@ LMU, 38-28
vs. Portland, 42-37
@ Santa Clara, 43-32
@ Pepperdine, 36-34
vs. Gonzaga, 44-37
vs. San Francisco, 51-39
```

vs. San Diego, 44-36 vs. Santa Clara, 56-30

- ▶ In three of the 30 games played to date, the Cougars and their opponents finished the game tied in rebounds: vs. Utah 31 each, vs. Arizona both had 35 and vs. Syracuse with 36 a piece.
- ▶ In the home game vs. Saint Mary's on 2/4/12, the Cougars were outrebounded by eight, 43-35, just the seventh time on the year that an opponent grabbed more boards. In WCC play, there's been three other games when BYU has been outrebounded by a league team @ San Diego, 36-40, @ Saint Mary's, 31-43 and @ Gonzaga 38-34.
- ▶ In the assists category, BYU has dished out more than its opponents in all but one game. At Kansas State the assists were even at 11 each.
- ▶ There were 2,553 fans cheering on BYU in the game against No. 8 Duke, the largest home crowd since the Cougars played No. 1 UConn in the 2008-09 season.
- ▶ Team's best field goal percentage: .593, (35-59) vs. Nevada, 12/22/11.
- ▶ Team's best 3-pt field goal percentage: .524, (11-21) vs. Arizona, at Hukilau Inv., on 12/1/11.
- ▶ Team's best free throw percentage: .839, (26-31) at Weber State, 11/19/11. They made all five attempts in the game at Kansas State on 11/16/11.
- Most 3-pointers made: 11, three times: @ Portland, vs. Arizona and vs. Syracuse, at Hukilau Invitational.
- ▶ Most rebounds: 56 vs. Santa Clara, 02/23/12.
- ▶ Most assists: 30 vs. Santa Clara, 02/23/12.
- ▶ Most steals: 29 vs. BYU-Hawaii, at Hukilau Inv., on 11/29/11.
- ▶ Most blocked shots: 15 vs. Southern Utah, 12/8/11.
- ▶ Least number of turnovers: 7 vs. Utah, 12/10/11
- ▶ Four players score double figures in points: 6 times
 - vs. Syracuse on 12/3/11 at Hukilau Invitational Parker (22), Peterson (14), Eaton (10), Steed (10)
 - vs. Arizona on 12/1/11 at Hukilau Invitational Parker (25), Riley (15), Hamson (12), Steed (10)
 - @ Utah State on 12/17/11 Peterson (14), Eaton (12), Vermunt (12), Parker (11)
 - vs. Nevada on 12/22/11 Riley (17), Parker (11), Eaton (10), Hamson (10)
 - vs. Pepperdine on 1/12/12 Eaton (15), Hamson (13), Vermunt (12), Steed (11)
 - vs. San Diego on 2/18/12 Steed (14), Hamson (14), Riley (12), Eaton (11)
- ▶ Five players score in double figures: 2 times
 - at Santa Clara on 1/28/12 Riley (17), Hamson (16), Peterson (11), Parker (10), Eaton (10)
 - vs. Santa Clara on 2/23/12 Riley (17), Hamson (14), Vermunt (12), Peterson (11), Parker (11)

BYU Women's BASKETBALL Page 6

2011-12 BYU Numerical Roster

No.	Name	Pos.	Ht.	Cl.	Exp.	Hometown/Previous School
1	Sadi Dias	G	5-7	Fr	HS	St. George, UT/Pine View HS
2	Stephanie Rovetti	G	5-6	Fr/RS	HS	Reno, NV/Reno HS
3	Ashley Garfield	G	5-11	Fr	HS	Morgan, UT/Morgan HS
4	Kim Parker	G	5-11	So	1V	Heber City, UT/Wasatch HS
5	Jennifer Hamson	C	6-7	So	1V	Lindon, UT/Pleasant Grove HS
10	Alexis Kaufusi	F	6-1	Jr	2V	Provo, UT/Timpview HS
11	Xojian Harry	G	5-11	Fr	HS	Bountiful, UT/Viewmont & Woods Cross HS
12	Stephanie Vermunt	G/F	6-0	So	1V	Airdrie, Alberta, Canada/Bert Church HS
14	Mackenzie Nielson	F	6-0	Fr	HS	Springville, UT/Springville HS
21	Lexi Eaton	G/F	5-10	Fr	HS	Mapleton, UT/Springville HS
30	Kylie Brown^	G	5-7	Fr	HS	Grangeville, ID/Grangeville HS
32	Dani Peterson	F	6-1	Sr	3V	Salt Lake City, UT/Skyline HS
33	Haley Steed	G	5-4	Sr	3V	Syracuse, UT/Clearfield HS
35	Kristen Riley	C	6-3	Sr	3V	San Clemente, CA/San Clemente HS
41	Morgan Bailey	C	6-2	Fr/RS	HS	Orem, UT/Timpanogos HS
50	Valerie Nawahine^	G	5-7	Fr	HS	La Jolla, CA/Cathedral Catholic HS & La Jolla HS
55	Kari Ryser^	G	5-8	So	HS	Tarzana, CA/Calabasas HS

[^] Indicates Walk-Ons for 2011-12

Head Coach: Jeff Judkins

Assistant Coaches: Chris Boettcher, Melinda Bendall, Ray Stewart

Director of Basketball Operations: Wendy Anae

Athletic Trainer: Jaime Carpenter

PRONUNCIATION GUIDE

#1 - Sadi Dias (dee-ez)

#11 - Xojian Harry (zho-zhon)

#12 - Stephanie Vermunt (ver-muh-nt) # 30 - Kylie Brown (kye-lee)

#50 - Valerie Nawahine (nah-wha-hee-nay)

#55 - Kari Ryser (car-ee rise-er)

BYU Women's Basketball

Page 7



Head Coach: Jeff Judkins **Overall Record:** 229-114/10 **2011-12:** 24-6, 12-4

Head coach Jeff Judkins enters his 11th season at the helm of the BYU women's basketball program. Last season he guided the Cougar team to a 25-9, 15-1 record, clinching a third MWC Regular season title, and advancing to the Sweet Sixteen of the postseason WNIT. The

year marked his fifth 20-plus wins and the second best total wins in his 10-year tenure.

With the 15-1 conference record also came Judkins' third MWC Coach of the Year citation. Several players also received numerous honors from the league. Senior guard Mindy Bonham was named the MWC Defensive Player of the Year, while junior Kristen Riley garnered the Sixth Player of the Year award, marking the second straight time that a Cougar received that honor. Bonham was also named First Team All-MWC and made the All-Defensive Team. Teammate Coriann Fraughton was named Second Team All-MWC while co-captain Haley Hall picked up Third Team All-MWC accolades with Riley and senior guard Jazmine Foreman receiving Honorable Mention All-MWC. The team concluded the season with an 8-0 record at home finishing 14-2 overall in the Marriott Center

During the 2009-10 campaign he guided the Cougars to a 23-10 overall record, marking his fourth 20-plus season, his third best during his tenure. The team also finished second (11-5) in the MWC regular season race after being selected to finish fifth. During conference play, the team went 7-1 at home, and concluded the season with an 11-2 record in the Marriott Center.

Six players garnered 11 postseason MWC accolades. For the second straight year, junior Mindy Bonham was named to the All-MWC Second Team. She and teammate Jazmine Foreman were named to the All-Defensive Team. Junior Coriann Wood picked up the league's first ever Sixth Player of they Year award. Wood added her second conference citation being named Honorable Mention All-MWC. Co-captain Haley Hall, and forward Kristen Riley were also Honorable Mention All-MWC.

For the fifth time, the BYU team participated in the postseason WNIT as the automatic qualifier from the MWC. The team had an impressive run in the tournament, advancing to the quarterfinal round (Elite Eight) before losing to eventual champion California. After a 62-58 home victory over Pepperdine, BYU embarked on a six-day, three game schedule where they grabbed victories over ASU, and league foe Wyoming. The postseason appearance was the 12th overall for the school.

Judkins and his staff also guided the Cougar team to back-to-back NCAA tournament appearances in 2006 and 2007.

With the second youngest Division I women's basketball roster, he guided the 2008-09 squad to an 18-11, 8-8/t-fifth record with junior Mindy Bonham (Nielson) garnering two MWC honors on the All-Conference Third Team and on the All-Defensive Team. Graduating seniors and co-captains Shawnee Slade and Cassie King were named Honorable Mention All-MWC. King was also named to the CoSIDA ESPN The Magazine Academic District 8 University Second Team.

The Cougar team recorded back-to-back MWC Regular Season Titles in 2006 and 2007 with players Ambrosia Anderson and Dani Wright being named MWC Co-Players of the Year those same seasons.

During Judkins' fifth season, the 2005-06 campaign, the Cougar squad compiled its best finish in school history with a 26-6 record, clinched its first MWC regular season title since 1992 and received a no. 7 seed in the NCAA tournament, the highest seed for any BYU program.

For the first time since the 2002-03 season, the 2005-06 squad and its 13-1 record to start the year, broke into the women's basketball collegiate polls, ranked no. 23 by the AP Poll and the USA Today/ESPN/WBCA Coaches Poll. They would move up the poll to as high as 18 and 16 in the two respective polls, finishing the year at no. 20. In that same season Judkins picked up his 100th win, a 69-67 victory over CSU on Mar. 2, the same time the team clinched the league's regular season title.

Under Judkins tutelage the women's basketball program has had consistent success with four postseason appearances including three NCAA Championships, guiding the team to its first ever Sweet Sixteen finish in 2002. In 2005, the 19-11 team played in the first round of the WNIT.

Judkins has also coached two All-Americans in Erin Thorn and Ambrosia Anderson. Both have gone on to play in the WNBA. Thorn has been with the New York Liberty team for five years while Anderson completed one season with the Liberty team.

The longtime University of Utah coach and player came to Provo with a proven record of success dating back to his high school days at Highland High School in Salt Lake City. An all-state selection in basketball, football and baseball, Judkins went on to play for the University of Utah from 1974-78.

While playing at Utah, Judkins helped lead the Utes to one conference championship and two berths in the NCAA tournament. He was a second-team academic All-American and three-time District VII academic selection. He also earned three First Team All-WAC honors and was a member of the 1977 United States World Games team that captured the gold medal.

Judkins also played five years in the NBA for the Boston Celtics, Portland Trailblazers, Detroit Pistons and Utah Jazz. He was a second-round pick of the Celtics in 1978, the same year the Celtics selected Larry Bird with the sixth pick overall.

After his NBA career, he returned to Utah in 1989 and was an instrumental part of the program's success during his 10 years with the program, recruiting such players as Keith Van Horn, Andre Miller, Mike Doleac, Hanno Mottola, Alex Jensen, Trent Whiting, Garner Meads, Jeff Johnsen and Britton Johnsen.

Judkins, graduated from the University of Utah in 1978 with a degree in physical and health education.

He and his wife Mary Kaye are the parents of five children: Jessica Paul}, Jordan, Jenna {Whitney Neves}, Jaime { Matt Weeks}, Jaxson. They have two grandchildren.

Judkins Coaching Record						
School	Yrs.	Rec.	Postseason			
BYU	2001-02	24-9	NCAA Sweet 16			
BYU	2002-03	19-12	NCAA 1st Round			
BYU	2003-04	15-14	DNC			
BYU	2004-05	19-11	WNIT 1st Round			
BYU	2005-06	26-6	NCAA 2nd Round			
BYU	2006-07	23-10	NCAA 1st Round			
BYU	2007-08	13-16	DNC			
BYU	2008-09	18-11	DNC			
BYU	2009-10	23-10	WNIT Quarterfinals			
BYU	2010-11	25-9	WNIT Third Round			

2011-12 West Coast Conference

The BYU women's basketball team was selected to finish second in the 2011-12 West Coast Conference women's basketball regular season. The nine conference head coaches voted on the preseason poll. BYU begins its first season competing in the WCC. Senior center and co-captain Kristen Riley was named to the 2011-12 Preseason All-WCC Team.

2011-12 West Coast Conference Preseason Poll

Rk.	Team (1st Place votes)	Points
1.	Gonzaga (8)	64
2.	BYU (1)	52
3.	Pepperdine	50
4.	Loyola Marymount	36
5.	St. Mary's	34
6.	Portland	32
7.	San Diego	26
8.	Santa Clara	22
9.	San Francisco	8

2011-12 Preseason All-West Coast Conference Team

2011 12 1100000011 1111 1	tot coust conner	circo i cuii	
Player	School	Yr.	Pos.
Kristen Riley	BYU	Sr.	C
Dominique Conners	San Diego	Sr.	G
Alex Cowling	LMU	RSJr	G/F
Natalie Day	Portland	Sr.	G/F
Jazmine Jackson	Pepperdine	Sr	G
Katelan Redmon	Gonzaga	Sr.	G/F
Alyssa Shoji	Santa Člara	Sr.	G
Jasmine Smith	Saint Mary's	RS-Sr.	G
Kayla Standish	Gonzaga	Sr.	F
ReŽina TecleMariam	Portland	Sr.	G

	CC Women's Ba dings - as of 02/2	
Team	Conf. Games	All Games
Gonzaga	14-2	25-4
BYU	12-4	24-6
San Diego	12-4	21-7
St. Mary's	11-5	20-9
Pepperdine	8-8	13-14
Santa Clara	5-11	12-17
Portland	4-12	11-19
San Francisco	3-13	5-24
LMU	3-13	7-21

BYU in West Coast Conference Stats - as of 02/27/12 All Games/League Games

Team Stats						
Category	Avg.	Rank				
Scoring Offense	71.6/70.1	2nd/same				
Scoring Defense	56.1/56.2	2nd/same				
Scoring Margin	+15.5/+13.8	1st/2nd				
Free Throw %	.730/.751	2nd/1st				
Field Goal %	.439/.433	2nd/same				
Field Goal % Defense	.341/.332	2nd/1st				
3-Point FG %	.341/.343	3rd/same				
3-Point FG % Defense	.276/.283	1st/3rd				
Rebounding Offense	40.6/41.2	4th/3rd				
Rebounding Defense	36.0/35.1	3rd/same				
Rebounding Margin	+4.6/+6.1	4th/3rd				
Blocked Shots	6.0/6.5	1st/same				
Assists	19.0/18.8	1st/same				
Steals	9.5/8.1	4th/6th				
Turnover Margin	+2.2/+0.0	3rd/5th				
Assist/Turnover Ratio	1.2/same	1st/same				
Offensive Rebounds	13.2/12.6	4th/6thT				
Defensive Rebounds	27.4/28.6	1st/same				
Defensive Reb. %	.682/.702	3rd/2nd				
Offensive Reb. %	.362/.354	4th/5th				
3-Point FG Made	6.6/6.8	2nd/same				

	Individ	ual Stats	
Category	Player	Avg.	Rank
Scoring	Riley	11.6/14.4	14th/5th
	Parker	10.4/7.8	20th/30th
	Eaton	10.1/11.0	21st/16thT
	Hamson	8.9/9.9	25th/21st
	Steed	8.5/9.3	28th/23rd
Rebounding	Riley	7.8/9.3	4th/1st
	Hamson	5.2/5.9	16th/10thT
	Peterson	5.0/5.7	18th/12thT
	Steed	4.9/n-a	19th/n-a
Field Goal %	Hamson	.571/.565	1st/same
	Riley	.479/.506	5th/4th
	Eaton	.450/.468	8th/7th
Assists	Steed	7.0/7.8	1st/same
	Parker	3.1/3.1	5thT/7th
	Rilev	n-a/2.3	n-a/12th
Free Throw %	Hamson	.737/.735	14th/same
	Rilev	n-a/.755	n-a/12th
	Parker	n-a/.935	n-a/1st
Steals	Steed	2.1/2.3	5th/3rdT
3-Point FG %	Vermunt	.470/.367	1st/7th
	Parker	.308/n-a	15thT/n-a
	Rilev	n-a/.439	n-a/2nd
	Steed	n-a/.378	n-a/6th
3-Point FG Made	Parker	1.2/n-a	12th/n-a
	Steed	1.5/1.9	8th/4thT
	Vermunt	1.4/1.4	14th/10thT
Blocked Shots	Hamson	2.7/2.5	1st/same
	Peterson	1.0/0.9	6th/8th
	Riley	0.8/1.1	10th/5th
	Eaton	n-a/0.6	n-a/12thT
Assist/TO Ratio	Steed	2.6/same	2nd/3rd
	Parker	1.7/1.4	4th/same
Offensive Rebs.	Rilev	2.1/2.2	9th/9thT
	Hamson	2.0/2.3	13th/8thT
Defensive Rebs.	Riley	5.7/7.1	2nd/1st
2 3.3110170 1 (000.	Steed	4.2/3.8	8th/11th
	Peterson	3.6/4.1	15th/8thT
	Hamson	n-a/3.7	n-a/12thT

BYU Women's Basketball

PAGE 10

POSSIBLE SATURDAY SEMIFINAL OPPONENT

SAN DIEGO

BYU swept the series against San Diego.

First meeting: BYU 62, SD 53 - 1/14/12 @ San Diego

Team	FG-FGA %	3FG-3FGA %	FT-FTA %	Pts.	Reb.	A.	To.	B1.	St.
BYU	23-50 .460	5-16 .313	11-16 .688	62	36	15	17	9	10
SD	19-63 .302	2-17 .118	13-16 .875	53	40	6	15	0	8

Of Note

- Riley grabs game-high 13 rebounds
- Steed has game-high five assists
- Scorers Eaton (16), Peterson (10), Parker (10)

Second meeting: BYU 64, SD 50 - 2/18/12 in Provo

Team	FG-FGA %	3FG-3FGA %	FT-FTA %	Pts.	Reb.	Α.	To.	B1.	St.
BYU	21-58 .362	7-22 .318	15-21 .714	64	44	15	10	5	6
SD	19-57 .333	5-16 .313	7-8 .875	50	36	10	15	6	3

Of Note

- Riley gets double-double with 12 points and game-high 13 rebounds
- Steed has game-high five assists and three steals
- Scorers Steed (14), Hamson (14), Riley (12), Eaton (11)

SANTA CLARA

BYU swept the series against Santa Clara

First meeting: BYU 74, SCU 64 - 1/28/12 @ Santa Clara

Team	FG-FGA %	3FG-3FGA %	FT-FTA %	Pts.	Reb.	A.	To.	B1.	St.
BYU	25-63 .397	7-18 .389	17-22 .773	74	43	11	13	3	3
SCU	24-57 .421	5-23 .217	11-14 .786	64	32	8	16	2	4

Of Note

- Five players score in double figures Riley (17), Hamson (16), Peterson (11), Parker (10), Eaton (10)
- Riley picks up double-double with 17 points and a team-best 11 rebounds
- · Steed dishes out a game-high five assists
- Hamson and Parker are perfect at the free-throw line

Second meeting: BYU 84, SCU 57 - 2/23/12 in Provo

Team	FG-FGA %	3FG-3FGA %	FT-FTA %	Pts.	Reb.	A.	To.	B1.	St.
BYU	32-68 .471	8-19 .421	12-13 .923	84	56	30	18	6	8
SCU	17-61 .279	8-23 .348	15-23 .642	57	30	11	11	3	10

Of Note

- The 56 rebounds are the most on the year to date
- The 30 assists are the most on the year to date
- Five players score in double figures Riley (17), Hamson (14), Vermunt (12), Peterson (11), Parker (11)
- Riley records double-double with a game-high 17 points and 10 rebounds
- Peterson records double-double with 11 points and a game best 13 rebounds
- Steed dishes out a team high 11 assists, which tied for second best on the year

PORTLAND

BYU swept the series against Portland

First meeting: BYU 79, POR 53 - 1/02/12 @ Portland

Team	FG-FGA %	3FG-3FGA %	FT-FTA %	Pts.	Reb.	Α.	To.	B1.	St.
BYU	27-67 .403	11-28 .393	14-17 .824	79	45	16	17	14	6
POR	18-59 .305	3-10 .300	14-21 .667	53	36	12	17	2	7

Of Note

- Riley scores a game-high 19 points and nine rebounds, which tied for game highs
- Eaton scores in double digits with 11
- Peterson ties for game highs on the glass grabbing nine boards
- Steed dishes out a team best five assists and game-high three steals

Second meeting: BYU 76, POR 55 - 1/21/12 in Provo

Team	FG-FGA %	3FG-3FGA %	FT-FTA %	Pts.	Reb.	A.	To.	B1 .	St.
BYU	29-68 .426	9-24 .375	9-13 .692	76	42	24	10	6	12
POR	18-54 .333	6-19 .316	13-16 .813	55	37	10	18	3	6

Of Note

- Three score in double digits Eaton (16), Hamson (14), Parker (13)
- Hamson picks up double-double with 14 points and game high 10 rebounds to go along with game-high four blocks
- Steed dishes out a game-high 10 assists for the third most on the season

WHAT'S NEXT

A win in the semifinals would send the No. 2 seed Cougars into the title game of the West Coast Conference tournament on Monday, Mar. 5. The winner receives an automatic bid into the 2012 NCAA Tournament.

PLAYER BIOS

Sadi Dias Guard 5-7, Freshman St. George, UT - Pine View HS #1



AT BYU

FRESHMAN - (2011-12):

⇒ Has played in 10 games to date including her first collegiate game vs. Wisconsin. ⇒ Picked up one assist and one steal in 10 minutes of action vs. BYU-Hawaii.

Before BYU

Four-year letterwinner in basketball ... three-time team MVP (2009, 2010, 2011) ... three-time Dixie State Tournament All-Star (2009, 2010, 2011) ... McDonald's All-America Nominee ... senior season averaged 17.0 ppg, 2.6 three-pointers, 7.0 assists and 4.5 spg ... played club basketball for Salt Lake Metro ... as a freshman was team's leading scorer ... four-year letterwinner in soccer ... four-time team MVP (2008, 2009, 2010, 2011) ... two-time First Team All-State ... three-time leading scorer (2009. 2010, 2011)

Personal

Parents are Rob and Sherri ... has three brothers and one sister.

				Dias Stats						
Yr	G/GS	FG-FGA %	3FG-3FGA %	FT-FTA %	Pts.	Reb.	A.	To.	Bl.	St.
12	10/0	0-7 .000	0-6 .000	0-0 .000	0	0	1	6	0	3
П										

BYU Women's Basketball

PAGE 13

Stephanie Rovetti Guard 5-6, Freshman/RS Reno, NV - Reno HS #2



FRESHMAN (2011-12) -

- ⇒Played four minutes scoring eight points while grabbing three rebounds in the road game at Seattle University.
- ⇒ Tallied seven points in 12 minutes of action in the game at San Francisco.
- ⇒Came off the bench in the game vs. Nevada to record six points, grab three rebounds, two assists and three steals in 13 minutes of action.
- \Rightarrow Was perfect from the free throw line going 8-8 while picking up season highs in rebounds with four, in assists with four and in steals with four in the home game vs. SUU on 12/8/11.
- ⇒Recorded her first ever double figure game with 12 points at Tulsa while going (8-10) from the free throw line, also grabbed two rebounds, dished out three assists and had two steals.
- ⇒Has seen playing time in 29 of the 30 games to date.

FRESHMAN (2010--11) - Redshirt

Before BYU: Four-year letterwinner in basketball ... 2009-10 Player of the Year ... team captain ... Northern Nevada Player of the Year ... First Team all-league ... First Team all-region ... First Team all-state ... McDonald's All-American nominee ... helped guide her team to the finals of the state championships as a sophomore ... in her junior year the team advanced to the semifinals of the state championships ... National Honor Society ... Academic Honors Diploma ... played for the Nevada Basketball Academy ... three-year letterwinner in track and field ... holds four school records for track (100m, 200m, 4x100m relay, 4x200m relay) ... 2008 Nevada Runner of the Year ... second in state in 100m and 200m ... all-state in the 100m and 200m ... First Team all-league ... First Team all-region.

Personal: Parents are David and Diana ... born in Reno, NV ... has one brother and three sisters ... sister Morgan plays on the BYU Rugby Team and was on the U20 Women's National Rugby Team.

RovettiSeason HighsCareer HighsPoints:12 @ Tulsa, 11/14/11sameRebounds:4 vs. SUU, 12/8/11same

3-PT FG's made:

Assists: 4 vs. SUU, 12/8/11 same

Blocks:

Steals: 4 vs. SUU, 12/8/11 same

						Rovetti Stats					
St.	Bl.	To.	A.	Reb.	Pts.	FT-FTA %	%	3FG-3FGA	FG-FGA %	G/GS	Yr
19	1	34	28	29	73	39-52 .750		0-3 .000	17-38 .447	29/0	12

PAGE

Ashley Garfield Guard 5-11, Freshman Morgan, UT - Morgan HS #3



FRESHMAN - (2011-12):

- ⇒Was perfect from the free throw line going 4-for-4 in the home game vs. Gonzaga.
- ⇒Scored a season and career high in points with eight in the home game vs. Saint Mary's.
- Dished out season highs and career bests in assists with four vs. SUU while tying her season high in rebounds with four.
- ⇒Has played in 25 games to date.
- ⇒Picked up season and career highs in points and rebounds with seven and four respectively vs. BYU-H.
- ⇒Scored five points, had one rebound and one assist in eight minutes of playing time at Weber State.
- ⇒Saw five minutes of action in her first collegiate game at Tulsa on 11/14/11.

Before BYU

Four-year letterwinner in basketball ... team captain senior year ... two-time region MVP ... First-Team All-Region, 2009 ... All-Area Honorable Mention, 2008 ... three-time Deseret News First Team All-State (2009-2011) ... three-time Salt Lake Tribune First Team All-State (2009-2011) ... Ogden Standard Examiner First Team All-State in 2009 ... McDonald's All-American nominee, 2011 ... played club basketball with Salt Lake Metro ... four-year letterwinner in volleyball ... First-Team All-State, 2008 ... two-time Deseret News 3A MVP (2009, 2010) ... two-time Salt Lake Tribune 3A MVP (2009, 2010) ... two-time Region MVP (2009, 2010) ... Utah Gatorade Player of the Year, 2010 ... Ogden Standard Examiner All-Area MVP, 2010 ... letterwinner winner in track & field ... In 2011 finished third in the javelin, sixth in long jump and in the 200m dash, placed eighth in 400m dash ... Academic All-State (2010-11) ... four-time high honor roll (2008-2011) ... National Honor Society President (2010-11).

Personal

Parents are Doug and Kathy ... has one brother and one sister

Garfield Season Highs Career Highs

Points:8 vs.Saint Mary's, 12/4/12sameRebounds:4 vs. SUU, 12/8/11, once moresame

3-PT FG's made:

Assists: 4 vs. SUU, 12/8/11 same

Blocks: Steals:

					Garfield Stats						
Yr	G/GS	FG-FGA %	3FG-3FGA	%	FT-FTA %	Pts.	Reb.	A.	To.	Bl.	St.
12	25/0	13-31 .419	3-8 .375		22-30 .733	51	27	18	11	3	7

Kim Parker Guard 5-10, Sophomore Heber City, UT - Wasatch HS #4



At BYU

SOPHOMORE - (2011-12):

⇒Tallied 11 points for her seventh double digit outing in points of the year, the 22nd overall while dishing out six assists and getting one steal in the home game vs. Santa Clara.

- ⇒Tied her season high in rebounds with six in the home game vs. San Diego.
- ⇒Named WCC Player of the Week on Feb 13 for her performance in the home game vs. No. 18 Gonzaga where she led all scorers in points with 16 for her sixth double figure contest in league play, the 16th this year and the 21st of her career while also grabbing five rebounds, one steal, dished out four assists and was perfect at the free throw line going 3-for-3.
- ⇒Had a career-and season-high five steals in the home game vs. Saint Mary's.
- ⇒Was the fourth of five player in double figures in points for the Cougars with 10 in the road game at Santa Clara while going 6-for-6 from the charity stripe, the double digit points are the 15th on the season, the 20th overall and the third straight.
- ⇒Put up 15 points against Seattle University recording her 14th season and 19th overall double figure game.
- ⇒Was one of three players tallying double digits in points with 13 in the home game vs. Portland marking her 13th double figure outing of the year and the 18th of her career.
- ⇒Tied her season and career bests in assists with six in the road game at LMU.
- ⇒Tied her season and career bests in steals with four in the home game vs. Pepperdine.
- ⇒Tied her career high in 3-pointers made with three in the game at Utah State.
- ⇒Named WCC Player of the Week for Dec. 5 after guiding BYU to win the 2011 Hukilau Invitational with wins over BYU-H, Arizona and Syracuse, for the week she totalled 64 points, 14 rebounds and dished out 15 assists.
- ⇒Picked up season and career highs in points with 25 vs. Arizona on 12/1/11 at the Hukilau Invitational.
- ⇒Started her first ever collegiate game vs. No. 8 Duke leading the BYU effort with 14 points, six rebounds, two assists and two steals.

PLAYER SUMMARY: Enters her second season with plenty of experience after playing in every game her freshman year averaging 15 minutes of playing time ... had the team's second best 3-pt field goal percentage and the third best 3-pt field goals made ... has recorded five double figure contests.

Parker Season Highs

Points: 25 vs. Arizona @ Hukilau Inv. 12/1/11

Rebounds: 6 vs. San Diego, 02/18/12, once more 7 vs. No

3-PT FG's made:3 vs. Utah State, 12/17/11 **Assists:**6 @ LMU, 1/19/12, twice more **Blocks:**2 vs. Arizona @ Hukilau Inv. 12/1/11

Steals: 5 vs. Saint Mary's, 2/04/12 same

Career Highs same

7 vs. Northwestern, 11/27/10

same, twice more same, three more same, once more

			Parker Stats					
Yr G/GS	FG-FGA %	3FG-3FGA %	FT-FTA %	Pts.	Reb. A	l. To.	Bl.	St.
10 8/0	8-19 .421	4-11 .364	4-7 .571	24	18	5 10	- 1	5
11 33/0	54-131 .412	31-79 .392	26-31 .839	165	83 49	9 35	4	24
12 30/30	105-269 .390	41-137 .299	51-60 .850	302	96 93	3 57	12	42

www.byucougars.com

BYU Women's Basketball

PAGE 16

Jennifer Hamson Center 6-7, Sophomore Lindon, UT - Pleasant Grove HS #5



At BYU

SOPHOMORE - (2011-12):

⇒For the second straight time put up double figures in points with 14 in the home game vs. Santa Clara recording her 11th double digit outing in points on the year, the 21st of her career going four-for-four at the free throw line while grabbing six rebounds, dishing out one assist, one block and one steal.

⇒Had a team-best three blocks in the home game vs. San Diego.

⇒Recorded a season-high 18 points to tie her career best while also grabbing nine rebounds and three blocks in the home game vs. Saint Mary's, the points mare the eight double digit contest of the year and the 18th of her career.

⇒Tied her season best in blocks with five in the road game at Pepperdine to go along with her five points and two rebounds. ⇒Had game highs in blocks with six for season bests in that category to go along with her nine points and seven rebounds in the road game at Seattle University.

⇒Picked up her third double double of her career and the second on the season with 14 points and 10 rebounds in the home game vs. Portland. She scored 10 straight points in the first half before finishing with 14 for new season highs while marking the sixth time scoring in double figures this season and the 16th overall.

⇒Tied her season bests in blocks with five in the home game vs. Pepperdine while playing just 19 minutes, the points were the fifth double digit outing of the year and 15th overall.

⇒Came off the bench scoring eight points and grabbing game highs in rebounds with seven in the road game at San Francisco.

⇒Came off the bench to record her first double double of the season and the second of her career with 10 points and 10 rebounds vs. Nevada.

 \rightleftharpoons Tied her season high in rebounds grabbing a team high seven vs. SUU on 12/8/11 while picking up season bests in blocks with five for team and game highs.

⇒Recorded her third double figure game of the year and 12th overall with 12 points vs. Arizona at the Hukilau Invitational.

⇒Came off the bench playing 11 minutes picking up one steal and one block in the home game vs. No. 8 Duke.

PLAYER SUMMARY: Begins her second year with the women's basketball program ... a dual sport student-athletes who also plays on the women's volleyball team ... started in all conference games last season ... comes into the year with the team's best field goal percentage (.559, 90-161) and has the most blocks with 45 ... recorded 10 double figures contests and one double double ... averaged 15 minutes of playing time.

Hamson Season Highs
Points: 18 vs. Saint Mary's, 2/04/12
Rebounds: 10 vs. Portland, 1/21/12, once more

3-PT FG's made:

Assists:

Blocks: 5 @ Pepperdine, 2/2/12, twice more **Steals:**

Career Highs same, once more 13 @ TCU, 01/19/11

1 vs. Weber State, 12/11/10 9 @ UNLV, 2/5/11 1 @ Air Force, 01/08/11

			Hamson Stats					
Yr G/GS	FG-FGA %	3FG-3FGA %	FT-FTA %	Pts.	Reb. A.	To.	Bl.	St.
11 30/20	90-161 .559	0-0 .000	51-69 .739	231	154 4	27	45	7
12 28/0	93-164 .567	0-1 .000	61-82 .744	247	150 14	26	73	17

BYU Women's Basketball

PAGE 17

Alexis Kaufusi Forward/Center 6-1, Junior Provo, UT - Timpview HS #10



At BYU

JUNIOR - (2011-12):

- ⇒Grabbed four rebounds for season highs in the game at Portland.
- ⇒Played six minutes tallying six points in the home game vs. Nevada which tie for season highs.
- \Rightarrow Tied for career bests in assists and in steals with two each vs. SUU on 12/8/11, both were also season highs.
- ⇒Has played in 19 games to date averaging 5.3 minutes of action.
- ⇒Picked up season highs in points with six vs. Eastern Washington on 11/26/11.
- ⇒Played six minutes scoring two points and grabbing one rebound at Weber State.
- ⇒Came off the bench playing four minutes recording one assist in the home opener vs. No. 8 Duke.

PLAYER SUMMARY - Returns to the Cougar lineup after missing the second half of last year's MWC schedule when she was diagnosed with cancer ... has recorded 11 double figure games ... averaged nearly 10 minutes of playing time.

Kaufusi Season Highs

Points: 6 vs. East. Washington, 11/26/11

Rebounds: 4 @ Portland, 1/2/12

3-PT FG's made:

Assists: 2 vs. SUU, 12/8/11 **Blocks:** 2 vs. SUU, 12/8/11

Steals:

Career Highs

14 @ Cal 3/27/10, three more

11 vs. New Mexico, 1/27/10, once more

same, once more same, three more

				Kaufusi Stats						
Yr	G/GS	FG-FGA %	3FG-3FGA %	FT-FTA %	Pts.	Reb.	A.	To.	Bl.	St.
10	33/0	94-194 .485	1-1 1.000	39-66 .591	228	150	9	65	15	12
11	20/0	42-91 .462	0-0 .000	14-25 .560	98	56	5	23	2	3
12	19/0	13-30 .433	0-0 .000	2-4 .500	28	23	6	15	3	1

#11

Xojian Harry Guard 5-11, Freshman Bountiful, UT - Viewmont & Woods Cross HS

AT BYU

FRESHMAN - (2011-12):

- ⇒Played eight minutes recording one rebound and two steals for season bests in that category in the road game at Seattle University.
- ⇒Made two 3-pointers in the game at Portland finishing with eight points.
- ⇒Scored six points, grabbed two rebounds and dished out one assist in the home game vs. Nevada.
- ⇒Has played in all games, grabbing three boards at BYU-H on 11/29/11 for season and career highs.
- ⇒Picked up season highs in points with nine vs. Wisconsin.
- ⇒Played in her first ever collegiate game scoring eight points and dishing out one assist in 11 minutes in the home game vs. No. 8 Duke.



Four-year letterwinner in basketball ... two-time team MVP (2010, 2011) ... Offensive MVP, 2009 ... two-time All-Region Team (2010, 2011) ... Davis County Clipper Athlete of the Year, 2010 ... two-time First Team All-State (2010, 2011) ... McDonald's All-America Nominee ... played club basketball for Utah Flight ... three-year letterwinner in volleyball ... Third Team All-State, 2011 ... All-Region, 2009 ... three-year letterwinner in track ... state champ in 4x100m relay, 2009 ... First Team All-State ... long jump region champ, 2009 ... two-year letterwinner in softball ... Hit For the Cycle, 2008 ... two-time All-State Honorable Mention (2008, 2009) ... Academic All-State in volleyball and basketball ... graduated with High Honors ... National Honor Society.

Personal

Parents are Carl and Susan ... has three brothers and one sister.

Harry	Season Highs	Career Highs
Points:	9 vs. Wisconsin, 11/23/11	same
Rebounds:	3 @ BYU-H, 11/29/11	same
3-PT FG's made:	2 @ Portland, 1/2/12	same
Assists:	1 vs. Nevada, 12/22/11, once more	same
Blocks:		
Steals:	2 @ Seattle Univ.,1/25/12	same

				Harry Stats						
Yr	G/GS	FG-FGA %	3FG-3FGA %	FT-FTA %	Pts.	Reb.	A.	To.	Bl.	St.
12	30/0	31-78 .397	10-37 .270	3-7 .429	75	19	6	14	3	14

I Ac

Stephanie Vermunt Guard/Forward 6-0, Sophomore Airdrie, Alberta, Canada - Bert Church HS #12



SOPHOMORE - (2011-12):

⇒Tallied her sixth season double figure game in points the ninth in her career with 12 in the home game vs. Santa Clara, all of her points were from behind the arc, also grabbed three rebounds and three assists.

⇒Went 3-of 4 in the first half from three-point range to lead the Cougars with nine points at the end of the

first half at Seattle Univ., finishing the game with 14 points going 4-of-5 from three point range for her fifth double figure game this year and the eighth overall, the points tied her season bests.

⇒Tied her season and career bests in assists with four in the road game at San Diego.

⇒Recorded 12 points off the bench in the home game vs. Pepperdine while shooting a perfect 3-for-3 from beyond the arc for her fourth double digit game of the year, the seventh overall.

⇒Tied her season high in rebounds grabbing four in the home game vs. LMU.

⇒Came off the bench to score 12 points at Utah State for her third double figure outing of the year and the sixth overall while tying for the second time this year her career high in 3-pointers made with four.

⇒Set a season high of four 3-pointers, tying her career high from last season in the home game vs. Utah, was also perfect 4-for-4 from beyond the arc, and recorded season highs in points with 14 for her second double digit outing of the year and the fifth of her career.

⇒Picked up her first double figure contest of the season and her fourth overall with 10 points vs. Wisconsin while grabbing three rebounds, dishing out two assists and recording one block.

PLAYER SUMMARY - Begins her second year with the BYU program after a redshirt season followed by significant playing time her freshman year seeing action in a total of 29 contests ... has tallied three double figure contests.

Vermunt Season Highs

Points: 14 @ Seattle Univ., 1/25/12, once more

 Rebounds:
 4 vs. LMU, 01/05/12, twice more

 3-PT FG's made:
 4 @ Utah State, 12/17/11, once more

 Assists:
 4 @ San Diego, 1/14/12, once more

Blocks:

Steals: 3 @ Weber St., 11/19/11

Career Highs

17 vs. Washington, 11/20/10

7 vs. USU, 11/23/10 same, twice more

same

same

				Vermunt Stats						
Yr	G/GS	FG-FGA %	3FG-3FGA %	FT-FTA %	Pts.	Reb.	A.	To.	Bl.	St.
10	Redshirt									
11	29/0	35-118 .297	18-68 .265	12-22 .545	100	43	11	21	4	11
12	30/0	74-167 .443	44-92 .478	7-12 .583	199	69	34	26	8	13

BYU Women's Basketball **PAGE 20**

Mackenzie Nielson Forward 6-0, Freshman Springville, UT - Springville HS #14



AT BYU

FRESHMAN - (2011-12):

⇒Scored two points vs. SUU on 12/8/11 and recorded one steal.

⇒ Has seen action in 13 games to date playing in her first collegiate game at Weber State.

Before BYU

Four-year letterwinner in basketball ... team captain, 2011 ... Deseret News First Team All-Region, 2011 ... Daily Herald All-Valley Team, 2011 ... team was region champs twice (2010, 2011) ... Salt Lake Tribune First Team All-State, 2011 ... Deseret News Third Team All-State, 2011 ... Deseret News 4A All-Tournament Team, 2011 ... UWBCA Senior All-Star ... played club basketball with Salt Lake Metro ... 2009 Elite Travel Team ... three-year letterwinner in volleyball ... her senior year was on High Honor Roll, National Honor Society and was named Academic All-State.

Personal

Parents are Todd and Janice ... Has two brothers and three sisters.

Nielson **Points:**

Season Highs 2 vs. SUU, 12/8/11 **Career Highs**

same

Rebounds: 3-PT FG's made:

Assists: Blocks:

Steals: 1 vs. SUU, 12/8/11

same

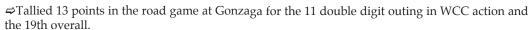
			Nielson Stats					
Yr G/GS	FG-FGA %	3FG-3FGA %	FT-FTA %	Pts.	Reb.	A.	To.	Bl. St.
12 13/0	1-8 .125	0-0 .000	0-1 .000	2	8	0	1	1 3

PAGE **21**

Lexi Eaton Guard 5-10, Freshman Mapleton, UT - Springville HS #21



FRESHMAN - (2011-12):



⇒Grabbed a season best eight rebounds in the home game vs. Santa Clara.

⇒Had game highs in points with 16 in the home game vs. Portland for her seventh consecutive contest scoring in double figures in this year's WCC race, the points are the 15th double figure outing of the season and tie for career highs while the five assists are career highs in that category.

⇒Recorded four steals for career bests in the home game vs. Nevada.

⇒Dished out three assists vs. Utah tying her career high in that category.

⇒Picked up her sixth double figure game of the year and her career with 10 vs. Syracuse at the Hukilau Invitational on 12/3/11.

⇒Led the team effort in the road game at Kansas State with 16 points while going perfect from the charity stripe (4-4), the points were season and career highs, also grabbed five boards for season and career highs in that category.

⇒Started her first ever collegiate game vs. No. 8 Duke in the team's home opener contributing 10 points while also grabbing two rebounds and dishing out two assists.

Before BYU

Four-year letterwinner in basketball ... two-time Female Athlete of the Year (2010, 2011) ... all-time leading scorer at high school with 1, 697 career points ... state's leading scorer (2010, 2011) ... Nebo School District Female Athlete of the Year ... Nebo School District Award of Athletic Excellence ... two-time Region MVP ... First Team All-Region, 2009 ... All-Region, 2008 ... two-time Utah Gatorade Player of the Year (2010, 2011) ... two-time Salt Lake Tribune Female Athlete of the Year (2010, 2011) ... two-time Salt Lake Tribune 4A MVP (2010, 2011) ... Deseret News 4A MVP, 2011 ... two-time Utah Valley Player of the Year (2010, 2011) ... two-time state tournament MVP (2010, 2011) ... First-Team All-State, 2009 ... State All-Tournament Team, 2009 ... All-Valley Team, 2009 ... All-State Honorable Mention, 2008 ... Parade All-American, 2011 ... McDonald's All-American Nominee, 2011 ... ESPN Rise Underclass All-America Team, 2010 ... Sporting News College Basketball All-America Team, 2010 ... played club basketball with Salt Lake Metro ... four-year letterwinner in soccer ... two-time First Team All-State (2010, 2011) ... leading scorer in 4A (2.0 gpg), 2011 ... two-time Utah Valley Offensive Player of the Year (2010, 2011) ... Second Team All-State, 2009 ... Honorable Mention All-State, 2008 ... four-year letterwinner in track ... Third highest jump in the nation (5'10.5"), 2011 ... high jump state champion, 2011 ... holds school record in high jump, 4x100m relay and 4x400m relay ... three-time First Team All-State (2009, 2010, 2011) ... two-time third place in state high jump (2008, 2010) ... second place state high jump (2008, 2009, 2010) ... two-time team was region champs (2010, 2011) ... two-time 4x100m relay state champs (2010, 2011) ... four-time High Honors Roll (2008-2011).

Personal

Parents are Alan and Aleisa ... has six siblings.

Eaton Season Highs Career Highs **Points:** 16 vs. Portland, 1/21/12, twice more same **Rebounds:** 8 vs. Santa Clara, 2/23/12 same 3-PT FG's made: 2 @ USF, 1/7/12, once more same, once more **Assists:** 5 vs. Portland, 1/21/12 same **Blocks:** 2 vs. Pepperdine, 1/12/12 same **Steals:** 4 vs. Nevada, 12/22/11 same

Yr G/GS FG-FGA % FT-FTA % Pts. Reb. A. To. Bl. St. 12 30/30 115-253 .455 18-54 .333 57-72 .792 305 89 57 83 12 34				Eaton Stats						
12 30/30 115-253 .455 18-54 .333 57-72 .792 305 89 57 83 12 34	Yr G/GS	FG-FGA %	3FG-3FGA %	FT-FTA %	Pts.	Reb.	A.	To.	Bl.	St.
	12 30/30	115-253 .455	18-54 .333	57-72 .792	305	89	57	83	12	34
	,									

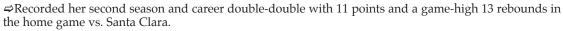
PAGE 22

Dani Peterson Forward 6-1, Senior Salt Lake City, UT - Skyline HS #32



Steals:

SENIOR - (2011-12):



- ⇒Dished out five assists in the home game vs. San Francisco setting new career highs in that category.
- ⇒Recorded her seventh double figure game of the season in points with 11 which is also her 11th career double digit outing in the road game at Santa Clara.
- ⇒Picked up new season and career bests in steals with three in the road game at LMU.
- ⇒Finished the game with 10 points for her sixth double figure contest of the year, her 10th overall at San Diego.
- ⇒Picked up season and career highs in blocks with five in the game at Portland.
- ⇒Led the team in points with 14 in the game at Utah State recording her fifth double digit performance of the year, the seventh overall and the second straight while making all four of her free throws.
- \rightleftharpoons Recorded her first ever double-double with 14 points and 10 boards vs. Syracuse at the Hukilau Invitational on 12/3/11 with the rebounds being season and career highs, the points were her third this year and the fifth of her career.
- ⇒For the second straight time recorded double digits in scoring with 15 for team highs in the game vs. Wisconsin and her fourth overall.
- ⇒Started in her first game in the home opener vs. No. 8 Duke picking up two points, four rebounds and one assist.

PLAYER SUMMARY - Begins her final season with the women's basketball program after playing in a total of 80 games in the previous three years ... is one of three seniors on this year's squad ... has recorded three double figure games ... was third on the team in blocks with 22, fifth in offensive rebounds with 35 and fourth in field goal percentage (.462) ... averaged 15 minutes of playing time off the bench.

Peterson **Season Highs** Career Highs **Points:** 15 vs. Wisconsin, 11/23/11 same **Rebounds:** 13 vs. Santa Clara, 2/23/12 same 3-PT FG's made: **Assists:** 5 vs. San Francisco, 2/16/12 same Blocks: 5 @ Portland, 01/02/12 same

3 @ LMU, 1/19/12

				Peterson Stats						
Yr	G/GS	FG-FGA %	3FG-3FGA %	FT-FTA %	Pts.	Reb.	A.	To.	Bl.	St.
09	16/0	11-36 .306	0-2 .000	10-14 .714	32	24	0	7	5	3
10	30/0	41-110 .373	1-18 .056	7-16 .438	90	75	10	22	10	5
11	34/0	61-132 .462	4-25 .160	9-16 .563	135	104	17	21	22	17
12	30/30	83-150 .553	8-18 .444	23-29 .793	197	156	31	39	28	18

same

PAGE 23

Haley Steed Guard 5-4. Senior Syracuse, UT - Clearfield HS #33



SIXTH YEAR SENIOR - (2011-12):

⇒Picked up her 12th double figure game in points this year with a team best 17 in the road game at Gonzaga, the points included five 3-pointers which are season bests in that category, the points mark the 40th double digit contest in her career, in the same game also dished out a game high eight assists.

Dished out a game-high 11 assists in the home game vs. Santa Clara setting the all-time record in a season for total assists with 206.

⇒Recorded game highs in assists dishing out eight in the road game at Pepperdine and had team highs in steals with three. Dished out game highs in assists with 10 while grabbing six rebounds and scoring three points in the home game vs.

⇒Recorded her second double double of the season and the third of her career with 11 points and 14 assists in the home game vs. Pepperdine, the assists were career bests, team and game highs and rank No. 6 all-time for a single game while the points are the eighth double digit performance of the season and the 36th of her career.

⇒Tallied 13 points including going 3-of-4 from three-point range in the road game at San Francisco while dishing out team and game highs in assists with five.

⇒In the home game vs. Utah tallied 12 points for her sixth double digit outing of the year and her 34th overall and also had team highs in rebounds with nine and in steals with two.

⇒Picked up her second straight double digit game with 10 points for her fifth of the year and 33rd overall vs. Syracuse at the Hukilau Invitational.

⇒Tied her career in points and in three pointers made with 24 and six respectively in the game at Tulsa leading all scorers while recording her second straight double digit outing of the year and the 30th in her career.

⇒In the home opener against No. 8 Duke recorded season and career highs in rebounds with 15.

PLAYER SUMMARY: Returns for her final year of eligibility with the BYU women's basketball program ... is one of two retuning starters ... has garnered two MWC Academic All-Conference citations ... concluded the year ranked 47th in the NCAA in assists per game and fourth in assist/turnover ratio ... was ranked 34th in the nation in assists/turnover ratio at the conclusion of the 2009-10 season ... comes into the year with the team's second best point average (8.5), the second best free throw percentage (.786, 22-28), has the most assists with a total of 168 and the most steals with 62 ... will be one of two co-captains on this year's team marking her fourth straight selection ... has recorded 28 double figure games including 10 last season.

Steed Season Highs 24 @ Tulsa, 11/14/11 Points: Rebounds: 15 vs. Duke, 11/11/11 3-PT FG's made: 5 @ Gonzaga, 2/25/12 14 vs. Pepperdine, 1/12/12 **Assists:**

Blocks: 2 vs. SUU, 12/8/11 Steals: 5 vs. AZ @ Laie, 12/1/11, once more

Career Highs same, once more same

6 @ Utah, 1/30/10

same

same, once more 7 @ ASU, 3/23/10

				Steed Stats						
Yr	G/GS	FG-FGA %	3FG-3FGA %	FT-FTA %	Pts.	Reb.	A.	To.	Bl.	St.
07	7/0	15-39 .385	9-20 .450	5-8 .625	44	12	17	19	-1	6
80	Injury redshirt									
09	1/1	2-9 .222	1-3 .333	6-6 1.000	11	3	4	5	0	4
10	33/33	109-288 .378	58-162 .358	20-28 .714	296	116	133	73	5	76
11	34/34	101-298 .339	65-199 .327	22-28 .786	289	112	168	64	11	62
12	30/30	88-258 . 341	51-153 .333	38-48 .792	265	148	215	81	5	66

PAGE 24

Kristen Riley Forward 6-3, Senior San Clemente, CA - San Clemente HS #35



At BYU SENIOR - (2011-12):

⇒ Tallied 11 points in the road game at Gonzaga for the 13th double digit outing in points in the WCC race, the 17th on the season and the 44th of her career while also grabbing a game best nine rebounds.

⇒Recorded her 10 double-double of the year and the 14th in her career with a game high 17 points and 10 rebounds in the home game vs. Santa Clara, the points give her a total of 1,009 career points making her the 22nd player in BYU history to reach 1,000 total points.

⇒With her rebound at 7:15 in the first half of the home game vs. San Francisco, tied her sister Lauren Riley Varley in career rebounds and is now in seventh place in BYU history for rebounds with 690, also had her eighth double-double of the season and 12th of her career with a team-best 16 points and 11 rebounds.

⇒Picked up her fifth-straight double-figure outing with 11 points in the home game vs. No. 18 Gonzaga and with the teamhigh 10 rebounds recorded her fourth double-double in five games, seventh of the year and the 11th of her career.

⇒Scored 15 points for her fourth-straight double-figure outing marking the 12th game scoring in double digits this year and the 39th of her career in the home game vs. Saint Mary's.

⇒Garnered two national player of the week citations earning College Basketball Mid-Major Conference Player of the Week honors by netscoutsbasketball.com and was also named Madness High-Major WCC Player of the Week by collegesportsmadness.com

⇒Tallied her third straight double double with 15 points and 13 rebounds in the road game at Pepperdine for the sixth of the year and the 10th of her career, the points marked the 11th double digit outing of the year and the 38th overall while the rebounds tied for season and career bests.

⇒Named WCC Player of the Week on Jan. 30 after her back-to-back double doubles in the two road games the team played at Seattle and at Santa Clara.

⇒Recorded a career high four three-pointers in the road game at Santa Clara.

⇒Led all players in the rebound category grabbing eight boards in the home game vs. Pepperdine while collecting nine points, five assists and a season best two blocks.

⇒Dishing out six assists for season and career bests in the game vs. Arizona, at the Hukilau Inv., on 12/1/11 ⇒Tied her season and career highs in steals with three vs. Wisconsin on 11/23/11.

PLAYER SUMMARY: Will be playing in her final season with the BYU women's basketball program and is one of three seniors on this year's squad ... has tallied 26 double figure games and four double doubles in her career ... returns as the team's leading rebounder with a 5.4 average and leading scorer with 8.9 points per contest ... was selected as one of two cocaptains for the 2011-12 season ... on this year's team has the third most blocks with 16 ... was named 6th Player of the Year by the MWC marking the second straight year that a BYU player received the honor ... she's a two-time Honorable Mention All-MWC and was named the MWC Preseason Freshman of the Year in the 2008-09 season.

Riley **Season Highs** Career Highs Points: 22 @ LMU, 1/19/12 23 @ SDSU, 1/26/11 Rebounds: 13 @ Pepperdine, 2/2/12, once more same 3-PT FG's made: 4 @ Santa Clara, 1/28/12 same Assists: 6 vs. Arizona, @ Hukilau Inv., 12/1/11 same **Blocks:** 4 @ San Francisco, 1/7/12 same **Steals:** 3 vs. Wisconsin, 11/23/11, once more same, five more

				Riley Stats						
Yr	G/GS	FG-FGA %	3FG-3FGA %	FT-FTA %	Pts.	Reb.	A.	To.	Bl.	St.
09	29/1	34-105 .324	5-23 .217	24-42 .571	97	105	18	44	17	20
10	33/33	102-214 .477	16-52 .308	49-85 .576	269	188	39	62	22	37
11	34/14	114-227 .502	18-41 .439	55-105 .524	301	182	46	58	16	29
12	30/30	137-290 .472	25-59 .424	54-85 .635	353	237	69	60	26	39

BYU Women's BASKETBALL

PAGE 25

Morgan Bailey Forward 6-2, Freshman Orem, UT - Timpanogos HS #41



At BYU

FRESHMAN - (2011-12):

- ⇒Tied her season and career best in the rebound category grabbing four in the home game vs. LMU on
- ⇒Played 11 minutes tallying four points and grabbing two rebounds in the home game vs. Nevada.
- ⇒Picked up season and career highs in points with seven vs. BYU-H.
- ⇒Played in her first collegiate game at Tulsa tallying five points, four rebounds and two blocks in 11 minutes of action.

FRESHMAN (2010-11) - Redshirt

Before BYU: Four-year letterwinner in basketball ... Spirit of Timpanogos Award for Athletics as a sophomore and senior ... region MVP ... team was region champs for the 2009-10 season ... Region 4 First Team ... received 5A Honorable Mention all-sate honors ... named Salt Lake Tribune All-State ... garnered Deseret News All-State honors ... named to the 4A all-tournament team ... McDonald's All-American nominee ... First Team all-valley ... played three years with the Utah Flight Club ... averaged 17.0 points per game and grabbed 3.7 rebounds per contest in high school.

Personal

Parents are Roxanne and Carl Bailey ... born in Alexandria, VA ... has one brother and one sister ... uncle is Thurl Bailey.

Bailey Season Highs Career Highs

Points: 7 @ BYU-H, 11/29/11 same 4 vs. LMU, 01/5/12, three more **Rebounds:** same

3-PT FG's made:

Assists: 1 vs. SUU, 12/8/11 same **Blocks:** 2 @ Tulsa, 11/14/11 same

Steals:

			Bailey Stats						
Yr G/GS	FG-FGA %	3FG-3FGA %	FT-FTA %	Pts.	Reb.	A.	To.	Bl.	St.
12 23/0	17-50 .340	2-10 .200	8-14 .571	44	35	5	16	4	5

WALK-ONS

Kylie Brown Guard 5-7, Freshman Grangeville, ID - Grangeville HS #30



AT BYU FRESHMAN - (2011-12):

Before BYU

Four-year letterwinner in basketball ... team captain ... two-time Miss Offense (2010, 2011) ... Rookie of the Year (2007-08) ... two-time League MVP (2010, 2011) ... Idaho 2A Player of the Year 2011 ... two-time First Team All- State (2010, 2011) ... Second Team All-State (2009) ... played three years for Idaho Flash Club ... four-year letterwinner in volleyball ... two-year letterwinner in softball ... two-year letterwinner in track ... was an 4x4 relay State Champions (2010).

Personal

Parents are Joel and Brandy ... has two brothers and two sisters.

Valerie Nawahine Guard 5-7, Freshman La Jolla, CA - Cathedral Catholic & La Jolla HS #50



AT BYU FRESHMAN - (2011-12):

Before BYU

Four-year letterwinner in basketball ... played for La Jolla High School (LJHS) in ninth and 10th grade ... played at Cathedral Catholic High School (CCHS) her junior and senior year ... CIF Div. III Finalists in 2011 (CCHS) ... leading scorer freshman and sophomore seasons (LJHS) ... team Captain, 2011 (CCHS) ... three-time Most Inspirational for basketball ... four-time named Western League All-Academic Team for basketball ... four-time named CIF All-Academic Team in basketball ... two-year letterwinner in volleyball (LJHS) ... CIF Div. III Finalist for volleyball, 2008 (LJHS) ... most Inspirational for volleyball, 2008 (LJHS) ... lettered in softball, track and field and in cross country.

Personal

Parents are Hank and Eve ... has six brothers and two sisters.

Kari Ryser Guard 5-8, Sophomore Tarzana, CA - Calabasas HS #55

AT BYU

FRESHMAN - (2011-12):

Before BYU

Four-year letterwinner in basketball ... team MVP (2008) ... Most Inspirational Player (2010) ... team took third in CIF Playoffs (2009) ... National Honor Society.

Personal

Parents are Karl and Julie ... has two sisters.



THE STAT CREW SYSTEM Brigham Young University Combined Team Statistics (as of Feb 25, 2012) All games

Overall record: 24-6 Conf: 12-4 Home: 12-2 Away: 10-4 Neutral: 2-0

	0.0.0											. –	•									
					Total		3-Poi	nt	F-Thro	w		Rebo	unds									
##	Player	gp-gs	min	avg	fg-fga	fg%	3fg-fga	3fg%	ft-fta	ft%	off	def	tot	avg	pf	dq	а	to	blk	stl	pts	avg
35	RILEY, Kristen	30-30	862	28.7	137-290	.472	25-59	.424	54-85	.635	65	172	237	7.9	72	1	69	60	26	39	353	11.8
21	EATON, Lexi	30-30	670	22.3	115-253	.455	18-54	.333	57-72	.792	43	46	89	3.0	64	1	57	83	12	34	305	10.2
04	PARKER, Kim	30-30	823	27.4	105-269	.390	41-137	.299	51-60	.850	31	65	96	3.2	48	1	93	57	12	42	302	10.1
33	STEED, Haley	30-30	1007	33.6	88-258	.341	51-153	.333	38-48	.792	20	128	148	4.9	56	1	215	81	5	66	265	8.8
05	HAMSON, Jennifer	28-0	482	17.2	93-164	.567	0-1	.000	61-82	.744	55	95	150	5.4	45	1	14	26	73	17	247	8.8
12	VERMUNT, Stephanie	30-0	494	16.5	74-167	.443	44-92	.478	7-12	.583	14	55	69	2.3	36	0	34	26	8	13	199	6.6
32	PETERSON, Dani	30-30	700	23.3	83-150	.553	8-18	.444	23-29	.793	46	110	156	5.2	64	1	31	39	28	18	197	6.6
02	ROVETTI, Stephanie	29-0	231	8.0	17-38	.447	0-3	.000	39-52	.750	9	20	29	1.0	28	0	28	34	1	19	73	2.5
11	HARRY, Xojian	30-0	248	8.3	31-78	.397	10-37	.270	3-7	.429	5	14	19	0.6	21	0	6	14	3	14	75	2.5
03	GARFIELD, Ashley	25-0	158	6.3	13-31	.419	3-8	.375	22-30	.733	9	18	27	1.1	8	0	18	11	3	7	51	2.0
41	BAILEY, Morgan	23-0	135	5.9	17-50	.340	2-10	.200	8-14	.571	17	18	35	1.5	13	0	5	16	4	5	44	1.9
10	KAUFUSI, Alexis	19-0	100	5.3	13-30	.433	0-0	.000	2-4	.500	6	17	23	1.2	19	0	6	15	3	1	28	1.5
30	BROWN, Kylie	9-0	22	2.4	2-9	.222	1-7	.143	2-2	1.000	1	0	1	0.1	2	0	1	2	0	1	7	0.8
14	NIELSON, Mackenzie	13-0	32	2.5	1-8	.125	0-0	.000	0-1	.000	4	4	8	0.6	6	0	0	1	1	3	2	0.2
01	DIAS, Sadi	10-0	29	2.9	0-7	.000	0-6	.000	0-0	.000	0	0	0	0.0	4	0	1	6	0	3	0	0.0
50	NAWAHINE, Valerie	2-0	2	1.0	0-0	.000	0-0	.000	0-0	.000	0	1	1	0.5	0	0	0	0	0	0	0	0.0
55	RYSER, Kari	3-0	5	1.7	0-0	.000	0-0	.000	0-0	.000	0	0	0	0.0	1	0	0	1	0	0	0	0.0
	Team										70	68	138					7				
	Total	30	6000		789-1802	.438	203-585	.347	367-498	.737	395	831	1226	40.9	487	6	578	479	179	282	2148	71.6
	Opponents	30	6000		588-1707	.344	125-443	.282	403-554	.727	377	697	1074	35.8	455	-	297	527	66	220	1704	56.8
	AM STATISTICS			BY	OP				Date	0	ppone	ent							Scor	re		Att.
	ORING			148	170				11-11-11		3/8 DU						L		55-6			553
	oints per game			71.6	56	.8			11/14/11		TULS						W		64-6			577
5	coring margin		+1	14.8		-			11/16/11	at	Kans	as Sta	ate				L		46-5	9	2	889

TEAM STATISTICS	ВҮ	OPP		Date	Opponent		Score	Att.
SCORING	2148	1704	_	11-11-11	#8/8 DUKE	L	55-61	2553
Points per game	71.6	56.8		11/14/11	at TULSA	W	64-61	577
Scoring margin	+14.8	-		11/16/11	at Kansas State	L	46-59	2889
FIELD GOALS-ATT	789-1802	588-1707		11/19/11	at Weber State	W	84-67	864
Field goal pct	.438	.344		11/23/11	WISCONSIN	W	77-59	711
3 POINT FG-ATT	203-585	125-443		11/26/11	EASTERN WASHINGTON	W	77-58	719
3-point FG pct	.347	.282		11/29/11	at BYU-Hawaii	W	88-27	111
3-pt FG made per game	6.8	4.2		12/1/11	vs Arizona	W	82-73	211
FREE THROWS-ATT	367-498	403-554		12/03/11	vs Syracuse	W	83-59	75
Free throw pct	.737	.727		12/8/11	SOUTHERN UTAH	W	82-49	711
F-Throws made per game	12.2	13.4		12/10/11	UNIVERSITY OF UTAH	W	63-58	1270
REBOUNDS	1226	1074		12/17/11	at Utah State	W	73-65	551
Rebounds per game	40.9	35.8		12/22/11	NEVADA	W	84-53	801
Rebounding margin	+5.1	-	*	12/31/11	at Saint Mary's (CA)	L	48-54	438
ASSISTS	578	297	*	1/02/12	at Portland	W	79-53	312
Assists per game	19.3	9.9	*	01/05/12	LOYOLA MARYMOUNT	W	80-47	787
TURNOVERS	479	527	*	1/7/12	at San Francisco	W	76-67	517
Turnovers per game	16.0	17.6	*	1/12/12	PEPPERDINE UNIVER.	W	80-56	1304
Turnover margin	+1.6	-	*	1/14/12	at San Diego	W	62-53	606
Assist/turnover ratio	1.2	0.6	*	01/19/12	at LMU Lions	W	72-48	298
STEALS	282	220	*	1/21/12	UNIV. OF PORTLAND	W	76-55	1196
Steals per game	9.4	7.3		01/25/12	at Seattle University	W	69-55	677
BLOCKS	179	66	*	1/28/12	at Santa Clara	W	74-64	805
Blocks per game	6.0	2.2	*	02/02/12	at Pepperdine	L	49-61	313
ATTENDANCE	16883	15244	*	2/4/12	SAINT MARY'S COLLEGE	W	83-47	1296
Home games-Avg/Game	14-1206	14-1068	*	2/9/12	GONZAGA	W	70-40	2014
Neutral site-Avg/Game	-	2-143	*	2/16/12	SAN FRANCISCO	L	64-71	968
			*	2/18/12	UNIV. OF SAN DIEGO	W	64-50	1129
Score by Periods 1st	2nd Totals		*	2/23/12	SANTA CLARA	W	84-57	1424
Brigham Young Univer 1033	1115 2148		*	02/25/12	at GONZAGA BULLDOGS	L	60-77	6000
Opponents 781	923 1704			· - -		=	**	
			+	0				

^{* =} Conference game

THE STAT CREW SYSTEM Brigham Young University Combined Team Statistics (as of Feb 25, 2012) Conference games

Overall record: 12-4 Conf: 12-4 Home: 7-1 Away: 5-3 Neutral: 0-0

				Total		3-Point		F-Throw		Rebounds												
##	Player	gp-gs	min	avg	fg-fga	fg%	3fg-fga	3fg%	ft-fta	ft%	off	def	tot	avg	pf	dq	а	to	blk	stl	pts	avg
35	RILEY, Kristen	16-16	493	30.8	88-174	.506	18-41	.439	37-49	.755	35	113	148	9.3	40	1	36	32	18	19	231	14.4
21	EATON, Lexi	16-16	371	23.2	65-139	.468	14-36	.389	32-44	.727	26	23	49	3.1	37	0	27	51	10	13	176	11.0
05	HAMSON, Jennifer	16-0	289	18.1	61-108	.565	0-1	.000	36-49	.735	36	59	95	5.9	27	1	8	14	40	9	158	9.9
33	STEED, Haley	16-16	568	35.5	49-138	.355	31-82	.378	19-23	.826	5	61	66	4.1	29	1	124	47	3	36	148	9.3
04	PARKER, Kim	16-16	452	28.3	39-138	.283	16-76	.211	31-33	.939	10	38	48	3.0	23	0	49	34	5	23	125	7.8
32	PETERSON, Dani	16-16	381	23.8	44-80	.550	2-7	.286	4-7	.571	26	65	91	5.7	30	0	17	18	15	9	94	5.9
12	VERMUNT, Stephanie	16-0	268	16.8	31-90	.344	22-60	.367	2-4	.500	8	28	36	2.3	16	0	17	13	6	4	86	5.4
11	HARRY, Xojian	16-0	126	7.9	12-27	.444	6-14	.429	2-4	.500	1	8	9	0.6	10	0	4	9	2	6	32	2.0
03	GARFIELD, Ashley	14-0	65	4.6	7-14	.500	1-3	.333	10-14	.714	1	8	9	0.6	4	0	5	3	2	3	25	1.8
02	ROVETTI, Stephanie	15-0	80	5.3	7-14	.500	0-1	.000	7-11	.636	2	4	6	0.4	13	0	8	11	1	4	21	1.4
41	BAILEY, Morgan	13-0	51	3.9	7-21	.333	1-4	.250	1-2	.500	7	6	13	1.0	4	0	3	7	2	3	16	1.2
30	BROWN, Kylie	4-0	5	1.3	1-2	.500	1-2	.500	0-0	.000	0	0	0	0.0	2	0	0	0	0	0	3	0.8
10	KAUFUSI, Alexis	10-0	37	3.7	3-11	.273	0-0	.000	0-0	.000	3	13	16	1.6	11	0	3	8	0	0	6	0.6
50	NAWAHINE, Valerie	1-0	1	1.0	0-0	.000	0-0	.000	0-0	.000	0	0	0	0.0	0	0	0	0	0	0	0	0.0
14	NIELSON, Mackenzie	6-0	8	1.3	0-1	.000	0-0	.000	0-1	.000	1	1	2	0.3	1	0	0	0	0	0	0	0.0
01	DIAS, Sadi	4-0	4	1.0	0-0	.000	0-0	.000	0-0	.000	0	0	0	0.0	0	0	0	0	0	0	0	0.0
55	RYSER, Kari	1-0	1	1.0	0-0	.000	0-0	.000	0-0	.000	0	0	0	0.0	0	0	0	0	0	0	0	0.0
	Team										41	31	72					4				
	Total	16	3200		414-957	.433	112-327	.343	181-241	.751	202	458	660	41.2	247	3	301	251	104	129	1121	70.1
	Opponents	16	3200		305-918	.332	67-237	.283	223-295	.756	194	368	562	35.1	233	-	150	251	35	121	900	56.2

TEAM STATISTICS	ВҮ	OPP
SCORING	1121	900
Points per game	70.1	56.2
Scoring margin	+13.8	-
FIELD GOALS-ATT	414-957	305-918
Field goal pct	.433	.332
3 POINT FG-ATT	112-327	67-237
3-point FG pct	.343	.283
3-pt FG made per game	7.0	4.2
FREE THROWS-ATT	181-241	223-295
Free throw pct	.751	.756
F-Throws made per game	11.3	13.9
REBOUNDS	660	562
Rebounds per game	41.2	35.1
Rebounding margin	+6.1	-
ASSISTS	301	150
Assists per game	18.8	9.4
TURNOVERS	251	251
Turnovers per game	15.7	15.7
Turnover margin	+0.0	-
Assist/turnover ratio	1.2	0.6
STEALS	129	121
Steals per game	8.1	7.6
BLOCKS	104	35
Blocks per game	6.5	2.2
ATTENDANCE	10118	9289
Home games-Avg/Game	8-1265	8-1161
Neutral site-Avg/Game	-	0-0

Score by Periods	1st	2nd	Totals
Brigham Young Univer	534	587	1121
Opponents	430	470	900

	Date	Opponent		Score	Att.
*	12/31/11	at Saint Mary's (CA)	L	48-54	438
*	1/02/12	at Portland	W	79-53	312
*	01/05/12	LOYOLA MARYMOUNT	W	80-47	787
*	1/7/12	at San Francisco	W	76-67	517
*	1/12/12	PEPPERDINE UNIVER.	W	80-56	1304
*	1/14/12	at San Diego	W	62-53	606
*	01/19/12	at LMU Lions	W	72-48	298
*	1/21/12	UNIV. OF PORTLAND	W	76-55	1196
*	1/28/12	at Santa Clara	W	74-64	805
*	02/02/12	at Pepperdine	L	49-61	313
*	2/4/12	SAINT MARY'S COLLEGE	W	83-47	1296
*	2/9/12	GONZAGA	W	70-40	2014
*	2/16/12	SAN FRANCISCO	L	64-71	968
*	2/18/12	UNIV. OF SAN DIEGO	W	64-50	1129
*	2/23/12	SANTA CLARA	W	84-57	1424
*	02/25/12	at GONZAGA BULLDOGS	L	60-77	6000

^{* =} Conference game

THE STAT CREW SYSTEM Brigham Young University Points-Rebounds-Assists (as of Feb 25, 2012) All games

				01	02	03	04	05	10	11
Opponent	Date	Score		DIAS,SADI	ROVETTI,ST	GARFIELD,A	PARKER,KIM	HAMSON,JEN	KAUFUSI,AL	HARRY,XOJI
#8/8 DUKE	11-11-11	55-61	L	DNP	0-0-0	DNP	14-6-2	0-0-0	0-0-1	8-0-1
at TULSA	11/14/11	64-61	W	DNP	12-2-1	0-0-0	5-3-5	DNP	DNP	0-1-0
at Kansas State	11/16/11	46-59	L	DNP	0-2-1	0-2-0	11-3-1	DNP	DNP	0-0-0
at Weber State	11/19/11	84-67	W	DNP	4-0-2	5-1-1	12-4-2	9-7-1	2-1-0	2-0-0
WISCONSIN	11/23/11	77-59	W	0-0-0	2-0-3	0-2-2	4-1-4	10-3-0	0-0-0	9-0-0
EASTERN WASHINGTON	11/26/11	77-58	W	0-0-0	3-1-2	2-2-2	13-3-2	13-6-0	6-1-0	5-0-0
at BYU-Hawaii vs Arizona	11/29/11 12/1/11	88-27 82-73	W	0-0-1 DNP	3-6-3 0-0-0	7-4-0 DNP	17-5-3 25-4-6	8-1-1 12-7-1	2-1-0 DNP	8-3-0 0-0-0
vs Syracuse	12/1/11	83-59	W	0-0-0	1-0-2	3-1-2	22-5-6	4-4-1	4-2-0	0-0-0
SOUTHERN UTAH	12/8/11	82-49	W	0-0-0	8-4-4	6-4-4	17-3-0	4-7-0	2-1-2	3-1-0
UNIVERSITY OF UTAH	12/10/11	63-58	W	DNP	2-1-0	DNP	0-1-4	6-1-0	0-0-0	2-2-0
at Utah State	12/17/11	73-65	W	DNP	3-1-0	0-0-0	11-6-1	4-2-2	DNP	0-0-0
NEVADA	12/22/11	84-53	W	0-0-0	6-3-2	3-2-2	11-1-4	10-10-0	6-1-0	6-2-1
at Saint Mary's (CA)	12/31/11	48-54	L	DNP	0-0-0	0-0-0	10-4-2	1-2-0	DNP	0-0-0
at Portland	1/02/12	79-53	W	0-0-0	6-0-2	0-1-0	9-3-3	7-2-0	2-4-0	8-0-1
LOYOLA MARYMOUNT	01/05/12	80-47	W	0-0-0	0-0-3	4-3-0	6-1-3	9-7-0	0-2-0	5-2-0
at San Francisco	1/7/12	76-67	W	0-0-0	7-1-0	3-1-1	3-4-4	8-7-1	0-2-0	3-2-0
PEPPERDINE UNIVER.	1/12/12	80-56	W	DNP	0-0-0	0-0-0	9-4-5	13-2-0	0-2-0 DND	4-2-0
at San Diego at LMU Lions	1/14/12 01/19/12	62-53 72-48	W	DNP DNP	0-0-0 3-2-0	DNP 2-0-1	10-2-2 3-1-6	8-3-0 8-8-0	DNP 0-0-1	0-1-1 2-0-0
UNIV. OF PORTLAND	1/21/12	76-55	W	DNP	3-1-1	2-0-1	13-1-1	14-10-2	2-2-1	2-0-0
at Seattle University	01/25/12	69-55	W	DNP	8-3-0	0-0-0	15-3-4	9-7-0	DNP	0-1-0
at Santa Clara	1/28/12	74-64	W	DNP	DNP	0-0-0	10-3-3	16-8-1	DNP	0-0-0
at Pepperdine	02/02/12	49-61	L	DNP	0-0-0	0-0-0	7-3-0	5-2-1	DNP	2-0-0
SAINT MARY'S COLLEGE	2/4/12	83-47	W	0-0-0	0-2-2	8-0-3	5-0-3	18-9-0	2-2-1	3-0-0
GONZAGA	2/9/12	70-40	W	DNP	0-0-0	4-0-0	16-5-4	14-9-1	0-1-0	0-0-0
SAN FRANCISCO	2/16/12	64-71	L	DNP	0-0-0	DNP	7-5-3	8-5-0	DNP	0-0-0
UNIV. OF SAN DIEGO	2/18/12	64-50	W	DNP	0-0-0	0-1-0	6-6-4	14-7-1	DNP	0-0-0
SANTA CLARA	2/23/12	84-57	W	DNP	2-0-0	0-3-0	11-2-6	14-6-1	0-1-0	0-1-1
at GONZAGA BULLDOGS	02/25/12	60-77	L	DNP	0-0-0	2-0-0	0-4-0	1-8-0	0-0-0	3-1-1
				12	14	21	30	32	33	35
Opponent	Date	Score		12 VERMUNT,ST	14 NIELSON,MA	21 EATON,LEXI	30 BROWN,KYLI	32 PETERSON,D	33 STEED,HALE	35 RILEY,KRIS
#8/8 DUKE	11-11-11	55-61	L	VERMUNT,ST 5-2-1	NIELSON,MA DNP	EATON,LEXI 10-2-2	BROWN,KYLI DNP	PETERSON,D 2-4-1	STEED,HALE 12-15-5	RILEY,KRIS 4-4-4
#8/8 DUKE at TULSA	11-11-11 11/14/11	55-61 64-61	W	5-2-1 4-3-0	NIELSON,MA DNP DNP	10-2-2 4-3-3	BROWN,KYLI DNP DNP	PETERSON,D 2-4-1 6-8-2	12-15-5 24-3-3	4-4-4 4-12-2
#8/8 DUKE at TULSA at Kansas State	11-11-11 11/14/11 11/16/11	55-61 64-61 46-59	W L	5-2-1 4-3-0 0-3-0	DNP DNP DNP DNP	10-2-2 4-3-3 16-5-1	BROWN,KYLI DNP DNP DNP	2-4-1 6-8-2 4-3-1	12-15-5 24-3-3 13-5-5	4-4-4 4-12-2 2-3-2
#8/8 DUKE at TULSA at Kansas State at Weber State	11-11-11 11/14/11 11/16/11 11/19/11	55-61 64-61 46-59 84-67	W L W	5-2-1 4-3-0 0-3-0 8-1-1	DNP DNP DNP DNP 0-0-0	10-2-2 4-3-3 16-5-1 12-2-3	DNP DNP DNP DNP DNP DNP	2-4-1 6-8-2 4-3-1 11-4-0	12-15-5 24-3-3 13-5-5 8-10-5	4-4-4 4-12-2 2-3-2 7-8-1
#8/8 DUKE at TULSA at Kansas State at Weber State WISCONSIN	11-11-11 11/14/11 11/16/11 11/19/11 11/23/11	55-61 64-61 46-59 84-67 77-59	W L W	5-2-1 4-3-0 0-3-0 8-1-1 10-3-2	DNP DNP DNP DNP 0-0-0 DNP	10-2-2 4-3-3 16-5-1 12-2-3 14-4-2	BROWN,KYLI DNP DNP DNP DNP DNP DNP	2-4-1 6-8-2 4-3-1 11-4-0 15-2-0	12-15-5 24-3-3 13-5-5 8-10-5 4-3-7	4-4-4 4-12-2 2-3-2 7-8-1 9-3-1
#8/8 DUKE at TULSA at Kansas State at Weber State WISCONSIN EASTERN WASHINGTON	11-11-11 11/14/11 11/16/11 11/19/11 11/23/11 11/26/11	55-61 64-61 46-59 84-67 77-59 77-58	W L W W	5-2-1 4-3-0 0-3-0 8-1-1 10-3-2 9-2-1	DNP DNP DNP DNP 0-0-0 DNP 0-1-0	10-2-2 4-3-3 16-5-1 12-2-3 14-4-2 11-2-2	BROWN,KYLI DNP DNP DNP DNP DNP DNP O-1-0	2-4-1 6-8-2 4-3-1 11-4-0 15-2-0 7-6-0	12-15-5 24-3-3 13-5-5 8-10-5 4-3-7 2-5-8	4-4-4 4-12-2 2-3-2 7-8-1 9-3-1 4-7-0
#8/8 DUKE at TULSA at Kansas State at Weber State WISCONSIN EASTERN WASHINGTON at BYU-Hawaii	11-11-11 11/14/11 11/16/11 11/19/11 11/23/11 11/26/11 11/29/11	55-61 64-61 46-59 84-67 77-59 77-58 88-27	W L W W	5-2-1 4-3-0 0-3-0 8-1-1 10-3-2 9-2-1 7-3-2	DNP DNP DNP DNP 0-0-0 DNP 0-1-0 0-2-0	10-2-2 4-3-3 16-5-1 12-2-3 14-4-2 11-2-2 8-4-1	DNP DNP DNP DNP DNP DNP DNP 2-0-0	2-4-1 6-8-2 4-3-1 11-4-0 15-2-0 7-6-0 5-5-1	12-15-5 24-3-3 13-5-5 8-10-5 4-3-7 2-5-8 2-2-6	4-4-4 4-12-2 2-3-2 7-8-1 9-3-1 4-7-0 12-4-2
#8/8 DUKE at TULSA at Kansas State at Weber State WISCONSIN EASTERN WASHINGTON at BYU-Hawaii vs Arizona	11-11-11 11/14/11 11/16/11 11/19/11 11/23/11 11/26/11 11/29/11 12/1/11	55-61 64-61 46-59 84-67 77-59 77-58 88-27 82-73	W L W W	5-2-1 4-3-0 0-3-0 8-1-1 10-3-2 9-2-1	DNP DNP DNP DNP 0-0-0 DNP 0-1-0	10-2-2 4-3-3 16-5-1 12-2-3 14-4-2 11-2-2 8-4-1 4-2-3	BROWN,KYLI DNP DNP DNP DNP DNP DNP O-1-0	2-4-1 6-8-2 4-3-1 11-4-0 15-2-0 7-6-0	12-15-5 24-3-3 13-5-5 8-10-5 4-3-7 2-5-8 2-2-6 10-6-6	4-4-4 4-12-2 2-3-2 7-8-1 9-3-1 4-7-0 12-4-2 15-12-6
#8/8 DUKE at TULSA at Kansas State at Weber State WISCONSIN EASTERN WASHINGTON at BYU-Hawaii	11-11-11 11/14/11 11/16/11 11/19/11 11/23/11 11/26/11 11/29/11 12/1/11 12/03/11 12/8/11	55-61 64-61 46-59 84-67 77-59 77-58 88-27	W L W W W	VERMUNT,ST 5-2-1 4-3-0 0-3-0 8-1-1 10-3-2 9-2-1 7-3-2 9-0-4 7-1-1 9-4-1	NIELSON,MA DNP DNP DNP 0-0-0 DNP 0-1-0 0-2-0 DNP 0-0-0 2-1-0	10-2-2 4-3-3 16-5-1 12-2-3 14-4-2 11-2-2 8-4-1 4-2-3 10-0-2 6-5-2	DNP DNP DNP DNP DNP DNP DNP DNP O-1-0 2-0-0 DNP 0-0-0	2-4-1 6-8-2 4-3-1 11-4-0 15-2-0 7-6-0 5-5-1 7-0-1	12-15-5 24-3-3 13-5-5 8-10-5 4-3-7 2-5-8 2-2-6 10-6-6 10-3-8 9-6-6	4-4-4 4-12-2 2-3-2 7-8-1 9-3-1 4-7-0 12-4-2
#8/8 DUKE at TULSA at Kansas State at Weber State WISCONSIN EASTERN WASHINGTON at BYU-Hawaii vs Arizona vs Syracuse SOUTHERN UTAH UNIVERSITY OF UTAH	11-11-11 11/14/11 11/16/11 11/19/11 11/23/11 11/26/11 11/29/11 12/1/11 12/03/11 12/8/11 12/10/11	55-61 64-61 46-59 84-67 77-59 77-58 88-27 82-73 83-59 82-49 63-58	W L W W W W	VERMUNT,ST 5-2-1 4-3-0 0-3-0 8-1-1 10-3-2 9-2-1 7-3-2 9-0-4 7-1-1 9-4-1 14-4-0	NIELSON,MA DNP DNP DNP 0-0-0 DNP 0-1-0 0-2-0 DNP 0-0-0 2-1-0 DNP	10-2-2 4-3-3 16-5-1 12-2-3 14-4-2 11-2-2 8-4-1 4-2-3 10-0-2 6-5-2 8-2-3	BROWN,KYLI DNP DNP DNP DNP DNP 0-1-0 2-0-0 DNP 0-0-0 0-0-1 DNP	2-4-1 6-8-2 4-3-1 11-4-0 15-2-0 7-6-0 5-5-1 7-0-1 14-10-2 4-3-0 10-3-1	STEED,HALE 12-15-5 24-3-3 13-5-5 8-10-5 4-3-7 2-5-8 2-2-6 10-6-6 10-3-8 9-6-6 12-9-8	4-4-4 4-12-2 2-3-2 7-8-1 9-3-1 4-7-0 12-4-2 15-12-6 6-3-3 8-6-0 9-5-1
#8/8 DUKE at TULSA at Kansas State at Weber State WISCONSIN EASTERN WASHINGTON at BYU-Hawaii vs Arizona vs Syracuse SOUTHERN UTAH UNIVERSITY OF UTAH at Utah State	11-11-11 11/14/11 11/16/11 11/19/11 11/23/11 11/26/11 11/29/11 12/1/11 12/03/11 12/8/11 12/10/11 12/17/11	55-61 64-61 46-59 84-67 77-59 77-58 88-27 82-73 83-59 82-49 63-58 73-65	W L W W W W W W	5-2-1 4-3-0 0-3-0 8-1-1 10-3-2 9-2-1 7-3-2 9-0-4 7-1-1 9-4-1 14-4-0 12-3-1	NIELSON,MA DNP DNP DNP 0-0-0 DNP 0-1-0 0-2-0 DNP 0-0-0 2-1-0 DNP 0-0-0	10-2-2 4-3-3 16-5-1 12-2-3 14-4-2 11-2-2 8-4-1 4-2-3 10-0-2 6-5-2 8-2-3 12-5-4	BROWN,KYLI DNP DNP DNP DNP DNP 0-1-0 2-0-0 DNP 0-0-0 0-0-1 DNP	2-4-1 6-8-2 4-3-1 11-4-0 15-2-0 7-6-0 5-5-1 7-0-1 14-10-2 4-3-0 10-3-1 14-9-1	12-15-5 24-3-3 13-5-5 8-10-5 4-3-7 2-5-8 2-2-6 10-6-6 10-3-8 9-6-6 12-9-8 8-10-8	4-4-4 4-12-2 2-3-2 7-8-1 9-3-1 4-7-0 12-4-2 15-12-6 6-3-3 8-6-0 9-5-1 9-6-4
#8/8 DUKE at TULSA at Kansas State at Weber State WISCONSIN EASTERN WASHINGTON at BYU-Hawaii vs Arizona vs Syracuse SOUTHERN UTAH UNIVERSITY OF UTAH at Utah State NEVADA	11-11-11 11/14/11 11/16/11 11/19/11 11/23/11 11/26/11 11/29/11 12/11/11 12/03/11 12/8/11 12/10/11 12/17/11 12/22/11	55-61 64-61 46-59 84-67 77-59 77-58 88-27 82-73 83-59 82-49 63-58 73-65 84-53	W L W W W W W W W W W	VERMUNT,ST 5-2-1 4-3-0 0-3-0 8-1-1 10-3-2 9-2-1 7-3-2 9-0-4 7-1-1 9-4-1 14-4-0 12-3-1 5-2-2	NIELSON,MA DNP DNP 0-0-0 DNP 0-1-0 0-2-0 DNP 0-0-0 2-1-0 DNP 0-0-0 0-2-0	10-2-2 4-3-3 16-5-1 12-2-3 14-4-2 11-2-2 8-4-1 4-2-3 10-0-2 6-5-2 8-2-3 12-5-4 10-0-1	BROWN,KYLI DNP DNP DNP DNP DNP 0-1-0 2-0-0 DNP 0-0-0 0-0-1 DNP DNP DNP	2-4-1 6-8-2 4-3-1 11-4-0 15-2-0 7-6-0 5-5-1 7-0-1 14-10-2 4-3-0 10-3-1 14-9-1 4-4-2	12-15-5 24-3-3 13-5-5 8-10-5 4-3-7 2-5-8 2-2-6 10-6-6 10-3-8 9-6-6 12-9-8 8-10-8 0-2-11	4-4-4 4-12-2 2-3-2 7-8-1 9-3-1 4-7-0 12-4-2 15-12-6 6-3-3 8-6-0 9-5-1 9-6-4 17-6-3
#8/8 DUKE at TULSA at Kansas State at Weber State WISCONSIN EASTERN WASHINGTON at BYU-Hawaii vs Arizona vs Syracuse SOUTHERN UTAH UNIVERSITY OF UTAH at Utah State NEVADA at Saint Mary's (CA)	11-11-11 11/14/11 11/16/11 11/19/11 11/23/11 11/26/11 11/29/11 12/1/11 12/03/11 12/8/11 12/10/11 12/17/11 12/22/11 12/31/11	55-61 64-61 46-59 84-67 77-59 77-58 88-27 82-73 83-59 82-49 63-58 73-65 84-53 48-54	W L W W W W W W W L	VERMUNT,ST 5-2-1 4-3-0 0-3-0 8-1-1 10-3-2 9-2-1 7-3-2 9-0-4 7-1-1 9-4-1 14-4-0 12-3-1 5-2-2 3-2-0	NIELSON,MA DNP DNP DNP 0-0-0 DNP 0-1-0 0-2-0 DNP 0-0-0 2-1-0 DNP 0-0-0 DNP 0-0-0 DNP	10-2-2 4-3-3 16-5-1 12-2-3 14-4-2 11-2-2 8-4-1 4-2-3 10-0-2 6-5-2 8-2-3 12-5-4 10-0-1 5-1-3	BROWN,KYLI DNP DNP DNP DNP DNP 0-1-0 2-0-0 DNP 0-0-0 1-0 0-0-1 DNP DNP DNP	2-4-1 6-8-2 4-3-1 11-4-0 15-2-0 7-6-0 5-5-1 7-0-1 14-10-2 4-3-0 10-3-1 14-9-1 4-4-2 5-5-1	12-15-5 24-3-3 13-5-5 8-10-5 4-3-7 2-5-8 2-2-6 10-6-6 10-3-8 9-6-6 12-9-8 8-10-8 0-2-11 7-2-5	4-4-4 4-12-2 2-3-2 7-8-1 9-3-1 4-7-0 12-4-2 15-12-6 6-3-3 8-6-0 9-5-1 9-6-4 17-6-3 17-11-1
#8/8 DUKE at TULSA at Kansas State at Weber State WISCONSIN EASTERN WASHINGTON at BYU-Hawaii vs Arizona vs Syracuse SOUTHERN UTAH UNIVERSITY OF UTAH at Utah State NEVADA at Saint Mary's (CA) at Portland	11-11-11 11/14/11 11/16/11 11/19/11 11/23/11 11/26/11 11/29/11 12/1/11 12/03/11 12/8/11 12/10/11 12/17/11 12/17/11 12/22/11 12/31/11 1/02/12	55-61 64-61 46-59 84-67 77-59 77-58 88-27 82-73 83-59 82-49 63-58 73-65 84-53 48-54 79-53	W L W W W W W W W L W	VERMUNT,ST 5-2-1 4-3-0 0-3-0 8-1-1 10-3-2 9-2-1 7-3-2 9-0-4 7-1-1 9-4-1 14-4-0 12-3-1 5-2-2 3-2-0 3-3-2	NIELSON,MA DNP DNP DNP 0-0-0 DNP 0-1-0 0-2-0 DNP 0-0-0 2-1-0 DNP 0-0-0 DNP DNP DNP	10-2-2 4-3-3 16-5-1 12-2-3 14-4-2 11-2-2 8-4-1 4-2-3 10-0-2 6-5-2 8-2-3 12-5-4 10-0-1 5-1-3 11-2-2	BROWN,KYLI DNP DNP DNP DNP DNP 0-1-0 2-0-0 DNP 0-0-1 DNP DNP 2-0-0 DNP 3-0-0	2-4-1 6-8-2 4-3-1 11-4-0 15-2-0 7-6-0 5-5-1 7-0-1 14-10-2 4-3-0 10-3-1 14-9-1 4-4-2 5-5-1 4-9-0	12-15-5 24-3-3 13-5-5 8-10-5 4-3-7 2-5-8 2-2-6 10-6-6 10-3-8 9-6-6 12-9-8 8-10-8 0-2-11 7-2-5 5-4-5	4-4-4 4-12-2 2-3-2 7-8-1 9-3-1 4-7-0 12-4-2 15-12-6 6-3-3 8-6-0 9-5-1 9-6-4 17-6-3 17-11-1 19-9-1
#8/8 DUKE at TULSA at Kansas State at Weber State WISCONSIN EASTERN WASHINGTON at BYU-Hawaii vs Arizona vs Syracuse SOUTHERN UTAH UNIVERSITY OF UTAH at Utah State NEVADA at Saint Mary's (CA) at Portland LOYOLA MARYMOUNT	11-11-11 11/14/11 11/16/11 11/19/11 11/23/11 11/26/11 11/29/11 12/1/11 12/03/11 12/8/11 12/10/11 12/17/11 12/22/11 12/23/11 1/02/12 01/05/12	55-61 64-61 46-59 84-67 77-59 77-58 88-27 82-73 83-59 82-49 63-58 73-65 84-53 48-54 79-53 80-47	W L W W W W W W W W W W W W W W W W W W	VERMUNT,ST 5-2-1 4-3-0 0-3-0 8-1-1 10-3-2 9-2-1 7-3-2 9-0-4 7-1-1 9-4-1 14-4-0 12-3-1 5-2-2 3-2-0 3-3-2 6-4-2	NIELSON,MA DNP DNP DNP 0-0-0 DNP 0-1-0 0-2-0 DNP 0-0-0 2-1-0 DNP 0-0-0 DNP 0-0-0	10-2-2 4-3-3 16-5-1 12-2-3 14-4-2 11-2-2 8-4-1 4-2-3 10-0-2 6-5-2 8-2-3 12-5-4 10-0-1 5-1-3 11-2-2 14-1-2	DNP DNP DNP DNP DNP DNP O-1-0 2-0-0 DNP 0-0-1 DNP DNP 0-0-1 DNP 0-0-1 DNP DNP 0-0-0	2-4-1 6-8-2 4-3-1 11-4-0 15-2-0 7-6-0 5-5-1 7-0-1 14-10-2 4-3-0 10-3-1 14-9-1 4-4-2 5-5-1 4-9-0 8-2-0	12-15-5 24-3-3 13-5-5 8-10-5 4-3-7 2-5-8 2-2-6 10-6-6 10-3-8 9-6-6 12-9-8 8-10-8 0-2-11 7-2-5 5-4-5 8-5-8	4-4-4 4-12-2 2-3-2 7-8-1 9-3-1 4-7-0 12-4-2 15-12-6 6-3-3 8-6-0 9-5-1 9-6-4 17-6-3 17-11-1 19-9-1 16-3-1
#8/8 DUKE at TULSA at Kansas State at Weber State WISCONSIN EASTERN WASHINGTON at BYU-Hawaii vs Arizona vs Syracuse SOUTHERN UTAH UNIVERSITY OF UTAH at Utah State NEVADA at Saint Mary's (CA) at Portland LOYOLA MARYMOUNT at San Francisco	11-11-11 11/14/11 11/16/11 11/19/11 11/23/11 11/26/11 11/29/11 12/1/11 12/03/11 12/8/11 12/17/11 12/17/11 12/22/11 12/31/11 1/02/12 01/05/12 1/7/12	55-61 64-61 46-59 84-67 77-59 77-58 88-27 82-73 83-59 82-49 63-58 73-65 84-53 48-54 79-67	W L W W W W W W W W W W W W W W W W W W	VERMUNT,ST 5-2-1 4-3-0 0-3-0 8-1-1 10-3-2 9-2-1 7-3-2 9-0-4 7-1-1 9-4-1 14-4-0 12-3-1 5-2-2 3-2-0 3-3-2 6-4-2 5-2-0	NIELSON,MA DNP DNP DNP 0-0-0 DNP 0-1-0 0-2-0 DNP 0-0-0 2-1-0 DNP 0-0-0 DNP 0-0-0 0-2-0 DNP 0-1-0 DNP 0-1-0 DNP 0-1-0 DNP 0-1-0	10-2-2 4-3-3 16-5-1 12-2-3 14-4-2 11-2-2 8-4-1 4-2-3 10-0-2 6-5-2 8-2-3 12-5-4 10-0-1 5-1-3 11-2-2 14-1-2 11-1-1	BROWN,KYLI DNP DNP DNP DNP DNP 0-1-0 2-0-0 DNP 0-0-1 DNP DNP 2-0-0 DNP 2-0-0 DNP DNP	2-4-1 6-8-2 4-3-1 11-4-0 15-2-0 7-6-0 5-5-1 7-0-1 14-10-2 4-3-0 10-3-1 14-9-1 4-4-2 5-5-1 4-9-0 8-2-0 4-6-1	12-15-5 24-3-3 13-5-5 8-10-5 4-3-7 2-5-8 2-2-6 10-6-6 10-3-8 9-6-6 12-9-8 8-10-8 0-2-11 7-2-5 5-4-5 8-5-8 13-2-5	4-4-4 4-12-2 2-3-2 7-8-1 9-3-1 4-7-0 12-4-2 15-12-6 6-3-3 8-6-0 9-5-1 9-6-4 17-6-3 17-11-1 19-9-1 16-3-1 19-5-1
#8/8 DUKE at TULSA at Kansas State at Weber State WISCONSIN EASTERN WASHINGTON at BYU-Hawaii vs Arizona vs Syracuse SOUTHERN UTAH UNIVERSITY OF UTAH at Utah State NEVADA at Saint Mary's (CA) at Portland LOYOLA MARYMOUNT	11-11-11 11/14/11 11/16/11 11/19/11 11/23/11 11/26/11 11/29/11 12/1/11 12/03/11 12/8/11 12/10/11 12/17/11 12/22/11 12/23/11 1/02/12 01/05/12	55-61 64-61 46-59 84-67 77-59 77-58 88-27 82-73 83-59 82-49 63-58 73-65 84-53 48-54 79-53 80-47	W L W W W W W W W W W W W W W W W W W W	VERMUNT,ST 5-2-1 4-3-0 0-3-0 8-1-1 10-3-2 9-2-1 7-3-2 9-0-4 7-1-1 9-4-1 14-4-0 12-3-1 5-2-2 3-2-0 3-3-2 6-4-2	NIELSON,MA DNP DNP DNP 0-0-0 DNP 0-1-0 0-2-0 DNP 0-0-0 2-1-0 DNP 0-0-0 DNP 0-0-0	10-2-2 4-3-3 16-5-1 12-2-3 14-4-2 11-2-2 8-4-1 4-2-3 10-0-2 6-5-2 8-2-3 12-5-4 10-0-1 5-1-3 11-2-2 14-1-2	BROWN,KYLI DNP DNP DNP DNP O-1-0 2-0-0 DNP 0-0-1 DNP DNP 2-0-0 DNP 3-0-0 DNP DNP DNP	2-4-1 6-8-2 4-3-1 11-4-0 15-2-0 7-6-0 5-5-1 7-0-1 14-10-2 4-3-0 10-3-1 14-9-1 4-4-2 5-5-1 4-9-0 8-2-0	12-15-5 24-3-3 13-5-5 8-10-5 4-3-7 2-5-8 2-2-6 10-6-6 10-3-8 9-6-6 12-9-8 8-10-8 0-2-11 7-2-5 5-4-5 8-5-8	4-4-4 4-12-2 2-3-2 7-8-1 9-3-1 4-7-0 12-4-2 15-12-6 6-3-3 8-6-0 9-5-1 9-6-4 17-6-3 17-11-1 19-9-1 16-3-1
#8/8 DUKE at TULSA at Kansas State at Weber State WISCONSIN EASTERN WASHINGTON at BYU-Hawaii vs Arizona vs Syracuse SOUTHERN UTAH UNIVERSITY OF UTAH at Utah State NEVADA at Saint Mary's (CA) at Portland LOYOLA MARYMOUNT at San Francisco PEPPERDINE UNIVER. at San Diego at LMU Lions	11-11-11 11/14/11 11/16/11 11/19/11 11/23/11 11/26/11 11/29/11 12/1/11 12/03/11 12/8/11 12/10/11 12/17/11 12/22/11 12/22/11 12/31/11 1/02/12 01/05/12 1/7/12 1/12/12 1/14/12 01/19/12	55-61 64-61 46-59 84-67 77-59 77-58 88-27 82-73 83-59 82-49 63-58 73-65 84-53 48-54 79-53 80-47 76-67 80-56 62-53 72-48	W L W W W W W W W W W W W W W W W W W W	5-2-1 4-3-0 0-3-0 8-1-1 10-3-2 9-2-1 7-3-2 9-0-4 7-1-1 9-4-1 14-4-0 12-3-1 5-2-2 3-2-0 3-3-2 6-4-2 5-2-0 12-1-0 0-1-4 3-2-0	NIELSON,MA DNP DNP DNP 0-0-0 DNP 0-1-0 0-2-0 DNP 0-0-0 2-1-0 DNP 0-0-0 0-2-0 DNP	10-2-2 4-3-3 16-5-1 12-2-3 14-4-2 11-2-2 8-4-1 4-2-3 10-0-2 6-5-2 8-2-3 12-5-4 10-0-1 5-1-3 11-2-2 14-1-2 11-1-1 15-7-1 16-0-0 16-3-1	BROWN,KYLI DNP DNP DNP DNP O-1-0 2-0-0 DNP 0-0-1 DNP DNP 2-0-0 DNP 3-0-0 DNP DNP DNP DNP	2-4-1 6-8-2 4-3-1 11-4-0 15-2-0 7-6-0 5-5-1 7-0-1 14-10-2 4-3-0 10-3-1 14-9-1 4-4-2 5-5-1 4-9-0 8-2-0 4-6-1 6-7-1 10-7-1 8-6-0	\$\text{STEED,HALE}\$ 12-15-5 24-3-3 13-5-5 8-10-5 4-3-7 2-5-8 2-2-6 10-6-6 10-3-8 9-6-6 12-9-8 8-10-8 0-2-11 7-2-5 5-4-5 8-5-8 13-2-5 11-3-14 9-6-5 5-4-9	4-4-4 4-12-2 2-3-2 7-8-1 9-3-1 4-7-0 12-4-2 15-12-6 6-3-3 8-6-0 9-5-1 9-6-4 17-6-3 17-11-1 19-9-1 16-3-1 19-5-1 9-8-5 9-13-2 22-10-4
#8/8 DUKE at TULSA at Kansas State at Weber State WISCONSIN EASTERN WASHINGTON at BYU-Hawaii vs Arizona vs Syracuse SOUTHERN UTAH UNIVERSITY OF UTAH at Utah State NEVADA at Saint Mary's (CA) at Portland LOYOLA MARYMOUNT at San Francisco PEPPERDINE UNIVER. at San Diego at LMU Lions UNIV. OF PORTLAND	11-11-11 11/14/11 11/16/11 11/19/11 11/23/11 11/26/11 11/29/11 12/03/11 12/03/11 12/17/11 12/17/11 12/17/11 12/22/11 12/22/11 12/31/11 1/02/12 01/05/12 1/7/12 1/12/12 1/14/12 01/19/12 1/21/12	55-61 64-61 46-59 84-67 77-59 77-58 88-27 82-73 83-59 82-49 63-58 73-65 84-53 48-54 79-53 80-47 76-67 80-56 62-53 72-48 76-55	W L W W W W W W W W W W W W W W W W W W	VERMUNT,ST 5-2-1 4-3-0 0-3-0 8-1-1 10-3-2 9-2-1 7-3-2 9-0-4 7-1-1 9-4-1 14-4-0 12-3-1 5-2-2 3-2-0 3-3-2 6-4-2 5-2-0 12-1-0 0-1-4 3-2-0 6-1-0	NIELSON,MA DNP DNP DNP 0-0-0 DNP 0-1-0 0-2-0 DNP 0-0-0 2-1-0 DNP 0-0-0 0-2-0 DNP DNP DNP DNP DNP 0-0-0 0-1-0 DNP	10-2-2 4-3-3 16-5-1 12-2-3 14-4-2 11-2-2 8-4-1 4-2-3 10-0-2 6-5-2 8-2-3 12-5-4 10-0-1 5-1-3 11-2-2 14-1-2 11-1-1 15-7-1 16-0-0 16-3-1 16-4-5	BROWN,KYLI DNP DNP DNP DNP O-1-0 2-0-0 DNP 0-0-0 0-0-1 DNP DNP 2-0-0 DNP 3-0-0 DNP DNP DNP DNP DNP DNP DNP	2-4-1 6-8-2 4-3-1 11-4-0 15-2-0 7-6-0 5-5-1 7-0-1 14-10-2 4-3-0 10-3-1 14-9-1 4-4-2 5-5-1 4-9-0 8-2-0 4-6-1 6-7-1 10-7-1 8-6-0 4-5-0	\$\frac{12-15-5}{24-3-3}\$ \$\frac{13-5-5}{8-10-5}\$ \$\frac{4-3-7}{2-5-8}\$ \$\frac{2-2-6}{10-6-6}\$ \$\frac{10-3-8}{9-6-6}\$ \$\frac{12-9-8}{8-10-8}\$ \$\frac{9-2-11}{7-2-5}\$ \$\frac{5-4-5}{8-5-8}\$ \$\frac{13-2-5}{11-3-14}\$ \$\frac{9-6-5}{5-4-9}\$ \$\frac{3-6-10}{3-6-10}\$	4-4-4 4-12-2 2-3-2 7-8-1 9-3-1 4-7-0 12-4-2 15-12-6 6-3-3 8-6-0 9-5-1 9-6-4 17-6-3 17-11-1 19-9-1 16-3-1 19-5-1 9-8-5 9-13-2 22-10-4 6-6-3
#8/8 DUKE at TULSA at Kansas State at Weber State WISCONSIN EASTERN WASHINGTON at BYU-Hawaii vs Arizona vs Syracuse SOUTHERN UTAH UNIVERSITY OF UTAH at Utah State NEVADA at Saint Mary's (CA) at Portland LOYOLA MARYMOUNT at San Francisco PEPPERDINE UNIVER. at San Diego at LMU Lions UNIV. OF PORTLAND at Seattle University	11-11-11 11/14/11 11/16/11 11/19/11 11/23/11 11/26/11 11/29/11 12/03/11 12/03/11 12/17/11 12/17/11 12/22/11 12/22/11 12/31/11 1/02/12 01/05/12 1/7/12 1/12/12 1/12/12 1/12/12 1/12/12 01/19/12 1/21/12 01/25/12	55-61 64-61 46-59 84-67 77-59 77-58 88-27 82-73 83-59 82-49 63-58 73-65 84-53 48-54 79-53 80-47 76-67 80-56 62-53 72-48 76-55 69-55	W L W W W W W W W W W W W W W W W W W W	VERMUNT,ST 5-2-1 4-3-0 0-3-0 8-1-1 10-3-2 9-2-1 7-3-2 9-0-4 7-1-1 9-4-1 14-4-0 12-3-1 5-2-2 3-2-0 3-3-2 6-4-2 5-2-0 12-1-0 0-1-4 3-2-0 6-1-0 14-2-1	NIELSON,MA DNP DNP DNP 0-0-0 DNP 0-1-0 0-2-0 DNP 0-0-0 2-1-0 DNP 0-0-0 0-2-0 DNP DNP DNP DNP DNP 0-0-0 0-1-0 DNP DNP 0-0-0 DNP	10-2-2 4-3-3 16-5-1 12-2-3 14-4-2 11-2-2 8-4-1 4-2-3 10-0-2 6-5-2 8-2-3 12-5-4 10-0-1 5-1-3 11-2-2 14-1-2 11-1-1 15-7-1 16-0-0 16-3-1 16-4-5 4-4-1	BROWN,KYLI DNP DNP DNP DNP DNP 0-1-0 2-0-0 DNP 0-0-0 0-0-1 DNP DNP 2-0-0 DNP 3-0-0 DNP	2-4-1 6-8-2 4-3-1 11-4-0 15-2-0 7-6-0 5-5-1 7-0-1 14-10-2 4-3-0 10-3-1 14-9-1 4-4-2 5-5-1 4-9-0 8-2-0 4-6-1 6-7-1 10-7-1 8-6-0 4-5-0 0-4-2	12-15-5 24-3-3 13-5-5 8-10-5 4-3-7 2-5-8 2-2-6 10-6-6 10-3-8 9-6-6 12-9-8 8-10-8 0-2-11 7-2-5 5-4-5 8-5-8 13-2-5 11-3-14 9-6-5 5-4-9 3-6-10 3-3-5	4-4-4 4-12-2 2-3-2 7-8-1 9-3-1 4-7-0 12-4-2 15-12-6 6-3-3 8-6-0 9-5-1 9-6-4 17-6-3 17-11-1 19-9-1 16-3-1 19-5-1 9-8-5 9-13-2 22-10-4 6-6-3 16-10-4
#8/8 DUKE at TULSA at Kansas State at Weber State WISCONSIN EASTERN WASHINGTON at BYU-Hawaii vs Arizona vs Syracuse SOUTHERN UTAH UNIVERSITY OF UTAH at Utah State NEVADA at Saint Mary's (CA) at Portland LOYOLA MARYMOUNT at San Francisco PEPPERDINE UNIVER. at San Diego at LMU Lions UNIV. OF PORTLAND at Seattle University at Santa Clara	11-11-11 11/14/11 11/16/11 11/19/11 11/23/11 11/26/11 11/29/11 12/1/11 12/03/11 12/18/11 12/10/11 12/17/11 12/22/11 12/22/11 12/31/11 1/02/12 01/05/12 1/7/12 1/12/12 1/12/12 1/14/12 01/19/12 1/21/12 01/25/12 1/28/12	55-61 64-61 46-59 84-67 77-59 77-58 88-27 82-73 83-59 82-49 63-58 73-65 84-53 48-54 79-53 80-47 76-67 80-56 62-53 72-48 76-55 69-55 74-64	W L W W W W W W W W W W W W W W W W W W	VERMUNT,ST 5-2-1 4-3-0 0-3-0 8-1-1 10-3-2 9-2-1 7-3-2 9-0-4 7-1-1 9-4-1 14-4-0 12-3-1 5-2-2 3-2-0 3-3-2 6-4-2 5-2-0 12-1-0 0-1-4 3-2-0 6-1-0 14-2-1 3-2-0	NIELSON,MA DNP DNP DNP 0-0-0 DNP 0-1-0 0-2-0 DNP 0-0-0 2-1-0 DNP 0-0-0 0-2-0 DNP DNP 0-0-0 0-1-0 DNP DNP DNP DNP DNP DNP DNP	10-2-2 4-3-3 16-5-1 12-2-3 14-4-2 11-2-2 8-4-1 4-2-3 10-0-2 6-5-2 8-2-3 12-5-4 10-0-1 5-1-3 11-2-2 14-1-2 11-1-1 15-7-1 16-0-0 16-3-1 16-4-5 4-4-1 10-5-0	BROWN,KYLI DNP DNP DNP DNP DNP 0-1-0 2-0-0 DNP 0-0-0 0-0-1 DNP DNP 2-0-0 DNP 3-0-0 DNP DNP DNP DNP DNP DNP DNP DNP	2-4-1 6-8-2 4-3-1 11-4-0 15-2-0 7-6-0 5-5-1 7-0-1 14-10-2 4-3-0 10-3-1 14-9-1 4-4-2 5-5-1 4-9-0 8-2-0 4-6-1 6-7-1 10-7-1 8-6-0 4-5-0 0-4-2 11-5-0	12-15-5 24-3-3 13-5-5 8-10-5 4-3-7 2-5-8 2-2-6 10-6-6 10-3-8 9-6-6 12-9-8 8-10-8 0-2-11 7-2-5 5-4-5 8-5-8 13-2-5 11-3-14 9-6-5 5-4-9 3-6-10 3-3-5 7-6-5	## A-4-4 4-12-2 2-3-2 7-8-1 9-3-1 4-7-0 12-4-2 15-12-6 6-3-3 8-6-0 9-5-1 9-6-4 17-6-3 17-11-1 19-9-1 16-3-1 19-5-1 9-8-5 9-13-2 22-10-4 6-6-3 16-10-4 17-11-2
#8/8 DUKE at TULSA at Kansas State at Weber State WISCONSIN EASTERN WASHINGTON at BYU-Hawaii vs Arizona vs Syracuse SOUTHERN UTAH UNIVERSITY OF UTAH at Utah State NEVADA at Saint Mary's (CA) at Portland LOYOLA MARYMOUNT at San Francisco PEPPERDINE UNIVER. at San Diego at LMU Lions UNIV. OF PORTLAND at Seattle University at Santa Clara at Pepperdine	11-11-11 11/14/11 11/16/11 11/19/11 11/23/11 11/26/11 11/29/11 12/1/11 12/03/11 12/8/11 12/17/11 12/17/11 12/22/11 12/31/11 1/02/12 01/05/12 1/7/12 1/12/12 1/14/12 01/19/12 1/21/12 1/21/12 1/21/12 01/25/12 1/28/12 02/02/12	55-61 64-61 46-59 84-67 77-59 77-58 82-27 82-73 83-59 82-49 63-58 73-65 84-53 48-54 79-53 80-47 76-67 80-56 62-53 72-48 76-55 69-55 74-64 49-61	W L W W W W W W W W W W W W W W W W W W	VERMUNT,ST 5-2-1 4-3-0 0-3-0 8-1-1 10-3-2 9-2-1 7-3-2 9-0-4 7-1-1 9-4-1 14-4-0 12-3-1 5-2-2 3-2-0 3-3-2 6-4-2 5-2-0 12-1-0 0-1-4 3-2-0 6-1-0 14-2-1 3-2-0 0-2-1	NIELSON,MA DNP DNP DNP 0-0-0 DNP 0-1-0 0-2-0 DNP 0-0-0 2-1-0 DNP 0-0-0 0-2-0 DNP DNP 0-0-0 0-1-0 DNP DNP DNP DNP DNP DNP DNP	10-2-2 4-3-3 16-5-1 12-2-3 14-4-2 11-2-2 8-4-1 4-2-3 10-0-2 6-5-2 8-2-3 12-5-4 10-0-1 5-1-3 11-2-2 14-1-2 11-1-1 15-7-1 16-0-0 16-3-1 16-4-5 4-4-1 10-5-0 6-5-1	BROWN,KYLI DNP DNP DNP DNP DNP 0-1-0 2-0-0 DNP 0-0-1 DNP DNP 2-0-0 DNP 3-0-0 DNP DNP DNP DNP DNP DNP DNP DNP DNP	2-4-1 6-8-2 4-3-1 11-4-0 15-2-0 7-6-0 5-5-1 7-0-1 14-10-2 4-3-0 10-3-1 14-9-1 4-4-2 5-5-1 4-9-0 8-2-0 4-6-1 6-7-1 10-7-1 8-6-0 4-5-0 0-4-2 11-5-0 4-2-1	12-15-5 24-3-3 13-5-5 8-10-5 4-3-7 2-5-8 2-2-6 10-6-6 10-3-8 9-6-6 12-9-8 8-10-8 0-2-11 7-2-5 5-4-5 8-5-8 13-2-5 11-3-14 9-6-5 5-4-9 3-6-10 3-3-5 7-6-5 10-4-8	4-4-4 4-12-2 2-3-2 7-8-1 9-3-1 4-7-0 12-4-2 15-12-6 6-3-3 8-6-0 9-5-1 9-6-4 17-6-3 17-11-1 19-9-1 16-3-1 19-5-1 9-8-5 9-13-2 22-10-4 6-6-3 16-10-4 17-11-2 15-13-4
#8/8 DUKE at TULSA at Kansas State at Weber State WISCONSIN EASTERN WASHINGTON at BYU-Hawaii vs Arizona vs Syracuse SOUTHERN UTAH UNIVERSITY OF UTAH at Utah State NEVADA at Saint Mary's (CA) at Portland LOYOLA MARYMOUNT at San Francisco PEPPERDINE UNIVER. at San Diego at LMU Lions UNIV. OF PORTLAND at Seattle University at Santa Clara at Pepperdine SAINT MARY'S COLLEGE	11-11-11 11/14/11 11/16/11 11/19/11 11/23/11 11/26/11 11/29/11 12/1/11 12/03/11 12/8/11 12/17/11 12/17/11 12/22/11 12/31/11 1/02/12 01/05/12 1/7/12 1/12/12 1/14/12 01/19/12 1/21/12 01/25/12 1/28/12 02/02/12 2/4/12	55-61 64-61 46-59 84-67 77-59 77-58 88-27 82-73 83-59 82-49 63-58 73-65 84-53 48-54 79-67 80-56 62-53 72-48 76-55 69-55 74-64 49-61 83-47	W L W W W W W W W W W W W W W W W W W W	VERMUNT,ST 5-2-1 4-3-0 0-3-0 8-1-1 10-3-2 9-2-1 7-3-2 9-0-4 7-1-1 9-4-1 14-4-0 12-3-1 5-2-2 3-2-0 3-3-2 6-4-2 5-2-0 12-1-0 0-1-4 3-2-0 6-1-0 14-2-1 3-2-0 0-2-1 7-4-3	NIELSON,MA DNP DNP DNP 0-0-0 DNP 0-1-0 0-2-0 DNP 0-0-0 2-1-0 DNP 0-0-0 0-2-0 DNP	10-2-2 4-3-3 16-5-1 12-2-3 14-4-2 11-2-2 8-4-1 4-2-3 10-0-2 6-5-2 8-2-3 12-5-4 10-0-1 5-1-3 11-2-2 14-1-2 11-1-1 15-7-1 16-0-0 16-3-1 16-4-5 4-4-1 10-5-0 6-5-1 8-3-4	BROWN,KYLI DNP DNP DNP DNP O-1-0 2-0-0 DNP 0-0-1 DNP DNP 2-0-0 DNP DNP 3-0-0 DNP DNP DNP DNP DNP DNP DNP DN	2-4-1 6-8-2 4-3-1 11-4-0 15-2-0 7-6-0 5-5-1 7-0-1 14-10-2 4-3-0 10-3-1 14-9-1 4-4-2 5-5-1 4-9-0 8-2-0 4-6-1 6-7-1 10-7-1 8-6-0 4-5-0 0-4-2 11-5-0 4-2-1 8-1-1	12-15-5 24-3-3 13-5-5 8-10-5 4-3-7 2-5-8 2-2-6 10-6-6 10-3-8 9-6-6 12-9-8 8-10-8 0-2-11 7-2-5 5-4-5 8-5-8 13-2-5 11-3-14 9-6-5 5-4-9 3-6-10 3-3-5 7-6-5 10-4-8 7-2-10	4-4-4 4-12-2 2-3-2 7-8-1 9-3-1 4-7-0 12-4-2 15-12-6 6-3-3 8-6-0 9-5-1 9-6-4 17-6-3 17-11-1 19-9-1 16-3-1 19-5-1 9-8-5 9-13-2 22-10-4 6-6-3 16-10-4 17-11-2 15-13-4 15-6-0
#8/8 DUKE at TULSA at Kansas State at Weber State WISCONSIN EASTERN WASHINGTON at BYU-Hawaii vs Arizona vs Syracuse SOUTHERN UTAH UNIVERSITY OF UTAH at Utah State NEVADA at Saint Mary's (CA) at Portland LOYOLA MARYMOUNT at San Francisco PEPPERDINE UNIVER. at San Diego at LMU Lions UNIV. OF PORTLAND at Seattle University at Santa Clara at Pepperdine SAINT MARY'S COLLEGE GONZAGA	11-11-11 11/14/11 11/16/11 11/19/11 11/23/11 11/26/11 11/29/11 12/1/11 12/03/11 12/8/11 12/10/11 12/17/11 12/22/11 12/31/11 1/02/12 01/05/12 1/7/12 1/12/12 1/14/12 01/19/12 1/21/12 1/21/12 1/28/12 02/02/12 2/4/12 2/9/12	55-61 64-61 46-59 84-67 77-59 77-58 88-27 82-73 83-59 82-49 63-58 73-65 84-53 48-54 79-53 80-56 62-53 72-48 76-55 69-55 74-64 49-61 83-47 70-40	W L W W W W W W W W W W W W W W W W W W	VERMUNT,ST 5-2-1 4-3-0 0-3-0 8-1-1 10-3-2 9-2-1 7-3-2 9-0-4 7-1-1 9-4-1 14-4-0 12-3-1 5-2-2 3-2-0 3-3-2 6-4-2 5-2-0 12-1-0 0-1-4 3-2-0 6-1-0 14-2-1 3-2-0 0-2-1 7-4-3 8-1-0	NIELSON,MA DNP DNP DNP 0-0-0 DNP 0-1-0 0-2-0 DNP 0-0-0 2-1-0 DNP 0-0-0 0-2-0 DNP DNP DNP 0-0-0 0-1-0 DNP	10-2-2 4-3-3 16-5-1 12-2-3 14-4-2 11-2-2 8-4-1 4-2-3 10-0-2 6-5-2 8-2-3 12-5-4 10-0-1 5-1-3 11-2-2 14-1-2 11-1-1 15-7-1 16-0-0 16-3-1 16-4-5 4-4-1 10-5-0 6-5-1 8-3-4 4-2-1	BROWN,KYLI DNP DNP DNP DNP 0-1-0 2-0-0 DNP 0-0-1 DNP 2-0-0 DNP 3-0-0 0-0-0 DNP DNP DNP DNP DNP DNP DNP DN	2-4-1 6-8-2 4-3-1 11-4-0 15-2-0 7-6-0 5-5-1 7-0-1 14-10-2 4-3-0 10-3-1 14-9-1 4-4-2 5-5-1 4-9-0 8-2-0 4-6-1 6-7-1 10-7-1 8-6-0 4-5-0 0-4-2 11-5-0 4-2-1 8-1-1 3-10-1	12-15-5 24-3-3 13-5-5 8-10-5 4-3-7 2-5-8 2-2-6 10-6-6 10-3-8 9-6-6 12-9-8 8-10-8 0-2-11 7-2-5 5-4-5 8-5-8 13-2-5 11-3-14 9-6-5 5-4-9 3-6-10 3-3-5 7-6-5 10-4-8 7-2-10 8-2-10	4-4-4 4-12-2 2-3-2 7-8-1 9-3-1 4-7-0 12-4-2 15-12-6 6-3-3 8-6-0 9-5-1 9-6-4 17-6-3 17-11-1 19-9-1 16-3-1 19-5-1 9-8-5 9-13-2 22-10-4 6-6-3 16-10-4 17-11-2 15-13-4 15-6-0 11-10-4
#8/8 DUKE at TULSA at Kansas State at Weber State WISCONSIN EASTERN WASHINGTON at BYU-Hawaii vs Arizona vs Syracuse SOUTHERN UTAH UNIVERSITY OF UTAH at Utah State NEVADA at Saint Mary's (CA) at Portland LOYOLA MARYMOUNT at San Francisco PEPPERDINE UNIVER. at San Diego at LMU Lions UNIV. OF PORTLAND at Seattle University at Santa Clara at Pepperdine SAINT MARY'S COLLEGE GONZAGA SAN FRANCISCO	11-11-11 11/14/11 11/16/11 11/19/11 11/23/11 11/26/11 11/29/11 12/1/11 12/8/11 12/10/11 12/17/11 12/17/11 12/22/11 12/31/11 10/2/12 01/05/12 1/7/12 1/12/12 01/105/12 1/12/12 01/19/12 1/21/12 01/25/12 1/28/12 02/02/12 2/4/12 2/9/12 2/16/12	55-61 64-61 46-59 84-67 77-59 77-58 88-27 82-73 83-59 82-49 63-58 73-65 84-53 48-54 79-53 80-56 62-53 72-48 76-55 69-55 74-61 83-47 70-40 64-71	W L W W W W W W W W W W W W W W W W W W	5-2-1 4-3-0 0-3-0 8-1-1 10-3-2 9-2-1 7-3-2 9-0-4 7-1-1 9-4-1 14-4-0 12-3-1 5-2-2 3-2-0 3-3-2 6-4-2 5-2-0 12-1-0 0-1-4 3-2-0 6-1-0 14-2-1 3-2-0 0-2-1 7-4-3 8-1-0 4-6-1	NIELSON,MA DNP DNP DNP 0-0-0 DNP 0-1-0 0-2-0 DNP 0-0-0 2-1-0 DNP 0-0-0 0-2-0 DNP DNP DNP 0-0-0 0-1-0 DNP	10-2-2 4-3-3 16-5-1 12-2-3 14-4-2 11-2-2 8-4-1 4-2-3 10-0-2 6-5-2 8-2-3 12-5-4 10-0-1 5-1-3 11-2-2 14-1-2 11-1-1 15-7-1 16-0-0 16-3-1 16-4-5 4-4-1 10-5-0 6-5-1 8-3-4 4-2-1 12-4-0	BROWN,KYLI DNP DNP DNP DNP 0-1-0 2-0-0 DNP 0-0-0 0-0-1 DNP 2-0-0 DNP DNP 3-0-0 0-0-0 DNP	2-4-1 6-8-2 4-3-1 11-4-0 15-2-0 7-6-0 5-5-1 7-0-1 14-10-2 4-3-0 10-3-1 14-9-1 4-4-2 5-5-1 4-9-0 8-2-0 4-6-1 6-7-1 10-7-1 8-6-0 4-5-0 0-4-2 11-5-0 4-2-1 8-1-1 3-10-1 2-6-5	12-15-5 24-3-3 13-5-5 8-10-5 4-3-7 2-5-8 2-2-6 10-6-6 10-3-8 9-6-6 12-9-8 8-10-8 0-2-11 7-2-5 5-4-5 8-5-8 13-2-5 11-3-14 9-6-5 5-4-9 3-6-10 3-3-5 7-6-5 10-4-8 7-2-10 8-2-10 15-7-6	4-4-4 4-12-2 2-3-2 7-8-1 9-3-1 4-7-0 12-4-2 15-12-6 6-3-3 8-6-0 9-5-1 9-6-4 17-6-3 17-11-1 19-9-1 16-3-1 19-5-1 9-8-5 9-13-2 22-10-4 6-6-3 16-10-4 17-11-2 15-13-4 15-6-0 11-10-4 16-11-2
#8/8 DUKE at TULSA at Kansas State at Weber State WISCONSIN EASTERN WASHINGTON at BYU-Hawaii vs Arizona vs Syracuse SOUTHERN UTAH UNIVERSITY OF UTAH at Utah State NEVADA at Saint Mary's (CA) at Portland LOYOLA MARYMOUNT at San Francisco PEPPERDINE UNIVER. at San Diego at LMU Lions UNIV. OF PORTLAND at Seattle University at Santa Clara at Pepperdine SAINT MARY'S COLLEGE GONZAGA SAN FRANCISCO UNIV. OF SAN DIEGO	11-11-11 11/14/11 11/16/11 11/19/11 11/23/11 11/26/11 11/29/11 12/1/11 12/8/11 12/10/11 12/17/11 12/17/11 12/22/11 12/31/11 1/02/12 01/05/12 1/7/12 1/12/12 1/12/12 1/12/12 01/19/12 1/21/12 01/25/12 1/28/12 02/02/12 2/4/12 2/9/12 2/16/12 2/18/12	55-61 64-61 46-59 84-67 77-59 77-58 88-27 82-73 83-59 82-49 63-58 73-65 84-53 48-54 79-53 80-47 76-67 80-56 62-53 72-48 76-55 69-55 74-64 49-61 83-47 70-40 64-71 64-50	W L W W W W W W W W W W W W W W W W W W	5-2-1 4-3-0 0-3-0 8-1-1 10-3-2 9-2-1 7-3-2 9-0-4 7-1-1 9-4-1 14-4-0 12-3-1 5-2-2 3-2-0 3-3-2 6-4-2 5-2-0 12-1-0 0-1-4 3-2-0 6-1-0 14-2-1 3-2-0 0-2-1 7-4-3 8-1-0	NIELSON,MA DNP DNP DNP 0-0-0 DNP 0-1-0 0-2-0 DNP 0-0-0 2-1-0 DNP 0-0-0 0-2-0 DNP DNP DNP 0-0-0 0-1-0 DNP	10-2-2 4-3-3 16-5-1 12-2-3 14-4-2 11-2-2 8-4-1 4-2-3 10-0-2 6-5-2 8-2-3 12-5-4 10-0-1 5-1-3 11-2-2 14-1-2 11-1-1 15-7-1 16-0-0 16-3-1 16-4-5 4-4-1 10-5-0 6-5-1 8-3-4 4-2-1	BROWN,KYLI DNP DNP DNP DNP 0-1-0 2-0-0 DNP 0-0-0 0-0-1 DNP 2-0-0 DNP 3-0-0 DNP	2-4-1 6-8-2 4-3-1 11-4-0 15-2-0 7-6-0 5-5-1 7-0-1 14-10-2 4-3-0 10-3-1 14-9-1 4-4-2 5-5-1 4-9-0 8-2-0 4-6-1 6-7-1 10-7-1 8-6-0 4-5-0 0-4-2 11-5-0 4-2-1 8-1-1 3-10-1	12-15-5 24-3-3 13-5-5 8-10-5 4-3-7 2-5-8 2-2-6 10-6-6 10-3-8 9-6-6 12-9-8 8-10-8 0-2-11 7-2-5 5-4-5 8-5-8 13-2-5 11-3-14 9-6-5 5-4-9 3-6-10 3-3-5 7-6-5 10-4-8 7-2-10 8-2-10 15-7-6 14-3-5	4-4-4 4-12-2 2-3-2 7-8-1 9-3-1 4-7-0 12-4-2 15-12-6 6-3-3 8-6-0 9-5-1 9-6-4 17-6-3 17-11-1 19-9-1 16-3-1 19-5-1 9-8-5 9-13-2 22-10-4 6-6-3 16-10-4 17-11-2 15-13-4 15-6-0 11-10-4
#8/8 DUKE at TULSA at Kansas State at Weber State WISCONSIN EASTERN WASHINGTON at BYU-Hawaii vs Arizona vs Syracuse SOUTHERN UTAH UNIVERSITY OF UTAH at Utah State NEVADA at Saint Mary's (CA) at Portland LOYOLA MARYMOUNT at San Francisco PEPPERDINE UNIVER. at San Diego at LMU Lions UNIV. OF PORTLAND at Seattle University at Santa Clara at Pepperdine SAINT MARY'S COLLEGE GONZAGA SAN FRANCISCO	11-11-11 11/14/11 11/16/11 11/19/11 11/23/11 11/26/11 11/29/11 12/1/11 12/8/11 12/10/11 12/17/11 12/17/11 12/22/11 12/31/11 10/2/12 01/05/12 1/7/12 1/12/12 01/105/12 1/12/12 01/19/12 1/21/12 01/25/12 1/28/12 02/02/12 2/4/12 2/9/12 2/16/12	55-61 64-61 46-59 84-67 77-59 77-58 88-27 82-73 83-59 82-49 63-58 73-65 84-53 48-54 79-53 80-56 62-53 72-48 76-55 69-55 74-61 83-47 70-40 64-71	W L W W W W W W W W W W W W W W W W W W	5-2-1 4-3-0 0-3-0 8-1-1 10-3-2 9-2-1 7-3-2 9-0-4 7-1-1 9-4-1 14-4-0 12-3-1 5-2-2 3-2-0 3-3-2 6-4-2 5-2-0 12-1-0 0-1-4 3-2-0 6-1-0 14-2-1 3-2-0 0-2-1 7-4-3 8-1-0 4-6-1 7-2-1	NIELSON,MA DNP DNP DNP 0-0-0 DNP 0-1-0 0-2-0 DNP 0-0-0 2-1-0 DNP 0-0-0 0-2-0 DNP	10-2-2 4-3-3 16-5-1 12-2-3 14-4-2 11-2-2 8-4-1 4-2-3 10-0-2 6-5-2 8-2-3 12-5-4 10-0-1 5-1-3 11-2-2 14-1-2 11-1-1 15-7-1 16-0-0 16-3-1 16-4-5 4-4-1 10-5-0 6-5-1 8-3-4 4-2-1 12-4-0 11-2-1	BROWN,KYLI DNP DNP DNP DNP 0-1-0 2-0-0 DNP 0-0-0 0-0-1 DNP 2-0-0 DNP DNP 3-0-0 0-0-0 DNP	2-4-1 6-8-2 4-3-1 11-4-0 15-2-0 7-6-0 5-5-1 7-0-1 14-10-2 4-3-0 10-3-1 14-9-1 4-4-2 5-5-1 4-9-0 8-2-0 4-6-1 6-7-1 10-7-1 8-6-0 4-5-0 0-4-2 11-5-0 4-2-1 8-1-1 3-10-1 2-6-5 0-5-1	12-15-5 24-3-3 13-5-5 8-10-5 4-3-7 2-5-8 2-2-6 10-6-6 10-3-8 9-6-6 12-9-8 8-10-8 0-2-11 7-2-5 5-4-5 8-5-8 13-2-5 11-3-14 9-6-5 5-4-9 3-6-10 3-3-5 7-6-5 10-4-8 7-2-10 8-2-10 15-7-6	## A-4-4 4-12-2 2-3-2 7-8-1 9-3-1 4-7-0 12-4-2 15-12-6 6-3-3 8-6-0 9-5-1 9-6-4 17-6-3 17-11-1 19-9-1 16-3-1 19-5-1 9-8-5 9-13-2 22-10-4 6-6-3 16-10-4 17-11-2 15-13-4 15-6-0 11-10-4 16-11-2 12-13-2

THE STAT CREW SYSTEM Brigham Young University Points-Rebounds-Assists (as of Feb 25, 2012) All games

				41	50	55
Opponent	Date	Score		BAILEY,MOR	NAWAHINE,V	RYSER,KARI
#8/8 DUKE	11-11-11	55-61	L	DNP	DNP	DNP
at TULSA	11/14/11	64-61	W	5-4-0	DNP	DNP
at Kansas State	11/16/11	46-59	L	0-2-0	DNP	DNP
at Weber State	11/19/11	84-67	W	4-0-0	DNP	DNP
WISCONSIN	11/23/11	77-59	W	0-1-0	DNP	DNP
EASTERN WASHINGTON	11/26/11	77-58	W	2-3-0	DNP	DNP
at BYU-Hawaii	11/29/11	88-27	W	7-4-1	DNP	DNP
vs Arizona	12/1/11	82-73	W	DNP	DNP	DNP
vs Syracuse	12/03/11	83-59	W	2-2-0	DNP	DNP
SOUTHERN UTAH	12/8/11	82-49	W	4-4-1	DNP	0-0-0
UNIVERSITY OF UTAH	12/10/11	63-58	W	DNP	DNP	DNP
at Utah State	12/17/11	73-65	W	0-0-0	DNP	DNP
NEVADA	12/22/11	84-53	W	4-2-0	0-1-0	0-0-0
at Saint Mary's (CA)	12/31/11	48-54	L	DNP	DNP	DNP
at Portland	1/02/12	79-53	W	2-1-0	DNP	DNP
LOYOLA MARYMOUNT	01/05/12	80-47	W	4-4-0	DNP	DNP
at San Francisco	1/7/12	76-67	W	0-3-0	DNP	DNP
PEPPERDINE UNIVER.	1/12/12	80-56	W	1-1-0	DNP	DNP
at San Diego	1/14/12	62-53	W	DNP	DNP	DNP
at LMU Lions	01/19/12	72-48	W	0-0-0	DNP	DNP
UNIV. OF PORTLAND	1/21/12	76-55	W	5-0-1	DNP	DNP
at Seattle University	01/25/12	69-55	W	DNP	DNP	DNP
at Santa Clara	1/28/12	74-64	W	0-0-0	DNP	DNP
at Pepperdine	02/02/12	49-61	L	0-0-0	DNP	DNP
SAINT MARY'S COLLEGE	2/4/12	83-47	W	2-2-1	0-0-0	0-0-0
GONZAGA	2/9/12	70-40	W	2-1-0	DNP	DNP
SAN FRANCISCO	2/16/12	64-71	L	DNP	DNP	DNP
UNIV. OF SAN DIEGO	2/18/12	64-50	W	0-0-0	DNP	DNP
SANTA CLARA	2/23/12	84-57	W	0-1-1	DNP	DNP
at GONZAGA BULLDOGS	02/25/12	60-77	L	0-0-0	DNP	DNP

THE STAT CREW SYSTEM

Brigham Young University Team Game-by-Game Comparison (as of Feb 25, 2012)

All games

Opponent	1st	2nd	Score	Mar	Total FG	FG Pct	3-Pointers	3FG Pct	Free Throws	FT Pct	Rebo	unds	Assist	T/Over	Block	Steal	Fouls
#8/8 DUKE	20/27	35/34	55-61	(6)	19-56/23-53	.339/.434	7-22/5-14	.318/.357	10-13/10-18	.769/.556	41/35	+6	17/16	22/17	4/6	8/14	17/16
TULSA	28/27	36/34	64-61	+3	21-52/21-56	.404/.375	8-17/4-11	.471/.364	14-25/15-23	.560/.652	41/38	+3	16/8	24/22	5/4	9/7	26/20
Kansas State	21/29	25/30	46-59	(13)	19-55/23-62	.345/.371	3-14/3-17	.214/.176	5-5/10-12	1000/.833	35/40	(5)	11/11	16/9	2/4	6/5	14/7
Weber State	48/28	36/39	84-67	+17	28-58/25-68	.483/.368	2-13/3-20	.154/.150	26-31/14-19	.839/.737	43/36	+7	16/10	13/14	5/1	9/3	17/22
WISCONSIN	46/33	31/26	77-59	+18	31-58/20-48	.534/.417	5-18/3-15	.278/.200	10-12/16-21	.833/.762	29/31	(2)	21/10	10/19	6/0	14/5	19/15
EASTERN WASHINGTON	36/19	41/39	77-58	+19	22-61/19-58	.361/.328	6-18/8-20	.333/.400	27-37/12-19	.730/.632	49/43	+6	17/14	15/21	6/6	8/8	18/25
BYU-Hawaii	48/8	40/19	88-27	+61	37-81/12-44	.457/.273	4-16/1-9	.250/.111	10-14/2-5	.714/.400	46/34	+12	21/4	16/46	4/1	29/8	11/10
Arizona	38/33	44/40	82-73	+9	30-62/27-59	.484/.458	11-21/6-16	.524/.375	11-15/13-16	.733/.813	35/35	-	27/14	19/21	7/3	9/8	12/14
Syracuse	45/25	38/34	83-59	+24	31-63/20-54	.492/.370	11-26/0-7	.423/.000	10-17/19-23	.588/.826	36/36	-	27/7	14/19	1/2	8/6	20/13
SOUTHERN UTAH	35/15	47/34	82-49	+33	28-70/13-62	.400/.210	4-14/2-9	.286/.222	22-31/21-31	.710/.677	54/49	+5	21/7	18/28	15/2	15/7	27/25
UNIVERSITY OF UTAH	30/29	33/29	63-58	+5	22-53/20-51	.415/.392	8-20/10-20	.400/.500	11-15/8-12	.733/.667	34/34	-	17/13	7/11	3/0	4/1	13/15
Utah State	24/34	49/31	73-65	+8	25-63/24-55	.397/.436	11-30/6-15	.367/.400	12-16/11-16	.750/.688	45/30	+15	21/16	16/13	3/1	12/7	12/12
NEVADA	44/22	40/31	84-53	+31	35-59/18-56	.593/.321	3-10/2-10	.300/.200	11-15/15-26	.733/.577	40/32	+8	28/9	22/23	6/1	15/13	20/15
Saint Mary's (CA)	24/30	24/24	48-54	(6)	15-46/15-51	.326/.294	6-21/2-8	.286/.250	12-17/22-28	.706/.786	31/43	(12)	12/7	20/20	4/0	8/7	22/17
Portland	27/26	52/27	79-53	+26	27-67/18-59	.403/.305	11-28/3-10	.393/.300	14-17/14-21	.824/.667	45/36	+9	16/12	17/17	14/2	6/7	17/17
LOYOLA MARYMOUNT	48/22	32/25	80-47	+33	33-63/17-52	.524/.327	9-19/3-12	.474/.250	5-6/10-15	.833/.667	42/25	+17	19/5	12/10	5/5	2/4	14/12
San Francisco	38/32	38/35	76-67	+9	30-57/24-67	.526/.358	9-20/4-18	.450/.222	7-12/15-19	.583/.789	41/33	+8	14/6	19/12	6/5	5/10	16/10
PEPPERDINE UNIVER.	37/27	43/29	80-56	+24	33-61/20-63	.541/.317	7-20/3-13	.350/.231	7-9/13-15	.778/.867	42/31	+11	26/9	19/17	10/1	14/9	13/13
San Diego	30/29	32/24	62-53	+9	23-50/19-63	.460/.302	5-16/2-17	.313/.118	11-16/13-16	.688/.813	36/40	(4)	15/6	17/15	9/0	10/8	14/15
LMU Lions	31/20	41/28	72-48	+24	28-55/18-53	.509/.340	5-15/5-11	.333/.455	11-15/7-10	.733/.700	38/28	+10	22/12	13/17	5/2	11/7	11/13
UNIV. OF PORTLAND	41/28	35/27	76-55	+21	29-68/18-54	.426/.333	9-24/6-19	.375/.316	9-13/13-16	.692/.813	42/37	+5	24/10	10/18	6/3	12/6	13/15
Seattle University	36/22	33/33	69-55	+14	27-54/18-63	.500/.286	8-19/5-23	.421/.217	7-11/14-18	.636/.778	38/39	(1)	17/8	16/13	8/0	7/7	14/13
Santa Clara	36/39	38/25	74-64	+10	25-63/24-57	.397/.421	7-18/5-23	.389/.217	17-22/11-14	.773/.786	43/32	+11	11/8	13/16	3/2	3/4	13/17
Pepperdine	23/22	26/39	49-61	(12)	18-49/18-51	.367/.353	4-24/5-14	.167/.357	9-12/20-26	.750/.769	36/34	+2	16/7	23/13	6/1	7/12	19/12
SAINT MARY'S COLLEGE	44/23	39/24	83-47	+36	33-70/12-47	.471/.255	8-24/1-10	.333/.100	9-14/22-29	.643/.759	35/43	(8)	28/9	9/29	9/0	17/7	20/14
GONZAGA	24/20	46/20	70-40	+30	23-51/14-64	.451/.219	6-17/3-11	.353/.273	18-23/9-13	.783/.692	44/37	+7	21/7	18/15	5/1	6/9	9/20
SAN FRANCISCO	32/35	32/36	64-71	(7)	24-76/22-58	.316/.379	2-20/8-21	.100/.381	14-17/19-22	.824/.864	51/39	+12	17/13	13/13	7/1	7/6	20/17
UNIV. OF SAN DIEGO	26/26	38/24	64-50	+14	21-58/19-57	.362/.333	7-22/5-16	.318/.313	15-21/7-8	.714/.875	44/36	+8	15/10	10/15	5/6	6/3	11/15
SANTA CLARA	46/22	38/35	84-57	+27	32-68/17-61	.471/.279	8-19/8-23	.421/.348	12-13/15-23	.923/.652	56/30	+26	30/11	18/11	6/3	8/10	18/13
GONZAGA BULLDOGS	27/29	33/48	60-77	(17)	20-55/30-61	.364/.492	9-20/4-11	.450/.364	11-14/13-20	.786/.650	34/38	(4)	15/18	20/13	4/3	7/12	17/13

Note: Game totals are displayed in the format TEAM/OPPONENT for each category

2011-2012 BYU BASKETBALL RADIO/TV ROSTER



SADI DIAS Freshman, 5-7, guard



STEPHANIE ROVETTI FRESHMAN, 5-6, GUARD



ASHLEY GARFIELD FRESHMAN, 5-10, GUARD



KIM PARKER Sophomore, 5-11, Guard



JENNIFER HAMSON SOPHOMORE, 6-7, CENTER



ALEXIS KAFUSI JUNIOR, 6–1, FORWARD



XOJIAN HARRY FRESHMAN, 5-11, GUARD



STEPHANIE VERMUNT SOPHOMORE, 6-0, FOWARD/



MACKENZIE NIELSON FRESHMAN, 6-0, FORWARD



LEXI EATON FRESHMAN, 5-10, GUARD



KYLIE BROWN Freshman, 5-7, Guard



DANI PETERSON Senior, 6-1, Forward



HALEY STEED Senior, 5-4, guard



KRISTEN RILEY
SENIOR, 6-3, FORWARD



MORGAN BAILEY
FRESHMAN, 6-2, FORWARD



VALERIE NAWAHINE FRESHMAN, 5-9, GUARD



KARI RYSER Sophomore, 5-8, Guard



JEFF JUDKINS HEAD COACH



CHRIS BOETTCHER
ASSISTANT COACH



MELINDA BENDALL Assistant coach



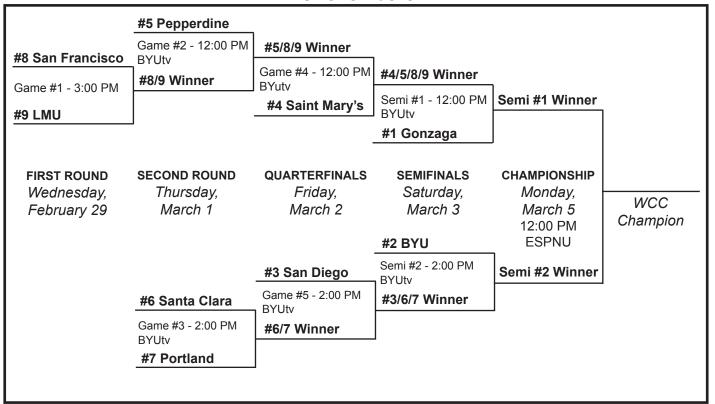
RAY STEWART ASSISTANT COACH





2012 ZAPPOS.COM WCC CHAMPIONSHIPS

Women's Bracket



Men's Bracket

