

Gopher Basketball 2007 • 08



Guard/Forward

Jr./Jr. | 6-5 | 210

Shakopee, Minnesota | Shakopee High School

Jamal ABU-SHAMALA

33

Originally a walk-on in the fall of 2005 and has earned a scholarship and a role in the playing rotation • an excellent outside shooter, he shot .431 (44-102) from three-point range during the 2007-08 season, the second-best season mark in Gopher history.

MILESTONES:

Shot .431 (44-102) from three-point range during the 2007-08 season, the second-best season mark in Gopher history • scored in double figures eight times in 2006-07 and 13 times in his career • scored his 300th career point on Feb. 10, 2007 at Michigan

2006-07 | SOPHOMORE SEASON:

Averaged 8.2 points per game in conference action, improving from 4.8 in non-conference play • played in all 31 games, making 20 starts • ranked fourth overall in the conference in three-point field goal percentage at .431 (44-102) • in league games only, finished sixth in three-point field goal percentage at .443 (27-61) • 12th in three-pointers made at 1.69 per game • notched a career-best 27 points on 8-of-13 shooting and 5-of-8 from three-point range • scored 14 points, was 5-of-8 from the field, 4-of-6 from threepoint range in 30 minutes vs. Ohio State (2/18) • had 11 points, was 3-of-4 from beyond the arc in 19 minutes at Michigan (2/10) • led the team with a career-high 19 points, with 7-of-11 from the field and 5-of-8 from behind the arc in a career-high 38 minutes vs. Northwestern (1/31) • had eight points, two rebounds and an assist in 30 minutes vs. Penn State (1/27) • went 5-of-6 from the field, 3-of-4 from behind the arc for a total of 14 points in a career-high 36 minutes vs. Purdue (1/3) • went 3-for-5 from the field and 3-for-4 from behind the arc for a total of nine points vs. UCF (12/12) • hit game-tying shot with the clock winding down to send the game into the second overtime at UAB (12/5) • had six points and five rebounds in 20 minutes vs. Arizona State (12/2) • went 4-of-7 from the field, 2-of-3 from three point range, and 2-of-2 from the line for 12 points in 28 minutes vs. Montana (11/26) • had three points and a career-high five assists in 28 minutes vs. Long Island (11/17) • scored four points and grabbed six rebounds in 29 minutes before fouling out vs. North Dakota State (11/13) • letterwinner.

2005-06 | FRESHMAN SEASON:

Had five points in 11 minutes at Cincinnati (3/21) in the NIT Second Round • had six points, two rebounds and a block in nine minutes vs. Wake Forest (3/15) in NIT First Round • led team with 15 points, was 4-of-4 from beyond the arc, and grabbed five boards in 27 minutes at Northwestern (2/4) • scored the first five points of the game and finished with eight points with an assist and a rebound in 24 minutes vs. Purdue (2/22) • had 11 points, was 5-of-6 from the line in the final minutes with four rebounds, one assist and two steals in 27 minutes vs. lowa (2/18) • had seven points, a rebound and an assist in 17 minutes vs. Michigan State (2/11) • started his second straight game and led the team with 16 points, on 6-of-10 shooting, 4-of-7 from beyond the arc in 30 minutes at Ohio State (2/4) • made his third career start, first in Big Ten play and scored seven points, on 3-of-6 shooting, with two assists in 25 minutes • started his second career game and scored seven points with four rebounds, two assists, one block and one steal in 22 minutes vs. South Dakota State (12/23) • did not miss a field goal attempt over a three-game stretch in December (made 11 straight field goals) • had 13 points, was 5-of-5 from the field, 2-of-2 from three, with two rebounds in 25 minutes vs. Grambling (12/21) • scored a career-high 14 points on 5-of-5 shooting, 3-of-3 from beyond the arc, with two assists and two steals in a career-high 31 minutes at Arizona State (12/5) • started his first game as a Golden Gopher, scored three points and grabbed four rebounds in 27 minutes vs. Coastal Carolina (12/3) • scored five points, grabbed a career-high nine rebounds in 28 minutes at Maryland (11/30); it was the fourth straight game with a career-high minutes played • matched a career-high with eight points and six rebounds in 27 minutes vs. Gardner-Webb (11/28) • had a careerhigh eight points, on 3-of-7 shooting, 2-of-5 from three-point range, with two rebounds,



one assist and one steal in 23 minutes vs. Chattanooga (11/26) • scored his first points as a Golden Gopher with a three-pointer against North Dakota State (11/18) • letterwinner

HIGH SCHOOL:

A graduate of Shakopee High School • high school coaches were Bruce Kugath and Terry Techaim • a Minnesota Mr. Basketball finalist • named all-state his senior season • first team all-metro by the St. Paul Pioneer Press • two-time all-conference selection • top-10 Timberwolves award • team captain and most valuable player • named athlete of the week twice by the Minneapolis Star Tribune and KARE Channel 11 • team won the state championship his senior year • named to the all-tournament team his senior year • averaged 19.8 points, 6.6 rebounds and 2.5 assists his senior season • shot 56 percent from the field, 79 percent from the line and 44 percent from three-point range • academic all-state • 'A' honor roll member • honor graduate • earned letters in basketball and track & field.

PERSONAL:

Son of Subhy Abu-Shamala and Carolyn Kenmore $\, \bullet \,$ business and marketing education major $\, \bullet \,$ born July 25, 1987.

CAREER HIGHS

Minutes

(2/24/07)

(2/24/07)

Rebounds

38 at Northwestern (1/31/07) Points 28 vs. Michigan (2/24/07) FG Attempts 13 vs. Michigan (2/24/07) FG Made

FG Made 8 vs. Michigan (2/24/07) FT Attempts 6 - twice; last vs. Michigan

FT Made 6 vs. Michigan (2/24/07) 3-Point FG Attempts 8 - twice; last vs. Michigan

3-Point FG Made 5 - twice; last vs. Michigan (2/24/07)

9 at Maryland (11/30/05)

Assists

5 vs. Long Island

(11/17/06) **Steals** 2 - four times; last vs. Iowa

(2/22/07) Blocks

1- 10 times at Northwestern (1/31/07)

						3-POINT					REBOUND	S							
Season	Gp	Gs	Min	Avg	Fg-Fga	Pct	Fg-Fga	Pct.	Ft-Fta	Pct.	0-D/Tot	Avg	Asst	TO	Blk	ST	Pf/Dq	Pts	Avg
2005-06	30	10	457	15.2	51-108	.472	28-59	.475	19-25	.760	22-37/59	2.0	16	22	3	6	23/0	149	5.0
2006-07	31	20	735	23.7	66-165	.400	44-102	.431	26-32	.812	16-79/95	3.1	28	37	7	13	41/1	202	6.5
Career	61	30	1192	19.5	117-273	.429	72-161	.447	45-57	.789	38-116/154	2.5	44	59	10	19	64/1	351	5.7

ABU-SHAMALA'S GAME-BY-GAME STATISTICS

2006-07 GAME-BY-GAME

Opponent (Date)	Start	Min	Fg-Fa	3g-3a	Ft-Fta	0-D/T	PF	A	TO	Blk	Stl	Pts
North Dakota St. (11/13)	N	29	2-5	0-1	0-0	3-3/6	5	2	5	0	0	4
Long Island (11/17)	N	28	1-8	1-6	0-0	1-1/2	0	5	0	1	0	3
Iowa State (11/21)	N	17	0-4	0-2	0-0	0-0/0	2	1	1	0	0	0
vs. Marist (11/23)	N	22	2-7	2-5	0-0	1-4/5	1	0	0	1	1	6
vs. Southern Illinois (11/2	(4) Y	17	0-2	0-1	0-0	0-2/2	1	0	0	0	0	0
vs. Montana (11/26)	N	28	4-7	2-3	2-2	0-3/3	3	1	0	0	2	12
Clemson (11/29)	Υ	22	2-6	1-3	0-0	1-1/2	1	1	3	0	0	5
Arizona State (12/2)	N	20	1-5	1-2	3-4	2-3/5	0	0	2	0	1	6
at UAB (12/5)	Υ	9	1-1	0-0	0-0	0-0/0	1	0	0	0	0	2
South Dakota State (12/7	7) N	20	1-4	1-3	0-0	0-3/3	1	1	3	2	0	3
Arkansas-Little Rock (12)	9) N	14	0-2	0-0	0-0	0-2/2	1	2	1	0	0	0
UCF (12/12)	N	19	3-5	3-4	0-0	0-1/1	3	1	0	0	1	9
at UNLV (12/22)	Υ	28	4-8	4-5	0-0	1-3/4	1	0	1	0	0	12
SE Louisiana (12/30)	Υ	27	1-5	0-2	0-0	1-3/4	2	0	3	0	0	2
Purdue (1/3)	Υ	36	5-6	3-4	1-2	0-5/5	2	3	0	0	1	14
at Wisconsin (1/6)	Υ	35	2-5	0-1	1-2	0-3/3	1	2	3	1	0	5
at Iowa (1/13)	Υ	19	2-7	1-4	0-1	1-3/4	3	1	1	1	1	5
Illinois (1/17)	Υ	23	1-2	1-2	2-2	0-5/5	1	0	0	0	1	5
Northwestern (1/20)	Υ	29	3-8	0-4	0-0	1-2/3	3	0	1	0	1	6
at Michigan State (1/24)	Υ	25	3-6	2-4	3-4	1-3/4	0	1	2	0	0	11
Penn State (1/27)	Υ	30	2-6	2-5	2-2	0-2/2	0	1	1	0	0	8
at Northwestern (1/31)	Υ	38	7-11	5-8	0-1	1-3/4	1	0	2	1	1	19
at Illinois (2/3)	Υ	23	0-7	0-5	0-0	0-5/5	0	0	2	0	0	0
lowa (2/7)	Υ	18	1-3	1-3	2-2	1-3/4	1	3	1	0	0	5
at Michigan (2/10)	Υ	19	3-5	3-4	2-2	0-1/1	2	1	0	0	0	11
Wisconsin (2/14)	Υ	12	0-2	0-1	0-0	0-1/1	1	0	1	0	0	0
Ohio State (2/18)	Υ	30	5-8	4-6	0-0	0-1/1	1	1	0	0	0	14
at Indiana (2/21)	Υ	10	0-2	0-1	0-0	0-2/2	0	0	1	0	0	0
Michigan (2/24)	N	35	8-13	5-8	6-6	1-5/6	0	1	0	0	2	27
at Purdue (2/28)	Υ	22	0-1	0-1	0-0	0-3/3	1	0	2	0	0	0
vs. Michigan (3/8) BTT	Υ	31	2-4	2-4	2-2	0-3/3	2	0	1	0	1	8
Totals	32/21	735	66-165	44-102	26-32	16-79/95	41	28	37	7	13	202

2005-06 GAME-BY-GAME

Opponent (Date)	Start	Min	Fg-Fa	3g-3a	Ft-Fta	0-D/T	PF	Α	TO	Blk	Stl	Pts
North Dakota St. (11/18)	N	4	1-2	1-1	0-0	0-0/0	0	0	1	0	0	3
Chattanooga (11/26)	N	23	3-7	2-5	0-0	1-1/2	1	1	1	0	1	8
Gardner-Webb (11/28)	N	27	3-7	0-4	2-2	4-2/6	1	1	1	0	0	8
at Maryland (11/30)	N	28	2-6	1-3	0-0	4-5/9	4	1	1	0	0	4
Coastal Carolina (12/3)	Υ	27	1-2	1-1	0-0	0-4/4	2	0	3	0	0	3
at Arizona State (12/5)	N	31	5-5	3-3	1-2	1-2/3	1	2	0	0	2	14
UNLV (12/10)	N	8	1-1	1-1	0-0	0-0/0	0	0	0	0	0	3
UAB (12/14)			D	id Not Pl	ay							
Grambling (12/21)	N	25	5-5	2-2	1-2	0-2/2	0	0	0	0	0	13
South Dakota State (12/	23) Y	22	2-3	1-2	2-2	2-2/4	2	2	0	1	1	7
Oral Roberts (12/31)	N	1	0-0	0-0	0-0	0-0/0	0	0	0	0	0	0
Northwestern (1/7)	N	10	1-1	1-1	0-0	0-0/0	3	1	0	0	0	3
Wisconsin (1/10)	N	5	0-0	0-0	0-0	0-0/0	0	0	0	0	0	0
at Purdue (1/14)	N	1	0-0	0-0	0-0	0-0/0	0	0	0	0	0	0
at Iowa (1/18)	N	6	0-0	0-0	0-0	0-1/1	0	1	0	0	0	0
Michigan (1/21)	N	6	0-2	0-1	0-0	0-0/0	0	0	1	0	0	0
at Illinois (1/25)	N	3	1-2	0-1	0-0	1-1/2	0	0	0	0	0	2
Indiana (1/29)	Υ	25	3-6	1-2	0-0	1-2/3	0	2	1	0	0	7
at Ohio State (2/4)	Υ	30	6-10	4-7	0-0	0-1/1	1	0	3	0	0	16
at Penn State (2/8)	Υ	14	1-4	1-4	0-0	0-0/0	1	0	1	0	0	3
Michigan State (2/11)	Υ	17	3-8	1-3	0-0	0-1/1	2	1	2	0	0	7
at Michigan (2/15)	Υ	10	0-2	0-0	0-0	1-1/2	0	0	0	0	0	0
Iowa (2/18)	Υ	27	2-9	2-6	5-6	2-2/4	0	1	1	0	2	11
Purdue (2/22)	Υ	24	2-5	0-2	4-5	1-0/1	0	1	1	0	0	8
at Wisconsin (2/26)	Υ	14	1-3	0-0	0-0	1-1/2	1	0	0	1	0	2
Illinois (2/28)	N	4	0-1	0-1	0-0	0-1/1	0	0	0	0	0	0
at Northwestern (3/4)	N	27	4-6	4-4	3-4	1-4/5	0	1	1	0	0	15
vs. Michigan (3/9) BTT	N	2	0-0	0-0	0-0	0-0/0	0	0	1	0	0	0
vs. lowa (3/10) BTT	N	16	0-4	0-2	0-0	1-3/4	3	1	0	0	0	0
Wake Forest (3/15) NIT	N	9	2-3	1-1	1-2	1-1/2	1	0	1	1	0	6
at Cincinnati (3/21) NIT	N	11	2-4	1-2	0-0	0-0/0	1	0	2	0	0	5
Totals	30/10	457	51-108	28-59	19-25	22-37/59	23	16	22	3	6	149





Forward

Sr.-5/Sr. | 6-9 | 225

Minneapolis, Minnesota | Hopkins High School

Dan COLEMAN

13

Needs 77 points to become the 33rd player in Gopher Basketball history to score 1,000 career points • Minnesota's active leading career scorer • named Honorable Mention All-Big Ten last season.

MILESTONES

Honorable Mention All-Big Ten in 2007 • scored in double figures 26 times last season and 48 times in his career • has six 20-plus point games in his careeer • recorded five double-doubles last season, also his career total • scored his 900th career point vs. Michigan on Feb. 24, 2007 • recorded his 400th career rebound vs. Michigan on Feb. 24, 2007 • played in 93 games in his Gopher career, starting 64 times • named to All-Big Ten Freshman Team in 2004-05.

2006-07 | JUNIOR SEASON:

Played in all 31 games, starting 30 • ranked 10th in the Big Ten in scoring overall (14.2) and 12th in conference games (13.6) • also ranked 10th overall in rebounding (6.0) and seventh in blocks • recorded his fifth career double-double with 10 points and 10 rebounds at Purdue (2/28) . scored 20 points, on 8-of-14 from the floor, 4-of-5 from the line, with six rebounds in 34 minutes at Indiana (2/21) • had 12 points, six rebounds, two assists and two blocks vs. Wisconsin in 37 minutes (2/14) • had 18 points, eight rebounds and two blocks in 35 minutes at Michigan (2/10) • scored 16 points, was 7of-11 from the field, with two assists in 31 minutes vs. lowa (2/7) • had 13 points, four boards and a block in 32 minutes at Illinois (2/3) • scored 17 points, grabbed six rebounds and had one block in 35 minutes vs. Northwestern (1/31) . had 11 points, six rebounds and a career-high four blocks in 36 minutes vs. Penn State (1/27) • recorded his fourth double-double of the season with 13 points and 11 rebounds playing all 40 minutes vs. Northwestern (1/20) • tallied his third double-double of the season and his second in three games with 19 points and matched a career high with 12 rebounds in 34 minutes at lowa (1/13) • recorded his second double-double of the season with 13 points, 11 rebounds, and a career-high three blocks in 37 minutes vs. Purdue (1/3) • first career double-double with 10 rebounds to go with a career-high 29 points vs. UCF (12/12) • scored 17 points, was 8-of-9 from the line, with a rebound, an assist, two blocks and a steal in 33 minutes vs. Arkansas-Little Rock (12/9) • played a career-high 44 minutes, contributed 18 points, nine rebounds and two blocks at UAB (12/5) • had 15 points, was 6-of-8 from the field, with three rebounds and four assists in 31 minutes vs. Arizona State (12/2) • shot 5-of-9 from the field and grabbed four rebounds for 13 points in 28 minutes vs. Montana (11/26) • tied a then-career-high 23 points, on 9-of-17 shooting, with seven boards and a steal in 30 minutes vs. Long Island (11/17) • scored 13 points, on 6-of-11 from the floor, with four caroms and two blocks in 28 minutes vs. North Dakota State (11/13) • letterwinner.

utes vs. North Dakota State (11/13) • 2005-06 | SOPHOMORE SEASON:

Had 10 points, was 5-of-11 from the field, with seven rebounds and one steal in 26 minutes vs. Michigan in Big Ten Tournament First Round (3/9) • had eight points, three rebounds and a block in 16 minutes at Wisconsin (2/26) • had nine points, on 4-of-5 shooting, grabbed five rebounds and dished out two assists in 17 minutes vs. Purdue (2/22) • had 16 points, eight boards, two blocks and two steals off the bench in 26 minutes at Penn State (2/8) • had 11 points and two rebounds in 33 minutes vs. Northwestern (1/7) • scored 15 points, on 7-of-13 shooting with seven boards and a steal in 29 minutes vs. Oral Roberts (12/31) • had his sixth straight game of double figure scoring with12 points, three rebounds one block and one steal in 30 minutes vs. Grambling (12/21) • had 11 points, all in the second half, grabbed three rebounds and had two steals in 27 minutes vs. UAB (12/14) • scored 16 points, was 2-of-3 from long range and grabbed seven caroms in 28 minutes vs. UNLV (12/10) • scored a thencareer high 23 points, on 6-of-12 shooting, was 10-of-13 from the line with nine rebounds, two assists and two blocks in a career-high 42 minutes at Arizona State



(12/5/05) • led the team with 14 points in 22 minutes vs. Coastal Carolina (12/3), also had five boards, two assists, one block and one steal • returned to action and led the team with 16 points in 26 minutes at Maryland (11/30) • did not play vs. Gardner-Webb (11/28) due to a family emergency • had six points, two caroms and two blocks in 21 minutes vs. Chattanooga (11/26) • letterwinner.

2004-05 | FRESHMAN SEASON

Played in all 32 games, starting 27 • was fourth on the team and fourth among Big Ten freshmen in scoring, averaging 8.3 ppg • ranked third among Big Ten freshmen in rebounding at 4.2 per conference game • scored 11 points and grabbed five rebounds in 26 minutes against Indiana in Big Ten quarterfinals (3/11) • had nine points, including a clutch three with 1:14 left to give the Gophers the lead for good at Purdue (2/26) in 21 minutes • scored 12 points and grabbed three boards in 25 minutes at Michigan State (2/16) • had eight points and a career-high nine rebounds in 28 minutes vs. Northwestern (2/9) • scored in double figures for the third consecutive game with 11 points, grabbed five rebounds and dished out two assists in 24 minutes at Michigan (2/21) • had 11 points and four rebounds in 21 minutes at Illinois (1/29) • had 12 points, on 5-of-7 shooting, 2-of-3 from three-point range in 21 minutes vs. Indiana (1/27) • scored nine points, five in overtime, including the game-clinching put-back at Ohio State (1/19) in a career-high 31 minutes • had three points and eight rebounds in 18 minutes

CAREER HIGHS

Minutes
44 at UAB (12/5/06)
Points

29 vs. UCF (12/12/06)

FG Attempts

20 vs. South Dakota State (12/7/06)

FG Made 12 vs. South Dakota State

(12/7/06) FT Attempts 13 twice; last vs. Illinois

(1/17/07) **FT Made**

10 - twice; last vs. UCF (12/12/05)

3-Point FG Attempts 7 at Ohio State (1/19/05)

3-Point FG Made 3 vs. Lipscomb (11/21/04) **Rebounds**

12 - twice; last at lowa (1/13/07)

Assists
5 vs. South Dakota State

(12/7/06) **Steals**

2 - 10 times; last vs.

Michigan (2/24/07) Blocks

4 vs. Penn State (1/27/07)

CAREER STATISTICS REBOUNDS 3-POINT Season Gn Min Avg Fg-Fga Pct Fg-Fga Ft-Fta Pct. 0-D/Tot Avg Asst TO ST Pf/Da Pts Avg 2004-05 32 27 737 23.0 108-254 425 26-76 .342 22-35 .629 37-84/121 3.8 29 41 11 11 55/1 264 8.3 30 17-49 .347 35-46 39-71/110 2005-06 7 633 21.1 84-206 408 .761 3.7 13 37 21 11 64/0 220 7.3 52-133/185 2006-07 31 30 1003 32.4 169-374 452 19-68 .279 82-106 .774 6.0 42 57 41 21 74/1 439 14.2 Career 2373 361-834 .433 62-193 .321 139-187 .743 128-288/416 84 135 73 43 193/2 923 9.9

GOPHER BASKETBALL GOPHER PROFILES

vs. Purdue (1/12) • had seven points, seven rebounds and three assists in 25 minutes vs. Penn State (1/8) • scored 14 points, on 6-of-8 shooting, three boards and two blocks in 30 minutes vs. Loyola Marymount (1/3) • second consecutive game in double figures with 10 points, four boards and two assists in 22 minutes vs. Coppin State (1/1) • had 12 points, two rebounds and two assists in 23 minutes vs. UNC Greensboro (12/29) • was back in the starting lineup and scored four points and grabbed three rebounds in 20 minutes vs. Chicago State (12/15) • was 2-of-4 for six points, with five rebounds vs. Central Michigan (12/11) • had eight points, on 4-of-5 from the field, and three boards in 25 minutes off the bench at Nebraska (12/8) • had 14 points, was 2-of-4 from beyond the arc, with three rebounds and two assists in 28 minutes vs. Florida State in Big Ten/ACC Challenge (11/30) • led team with 16 points, all in the second half, and had four rebounds and two steals in 25 minutes vs. Alabama in Great Alaska Shootout semifinals (11/26) • had 10 points, three rebounds, three assists, a block and two steals in 25 minutes vs. Furman in Great Alaska Shootout first round (11/24) • scored a career high 21 points on 7-of-15 shooting in 30 minutes in his Golden Gopher debut vs. Lipscomb (11/21) • letterwinner.

2003-04 • REDSHIRTED:

Redshirted after transferring from Boston College • only attended summer school at Boston College.

HIGH SCHOOL:

A graduate of Hopkins High School • high school coach was Ken Novak • finalist for Mr. Basketball in 2003 • named all-state after his junior and senior seasons • all-area pick his senior season • named all-conference his final two seasons • averaged 15.0 points and 8.0 rebounds his senior year • helped lead Hopkins to a third-place finish in the Minnesota State AAAA Tournament in 2003 • won a state title in 2002 • earned three basketball letters • named to the 'B' honor roll • high school teammate of Toronto Raptors forward Kris Humphries.

Son of David and Julie Coleman • will earn business and marketing education degree in the fall • planning to enroll in graduate program in applied kinesiology • uncle, Ben, was a Gopher basketball letterwinner in 1980-81 • born February 13, 1985.


COLEMAN'S GAME-BY-GAME STATISTICS

2006-07 GAME-BY-GAME

Opponent (Date)	Start	Min	Fg-Fa	3g-3a	Ft-Fta	0-D/T	PF	А	TO	Blk	Stl	Pts
North Dakota St. (11/13)	Υ	28	6-11	0-2	1-3	1-3/4	2	2	4	2	1	13
Long Island (11/17)	Υ	30	9-17	2-5	3-4	1-6/7	3	1	3	0	1	23
Iowa State (11/21)	Υ	36	3-10	0-2	0-0	2-10/12	0	1	0	0	0	6
vs. Marist (11/23)	Υ	33	7-15	1-4	0-0	2-5/7	3	1	1	0	0	15
vs. So. Illinois (11/24)	Υ	22	1-5	0-2	0-0	0-0/0	1	0	1	2	1	2
vs. Montana (11/26)	Υ	28	5-9	0-1	3-4	2-2/4	4	1	2	0	0	13
Clemson (11/29)	Υ	32	7-11	1-2	3-3	1-2/3	4	2	2	2	2	18
Arizona State (12/2)	Υ	31	6-8	1-1	2-5	1-2/3	3	4	1	1	0	15
at UAB (12/5)	Υ	44	7-17	0-4	4-5	2-7/9	4	0	2	2	1	18
South Dakota State (12/	7) Y	28	12-20	2-3	2-2	4-2/6	2	5	0	2	2	28
Arkansas-Little Rock (12	2/9) Y	33	4-6	1-2	8-9		0	1	1	2	1	17
UCF (12/12)	Υ	33	9-15	1-3	10-12	3-7/10	2	2	2	2	0	29
at UNLV (12/22)	Υ	20	2-9	1-1	0-0	0-1/1	5	0	1	1	1	5
SE Louisiana (12/30)	Υ	34	5-10	0-1	3-3	1-6/7	0	4	1	0	1	13
Purdue (1/3)	Υ	37	5-10	1-2	2-4		2	1	4	3	0	13
at Wisconsin (1/6)	Υ	34	6-14	1-2	2-2	0-5/5	1	2	1	0	0	15
at Iowa (1/13)	Υ	34	9-17	0-1	1-2		2	3	1	2	0	19
Illinois (1/17)	Υ	37	2-13	0-1	6-8	1-4/5	3	1	3	1	1	10
Northwestern (1/20)	Υ	40	6-17	1-5	0-0		1	0	1	0	1	13
at Michigan State (1/24)		33	4-12	1-5	4-6		1	2	3	2	0	13
Penn State (1/27)	Υ	36	5-10	1-4	0-0		3	1	4	4	1	11
at Northwestern (1/31)	Υ	35	6-13	1-3	4-5		4	0	3	1	1	17
at Illinois (2/3)	Υ	32	5-13	0-2	3-3		2	0	2	1	0	13
lowa (2/7)	Υ	31	7-11	0-3	2-2		2	2	0	0	2	16
at Michigan (2/10)	N	35	7-17	1-1	3-3		4	1	1	2	1	18
Wisconsin (2/14)	Υ	37	4-16	2-3	2-2		2	2	3	2	0	12
Ohio State (2/18)	Υ	26	2-8	0-2	0-0		0	0	2	1	0	4
at Indiana (2/21)	Υ	34	8-14	0-0	4-5		3	1	3	1	0	20
Michigan (2/24)	Υ	33	5-10	0-1	4-6		4	1	1	2	2	14
at Purdue (2/28)	Υ	30	4-7	0-0	2-2		2	1	3	1	0	10
vs. Michigan (3/8) BTT	Υ	27	1-9	0-0	4-6		5	0	1	2	1	6
Totals	31/30	1003	169-374	19-68	82-106	52-133/185	74	42	57	41	21	439

2005-06 GAME-BY-GAME

		417 1111	_										
Opponent (Date)	Start	Min	Fg-Fa	3g-3a	Ft-Fta	0-D/T	PF	Α	TO	Blk	StI	Pts	
North Dakota St. (11/18)	Υ	30	3-10	0-2	0-1	3-0/3	3	1	2	1	2	6	
Chattanooga (11/26)	N	21	1-6	1-2	3-4	1-1/2	1	0	1	2	0	6	
Gardner-Webb (11/28)				D	id Not Play	у							
at Maryland (11/30)	N	26	6-15	1-4	3-4	3-1/4	4	1	4	1	0	16	
Coastal Carolina (12/3)	N	22	4-10	2-3	4-4	2-3/5	1	2	2	1	1	14	
at Arizona State (12/5)	N	42	6-12	1-2	10-13	2-7/9	3	2	2	2	0	23	
UNLV (12/10)	N	28	6-14	2-3	2-2	3-4/7	2	0	0	0	0	16	
UAB (12/14)	N	27	3-6	0-1	5-6	1-2/3	1	1	0	0	2	11	
Grambling (12/21)	Υ	30	5-7	2-3	0-0	0-3/3	1	0	1	1	1	12	
South Dakota State (12/2)	3) Y	21	2-5	0-1	2-2	3-3/6	4	1	0	1	0	6	
Oral Roberts (12/31)	Υ	29	7-13	0-1	1-3	1-6/7	3	0	0	0	1	15	
Northwestern (1/7)	Υ	33	5-10	1-2	0-0	1-1/2	1	0	2	0	0	11	
Wisconsin (1/10)	Υ	14	2-8	0-2	0-0	0-2/2	4	0	0	1	0	4	
at Purdue (1/14)	Υ	24	1-10	1-4	0-0	2-1/3	1	0	3	0	0	3	
at Iowa (1/18)	N	40	2-9	0-1	0-0	2-5/7	3	1	4	0	0	4	
Michigan (1/21)	N	19	3-5	1-3	0-0	0-0/0	2	1	1	0	0	7	
at Illinois (1/25)	N	9	0-3	0-1	0-0	0-1/1	1	0	3	0	0	0	
Indiana (1/29)	N	7	0-2	0-0	0-0	0-0/0	1	0	0	0	0	0	
continued on page 66													
UAB (12/14) Grambling (12/21) South Dakota State (12/23) Oral Roberts (12/31) Northwestern (1/7) Wisconsin (1/10) at Purdue (1/14) at lowa (1/18) Michigan (1/21) at Illinois (1/25) Indiana (1/29)	N Y 3) Y Y Y Y Y N N	27 30 21 29 33 14 24 40 19	3-6 5-7 2-5 7-13 5-10 2-8 1-10 2-9 3-5 0-3	0-1 2-3 0-1 0-1 1-2 0-2 1-4 0-1 1-3 0-1	5-6 0-0 2-2 1-3 0-0 0-0 0-0 0-0 0-0	1-2/3 0-3/3 3-3/6 1-6/7 1-1/2 0-2/2 2-1/3 2-5/7 0-0/0 0-1/1	1 4 3 1 4 1 3 2	1 0 0 0 0 1 1	0 1 0 0 2 0 3 4 1 3	0 1 1 0 0 1 0 0 0	1 0 1 0 0 0 0 0		11 12 6 15 11 4 3 4 7





Forward

Jr./So. | 6-7 | 195 Thibodaux, Louisiana | Thibodaux High School

IOHNSON

A long, lanky athlete who can play a variety of positions • quick off his feet to block shots and get to the offensive glass.

2006-07 | FRESHMAN SEASON:

Played 28 games with four starts • averaged 1.6 points and 1.4 rebounds per game • scored six points, on 2-of-2 from three-point range with an assist in nine minutes vs. Ohio State (2/18) • made his second start and first in Big Ten play at Wisconsin (1/6); had a rebound and a block in 11 mintues • started his first career game, scoring two points and three rebounds in 14 minutes of play vs. UCF (12/12) • had a career-high eight points, was 2-of-3 from three-point range, with two steals in seven minutes vs. Southern Illinois (11/24) • scored five points, grabbed six rebounds and tallied four blocks in 15 minutes vs. Long Island (11/17) • saw his first action as a Golden Gopher, played eight minutes vs. North Dakota State (11/13) • letterwinner.

A graduate of Thibodaux High School • high school coach was Barry Filce • named 5A All-State by the Louisiana Sports Writer's Association • Daily Comet All-Bayou Region Player of the Year • District 6-5A MVP • led his team to a runner-up finish in the state tournament • named Top 28 All-Tournament • scored 32 points vs. Acadiana in the second round and 21 with five blocks in the semifinals vs. East St. John • averaged 16.8 points, 8.9 rebounds and 4.8 blocks per game • had 19 points, eight rebounds and three blocks in Texas vs. Louisiana All-Star Classic • McDonald's All-American nominee • three-year basketball letterwinner • named all-district honorable mention in after his sophomore year and first team all-district his junior year • All-Bayou Region second team in 2003 and first team in 2004 • District 6-5A Defensive MVP his junior season • led team to regional playoffs his junior season • averaged 17 points, nine rebounds, six blocks and four assists as a junior • honor roll student.

PERSONAL:

Majoring in communication studies • son of David and Yvonne Johnson • born March 9,



CAREER HIGHS

Minutes

23 vs. Marist (11/23/06) **Points**

8 vs. Southern Illinois

(11/24/06) **FG Attempts**

6 vs. Marist (11/23/06)

FG Made

2 - four times; last vs.

Ohio State (2/18/07)

FT Attempts

3 vs. Long Island

(11/17/06) FT Made

2 vs. Southern Illinois

(11/24/06)

3-Point FG Attempts

3 vs. Southern Illinois

(11/24/06)

3-Point FG Made

2 - twice; last vs. Ohio State (2/18/07)

Rebounds

6 vs. Long Island (11/17/06)

Assists

2 vs. Montana (11/26/06)

Steals

2 - twice; last at Purdue

(2/28/07) Blocks

4 - twice: last vs. South Dakota State (12/7/06)

						3-PUINI					KEBUUND	ა							
Season	Gp	Gs	Min	Avg	Fg-Fga	Pct	Fg-Fga	Pct.	Ft-Fta	Pct.	0-D/Tot	Avg	Asst	TO	Blk	ST	Pf/Dq	Pts	Avg
2006-07	28	4	276	9.9	17-46	.369	5-13	.385	5-11	.455	12-28/40	1.4	13	14	18	14	37/0	44	1.6
Career	28	4	276	9.9	17-46	.369	5-13	.385	5-11	.455	12-28/40	1.4	13	14	18	14	37/0	44	1.6

JOHNSON'S GAME-BY-GAME STATISTICS

2006-07 GAME-BY-GAME

			_									
Opponent (Date)	Start	Min	Fg-Fa	3g-3a	Ft-Fta	0-D/T	PF	Α	TO	Blk	Stl	Pts
North Dakota St. (11/13)	N	8	0-2	0-0	0-0	0-0/0	0	0	1	0	0	0
Long Island (11/17)	N	15	2-4	0-0	1-3	2-4/6	0	1	1	4	0	5
Iowa State (11/21)	N	10	0-1	0-0	0-0	0-0/0	2	0	0	2	1	0
vs. Marist (11/23)	N	23	2-6	0-1	1-2	2-1/3	3	2	0	2	0	5
vs. So. Illinois (11/24)	N	7	2-4	2-3	2-2	1-0/1	3	0	2	0	2	8
vs. Montana (11/26)	N	15	1-2	0-0	1-1	3-2/5	2	2	1	0	1	3
Clemson (11/29)	N	11	1-2	0-1	0-0	0-0/0	2	1	1	1	2	2
Arizona State (12/2)	N	3	0-0	0-0	0-0	0-1/1	1	0	0	0	0	0
at UAB (12/5)	N	3	0-0	0-0	0-0	0-0/0	0	0	0	0	0	0
South Dakota State (12/7	7) N	21	2-2	1-1	0-0	1-2/3	0	2	1	4	2	5
Arkansas-Little Rock (12	/9) N	3	0-0	0-0	0-0	0-0/'0	2	0	0	0	0	0
UCF (12/12)	Υ	14	1-3	0-1	0-0	1-2/3	0	0	2	1	1	2
at UNLV (12/22)			D	id Not Pl	ay							
SE Louisiana (12/30)			D	id Not Pl	ay							
Purdue (1/3)	N	3	0-0	0-0	0-0	0-0/0	0	0	0	0	0	0
at Wisconsin (1/6)	Υ	11	0-2	0-0	0-0	0-1/1	3	0	0	1	0	0
at Iowa (1/13)			D	id Not Pl	ay							
Illinois (1/17)	N	2	0-0	0-0	0-0	0-0/0	1	1	1	0	0	0
Northwestern (1/20)	N	3	0-0	0-0	0-0	0-0/0	1	0	0	0	0	0
at Michigan State (1/24)	Υ	18	1-3	0-0	0-0	0-4/4	2	0	1	1	0	2
Penn State (1/27)	N	11	0-0	0-0	0-0	0-1/1	2	0	0	0	0	0
at Northwestern (1/31)	N	1	0-0	0-0	0-0	0-0/0	0	0	0	0	0	0
at Illinois (2/3)	N	8	0-1	0-0	0-0	0-1/1	0	0	0	0	1	0
lowa (2/7)	N	1	0-0	0-0	0-0	0-0/0	0	0	0	0	0	0
at Michigan (2/10)	N	6	1-2	0-1	0-0	1-0/1	2	0	0	1	1	2
Wisconsin (2/14)	N	10	1-2	0-0	0-0	0-1/1	1	1	0	0	0	2
Ohio State (2/18)	N	9	2-3	2-2	0-0	0-0/0	2	1	0	0	0	6
at Indiana (2/21)	N	18	0-1	0-1	0-1	0-3/3	5	0	1	1	0	0
Michigan (2/24)	Υ	10	0-1	0-0	0-0	0-1/1	1	0	1	0	0	0
at Purdue (2/28)	N	22	0-3	0-2	0-1	0-3/3	1	1	1	0	2	0
vs. Michigan (3/8) BTT	N	9	1-2	0-0	0-0	1-1/2	0	1	0	0	1	2
Totals	28/4	275	17-46	5-13	5-11	12-28/40	37	13	14	18	14	44





Guard

Sr.-5/Sr. | 6-2 | 180

Minneapolis, Minnesota | Oklahoma | Minneapolis Henry High School

Lawrence McKENZIE

CAREER HIGHS

44 at UAB (12/5/06)

25 at UAB (12/5/06)

20 at UAB (12/5/06)

9 vs. Ohio State (2/18/07)

10 at Indiana (2/21/07)

9 at Indiana (2/21/07)

3-Point FG Attempts

14 at UAB (12/5/06)

3-Point FG Made

FG Attempts

FT Attempts

FG Made

FT Made

Minutes

Points

Outstanding outside shooter who can play both guard positions . Honorable Mention All-Big Ten in 2007 • has scored over 1,000 points in his career • thirdleading returning scorer in the Big Ten.

Honorable Mention All-Big Ten in 2007 • set Minnesota's season record for three-pointers with 78 in 2006-07 • also attempted a school record 207 treys • owned streak of 36 straight games with a three from Feb. 21, 2005 through Feb. 21, 2007 · has three career double-doubles, two in '06-07 • scored in double figures 24 times in '06-07 and 52 times in his career • has nine 20-point games in his career • named team captain for 2006-07 season • scored his 1,000th career point vs. lowa vs. Michigan on March 3. 2007 • first player to start Gopher career with two 20-point games since Kris Humphries in 2003-04 • named to Big 12's All-Reserve Team in 2004-05.

2006-07 | JUNIOR SEASON:

Played in all 31 games, starting 28 • ranked seventh in the Big Ten in scoring (14.9) and eighth in conference games (14.8) • also ranked fourth in three-point field goals made (2.52 per game) • ranked 15th overall in assists (2.77) • had his third straight 20-point effort, going 4-of-9 from the floor and 9-of-10 from the line in 37 minutes at Indiana (2/21) • registered his second double-double of his career with 22 points, on 9-of-16 from the field, 3-of-7 from three-point range, with 10 assists and five rebounds in 39 minutes vs. Ohio State (2/18) • went for 21 points, on 6-of-12 from the floor, 4-of-6 from beyond the arc, with four rebounds and two assists in 34 minutes vs. Wisconsin (2/14) scored 18 points, on 7-of-14 from the floor with seven assists in 33 minutes at Michigan (2/10) • had 16 points, with five assists playing all 40 minutes vs. lowa (2/7) · had 11 points, all in the second half, and five assists in 38 minutes vs. Northwestern (1/31) • led team with 19 points, was 5-of-10 from three-point range, with an assist and a steal in 40 minutes vs. Penn State (1/27) • had 15 points, four rebounds and two assists in 39 minutes vs. Northwestern (1/20) • scored 17 points, with three rebounds in 39 minutes at lowa (1/13) • went 6-of-7 from the field, 3-of-3 from beyond the arc, and 8-of-9 from the foul line for 23 points in 40 minutes vs. Purdue (1/3) • led team with 24 points, 8-of-15 from the field, 4-of-8 from three-point range, three rebounds and two assists in 39 minutes vs. Arkansas-Little Rock (12/9) • played a career-high 44 minutes, went 9-of-10 from the field and 5-of-14 from three-point range for 25 points at UAB (12/5) • led team with 20 points, on 8-of-15 from the field, with three rebounds, two blocks and a steal in 33 minutes vs. Arizona State (12/2) • scored 15 points, on 5-of-9 from the field, 4-of-6 from three-point range, with four dishes in a career-tying high of 34 minutes vs. lowa State (11/21) • recorded a career high points for the second consecutive game with 24 points, on 6-of-10 shooting, 5-of-8 from beyond the arc and 7of-8 from the stripe with three assists and a career high two blocks in 30 minutes vs. Long Island (11/17) • scored a then-career high 20 points, on 6-of-12 shooting, 3-of-6 from beyond the arc; also tied a career-best with 10 boards in 31 minutes vs. North Dakota State (11/13) • letterwinner.

Redshirted after transferring from Oklahoma

2004-05 | SOPHOMORE SEASON (OKLAHOMA):

Came off the bench in 26 of 32 games • named to Big 12's All-Reserve Team • averaged 9.5 points, 1.2 assists and 1.0 steal per contest • ranked second in the Big 12 in three point percentage at .435 • made 74 treys to average 2.3 per game. • shot .474 (18-of-38) from beyond the arc in the last eight games • made at least two treys in 23 games, at least three 14 times, at least four in seven contests and five on three occasions • made 13 threes on 26 attempts during a three-game span to start January • converted five treys in home win over Connecticut (1/10) and losses to Iowa State



(1/29) and Texas Tech (2/5) • scored in double figures 16 times • averaged 7.2 points in his starts and 10.0 ppg off the bench • scored a season-high 18 points twice (1/2 vs. UT-Pan American and 1/2 vs. Connecticut) • had 16 points against Texas Tech (2/5) and at Texas (2/28) • grabbed a season-high six rebounds in just 19 minutes against Florida A&M • recorded a career-high four steals in home win over Texas A&M (2/2) • registered a career-high five assists at Iowa State (1/29).

2003-04 | FRESHMAN SEASON (OKLAHOMA):

Played in 29 of team's 31 games (missed two December with a stress fracture in his foot) • started in 20 contests (sixth-most by a freshman during 10-year Kelvin Sampson era) • averaged 8.2 points per game (ranked fourth on team) and 9.7 points in Big 12 games (ranked third) • also averaged 2.3 rebounds, 1.2 assists and 0.7 steals on the vear in 21.7 minutes per game • shot .759 from the free-throw line (.833 over final nine games) • ranked second on the team with 45 three-pointers (1.6 per game) and shot .321 from beyond the arc • made 29 treys in league play (1.8 average) • made at least one three-pointer in 21 games and had multiple three-pointers in 12 games • converted 11 trey attempts during a three-game stretch in wins against Baylor, Nebraska and Iowa

5 - four times: last vs. Penn St. (1/27/07) Rebounds 10 - twice: last vs. North Dakota State (11/13/06)

Assists 10 vs. Ohio State (2/14/07) Steals

4 vs. Texas A&M (2/5/05)* Blocks 2 - twice; last vs. Arizona

State (12/2/06) * highs at Oklahoma

							3-P0IN	(T			REBOUND	S							
Season	Gp	Gs	Min	Avg	Fg-Fga	Pct	Fg-Fga	Pct.	Ft-Fta	Pct.	0-D/Tot	Avg	Asst	TO	Blk	ST	Pf/Dq	Pts	Avg
2003-04 (Okla.)	29	20	630	21.7	74-214	.346	45-140	.321	44-58	.759	22-46/68	2.3	35	42	1	21	60/2	237	8.2
2004-05 (Okla.)	32	6	710	22.2	105-241	.436	74-170	.435	20-26	.769	15-36/51	1.6	38	40	1	32	66/3	304	9.5
2006-07	31	28	1071	34.5	157-377	.416	78-207	.377	71-92	.771	12-93/104	3.3	86	97	5	16	58/2	463	14.9
Career	92	54	2411	26.2	336-832	.404	197-517	.381	135-176	.767	49-175/223	2.4	159	179	7	69	184/7	1004	10.9

GOPHER BASKETBALL GOPHER PROFILES

State • scored in double figures 12 times • scored at least 15 points six times • led team in scoring on five occasions • recorded a double-double in win at Nebraska with 18 points and a career-high 10 rebounds • made three-pointers on team's first three possessions and finished with five treys against the Huskers scored a career-high 19 points vs. Oral Roberts in second career game (Sooner Invitational Championship Game) • named to Sooner Invitational all-tournament team • recorded a season-high four assists twice.

HIGH SCHOOL:

A graduate of Minneapolis Henry High School • high school coach was his father, Larry Sr. • averaged 22.5 points, 7.4 assists, 3.0 steals per game as a senior • shot .520 from three-point range and .870 from the free-throw line • first team all-state selection who led team to a 26-6 record and a fourth straight Class AAA state title • team won 25 of its last 26 games in 2002-03 • scored a career-high 36 points vs. Minneapolis Washburn • runner-up for Minnesota's Mr. Basketball award • a top-100 McDonald's All-American finalist • a consensus top-75 national recruit • averaged 15.0 points, 8.0 assists, 3.0 steals per outing as a junior • honor roll.

PERSONAL:

Born April 29, 1985 • son of Larry and Dianne McKenzie • great uncle, Stan McKenzie, played for the Portland and Phoenix franchises in the NBA • business and marketing education major • high school teammate of Gopher junior Brandon Smith.

McKenzie's Game-by-game statistics


2006-07 GAME-BY-GAME


Opponent (Date)	Start	Min	Fg-Fa	3g-3a	Ft-Fta	0-D/T	PF	Α	TO	Blk	Stl	Pts
North Dakota St. (11/13)	Υ	31	6-12	3-6	5-5	0-10/10	1	1	3	0	0	20
Long Island (11/17)	Υ	30	6-10	5-8	7-8	0-2/2	3	3	1	2	1	24
Iowa State (11/21)	Υ	34	5-9	4-6	1-2	1-1/2	3	4	1	0	0	15
vs. Marist (11/23)	Υ	35	7-19	3-12	0-0	1-5/6	3	3	4	0	0	17
vs. So. Illinois (11/24)	Υ	26	3-8	1-4	0-0	0-2/2	0	0	1	0	2	7
vs. Montana (11/26)	Υ	28	4-10	2-6	0-0	0-1/1	2	1	4	0	2	10
Clemson (11/29)	Υ	28	5-13	2-6	2-2	0-1/1	3	6	0	1	2	14
Arizona State (12/2)	Υ	33	8-15	3-9	1-3	0-3/3	2	0	3	2	1	20
at UAB (12/5)	Υ	44	9-20	5-14	2-2	0-3/3	5	2	2	0	0	25
South Dakota State (12/	7) Y	24	6-12	3-6	0-0	0-2/2	3	5	1	0	0	15
Arkansas-Little Rock (12	2/9) Y	39	8-15	4-8	4-5	1-2/3	0	2	2	0	0	24
UCF (12/12)	Υ	32	4-12	1-5	0-2	1-5/6	2	5	1	0	1	9
at UNLV (12/22)	Υ	28	2-6	1-4	0-2	0-6/6	5	1	4	0	0	5
SE Louisiana (12/30)	Υ	37	7-15	1-5	2-2	0-2/2	2	2	1	1	0	17
Purdue (1/3)	Υ	40	6-7	3-3	8-9	0-5/5	1	4	7	0	0	23
at Wisconsin (1/6)	N	31	2-9	1-5	0-2	0-5/5	4	3	3	0	0	5
at Iowa (1/13)	Υ	39	6-19	3-10	2-2	1-2/3	0	1	3	0	0	17
vs. Illinois (1/17)	Υ	35	6-14	1-6	4-4	0-1/1	1	2	6	0	0	17
Northwestern (1/20)	Υ	39	5-16	2-7	3-4	0-4/4	0	2	2	0	0	15
at Michigan State (1/24)	Υ	33	4-11	3-8	2-2	0-2/2	0	1	5	0	0	13
Penn State (1/27)	Υ	40	5-12	5-10	4-5	0-1/1	1	1	3	0	1	19
at Northwestern (1/31)	Υ	38	4-13	3-11	0-0	0-3/3	1	5	2	0	1	11
at Illinois (2/3)	Υ	36	2-9	1-5	4-4	0-3/3	3	2	4	0	0	9
lowa (2/7)	Υ	40	6-11	4-9	0-0	0-2/2	1	5	2	0	0	16
at Michigan (2/10)	N	33	7-14	2-5	2-4	0-0/0	4	7	1	0	0	18
Wisconsin (2/14)	N	34	6-12	4-6	5-5	1-3/4	3	2	1	1	0	21
Ohio State (2/18)	Υ	39	9-16	3-7	1-2	2-3/5	1	10	2	0	1	22
at Indiana (2/21)	Υ	37	4-9	3-4	9-10	2-1/3	0	1	2	0	2	20
Michigan (2/24)	Υ	36	0-10	0-5	0-0	0-1/1	0	3	5	0	0	0
at Purdue (2/28)	Υ	32	3-11	1-3	3-4	1-5/6	1	2	10	0	0	10
vs. Michigan (3/8) BTT	Υ	40	2-8	1-4	0-2	1-6/7	4	3	5	0	2	5
Totals	31/28	1071	157-377	78-207	71-92	12-92/104	58	86	97	5	16	463

2004-05 GAME-BY-GAME

continued on page 66

Opponent (Date)	Start	Min.	Fg-Fa	3g-3a	Ftm-Fta	O-D/T	Pf.A	sst.	To. E	3lk.	Stl.	Pts.
Cal St. Fullerton (11/20)	N	23	4-7	3-5	0-0	0-1/1	1	1	2	0	1	11
vs. High Point (11/25)	N	22	4-5	3-4	0-0	0-2/2	2	1	3	0	1	11
vs. Washington (11/26)	N	21	2-7	1-4	2-2	0-0/0	2	1	2	0	0	7
vs. Minnesota (11/27)	Υ	19	2-5	1-4	0-0	0-0/0	2	1	0	0	0	5
at Purdue (12/8)	N	17	3-7	2-5	0-0	1-0/1	0	3	1	0	2	8
Northern Colorado (12/11) N	24	3-7	3-5	0-0	0-3/3	0	3	1	0	2	9
vs. Duke (12/18)	N	18	2-3	2-3	1-2	1-1/2	5	0	1	0	0	7
SW Missouri State (12/23) N	29	3-8	2-5	2-2	0-2/2	1	1	1	0	0	10
vs. Tulsa (12/28)	N	29	4-7	3-5	2-2	1-2/3	1	3	2	0	0	13
Florida A&M (12/30)	N	19	3-6	2-4	0-0	0-6/6	3	0	3	0	2	8
Texas Pan-American (1/2) N	23	7-12	4-8	0-0	0-0/0	1	2	1	0	2	18
Colorado (1/8)	N	21	5-14	4-11	0-0	1-0/1	3	0	3	0	1	14
Connecticut (1/10)	N	26	6-8	5-7	1-2	0-0/0	2	3	0	0	0	18
at Baylor (1/15)	N	25	1-6	0-5	0-0	0-2/2	4	2	3	0	2	2
at Texas A&M (1/18)	N	19	4-7	4-6	0-0	0-0/0	3	0	0	0	0	12
Texas (1/22)	N	25	4-12	3-9	4-4	1-1/2	4	1	1	0	0	15
Oklahoma State (1/24)	N	17	0-4	0-2	0-0	2-0./2	0	0	0	0	0	0
at Iowa State (1/29)	N	31	5-10	5-9	0-0	2-0/2	2	5	2	0	0	15
Texas A&M (2/2)	N	22	1-5	0-2	0-0	0-1/1	3	2	0	0	4	2
Texas Tech (2/5)	Υ	23	5-10	5-10	1-2	0-0/0	2	0	0	0	0	16
at Oklahoma State (2/7)	N	30	5-14	3-8	0-2	1-1/2	2	0	1	1	2	13
at Missouri (2/12)	N	32	3-11	1-5	1-1	0-3/3	2	1	2	0	2	8
Nebraska (2/16)	Υ	20	1-6	0-4	2-3	0-2/2	1	0	1	0	2	4
at Kansas State (2/19)	Υ	21	0-5	0-2	0-0	0-1/1	3	2	0	0	0	0
Kansas (2/21)	N	12	2-6	2-5	0-0	0-0/0	1	0	0	0	0	6
Baylor (2/26)	Υ	24	3-7	2-4	0-0	1-2/3	3	3	3	0	2	8
at Texas (2/28)	N	20	6-11	4-7	0-0	2-1/3	0	0	0	0	2	16
at Texas Tech (3/5)	N	14	3-5	2-4	0-0	0-1/1	2	1	2	0	0	8
vs. Missouri (3/11)	N	22	4-6	3-4	0-0	0-2/2	1	1	1	0	0	11





Guard Jr./So. | 6-5 | 215

Camden, New Jersey | Camden High School

Kevin **PAYTON**

A skilled and smooth player who can handle to create his shot or drive • has good range on his jump shot • moved to the U.S. from Austria before his junior year of high school.

2006-07 | FRESHMAN SEASON:

Played in all 31 games and made 13 starts • averaged 2.2 points and 2.5 assists per game • had five or more assists five times • had six points and two assists in 29 minutes vs. Wisconsin (2/14) • had eight points, six boards, two assists and a steal in 37 minutes at Illinois (2/3) • had five points, three rebounds and seven assists in 30 minutes vs. Northwestern (1/31) • set career highs with 12 points, on 4-of-8 shooting, 2-of-5 from three-point range, five rebounds and eight assists in 38 minutes vs. Penn State (1/27) • played a career-high 39 minutes, scored four points and had five rebounds at UAB (12/5) • recorded a career-high nine assists with two blocks and two steals in 28 minutes vs. Arizona State (12/2) • had five assists, three rebounds and a block in 22 minutes vs. Iowa State (11/21) • made his first career start and scored three points, dished out six assists and grabbed seven boards with a steal in 30 minutes vs. North Dakota State (11/13) • letterwinner.

HIGH SCHOOL:

A graduate of Camden High School • high school coach was Clarence Turner • named All-South Jersey First Team by the Philadelphia Inquirer • played in the Capital Classic for the United States All-Stars • started and scored seven points, with four rebounds, four assists and one block in 20 minutes • averaged 26.1 points (third in south Jersey) as a senior • missed seven games his senior season with a separated shoulder, returned for the playoffs and led his team to the state championship game • led his team to a state track championship • state 400 -meter track champion • was second in the 200 and was on the second-place 4x400 relay team.

PERSONAL:

Youth studies major • son of Charles Payton and Angelica Hittinger • father played professionally in Austria and now coaches the Wels pro team in Austria • born December



CAREER HIGHS

Minutes 39 at UAB (12/5/06)

Points 12 vs. Penn State (1/27/07)

FG Attempts

8 vs. Penn State (1/27/07)

FG Made 4 vs. Penn State (1/27/07)

FT Attempts

4 vs. Michigan (2/24/07)

FT Made

3 vs. Michigan (2/24/07)

3-Point FG Attempts 5 vs. Penn State (1/27/07)

3-Point FG Made

2 - three times: last vs Wisconsin (2/14/07)

Rebounds

7 vs. North Dakota State

(11/13/06) Assists

9 vs. Arizona State (12/2/06)

Steals

3 - twice; last at

Northwestern (1/31/07)

Blocks

2 vs. Arizona State (12/2/06)

CAREER STATISTICS

							3-P0IN	(T			REBOUND	IS							
Season	Gp	Gs	Min	Avg	Fg-Fga	Pct	Fg-Fga	Pct.	Ft-Fta	Pct.	0-D/Tot	Avg	Asst	TO	Blk	ST	Pf/Dq	Pts	Avg
2006-07	31	13	631	20.3	21-64	.328	11-29	.379	14-24	.583	4-64/68	2.2	79	72	11	25	67/1	67	2.2
Totals	31	13	631	20.3	21-64	.328	11-29	.379	14-24	.583	4-64/68	2.2	79	72	11	25	67/1	67	2.2

MINNESOTA BASKETBALL 2007-08

PAYTON'S GAME-BY-GAME STATISTICS

2006-07 GAME-BY-GAME

Opponent (Date)	Start	Min	Fg-Fa	3g-3a	Ft-Fta	0-D/T	PF	Α	TO	Blk	Stl	Pts
North Dakota St. (11/13)) Y	30	1-2	1-2	0-0	1-6/7	0	6	0	0	1	3
Long Island (11/17)	Υ	15	0-2	0-1	0-0	0-0/0	2	4	4	1	0	0
Iowa State (11/21)	Υ	22	0-1	0-1	0-0	0-3/3	2	5	2	1	0	0
vs. Marist (11/23)	N	6	1-1	1-1	0-0	0-0/0	0	0	1	0	0	3
vs. So. Illinois (11/24)	N	11	0-0	0-0	0-0	0-0/0	1	1	5	0	0	0
vs. Montana (11/26)	N	9	0-1	0-0	0-0	0-0/0	3	1	1	0	0	0
Clemson (11/29)	N	13	0-0	0-0	0-0	0-1/1	2	2	2	0	1	0
Arizona State (12/2)	Υ	28	0-1	0-0	0-0	0-3/3	3	9	5	2	2	0
at UAB (12/5)	N	39	2-7	0-2	0-0	0-5/5	4	4	2	1	3	4
South Dakota State (12)	7) N	12	0-0	0-0	0-0	0-1/1	3	4	1	1	2	0
Arkansas-Little Rock (12	2/9) N	9	0-1	0-0	0-0	0-1/1	1	2	2	0	0	0
UCF (12/12)	N	16	0-0	0-0	0-2	0-0/0	2	1	4	1	0	0
at UNLV (12/22)	Υ	30	3-5	0-0	1-2	0-2/2	4	3	3	0	3	7
SE Louisiana (12/30)	Υ	23	1-2	0-0	2-2	0-6/6	1	1	6	1	0	4
Purdue (1/3)	N	8	0-0	0-0	0-0	0-0/0	2	0	1	1	1	0
at Wisconsin (1/6)	N	22	1-2	1-1	1-2	0-1/1	1	1	3	0	0	4
at Iowa (1/13)	N	24	0-3	0-0	0-0	0-4/4	5	1	2	0	2	0
Illinois (1/17)	N	22	2-3	1-1	0-0	0-2/2	3	4	2	0	0	5
Northwestern (1/20)	Υ	15	0-1	0-0	0-0	1-0/1	0	2	1	0	0	0
at Michigan State (1/24)	N	12	0-1	0-0	1-3	0-1/1	2	1	1	0	0	1
Penn State (1/27)	Υ	38	4-8	2-5	2-3	0-5/5	4	8	1	0	0	12
at Northwestern (1/31)	Υ	30	1-2	1-2	2-2	0-3/3	0	7	2	1	3	5
at Illinois (2/3)	Υ	37	2-8	2-6	2-4	1-5/6	3	2	1	0	1	8
lowa (2/7)	Υ	17	0-0	0-0	0-0	0-0/0	1	0	2	0	0	0
at Michigan (2/10)	N	14	0-1	0-1	0-0	0-1/1	2	0	0	0	0	0
Wisconsin (2/14)	N	29	2-3	2-2	0-0	1-2/3	3	2	3	1	0	6
Ohio State (2/18)	N	11	0-1	0-1	0-0	0-3/3	3	0	5	0	1	0
at Indiana (2/21)	N	10	0-0	0-0	0-0	0-0/0	0	1	0	0	1	0
Michigan (2/24)	N	24	0-0	0-0	3-4	0-4/4	4	1	2	0	0	3
at Purdue (2/28)	Υ	32	1-4	0-2	0-0	0-2/2	1	2	4	0	2	2
vs. Michigan (3/8) BTT	Υ	27	0-4	0-1	0-0	0-3/3	5	4	4	0	2	0
Totals	31/13	631	21-64	11-29	14-24	4-64/68	67	79	72	11	25	67





Guard/Forward

Jr./Jr. | 6-6 | 220

Minneapolis, Minn. | Minneapolis Henry High School

Brandon

A physically gifted athlete who plays extremely hard with great natural ability • can handle the ball and get to the rim.

2006-07 | SOPHOMORE SEASON:

Played in 26 games and made 13 starts • averaged 4.0 points and 2.2 rebounds per game • posted career-highs in points (15) and field goals (7-9), assists (5) and steals (4) against Clemson (11/29) • scored seven points, was 4-of-4 from the line in 10 minutes at Indiana (2/21) • had five points, six rebounds and three steals in 21 minutes vs. Wisconsin (2/14) · had seven points, three rebounds and two assists in 16 minutes at Michigan (2/10) • scored 10 points, was 5-of-5 from the field and dished out two assists in 21 minutes vs. lowa (2/7) • served a three-game suspension and returned to action vs. Illinois (2/17) with five points and five rebounds in 11 minutes • grabbed seven rebounds and had four points in 20 minutes vs. Montana (11/26) • led the team with 14 points, was 5-of-10 from the field, with three boards and an assist in 19 minutes vs. Southern Illinois (11/24) • scored six points, with a rebound and an assist in 12 minutes vs. Iowa State (11/21) • had five points, five rebounds and an assist in 15 minutes vs. Long Island (11/17) • started his sixth career game, played seven minutes and had two blocks vs. North Dakota State (11/13) • letterwinner.

2005-06 | FRESHMAN SEASON:

Ruled academically ineligible for the second semester by the Big Ten and missed the last 18 games · had six points, two rebounds, one assist, one block and three steals in 16 minutes vs. Grambling (12/21) • had three points and three boards in 12 minutes at Arizona State (12/5) • scored a then career-high nine points, on 4-of-5 shooting, with an assist, a block and a steal in a career high 27 minutes vs. Coastal Carolina (12/3) • started his third straight game and had three points, one board and two blocks in a careerhigh 22 minutes at Maryland (11/30) • made his second start and scored four points, grabbed three rebounds, one block and one steal in 19 minutes vs. Gardner-Webb (11/28) • started his first career game and had two points and a block in 16 minutes vs. Chattanooga (11/26) • saw his first action as a collegian vs. North Dakota State (11/18), did not score in six minutes.

HIGH SCHOOL:

A graduate of Minneapolis Henry High School • high school coach was Larry McKenzie • scored 32 points and was named the MVP of the Inner City All-Star Basketball Classic • also received the Academic Award at the Inner City Classic • averaged 17 points, eight rebounds, six assists and one block as a junior • named RivalsHoops Top 150 • won 3A state titles as a freshman and sophomore • was the Offensive Player of the Year after his junior season • named all-conference in 2004 • earned all-city, all-county and allarea honors after junior season • 'A' honor roll student.

Majoring in communication studies • son of Derrick and Tonya McElroy • born December 7, 1986 • high school teammate of fellow Gopher Lawrence McKenzie.



CAREER HIGHS Minutes

30 vs. Clemson (11/29/06) **Points**

15 vs. Clemson (11/29/06)

FG Attempts

10 vs. Southern Illinois (11/24/06) FG Made

7 vs. Clemson (11/29/06) **FT Attempts**

4 - two times; last vs. Ohio State (2/18/07)

FT Made 3 - three times; last at

Michigan (2/10/07) 3-Point FG Attempts

4 vs. Southern Illinois

(11/24/06) 3-Point FG Made

1 - 2 times: last at Indiana

(2/21/07)

Rebounds 9 vs. Marist (11/23/06)

Assists

5 vs. Clemson (11/29/06)

Steals 4 vs. Clemson (11/29/06)

Blocks

2 - twice; last vs. Clemson

(11/29/06)

CAREER STATISTICS

							3-P0II	NT			REBOUND	S							
Season	Gp	Gs	Min	Avg	Fg-Fga	Pct	Fg-Fga	Pct.	Ft-Fta	Pct.	O-D/Tot	Avg	Asst	TO	Blk	ST	Pf/Dq	Pts	Avg
2005-06	9	5	133	14.8	12-26	.462	0-0	.000	3-11	.273	7-9/16	1.8	4	13	6	6	10/0	27	3.0
2006-07	26	13	344	13.2	37-90	.411	2-9	.222	24-33	.727	23-34/57	2.2	27	21	12	12	36/1	100	4.0
Career	35	18	477	13.6	49-116	.422	2-9	.222	27-44	.613	30-43/73	2.1	31	34	18	18	46/0	127	3.7

56 MINNESOTA BASKETBALL 2007-08

SMITH'S GAME-BY-GAME STATISTICS

2006-07 GAME-BY-GAME

Opponent (Date)	Start	Min	Fg-Fa	3g-3a	Ft-Fta	O-D/T	PF	А	TO	Blk	Stl	Pts
North Dakota St. (11/13)		7	0-4	0-0	0-0	1-0/1	0	0	1	2	0	0
Long Island (11/17)	Ϋ́	15	2-3	0-0	1-2	0-5/5	2	1	1	0	0	5
lowa State (11/21)	Ϋ́	12	3-5	0-0	0-0	0-3/3	1	1	0	0	0	6
vs. Marist (11/23)	Ϋ́	16	0-3	0-0	0-0	5-4/9	0	0	1	0	0	0
vs. So. Illinois (11/24)	Ň	19	5-10	1-4	3-3	0-3/3	4	1	0	0	0	14
vs. Montana (11/26)	Y	20	1-7	0-1	2-3	3-4/7	2	1	2	0	1	4
Clemson (11/29)	Ϋ́	30	7-9	0-0	1-2	0-4/4	2	5	4	2	4	15
Arizona State (12/2)	Ϋ́	19	2-5	0-0	0-0	0-0/0	3	0	2	1	1	4
at UAB (12/5)	N	12	1-2	0-0	2-2	0-0/0	2	0	2	0	1	4
South Dakota State (12/		10	1-3	0-0	0-0	0-0/0	1	1	1	0	0	2
Arkansas-Little Rock (12	,	11	1-4	0-0	0-0	0-0/0	1	3	0	0	0	2
UCF (12/12)	19) 1	- 11		id Not Pl		0-0/0	'	J	U	U	U	2
at UNLV (12/22)	N	2	0-0	0-0	ay 0-0	0-0/0	0	0	0	0	0	0
SE Louisiana (12/30)	IN	2		id Not Pl		0-0/0	U	U	U	U	U	U
Purdue (1/3)				id Not Pl	. ,							
at Wisconsin (1/6)				id Not Pl	,							
at lowa (1/13)				id Not Pl	. ,							
Illinois (1/17)	N	19	2-6	0-0	3-4	3-2/5	0	1	0	1	0	5
Northwestern (1/20)	N	10	0-1	0-0	0-0	0-0/0	2	0	1	0	0	0
at Michigan State (1/24)	N	22	1-5	0-0	0-0	2-2/4	5	2	1	0	1	2
Penn State (1/27)	N	4	0-0	0-0	0-0	0-0/0	2	1	1	0	0	0
at Northwestern (1/31)	N	4	0-2	0-0	0-0	0-0/0	1	1	0	0	1	0
at Illinois (2/3)	N	11	1-4	0-0	0-0	2-1/3	1	0	0	0	0	2
lowa (2/7)	N	21	5-5	0-0	0-0	0-0/0	4	2	1	1	0	10
at Michigan (2/10)	Y	16	2-2	0-0	3-3	3-0/3	1	2	2	1	0	7
Wisconsin (2/14)	Ϋ́	21	1-2	0-0	3-6	2-4/6	2	2	1	0	3	5
Ohio State (2/18)	N	15	1-2	0-0	2-4	2-0/2	0	1	0	1	0	4
at Indiana (2/21)	N	10	1-2	1-2	4-4	0-0/0	0	1	0	1	0	7
Michigan (2/24)	N	6	0-3	0-0	0-0	0-2/2	0	0	0	1	0	0
at Purdue (2/28)	N	1	0-0	0-0	0-0	0-0/0	0	0	0	0	0	0
vs. Michigan (3/8) BTT	N	11	0-1	0-0	0-0	0-1/1	0	1	0	1	0	0
Totals	26/11	344	37-90	2-9	24-33	23-34/57	36	27	21	12	12	100

2005-06 GAME-BY-GAME

LUUJ-UU UAINE	יו ע־	UAIN	-									
Opponent (Date)	Start	Min	Fg-Fa	3g-3a	Ft-Fta	0-D/T	PF	Α	T0	Blk	StI	Pts
North Dakota St. (11/18)	N	6	0-0	0-0	0-0	0-0/0	2	0	0	0	0	0
Chattanooga (11/26)	Υ	16	1-4	0-0	0-2	2-2/4	2	0	2	1	0	2
Gardner-Webb (11/28)	Υ	19	2-4	0-0	0-3	2-1/3	2	0	3	1	1	4
at Maryland (11/30)	Υ	22	1-3	0-0	1-2	1-0/1	1	0	1	2	0	3
Coastal Carolina (12/3)	Υ	27	4-5	0-0	1-1	0-1/1	1	1	3	1	1	9
at Arizona State (12/5)	Υ	12	1-2	0-0	1-1	1-2/3	1	1	2	0	0	3
UNLV (12/10)	N	5	0-0	0-0	0-0	0-0/0	0	1	0	0	0	0
UAB (12/14)			Di	d Not Pla	ay							
Grambling (12/21)	N	16	3-5	0-0	0-2	1-1/2	1	1	0	1	3	6
South Dakota State (12/2	23) N	10	0-3	0-0	0-0	0-2/2	0	0	2	0	1	0
Oral Roberts (12/31)			Di	d Not Pla	ay							
Northwestern (1/7)			Di	d Not Pla	ay							
Wisconsin (1/10)			Di	d Not Pla	ay							
Totals	9/5	133	12-26	0-0	3-11	7-9/16	10	4	13	6	6	27





Center

Sr./Sr. | 6-9 | 260 Chaska, Minn. | Chaska High School

Spencer **TOLLACKSON**

One of the best low-block scorers in the Big Ten • has worked extremely hard in the weight room this offseason • can face up and shoot jumpers or score with his back to the basket.


Scored in double figures 25 times in his career, 14 times last season • seen action in 86 career games with 33 starts • has six 20-point games • led the Big Ten in field goal percentage in conference games at .623 (48-77) in '05-06 • scored his 600th career point at Purdue on Feb. 28, 2007 • grabbed his 300th career rebound vs. Wisconsin on Feb. 14, 2007 • first player to have consecutive double-digit rebound games since J'son Stamper on Jan. 21 and Jan. 25, 2006.

2006-07 | JUNIOR SEASON:

Played in 23 games and made 16 starts • averaged 12.0 points and 5.3 rebounds per game • went 6-of-11 from the floor for 15 points in 33 minutes vs. Michigan (3/8) • went 8-of-12 from the field for 16 points in 32 minutes at Purdue (2/28) • had 13 points and six rebounds before fouling out vs. Wisconsin (2/14) • had 10 points, on 5-of-7 from the field, while battling foul trouble in 23 minutes at Michigan (2/10) • returned from a broken hand and scored 23 points, on 9-of-13 from the floor, with five rebounds and two assists in 34 minutes vs. lowa (2/7) • missed seven games due to a broken left hand (1/13-2/3) • had 11 points, was 4-of-8 from the field in 18 minutes before breaking his hand just before the first half ended at Wisconsin (1/6) • broke his left hand and missed seven games • had eight points, six rebounds, and two blocks in 33 minutes vs. Purdue (1/3) • had his third double-double of the season with 13 points and 11 rebounds in 32 minutes vs. UCF (12/12) • had 21 points, on 9-of-12 shooting, with four rebounds and a career high three steals in 35 minutes vs. Arkansas-Little Rock (12/9) • played a career-high 38 minutes, scored 17 points and tied career high with 13 rebounds at UAB (12/5) • had 10 points, three rebounds and two steals in 28 minutes vs. Arizona State (12/2) • scored a career-high 24 points and grabbed a career-high 13 rebounds vs. Iowa State (11/21); was 10-of-12 from the free-throw line (both career highs) in 33 minutes • had four points, matched a career high with 10 rebounds and set a career high with four blocks before leaving the game with an injury in 18 minutes vs. Long Island (11/17) • scored all of his 12 points in the second half vs. North Dakota State (11/13). grabbed four boards and had a block in 23 minutes • letterwinner.

2005-06 | SOPHOMORE SEASON:

Led the Big Ten in field goal percentage in conference games at .623 (48-77) • finished third overall in field goal percentage at .570 (106-186) • ninth overall in blocked shots at 0.81 bpg • tied for 11th in blocked shots in conference games only at 0.75 bpg • was 4-for-4 from the field and scored eight points with two rebounds in 11 minutes at Cincinnati (3/21) in NIT Second Round • had nine points, three rebounds, three blocks and two steals while battling foul trouble in only 18 minutes vs. Michigan in Big Ten Tournament First Round (3/9) • was in double figures for the fourth time in five games with 10 points, on 4-of-5 shooting, with three rebounds and a block in 26 minutes at Northwestern (3/4) • had 10 points, on 5-of-6 shooting, with two rebounds and one block in 23 minutes vs. Illinois (2/28) • had eight points, seven boards, a block and a steal in 21 minutes at Wisconsin (2/26) • led team with 12 points, on 5-of-5 shooting, and grabbed two rebounds in 19 minutes vs. Purdue (2/22) • scored 10 points, all in the first half, was 5-of-8 from the field, with two assists in 18 minutes vs. lowa (2/18) • had three points, three rebounds and three blocks in 12 minutes at Michigan (2/15) • scored eight points, on 4-of-4 shooting, with three rebounds and a block in 11 minutes vs. Indiana (1/29) • scored 13 points, on 5-of-8 shooting, with one rebound and one assist in 19 minutes vs. Michigan (1/21) • had eight points, on 4-of-6 shooting, with seven boards in 29 minutes at Purdue (1/14) · had eight points and a then career-high 10 rebounds with two assists in 32 minutes vs. Oral Roberts (12/31) • scored a career



high 22 points, on 10-of-14 shooting, with three boards, three assists, a block and a steal in 28 minutes vs. South Dakota State (12/23) • had 17 points, on 7-of-12 shooting, tied a career high with nine boards, with a block and two steals vs. Grambling (12/21) • scored nine points, grabbed a career high nine boards, with two assists, two blocks and two steals in 26 minutes vs. UNLV (12/10) · had eight points and seven rebounds in a career high 37 minutes at Arizona State (12/5) • scored 13 points on 4of-6 shooting, 5-of-8 from the charity stripe, five boards and a career-high five assists in 23 minutes vs. Coastal Carolilna (12/3) • had 11 points, five rebounds and one block in a career-high 33 minutes at Maryland (11/30) • scored a career-high 21 points on 8of-16 shooting, was 5-of-5 from the line, grabbed eight caroms (career high) and had two blocks and two steals in a career-high 32 minutes vs. Gardner-Webb (11/28) · had nine points on 4-of-5 shooting, grabbed four rebounds and tied a career-high with three assists in 20 minutes vs. North Dakota State (11/18) • letterwinner.

2004-05 | FRESHMAN SEASON:

Played in all 32 games, started three • had two points and a rebound in three minutes vs. Iowa State in NCAA First Round (3/18) • had five important points, grabbed two

CAREER HIGHS

38 at UAB (12/5/05) **Points** 24 vs. Iowa State

(11/21/06) **FG** Attempts

20 at UAB (12/5/06) FG Made

10 vs. South Dakota State (12/23/05) FT Attempts

12 vs. Iowa State

(11/21/06) FT Made

10 vs. Iowa State (11/21/06) 3-Point FG Attempts

1 - 5 times; last at Indiana (2/21/07)

3-Point FG Made

Rebounds

13 - twice; last at UAB (12/5/06) **Assists**

5 vs. Coastal Carolina (12/3/05)

3 vs. Arkansas-Little Rock (12/9/06)

Blocks

4 - twice: last vs. UCF (12/12/06)

CAREER STATISTICS

							3-P0IN	(T			REBOUND	S							
Season	Gp	Gs	Min	Avg	Fg-Fga	Pct	Fg-Fga	Pct.	Ft-Fta	Pct.	O-D/Tot	Avg	Asst	TO	Blk	ST	Pf/Dq	Pts	Avg
2004-05	32	3	413	12.9	48-103	.466	0-1	.000	6-24	.250	26-42/68	2.1	23	31	16	8	46/2	102	3.2
2005-06	31	14	630	20.3	106-186	.570	0-1	.000	38-70	.543	60-66/126	4.1	31	46	25	18	63/1	250	8.1
2006-07	23	16	632	27.5	115-216	.532	0-3	.000	47-83	.566	47-74/121	5.3	27	40	17	12	63/3	277	12.0
Career	86	33	1675	19.5	269-505	.533	0-5	.000	91-177	.514	133-182/315	3.7	81	117	58	38	172/5	629	7.3

58 MINNESOTA BASKETBALL 2007-08

GOPHER BASKETBALL GOPHER PROFILES

rebounds and blocked three shots in 16 minutes against Indiana in Big Ten Tournament quarterfinal (3/11) · had six points, two rebounds and two assists in 16 minutes at Michigan State (2/16) · had four points and three rebounds in eight minutes before injuring his knee at Illinois (1/29) • started his third career game and had two points and a rebound in 12 minutes vs. Michigan State (1/22) • had four points and three rebounds in a then career-high tying 25 minutes at Ohio State (1/19) filling in for the injured Jeff Hagen • had six points and two rebounds in 11 minutes at lowa (1/15) • scored eight points, on 4-of-7 shooting, three boards, an assist and a steal in a career high 25 minutes vs. Purdue (1/12) • had four points, a rebound and two blocks in 15 minutes vs. Penn State (1/8) • scored a career-high 12 points, on 6-of-7 from the field, and grabbed two boards in 16 minutes vs. Loyola Marymount (1/3) • scored six points, on 3-of-4 shooting, grabbed three boards and had a block and a steal in 16 minutes vs. UNC Greensboro (12/29) • had five points, three boards, two assists and a block in 13 minutes vs. St. Francis (12/22) • had four points, four rebounds, two assists and a career-high three blocks in 16 minutes vs. Chicago State (12/15) • did not score, but started his second straight game and played nine minutes at Nebraska (12/8) • started his first career game as a Gopher and had seven points and a career-high six rebounds, and was 3-of-3 from the field in 23 minutes vs. Holy Cross (12/4) • played a high 19 minutes, scored four points and grabbed four rebounds vs. Alabama in Great Alaska Shootout semifinal (11/26) • had two points, two rebounds and three assists in 13 minutes vs. Furman in Great Alaska Shootout first round (11/24) • had two points, one rebound and one block in 11 minutes in his Golden Gopher debut vs. Lipscomb (11/21) • letterwinner.

HIGH SCHOOL:

A graduate of Chaska High School in Chaska, Minn, • high school coach was Dan Pelowski • led his team to a 30-2 record the Minnesota 4A State Championship his senior season • named Minnesota's Mr. Basketball in 2004 • 2004 Gatorade State Player of the Year • 2004 Associated Press State Player of the Year • named Metro Player of the Year by the Minneapolis Star Tribune as a senior • three-time member of the AP and St. Paul Pioneer Press All-State Team • three-time all-conference selection • all-time leading scorer in Chaska High School and Lake Conference history with 1,868 points • had career totals of 1,868 points, 864 rebounds, 258 assists, 172 blocks and 126 steals • averaged 20 points and 12 rebounds his senior season • named a top-100 player by Hoopmasters.com, rivals.com and USA Today • named a top-60 player by collegebasketballnews.com • rated as the third-best post player and the 14th-best player overall at the 2003 Nike Camp • rated as the 20th-best player at the 2002 Nike Camp by Foxsports.com • invited to the NBA Players Camp • AAU team, Minnesota Magic, took third place in the 2002 National AAU Tournament • Sunny Hill All-Tournament Team • AAU State Champion, all-tournament team • averaged 20 points, 10 rebounds and shot 60 percent despite missing nine games with a knee injury his junior season averaged 24 points and 10 rebounds as a sophomore • lettered seven times as a prep (4-basketball, 3baseball) • three-time all-conference pick in baseball • has a fastball clocked in the high 80s • 'B' honor roll · letterwinner.

PERSONAL:

Born November 29, 1985 • son of Richard and Patty Tollackson • theater major.

TOLLACKSON'S GAME-BY-GAME STATISTICS

2006-07 GAME-BY-GAME

Opponent (Date)	Start	Min	Fg-Fa	3g-3a	Ft-Fta	0-D/T	PF	Α	TO	Blk	Stl	Pts
North Dakota St. (11/13)	Υ	23	4-10	0-0	4-6	1-3/4	3	1	3	1	1	12
Long Island (11/17)	Υ	18	2-4	0-0	0-0	2-8/10	2	0	2	4	0	4
Iowa State (11/21)	Υ	33	7-16	0-1	10-12	7-6/13	3	4	2	0	1	24
vs. Marist (11/23)			Di	id Not Pl	ay - inj.							
vs. So. Illinois (11/24)	Υ	25	2-5	0-0	0-0	1-2/3	3	0	1	1	1	4
vs. Montana (11/26)	N	15	4-5	0-0	1-2	1-1/2	5	1	2	0	1	9
Clemson (11/29)	Υ	30	5-6	0-0	1-2	1-1/2	3	1	3	0	0	11
Arizona State (12/2)	Υ	28	4-9	0-0	2-3	2-1/3	4	1	0	0	2	10
at UAB (12/5)	Υ	38	8-20	0-1	1-2	9-4/13	2	2	1	0	0	17
South Dakota State (12/	7) Y	18	4-5	0-0	1-2	1-5/6	1	2	1	0	1	9
Arkansas-Little Rock (12	/9) Y	35	9-12	0-0	3-7	0-4/4	2	0	0	0	3	21
UCF (12/12)	Υ	32	5-8	0-0	3-9	5-6/11	2	2	1	4	0	13
at UNLV (12/22)	Υ	34	6-13	0-0	1-2	2-6/8	1	2	0	1	0	13
SE Louisiana (12/30)	N	33	9-11	0-0	3-8	2-5/7	2	1	3	2	0	21
Purdue (1/3)	Υ	33	3-9	0-0	2-4	3-3/6	4	0	2	2	0	8
at Wisconsin (1/6)	Υ	18	4-8	0-0	3-4	3-3/6	1	0	0	0	0	11
at Iowa (1/13)			Di	id Not Pl	ay - inj.							
Illinois (1/17)				id Not Pl								
Northwestern (1/20)			Di	id Not Pl	ay - inj.							
at Michigan State (1/24)			Di	id Not Pl	ay - inj.							
Penn State (1/27)				id Not Pl								
at Northwestern (1/31)			Di	id Not Pl	ay - inj.							
at Illinois (2/3)			Di	id Not Pl	ay - inj.							
Iowa (2/7)	Υ	34	9-13	0-0	5-8	2-3/5	2	2	5	1	0	23
at Michigan (2/10)	Υ	23	5-7	0-0	0-0	0-3/3	5	1	1	0	0	10
Wisconsin (2/14)	N	19	5-9	0-0	3-3	2-4/6	5	1	4	0	0	13
Ohio State (2/18)	N	17	2-9	0-0	0-0	1-0/1	3	0	2	1	1	4
at Indiana (2/21)	N	32	2-6	0-1	0-0	1-2/3	4	0	1	0	0	4
Michigan (2/24)	N	29	2-8	0-0	1-2	0-1/1	3	2	0	0	0	5
at Purdue (2/28)	N	32	8-12	0-0	0-0	1-2/3	3	2	5	0	1	16
vs. Michigan (3/8) BTT	Υ	33	6-11	0-0	3-7	0-1/1	4	2	1	0	0	15
Totals	23/16	632	115-216	0-3	47-83 4	7-74/121	67	27	40	17	12	277

2005-06 GAME-BY-GAME

Opponent (Date)	Start	Min	Fg-Fa	3g-3a	Ft-Fta	0-D/T	PF	Α	TO	Blk	StI	Pts
North Dakota St. (11/18)	N	20	4-5	0-0	1-2	1-3/4	1	3	3	0	1	9
Chattanooga (11/26)	Υ	20	1-2	0-0	0-2	0-3/3	1	2	3	0	1	2
Gardner-Webb (11/28)	Υ	32	8-16	0-1	5-5	5-3/8	2	0	3	2	2	21
at Maryland (11/30)	Υ	33	5-11	0-0	1-2	2-3/5	3	1	3	1	0	11
Coastal Carolina (12/3)	Υ	23	4-6	0-0	5-8	4-1/5	1	5	1	0	1	13
at Arizona State (12/5)	Υ	37	3-8	0-0	2-7	2-5/7	5	1	2	1	0	8
UNLV (12/10)	Υ	26	4-6	0-0	1-2	3-6/9	2	2	1	2	2	9

continued on page 66





Guard

So./So. | 6-0 | 195 Chandler, Ariz. | Winchendon Prep

Lawrence WESTBROOK

A dynamic scorer who can put points up in a hurry with his quickness and shooting ability • a powerful guard who has the ability to hit pull-ups and shots off the

2006-07 | FRESHMAN SEASON:

Played in 21 games, starting twice against Indiana (2/21) and Michigan (2/24) • went 3of-6 from the field for seven points in 11 minutes at Purdue (2/28) • had eight points, on 3-of-9 from the field, in a career-high 35 minutes vs. Indiana (2/21) • scored 11 points, on 4-of-7 from the field, with two rebounds and two assists in 19 minutes vs. Ohio State (2/18) • did not score but had three rebounds and two assists in 20 minutes vs. Northwestern (1/20) • went 2-for-2 from the field and 1-for-1 from three-point range, for six points in nine minutes vs. UCF (12/12) • played a career-high 19 minutes and scored a career-high 11 points vs. Montana (11/26) • scored nine points, on 3-of-7 from the field, 2-of-3 from three-point range, with two steals in 16 minutes vs. Southern Illinois (11/24) • scored five points in six minutes vs. Iowa State (11/21) • saw his first action as a Golden Gopher and scored two points in six minutes vs. North Dakota State (11/13) • letterwinner.

HIGH SCHOOL:

A graduate of Winchendon Prep in Massachusetts • averaged 18.0 points per game for Winchendon Prep as a senior • led nation in scoring (41.0 ppg) as a junior at Chandler H.S. • broke the Arizona single-season scoring record, a mark that stood for 41 years, finishing the year with 883 points in 22 games • shot 35 percent (68-193) from threepoint range and 83 percent (227-275) from the free-throw line • scored 40 or more points 14 times and had four 50-point games including a season-high 57 points • named first team all-state his junior season • all-city, all-county and all-conference his sophomore and junior seasons • high school's athlete of the year his sophomore and junior years • averaged 26.0 ppg as a sophomore • named Top 5 at the Nike All-America Junior Camp • attended the NBA Players Association Top 100 Camp • played on the Blue All-Star Team at the adidas camp • ranked as the 75th-best player in the country by Rivals.com • ranked as the 12th-best shooting guard by Rivals and a four-star recruit · originally signed with lowa State · graduated with a 3.7 grade point average and was ranked eighth in his class . National Honor Society member.

Majoring in history • son of Larry and Sabrina Westbrook • born January 17, 1988 • cousin of Philadelphia Eagle running back Brian Westbrook.

CAREER HIGHS

Minutes 35 at Indiana (2/21/07)

Points 11- two times: last vs. Ohio State (2/18/07)

FG Attempts 10 vs. Montana (11/26/06)

FG Made 4 - two times; last

vs. Ohio State (2/18/07) **FT Attempts** 4 vs. Montana (11/26/06)

FT Made 2 - two times; last at Michigan State (1/24/07)

3-Point FG Attempts 5 vs. Montana (11/26/06) 3-Point FG Made

2 - two times; last vs. Ohio State (2/18/07)

Rebounds

3 vs. Northwestern (1/20/07)

Assists 2 - four times; last

vs. Ohio State (2/18/07) Steals

> 2 vs. Southern Illinois (11/24/06) **Blocks**

> > na

CAREER STATISTICS 3-POINT REBOUNDS Season Fg-Fga Fg-Fga Ft-Fta Pct. 0-D/Tot Avg .370 9-17 1-11/12 2006-07 226 10.8 27-73 10-33 .303 .529 0.6 13 28 5 22/0 73 3.6 226 10.8 27-73 .370 10-33 .303 9-17 .529 1-11/12 13 28 0 22/0 73 3.6 Career

WESTBROOK'S GAME-BY-GAME STATISTICS

2006-07 GAME-BY-GAME

ZUUD-U/ UAIVIE	:-D I -	UAIV	IE .									
Opponent (Date)	Start	Min	Fg-Fa	3g-3a	Ft-Fta	0-D/T	PF	Α	T0	Blk	StI	Pts
North Dakota St. (11/13)	N	6	1-2	0-0	0-0	0-0/0	1	0	0	0	0	2
Long Island (11/17)	N	7	0-0	0-0	0-0	0-1/1	0	1	1	0	0	0
Iowa State (11/21)	N	6	2-4	1-3	0-0	0-0/0	0	0	0	0	0	5
vs. Marist (11/23)	N	8	0-4	0-2	0-0	0-0/0	0	2	1	0	1	0
vs. So. Illinois (11/24)	N	16	3-7	2-3	1-4	0-0/0	3	1	5	0	2	9
vs. Montana	N	19	4-10	1-5	2-4	1-0/1	3	2	3	0	1	11
Clemson (11/29)	N	8	1-2	0-0	1-1	0-1/1	0	1	1	0	0	3
Arizona State (12/2)			D	id Not P	lay							
at UAB (12/5)			D	id Not Pla	ay							
South Dakota State (12/7)	N	10	1-3	0-1	0-0	0-0/0	1	0	1	0	0	2
Arkansas-Little Rock (12/9)		D	id Not Pla	ay							
UCF (12/12)	N	9	2-2	1-1	0-0	1-0/1	1	0	1	0	0	6
at UNLV (12/22)	N	15	3-8	1-4	0-0	0-0/0	1	0	1	0	0	7
SE Louisiana (12/30)	N	5	0-0	0-0	0-0	0-1/1	0	1	1	0	0	0
Purdue (1/3/07)	N	3	0-0	0-0	0-0	0-0/0	0	0	0	0	0	0
at Wisconsin (1/6)	N	8	0-1	0-0	0-0	0-0/0	1	0	1	0	0	0
at lowa (1/13)	N	1	0-0	0-0	0-0	0-0/0	0	0	1	0	0	0
Illinois (1/17)			D	id Not P	lay							
Northwestern (1/20)	N	20	0-4	0-3	0-0	0-3/3	1	2	1	0	0	0
at Michigan State (1/24)	N	5	0-2	0-1	2-2	0-0/0	1	0	1	0	0	2
Penn State (1/27)			D	id Not P	lav							
at Northwestern (1/31)			D	id Not P	lay							
at Illinois (2/3)			D	id Not P	lay							
lowa (2/7)			D	id Not P	lav							
at Michigan (2/10)			D	id Not P	lav							
Wisconsin (2/14)			D	id Not P	lav							
Ohio State (2/18)	N	19	4-7	2-4	1-2	0-2/2	1	2	2	0	1	11
at Indiana (2/21)	Υ	35	3-9	1-4	1-2	0-1/1	3	1	3	0	0	8
Michigan (2/24)	Υ	10	0-0	0-0	0-0	0-0/0	3	0	2	0	0	0
at Purdue (2/28)	N	11	3-6	1-2	0-0	0-1/1	2	0	1	0	0	7
vs. Michigan (3/8) BTT	N	5	0-2	0-0	0-0	0-1/1	0	0	1	0	0	0
Totals	21/2	226	27-73	10-33	9-17	1-11/12	22	13	28	0	5	73





Center

Sr./Jr. | 6-9 | 285

St. Cloud, Minn. | Notre Dame Prep | St. Cloud Apollo High School

LLIAMS

An inside presence who is a natural shotblocker · has improved throughout his career on both ends of the floor • changed jersey number from 30 to 11 after the 2006-07 season.

MILESTONES:

Has two career double-doubles • grabbed his 100th career rebound at UNLV on Dec. 22, 2006 • seen action in 57 games in his career, starting 10.

2006-07 | SOPHOMORE SEASON:

Played in 30 games, starting eight times • was 12th overall in blocked shots in Big Ten statistics (0.97 blocks per game) • finished ninth in conference games only in blocks at 1.07 per game • scored 10 points, on 4-of-7 shooting, 2-of-2 from the free-throw line, grabbed eight rebounds and a block in 26 minutes at Illinois (2/3) · had six points, four rebounds and three blocks in 32 minutes vs. Northwestern (1/31) • recorded his second career double-double with career highs of 13 points (6-of-9 from the field) and 14 rebounds with an assist, two blocks and a steal in 32 minutes vs. Penn State (1/27) • had four points, four rebounds and a steal in a career-high 34 minutes vs. Northwestern (1/20) • had four points, one block and four rebounds in 13 minutes vs. UCF (12/12) • grabbed eight rebounds and scored two points in 17 minutes of play at UAB (12/5) • scored six points, on 3-of-3 from the field, grabbed five rebounds and had two blocks in 16 minutes vs. Arizona State (12/2) • went 1-of-1 from the field and had two assists in 11 minutes of play vs. Montana (11/26) • registered two blocks in five minutes vs. North Dakota State (11/13) • letterwinner.

2005-06 | REDSHIRT FRESHMAN SEASON:

Ranked sixth overall in blocked shots in the Big Ten at 0.88 bpg • had two blocks in three minutes vs. Wake Forest in NIT First Round (3/15) • did not play - back spasms vs. Indiana (1/29) • had two points, six rebounds and a block in 15 minutes at Illinois (1/25) • started his second career game and had two points, one assist, three rebounds and three blocks in 13 minutes vs. Michigan (1/21) • recorded his first double-double of his career with career highs of 11 points and 10 rebounds in 33 minutes at lowa (1/18) • started his first career game and had two rebounds in six minutes vs. Northwestern (1/7) • had eight points and nine boards with an assist and two blocks in 21 minutes vs. South Dakota State (12/23) • had a career high five blocks and grabbed four rebounds in 13 minutes vs. Grambling (12/21) • matched a career high with four points in 11 minutes vs. Coastal Carolina (12/3) • had three points and a career-high five rebounds in a career high 16 minutes at Maryland (11/30) • had two points, four rebounds, one block and one steal in 10 minutes vs. Gardner-Webb (11/28) • scored two points, two rebounds and two blocks in five minutes vs. North Dakota State (11/18) • letterwinner.

2004-05 | FRESHMAN SEASON:

Played in two games • was granted a medical redshirt due to a sprained knee that was suffered in the preseason • had two points in four minutes vs. St. Francis (Pa.) (12/22) scored four points and grabbed three rebounds in eight minutes vs. UNC Greensboro (12/29).

HIGH SCHOOL:

A graduate of Notre Dame Academy in Fitchburg, Mass. • averaged eight points and eight rebounds per game • attended St. Cloud Apollo High School • signed originally with St. John's in the early signing period of 2002 • named all-state honorable mention at St. Cloud Apollo in 2003 • earned letters at both Notre Dame prep and Apollo • was an all-conference and all-county performer in St. Cloud.



PERSONAL:

American Indian Studies major • son of Ballery and Tonya Johnson • born October 13,

CAREER HIGHS

Minutes 34 vs. Northwestern

> (1/20/07)**Points**

13 vs. Penn State (1/27/07)**FG** Attempts 9 vs. Penn State

(1/27/07)FG Made 6 vs. Penn State (1/27/07)

FT Attempts 7 at Iowa (1/18/06) FT Made 3 at Iowa (1/18/06)

3-Point FG Attempts

3-Point FG Made na Rebounds

14 vs. Penn State (1/27/07)**Assists**

3 at UNLV (12/22/06) Steals

1 - four times: last vs. Penn State (1/27/07) Blocks

5 - twice; last vs. Illinois (1/17/07)

							3- P0 II	NT			REBOUND	S							
Season	Gp	Gs	Min	Avg	Fg-Fga	Pct	Fg-Fga	Pct.	Ft-Fta	Pct.	0-D/Tot	Avg	Asst	TO	Blk	ST	Pf/Dq	Pts	Avg
2004-05	2	0	12	6.0	2-2	1.000	0-0	.000	2-2	1.000	2-1/3	1.5	0	0	0	0	6/0	6	3.0
2005-06	25	2	214	8.6	15-26	.577	0-0	.000	6-17	.353	24-40/64	2.6	6	7	22	6	40/0	36	1.4
2006-07	30	8	437	14.6	30-52	.576	0-0	.000	7-19	.368	36-70/106	3.6	18	14	29	7	55/0	67	2.2
Career	57	10	663	11.6	47-80	.588	0-0	.000	15-38	.395	62-111/173	3.0	24	21	51	13	101/0	109	1.9

WILLIAMS' GAME-BY-GAME STATISTICS

2006-07	GAME-B	Y-GAME
---------	---------------	--------

North Dakota St. (11/13) N 5 0-0 0-0 0-0 0-0 0-0/0 2 0 0 2 0 0 0 0 0 0 0 0 0 0 0 0 0 0	Opponent (Date)	Start	Min	Fg-Fa	3g-3a	Ft-Fta	0-D/T	PF	Α	TO	Blk	Stl	Pts
Nowa State (11/21)	North Dakota St. (11/13)	Ν	5	0-0	0-0		0-0/0	2	0	0	2	0	-
vs. Marist (11/23)	Long Island (11/17)	N	4	0-0	0-0	0-0	0-0/0	0	0	0	0	0	0
vs. So. Illinois (11/24) N 8 0-0 0-0 0-0 0-0/4 2 0 0 1 0 0 vs. Montana (11/26) Y 11 1-1 0-0 0-0 0-0 0-1/1 0 2 1 0 0 2 2 Clemson (11/29) N 4 0-0 0-0 0-0 0-0/0 0-5/5 3 0 1 2 0 6 at UAB (12/2) N 16 3-3 0-0 0-2 0-5/5 3 0 1 2 0 0 6 at UAB (12/2) N 17 1-1 0-0 0-0 0-0 1-2/3 1 2 0 0 1 2 South Dakota State (12/7) N 14 0-0 0-0 0-0 1-2/3 1 2 0 0 1 0 0 0 0 0 0 0 0 0 0 0 0 0 0 0	Iowa State (11/21)	Ν		0-1	0-0			-	0	0	0	0	-
vs. Montana (11/26)		N	16	0-0	0-0	0-0	1-2/3	_	1	0	1	1	
Clemson (11/29) N 4 0-0 0-0 0-0 0-0/0 0 0 0 0 0 0 0 0 0 Arizona State (12/2) N 16 3-3 0-0 0-2 0-5/5 3 0 1 2 0 6 at UAB (12/5) N 17 1-1 0-0 0-0 1-7/8 4 0 0 2 1 2 South Dakota State (12/7) N 14 0-0 0-0 0-0 1-2/3 1 2 0 0 1 0 0 0 UCF (12/12) N 17 0-1 0-0 0-0 0-1/1 4 0 0 0 1 0 0 1 0 0 UCF (12/12) N 13 2-2 0-0 0-0 0-1/1 4 2 0 0 1 0 0 0 0 UCF (12/12) N 17 2-3 0-0 0-1 5-4/9 2 3 0 1 0 4 at UNLV (12/22) N 17 2-3 0-0 0-1 5-4/9 2 3 0 1 0 4 SE Louisiana (12/30) Y 11 0-0 0-0 0-0 1-0/1 0 0 0 0 0 0 0 0 0 0 0 0 0 0 0 0 0 0	vs. So. Illinois (11/24)			0-0				2	•	0	1	0	
Arizona State (12/2) N 16 3-3 0-0 0-2 0-5/5 3 0 1 2 0 6 at UAB (12/5) N 17 1-1 0-0 0-0 1-7/8 4 0 0 2 1 2 2 South Dakota State (12/7) N 14 0-0 0-0 0-0 1-2/3 1 2 0 0 1 0 Arkansas-Little Rock (12/9) N 17 0-1 0-0 0-0 0-1/1 4 0 0 1 0 0 1 0 UCF (12/12) N 13 2-2 0-0 0-0 0-4/4 2 0 0 1 0 0 4 at UNLV (12/22) N 17 2-3 0-0 0-1 5-4/9 2 3 0 1 0 4 SE Louisiana (12/30) Y 11 0-0 0-0 0-1 5-4/9 2 3 0 1 0 4 SE Louisiana (12/30) Y 11 0-0 0-0 0-0 1-0/1 0 0 0 0 0 0 0 0 0 Purdue (1/3) N 6 0-0 0-0 0-0 0-1/0 1 0 0 0 0 0 0 0 0 0 0 0 0 0 0 0 0 0	vs. Montana (11/26)	Υ	11	1-1	0-0		0-1/1	0	_	1	0	0	
at UAB (12/5) N 17 1-1 0-0 0-0 1-7/8 4 0 0 0 2 1 2 South Dakota State (12/7) N 14 0-0 0-0 0-0 1-2/3 1 2 0 0 0 1 0 Arkansas-Little Rock (12/9) N 17 0-1 0-0 0-0 0-1/1 4 0 0 1 1 0 0 UCF (12/12) N 13 2-2 0-0 0-0 0-4/4 2 0 0 1 1 0 0 4 SE Louisiana (12/30) Y 11 0-0 0-0 0-0 1-0/1 5-4/9 2 3 0 1 0 4 SE Louisiana (12/30) Y 11 0-0 0-0 0-0 1-0/1 0 0 0 0 0 0 0 0 0 0 0 0 0 0 0 0 0 0	Clemson (11/29)	Ν	4	0-0	0-0	0-0	0-0/0	0	0	0	-	0	
South Dakota State (12/7) N 14 0-0 0-0 0-0 1-2/3 1 2 0 0 1 0 0 0 Arkansas-Little Rock (12/9) N 17 0-1 0-0 0-0 0-1/1 4 0 0 0 1 0 0 0 UCF (12/12) N 17 2-3 0-0 0-0 0-1/1 4 0 0 0 1 0 0 0 0 0 0 0 0 0 0 0 0 0 0	Arizona State (12/2)	N	16	3-3	0-0	0-2	0-5/5	3	0	1	_	0	
Arkansas-Little Rook (12/9) N 17 0-1 0-0 0-0 0-1/1 4 0 0 0 1 0 0 UCF (12/12) N 13 2-2 0-0 0-0 0-4/4 2 0 0 0 1 0 4 at UNLV (12/22) N 17 2-3 0-0 0-1 5-4/9 2 3 0 1 0 4 SE Louisiana (12/30) Y 11 0-0 0-0 0-0 1-0/1 0 0 0 0 0 0 0 0 at Wisconsin (1/6) N 8 0-0 0-0 1-2 1-0/1 3 0 2 1 1 1 0 0 at Wisconsin (1/6) N 8 0-0 0-0 1-2 1-0/1 3 0 2 1 1 1 1 at lowa (1/13) N 14 0-1 0-0 2-2 0-3/3 3 0 0 0 0 0 0 2 Illinois (1/17) N 28 1-2 0-0 0-1 1-5/6 3 0 0 5 0 2 Northwestern (1/20) Y 34 2-3 0-0 0-2 2-2/4 0 0 0 0 1 4 4 SE Louisiana State (1/24) N 13 0-0 0-0 0-0 0-2/2 2 2-1/4 0 0 0 0 1 4 Misconsin (1/6) N 13 0-0 0-0 0-2 2-2/4 3 1 2 2 1 1 3 at Northwestern (1/31) Y 32 3-4 0-0 0-1 2 5-9/14 3 1 2 2 1 1 3 at Northwestern (1/31) Y 32 3-4 0-0 0-1 1-3/4 2 2 0 3 1 6 at Illinois (2/3) Y 26 4-7 0-0 2-2 6-2/8 4 1 2 1 0 10 lowa (2/7) N 13 1-2 0-0 0-0 0-0 0-1/1 1 0 1 1 0 2 1 0 4 Wisconsin (2/14) Y 18 0-1 0-0 1-2 2-2/4 4 2 1 0 0 1 10 O Michigan (2/10) N 15 2-3 0-0 0-0 1-2 2-2/4 4 2 1 0 0 1 1 O Michigan (2/21) N 11 0-1 0-0 0-0 1-2 2-2/4 4 2 1 0 0 0 1 Michigan (2/21) N 11 0-1 0-0 0-0 1-2 2-2/4 4 2 1 0 0 0 1 Michigan (2/21) N 11 0-1 0-0 0-0 1-2 2-2/4 4 2 1 0 0 0 0 0 0 0 0 0 0 0 0 0 0 0 0 0 0	at UAB (12/5)	Ν	17	1-1	0-0	0-0	1-7/8	4	-	0	2	1	
UCF (12/12) N 13 2-2 0-0 0-0 0-4/4 2 0 0 0 1 0 4 at UNLV (12/22) N 17 2-3 0-0 0-1 5-4/9 2 3 0 1 0 4 SE Louisiana (12/30) Y 11 0-0 0-0 0-0 1-0/1 0 0 0 0 0 0 0 0 0 0 0 0 0 0 0 0 0 0								-	_	•	-	-	
at UNLV (12/22) N 17 2-3 0-0 0-1 5-4/9 2 3 0 1 0 4 SE Louisiana (12/30) Y 11 0-0 0-0 0-0 1-0/1 0 0 0 0 0 0 0 0 0 0 Purdue (1/3) N 6 0-0 0-0 0-0 1-0/1 3 0 2 1 1 1 0 0 at Wisconsin (1/6) N 8 0-0 0-0 1-2 1-0/1 3 0 2 1 1 1 1 1 0 0 at lowa (1/13) N 14 0-1 0-0 2-2 0-3/3 3 0 0 0 0 0 0 0 2 Illinois (1/17) N 28 1-2 0-0 0-1 1-5/6 3 0 0 0 5 0 2 Northwestern (1/20) Y 34 2-3 0-0 0-2 2-2/4 0 0 0 0 0 1 4 4 at Michigan State (1/24) N 13 0-0 0-0 0-0 0-2 2-2/4 0 0 0 0 1 4 4 at Michigan State (1/24) N 32 3-4 0-0 0-1 2-5-9/14 3 1 2 2 1 13 at Northwestern (1/31) Y 32 3-4 0-0 0-1 1-3/4 2 2 0 3 1 6 at Illinois (2/3) Y 26 4-7 0-0 2-2 6-2/8 4 1 2 1 0 10 lowa (2/7) N 13 1-2 0-0 0-0 0-0 0-1/1 1 0 1 1 0 2 at Michigan (2/10) N 15 2-3 0-0 0-0 2-0/2 3 0 1 1 0 0 4 Wisconsin (2/14) Y 18 0-1 0-0 1-2 2-2/4 4 2 1 0 0 0 1 Michigan (2/21) N 11 0-1 0-0 0-0 1-2 2-2/4 4 2 1 0 0 0 0 1 Michigan N 10 0-1 0-0 0-0 1-4/5 2 0 2 0 0 0 0 0 Michigan (2/28) N 4 0-0 0-1 1-4/5 2 0 2 0 0 0 0 0 0 0 0 0 0 0 0 0 0 0 0	Arkansas-Little Rock (12/9	9) N	17	0-1	0-0	0-0	0-1/1		0	0	1	0	
SE Louisiana (1/2/30)	UCF (12/12)	Ν	13	2-2	0-0	0-0	0-4/4	_	-	0	1	0	
Purdue (1/3) N 6 0-0 0-0 0-0 0-0/0 0 0 1 1 0 0 0 at Wisconsin (1/6) N 8 0-0 0-0 1-2 1-0/1 3 0 2 1 1 1 1 at lowa (1/13) N 14 0-1 0-0 2-2 0-3/3 3 0 0 0 0 0 2 2 1 1 1 1 at lowa (1/13) N 14 0-1 0-0 2-2 0-3/3 3 0 0 0 0 0 2 2 1 1 1 1 1 at lowa (1/17) N 28 1-2 0-0 0-1 1-5/6 3 0 0 5 0 2 1 1 1 1 1 1 1 1 1 1 1 1 1 1 1 1 1 1	at UNLV (12/22)							_	-	0	1	-	
at Wisconsin (1/6) N 8 0-0 0-0 1-2 1-0/1 3 0 2 1 1 1 1 at lowa (1/13) N 14 0-1 0-0 2-2 0-3/3 3 0 0 0 0 0 2 2 1 1 1 1 at lowa (1/13) N 14 0-1 0-0 2-2 0-3/3 3 0 0 0 0 0 0 2 2 1 1 1 1 at lowa (1/17) N 28 1-2 0-0 0-1 1-5/6 3 0 0 5 0 2 Northwestern (1/20) Y 34 2-3 0-0 0-2 2-2/4 0 0 0 0 0 1 4 4 Michigan State (1/24) N 13 0-0 0-0 0-0 0-2/2 2 2 1 1 0 0 0 0 0 Penn State (1/27) Y 32 6-9 0-0 1-2 5-9/14 3 1 2 2 1 13 at Northwestern (1/31) Y 32 3-4 0-0 0-1 1-3/4 2 2 0 0 3 1 6 at Illinois (2/3) Y 26 4-7 0-0 2-2 6-2/8 4 1 2 1 0 10 lowa (2/7) N 13 1-2 0-0 0-0 0-1/1 1 0 1 1 0 1 0 1 0 2 1 Northwestern (1/27) N 15 2-3 0-0 0-0 1-2 2-2/4 4 2 1 0 0 1 0 1 Northwestern (2/18) The state (2/18) The state (2/18) The state (2/18) N 11 0-1 0-0 0-0 1-2 2-2/4 4 2 1 0 0 1 Northwestern (2/28) N 4 0-0 0-0 0-0 1-4/5 2 0 2 0 2 0 0 0 Northwestern (2/28) N 4 0-0 0-0 0-0 0-0 0-0/0 0 0 0 0 0 0 0 0 0	SE Louisiana (12/30)	Υ	11		0-0			0	0	0	0	0	-
at lowa (1/13) N 14 0-1 0-0 2-2 0-3/3 3 0 0 0 0 0 2 2 Illinois (1/17) N 28 1-2 0-0 0-1 1-5/6 3 0 0 5 0 2 Northwestern (1/20) Y 34 2-3 0-0 0-2 2-2/4 0 0 0 0 0 1 4 4 at Michigan State (1/24) N 13 0-0 0-0 0-0 0-2 2-2/4 0 0 0 0 0 1 4 4 at Michigan State (1/27) Y 32 6-9 0-0 1-2 5-9/14 3 1 2 2 1 13 at Northwestern (1/31) Y 32 3-4 0-0 0-1 1-3/4 2 2 0 3 1 6 at Illinois (2/3) Y 26 4-7 0-0 2-2 6-2/8 4 1 2 1 0 10 lowa (2/7) N 13 1-2 0-0 0-0 0-0 1/1 1 0 1 1 0 1 0 2 at Michigan (2/10) N 15 2-3 0-0 0-0 2-0/2 3 0 1 1 0 0 4 Wisconsin (2/14) Y 18 0-1 0-0 1-2 2-2/4 4 2 1 0 0 1 O 10 Ohio State (2/18) at Indiana (2/21) N 11 0-1 0-0 0-0 1-4/5 2 0 2 0 0 0 Michigan N 10 0-1 0-0 0-0 1-4/5 2 0 2 0 0 0 0 0 vs. Michigan (3/8) BTT N 15 2-3 0-0 0-0 1-4/5 0 1 0 2 0 4		N						-	-			-	
Illinois (1/17)								-	•	_			
Northwestern (1/20)	at Iowa (1/13)	Ν		0-1	0-0	2-2	0-3/3	-	0	0	-	0	
at Michigan State (1/24) N 13 0-0 0-0 0-0 0-2/2 2 1 0 0 0 0 0 Penn State (1/27) Y 32 6-9 0-0 1-2 5-9/14 3 1 2 2 1 1 3 at Northwestern (1/31) Y 32 3-4 0-0 0-1 1-3/4 2 2 0 0 3 1 6 at Illinois (2/3) Y 26 4-7 0-0 2-2 6-2/8 4 1 2 1 0 10 lowa (2/7) N 13 1-2 0-0 0-0 0-1/1 1 0 1 1 0 2 2 at Michigan (2/10) N 15 2-3 0-0 0-0 0-1/1 1 0 1 1 0 4 Wisconsin (2/14) Y 18 0-1 0-0 1-2 2-2/4 4 2 1 0 0 1 1 Ohio State (2/18) at Indiana (2/21) N 11 0-1 0-0 0-0 1-4/5 2 0 2 0 0 0 0 0 Michigan N 10 0-1 0-0 0-0 3-3/6 3 2 0 1 0 0 0 0 0 0 0 0 0 0 0 0 0 0 0 0 0									•	•	-	•	
Penn State (1/27)									-	-	-	-	
at Northwestern (1/31) Y 32 3.4 0.0 0.1 1.3/4 2 2 0 3 3 1 6 at Illinois (2/3) Y 26 4.7 0.0 2.2 6.2/8 4 1 2 1 0 10 10 lowa (2/7) N 13 1.2 0.0 0.0 0.1/1 1 1 0 1 1 0 2 at Michigan (2/10) N 15 2.3 0.0 0.0 0.2 2.0/2 3 0 1 1 0 0 4 Wisconsin (2/14) Y 18 0.1 0.0 1.2 2.2/4 4 2 1 0 0 1 O 10 Ohio State (2/18) at Indiana (2/21) N 11 0.1 0.0 0.1 2.2 2.2/4 4 2 1 0 0 0 1 Ohio State (2/18) at Indiana (2/21) N 11 0.1 0.0 0.0 0.0 1.4/5 2 0 2 0 0 0 0 Michigan N 10 0.1 0.0 0.0 3.3/6 3 2 0 1 0 0 0 vs. Michigan (3/8) BTT N 15 2.3 0.0 0.0 0.1 1.4/5 0 1 0 2 0 4	• ,									•	-	-	-
at Illinois (2/3) Y 26 4-7 0-0 2-2 6-2/8 4 1 2 1 0 10 lowa (2/7) N 13 1-2 0-0 0-0 0-1/1 1 0 1 1 0 2 at Michigan (2/10) N 15 2-3 0-0 0-0 2-0/2 3 0 1 1 0 0 1 Wisconsin (2/14) Y 18 0-1 0-0 1-2 2-2/4 4 2 1 0 0 1 1 Ohio State (2/18) at Indiana (2/21) N 11 0-1 0-0 0-0 1-4/5 2 0 2 0 0 0 0 at Purdue (2/28) N 4 0-0 0-0 0-0 3-3/6 3 2 0 1 0 0 0 vs. Michigan (3/8) BTT N 15 2-3 0-0 0-0 1-4/5 0 1 0 2 0 4								-		_	_	-	
lowa (2/7)									_		-	-	-
at Michigan (2/10) N 15 2-3 0-0 0-0 2-0/2 3 0 1 1 0 4 Wisconsin (2/14) Y 18 0-1 0-0 1-2 2-2/4 4 2 1 0 0 1 1 Ohio State (2/18) at Indiana (2/21) N 11 0-1 0-0 0-0 1-4/5 2 0 2 0 0 0 0 Michigan N 10 0-1 0-0 0-0 3-3/6 3 2 0 1 0 0 0 vs. Michigan (3/8) BTT N 15 2-3 0-0 0-0 1-4/5 0 1 0 2 0 4	` '									_		-	
Wisconsin (2/14) Y 18 0-1 0-0 1-2 2-2/4 4 2 1 0 0 1 Ohio State (2/18) Did Not Play at Indiana (2/21) N 11 0-1 0-0 0-0 1-4/5 2 0 2 0 0 0 Michigan N 10 0-1 0-0 0-0 3-3/6 3 2 0 1 0 0 at Purdue (2/28) N 4 0-0 0-0 0-0/0 0									-			-	
Ohio State (2/18) at Indiana (2/21) N 11 0-1 0-0 0-0 1-4/5 2 0 2 0 0 0 Michigan N 10 0-1 0-0 0-0 3-3/6 3 2 0 1 0 0 at Purdue (2/28) N 4 0-0 0-0 0-0 0-0/0 0 0 0 0 0 0 0 vs. Michigan (3/8) BTT N 15 2-3 0-0 0-0 1-4/5 0 1 0 2 0 4	at Michigan (2/10)								-			-	
at Indiana (2/21) N 11 0-1 0-0 0-0 1-4/5 2 0 2 0 0 0 Michigan N 10 0-1 0-0 0-0 3-3/6 3 2 0 1 0 0 at Purdue (2/28) N 4 0-0 0-0 0-0 0-0 0-0/0 0 0 0 0 0 0 0 vs. Michigan (3/8) BTT N 15 2-3 0-0 0-0 1-4/5 0 1 0 2 0 4	١ /	Υ	18				2-2/4	4	2	1	0	0	1
Michigan N 10 0-1 0-0 0-0 3-3/6 3 2 0 1 0 0 at Purdue (2/28) N 4 0-0 0-0 0-0 0-0 0-0/0 0 0 0 0 0 0 0 vs. Michigan (3/8) BTT N 15 2-3 0-0 0-0 1-4/5 0 1 0 2 0 4	Ohio State (2/18)					. ,							
at Purdue (2/28) N 4 0-0 0-0 0-0 0-0/0 0 0 0 0 0 0 0 0 vs. Michigan (3/8) BTT N 15 2-3 0-0 0-0 1-4/5 0 1 0 2 0 4													
vs. Michigan (3/8) BTT N 15 2-3 0-0 0-0 1-4/5 0 1 0 2 0 4	•									•		-	
									-	•	-	-	
Totals 30/8 437 30-49 0-0 7-19 36-70/106 55 18 14 29 7 67								-		•	_		
	Totals	30/8	437	30-49	0-0	7-19	36-70/106	55	18	14	29	7	67

2005-06 GAME	:-RX-	GAN	性									
Opponent (Date)	Start	Min	Fg-Fa	3g-3a	Ft-Fta	0-D/T	PF	Α	TO	Blk	Stl	Pts
North Dakota St. (11/18)	N	5	1-1	0-0	0-0	1-1/2	1	0	0	2	0	2
Chattanooga (11/26)	N	13	0-0	0-0	0-2	1-3/4	3	0	0	0	0	0
Gardner-Webb (11/28)	N	10	1-2	0-0	0-0	3-1/4	1	0	0	1	1	2
at Maryland (11/30)	N	16	1-2	0-0	1-2	3-2/5	4	1	1	1	0	3
Coastal Carolina (12/3)	N	11	2-2	0-0	0-0	0-0/0	0	0	0	0	1	4
at Arizona State (12/5)	N	6	0-0	0-0	0-2	0-3/3	4	1	0	0	1	0
UNLV (12/10)	N	2	0-0	0-0	0-0	1-0/1	1	0	0	1	0	0
UAB (12/14)	N	6	0-0	0-0	0-0	1-2/3	2	1	1	1	0	0
Grambling (12/21)	N	13	0-0	0-0	0-0	0-4/4	1	1	0	5	0	0
South Dakota State (12/2	23) N	21	4-4	0-0	0-0	1-8/9	4	1	2	2	0	8
Oral Roberts (12/31)	N	15	0-1	0-0	0-0	1-3/4	4	0	0	1	0	0
Northwestern (1/7)	Υ	6	0-0	0-0	0-0	1-1/2	1	0	0	0	0	0
Wisconsin (1/10)	N	6	0-0	0-0	0-0	0-1/1	2	0	0	0	0	0
at Purdue (1/14)	N	3	1-1	0-0	0-0	1-0/1	1	0	0	0	0	2
at Iowa (1/18)	N	33	4-7	0-0	3-7	6-4/10	4	0	1	2	1	11
Michigan (1/21)	Υ	13	1-3	0-0	0-2	3-0/3	0	1	0	3	0	2
at Illinois (1/25)	N	15	0-2	0-0	2-2	1-5/6	4	0	0	1	0	2
Indiana (1/29)			Di	id Not Pla	y - injur	y						
at Ohio State (2/4)	N	2	0-0	0-0	0-0	0-0/0	0	0	0	0	0	0
at Penn State (2/8)	N	0+	0-0	0-0	0-0	0-0/0	0	0	0	0	0	0
Michigan State (2/11)	N	3	0-0	0-0	0-0	0-0/0	1	0	0	0	1	0
at Michigan (2/15)	N	8	0-0	0-0	0-0	0-1/1	0	0	0	0	1	0
lowa (2/18)	N	1	0-0	0-0	0-0	0-0/0	0	0	0	0	0	0
Purdue (2/22)	N	1	0-0	0-0	0-0	0-1/1	1	0	1	0	0	0
at Wisconsin (2/26)			Di	id Not Pla	ay							
Illinois (2/28)	N	1	0-0	0-0	0-0	0-0/0	0	0	0	0	0	0
at Northwestern (3/4)			Di	id Not Pla	ay							
vs. Michigan (3/9) BTT	N	1	0-1	0-0	0-0	0-0/0	0	0	0	0	0	0
vs. Iowa (3/10) BTT			Di	id Not Pla	ay							
Wake Forest (3/15) NIT	N	3	0-0	0-0	0-0	0-0/0	1	0	1	2	0	0
at Cincinnati (3/21) NIT			Di	id Not Pla	ay							
Totals	25/2	214	15-26	0-0	6-17	24-40/64	40	6	7	22	6	36





Guard

Sr./Jr. | 6-1 | 180 Wayzata, Minn. | Wayzata High School

Ryan SAUNDERS

2

Sat out last season after off-season surgery • can play either guard position • possesses great leadership skills and tremendous court savvy • consistent shooter with range.

2006-07:

Redshirted after having wrist surgery.

2005-06 | SOPHOMORE SEASON:

Played in 10 games • scored three points, was 1-of-1 from three-point range vs. Grambling (12/21) • saw action vs. Wake Forest in NIT First Round (3/15) • Academic All-Big Ten.

2004-05 | FRESHMAN SEASON:

Played in 10 games • scored his first points as a Golden Gopher vs. St. Francis (Pa.) (12/22) • played a career-high eight minutes vs. Coppin State (1/1).

HIGH SCHOOL:

A graduate of Wayzata High School • named all-conference his senior season • lettered three years in basketball • named to the Minnesota Basketball News Top 100 • averaged 12.1 points and 5.4 assists his senior year • shot .472 from three-point range and .770 from the free-throw line • played on the Minnesota Magic AAU team with Gopher teammates, Spencer Tollackson and Miles Webb • competed in two National AAU Final Fours • National Honor Society member.

PERSONAL

Sport studies major • son of Phil (Flip) and Debbie Saunders • father was a Gopher basketball letterwinner from 1974-77 and is the head coach of the Detroit Pistons • was the head coach of the Minnesota Timberwolves from 1995-2005 • mother was a U of M dance line member from 1974-76 • born April 28, 1986.



							3-10	IIVI			KEDUUND	J							
Season	Gp	Gs	Min	Avg	Fg-Fga	Pct	Fg-Fga	Pct.	Ft-Fta	Pct.	0-D/Tot	Avg	Asst	TO	Blk	ST	Pf/Dq	Pts	Avg
2004-05	10	0	25	2.5	1-3	.333	0-0	.000	0-0	.000	0-5/5	0.5	3	5	0	1	0/0	2	0.2
2005-06	10	0	14	1.4	1-1	1.000	1-1	1.000	0-0	.000	0-0/0	0.0	1	0	0	0	1/0	3	0.3
Career	20	0	39	1.9	2-4	.500	1-1	1.000	0-0	.000	0-5/5	0.3	4	5	0	1	1/0	5	0.3



Guard/Forward

Jr./So. | 6-4 | 220

Mounds View, Minn. | Cal Poly | Mounds View High School

ravis BUSCH

A transfer from Cal Poly who sat out last season due to NCAA transfer rules • was Minnesota's Mr. Basketball in 2005 • gritty competitor with range on his jump shot.

2006-07:

Redshirted after transferring from Cal Poly.

2005-06 | FRESHMAN SEASON (CAL POLY):


Played in four games before injuring his foot and missing the rest of the season • started one game and averaged 6.3 points and 2.3 rebounds.

HIGH SCHOOL:

A 2005 graduate of Mounds View High School • was named Minnesota's Mr. Basketball in 2005 • Gatorade Player of the Year • Star Tribune Metro Player of the Year • Associated Press Player of the Year • St. Paul Pioneer Press Player of the Year • set the Mounds View all-time scoring record with 1,771 points • averaged more than 25 points per game as a senior $\boldsymbol{\cdot}$ as a junior, averaged 19.8 points and as a sophomore 14.7 ppg • totaled 521 rebounds in his high school career • set the single season scoring record with 890 points his senior season • advanced to the state tournament as a sophomore • team placed third in state as a senior • team was 69-20 in his three years • was named all-state his junior and senior seasons • three-time all-conference selection • lettered six times as a prep (3-basketball, 3-track).

PERSONAL:

Born December 4, 1986 • son of Ron and Frida Busch • communications studies major.



							3-PUII	NI			KI	FROONDS)							
Season	Gp	Gs	Min	Avg	Fg-Fga	Pct	Fg-Fga	Pct.	Ft-Fta	Pct.	0-	-D/Tot	Avg	Asst	TO	Blk	ST	Pf/Dq	Pts	Avg
2005-06	4	1	59	14.8	11-23	/478	1-3	.333	2-3	.667	:	2-7/9	2.3	2	7	1	0	8/0	25	6.3
Career	4	1	59	14.8	11-23	/478	1-3	.333	2-3	.667		2-7/9	2.3	2	7	1	0	8/0	25	6.3



Guard Fr./Fr. | 6-4 | 200

Minnetonka, Minn. | Hopkins High School

Blake HOFFARBER


An excellent outside shooter • was Mr. Basketball in the state of Minnesota last season • will add depth to the backcourt.

HIGH SCHOOL:

A graduate of Hopkins High School • 2007 Mr. Basketball in Minnesota • MaxPreps All-American • ESPN.com Top 150 (#76) player • a top 100 player by Street & Smith's, Sports Illustrated and CBS Sportsline • averaged 25.2 points, 8.1 rebounds, 6.6 assists and 3.0 steals per game his senior year • 2006 Reebok BigTime All-Tourney First Team • Reebok ABCD Camp #3 Rated Guard Overall Class 2007 • ranked 13th Overall of Camp Attendees at Reebok ABCD Camp • Reebok ABCD Camp #1 3 Pt. Shooting Percentage - 59% • 2005 and 2006 NBA Players Association Camp Attendee • ESPY Award Winner for "Best Play" - 2005; First High School Athlete to win an ESPY Award • leading scorer for the Minnesota Class AAAA State Champion 2005 & 2006 • Most Valuable Player Award Recipient 2005 & 2006 • five-time letterwinner • 2006 Mr. Magic Award • 2005 Reebok ABCD Camp Top 25 - Class of 2007 • 2006 and 2007 St. Paul Pioneer Press All-State First Team • 2006 and 2007 Minneapolis Star Tribune All-Metro First Team • 2007 Associated Press All-State First Team • 2006 AP All-State Second Team, 2005 Honorable Mention • 2005 and 2006 AP State Tournament - All-Tournament Team • 2006 Minnesota Basketball Breakdown All-State Second Team • three-time all-conference selection • three-time team MVP • named to National Honor Society in 2006 · two-time Minnesota Basketball Coaches Association Academic All-State • graduated with a 3.9 GPA • 'A' Honor Roll.

PERSONAL:

Enrolled in the Carlson School of Management • son of Bruce and Shauna Hoffarber • born April 27, 1988.





Guard Fr./Fr. | 6-1 | 180 Minneapolis, Minn. | Minneapolis Henry High School

A pure point guard with excellent passing ability and is very good at attacking the floor • solid court vision and a quick first step.

HIGH SCHOOL:

A graduate of Minneapolis Henry High School • averaged 14 points, eight assists, six rebounds and four steals his senior season • Minneapolis Conference Most Valuable Player • team MVP • all-state honorable mention • McDonald's All-American Honorable Mention • finalist for Minnesota Mr. Basketball award • averaged 16 points and eight assists as a junior • averaged 10.7 points and led his team to a 23-5 mark his sophomore season • third Henry player to join the Gophers in the past two years joining Brandon Smith and Lawrence McKenzie • teammate of Blake Hoffarber on the Minnesota Magic Elite AAU Team • Magic won the 2005 Kingwood Classic 16-andunder title.

Undecided on a major • full name is Al Nolen Jr. • son of Al Nolen Sr. and Rose Burch • born February 11, 1989





GOPHER BAS) K E	I B	ALL	GO	PHE	R PR	0 1	FIL	Е:	ა		
Dan Coleman career sta	te con	tinuad	from nan	o 17								
at Ohio State (2/4)	N	13	2-3	0-1	0-0	0-2/2	0	0	1	1	0	4
at Penn State (2/8)	N	26	2-3 5-6	2-2	4-4	3-5/8	4	0	1	2	2	16
Michigan State (2/11)	N	12	0-2	0-0	0-0	0-1/1	1	0	1	0	0	0
at Michigan (2/15)	N	22	1-5	0-1	1-2	1-1/2	2	0	1	2	0	3
lowa (2/18)	N	10	0-0	0-0	0-0	0-2/2	1	0	1	1	0	0
Purdue (2/22)	Ν	17	4-5	1-2	0-1	3-2/5	4	2	2	0	0	9
at Wisconsin (2/26)	N	16	4-9	0-1	0-0	1-2/3	4	0	0	1	0	8
Illinois (2/28)	N	11	1-1	1-1	0-0	1-1/2	0	0	1	0	0	3
at Northwestern (3/4) vs. Michigan (3/9) BTT	N N	22 26	2-6 5-11	1-3 0-2	0-0 0-0	0-5/5 1-6/7	3	1 0	2 1	1	0	5 10
vs. Iowa (3/10) BTT	N	18	1-4	0-2	0-0	2-1/3	1	0	0	1	1	2
Wake Forest (3/15) NIT	N	10	2-3	0-0	0-0	1-1/2	4	0	1	0	0	4
at Cincinnati (3/21) NIT	N	9	1-6	0-1	0-0	1-2/3	1	0	0	2	0	2
Totals	30/7	633	84-206	17-49	35-46	39-71/110	64	13	37	21	11	220
_												
2004-05 GAME												
Opponent (Date)	Start Y	Min	Fg-Fa	3g-3a 3-4	Ft-Fta	0-D/T	PF	A 2	T0	Blk	StI	Pts 21
Lipscomb (11/21) vs. Furman (11/24)*	Ϋ́	30 25	7-15 4-8	3-4 2-2	4-6 0-0	3-0/3 0-3/3	3	3	1	0	0	10
vs. Alabama (11/24)*	Ϋ́	25	8-17	0-3	0-0	1-3/4	5	0	1	1	2	16
vs. Oklahoma (11/27)*	Ϋ́	22	3-11	0-3	2-4	2-3/5	2	0	2	0	0	8
Florida State (11/30)	Υ	28	6-17	2-4	0-0	1-2/3	0	2	2	0	0	14
Holy Cross (12/4)	Ν	16	0-3	0-1	0-0	0-2/2	0	3	2	1	0	0
at Nebraska (12/8)	N	25	4-5	0-0	0-0	1-2/3	2	1	0	0	1	8
Central Michigan (12/11)	N	15	2-4	0-1	2-2	1-4/5	1	0	2	0	1	6
Chicago State (12/15) St. Francis (Pa.) (12/22)	Y Y	20 22	2-5 2-5	0-1 0-1	0-0 0-0	0-3/3 1-2/3	2	1 1	0 1	0	0	4
UNC Greensboro (12/22)		22	2-5 5-7	0-1 2-2	0-0	1-2/3 2-0/2	0	2	1	0	0	4 12
Coppin State (1/1)	Y	23	5-7 4-11	2-2	0-0	0-4/4	0	2	1	0	0	10
Loyola Marymount (1/3)	Ý	30	6-8	1-2	1-2	0-3/3	0	0	3	2	0	14
Penn State (1/8)	Υ	25	2-6	0-2	3-5	3-4/7	3	3	1	0	0	7
Purdue (1/12)	Υ	18	1-6	0-3	1-2	1-7/8	4	1	1	1	0	3
at Iowa (1/15)	Y	21	3-8	2-5	1-2	1-1/2	1	0	1	1	1	9
at Ohio State (1/19)	Y	31	4-13	1-7	0-0	2-2/2	3	0	1	0	0	9
Michigan State (1/22) Indiana (1/26)	Y N	23 21	1-4 5-7	0-2 2-3	0-1 0-0	1-4/5 0-1/1	1	1 0	0	1	0 1	2 12
at Illinois (1/29)	N	21	5-12	1-4	0-0	3-1/4	4	1	4	0	0	11
at Michigan (2/2)	Y	24	5-8	1-2	0-0	0-5/5	3	2	1	0	0	11
Wisconsin (2/5)	Ϋ́	28	3-6	0-1	0-0	1-6/7	1	0	1	1	0	6
Northwestern (2/9)	Υ	28	3-6	0-0	2-4	1-8/9	1	0	3	1	0	8
at Indiana (2/12)	Υ	14	0-5	0-3	0-0	1-2/3	0	0	0	0	1	0
at Michigan State (2/16)	Υ	25	5-10	2-2	0-0	2-1/3	1	1	2	0	0	12
Ohio State (2/19)	Υ	23	2-7	1-3	2-2	1-5/6	2	1	2	0	0	7
lowa (2/23)	Y	22	3-9	1-3	0-0	0-3/3	3	0	0	0	0	7
at Purdue (2/26)	Υ	21	3-6	1-2 0-2	2-2 0-0	0-0/0 2-1/3	1 4	0	0	0	1	9 8
at Dann State (2/2)	V	10										
at Penn State (3/2)	Y	18 26	4-7 4-9						1	0	1	
vs. Indiana (3/11)	Υ	26	4-9	1-1	2-2	3-2/5	1	1	2	0	0	11
\ , ,												
vs. Indiana (3/11) vs. Illinois (3/12) vs. Iowa State (3/18)	Y Y	26 21 24	4-9 0-2	1-1 0-0	2-2 0-0 0-0	3-2/5 1-1/2	1 1	1	2	0	0	11 0
vs. Indiana (3/11) vs. Illinois (3/12) vs. Iowa State (3/18)	Y Y Y 32/30	26 21 24 737	4-9 0-2 2-7 108-254	1-1 0-0 1-3 26-76	2-2 0-0 0-0 22-35	3-2/5 1-1/2 2-1/3	1 1 3	1 0 1	2 2 2	0 0	0 0 0	11 0 5
vs. Indiana (3/11) vs. Illinois (3/12) vs. Iowa State (3/18) Totals	Y Y Y 32/30	26 21 24 737	4-9 0-2 2-7 108-254	1-1 0-0 1-3 26-76	2-2 0-0 0-0 22-35	3-2/5 1-1/2 2-1/3	1 1 3	1 0 1	2 2 2	0 0	0 0 0 11	11 0 5
vs. Indiana (3/11) vs. Illinois (3/12) vs. Iowa State (3/18) Totals Lawrence McKenzie car vs. Texas Tech (3/12) vs. Niagara (3/17)	Y Y Y 32/30 eer sta	26 21 24 737 ats com 28 13	4-9 0-2 2-7 108-254 tinued from 3-7 4-7	1-1 0-0 1-3 26-76 om page 2-5 2-5	2-2 0-0 0-0 22-35 52 2-2 2-2	3-2/5 1-1/2 2-1/3 37-84/121 0-1/1 1-1/2	1 1 3 55	1 0 1 29	2 2 2 41	0 0 0 11	0 0 0 11	11 0 5 264 10 12
vs. Indiana (3/11) vs. Illinois (3/12) vs. Iowa State (3/18) Totals Lawrence McKenzie car vs. Texas Tech (3/12) vs. Niagara (3/17) vs. Utah (3/19)	Y Y Y 32/30 eer sta Y N	26 21 24 737 **********************************	4-9 0-2 2-7 108-254 tinued fro 3-7 4-7 3-6	1-1 0-0 1-3 26-76 om page 2-5 2-5 1-4	2-2 0-0 0-0 22-35 52 2-2 2-2 0-0	3-2/5 1-1/2 2-1/3 37-84/121 0-1/1 1-1/2 1-0/1	1 1 3 55 5 0 5	1 0 1 29	2 2 2 41	0 0 0 0 11 0 0 0 0 0 0 0 0 0 0 0 0 0 0	0 0 11 11	11 0 5 264 10 12 7
vs. Indiana (3/11) vs. Illinois (3/12) vs. Iowa State (3/18) Totals Lawrence McKenzie car vs. Texas Tech (3/12) vs. Niagara (3/17) vs. Utah (3/19) Totals	Y Y 32/30 eer sta Y N N 32/6	26 21 24 737 ats con 28 13 21 710	4-9 0-2 2-7 108-254 tinued fro 3-7 4-7 3-6 105-241	1-1 0-0 1-3 26-76 om page 2-5 2-5 1-4	2-2 0-0 0-0 22-35 52 2-2 2-2	3-2/5 1-1/2 2-1/3 37-84/121 0-1/1 1-1/2	1 1 3 55	1 0 1 29	2 2 2 41	0 0 0 0 11 0 0 0 0 0 0 0 0 0 0 0 0 0 0	0 0 11 11	11 0 5 264 10 12 7
vs. Indiana (3/11) vs. Illinois (3/12) vs. Iowa State (3/18) Totals Lawrence McKenzie car vs. Texas Tech (3/12) vs. Niagara (3/17) vs. Utah (3/19) Totals 2003-04 GAME	Y Y 32/30 eer sta Y N N 32/6	26 21 24 737 ats com 28 13 21 710	4-9 0-2 2-7 108-254 tinued frd 3-7 4-7 3-6 105-241	1-1 0-0 1-3 26-76 om page 2-5 2-5 1-4 74-170	2-2 0-0 0-0 22-35 	3-2/5 1-1/2 2-1/3 37-84/121 0-1/1 1-1/2 1-0/1 15-36/51	1 1 3 55 5 0 5 66	1 0 1 29	2 2 2 41 2 0 2 40	0 0 0 111	0 0 11 1 1 1 2 32	11 0 5 264 10 12 7 304
vs. Indiana (3/11) vs. Illinois (3/12) vs. Iowa State (3/18) Totals Lawrence McKenzie car vs. Texas Tech (3/12) vs. Niagara (3/17) vs. Utah (3/19) Totals 2003-04 GAME Opponent (Date)	Y Y Y 32/30 eer sta Y N N 32/6 -BY- Start	26 21 24 737 ats com 28 13 21 710	4-9 0-2 2-7 108-254 tinued frd 3-7 4-7 3-6 105-241	1-1 0-0 1-3 26-76 om page 2-5 2-5 1-4 74-170	2-2 0-0 0-0 22-35 52 2-2 2-2 0-0 20-26	3-2/5 1-1/2 2-1/3 37-84/121 0-1/1 1-1/2 1-0/1 15-36/51	1 1 3 55 5 0 5 66 PF	1 0 1 29 1 0 0 38	2 2 2 41 2 0 2 40	0 0 0 11	0 0 0 11 11 2 32	11 0 5 264 10 12 7 304
vs. Indiana (3/11) vs. Illinois (3/12) vs. Iowa State (3/18) Totals Lawrence McKenzie car vs. Texas Tech (3/12) vs. Niagara (3/17) vs. Utah (3/19) Totals 2003-04 GAME Opponent (Date) E. Washington (11/21)	Y Y Y 32/30 eer sta Y N N 32/6 -BY- Start Y	26 21 24 737 ots com 28 13 21 710 GAN Min 23	4-9 0-2 2-7 108-254 tinued fro 3-7 4-7 3-6 105-241 IE Fg-Fa 2-7	1-1 0-0 1-3 26-76 om page 2-5 2-5 1-4 74-170 3g-3a 0-3	2-2 0-0 0-0 22-35 	3-2/5 1-1/2 2-1/3 37-84/121 0-1/1 1-1/2 1-0/1 15-36/51 0-D/T 3-1/4	1 1 3 55 5 0 5 66 PF 3	1 0 1 29 1 0 0 38	2 2 2 41 2 0 2 40	0 0 0 11 11 0 0 0 1 1 1 Blk	0 0 0 11 11 2 32	11 0 5 264 10 12 7 304 Pts 4
vs. Indiana (3/11) vs. Illinois (3/12) vs. Iowa State (3/18) Totals Lawrence McKenzie car vs. Texas Tech (3/12) vs. Niagara (3/17) vs. Utah (3/19) Totals 2003-04 GAME Opponent (Date) E. Washington (11/21) Oral Roberts (11/22)	Y Y Y 32/30 eer sta Y N N 32/6 -BY- Start	26 21 24 737 28 13 21 710 GAN Min 23 28	4-9 0-2 2-7 108-254 tinued fro 3-7 4-7 3-6 105-241 IE Fg-Fa 2-7 5-10	1-1 0-0 1-3 26-76 om page 2-5 2-5 1-4 74-170 3g-3a 0-3 4-9	2-2 0-0 0-0 22-35 	3-2/5 1-1/2 2-1/3 37-84/121 0-1/1 1-1/2 1-0/1 15-36/51 0-D/T 3-1/4 0-2/2	1 1 3 55 5 0 5 66 PF 3 4	1 0 1 29 1 0 0 38 A 3 2	2 2 2 41 2 0 2 40 TO 0	0 0 0 11 1 0 0 0 1 1 Blk 0 0	0 0 0 11 11 1 1 2 32 Sti 1	11 0 5 264 10 12 7 304 Pts 4 19
vs. Indiana (3/11) vs. Illinois (3/12) vs. Iowa State (3/18) Totals Lawrence McKenzie car vs. Texas Tech (3/12) vs. Niagara (3/17) vs. Utah (3/19) Totals 2003-04 GAME Opponent (Date) E. Washington (11/21) Oral Roberts (11/22) Tulsa (11/25)	Y Y Y 32/30 eer sta Y N N 32/6 -BY- Start Y Y	26 21 24 737 ots com 28 13 21 710 GAN Min 23	4-9 0-2 2-7 108-254 tinued fro 3-7 4-7 3-6 105-241 IE Fg-Fa 2-7 5-10 5-8	1-1 0-0 1-3 26-76 m page 2-5 2-5 1-4 74-170 3g-3a 0-3 4-9 3-6	2-2 0-0 0-0 22-35 52 2-2 2-2 0-0 20-26 Ft-Fta 0-0 5-6 0-0	3-2/5 1-1/2 2-1/3 37-84/121 0-1/1 1-1/2 1-0/1 15-36/51 0-D/T 3-1/4 0-2/2 0-2/2	1 1 3 55 5 0 5 66 PF 3	1 0 1 29 1 0 0 38	2 2 2 41 2 0 2 40	0 0 0 11 11 0 0 0 1 1 1 Blk	0 0 0 11 11 2 32	11 0 5 264 10 12 7 304 Pts 4 19 13
vs. Indiana (3/11) vs. Illinois (3/12) vs. Iowa State (3/18) Totals Lawrence McKenzie car vs. Texas Tech (3/12) vs. Niagara (3/17) vs. Utah (3/19) Totals 2003-04 GAME Opponent (Date) E. Washington (11/21) Oral Roberts (11/22)	Y Y Y 32/30 eer sta Y N N 32/6 -BY- Start Y Y	26 21 24 737 **********************************	4-9 0-2 2-7 108-254 tinued fro 3-7 4-7 3-6 105-241 IE Fg-Fa 2-7 5-10	1-1 0-0 1-3 26-76 om page 2-5 2-5 1-4 74-170 3g-3a 0-3 4-9	2-2 0-0 0-0 22-35 	3-2/5 1-1/2 2-1/3 37-84/121 0-1/1 1-1/2 1-0/1 15-36/51 0-D/T 3-1/4 0-2/2	1 1 3 555 5 0 5 666 PF 3 4 3	1 0 1 29 1 1 0 0 0 38 A 3 2 3	2 2 2 41 2 0 2 40 0 1 0	0 0 0 111	0 0 0 11 1 1 2 32 Sti 1 0 0	11 0 5 264 10 12 7 304 Pts 4 19
vs. Indiana (3/11) vs. Illinois (3/12) vs. Ilwas State (3/18) Totals Lawrence McKenzie car vs. Texas Tech (3/12) vs. Niagara (3/17) vs. Utah (3/19) Totals 2003-04 GAME Opponent (Date) E. Washington (11/21) Oral Roberts (11/22) Tulsa (11/25) Arkansas-Pine Bluff (12/2	Y Y Y 32/30 eer sta Y N 32/6 -BY- Start Y Y Y	26 21 24 737 ats com 28 13 21 710 GAN Min 23 28 24 24	4-9 0-2 2-7 108-254 tinued fro 3-7 4-7 3-6 105-241 IE Fg-Fa 2-7 5-10 5-8 1-9	1-1 0-0 1-3 26-76 0m page 2-5 2-5 1-4 74-170 3g-3a 0-3 4-9 3-6 1-5	2-2 0-0 0-0 22-35 52 2-2 2-2 0-0 20-26 Ft-Fta 0-0 5-6 0-0 2-2	3-2/5 1-1/2 2-1/3 37-84/121 0-1/1 1-1/2 1-0/1 15-36/51 0-D/T 3-1/4 0-2/2 0-2/2 1-0/1	1 1 3 55 5 5 0 5 66 PF 3 4 3 0	1 0 1 29 1 0 0 38 A 3 2 3 4 0 0 1	2 2 41 2 0 2 40 1 0 1 0 1 0 2	0 0 0 11 0 0 0 1 1 8 1 8 0 0 0 0	0 0 0 11 11 1 1 2 32 32 Sti 1 0 0 1	11 0 5 264 10 12 7 304 Pts 4 19 13 5 0 0 0
vs. Indiana (3/11) vs. Illinois (3/12) vs. Iowa State (3/18) Totals Lawrence McKenzie car vs. Texas Tech (3/12) vs. Niagara (3/17) vs. Utah (3/19) Totals 2003-04 GAME Opponent (Date) E. Washington (11/21) Oral Roberts (11/22) Tulsa (11/25) Arkansas-Pine Bluff (12/2 at Michigan State (12/6) Purdue (12/11) Prairie View A&M (12/13)	Y Y Y Y 32/30 eeer sta Y N N 32/6 -BY- Start Y Y Y Y Y N N	26 21 24 737 28 13 21 710 GAN Min 23 28 24 4 13 23	4-9 0-2 2-7 108-254 tinued frd 3-7 4-7 3-6 105-241 IE Fg-Fa 2-7 5-10 5-8 1-9 0-1 0-3 2-5	1-1 0-0 1-3 26-76 7m page 2-5 2-5 1-4 74-170 3g-3a 0-3 4-9 3-6 1-5 0-1 0-3 2-4	2-2 0-0 0-0 22-35 52 2-2 2-0 20-26 Ft-Fta 0-0 5-6 0-0 2-2 0-0 0-0 2-2	3-2/5 1-1/2 2-1/3 37-84/121 0-1/1 1-1/2 1-0/1 15-36/51 0-D/T 3-1/4 0-2/2 0-2/2 1-0/1 0-0/0 0-0/0 0-1/1	1 1 3 555 666 PFF 3 4 3 0 3 0 1	1 0 1 29 1 0 0 0 38 A 3 2 3 4 0 0 1 1 1	2 2 2 41 2 40 0 1 0 1 0 2 2 2 2 2 2 2 40 1 0 1 0 1 0 1 0 1 0 1 0 1 0 1 0 1 0	0 0 0 11 11 8lk 0 0 0 0 0 0 0	0 0 0 11 1 1 1 2 32 Sti 1 0 0 1 1 1	11 0 5 264 10 12 7 304 Pts 4 19 13 5 0 0 8
vs. Indiana (3/11) vs. Illinois (3/12) vs. Ilwas (3/12) vs. Iowa State (3/18) Totals Lawrence McKenzie car vs. Texas Tech (3/12) vs. Niagara (3/17) vs. Utah (3/19) Totals 2003-04 GAME Opponent (Date) E. Washington (11/21) Oral Roberts (11/22) Tulsa (11/25) Arkansas-Pine Bluff (12/2 at Michigan State (12/6) Purdue (12/11) Prairie View A&M (12/13) vs. Princeton (1/3)	Y Y Y Y 32/30 eer sta Y N 32/6 -BY- Start Y Y Y Y Y N N N	26 21 24 737 28 13 21 710 GAN Min 23 28 24 4 13 23 9	4-9 0-2 2-7 108-254 tinued from 3-7 3-6 105-241 TE Fg-Fa 2-7 5-10 5-8 1-9 0-1 0-3 2-5 1-2	1-1 0-0 1-3 26-76 om page 2-5 2-5 1-4 74-170 3g-3a 0-3 4-9 3-6 1-5 0-1 0-3 2-4 1-2	2-2 0-0 22-35 52 2-2 2-2 0-0 20-26 Ft-Fta 0-0 5-6 0-0 2-2 0-0 0-0 2-2 0-0	3-2/5 1-1/2 2-1/3 37-84/121 0-1/1 1-1/2 1-0/1 15-36/51 0-D/T 3-1/4 0-2/2 0-2/2 1-0/1 0-0/0 0-1/1 0-0/0	1 1 3 55 5 0 5 66 PF 3 4 3 0 3 0 1 1 1	1 0 1 29 1 0 0 0 38 A 3 2 3 4 0 0 1 1 0 0	2 2 2 41 2 40 1 0 1 0 1 0 2 2 1	0 0 0 11 1 8lk 0 0 0 0 0 0 0	0 0 0 11 1 1 1 2 32 Sti 1 0 0 1 1 1 1 1 1 1 1 1 1 1 1 1 1 1 1	11 0 5 5 264 10 12 7 7 304 Pts 4 19 13 5 0 0 8 8 3
vs. Indiana (3/11) vs. Illinois (3/12) vs. Ilwas (3/12) vs. Iowa State (3/18) Totals Lawrence McKenzie car vs. Texas Tech (3/12) vs. Niagara (3/17) vs. Utah (3/19) Totals 2003-04 GAME Opponent (Date) E. Washington (11/21) Oral Roberts (11/22) Tulsa (11/25) Arkansas-Pine Bluff (12/2 at Michigan State (12/6) Purdue (12/11) Prairie View A&M (12/13) vs. Princeton (1/3) at Connecticut (1/11)	Y Y Y Y Y Y 32/30 eer stat Y N N 32/6 -BY- Start Y Y Y Y Y Y Y N N N N N N N N	26 21 24 737 tts com 28 13 21 710 GAN Min 23 28 24 4 4 13 23 9 14	4-9 0-2 2-7 108-254 tinued fro 3-7 4-7 3-6 105-241 TE Fg-Fa 2-7 5-10 5-8 1-9 0-1 0-3 2-5 1-2 1-5	1-1 0-0 1-3 26-76 mm page 2-5 2-5 1-4 74-170 3g-3a 0-3 4-9 3-6 1-5 0-1 0-3 2-4 1-2 1-3	2-2 0-0 0-0 22-35 52 2-2 2-2 0-0 20-26 Ft-Fta 0-0 5-6 0-0 2-2 0-0 0-0 2-2 0-0 0-0	3-2/5 1-1/2 2-1/3 37-84/121 0-1/1 1-1/2 1-0/1 15-36/51 0-D/T 3-1/4 0-2/2 1-0/1 0-0/0 0-0/0 0-1/1 0-0/0 1-0/1	1 1 3 55 5 0 5 66 PF 3 4 3 0 3 0 1 1 0 1 0 1 0 1 0 1 0 1 0 1 0 0 1 0 0 1 0 1 0 1 0 1 0 1 0 0 1 0 1 0 1 0 1 0 1 0 1 0 1 0 1 0 1 0 1 0 1 0 1 0 1 0 0 1 0 0 1 0 0 1 0 0 0 1 0 0 1 0 0 1 0 0 1 0 0 1 0	1 0 1 29 1 0 0 38 A 3 2 3 4 0 1 1 1 0 0 1	2 2 2 41 2 0 2 40 1 0 1 0 2 2 1 1 1	0 0 0 11 11 8lk 0 0 0 0 0 0 0 0 0	0 0 0 11 1 1 2 32 Stil 1 0 0 1 1 1 1 2	11 0 5 264 10 12 7 304 Pts 4 19 13 5 0 0 8 8 3 4
vs. Indiana (3/11) vs. Illinois (3/12) vs. Iowa State (3/18) Totals Lawrence McKenzie car vs. Texas Tech (3/12) vs. Niagara (3/17) vs. Utah (3/19) Totals 2003-04 GAME Opponent (Date) E. Washington (11/21) Oral Roberts (11/22) Tulsa (11/25) Arkansas-Pine Bluff (12/2 at Michigan State (12/6) Purdue (12/11) Prairie View A&M (12/13) vs. Princeton (1/3) at Connecticut (1/11) at Oklahoma State (1/14)	Y Y Y Y Y Y Y 332/30 eer sta Y N N 32/6 -BY- Start Y Y Y Y Y N N N N N N N N N	26 21 24 737 tts com 28 13 21 710 CGAN Min 23 28 24 4 4 13 23 9 14 13	4-9 0-2 2-7 108-254 tinued fro 3-7 4-7 3-6 105-241 TE Fg-Fa 2-7 5-10 5-8 1-9 0-1 0-3 2-5 1-5 1-5	1-1 0-0 1-3 26-76 mm page 2-5 2-5 1-4 74-170 3g-3a 0-3 4-9 3-6 1-5 0-1 0-3 2-4 1-2 1-3 1-4	2-2 0-0 0-0 22-35 52 2-2 2-2 0-0 20-26 Ft-Fta 0-0 5-6 0-0 2-2 0-0 0-0 2-2 0-0 0-0	3-2/5 1-1/2 2-1/3 37-84/121 0-1/1 1-1/2 1-0/1 15-36/51 0-D/T 3-1/4 0-2/2 0-2/2 1-0/1 0-0/0 0-1/1 0-0/0 1-0/1 0-2/2	1 1 3 555 5 0 5 666 PF 3 4 3 0 3 0 1 1 0 0 0 0	1 0 1 29 1 0 0 38 A 3 2 3 4 0 0 1 1 0 0 1 0 0	2 2 2 41 2 0 2 40 1 0 1 0 2 2 1 1 3 3	0 0 0 11 1 8 8 0 0 0 0 0 0 0 0 0 0 0 0 0	0 0 0 11 1 1 2 32 Stil 1 0 0 1 1 1 1 2 1	11 0 5 264 10 12 7 304 Pts 4 19 13 5 0 0 8 8 3 4 3
vs. Indiana (3/11) vs. Illinois (3/12) vs. Iowa State (3/18) Totals Lawrence McKenzie car vs. Texas Tech (3/12) vs. Niagara (3/17) vs. Utah (3/19) Totals 2003-04 GAME Opponent (Date) E. Washington (11/21) Oral Roberts (11/22) Tulsa (11/25) Arkansas-Pine Bluff (12/2 at Michigan State (12/6) Purdue (12/11) Prairie View A&M (12/13) vs. Princeton (1/3) at Connecticut (1/11) at Oklahoma State (1/14) Missouri (1/17)	Y Y Y Y Y Y 32/30 eer sta Y N N 32/6 -BY- Start Y Y Y Y Y Y N N N N N N N N N Y	26 21 24 737 ats con 28 13 21 710 GANNin 23 28 24 4 4 13 23 9 14 13 24	4-9 0-2 2-7 108-254 tinued from 3-7 3-6 105-241 1E Fg-Fa 2-7 5-8 1-9 0-1 0-3 2-5 1-2 1-5 5-9	1-1 0-0 1-3 26-76 26-76 27-5 1-4 1-170 38-3a 0-3 3-6 1-5 0-1 1 0-3 2-4 1-2 1-3 1-4 4-7	2-2 0-0 22-35 52 2-2 2-0 20-26 Ft-Fta 0-0 5-6 0-0 2-2 0-0 0-0 2-2 1-2 0-0 1-2 0-0 2-2	3-2/5 1-1/2 2-1/3 37-84/121 0-1/1 1-1/2 1-0/1 15-36/51 0-D/T 3-1/4 0-2/2 0-2/2 1-0/1 0-0/0 0-1/1 0-0/0 1-0/1 0-2/2 2-1/3	1 1 3 555 5 0 5 666 PF 3 4 3 0 3 0 1 1 0 0 2 2	1 0 1 29 1 0 0 0 388 A 3 2 3 4 4 0 1 1 0 0 1 0 2 2	2 2 41 2 0 0 2 40 TO 0 1 0 0 2 2 1 1 3 2 2	0 0 0 111 0 0 0 0 0 0 0 0 0 0 0 0 0 0 0	0 0 0 111 1 1 2 322 Sti 1 0 0 1 1 1 2 1 0	11 0 5 5 264 10 12 7 304 Pts 4 19 13 5 0 0 8 8 3 4 4 3 3 16
vs. Indiana (3/11) vs. Illinois (3/12) vs. Iowa State (3/18) Totals Lawrence McKenzie car vs. Texas Tech (3/12) vs. Niagara (3/17) vs. Utah (3/19) Totals 2003-04 GAME Opponent (Date) E. Washington (11/21) Oral Roberts (11/22) Tulsa (11/25) Arkansas-Pine Bluff (12/2 at Michigan State (12/6) Purdue (12/11) Prairie View A&M (12/13) vs. Princeton (1/3) at Connecticut (1/11) at Oklahoma State (1/14) Missouri (1/17) at Texas Tech (1/19)	Y Y Y Y Y Y Y 332/30 eer sta Y N N 32/6 -BY- Start Y Y Y Y Y N N N N N N N N N	26 21 24 737 tts com 28 13 21 710 CGAN Min 23 28 24 4 4 13 23 9 14 13	4-9 0-2 2-7 108-254 tinued fro 3-7 4-7 3-6 105-241 TE Fg-Fa 2-7 5-10 5-8 1-9 0-1 0-3 2-5 1-5 1-5	1-1 0-0 1-3 26-76 mm page 2-5 2-5 1-4 74-170 3g-3a 0-3 4-9 3-6 1-5 0-1 0-3 2-4 1-2 1-3 1-4	2-2 0-0 0-0 22-35 52 2-2 2-2 0-0 20-26 Ft-Fta 0-0 5-6 0-0 2-2 0-0 0-0 2-2 0-0 0-0	3-2/5 1-1/2 2-1/3 37-84/121 0-1/1 1-1/2 1-0/1 15-36/51 0-D/T 3-1/4 0-2/2 0-2/2 1-0/1 0-0/0 0-1/1 0-0/0 1-0/1 0-1/1 0-2/3 1-2/3	1 1 3 555 5 0 5 666 PF 3 4 3 0 3 0 1 1 0 0 0 0	1 0 1 29 1 0 0 38 A 3 2 3 4 0 0 1 1 0 0 1 0 0	2 2 2 41 2 0 2 40 1 0 1 0 2 2 1 1 3 3	0 0 0 11 1 8 8 0 0 0 0 0 0 0 0 0 0 0 0 0	0 0 0 11 1 1 2 32 Stil 1 0 0 1 1 1 1 2 1	11 0 5 264 10 12 7 304 Pts 4 19 13 5 0 0 8 8 3 4 3
vs. Indiana (3/11) vs. Illinois (3/12) vs. Iowa State (3/18) Totals Lawrence McKenzie car vs. Texas Tech (3/12) vs. Niagara (3/17) vs. Utah (3/19) Totals 2003-04 GAME Opponent (Date) E. Washington (11/21) Oral Roberts (11/22) Tulsa (11/25) Arkansas-Pine Bluff (12/2 at Michigan State (12/6) Purdue (12/11) Prairie View A&M (12/13) vs. Princeton (1/3) at Connecticut (1/11) at Oklahoma State (1/14) Missouri (1/17)	Y Y Y Y Y Y Start Y Y Y Y Y Y Y Y Y Y Y Y Y Y Y Y Y Y Y	26 21 24 737 ats con 28 13 21 710 GAN Min 23 28 24 4 13 23 9 14 13 24 32	4-9 0-2 2-7 108-254 tinued fre 3-7 3-6 105-241 TE Fg-Fa 2-7 5-10 5-8 1-9 0-1 0-3 2-5 1-2 1-5 1-5 9 3-9	1-1 0-0 1-3 26-76 26-76 27-5 1-4 170-170 38-3a 36-3a 1-4 1-2 1-3 1-4 1-7 0-6	2-2 0-0 0-0 22-35 52 2-2 2-2 0-0 20-26 Ft-Fta 0-0 5-6 0-0 2-2 0-0 0-0 0-2-2 0-0 0-1-2 0-0 1-2 3-3	3-2/5 1-1/2 2-1/3 37-84/121 0-1/1 1-1/2 1-0/1 15-36/51 0-D/T 3-1/4 0-2/2 0-2/2 1-0/1 0-0/0 0-1/1 0-0/0 1-0/1 0-2/2 2-1/3	1 1 3 55 5 0 5 66 PF 3 4 3 0 3 0 1 1 0 0 2 3 0 1 0 0 0 0 1 0 0 0 0 0 0 0 0 0 0 0 0	1 0 1 29 1 0 0 388 A 3 2 3 4 4 0 1 1 0 0 1 0 0 2 1	2 2 41 2 0 0 2 40 1 0 0 1 0 0 2 2 1 1 3 2 3	0 0 0 11 1 8 8 0 0 0 0 0 0 0 0 0 0 0 0 0	0 0 0 111 1 1 2 32 32 Sti 1 0 0 1 1 1 2 1 0 3	11 0 5 5 264 10 12 7 304 Pts 4 19 13 5 0 0 8 8 3 4 4 3 3 16 9
vs. Indiana (3/11) vs. Illinois (3/12) vs. Ilwas State (3/18) Totals Lawrence McKenzie car vs. Texas Tech (3/12) vs. Niagara (3/17) vs. Utah (3/19) Totals 2003-04 GAME Opponent (Date) E. Washington (11/21) Oral Roberts (11/22) Tulsa (11/25) Arkansas-Pine Bluff (12/2 at Michigan State (12/6) Purdue (12/11) Prairie View A&M (12/13) vs. Princeton (1/3) at Connecticut (1/11) at Oklahoma State (1/14) Missouri (1/17) at Texas Tech (1/19) Kansas State (1/24)	Y Y Y Y Y Y Start Y Y Y Y Y Y Y Y Y Y Y Y Y Y Y Y Y Y Y	26 21 24 737 28 13 21 710 GAN Min 23 28 24 4 4 13 23 9 14 13 24 32 14	4-9 0-2 2-7 108-254 tinued from 3-7 4-7 3-7 4-7 5-8 105-241 TE Fg-Fa 2-7 5-10 5-8 1-9 0-1 0-3 2-5 1-5 1-5 1-5 5-9 3-9 3-9 1-6	1-1 0-0 1-3 26-76 mm page 2-5 2-5 1-4 74-170 38-3a 0-3 4-9 0-1 0-3 2-4 4-7 0-6 1-4 1-2 1-3 1-4 4-7 0-6 1-4 1-2 1-3 1-4 1-7 0-6 1-4 1-2 1-3 1-4 1-7 0-6 1-4 1-7 0-6 1-4 1-7 0-7 0-7 0-7 0-7 0-7 0-7 0-7 0-7 0-7 0	2-2 0-0 0-0 22-35 52 2-2 2-2 0 20-26 Ft-Fta 0-0 5-6 0-0 2-2 0-0 0-0 2-2 0-0 1-2 0-0 2-2 0-0	3-2/5 1-1/2 2-1/3 37-84/121 0-1/1 1-1/2 1-0/1 15-36/51 0-D/T 3-1/4 0-2/2 1-0/1 0-0/0 0-1/0 0-1/1 0-2/2 2-1/3 1-2/3 1-3/4	1 1 3 55 5 66 66 PF 3 4 3 0 3 0 1 1 0 0 2 3 2 3 2 3 2 3 2 3 2 3 2 3 2 3 2 3	1 0 1 29 1 0 0 388 A 3 2 3 4 0 0 1 1 0 0 2 1 0 0	2 2 2 41 2 0 2 40 0 1 0 1 0 2 2 1 1 1 3 2 3 3 3 3 3 3 3 3 3 3 3 3 3	0 0 0 0 0 0 0 0 0 0 0 0 0 0 0 0 0 0 0	0 0 0 111 1 2 32 32 Still 1 0 0 1 1 1 1 2 1 0 3 3 0	11 0 5 5 264 10 12 7 304 Pts 4 19 13 5 0 0 8 8 3 4 4 3 116 9 3
vs. Indiana (3/11) vs. Illinois (3/12) vs. Iowa State (3/18) Totals Lawrence McKenzie car vs. Texas Tech (3/12) vs. Niagara (3/17) vs. Utah (3/19) Totals 2003-04 GAME Opponent (Date) E. Washington (11/21) Oral Roberts (11/22) Tulsa (11/25) Arkansas-Pine Bluff (12/2 at Michigan State (12/6) Purdue (12/11) Prairie View A&M (12/13) vs. Princeton (1/3) at Connecticut (1/11) at Oklahoma State (1/14) Missouri (1/17) at Texas Tech (1/19) Kansas State (1/24) at Baylor (1/28) at Nebraska (2/1) Iowa State (2/4)	Y Y Y Y Y Y Start Y Y Y Y Y Y Y Y Y Y Y Y Y Y Y Y Y Y Y	26 21 24 4 737 mts con 28 13 21 710 GAN Min 23 28 24 24 4 13 23 9 14 13 24 32 14 22 14 22 34 32	4-9 0-2 2-7 108-254 tinued from 3-7 3-6 105-241 1E Fg-Fa 2-7 5-10 5-8 1-9 0-1 0-3 2-5 1-5 1-5 5-9 3-9 1-6 4-10 6-12 6-13	1-1 0-0 1-3 26-76 mm page 2-5 2-5 1-4 774-170 3g-3a 0-3 3g-3a 1-4 1-2 1-3 1-4 4-7 0-6 1-4 3-5 5-8 3-7	2-2 0-0 22-35 52 2-2 2-2 0-0 20-26 Ft-Fta 0-0 5-6 0-0 2-2 0-0 0-0 2-2 0-0 1-2 0-0 2-2 1-2 1-2	3-2/5 1-1/2 2-1/3 37-84/121 0-1/1 1-1/2 1-0/1 15-36/51 0-D/T 3-1/4 0-2/2 0-2/2 1-0/1 0-0/0 0-1/1 0-0/0 1-0/1 0-2/2 2-1/3 1-2/3 1-3/4 1-2/3 3-7/10 1-3/4	1 1 3 55 5 66 7 66 8 9 9 9 9 9 9 9 9 9 9 9 9 9 9 9 9 9	1 0 1 29 1 0 0 388 A 3 2 3 4 0 0 1 1 0 0 2 1 0 0 0 2 2 2	2 2 2 41 2 0 2 40 1 0 1 0 2 2 1 1 1 3 2 2 3 3 2 2 1	0 0 0 11 11 Blk 0 0 0 0 0 0 0 0 0 0 0 0 0 0 0 0 0 0 0	0 0 0 111 1 2 322 Stil 1 0 0 0 1 1 1 1 2 1 0 0 3 0 0 1 1 1 1 1 1 2 1 1 0 0 1 1 1 1 1 1 1	11 0 5 5 264 10 12 7 304 Pts 4 19 13 5 0 0 8 8 3 4 4 3 116 9 3 11 18 16
vs. Indiana (3/11) vs. Illinois (3/12) vs. Ilwas (3/12) vs. Iowa State (3/18) Totals Lawrence McKenzie car vs. Texas Tech (3/12) vs. Niagara (3/17) vs. Utah (3/19) Totals 2003-04 GAME Opponent (Date) E. Washington (11/21) Oral Roberts (11/22) Tulsa (11/25) Arkansas-Pine Bluff (12/2 at Michigan State (12/6) Purdue (12/11) Prairie View A&M (12/13) vs. Princeton (1/3) at Connecticut (1/11) at Oklahoma State (1/14) Missouri (1/17) at Texas Tech (1/19) Kansas State (1/24) at Baylor (1/28) at Nebraska (2/1) lowa State (2/4) at Texas (2/8)	Y Y Y Y Y N N N N N N N N N N N N N N N	26 21 24 4 737 28 13 21 710 6 GAN Min 23 28 24 24 4 13 22 24 24	4-9 0-2 2-7 108-254 tinued from 3-7 3-6 105-241 1E Fg-Fa 2-7 5-10 5-8 1-9 0-1 0-3 2-5 1-5 1-5 5-9 3-9 1-6 4-10 6-13 1-8	1-1 0-0 1-3 26-76 mm page 2-5 2-5 1-5 1-5 0-1 0-3 1-4 4-7 0-6 1-4 3-5 5-8 3-7 0-5 0-76	2-2 0-0 22-35 52 2-2 2-2 2-2 2-2 0-0 20-26 Ft-Fta 0-0 5-6 0-0 2-2 0-0 0-0 2-2 0-0 1-2 0-0 2-2 1-2 0-0 2-2 1-2 0-0	3-2/5 1-1/2 2-1/3 37-84/121 0-1/1 1-1/2 1-0/1 15-36/51 0-D/T 3-1/4 0-2/2 0-2/2 1-0/1 0-0/0 0-1/0 0-1/0 0-1/1 0-2/2 2-1/3 1-2/3 1-3/4 1-2/3 3-7/10 1-3/4 1-0/1	1 1 3 555 5 666 PFF 3 4 3 0 3 0 1 1 1 0 0 2 3 2 2 2 0 3 2 2	1 0 1 29 1 0 0 38 A 3 2 3 4 0 0 1 1 0 0 2 2 1 0 0 0 2 2 0 0	2 2 2 41 2 2 40 0 1 0 0 1 0 2 2 1 1 3 2 2 3 3 2 2 2 1 3	0 0 0 111 8lk 0 0 0 0 0 0 0 0 0 0 0 0 0 0 0 0 0 0 0	0 0 0 111 1 1 2 32 32 Stil 1 0 0 0 1 1 1 2 1 0 3 0 0 0 1 1 0 0	11 0 5 5 264 10 12 7 304 Pts 4 19 13 5 0 0 8 8 3 4 4 3 11 18 16 2
vs. Indiana (3/11) vs. Illinois (3/12) vs. Ilwos (3/12) vs. Iowa State (3/18) Totals Lawrence McKenzie car vs. Texas Tech (3/12) vs. Niagara (3/17) vs. Utah (3/19) Totals 2003-04 GAME Opponent (Date) E. Washington (11/21) Oral Roberts (11/22) Tulsa (11/25) Arkansas-Pine Bluff (12/2 at Michigan State (12/6) Purdue (12/11) Prairie View A&M (12/13) vs. Princeton (1/3) at Connecticut (1/11) at Oklahoma State (1/14) Missouri (1/17) at Texas Tech (1/19) Kansas State (1/24) at Baylor (1/28) at Nebraska (2/1) lowa State (2/4) at Texas (2/8) Texas Tech (2/11)	Y Y Y Y Y N N N N N N N N N N N N N N N	26 21 24 4 737 28 13 21 710 GAN Min 23 28 24 4 4 13 23 29 14 14 32 24 24 27	4-9 0-2 2-7 108-254 tinued from 3-7 4-7 3-7 4-7 5-10 5-8 1-9 0-1 0-3 2-5 1-5 1-5 1-5 5-9 3-9 1-6 4-10 6-12 6-13 1-8 3-8	1-1 0-0 1-3 26-76 mm page 2-5 2-5 1-4 74-170 3-8 3-8 3-1 1-2 1-3 1-4 4-7 0-6 1-4 3-5 5-8 3-7 0-5 2-6	2-2 0-0 0-0 22-35 52 2-2 2-2 0-0 20-26 Ft-Fta 0-0 5-6 0-0 2-2 0-0 0-0 2-2 0-0 1-2 0-0 2-2 0-0 1-2 1-2 1-2 1-2 1-2 1-2 1-2 1-2 1-2 1-2	3-2/5 1-1/2 2-1/3 37-84/121 0-1/1 1-1/2 1-0/1 15-36/51 0-D/T 3-1/4 0-2/2 0-2/2 1-0/1 0-0/0 0-0/0 0-1/1 0-2/2 2-1/3 1-2/3 1-2/3 3-7/10 1-3/4 1-0/1 0-1/1 0-1/1	1 1 3 555 5 66 66 PF 3 4 3 0 3 0 1 1 0 0 2 2 2 2 0 0 3 2 0 0 0 0 0 0 0 0 0 0	1 0 1 29 1 0 0 388 A 3 2 3 4 0 0 1 1 0 0 2 2 1 0 0 0 2 2 2 0 0 4	2 2 2 41 2 2 3 40 1 0 1 0 2 2 2 1 1 3 3 2 2 2 1 3 3 3	0 0 0 11 0 0 0 0 0 0 0 0 0 0 0 0 0 0 0	0 0 0 11 1 1 2 32 32 Stil 1 0 0 0 1 1 1 2 1 0 3 0 0 0 1 1 0 0 2	11 0 5 5 264 10 12 7 304 Pts 4 19 13 5 0 0 8 8 3 4 4 3 16 9 9 3 111 18 16 2 2 15
vs. Indiana (3/11) vs. Illinois (3/12) vs. Iowa State (3/18) Totals Lawrence McKenzie car vs. Texas Tech (3/12) vs. Niagara (3/17) vs. Utah (3/19) Totals 2003-04 GAME Opponent (Date) E. Washington (11/21) Oral Roberts (11/22) Tulsa (11/25) Arkansas-Pine Bluff (12/2 at Michigan State (12/6) Purdue (12/11) Prairie View A&M (12/13) vs. Princeton (1/3) at Connecticut (1/11) at Oklahoma State (1/14) Missouri (1/17) at Texas Tech (1/19) Kansas State (1/24) at Baylor (1/28) at Nebraska (2/1) lowa State (2/4) at Texas (2/8) Texas Tech (2/11) at Texas A&M (2/14)	Y Y Y Y Y N N N N N N N N N N Y Y Y Y Y	26 21 24 4 737 710 GAN Min 23 32 24 4 4 32 24 4 32 24 4 32 24 4 32 24 72 25	4-9 0-2 2-7 108-254 tinued fri 3-7 4-7 3-6 105-241 1E Fg-Fa 2-7 5-10 5-8 1-9 0-1 1-5 5-9 3-9 1-6 4-10 6-12 6-13 1-8 4-10	1-1 0-0 1-3 26-76 2-5 2-5 2-5 1-4 1-74-170 3g-3a 0-3 4-9 3-6 1-5 0-1 1-3 2-4 4-7 0-6 1-4 4-7 0-5 5-8 3-7 0-5 2-6 2-4	2-2 0-0 22-35 	3-2/5 1-1/2 2-1/3 37-84/121 0-1/1 1-1/2 1-0/1 15-36/51 0-D/T 3-1/4 0-2/2 0-2/2 1-0/1 0-0/0 0-1/1 0-0/0 0-1/1 0-0/0 1-0/1 0-2/2 2-1/3 1-2/3 1-2/3 3-7/10 1-3/4 1-0/1 1-3/4	1 1 3 55 66 5 66 PF 3 4 3 0 0 1 1 0 0 2 2 2 0 3 2 0 4 0 3 2 0 0 0 4 0 0 0 0 0 0 0 0 0 0 0 0 0 0 0	1 0 1 29 1 0 0 388 A 3 2 3 4 0 0 1 1 0 0 2 2 1 0 0 0 2 2 0 0 4 2	2 2 2 41 2 2 3 40 1 0 1 0 2 2 2 1 1 3 2 2 3 3 1 1	0 0 0 11 11 8lk 0 0 0 0 0 0 0 0 0 0 0 0 0 0 0 0 0 0 0	0 0 0 11 1 1 1 2 32 32 Stil 1 0 0 0 1 1 1 2 1 0 0 3 0 0 0 1 1 1 0 0 2 2	11 0 5 5 264 10 12 7 304 Pts 4 19 13 5 0 0 8 8 3 16 9 9 3 111 18 16 2 15 10
vs. Indiana (3/11) vs. Illinois (3/12) vs. Iowa State (3/18) Totals Lawrence McKenzie car vs. Texas Tech (3/12) vs. Niagara (3/17) vs. Utah (3/19) Totals 2003-04 GAME Opponent (Date) E. Washington (11/21) Oral Roberts (11/22) Tulsa (11/25) Arkansas-Pine Bluff (12/2 at Michigan State (12/6) Purdue (12/11) Prairie View A&M (12/13) vs. Princeton (1/3) at Connecticut (1/11) at Oklahoma State (1/14) Missouri (1/17) at Texas Tech (1/19) Kansas State (1/24) at Baylor (1/28) at Nebraska (2/1) lowa State (2/4) at Texas (2/8) Texas Tech (2/11) at Texas A&M (2/14) Oklahoma State (2/16)	Y Y Y Y Y N N N N N N N N N Y Y Y Y Y Y	26 21 24 4 737 710 GANNin 28 24 4 4 13 22 14 22 24 32 24 27 19 19	4-9 0-2 0-2 108-254 tinued fri 3-7 3-6 105-241 IE Fg-Fa 2-7 5-10 5-8 1-9 0-1 1-5 1-5 5-9 3-9 1-6 4-10 6-12 6-13 1-8 3-8 4-10 0-3	1-1 0-0 1-3 26-76 mm page 2-5 2-5 1-4 1-74-170 38-3a 0-3 3-6 1-5 0-1 1 0-3 2-4 1-2 1-3 1-4 4-7 0-6 1-4 3-5 5-8 3-7 0-5 2-6 6 2-4 0-1	2-2 0-0 22-35 52 2-2 2-0-0 20-26 Ft-Fta 0-0 5-6 0-0 2-2 0-0 0-0 2-2 0-0 1-2 3-3 0-0 0-2 2-2 1-2 0-0 1-2 1-2 0-0	3-2/5 1-1/2 2-1/3 37-84/121 0-1/1 1-1/2 1-0/1 15-36/51 0-D/T 3-1/4 0-2/2 0-2/2 1-0/1 0-0/0 0-1/1 0-0/0 1-0/1 0-2/2 2-1/3 1-2/3 1-3/4 1-0/1 0-1/1 1-3/4 1-0/1	1 1 3 55 66 5 66 PF 3 4 3 0 3 0 1 1 0 0 2 2 2 0 3 2 0 0 3 2 0 0 3 2 0 0 0 0	1 0 1 29 1 0 0 38 A 3 2 2 3 4 0 0 1 1 0 0 2 2 1 0 0 0 2 2 2 0 0 4 2 2 2	2 2 2 41 2 2 40 0 1 0 1 0 2 2 1 1 3 3 2 2 2 1 3 3 3 1 0	0 0 0 11 11 Bik 0 0 0 0 0 0 0 0 0 0 0 0 0 0 0 0 0 0 0	0 0 0 11 1 1 2 32 32 Stil 1 0 0 0 1 1 1 1 2 1 0 0 3 0 0 1 1 1 0 0 2 2 1 1	11 0 5 5 264 10 12 7 304 Pts 4 19 13 5 0 0 8 8 3 4 4 3 116 9 3 11 118 16 2 15 10 0 0
vs. Indiana (3/11) vs. Illinois (3/12) vs. Iowa State (3/18) Totals Lawrence McKenzie car vs. Texas Tech (3/12) vs. Niagara (3/17) vs. Utah (3/19) Totals 2003-04 GAME Opponent (Date) E. Washington (11/21) Oral Roberts (11/22) Tulsa (11/25) Arkansas-Pine Bluff (12/2 at Michigan State (12/6) Purdue (12/11) Prairie View A&M (12/13) vs. Princeton (1/3) at Connecticut (1/11) at Oklahoma State (1/14) Missouri (1/17) at Texas Tech (1/19) Kansas State (1/24) at Baylor (1/28) at Nebraska (2/1) Iowa State (2/4) at Texas (2/8) Texas Tech (2/11) at Texas A&M (2/14) Oklahoma State (2/16) Texas (2/21)	Y Y Y Y Y N N N N N N N N N N N N N N N	26 21 24 4 737 28 13 21 710 GAN Min 23 28 24 24 4 13 22 14 22 34 32 24 27 25 19 24	4-9 0-2 2-7 108-254 tinued fr 3-7 3-6 105-241 1E Fg-Fa 2-7 5-10 5-8 1-9 0-1 0-3 2-5 1-5 1-5 9 3-9 1-6 4-10 6-12 6-13 1-8 3-8 4-10 0-3 1-4	1-1 0-0 1-3 26-76 2-5 2-5 1-4 1-74-170 38-3a 3-9 3-6 1-5 0-1 1 0-3 3-4 4-7 0-6 1-4 3-5 5-8 3-7 0-5 2-6 2-4 0-0-2 1-0-2	2-2 0-0 22-35 52 2-2 2-2 0-0 20-26 Ft-Fta 0-0 5-6 0-0 2-2 0-0 0-0 2-2 0-0 1-2 0-0 2-2 1-2 0-2 7-9 0-0 8-8	3-2/5 1-1/2 2-1/3 37-84/121 0-1/1 1-1/2 1-0/1 15-36/51 0-D/T 3-1/4 0-2/2 0-2/2 1-0/1 0-0/0 0-1/1 0-0/0 1-0/1 0-2/2 2-1/3 1-2/3 1-3/4 1-2/3 3-7/10 1-3/4 1-0/1 0-1/1 1-3/4 0-0/0 1-1/2	1 1 3 55 66 PF 3 4 3 0 1 1 1 0 0 2 3 2 2 0 4 1 1 1 1 1 1 1 1 1 1 1 1 1 1 1 1 1 1	1 0 1 29 1 0 0 0 388 A 3 2 3 4 4 0 0 1 1 0 0 2 2 1 0 0 0 2 2 0 0 4 2 2 0 0 4 2 2 0 0	2 2 41 2 0 0 2 40 1 0 1 0 2 2 1 1 3 3 3 2 2 2 1 3 3 3 1 0 1	0 0 0 11 11 8lk 0 0 0 0 0 0 0 0 0 0 0 0 0 0 0 0 0 0 0	0 0 0 11 1 1 1 2 32 32 Stil 1 0 0 1 1 1 2 1 0 0 3 0 0 1 1 1 0 0 2 2 1 1 1	11 0 5 5 264 10 12 7 304 Pts 4 19 13 5 0 0 8 8 3 4 3 11 18 16 2 15 10 0 0 10
vs. Indiana (3/11) vs. Illinois (3/12) vs. Ilwas (3/12) vs. Iowa State (3/18) Totals Lawrence McKenzie car vs. Texas Tech (3/12) vs. Niagara (3/17) vs. Utah (3/19) Totals 2003-04 GAME Opponent (Date) E. Washington (11/21) Oral Roberts (11/22) Tulsa (11/25) Arkansas-Pine Bluff (12/2 at Michigan State (12/6) Purdue (12/11) Prairie View A&M (12/13) vs. Princeton (1/3) at Connecticut (1/11) at Oklahoma State (1/14) Missouri (1/17) at Texas Tech (1/19) Kansas State (1/24) at Baylor (1/28) at Nebraska (2/1) lowa State (2/4) at Texas (2/8) Texas Tech (2/11) at Texas A&M (2/14) Oklahoma State (2/16) Texas (2/21) at Colorado (2/25)	Y Y Y Y Y N N N N N N N N N Y Y Y Y Y Y	26 21 24 4 737 710 GANNin 28 24 4 4 13 22 14 22 24 32 24 27 19 19	4-9 0-2 2-7 108-254 tinued fra 3-7 3-6 105-241 IE Fg-Fa 2-7 5-10 5-8 1-9 0-1 0-3 2-5 1-5 1-5 5-9 3-9 1-6 4-10 6-12 6-13 1-8 3-8 4-10 0-3 1-4 4-9	1-1 0-0 1-3 26-76 mm page 2-5 2-5 1-4 1-74-170 38-3a 0-3 3-6 1-5 0-1 1 0-3 2-4 1-2 1-3 1-4 4-7 0-6 1-4 3-5 5-8 3-7 0-5 2-6 6 2-4 0-1	2-2 0-0 22-35 52 2-2 2-0-0 20-26 Ft-Fta 0-0 5-6 0-0 2-2 0-0 0-0 2-2 0-0 1-2 3-3 0-0 0-2 2-2 1-2 0-0 1-2 1-2 0-0	3-2/5 1-1/2 2-1/3 37-84/121 0-1/1 1-1/2 1-0/1 15-36/51 0-D/T 3-1/4 0-2/2 0-2/2 1-0/1 0-0/0 0-0/0 0-1/1 0-2/2 2-1/3 1-2/3 1-2/3 3-7/10 1-3/4 1-0/1 0-1/1 1-3/4 0-0/0 1-1/2 0-3/3	1 1 3 55 66 5 66 PF 3 4 3 0 3 0 1 1 0 0 2 2 2 0 3 2 0 0 3 2 0 0 3 2 0 0 0 0	1 0 1 29 1 0 0 38 A 3 2 2 3 4 0 0 1 1 0 0 2 2 1 0 0 0 2 2 2 0 0 4 2 2 2	2 2 2 41 2 2 40 0 1 0 1 0 2 2 1 1 3 3 2 2 2 1 3 3 3 1 0	0 0 0 11 11 Bik 0 0 0 0 0 0 0 0 0 0 0 0 0 0 0 0 0 0 0	0 0 0 11 1 1 2 32 32 Stil 1 0 0 0 1 1 1 1 2 1 0 0 3 0 0 1 1 1 0 0 2 2 1 1	11 0 5 5 264 10 12 7 304 Pts 4 19 13 5 0 0 8 8 3 4 4 3 116 9 3 11 118 16 2 15 10 0 0
vs. Indiana (3/11) vs. Illinois (3/12) vs. Iowa State (3/18) Totals Lawrence McKenzie car vs. Texas Tech (3/12) vs. Niagara (3/17) vs. Utah (3/19) Totals 2003-04 GAME Opponent (Date) E. Washington (11/21) Oral Roberts (11/22) Tulsa (11/25) Arkansas-Pine Bluff (12/2 at Michigan State (12/6) Purdue (12/11) Prairie View A&M (12/13) vs. Princeton (1/3) at Connecticut (1/11) at Oklahoma State (1/14) Missouri (1/17) at Texas Tech (1/19) Kansas State (1/24) at Baylor (1/28) at Nebraska (2/1) Iowa State (2/4) at Texas (2/8) Texas Tech (2/11) at Texas A&M (2/14) Oklahoma State (2/16) Texas (2/21)	Y Y Y Y Y Y Y Y Y Y Y Y Y Y Y Y Y Y Y	26 21 24 4 737 28 13 22 1 1 710 6 GAN 6 14 24 4 4 13 2 24 22 34 4 22 24 24 27 25 19 24 32	4-9 0-2 2-7 108-254 tinued fr 3-7 3-6 105-241 1E Fg-Fa 2-7 5-10 5-8 1-9 0-1 0-3 2-5 1-5 1-5 9 3-9 1-6 4-10 6-12 6-13 1-8 3-8 4-10 0-3 1-4	1-1 0-0 1-3 26-76 mm page 2-5 2-5 2-5 1-7 4-170 38:3a 3-9 3-6 1-5 0-1 0-3 2-4 4-7 70-6 1-4 3-5 5-8 3-7 7 0-5 2-6 2-4 0-1 10-2 3-6	2-2 0-0 22-35 52 2-2 2-2 2-2 2-2 2-2 0-0 20-26 Ft-Fta 0-0 2-2 0-0 1-2 0-0 2-2 0-0 1-2 0-0 2-2 1-2 0-0 2-2 1-2 0-0 0-2 1-2 0-0 0-0 0-2 1-2 0-0 0-0 0-2 1-2 0-0 0-0 0-0 0-0 0-0 0-0 0-0 0-0 0-0 0	3-2/5 1-1/2 2-1/3 37-84/121 0-1/1 1-1/2 1-0/1 15-36/51 0-D/T 3-1/4 0-2/2 0-2/2 1-0/1 0-0/0 0-1/1 0-0/0 1-0/1 0-2/2 2-1/3 1-2/3 1-3/4 1-2/3 3-7/10 1-3/4 1-0/1 0-1/1 1-3/4 0-0/0 1-1/2	1 1 3 55 66 66 PF 3 4 3 0 3 0 1 1 0 0 2 2 2 0 4 1 1 1 5 0 4 1 1 1 1 1 1 1 1 1 1 1 1 1 1 1 1 1 1	1 0 1 29 1 0 0 388 A 3 2 3 4 4 0 0 1 1 0 0 2 2 0 0 4 4 2 2 0 0 2 2	2 2 2 41 2 2 40 2 40 TO 0 1 0 2 2 1 1 3 2 2 3 3 1 0 0 1 1	0 0 0 11 11 8lk 0 0 0 0 0 0 0 0 0 0 0 0 0 0 0 0 0 0 0	0 0 0 11 1 2 32 32 Stil 1 0 0 0 1 1 1 0 2 2 1 1 0 0 2 2 1 1 0 0	11 0 5 5 264 10 12 7 304 Pts 4 19 13 5 0 0 8 8 3 11 18 16 2 15 10 0 0 10 11
vs. Indiana (3/11) vs. Illinois (3/12) vs. Iowa State (3/18) Totals Lawrence McKenzie car vs. Texas Tech (3/12) vs. Niagara (3/17) vs. Utah (3/19) Totals 2003-04 GAME Opponent (Date) E. Washington (11/21) Oral Roberts (11/22) Tulsa (11/25) Arkansas-Pine Bluff (12/2 at Michigan State (12/6) Purdue (12/11) Prairie View A&M (12/13) vs. Princeton (1/3) at Connecticut (1/11) at Oklahoma State (1/14) Missouri (1/17) at Texas Tech (1/19) Kansas State (1/24) at Texas (2/1) lowa State (2/4) at Texas (2/8) Texas Tech (2/11) at Texas A&M (2/14) Oklahoma State (2/16) Texas (2/21) at Colorado (2/25) at Kansas (2/29)	Y Y Y Y Y N N N N N Y Y Y Y Y Y Y Y Y Y	26 21 24 4 737 710 GAN Min 23 28 24 4 4 32 24 4 4 32 25 19 24 27 25 19 24 32 28	4-9 0-2 2-7 108-254 tinued fri 3-7 4-7 3-6 105-241 IE Fg-Fa 2-7 5-10 5-8 1-9 0-1 1-5 5-9 3-9 1-6 4-10 6-12 6-13 1-8 4-10 0-3 1-4 4-9 6-13	1-1 0-0 1-3 26-76 mm page 2-5 2-5 2-5 1-1 1-74-170 3g-3a 6-1-5 0-1 1-3 2-4 1-2 1-3 3-5 8-8 3-7 0-5 5-8 3-7 0-5 3-6 2-4 0-1 0-2 3-6 3-8 3-8	2-2 0-0 22-35 52 2-2 2-2 0-0 20-26 Ft-Fta 0-0 5-6 0-0 2-2 0-0 0-2 2-2 0-0 1-2 1-2 1-2 0-2 1-2 1-2 0-0 0-2 1-2 1-2 0-0 0-0 0-0 0-0 0-0 0-0 0-0 0	3-2/5 1-1/2 2-1/3 37-84/121 0-1/1 1-1/2 1-0/1 15-36/51 0-D/T 3-1/4 0-2/2 0-2/2 1-0/1 0-0/0 0-1/1 0-0/0 1-0/1 0-0/0 1-0/1 1-2/3 1-2/3 3-7/10 1-3/4 1-0/1 1-3/4 0-0/0 1-1/1 1-3/4 0-0/0 1-1/1 1-3/4 0-0/0 1-1/1 0-3/3 0-1/1	1 1 3 55 66 PF 3 4 3 0 3 0 1 1 0 0 2 3 2 2 0 4 1 1 1 1 1 1 1 1 1 1 1 1 1 1 1 1 1 1	1 0 1 29 1 0 0 388 A 3 2 3 4 0 0 1 1 0 0 2 2 1 0 0 2 2 2 0 0 4 2 2 2 0 0	2 2 2 41 2 2 40 TO 0 1 0 0 2 2 1 1 3 2 2 3 3 2 2 2 1 3 3 3 1 0 1 1 2	0 0 0 11 11 8lk 0 0 0 0 0 0 0 0 0 0 0 0 0 0 0 0 0 0 0	0 0 0 11 1 1 2 32 32 Stil 1 0 0 0 1 1 1 1 2 2 1 0 0 3 0 0 0 1 1 1 0 0 2 2 2 1 1 0 0 1	11 0 5 5 264 10 12 7 304 Pts 4 19 13 5 0 0 8 8 3 16 9 9 3 111 18 16 2 15 10 0 10 10 11 15
vs. Indiana (3/11) vs. Illinois (3/12) vs. Ilwas (3/12) vs. Iowa State (3/18) Totals Lawrence McKenzie car vs. Texas Tech (3/12) vs. Niagara (3/17) vs. Utah (3/19) Totals 2003-04 GAME Opponent (Date) E. Washington (11/21) Oral Roberts (11/22) Tulsa (11/25) Arkansas-Pine Bluff (12/2 at Michigan State (12/6) Purdue (12/11) Prairie View A&M (12/13) vs. Princeton (1/3) at Connecticut (1/11) at Oklahoma State (1/14) Missouri (1/17) at Texas Tech (1/19) Kansas State (1/24) at Baylor (1/28) at Nebraska (2/1) lowa State (2/4) at Texas (2/8) Texas Tech (2/11) at Texas A&M (2/14) Oklahoma State (2/16) Texas (2/29) Texas A&M (3/3) Baylor (3/6) vs. Nebraska (3/11)	Y Y Y Y Y Y Y Y Y Y Y Y Y Y Y Y Y Y Y	26 21 24 4 737 28 13 21 710 GANMin 23 28 24 24 4 13 22 24 22 28 23 29 24 22 28 23 19 20 20	4-9 0-2 2-7 108-254 tinued fre 3-7 3-6 105-241 IE Fg-Fa 2-7 5-10 5-8 1-9 0-1 0-3 2-5 1-5 1-5 5-9 3-9 1-6 4-10 6-12 6-13 1-8 3-8 4-10 0-3 3-8 4-10 0-3 1-4 4-9 6-13 2-7 2-10 1-5	1-1 0-0 1-3 26-76 2-5 2-5 1-5 1-5 0-1 0-3 1-4 4-7 1-2 1-3 1-4 4-7 0-6 1-4 3-5 5-8 3-7 0-5 2-6 2-4 0-1 1-0 2-3 3-6 3-8 1-6 1-6 1-4 1-4 1-4 1-7 1-4 1-7 1-7 1-7 1-7 1-7 1-7 1-7 1-7 1-7 1-7	2-2 0-0 22-35 52 2-2 2-2 2-2 2-2 0-0 20-26 Ft-Fta 0-0 5-6 0-0 2-2 0-0 0-0 2-2 0-0 1-2 0-0 2-2 1-2 0-2 1-2 1-2 0-2 1-2 0-2 4-8 8-8 0-0 0-0 0-0 0-0 0-0 0-0 0-0 0-0 0	3-2/5 1-1/2 2-1/3 37-84/121 0-1/1 1-1/2 1-0/1 15-36/51 0-D/T 3-1/4 0-2/2 1-0/1 0-0/0 0-1/1 0-0/0 1-0/1 0-1/2 2-1/3 1-3/4 1-2/3 3-7/10 0-1/1 1-1/2 0-3/3 0-1/1 0-2/2 2-1/3 1-1/2 2-2/4	1 1 3 55 66 PF 3 4 3 0 3 0 1 1 0 0 2 2 2 0 4 1 1 1 1 1 1 1 1 1 1 1 1 1 1 1 1 1 1	1 0 1 29 1 0 0 388 A 3 2 3 4 4 0 0 1 1 0 0 2 2 1 0 0 0 2 2 0 0 4 2 2 0 0 2 0 0 0 0	2 2 2 41 2 0 2 40 1 0 1 0 2 2 1 1 3 3 3 2 2 1 1 3 3 3 1 1 0 1 1 1 2 1 1 0 1	0 0 0 11 1 8 1 8 1 0 0 0 0 0 0 0 0 0 0 0	0 0 0 0 11 1 1 2 32 32 Still 1 0 0 0 1 1 1 1 2 2 1 1 0 0 2 2 2 1 1 1 0 0 1 0 1	11 0 5 5 264 10 12 7 304 Pts 4 19 13 5 0 0 8 8 3 11 18 16 6 2 15 10 0 10 11 15 9 7 7 3
vs. Indiana (3/11) vs. Illinois (3/12) vs. Ilwas (3/12) vs. Iowa State (3/18) Totals Lawrence McKenzie car vs. Texas Tech (3/12) vs. Niagara (3/17) vs. Utah (3/19) Totals 2003-04 GAME Opponent (Date) E. Washington (11/21) Oral Roberts (11/22) Tulsa (11/25) Arkansas-Pine Bluff (12/2 at Michigan State (12/6) Purdue (12/11) Prairie View A&M (12/13) vs. Princeton (1/3) at Connecticut (1/11) at Oklahoma State (1/14) Missouri (1/17) at Texas Tech (1/19) Kansas State (1/24) at Baylor (1/28) at Nebraska (2/1) lowa State (2/4) at Texas (2/8) Texas Tech (2/11) at Texas A&M (2/14) Oklahoma State (2/16) Texas (2/21) at Colorado (2/25) at Kansas (2/29) Texas A&M (3/3) Baylor (3/6) vs. Nebraska (3/11) vs. Texas (3/12)	Y Y Y Y Y N N N N N Y Y Y Y Y Y Y Y Y Y	26 21 244 737 28 13 21 710 GANNin 13 28 24 4 4 13 23 24 14 22 24 27 25 19 24 22 28 23 19 20 12	4-9 0-2 2-7 108-254 tinued fri 3-7 4-7 3-7 4-7 5-10 5-8 1-9 0-1 0-3 2-5 1-5 1-5 5-9 3-9 1-6 4-10 6-12 6-13 1-8 3-8 4-10 0-3 1-4 4-9 6-13 2-7 2-10 1-5 2-6	1-1 0-0 1-3 26-76 mm page 2-5 2-5 1-4 1-4 74-170 38:3a 3-3 4-9 9 3-6 1-5 0-1 0-3 2-4 4-7 0-6 1-4 3-5 5-8 3-7 7 0-5 2-6 2-4 0-1 1-2 3-6 3-8 1-6 1-6 1-4 1-3 1-2 1-3 1-4 1-3 1-4 1-3 1-4 1-3 1-4 1-3 1-4 1-3 1-4 1-3 1-4 1-3 1-4 1-3 1-4 1-4 1-3 1-4 1-4 1-4 1-4 1-4 1-4 1-4 1-4 1-4 1-4	2-2 0-0 0-0 22-35 52 2-2 2-2 2-2 0-0 20-26 Ft-Fta 0-0 2-2 0-0 1-2 0-0 2-2 0-0 1-2 1-2 1-2 1-2 1-2 1-2 1-2 1-2 1-2 1-2	3-2/5 1-1/2 2-1/3 37-84/121 0-1/1 1-1/2 1-0/1 15-36/51 0-D/T 3-1/4 0-2/2 0-2/2 1-0/1 0-0/0 0-0/0 0-1/1 0-2/2 2-1/3 1-2/3 1-3/4 1-2/3 3-7/10 1-3/4 0-0/0 1-1/1 0-1/1 1-3/4 0-0/0 1-1/1 0-1/1 1-3/4 0-0/0 1-1/1 0-1/1 1-3/4 0-1/1 0-1/1 0-1/1 1-3/4 0-1/1 0-1/1 2-2/2 1-1/2 2-2/4 1-2/3	1 1 3 55 66 66 PF 3 4 3 0 3 0 1 1 0 0 2 2 2 0 4 1 1 1 1 1 1 1 1 1 1 1 1 1 1 1 1 1 1	1 0 1 29 1 0 0 388 A 3 2 3 4 0 0 1 1 0 0 2 2 1 0 0 2 2 2 0 0 2 2 0 0 0 0	2 2 2 41 2 0 0 1 0 1 0 0 1 0 2 2 1 1 1 3 2 2 3 3 2 2 2 1 1 3 3 3 1 0 1 1 1 2 1 0 1 1 1	0 0 0 11 1 8lk 0 0 0 0 0 0 0 0 0 0 0 0 0 0 0 0 0 0 0	0 0 0 0 11 1 1 2 32 32 Stil 1 0 0 0 1 1 1 1 2 2 1 1 0 0 1 1 0 0 2 2 1 1 1 0 0 0 0	11 0 5 5 264 10 12 7 304 19 13 5 0 0 8 8 3 16 9 3 111 18 16 2 15 10 0 10 11 15 9 7 7 3 5 5
vs. Indiana (3/11) vs. Illinois (3/12) vs. Iowa State (3/18) Totals Lawrence McKenzie car vs. Texas Tech (3/12) vs. Niagara (3/17) vs. Utah (3/19) Totals 2003-04 GAME Opponent (Date) E. Washington (11/21) Oral Roberts (11/22) Tulsa (11/25) Arkansas-Pine Bluff (12/2 at Michigan State (12/6) Purdue (12/11) Prairie View A&M (12/13) vs. Princeton (1/3) at Connecticut (1/11) at Cokalhoma State (1/14) Missouri (1/17) at Texas Tech (1/19) Kansas State (1/24) at Texas (2/1) lowa State (2/4) at Texas (2/8) Texas Tech (2/11) at Texas (2/11) at Texas (2/21) at Colorado (2/25) at Kansas (2/29) Texas A&M (3/3) Baylor (3/6) vs. Nebraska (3/11) vs. Texas (3/12) LSU (3/17)	Y Y Y Y Y N N N N Y Y Y Y Y Y Y Y Y Y Y	26 21 24 4 737 710 GAN Min 23 3 9 14 13 24 32 24 4 27 75 19 24 32 24 27 25 19 24 32 28 23 19 20 12 26	4-9 0-2 0-2 108-254 tinued fri 3-7 4-7 4-7 4-7 4-7 5-10 5-8 1-9 0-1 1-5 5-9 3-9 1-6 4-10 6-12 6-13 1-8 3-8 4-10 0-3 1-4 4-9 6-13 2-7 2-10 1-5 2-6 2-9	1-1 0-0 1-3 26-76 2-5 2-5 1-1 1-2 1-2 1-3 26-76 2-5 1-5 1-5 1-5 1-5 1-5 1-5 1-5 1-5 1-5 1	2-2 0-0 22-35 	3-2/5 1-1/2 2-1/3 37-84/121 0-1/1 1-1/2 1-0/1 15-36/51 0-D/T 3-1/4 0-2/2 0-2/2 1-0/1 0-0/0 0-1/1 0-0/0 0-1/1 0-0/0 1-0/1 1-2/3 1-2/3 3-7/10 1-3/4 1-0/1 1-3/4 0-0/0 1-1/1 0-1/1 1-3/4 0-0/0 1-1/1 0-1/1 1-3/4 0-0/0 1-1/2 0-3/3 0-1/1 0-2/2 1-1/2 2-2/3 0-4/4	1 1 3 55 5 66 PF 3 4 3 0 0 1 1 1 0 0 2 3 2 2 2 0 3 2 2 0 4 1 1 1 5 1 4 1 4 5 1	1 0 1 29 1 0 0 388 A 3 2 3 4 0 0 1 1 0 0 2 2 0 0 4 2 2 0 0 2 0 0 0 0 0 1 1	2 2 2 41 2 0 0 1 0 1 0 0 1 0 2 2 1 1 3 3 2 2 2 1 3 3 3 1 0 0 1 1 1 2 1 0 0 1 1 2 1 0 1 1 2 2 1 0 1 1 2 2 1 0 1 1 2 2 1 0 1 1 2 1 0 1 1 2 2 1 0 1 1 2 2 1 0 1 1 2 1 0 1 1 2 1 0 1 1 2 1 0 1 1 2 1 0 1 1 1 2 1 1 0 1 1 1 2 1 1 0 1 1 1 1	0 0 0 0 0 0 0 0 0 0 0 0 0 0 0 0 0 0 0	0 0 0 0 11 1 1 2 32 32 Stil 1 0 0 0 1 1 1 1 2 2 1 1 0 0 1 1 0 0 1 1 1 1	11 0 5 5 264 10 12 7 304 19 13 5 0 0 8 8 3 4 4 3 116 9 3 3 111 18 16 2 15 10 0 0 10 11 15 9 7 3 5 5 8
vs. Indiana (3/11) vs. Illinois (3/12) vs. Iowa State (3/18) Totals Lawrence McKenzie car vs. Texas Tech (3/12) vs. Niagara (3/17) vs. Utah (3/19) Totals 2003-04 GAME Opponent (Dato) E. Washington (11/21) Oral Roberts (11/22) Tulsa (11/25) Arkansas-Pine Bluff (12/2) at Michigan State (12/6) Purdue (12/11) Prairie View A&M (12/13) vs. Princeton (1/3) at Connecticut (1/11) at Texas Tech (1/19) Kansas State (1/24) at Baylor (1/28) at Nebraska (2/1) lowa State (2/4) at Texas (2/8) Texas Tech (2/11) at Texas A&M (2/14) Oklahoma State (2/4) at Texas (2/8) Texas A&M (2/14) Oklahoma State (2/10) Texas (2/21) at Colorado (2/25) at Kansas (2/29) Texas A&M (3/3) Baylor (3/6) vs. Nebraska (3/11) vs. Texas (3/17) at Michigan (3/22)	Y Y Y Y Y N N N N N Y Y Y Y Y Y Y Y Y Y	26 21 244 737 28 13 21 710 GANNin 13 28 24 4 4 13 23 24 14 22 24 27 25 19 24 22 28 23 19 20 12	4-9 0-2 2-7 108-254 tinued fri 3-7 4-7 3-7 4-7 5-10 5-8 1-9 0-1 0-3 2-5 1-5 1-5 5-9 3-9 1-6 4-10 6-12 6-13 1-8 3-8 4-10 0-3 1-4 4-9 6-13 2-7 2-10 1-5 2-6	1-1 0-0 1-3 26-76 mm page 2-5 2-5 1-4 774-170 38g-3a 0-3 3e-3a 1-4 4-7 0-6 6-1-4 3-5 5-8 3-7 0-5 2-6 6-1-6 1-6 1-6 1-6 1-6 2-7 7-7 1-7 1-7 1-7 1-7 1-7 1-7 1-7 1-7 1	2-2 0-0 22-35 52 2-2 2-2 2-2 2-2 2-2 0-0 20-26 8-1 1-2 0-0 2-2 0-0 1-2 0-0 2-2 0-0 1-2 1-2 1-2 1-2 1-2 1-2 1-2 1-2 1-2 1-2	3-2/5 1-1/2 2-1/3 37-84/121 0-1/1 1-1/2 1-0/1 15-36/51 0-D/T 3-1/4 0-2/2 0-2/2 1-0/1 0-0/0 0-0/0 0-1/1 0-2/2 2-1/3 1-2/3 1-3/4 1-2/3 3-7/10 1-3/4 0-0/0 1-1/1 0-1/1 1-3/4 0-0/0 1-1/1 0-1/1 1-3/4 0-0/0 1-1/1 0-1/1 1-3/4 0-1/1 0-1/1 0-1/1 1-3/4 0-1/1 0-1/1 2-2/2 1-1/2 2-2/4 1-2/3	1 1 3 55 66 66 PF 3 4 3 0 3 0 1 1 0 0 2 2 2 0 4 1 1 1 1 1 1 1 1 1 1 1 1 1 1 1 1 1 1	1 0 1 29 1 0 0 388 A 3 2 3 4 0 0 1 1 0 0 2 2 1 0 0 2 2 2 0 0 2 2 0 0 0 0	2 2 2 41 2 0 0 1 0 1 0 0 1 0 2 2 1 1 1 3 2 2 3 3 2 2 2 1 1 3 3 3 1 0 1 1 1 2 1 0 1 1 1	0 0 0 11 1 8lk 0 0 0 0 0 0 0 0 0 0 0 0 0 0 0 0 0 0 0	0 0 0 0 11 1 1 2 32 32 Stil 1 0 0 0 1 1 1 1 2 2 1 1 0 0 1 1 0 0 2 2 1 1 1 0 0 0 0	11 0 5 5 264 10 12 7 304 Pts 4 19 13 5 0 0 8 8 3 4 4 3 11 18 16 2 15 10 0 10 11 15 9 7 7 3 5 5 8 10

Spencer Tollackson car	reer stat	ts conti	nued fron	n page s	58							
UAB (12/14)	Υ	18	2-4	0-0	1-2	4-4/8	0	1	2	1	0	5
Grambling (12/21)	Υ	23	7-12	0-0	3-6	7-2/9	1	1	4	1	2	17
South Dakota State (12)	(23) Y	28	10-14	0-0	2-2	2-1/3	0	3	2	1	1	22
Oral Roberts (12/31)	Υ	32	3-10	0-0	2-4	1-9/10	2	2	3	0	0	8
Northwestern (1/7)	N	21	1-2	0-0	0-0	0-4/4	2	0	1	1	0	2
Wisconsin (1/10)	Υ	23	0-2	0-0	3-6	2-4/6	3	0	0	1	1	3
at Purdue (1/14)	Υ	29	4-6	0-0	0-2	3-4/7	4	2	1	0	0	8
at Iowa (1/18)	Υ	22	4-7	0-0	0-0	3-1/4	2	1	2	1	0	8
Michigan (1/21)	N	17	5-8	0-0	3-4	1-0/1	2	1	2	0	1	13
at Illinois (1/25)	Υ	17	2-6	0-0	0-0	2-1/3	1	2	1	1	0	4
Indiana (1/29)	N	11	4-4	0-0	0-0	1-2/3	3	0	1	1	0	8
at Ohio State (2/4)	N	7	1-2	0-0	0-0	1-0/1	0	0	1	0	0	2
at Penn State (2/8)	N	15	3-4	0-0	0-0	2-0/2	2	0	3	1	1	6
Michigan State (2/11)	N	7	0-0	0-0	0-0	0-1/1	2	0	0	0	1	0
at Michigan (2/15)	N	12	1-4	0-0	1-2	0-3/3	4	0	0	3	0	3
lowa (2/18)	N	18	5-8	0-0	0-2	1-0/1	3	2	0	0	0	10
Purdue (2/22)	N	19	5-5	0-0	2-3	1-1/2	3	0	0	0	0	12
at Wisconsin (2/26)	N	21	4-8	0-0	0-0	4-3/7	1	1	1	1	1	8
Illinois (2/28)	N	23	5-6	0-0	0-0	2-0/2	3	0	0	1	0	10
at Northwestern (3/4)	N	26	4-5	0-0	2-2	2-1/3	3	0	3	1	0	10
vs. Michigan (3/9) BTT	N	18	3-6	0-0	3-5	2-1/3	4	1	1	3	2	9
vs. Iowa (3/10) BTT	N	6	0-2	0-0	0-0	0-0/0	0	0	1	0	0	0
Wake Forest (3/15) NIT	N	15	0-3	0-0	1-2	0-0/0	2	0	0	1	1	1
at Cincinnati (3/21) NIT	N	11	4-4	0-0	0-0	2-0/2	1	0	1	0	0	8
Totals	31/14	630 1	106-186	0-1	38-70	60-66/126	63	31	46	25	18	250

Opponent (Date)	Start	Min	Fg-Fa	3g-3a	Ft-Fta	0-D/T	PF	A	TO	Blk	StI	Pts
Lipscomb (11/21)	N	11	1-1	0-0	0-1	1-0/1	1	1	1	1	0	2
vs. Furman (11/24)*	N	13	1-2	0-0	0-3	2-0/2	0	3	2	0	1	2
vs. Alabama (11/26)*	N	19	1-5	0-0	2-3	3-1/4	2	0	1	0	0	4
vs. Oklahoma (11/27)*	N	13	0-1	0-0	0-0	0-1/1	1	1	1	0	0	0
Florida State (11/30)	N	13	0-2	0-0	0-0	1-1/2	2	1	0	2	0	0
Holy Cross (12/4)	Υ	23	3-3	0-0	1-2	0-6/6	1	2	4	1	0	7
at Nebraska (12/8)	Υ	9	0-0	0-0	0-0	0-0/0	3	0	0	0	0	0
Central Michigan (12/11)	N	15	1-5	0-0	1-2	2-1/3	1	1	0	0	1	3
Chicago State (12/15)	N	16	2-4	0-0	0-0	2-2/4	0	2	1	3	1	4
St. Francis (Pa) (12/22)	N	13	2-3	0-0	1-2	1-2/3	1	2	2	1	0	5
UNC Greensboro (12/29)	N	16	3-4	0-0	0-0	1-2/3	3	1	5	1	1	6
Coppin State (1/1)	N	13	2-4	0-0	0-0	3-2/5	5	2	1	0	0	4
Loyola Marymount (1/3)	N	16	6-7	0-0	0-1	0-2/2	1	0	1	0	0	12
Penn State (1/8)	N	15	2-5	0-0	0-0	1-0/1	4	0	0	2	0	4
Purdue (1/12)	N	25	4-7	0-0	0-1	0-3/3	2	1	2	0	1	8
at Iowa (1/15)	N	11	3-5	0-0	0-3	1-1/2	0	0	2	0	0	6
at Ohio State (1/19)	N	25	2-7	0-0	0-0	0-3/3	2	0	1	0	0	4
Michigan State (1/22)	Υ	12	1-4	0-0	0-2	1-0/1	0	1	0	0	0	2
Indiana (1/26)	N	5	0-2	0-0	0-0	2-0/2	0	1	0	0	0	0
at Illinois (1/29)	N	8	2-4	0-0	0-0	2-1/3	0	0	1	0	0	4
at Michigan (2/2)	N	8	1-2	0-0	0-0	0-0/0	2	0	0	0	1	2
Wisconsin (2/5)	N	6	0-2	0-0	0-0	0-0/0	1	0	0	0	0	0
Northwestern (2/9)	N	4	0-0	0-0	0-0	0-2/2	1	0	1	1	0	0
at Indiana (2/12)	N	17	1-2	0-0	0-2	0-3/3	5	0	1	0	1	2
at Michigan State (2/16)	N	16	3-6	0-1	0-0	0-2/2	2	2	1	0	0	6
Ohio State (2/19)	N	12	1-1	0-0	0-0	0-1/1	0	0	1	1	0	2
lowa (2/23)	N	6	1-2	0-0	0-0	0-0/0	1	0	0	0	0	2
at Purdue (2/26)	N	13	1-2	0-0	0-0	0-1/1	0	1	0	0	0	2
at Penn State (3/2)	N	12	1-4	0-0	0-0	2-3/5	1	0	0	0	0	2
vs. Indiana (3/11)	N	16	2-5	0-0	1-2	1-1/2	2	1	0	3	0	5
vs. Illinois (3/12)	N	9	0-1	0-0	0-0	0-0/0	2	0	1	0	1	0
vs. Iowa State (3/18)	N	3	1-1	0-0	0-0	0-1/1	0	0	1	0	0	2
Totals	32/3	413	48-103	0-1	6-24	26-42/68	46	23	31	16	8	102