



# 2015-15 MEN'S BASKETBALL

# 2015-18 UT MARTIN SKYHAUK MENS CASKETCALL



#0 RICHARD LEE G • 6-4 • 200 • So. Ft. Lauderdale, Fla.



#1 MATTHEW BUTLER G • 6-2 • 185 • Jr. Memphis, Tenn.



#2 JACOLBY MOBLEY G • 6-0 • 160 • R-Jr. Starkville, Miss.



#3 ALEX ANDERSON G • 5-11 • 180 • Sr. Memphis, Tenn.




#4 KEDAR EDWARDS F • 6-5 • 200 • R-Jr. Brooklyn, NY




#10 CHANDLER ROWE F • 6-7 • 205 • Jr. Atlanta, Ga.



#11 TERRENCE DURHAM G • 6-3 • 195 • R-Sr. Memphis, Tenn.



#12 FATODD LEWIS F • 6-8 • 215 • R-Fr. Memphis, Tenn.



#13 MALIK PUGH G • 6-1 • 165 • So. Dyersburg, Tenn.



#21 MALIK LONDON F • 6-8 • 190 • R-Jr. Jackson Hamlet, NC



#25 JAVIER MARTINEZ F • 6-7 • 210 • Jr. St. Croix, Virgin Islands



#30 TWYMOND HOWARD F • 6-6 • 210 • Sr. Pearl, Miss.



#33 MYLES TAYLOR F ● 6-7 ● 235 ● R-Sr. Little Rock, Ark.



#34 JAMES HARRISON G ● 6-5 ● 210 ● Jr. Houston, Texas



#41 JALEN VARISTE G • 5-10 • 150 • Jr. Baton Rouge, La.



#44 NICK DETLEV C • 7-2 • 225 • R-Fr. Euclid, Ohio



HEATH SCHROYER Head Coach • 2nd Yr. Armstrong Atlantic State '95



ANTHONY STEWART Assoc. HC • 2nd Yr. Mount Union '93



JERMAINE JOHNSON Asst. Coach • 2nd Yr. US Sports Academy '07



JOHN AIKEN Asst. Coach • 2nd Yr. Southern Maine '08



DeANDRE WALKER Strength/Development • 2nd Yr. Fairmont State '04



GARNER SMALL Grad. Asst. • 2nd Yr. Olivet '13



**QUICK FACTS** 

Founded: 1900; Senior College, 1951
Enrollment: 7,042
Nickname: Skyhawks
Colors: Navy Blue and Orange
Affiliation: NCAA Division-I
Conference: Ohio Valley
Interim Chancellor: Dr. Robert M. Smith
Director of Athletics: Julio Freire
Athletics Web Site: www.UTMSports.com
1
UTM BASKETBALL PERSONNEL
Head Coach: Heath Schrover

**UT MARTIN QUICK FACTS** 

Head Coach: Heath Schroyer Alma Mater: Armstrong Atlantic State, 1995 Career Record: 105-128 (Eight Seasons) UTM Record: 21-13 (One Season)

Associate Head Coach: Anthony Stewart Alma Mater: Mount Union, 1993 Tenure at UT Martin: Second Season

Assistant Coach: Jermaine Johnson Alma Mater: US Sports Academy, 2007 Tenure at UT Martin: Second Season

Assistant Coach: John Aiken Alma Mater: Southern Maine, 2008 Tenure at UT Martin: Second Season

Strength Coach/Player Development: DeAndre Walker Alma Mater: Fairmont State, 2004 Tenure at UT Martin: Second season

Graduate Assistant: Garner Small Alma Mater: Olivet, 2013 Tenure at UT Martin: Second season

## **UTM BASKETBALL QUICK FACTS**

2014-15 Overall Record: 21-13 2014-15 Conference Record (Finish): 10-6 (2nd West, T-4th Overall) Players Returning/Lost: 8/7 Starters Returning/Lost: 3/2 Newcomers: 8

Arena (Capacity): Kathleen and Tom Elam Center (4,300) Press Row Number: (731) 881-7694

First Year of Basketball: 1951 All-Time Basketball Record: 713-925 All-Time OVC Record: 151-261 All-Time OVC Tournament Record: 3-10 OVC Tournament Appearances: 10 Last OVC Tournament Appearance: 2015 OVC Championships: 1 (Regular Season, 2008-09)

### **UTM SPORTS INFORMATION**

Sports Information Director/MBB Contact: Ryne Rickman E-Mail Address: rrickman@utm.edu Office Phone: (731) 881-7632 Cell Phone: (270) 703-2601 Mailing Address: UT Martin Sports Information 1022 Elam Center 15 Mt. Pelia Rd. Martin, TN 38238

### **INSIDE THE GUIDE**

Quick Facts	
Media Information	
MEET THE SKYHAWKS	
2015-16 Roster	4
Player Bios	
COACHING/SUPPORT STAFF	
Head Coach Heath Schroyer	
Assistant Coaches/Support Staff	
2015-16 SEASON OUTLOOK	25
Season Preview/Preseason Publications	
Opponents/OVC Tournament/Postseason	
OVC Composite Schedule	
2014-15 SEASON REVIEW	
Season Recap	
Final Statistics	
Game Recaps/Starters/Situational Records	
ALL-TIME RECORDS	57
Season/Career/Game Records	
Notable Skyhawks	60
All-Time 1,000 Point Scorers	
All-Time Head Coaches/All-Time Roster	
Yearly Results	
All-Time Series Records/Series Breakdowns	
Ohio Valley Conference	
THIS IS UT MARTIN	
Kathleen and Tom Elam Center	
Skyhawk Athletics	
Success After UTM/OVC Academic Awards	
Athletics Director Julio Freire	
Skyhawk Athletics Staff	

#### CREDITS

The 2015-16 University of Tennessee at Martin men's basketball media guide was written, produced and laid out by sports information director Ryne Rickman using Adobe InDesign CS6. Front cover design by Alex Boggis. Photos by Nathan Morgan/Trevor Ruszkowski/Tyler Holmes/Katie Long/UTM Relations, Tom Via, Maggie Bean and Nathan Hutchinson.

The University of Tennessee at Martin does not discriminate on the basis of race, sex, color, religion, national origin, age, disability or veteran status in provision of educational opportunities or employment opportunities and benefits. UT Martin does not discriminate on the basis of sex or disability in the education programs and activities which it operates, pursuant to requirements of Title VI of the Civil Rights Act of 1964 as codified in 42 U.S.C. 2000D; Title IX of the Educational Amendments of 1972, Public Law 92 318; Section 504 of the Rehabilitation Act of 1973, Public Law 93-112; the Americans with Disabilities Act of 1990, Public Law 101-336; and the Age Discrimination in Employment Act. This policy extends to both employment by and admission to the university. Inquiries concerning Title VI, Title IX, Section 504, the Americans with Disabilities Act, and the Age Discrimination in Employment Act should be directed to the Office of Equity and Diversity, 240 Gooch Hall, UT Martin, Martin, TN 38238-5002, 731-881-7202. Charges of violation of the above policy also should be directed to the Equity and Diversity Officer. E05-0416-00-017-16.

## 2015-16 SKYHAUK MEN'S GASKETBALL





Ryne Rickman, Sports Info Director MBB Contact



Alex Boggis, Assistant SID



Tom Via. Sports Info Intern



Cayce Wainscott, Sports Info Student Asst.



Jake Rogers, Sports Info Student Asst.

### **INTERVIEW POLICIES**

Media interviews with players and coaches are encouraged, and every effort will be made to accommodate media requests. In-person interviews are preferred. Telephone interviews can be arranged through the sports information office. Reach out to the sports information office for the best time to reach head coach Heath Schroyer.

#### **POSTGAME AVAILABILITIES**

Players and coaches will be available for interviews on the basketball court, after a brief cooling-off period at the conclusion of each game. Media will be provided full stat packages upon completion of each game. Skyhawk head coach Heath Schroyer and selected players will be made available upon request. Space will be made available following post game interviews for filing stories.

#### CREDENTIALS

Media credentials are required for all Skyhawk home games and can be obtained through the sports information office. Please notify sports information director Ryne Rickman at least 24 hours in advance of home games and at least 72 hours in advance of road games.

#### PRESS ROW

The Kathleen and Tom Elam Center press row has wireless internet access for all working members of the media. Media parking is located behind the loading dock of the Elam Center. There is no charge for parking but a pass must be obtained through the sports information office.

### **ON THE WEB**

A wealth of resources from the UT Martin sports information department can be found at www.UTMSports.com. The site features updated schedules, rosters, player information, scores, statistics and game notes.

### **SKYHAWKS IN PRINT**

The name of our institution is The University of Tennessee at Martin and if abbreviated, should be referred to as UT Martin. The University of Tennessee at Martin should be used as the first reference in a news story. UT Martin should be used in subsequent references and UTM is acceptable in headlines. Tennessee-Martin, UT-Martin, UT or Martin should never be used. The description Skyhawks should be used to represent all UT Martin athletic teams. Hawks should never be used.



### RADIO COVERAGE

The flagship radio station for UT Martin athletics is WCMT 101.3 FM, part of the Thunderbolt Broadcasting network located in Martin. General manager Paul Tinkle has helped provide live courtside broadcasts for UT Martin basketball since 1977.

The "Voice of the Skyhawks" Chris Brinkley (left) returns for his 15th season as play-by-play commentator for men's basketball. Award-winning sports broadcaster Tom Britt (right) also returns for his 35th season, as he provides color analysis for the Skyhawk Sports Network.

# 2015-16 UT MARTIN MEATS GASKETGALL



# 2015-16 ROSTER



## **NUMERICAL**

<u>NoName</u>	Pos	Ht	Wt	Class	Hometown (Previous School)
0Richard Lee	G	6-4	200	So	Ft. Lauderdale, Fla. (Northeast HS)
1 Matthew Butler*	G		185	Jr	Memphis, Tenn. (Rhode Island)
2Jacolby Mobley	G	6-0	160	R-Jr	Starkville, Miss. (Chattanooga)
3 Alex Anderson	G	5-11	180	Sr	Memphis, Tenn. (Itawamba CC)
4Kedar Edwards	F		200	R-Jr	Brooklyn, NY (State Fair CC)
10 Chandler Rowe	F	6-7	205	Jr	Atlanta, Ga. (North Central HS)
11 Terrence Durham	G		195	R-Sr	Memphis, Tenn. (South Plains College)
12 Fatodd Lewis	F		215	R-Fr	Memphis, Tenn. (Raleigh-Egypt HS)
13 Malik Pugh*	G	6-1	165	So	Dyersburg, Tenn. (UNC Wilmington)
21 Malik London	F		190	R-Jr	Jackson Hamlet, NC (Missouri State-West Plains)
25Javier Martinez	F		210	Jr	St. Croix, Virgin Islands (St. Louis Christian Academy)
30 Twymond Howard	F	6-6	210	Sr	Pearl, Miss. (Southwest Mississippi CC)
33 Myles Taylor	F	6-7	235	R-Sr	Little Rock, Ark. (Hall HS)
34James Harrison	G		210	Jr	Houston, Texas (McLennan CC)
41Jalen Variste	G	5-11	165	Jr	Baton Rouge, La. (Western Texas College)
44 Nick Detlev	C	7-2	225	R-Fr	Euclid, Ohio (Andrews Osborne Academy)

\*Will sit out because of NCAA transfer rules

4

Head Coach: Heath Schroyer (Armstrong Atlantic State, 1995), Second Season at UT Martin, Ninth Overall Associate Head Coach: Anthony Stewart (Mount Union, 1993), Second Season Assistant Coach: Jermaine Johnson (US Sports Academy, 2007), Second Season Assistant Coach: John Aiken (Southern Maine, 2008), Second Season Strength Coach/Player Development: DeAndre Walker (Fairmont State, 2004), Second Season Graduate Assistant: Garner Small (Olivet, 2013), Second Season

> PRONUNCIATION GUIDE 4 Kuh-darr Edwards 10 Chandler Row 30 Tuh-mond Howard 41 Jalen Verr-east

# 2015-16 UT MARTIN MEN'S CASKETCALL





Guard • 5-11 • 180 • Senior • Memphis, Tenn. • Itawamba CC

**2014-15:** Emerged as one of the best shooters in the nation, playing in all 34 games while starting 33 games in a row following the season-opener...Led the OVC and ranked third in the nation in three-point field goal percentage (.480)...Also ranked first in the OVC in three-point field goals made (2.8 per game) while ranking third in minutes played (34.9 per game)...Averaged 12.5 points per game, scoring in double-figures in 22 contests...Knocked down 94 three-pointers (fifth-most in a single-season in UT Martin history), hitting at least one in every game and multiple trifectas in 23 games...Shot at a 56.4 percent clip from three-point range over the last 16 games (61-for-108)...Eclipsed the 20-point plateau three times, including a career-best 30 points and career-high seven 3-pointers in the CIT first round win at Northwestern State on March 19...Tallied 23 points (with six 3-pointers) against Morehead State in the OVC Tournament quarterfinals on March 5...Also displayed the ability to convert pressure free throws, making 27 consecutive attempts from the charity stripe from Jan. 22 through March 21, which tied Lester Hudson (2008-09) and

Dee Oldham (2013-14) for the school record...Sank 88.9 percent of his free throw attempts (48-for-54) on the season...Sported an impressive 1.5 assist-to-turnover ratio (66 assists against 43 turnovers).

**BEFORE UTM:** Earned 2013-14 NJCAA second team All-American status after averaging 16.7 points, 4.6 assists, 2.5 rebounds and 1.2 steals per game at Itawamba Community College in Fulton, Miss....Playing for head coach Grant Pate, Anderson helped lead the Indians to a 17-10 record, their first MACJC championship since 2008 and the quarterfinals of the NJCAA Region XXII tournament... Was named the first NJCAA All-American for the Indians since 2008...Had nine 20-plus point games, including a season-high 29 points at Northwest Mississippi Community College on Jan. 13...Handed out a season-best 10 assists (against zero turnovers) against Snead State Community College on Dec. 14...Shot 49.1 percent from the floor, 36.9 percent from beyond the three-point arc and 88.9 percent (sixth in the nation) from the free throw line...Also earned all-region status and was selected to the MACJC All-Star Game...

Played at Jacksonville State University in 2012-13, averaging 6.8 minutes over 25 games as a true freshman...Played at East High School for head coach Sam Bachelor, helping guide the Mustangs to the 2012 AAA state title (the school's first state championship since 1996)...Tallied 12.8 points, 6.5 assists, 2.4 rebounds and 2.4 steals per game during his senior campaign, shooting 52 percent from the field and 48 percent from three-point range...Ranked as one of the top 50 high school players in the state of Tennessee, rounding out his career with over 1,000 points scored to go along with over 500 assists...Averaged 13.3 points and 5.1 assists during his junior season.

**PERSONAL:** Born on Nov. 27, 1993...Son of Earl and Barbara Anderson...Has one brother and one sister... Majoring in health and human performance.

## SINGLE GAME CAREER-HIGHS

5	Points
5	Field Goals
,	Field Goal Attempts
3	<b>3-Pointers Made</b>
,	<b>3-Pointers Attempted</b> 10 at Northwestern State (3-19-15)
5	Free Throws Made
1	Free Throw Attempts7 at Tennessee State (2-26-15)
5	<b>Rebounds</b>
	Assists
ł	Blocked Shots
	Steals
	Minutes Played

<b>CAREER STATS</b>			Total		3-Point		F-Throw	s		Rebo	unds								Scori	ng
Season	gp-gs	min/avg	fg-fga	pct	fg-fga	pct	ft-fta	pct	off	def	tot	avg	pf	fo	ast	to	blk	stl	pts	avg
2014-15	34-33	1187/34.9	141-292	.483	94-196	.480	48-54	.889	11	69	80	2.4	35	0	66	43	0	14	424	12.5
TOTAL	34-33	1187/34.9	141-292	.483	94-196	.480	48-54	.889	11	69	80	2.4	35	0	66	43	0	14	424	12.5

# 2015-16 SKYHAUK MEN'S CASKETCALL



ß



Guard • 6-3 • 195 • R-Senior • Memphis, Tenn. • South Plains College

**2014-15:** Appeared in 29 games off the bench, tallying 7.3 minutes per game...Compiled 21 points, 21 assists, 25 rebounds and eight steals...Logged double-digit minutes in nine contests, including a career-high 19 minutes at Evansville in the CIT semifinals on March 31...Handed out multiple assists in five games, including a career-best four assists in 11 minutes against Eastern Illinois on Jan. 29...Scored a career-high six points in 15 minutes against Champion Baptist on Nov. 20 and added five points in 12 minutes in the OVC Tournament quarterfinals against Morehead State...Had one of his best all-around games in the second round of the CIT, tallying four points, a career-high three rebounds, an assist and a steal in 10 minutes at USC Upstate on March 21.

**2013-14:** Redshirted.

**BEFORE UTM:** Originally signed with TCU out of high school but played two seasons under head coach Steve Green at South Plains College in Levelland, Texas...Helped lead the Texans to a 58-8 record in his two seasons at SPC, including a perfect 36-0 mark and NJCAA national championship during his freshman season...Played in 49 games at SPC...Best game as a sophomore came on Nov. 13 against Temple, when he poured in 17 points, seven rebounds, three steals and two assists...Best game as a freshman came against Frank Phillips College on Feb. 16, when he handed out nine assists... Spent the 2010-11 season at Brehm Preparatory School in Carbondale, Ill. – one of the most prominent prep schools in the nation that also produced former Skyhawk Mike Liabo...Averaged 12.8 points, six assists and five rebounds per game for head coach Aaron Lee...Prior to Brehm Prep, Durham was a three-star recruit by Rivals.com and earned an 85

out of 100 ranking by ESPN.com's recruiting services after a spectacular career at Craigmont High School in Memphis...As a senior, he was a 2010 Commercial Appeal Best of Preps Class AAA selection after leading the Chiefs to a 26-5 record and state ranking as high as No. 6...Was listed as the third-best combo guard prospect in the state of Tennessee and a top sleeper candidate by recruiting guru Rick Bolus.

**PERSONAL:** Born on April 24, 1991...Son of Belinda Durham...Has three siblings...Majoring in criminal justice.

## SINGLE GAME CAREER-HIGHS

Points	
Field Goals	
Field Goal Attempts	
3-Pointers Made	
<b>3-Pointers Attempted</b> 2 (t	wice), last vs. Maryland-Eastern Shore (12-30-14)
Free Throws Made	
Free Throw Attempts	
Rebounds	
Assists	
Blocked Shots	
Steals	
Minutes Played	

<b>CAREER STATS</b>			Total		3-Point		F-Throw	s		Rebo	unds								Scori	ng
Season	gp-gs	min/avg	fg-fga	pct	fg-fga	pct	ft-fta	pct	off	def	tot	avg	pf	fo	ast	to	blk	stl	pts	avg
2014-15 TOTAL	29-0 29-0	213/7.3 213/7.3	6-25 6-25	.240 .240	1-9 1-9	.111 .111	8-13 8-13	.615 .615	3 3	22 22	25 25	0.9 0.9	25 25	0 0	21 21	15 15	1 1	8 8	21 21	0.7 0.7

# 2015-16 UT MARTIN MEN'S CASKETCALL





### Forward • 6-6 • 210 • Senior • Pearl, Miss. • Southwest Mississippi CC

2014-15: Earned a reputation as one of the most skilled frontcourt players in the OVC, earning a spot on the league's All-Newcomer team...Ranked fourth in the conference with 34.8 minutes played per game and eighth in rebounding, hauling in 6.6 boards per contest...Averaged 13.6 points per game, leading the team in scoring six times (including twice in the CIT)...Tied a careerhigh with 23 points (on 9-of-13 shooting) in the quarterfinals of the CIT at Eastern Kentucky on March 25 after scoring 15 points in the second round of the CIT at USC Upstate on March 21... Corralled five double-doubles, three of which occurred in OVC play...Accumulated 17 points and 10 rebounds in the CIT semifinals at Evansville on March 31...Poured in 21 of his career-best 23 points in the second half to help the Skyhawks erase a 19-point second half deficit to win at Arkansas State on Nov. 17...Added two more 20-plus point games in conference play (22 points against Eastern Illinois on Jan. 29, 21 points at Southeast Missouri on Feb. 12)... Grabbed a careerhigh 13 rebounds and had the game-winning tip-in layup with 3.7 seconds left in overtime to cap off a 75-73 victory at Eastern Illinois on Feb. 19...Brought home three adidas OVC Newcomer of

the Week awards...Led the team in free throws made (106) and free throws attempted (148).

BEFORE UTM: Was named a 2013-14 NJCAA honorable mention All-American after averaging team-highs of 15.8 points and 9.8 rebounds at Southwest Mississippi Community College in Summit, Miss....Playing for head coach Casey Carter, he started in all 25 games, shooting 44 percent from the floor...Also averaged 1.4 assists, 1.4 steals and 0.7 blocks per game...Eclipsed 20 points on eight different occasions while notching 14 double-doubles...Scored a season-high 30 points against Holmes Community College on Dec. 5...Was also named all-region and first-team all-state while garnering Most Valuable Player honors after scoring a game-high 20 points in the MACJC All-Star Game...Began his collegiate career at the University of Texas-El Paso, where he played in 12 games and averaged 5.6 minutes per game as a true freshman in 2012-13... Was a 2012 Parade All-American and ranked as a four-star recruit, No. 14 small forward in the country and No. 69 overall ranked player by Rivals.com following a stellar prep career at Pearl High School... Averaged 25 points, 12 rebounds, three assists, two blocks and 1.5 steals per game while guiding Pearl to a 27-4 record as a senior...

Shot 56 percent from the field, 38 percent from beyond the three-point arc and 72 percent from the free throw line... Had season-highs of 39 points against Clinton High School and 19 rebounds against Canton High School...Was a firstteam all-state and all-metro player while being named a finalist for Mississippi Mr. Basketball and Gatorade Player of the Year...Was one of the Clarion Ledger's "Dirty Dozen" as one of the top 12 players in the state of Mississippi...Averaged 23 points, 12 rebounds, three assists, 1.5 steals and 1.3 blocks as a junior, earning second team all-state accolades...Shot 58 percent from the floor and 39 percent from three-point range as a junior.

PERSONAL: Born on Sept. 25, 1992...Son of Twymond Davis and Lapranda Jenkins...Has three brothers...Majoring in interdisciplinary studies.

## SINGLE GAME CAREER-HIGHS 23 (twice) last at Eastern Kentucky (3-25-15)

ſ	Points
	Field Goals
	Field Goal Attempts15 (twice), last at Evansville (3-31-15)
	<b>3-Pointers Made</b>
	3-Pointers Attempted 5 at Nebraska (11-28-14)
	Free Throws Made 10 vs. Eastern Illinois (1-29-15)
	Free Throw Attempts14 vs. Southeast Missouri (1-24-15)
	Rebounds
	Assists
	Blocked Shots
	Steals
	Minutes Played

<b>CAREER STATS</b>			Total		3-Point		F-Throw	s		Rebo	unds								Scori	ng
Season	gp-gs	min/avg	fg-fga	pct	fg-fga	pct	ft-fta	pct	off	def	tot	avg	pf	fo	ast	to	blk	stl	pts	avg
2014-15 TOTAL		1182/34.8 1182/34.8	167-351 167-351	.476 .476	21-61 21-61	.344 .344	106-148 106-148	.716 .716	62 62	161 161	223 223	6.6 6.6	85 85	3 3	58 58	61 61	20 20	29 29	461 461	13.6 13.6

# 2015-16 SKYHAUK MEN'S BASKETBALL





### Forward • 6-7 • 235 • R-Senior • Little Rock, Ark. • Hall HS

**2014-15:** Started in the first seven games before reaggravating a knee injury that caused him to miss the remainder of the season and result in a medical redshirt...Ranked second in the OVC in field goal percentage (.735, 25-for-34), seventh in free throw percentage (.800, 28-for-35) and 10th in rebounding (6.0 per game) at the time of the injury...Averaged 11.1 points per game and scored in double figures in four games, including a season-high 18 points on 7-for-7 shooting in only 14 minutes against Champion Baptist on Nov. 20...Had three games with nine or more rebounds, including a season-high 11 boards in the season-opener at Marquette on Nov. 14.

**2013-14:** Bounced back strong after missing the first three games of the season because of a knee injury suffered during his junior year, starting in 21 out of his 28 games played...Was named to the All-OVC second team by College Sports Madness...Led the team in scoring (14.6 points per game), field goals made (144), rebounding (6.3 per game) and blocked shots (1.0 per game)...Ranked seventh in the OVC in blocks and eighth in the league in rebounding...Scored double-figures in 22 games, eclipsing the 20-point mark on four different occasions...Led the team in scoring 12 times, including a career-high 34 points (to go along with 11 rebounds) against Southeastern Louisiana on Dec. 21...Scored 25 points (10-for-12 shooting) in 24 minutes against Tennessee State on Jan. 13...Became the 17th member of the UT Martin 1,000 career point club, accomplishing the feat against Northern Kentucky on Dec. 7...Had four double-doubles on the season, leading the team in rebounds 15 times...Tied a career-high with 14 rebounds at Austin Peay on Jan. 2...Went a perfect 2-for-2 from three-point range in three different games...Had six multi-block games, including a career-high seven swats against Jackson State on Nov. 24...The seven blocks were the most by a UT Martin player since 2002 and the most by an OVC player since current Denver Nuggets star Kenneth Faried accomplished the feat for Morehead State in 2011.

**2012-13:** Established himself as one of the most dominant post forces in the OVC, starting in 28 out of 29 games before suffering a season-ending knee injury in the regular season finale at Austin Peay on March 2...Ranked sixth in the OVC in scoring (16.2 points per game) and in rebounding (7.2 per game)...Scored in double-figures in 27 games, including eight 20-point games...Led the team in scoring 15 times...Scored a season-best 25 points at Tennessee State on Jan. 10...Accumulated six double-doubles, including back-to-back 14 rebound games against OVC rivals SIU Edwardsville (Jan. 26) and Eastern Kentucky (Jan. 31)...Shot 47 percent from the floor (158-for-336) and demonstrated the ability to extend his range, sinking 10 of his 31 three-point attempts (.323)...Made and shot more than double the free throw attempts than any other Skyhawk (145-for-194, 74.7 percent), tallying eight games with double-digit attempts from the charity stripe...Had multiple-assists in seven games, including a career-best three assists against Austin Peay on Jan. 5...Blocked a shot in 11 games, including a trio of multi-block games...Had six multi-steal games, including a career-high four-steal effort against Jacksonville State on Dec. 31.

**2011-12:** Capped off a remarkable debut season with an OVC Freshman of the Year and All-Newcomer selections...Was just the third Skyhawk in program history to capture the league's Freshman of the Year honor...Led all OVC freshmen in scoring (13.7 points per game), rebounds per game (5.2) and blocks per game (0.8)...Played in 28 games while making 27 starts, shooting 49 percent from the field in 24.4 minutes per game...Was one of the league's best scoring threats on the block, leading the Skyhawks in scoring nine times...Reached double-figures in the scoring column in 21 games, including 11 straight and 17 of 19 to close out the season...Tallied 20 points or more on five different occasions, including a career-best 31 points in 31 minutes in an overtime victory at Kennesaw State on Feb. 14...Demonstrated the ability to extend his shooting range, as he drilled a pair of three-pointers at nationally-ranked Mississippi State on Nov. 25...Collected four double-doubles (at Ohio, at

ranked Mississippi State on Nov. 25...Collected four double-doubles (at Ohio, at UAB, at Eastern Kentucky and at home against Eastern Illinois) and led the team in rebounding in 10 games...Led the team in free throws made (125) and free throws attempted (167)...In his last three games of the season, he knocked down 94.2 percent of his attempts from the charity stripe (33-for-35, including a career-best 14-of-15 showing against Eastern Illinois on Feb. 11)...Was named OVC Freshman of the Week five times (Nov. 21, Dec. 12, Dec. 19, Dec. 26 and Feb. 6).

**BEFORE UTM:** Led Hall High School in Little Rock, Ark. to back-to-back state championships and was one point shy of winning three consecutive tiles...In fact, Taylor played in the state finals in all four years of high school (three at Hall, one at Lonoke High School) and finished with a 78-13 record in his three seasons at Hall... Prepping under head coach Jon Coleman, Taylor stuffed the statsheet to the tune of 14 points, six rebounds, five steals and a block in the 2011 state tile game - a 51-44 victory over West Memphis...Overall, he averaged 13.2 points, 7.8 rebounds, 2.1 steals, 1.7 assists and 1.6 blocks per game while shooting 54 percent from the field and 75 percent from the charity stripe during his senior campaign...Was ranked by ESPN.com as the 10th best prospect in the state of Arkansas and third best power forward in the state and is a 77 on ESPN's scale of 100.

**PERSONAL:** Born on Nov. 17, 1992...Son of the late Michael Taylor and Gina Taylor...Has three siblings, Dominique Rice, Michael Taylor and Tequilla Rice... Majoring in interdisciplinary studies.

## SINGLE GAME CAREER-HIGHS

Points	
Field Goals 1	1 (twice), last vs. Southeastern Louisiana (12-21-13)
Field Goal Attempts	
3-Pointers Made	
3-Pointers Attempted	
Free Throws Made	
Free Throw Attempts.	
Rebounds	
Assists	
Blocked Shots	
Steals	
Minutes Played	

CAR	EER ST/	ATS	Total	3-Point		F-Throw	Rebounds										Scoring			
Season	gp-gs	min/avg	fg-fga	pct	fg-fga	pct	ft-fta	pct	off	def	tot	avg	pf	fo	ast	to	blk	stl	pts	avg
2011-12	28-27	683/24.4	128-261	.490	3-16	.188	125-167	.749	59	87	146	5.2	87	3	22	47	21	20	384	13.7
2012-13	29-28	806/27.8	158-336	.470	10-31	.323	145-194	.747	78	131	209	7.2	110	9	21	60	14	25	471	16.2
2013-14	28-21	705/25.2	144-283	.509	8-25	.320	113-153	.739	66	111	177	6.3	93	3	16	42	27	27	409	14.6
2014-15	7-7	142/20.3	25-34	.735	0-1	.000	28-35	.800	12	30	42	6.0	23	1	7	12	3	3	78	11.1
TOTAL	92-83	2336/25.4	455-914	.498	21-73	.288	411-549	.749	215	359	574	6.2	313	16	66	161	65	75	1342	14.6

# 2015-16 UT MARTIN MET'S CASKETCALL

PLAYER BIUS





Forward • 6-7 • 210 • Junior • St. Croix, Virgin Islands • St. Louis Christian Academy

**2014-15:** Appeared in 33 games, earning the starting nod in 15 contests...Led the regulars with a .703 field goal percentage (78-for-111) while tallying 5.7 points and 3.8 rebounds per game...Saw his minutes increase midway through the season, scoring in double-figures on four different occasions...Poured in a career-best 17 points (6-of-6 shooting, 5-for-6 from the free throw line) to go along with eight rebounds in a career-high 35 minutes in the regular season matchup against Eastern Kentucky on Jan. 8...Made all seven of his field goal attempts for 14 points while adding seven rebounds in 20 minutes off the bench in the CIT first round win at Northwestern State on March 19...Also came up big in the CIT quarterfinals at Eastern Kentucky, scoring 11 points (on 5-for-5 shooting) with seven rebounds in 24 minutes off the bench on March 25...Was a perfect 12-for-12 from the field in a four-game span against OVC opposition from Jan. 24 through Feb. 5...Pulled down a career-high 10 rebounds while adding nine points in 27 minutes against Presbyterian on Dec. 20...Was also a reliable free throw shooter, canning 75.6 percent (31-for-41) of his attempts from the charity stripe.

**2013-14:** Made an immediate impact as a true freshman, starting in 13 games (including the season's first 10 games) while playing in 26 overall...Averaged 3.6 points and 2.7 rebounds per game while shooting a team-best .623 from the floor (38-for-61)...Shot 88.9 percent from the free throw line in OVC play (8-for-9)...Led the team in rebounding four times, including a career-high eight at UNLV on Nov. 30...Best game of the season came at Florida State on Nov. 17, when he scored a career-high 13 points (6-for-7 shooting) to go along with seven rebounds in 23 minutes...Also reached double-figures in the scoring column against Tennessee Tech (10 points, along with seven rebounds) on Feb. 20.

**BEFORE UTM:** Made a name for himself after a dominant senior season at St. Louis Christian Academy under head coach Casey Autenrieth... Helped the Cougars to a consistent top-five ranking for small schools by the St. Louis Post-Dispatch...Despite the fact that St. Louis Christian is an affiliate school that cannot participate in the MSHSAA state tournament, Martinez turned heads around the St. Louis metro area with his eye-popping performances throughout the season...Was named MVP of the Borgia Thanksgiving Tournament after averaging 23.0 points and 12.3 rebounds in three games, including a 28 point, 16 rebound performance in the championship over Washington...Was also named to the all-tournament squad after posting averages of 24.3 points and 13.5 rebounds over four games in the Neosho Holiday Classic, which featured

all-tournament squad after posting averages of 24.3 points and 13 several nationally touted programs...Piled up 30 points and 18 rebounds against Pierce City, 28 points and 14 rebounds against Ruskin, 28 points and 14 rebounds against Memphis Sheffield and 11 points, eight rebounds against national power Sunrise Christian in the title game of the tournament...As a teenager, the scrappy Martinez earned invaluable experience playing for the U.S. Virgin Islands U18 National Team...Was one of the team's best players in the 2010 Tournament of the Americas, where he squared off against future NBA stars Kyrie Irving and Austin Rivers in the tournament opener...Ranked third on the team with 6.2 rebounds per game in the five-game tournament, while his best game came against Mexico (13 points on 6-of-8 shooting, seven rebounds in 22 minutes) on June 30.

**PERSONAL:** Born on July 16, 1993...Son of Humberto Martinez, Jr. and Gumercinda Lopez...Majoring in engineering and natural sciences.

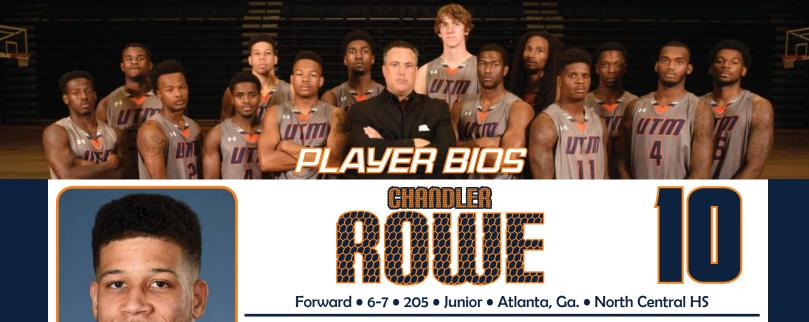
## SINGLE GAME CAREER-HIGHS

q

Points	
Field Goals	7 at Northwestern State (3-19-15)
Field Goal Attempts	7 (3 times), last at Northwestern State (3-19-15)
3-Pointers Made	None
3-Pointers Attempted	None
Free Throws Made	
Free Throw Attempts	6 (twice), last vs. Eastern Kentucky (1-8-15)
Rebounds	
Assists	
Blocked Shots	2 (4 times), last vs. SIU Edwardsville (2-7-15)
Steals	
Minutes Played	

CARE	ER STA	TS	Total		3-Point		F-Throw	s		Rebo	ounds								Scori	ng
Season	gp-gs	min/avg	fg-fga	pct	fg-fga	pct	ft-fta	pct	off	def	tot	avg	pf	fo	ast	to	blk	stl	pts	avg
2013-14	26-13	306/11.8	38-61	.623	0-0	.000	17-25	.680	34	36	70	2.7	41	0	4	10	7	5	93	3.6
2014-15	33-15	514/15.6	78-111	.703	0-0	.000	31-41	.756	59	67	126	3.8	67	3	6	18	6	8	187	5.7
TOTAL	59-28	820/13.9	116-172	.674	0-0	.000	48-66	.727	93	103	196	3.3	108	3	10	28	13	13	280	4.7

# 2015-16 SKMHAWK MET'S CASKETCALL



**2014-15:** Brought energy and hustle while playing in all 34 games...Averaged 10.5 minutes per game while logging seven starts (all four of the CIT postseason games in addition to three in OVC play)...Saw increased playing time midway through the OVC season, as five of his 20-plus minute performances came in a six-game stretch from Jan. 29 through Feb. 12...Tied a career-high with six rebounds in a career-high 25 minutes in the CIT first round at Northwestern State on March 19...Was one of the team's top rebounders, averaging 4.8 boards in only 19.4 minutes per game in a five-game span in the middle of OVC play...Scored at least four points on seven different occasions, including a career-best six points against Crowley's Ridge (Jan. 1) and at Eastern Illinois (Feb. 19)...Had a key bucket to extend UT Martin's lead from one to three points with 25 seconds left in a 64-59 home win over SIU Edwardsville on Feb. 7...Had one of his best all-around games

in the CIT quarterfinal win at Eastern Kentucky on March 25, tallying four points, five rebounds, a career-high four assists and a steal in 18 minutes.

**2013-14:** Was one of the team's first big men off the bench as a true freshman, playing in 28 games while making two starts (back-to-back OVC games against Southeast Missouri and Tennessee Tech)...Averaged 6.5 minutes per game, successfully converting half of his field goal attempts (9-for-18)...Logged a season-high 15 minutes in the season-opener at Wyoming, pulling down a team-high four rebounds - the first of seven multi-rebound performances on the season...Scored a career-high four points at SIU Edwardsville (Feb. 8) and against Murray State (Feb. 27)...Blocked a pair of shots in just eight minutes at Arkansas State on Nov. 13.

**BEFORE UTM:** Attended North Central High School in Indianapolis, Ind., where he played under head coach Doug Mitchell...Helped lead the Panthers to a 16-6 record and No. 7 Indiana state ranking during his senior campaign...Was named a "Diamond in the Rough" by coach Tony Thompson's Prospects on the Rize list...Helped guide the Panthers to an 82-19 record in his three-year prep career.

110

**PERSONAL:** Born on Feb. 10, 1995...Son of Vequin and Nicole Rowe...Majoring in management.

## SINGLE GAME CAREER-HIGHS

Points	
Field Goals	2 (7 times), last at Eastern Kentucky (3-25-15)
Field Goal Attempts	
3-Pointers Made	1 vs. Maryland-Eastern Shore (12-30-14)
3-Pointers Attempted	1 vs. Maryland-Eastern Shore (12-30-14)
Free Throws Made	
Free Throw Attempts	5 at Southeast Missouri (2-12-15)
Rebounds	6 (twice), last at Northwestern State (3-19-15)
Assists	
Blocked Shots	2 (twice), last vs. SIU Edwardsville (2-7-15)
Steals	2 (4 times), last at Eastern Illinois (2-19-15)
Minutes Played	

CARE	ER STA	TS	Total		3-Point	t	F-Throw	s		Rebo	unds								Scori	ng
Season	gp-gs	min/avg	fg-fga	pct	fg-fga	pct	ft-fta	pct	off	def	tot	avg	pf	fo	ast	to	blk	stl	pts	avg
2013-14	28-2	183/6.5	9-18	.500	0-0	.000	5-9	.556	9	14	23	0.8	57	2	5	8	7	7	23	0.8
2014-15	34-7	357/10.5	17-43	.395	1-1	1.000	18-27	.667	29	41	70	2.1	69	6	13	18	6	10	53	1.6
TOTAL	62-9	540/8.7	26-61	.426	1-1	1.000	23-36	.639	38	55	93	1.5	126	8	18	26	13	17	76	1.2

# 2015-16 UT MARTIN MEATS GASKETCALL





Guard • 6-4 • 200 • Sophomore • Ft. Lauderdale, Fla. • Northeast HS

**2014-15:** Logged valuable minutes as a true freshman, appearing in 25 contests overall... Played in each of the final 13 OVC games of the season, playing at least 15 minutes in five of those games...Scored 44 points in 184 minutes, shooting 47.1 percent (16-for-34) from the field with a 47.6 percent accuracy from three-point range (10-of-21)...Began his collegiate career with 13 points on 5-for-5 shooting (including a trio of three-pointers) in 12 minutes against Champion Baptist on Nov. 20...Accumulated 12 points in a careerhigh 20 minutes against SIU Edwardsville on Feb. 7.

**BEFORE UTM:** Ranked as a three-star recruit and 51st best shooting guard prospect in the nation by ESPN...Averaged 19 points per game last season at Northeast High School for head coach Darrance Gillion... Helped Blanche Ely High School win Florida's Class 7A state title during his junior campaign in 2012-13...Averaged 17 points, four rebounds and three assists per game for a Tigers team that went 27-1 and earned a top-10 national ranking under head coach Melvin Randall...Earned all-tournament honors at the prestigious Chick-fil-A Classic...Was named a top-five player in basketball hotbed Broward County while also earning second team all-state and all-county accolades... Spent his first two seasons of high school back at Northeast High School, averaging 16 points, six rebounds and four

assists per game as a sophomore under head coach Gerald Gillion...Averaged 18 points, four rebounds and five assists per game as a freshman.

**PERSONAL:** Born on April 21, 1995...Son of Richard Lee, Jr. and Camille Lee...Has one younger sibling, Cabria...Mother Camille ran track and field at the University of Georgia from 1989-92...Majoring in business and global affairs.

## SINGLE GAME CAREER-HIGHS

Points	
Field Goals	
Field Goal Attempts	
3-Pointers Made	
3-Pointers Attempted	
Free Throws Made	
Free Throw Attempts	
Rebounds	2 at SIU Edwardsville (2-21-15)
Assists	1 (twice), last at Eastern Kentucky (3-25-15)
Blocked Shots	None
Steals	1 (twice), last vs. Murray State (2-28-15)
Minutes Played	

CARE	ER STA	TE	Total		3-Point		F-Throw	s		Rebo	unds								Scori	ng
Season	gp-gs	min/avg	fg-fga	pct	fg-fga	pct	ft-fta	pct	off	def	tot	avg	pf	fo	ast	to	blk	stl	pts	avg
2014-15 TOTAL	25-0 25-0	184/7.4 184/7.4	16-34 16-34	.471 .471	10-21 10-21	.476 .476	2-3 2-3	.667 .667	4 4	8 8	12 12	0.5 0.5	15 15	0 0	2 2	4 4	0 0	2 2	44 44	1.8 1.8

# 2015-16 SKYHAUK MEN'S CASKETCALL






Center • 7-2 • 225 • R-Freshman • Euclid, Ohio • Andrews Osborne Academy

2014-15: Redshirted.

**BEFORE UTM:** Is the tallest player in UT Martin history, passing 7-footer Ned Rolsma (2000-02)...Detlev became the first boys basketball player at Andrews Osborne to reach the 1,000 point club in 2013-14...Also became the first player in school history to be crowned an All-Ohio selection, as he was named third team all-state...Averaged 19.5 points, 14 rebounds and six blocks per game as a senior under head coach Nate Barnes, helping guide Andrews Osborne to 23 victories and the Lake Effect Conference title... Had nine games of 20-plus points, four games of 20-plus rebounds and eight games of

at least eight blocks during his senior season...Posted season-highs with 37 points and 25 rebounds at Hearts for Jesus High School on Dec. 12 and swatted away a season-best 13 blocks against Cleveland Horizon Science Academy on Jan. 14...After the season, he was selected to participate in the News-Herald Classic, where he scored 10 points with seven rebounds and four blocks against fellow Ohio prep all-stars.

PERSONAL: Born on Aug. 15, 1995...Son of Marcia Wallace-Detlev and Rich Bloor...Majoring in international studies.



Helped lead the Rams to a 23-10 record and an N11 appearance in 2014-15...Played in 20 games as a sophomore, tallying 33 points, 15 rebounds, six assists and two steals in 147 minutes...Led the team with a .350 three-point field goal percentage (7-for-20)...Scored a career-high 12 points in only 17 minutes in the season-opener against Pace on Nov. 14...Saw playing time in 23 games as a true freshman in 2013-14, accumulating 27 points, eight rebounds, six assists and two steals in 133 minutes...Ranked second on the team with a .368 three-point field goal percentage (7-for-19)...Logged a career-high 20 minutes at Brown on Jan. 2...Prepped at Memphis East High School, where he was identified as one of the top 50 shooting guard prospects in the nation by ESPN.com...Posted a line of 14.6 points, 2.8 rebounds and 2.0 assists per game as a senior despite the fact he had a nagging ankle injury throughout the season...Helped guide the Mustangs to the 2012 Tennessee Class AAA state championship and a 17-8 record as a junior, pouring in 20 points

3

on 8-of-11 shooting (including four 3-pointers) in the finals against Memphis Central High School...Earned a spot on the Memphis Commercial Appeal's "Best of the Preps" Class AAA list.

PERSONAL: Born on March 2, 1995...Son of Brenda Pryor...Has one brother, Darrelle...Majoring in family and consumer science.



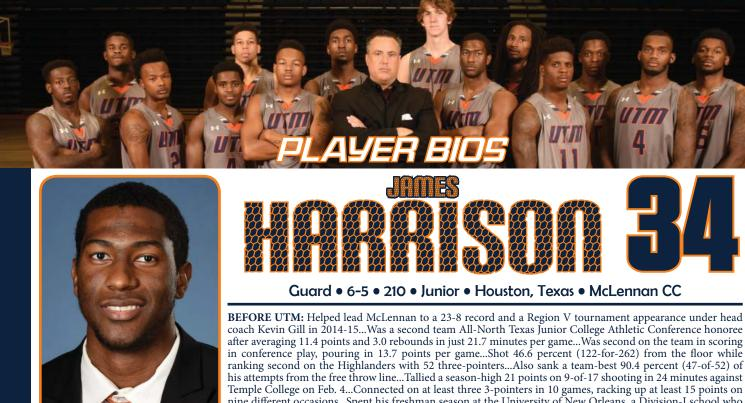


**BEFORE UTM:** Was a dominant force for head coach Kevin Thomas at State Fair Community College in Sedalia, Mo., where he helped the Roadrunners post a 26-7 record, a District IV championship and second round appearance in the NJCAA Tournament in 2013-14...Averaged 16.8 points, 7.7 rebounds and 2.6 assists per game while shooting 49 percent (171-for-349) from the floor and 46.5 percent (60-of-129) from three-point range...Had 10 games of at least 20 points, including a pair of 30-point efforts...Tossed in a career-high 33 points (on 14-of-18 shooting) in a win over Kankakee on Nov. 8...Ended the season shooting a sizzling 58.8 percent (20-for-34) from three-point land in his final five contests...Accumulated seven double-doubles, including a near triple-double (24 points, 14 rebounds and a career-best eight assists) in a win over Missouri State-West Plains on Jan. 22...Pulled down a career-best 17 rebounds against Lake Land on Nov. 29...Originally began his collegiate career at LIU Brooklyn, sitting out his freshman season...Was a highly ranked prospect out of West Oaks Academy in Orlando, Fla., where he played for head

coach Tony Atkins...Received an overall ranking of 85 by 247Sports.com and was named the 17th best player in the state of Florida during his senior season...Helped lead the Flame to the No. 1 ranking in the state of Florida as a senior...Earned all-state first team independent accolades by the Orlando Sentinel during both his senior and junior campaigns.

PERSONAL: Born on Jan. 20, 1993...Son of Francine Edwards...Majoring in interdisciplinary studies.

## **2015-16 SKYHAUK MEN'S CASKETCALL**



after averaging 11.4 points and 3.0 rebounds in just 21.7 minutes per game...Was second on the team in scoring in conference play, pouring in 13.7 points per game...Shot 46.6 percent (122-for-262) from the floor while ranking second on the Highlanders with 52 three-pointers...Also sank a team-best 90.4 percent (47-of-52) of his attempts from the free throw line...Tallied a season-high 21 points on 9-of-17 shooting in 24 minutes against Temple College on Feb. 4...Connected on at least three 3-pointers in 10 games, racking up at least 15 points on nine different occasions...Spent his freshman season at the University of New Orleans, a Division-I school who competes in the Southland Conference...Playing for head coach Mark Slessinger, he played in 23 games and logged two starts, averaging 4.7 points in 12.0 minutes per game...Shot an even 50 percent from the floor (38for-76), including a 44.4 percent clip (24-for-54) from three-point range...Concluded his freshman campaign by making at least one 3-pointer in the last 11 games of the season...Cracked double-figures in the scoring column in three different games, including a team-best 17 points on 6-of-9 shooting at Lamar on March 6, 2014...Was a standout at Westfield High School under head coach Van Price...Averaged 15 points, 4.5 rebounds and 1.2 steals per game as a senior, earning all-region, all-district and district co-MVP accolades with teammate

Wesley Iwundu, who is currently playing at Kansas State...Helped the Mustangs finished the 2012-13 campaign with a 31-7 overall record (including an unblemished 16-0 mark in District 13-5A) while advancing to the regional semifinals...Was tabbed as the No. 26 senior in the Houston area while RCSSports.com ranked him as the 70th best prospect in Texas...Successful senior campaign followed a junior season where he compiled 15 points and four rebounds per contest while also earning first team all-district honors for a WHS squad that finished 26-11 overall.

PERSONAL: Born on Feb. 13, 1995...Son of James and Ethel Harrison...Majoring in economics.





Forward • 6-8 • 190 • R-Junior • Jackson Hamlet, NC • Missouri State-West Plains

**BEFORE UTM:** Was a standout performer for head coach Yancey Walker at Missouri State-West Plains...Was part of a Grizzlies squad that went 18-13 during his sophomore season in 2013-14... Played in 24 games as a sophomore, averaging 4.5 points and 5.9 rebounds in 21.8 minutes per outing... Shot 53.2 percent (42-for-79) from the floor and swatted away a team-high 53 blocks (2.2 per game)... Had two double-doubles, including an impressive 19 points (career-high) and 15 rebounds in a win over Columbia State on Jan. 3...Snared a career-best 16 rebounds in the victory over Marshalltown on Nov. 15...Accounted for 15 multi-block games, including a five-game stretch in midseason where he turned away 25 total blocks...Helped the Grizzlies to a 22-10 mark and a Region 16 regular season championship as a freshman in 2012-13...Saw time in 26 games, averaging 5.3 points, 5.1 rebounds and 1.2 blocks in 15.1 minutes per contest...Shot a sizzling 58.3 percent (60-for-103) from the field...Had a double-double (11 points, season-high 13 rebounds) at Dodge City on Dec. 15...Scored a season-high 13 points in just 21 minutes in the win over Quakerdale Prep on Jan. 25...Boasted eight multi-block performances, including a season-best six swats against Des Moines Area on Nov. 9...Was named MVP

of the 2012 Holiday Inn Express Grizzly Tip-Off Classic, shooting 85.7 percent from the floor with 15 rebounds in two games...Attended Chillicothe High School in Chillicothe, Ohio, where he was a three-time MVP...Was a two-time all-state performer and was also named all-conference and all-district four times apiece...Set the CHS school record for blocked shots.

PERSONAL: Born on Oct. 21, 1992...Son of Michael London and Laoma Brown-Watson...Majoring in interdisciplinary studies.

# 2015-16 UT MARTIN MEATS BASKETBALL





Guard • 6-0 • 160 • R-Junior • Starkville, Miss. • Chattanooga

**BEFORE UTM:** Transfers from Chattanooga, where he was a member of the Mocs program but did not officially play... Was a two-year standout at East Mississippi Community College, where he played for head coach Mark White...Helped guide the Lions to a 20-7 overall record as a sophomore in 2013-14, averaging a team-high 16.5 points to go along with 3.1 rebounds and 2.9 assists per outing...Shot 44.9 percent (137-for-305) from the field, 33.1 percent (47-for-142) from three-point range and 73.6 percent (109-for-148) from the free throw line...Had nine games of at least 20 points, including a season-high 26 points in the win over East Central on Nov. 14...Accounted for a dozen games with multiple threepointers, sinking five treys in games at Mississippi Delta (Jan. 13) and at Itawamba (Feb. 27)...Nearly posted a triple-double at Itawamba on Jan. 21, tallying nine points and career-highs of nine rebounds and nine assists...Made a game-winning layup at the buzzer to give the Lions a 69-68 win over Mississippi Gulf Coast in the NJCAA Region 23 quarterfinals on March 6...Earned All-Region 23 status and a spot on the All-Region 23 Tournament team...Led EMCC to a 20-8 mark as a true freshman, averaging 13.6 points, 3.0 rebounds, 2.4 assists and 1.3 steals per game...Was responsible for six games of at least 20 points, including a career-best 35 points (on 15-for-28 shooting)...Made at least two 3-pointers on 13 different occasions, including season-highs of five 3-pointers at Baton Rouge (Dec. 10) and against Itawamba (Jan. 22)...Was named to the All-Region 23 team...Prepped at Starkville High School under head coach Greg Carter, where he was ranked No. 5 in the state of Mississippi and was the No. 54 ranked point guard in the nation by ESPN.com...Scored 25 first-half points on

his way to a career-high 35 points against Aberdeen during his senior season...Helped the Yellow Jackets to an appearance in the Class 6A North state tournament as a junior, when he averaged 19 points and six assists a game...Season-high in points during his junior campaign was a 31-point effort against DeSoto Central...Was named to the Clarion Ledger Boys "Dandy Dozen" team heading into his senior season...Played in the Mississippi High School All-Star Game in the summer after his junior year...Averaged 11.4 points, 4.6 assists and 1.6 steals per game as the Yellow Jackets won the Class 6A state championship during his sophomore season.

PERSONAL: Born on Dec. 28, 1992...Son of Michael Mobley and Rhonda Howard...Majoring in criminal justice.





Guard • 5-11 • 165 • Junior • Baton Rouge, La. • Western Texas College

**BEFORE UTM:** Played for head coach Larren Silver at Western Texas College...Led the Westerners in assists (4.1 per game), assist-to-turnover ratio (1.9) and steals (1.7 per game) while ranking second on the squad in scoring with 9.4 points per game...Led WTC in scoring during conference play (11.1 points per game)...Also pulled down 3.9 rebounds per contest...Cracked double-figures in 10 games, including a pair of 20-plus point outings...Went off for 21 points twice in the span of three games (at Odessa on Feb. 9 and against Clarendon on Feb. 19) in the latter stages of the season...Generated a career-high nine assists at Southwest on Nov. 14 and again against New Mexico JC on Feb. 5...Recorded a career-best eight rebounds against Howard on Jan. 27...Had 12 multi-steal games, including a career-high six swipes in the win at Frank Phillips on Jan. 22... Spent the 2013-14 season at Garden City Community College, helping the Busters go 21-9-1...Led GCCC in games started (27), minutes played (29.8 per game), assists (4.0 per game) and steals (1.2 per game) as a true freshman...Also posted averages of 7.7 points and 3.5 rebounds per game...Upped his scoring average to 10.2 points per game against conference opponents...Accounted for a dozen double-digit scoring games, including a season-best 18 points to go along with a season-high seven rebounds against North Platte on Nov. 9...Handed out four or more assists in 20 different contests, including a season-high six assists on four

separate occasions...Prepped at Glen Oaks High School, where he played for head coach Harvey Adger...Poured in 21 points in the second round of the state playoffs against Iowa during his senior year...Racked up a team-high 22 points in the LHSAA Class 3A quarterfinals against Bossier...Was an All-District 6-3A first team selection in back-to-back years (2012-13).

PERSONAL: Born on Feb. 17, 1995...Son of William James Variste and Carrie Brown...Majoring in engineering and natural sciences.

# 2015-16 SKYHOUK MET'S CASKETCALL



**BEFORE UTM**: Saw action in 27 games last season at UNC willington under head coach Kevin Keatts, as the Seahawks posted an 18-14 overall record with a 13-7 mark in Colonial Athletic Association play on their way to an appearance in the CollegeInsider.com Postseason Tournament...Averaged 2.8 points and 1.1 assists while shooting 45 percent from the floor (31-for-69) in 9.3 minutes per contest...Cracked double-figures in scoring three times, including career-highs of 16 points (8-for-10 shooting), six assists and three steals in 21 minutes at VMI on Nov. 22...Also tallied 11 points on 5-of-5 shooting with six assists in 21 minutes against St. Andrews on Dec. 3 and scored 10 points in 19 minutes at Minnesota on Dec. 27...Averaged 20 points, four rebounds, five assists and three steals during his senior campaign at Dyer County High School under head coach Derek McCord, concluding his career with 1,003 points...The Choctaws finished 23-7 and advanced to the Class AAA Sectionals during Pugh's senior season...Also had an impressive performance in the Penny Hardaway Hoopfest, pouring in a combined 64 points in two games – 33 points against traditional national power Chicago Simeon and 31 points against Harrisburg – on his way to Most Valuable Player honors at the event...Also scored 37 points in the Class AAA sectional playoff game against nationally-ranked Hamilton

High School...His successful senior season came after he helped guide the Choctaws to the state championship game as a junior in 2012-13...Earned TSSAA All-Tournament honors after scoring a team-best 13 points in the state finals against Southwind as DCHS wrapped up its season with a 31-4 record.

PERSONAL: Born on July 30, 1996...Son of George and Tammy Pugh...Majoring in performance arts.



Forward • 6-8 • 215 • R-Freshman • Memphis, Tenn. • Raleigh-Egypt HS

2014-15: Redshirted.

**BEFORE UTM:** Averaged 23.8 points and 14 rebounds per game on his way to first team Class AA all-state honors at Raleigh-Egypt High School, where he played for head coach Duane Stokes...Went off for 50 points in a November win over Cordova High School...Was a two-time Commercial Appeal "Best of the Preps" honoree...Named in the preseason as a top-12 player in the state of Tennessee by recruiting guru Rick Bolus and was one of Tennessee's McDonald's All-American nominees...Was one of 120 of the nation's top high school basketball players selected to participate in the 2013 Reebok Breakout Classic in Philadelphia, Pa.

PERSONAL: Born on May 17, 1996...Son of Marnita Lewis...Majoring in interdisciplinary studies.

# 2015-16 UT MAATIN MEA'S BASKETBALL



# HEAD COACH HEATH SCHROYER



Leading UT Martin to an unprecedented era of success is Heath Schroyer, who was introduced as the program's ninth head men's basketball coach in program history on March 20, 2014.

In his debut season at UT Martin, Schroyer was at the forefront of one of the most successful seasons in school history in 2014-15, as the Skyhawks finished one win shy (21) of the school record. UT Martin's 13-win increase from the previous season was tied for the fourth-best improvement in the nation as the Skyhawks led all of Division-I with 12 road victories, which was a school record.

UT Martin notched the first three postseason victories in the program's Division-I history (since 1992), advancing all the way to the Final Four of the CollegeInsider.com Postseason Tournament. Out of 345 Division-I members, the Skyhawks were one of the final 14 teams alive in the hunt for a postseason championship.

After guiding UT Martin to just the second 20-win campaign in the program's Division-I era, Schroyer was named the Tennessee Sports Writers Association Men's Basketball Coach of the Year in 2014-15. He was also one of 16 finalists for the 2015 Hugh Durham National Coach of the Year Award, which honors the nation's top mid-major coach.

Schroyer, 43, has 19 years of collegiate coaching experience, including eight years as a head coach at the Division-I level. All seven of Schroyer's stops at a Division-I institution has culminated in either a conference championship or postseason play.

Before coming to UT Martin, Schroyer spent three seasons at the University of Nevada, Las Vegas working as the associate head coach under Dave Rice. The Runnin' Rebels sported three 20-plus win seasons, a 71-32 overall record (29-19 against Mountain West Conference opposition) and appearances in the 2012 and 2013 NCAA Tournaments in Schroyer's tenure. He was named a top-15 assistant coach in the nation by Bleacher Report in 2012-13 and followed that with a top-20 assistant coach in the nation honor by College Sports Madness for the 2013-14 campaign.

Schroyer coordinated UNLV's recruiting efforts since he joined the staff in 2011. The Runnin' Rebels' 2012 recruiting class was ranked No. 7 in the nation by ESPN and one year later, UNLV produced Anthony Bennett - the No. 1 overall selection by the Cleveland Cavaliers in the 2013 NBA Draft. Bennett joined Larry Johnson (Charlotte Hornets, 1991) as the only players in UNLV's prestigious history be selected first in the NBA Draft.

UNLV knocked off seven nationally ranked teams in Schroyer's first two seasons, including a win over No. 1 North Carolina in 2011. That marked UNLV's first win over the nation's top team in 22 years and the first time a MWC team had defeated the No. 1 ranked team. The Runnin' Rebels spent 25 combined weeks in the national top-25 polls during Schroyer's first two seasons, topping out at No. 11 during the 2011-12 campaign.

The Runnin' Rebels boasted a pair of Associated Press All-Americans (Mike Moser in 2012, Bennett in 2013), 10 All-MWC selections, the two-time MWC Defensive Player of the Year (Khem Birch in 2013 and 2014) and 2012 MWC Newcomer of the Year (Moser) in Schroyer's time at UNLV.

Schroyer began his collegiate head coaching career at Portland State, where he took over the reins in 2002 as the

<u>SCHROYER YEAR-BY-YEAR</u>							
YEAR	SCHOOL	OVERALL	CONF				
2002-03	Portland State	5-22	3-11				
2003-04	Portland State	11-16	5-9				
2004-05*	Portland State	19-9	11-3				
2007-08	Wyoming	12-18	5-11				
2008-09^	Wyoming	19-14	7-9				
2009-10	Wyoming	10-21	3-13				
2010-11	Wyoming	8-15	1-8				
<u>2014-15~</u>	UT Martin	21-13	10-6				
TOTALS	8 seasons	105-128	45-70				

#### \*Conference Championship

**^CBI Postseason Appearance ~CIT Postseason Appearance** 

nation's second youngest Division-I head coach at age 30.

Schroyer propelled the Portland State program to new heights from 2002-05. His teams improved in the win column each season (jumping up 14 wins from his first to last year), culminating with a Big Sky Conference regular-season title in 2004-05, which was the school's first-ever Division-I championship in any sport. That season, the Vikings went 19-9 overall with an 11-3 conference slate. The 19 victories were the most for the program since the 1958-59 campaign and occurred a year after he guided Portland State to a topthree turnaround in the nation during his second year.

At Portland State, Schroyer presided over six All-BSC honorees, including 2004-05 BSC Player of the Year Seamus Boxley. He concluded his career as the program's fourth all-time leading scorer (1,498 points) and was also named BSC Defensive Player of the Year in back-to-back seasons (2003-04,

## 2015-16 UT MARTIN MEA'S CASKETBALL

# HEAD COACH HEATH SCHROYER

#### 2004-05).

Schroyer then joined Fresno State University as an associate head coach under Steve Cleveland for two seasons, serving as the Bulldogs' recruiting coordinator and overseeing the team's academic turnaround. Overall, he coached four All-Western Athletic Conference performers, including NBA Draft pick Dominic McGuire.

In Schroyer's last season on the bench at Fresno State (2006-07), the Bulldogs went 22-10 with a 10-6 WAC record, earning a trip to the National Invitation Tournament. That marked the most wins for the program since the legendary Jerry Tarkanian guided the Bulldogs to 22 wins in 1995-96.

Schroyer parlayed that success into a head coaching gig at the University of Wyoming from 2007-11. During his four-year head coaching stint at Wyoming, Schroyer coached seven All-MWC players, including Brandon Ewing (second all-time leading scorer in Cowboy history with 2,168 points) and Afam Moujeke (2008-09 MWC Freshman of the Year after becoming the league's all-time leading freshman scorer).

Schroyer's best season at Wyoming was in 2008-09, when he led the Cowboys to 19 victories and an appearance in the College Basketball Invitational postseason tournament. He also helped the program make huge strides academically, as he inherited the worst Academic Progress Rate (APR) of any sport in the entire MWC. Schroyer constructed a comprehensive plan that improved the Cowboys' men's basketball APR by 164 points to a programhigh 935, which was the third-best turnaround in the nation. He was also a member of Wyoming's Academic Integrity Subcommittee in 2010-11.



Before his head coaching appointment at Portland State, Schroyer had previously been an assistant coach at Wyoming under head coach Steve McClain for the 2001-02 season, when the Cowboys went 22-9 (11-3 MWC) and upset No. 6 Gonzaga in the first round of the NCAA Tournament before falling to Arizona. Schroyer was in charge of a ferocious defense that led the MWC in field goal percentage defense, defensive rebounding and rebounding margin.

Schroyer's first Division-I assistant coaching job came at Brigham Young University, who was a member of the Western Athletic Conference before joining the MWC for Schroyer's last two seasons there.

Joining a Cougar program that had went 1-25 the season before, Schroyer and Cleveland - the BYU head coach who Schroyer would also work with at Fresno State almost a decade later - engineered a dramatic turnaround that led to a 46-20 record and pair of postseason berths in the final two years. The Cougars went 24-9 overall (10-4 MWC) and made an NCAA Tournament appearance in 2000-01. The MWC championship in 2000-01 was BYU's first conference tournament title since 1992, its first regular-season championship since 1993 and first NCAA Tournament appearance since 1995. The year before that, the Cougars went 22-11 and advanced to the NIT quarterfinals.

Schroyer presided over six all-conference honorees at BYU, including 2001 MWC Player of the Year and Associated Press All-American Mekeli Wesley.

In a coaching career that began as an assistant coach under Cleveland at Fresno City College in 1996, Schroyer has recruited or coached over 60 players who have gone on to play professionally. He has also shared his extensive basketball knowledge as a television analyst during the 2011 NCAA Tournament coverage on The Mtn Channel and during the 2011 CBI on HDNet. He also served as a television analyst for the Utah Jazz during the 2001 NBA playoffs.

Schroyer started his collegiate playing career at Kings River Community College in Reedley, Calif., where he earned all-conference accolades and led the team to the California Junior College Final Four in 1992. He concluded his playing career at Armstrong Atlantic State in Savannah, Ga., where he led the team to the NCAA Division II Sweet 16 as a senior.

Schroyer prepped at the prestigious DeMatha High School program in Hyattsville, Md., where he played for the legendary coach Morgan Wootten, whose 1,274 wins as a head coach are the second-most in the history of basketball at any level.

Earning his bachelor's degree in liberal studies from Armstrong Atlantic State in 1995, Schroyer earned his Master's degree in institutional leadership from National University in Fresno, Calif. in 1996.

A native of Walkersville, Md., Schroyer married the former Kim Ortega of Logandale, Nev. in May of 2014. He has one daughter, Sierra (18) and a son, Hayden (13) from a previous marriage.

# 2015-16 SKYHAWK MET'S BASKETBALL

# ASSISTANT COACHES



21

Anthony Stewart is in his second season as the UT Martin associate head coach under Heath Schroyer.

Stewart was an integral part of one of the best seasons in UT Martin history in 2014-15, as the Skyhawks went 21-13 - finishing just one win shy of the program record. The 21 wins marked a 13-win improvement from the previous season, which ranked as the fourth-best turnaround in the Division-I ranks.

UT Martin set a program record and led the nation with 12 road victories in 2014-15, including three straight road wins in the CollegeInsider.com Postseason Tournament. The Skyhawks advanced all the way to the Final Four of the CIT, recording their first three postseason wins in the school's Division-I history (since 1992) in the process.

Stewart, 44, spent two seasons at Ohio University in Athens, Ohio before venturing to UT Martin. The Bobcats went 49-22 in Stewart's tenure, which included a pair of postseason appearances.

In 2013-14, Stewart helped Ohio to a 25-12 record and a quarterfinals appearance in the CollegeInsider.com Postseason Tournament (CIT). That followed a 2012-13 season where

the Bobcats tallied a 24-10 record, earned a share of their first Mid-American Conference regular season championship since 1993-94 and earned a spot in the National Invitation Tournament (NIT).

While at Ohio, Stewart helped sign Maurice Ndour (top 100 junior college player, second team All-MAC and National Mid Major Player of the Week on Feb. 3, 2014), Travis Wilkins (junior college All-American), Tariq Owens (top 100 player out of high school) and Nehemias Morrilo (member of the Dominican National Team).

Stewart also spent time at Southern Illinois (2011-12), where he worked under head coach Chris Lowery. During his time in Carbondale, he signed Jeff Early, who was a junior college All-American from Monroe College.

Prior to that, Stewart worked alongside Schroyer at Wyoming from 2007-11. He helped recruit seven All-Mountain West Conference players while helping lead the Cowboys to 19 wins and an appearance in the College Basketball



Invitational in 2011. He also inked Afam Muojeke, who was named the MWC Freshman of the Year accolades in 2008-09, breaking the all-time freshman scoring record at Wyoming.

Stewart also coached two seasons at Long Beach State (2004-06) and three years at Columbus State Community College (2001-04). He was directly responsible for recruiting Desmar Jackson (2009-10 Freshman All-American) at Wyoming, Aaron Nixon (No. 1 junior college player in the country, 2006-07 Big West Conference Player of the Year) at Long Beach State.

Stewart helped develop Columbus State into one of the best Division-II junior college programs in the nation. In 2003-04, the Cougars tallied an impressive 29-2 overall record and at one point were ranked No. 1 in the nation before falling to Cuyahoga Community College, the eventual national champion. Overall, Stewart recruited three All-Americans and five all-conference first teamers while tallying a 86-36 record at Columbus State.

A native of Akron, Ohio, Stewart played collegiately at University of Mount Union in Alliance, Ohio. He was a two-time Most Valuable Player in basketball while he also lettered three years on the Mount Union baseball squad as a pitcher. He graduated with a bachelor's degree in business management in 2003.

Stewart completed his Master's degree in business administration from Chancellor University in Cleveland, Ohio in 2006.

# 2015-16 UT MARTIN MEATS GASKETGALL



Jermaine Johnson is in his second season as an assistant coach at UT Martin under Heath Schroyer.

Last season, Johnson was part of the Skyhawks' remarkable turnaround as UT Martin tallied 21 wins (one shy of the school record) and claimed its first three postseason victories in the school's Division-I era (since 1992).


Johnson helped the Skyhawks to the Final Four of the 2015 CollegeInsider.com Postseason Tournament, capping off the nation's fourth-best improvement from the previous season (13 wins). UT Martin led the country in road victories (12) on its way to just the second 20-plus win campaign in the program's Division-I era.

Johnson, 37, joined the Skyhawks from Georgia Southern University in Statesboro, Ga., where he helped the Eagles to the Southern Conference tournament semifinals in 2013-14.

A Memphis native, Johnson made a name for himself as head coach of the highly

successful Melrose High School boys' basketball program from 2007-13. He developed Melrose into a top-25 program in the nation after he won five straight District 16 AAA championships. His team also won the 2010 TSSAA Class AAA state title on its way to a 37-win season. During his tenure, he coached 26 seniors and all 26 players received college scholarships.

Johnson also had coaching stops at Ridgeway High School (his alma mater), Cordova High School and Craigmont High School, where he began his coaching career. Overall, Johnson posted a 353-91 record as a high school head coach.



At Melrose, Johnson coached McDonald's All-American Adonis Thomas while also coaching an eventual National Junior College Player of the Year and two All-Americans. All in all, he has coached 12 professional players, including eight who played in the NBA.

Johnson began his coaching career as an assistant for four years (1999-2003) at the University of Memphis under head coach John Calipari. He helped build the Tigers into a nationally ranked program, posting 71 wins in three seasons. In Johnson's final season, Memphis won the Conference USA championship and advanced to the NCAA Tournament.

Johnson played collegiately at Texas-Arlington for two seasons (1997-99) after attending Chattahoochee Valley Community College for two years. While at Texas-Arlington, he set the all-time Mavericks' single-game assists record with 17 against Sam Houston State on Dec. 28, 1998.

Johnson earned his bachelor's degree from the United States Sports Academy in 2007 and also obtained his Master's degree in coaching and athletic administration from Concordia University in December of 2014. He has one son, Carson.

## 21

# 2015-16 SKYHAUK MEN'S CASKETCALL

# ASSISTANT COACHES



22

John Aiken begins his second season on the UT Martin men's basketball coaching staff in 2015-16.

In Aiken's first season as a Skyhawk, the program led the nation with 12 road wins on its way to 21 victories - just one shy of the school record. UT Martin rode its success into the 2015 CollegeInsider.com Postseason Tournament Final Four, racking up the program's first three postseason victories since becoming a Division-I member in 1992.

Aiken also was part of the Skyhawks' 13-win increase from the previous season, which ranked as the fourth-best turnaround in Division-I basketball in 2014-15.

Before joining the Skyhawks, Aiken tallied seven seasons of collegiate coaching experience, including two years as head coach at Belhaven University, a NAIA school located in Jackson, Miss.

Aiken posted 30 overall wins and a 22-16 Southern States Athletic Conference record

as head coach at Belhaven. In 2013-14, he helped guide the Blazers to an 18-15 record (14-6 SSAC) and a spot in the NAIA Division I National Tournament. He spent the previous four seasons as the top assistant at Belhaven, which included two more trips to the NAIA national tournament (2010 and 2012). The Blazers went 24-10 during the 2009-10 season, earning a spot in the national tournament for the first time since 1972.

All in all, Aiken coached four honorable mention All-Americans, six all-division honorees and nine all-conference selections during his tenure at Belhaven.

Before his stint at Belhaven, Aiken was an assistant coach and recruiting coordinator at the University of New



England, an NCAA Division-III school located in Biddeford, Maine. He helped the Nor'easters reach the 2008 ECAC New England Regional Championship game after New England posted a 17-12 overall record.

Aiken also served as an assistant coach at Cheverus High School in Portland, Maine and Greater Portland Christian School in South Portland, Maine before entering the collegiate coaching ranks.

Aiken has gained valuable experience working prestigious summer camps at the University of Louisville, Xavier University, University of Connecticut, Wake Forest University, Florida State University and the University of Miami. He also worked as the director of basketball operations for Camp Caribou in Winslow, Maine.

A native of Portland, Maine, Aiken earned his bachelor's degree in economics from the University of Southern Maine in 2008. He also completed his Master's degree in sports administration at Belhaven in 2013. He and his wife Michelle spent a summer working with Athletes in Action in South Africa and Mozambique where they volunteered at orphanages, coached against several professional and club teams and visited with various schools and governmental organizations. He and Michelle have two children - a daughter Gracie and son Macrae.

# 2015-16 UT MARTIN MEN'S BASKETBALL



## DeAndre Walker is in his second year on the Skyhawk staff under head coach Heath Schroyer. He serves as the strength coach and is also in charge of player development at UT Martin.

Last season, Walker helped develop a UT Martin squad that finished just one win shy of the school record (21) and tallied the first three postseason victories in the program's Division-I history (since 1992). The Skyhawks advanced all the way to the Final Four of the 2015 CollegeInsider.com Postseason Tournament thanks in large part to 12 road victories, which led the nation.

Before joining the Skyhawks, Walker served as head coach at Columbus State Community College in Columbus, Ohio. He was the fifth head coach in the history of the program in 2013-14.

Before his head coaching appointment, Walker was an assistant coach at Ohio Dominican University in Columbus, Ohio.

After a standout prep career at Firestone High School, Walker began his collegiate playing career at Columbus State, where he played for two seasons (2000-02). He helped the Cougars to a 20-9 record and a 9-5 mark in the Ohio Community College Athletic Conference record during his freshman season.

Walker then transferred to Fairmont State University in Fairmont, W. Va. He guided the Falcons to a 37-21 record in his two seasons at the Division-II school.

Walker played professionally from 2006-08. He began his career with the Columbus Cyclones of the International Basketball League, helping the team to a 20-3 record under head coach David Cecutti. He followed that with a stint



with the Indiana Alleycats of the Continental Basketball Association, playing for head coach Carlos Knox. He also played with the Marysville Meteors of the International Basketball League (2007), Long Beach Summer Pro-Am League in Long Beach, Calif. (2007) and the Gary Steelheads of the International Basketball League (2008).

An Akron, Ohio native, Walker began his coaching career as a student assistant coach in 2004-05 at Fairmont State. He specialized in recruiting and player skill development. He also was tabbed as the president of Hidden Gems AAU Basketball program, with his best season coming in 2012 when the team posted a 33-19 overall record. He also served as an assistant coach with the King James AAU program.

Walker earned his Bachelor's degree in business management from Fairmont State in 2004 and is currently pursuing his Master's degree in project management. He has two daughters, Aniaya and Arianna.

# 2015-16 SKYHAUK MEN'S CASKETCALL

# **SUPPORT STAFF**



24

Garner Small is in his second season on the UT Martin coaching staff, serving as a graduate assistant for head coach Heath Schroyer.

Small's first season as a Skyhawk ranks as one of the best in school history, as UT Martin notched 21 wins (one shy of the school record) on its way to the first three postseason victories since 1992 when the program reclassified to Division-I status. The Skyhawks led the country with 12 road wins - three of which came as UT Martin advanced to the Final Four of the 2015 CollegeInsider.com Postseason Tournament. Before joining UT Martin, Small was an assistant coach at Olivet College in Olivet, Mich., where he worked primarily with the post players in 2013-14.

A native of Schoolcraft, Mich., Small played his senior year of college at Olivet College, averaging team-highs of 15.7 points and 6.3 rebounds per game under head coach Chris Coles in 2012-13.



Small played his junior season at Goshen College in Goshen, Ind. He averaged 8.3 points and 4.6 rebounds per contest for the Leafs under head coach Gary Chupp.

Before that, Small played two seasons at Kalamazoo Valley Community College for head coach Dick Shilts, whose 650 victories make him one of the winningest coaches in NJCAA history. Small helped lead the Cougars to a 24-8 record and their first-ever appearance in the NJCAA Division-II national championship appearance in 2010-11. Small also earned MCCAA third team and academic all-conference accolades at Kalamazoo Valley.

Small played for his father, Randy Small, at Schoolcraft High School where he was a four-sport athlete (basketball, baseball, football and track). Small helped lead the Eagles to the state championship game in 2009.

Small earned his degree from Olivet in 2013.







SUPPORT STAFF



Reese Shivers Trainer



Ryne Rickman Sports Info

# 2015-16 UT MARTIN MEN'S CASKETCALL





One year after tasting success to the tune of 21 victories and the program's first three Division-I postseason victories, the University of Tennessee at Martin men's basketball program is hungry for more in head coach Heath Schroyer's second year at the helm in 2015-16.

Schroyer returns eight key players and three starters while mixing in six newcomers into the fold this season. This year's edition of the Skyhawks will look to one-up the 2014-15 squad that finished one win shy of the program record, advanced to the CollegeInsider.com Postseason Tournament semifinals and boasted the most road wins in the nation (12).

"The deep CIT run was invaluable for us – I don't think you can put a price tag on it," said Schroyer, who was crowned the Tennessee Sports Writers Association Coach of the Year last season. "Our guys gained great experience and understanding what it

26



Twymond Howard is primed for a big season after earning a Preseason All-OVC nod in 2015-16.

means to play late in the year. Probably the most important thing it has done is it raised the expectation level of this program to the point where we want it to be. Making deep runs in postseason tournaments is what we expect out of this program."

Last year, Schroyer took over an eight-win team that was picked last in the Ohio Valley Conference preseason polls. This season, it is evident that UT Martin is not going to sneak up on anybody – as the program was selected by Sporting News and Athlon Sports as the pick to win the OVC West division. The league's head coaches and sports information directors also recognized the program's rapid progress, tabbing the Skyhawks with the second-most overall first place votes in the official OVC preseason poll.

"It's a lot different being the hunter versus the hunted," Schroyer said. "Every year there is pressure and every year there are expectations and I think that the biggest thing for us is going to be to concentrate what we can control, which is how hard we work and how hard we prepare."

In order for UT Martin to be in the OVC championship hunt and subsequently make its second consecutive postseason appearance, Schroyer will need to replace the production of a dynamic backcourt. Gone from the lineup are seniors Deville Smith (team-highs of 13.8 points and 4.5 assists per game) and Marshun Newell (13.1 points per game, team-best 6.9 rebounds per game), who each earned All-OVC second team honors in 2013-14.

"Last year's team played with great poise," Schroyer said. "We are going to have to figure out how to close games with this team because last year we were able to rely on those two senior guards down the stretch."

Expected to step in and pick up some of the leadership void are seniors **Twymond Howard** (13.6 points, 6.6 rebounds per game last season) and **Alex Anderson** (12.5 points per game, third nationally with a .480 three-point field goal percentage in 2014-15). Each player earned Preseason All-OVC honors while Howard was named the OVC's "Best Playmaker" and Anderson was tabbed as the OVC's "Best Shooter" by Lindy's Sports magazine.

"We count on Twymond to do a lot - from defending the best perimeter player to sometimes defending the best post player," Schroyer said. "He's really extended his range in the offseason and his ballhandling has improved. I think Twymond is going to have a banner year and a potential OVC Player of the Year type of season. Alex had a great postseason run last year and he had an outstanding summer. I've never had a young man in my 21 years of coaching that's worked any harder than Alex. He's a guy that will initiate a lot of offense but obviously with his ability to score and shoot the ball, we will play him off the ball as well."

One of the most intriguing players on the 2015-16 roster is veteran **Myles Taylor**. A four-year starter in the frontcourt, Taylor returns as a fifthyear senior after recovering from an ACL injury for the majority of last season. He ranks in the top-10 in seven UT Martin career statistical categories, including points (1,342, sixth).

"Myles has been through a lot in the last two years," Schroyer said. "He's put in the work and he's in really great shape right now. He wants to have a great senior year and I really hope for Myles that he can leave UT Martin with a bang and have the great year that he deserves to have."

Another senior that Schroyer expects to log heavy minutes is **Terrence Durham**, who served as a backup point guard and one of the team's best defensive options in 2014-15.

"I've really taken to Terrence on a personal level," Schroyer said. "He's worked extremely hard to be where he is right now in life. He's gotten better as a basketball player and I expect a lot of great things from Terrence."

Two more returners who gained valuable experience last season are junior forwards **Javier Martinez** and

# 2015-16 UT MARTIN MEN'S GASKETBALL





AlexAnderson was named a Preseason All-OVC honoree after an impressive finish to his 2014-15 campaign.

**Chandler Rowe**. That duo combined to start in 20 of the team's final 21 games and stepped up big in the absence of Taylor.

"Javier is maybe the toughest guy on our team," Schroyer said. "He has the ability to rebound the ball, especially for his size. He has a better understanding and a grasp of what we do offensively now than he did a year ago – which I think will enable him to really have a good year. Chandler understands everything we are doing – he is a very cerebral basketball player and plays with a great motor. He's a guy that can affect the game by not having to fill up a statsheet and I absolutely love that about him."

Shooting guard **Richard Lee** returns after seeing time in 25 games as a true freshman in 2014-15 while 7-2 center **Nick Detlev** will also make his Skyhawk debut this season after redshirting last year.

"Most of the time, players make their most strides between their freshman and sophomore years and I think the same can be said for Richard," Schroyer said. "He really understands our system, he knows how to defend and he knows how to run what we do offensively. I don't think anyone has improved more in this program in one year than Nick. He obviously is a huge presence. His offensive game has gotten better and defensively, he's a great rim protector at this point."

Five juniors and one redshirt freshman will look to contribute immediately for UT Martin in 2015-16. **Jacolby Mobley** and **Jalen Variste** will likely account for steady minutes out of the backcourt. Mobley is a combo guard who compiled 15 games of at least 20 points in two seasons at East Mississippi Community College while Variste is a true point guard who averaged 4.1 assists and a 1.9 assist-toturnover ratio last season at West Texas College.

"Jacolby has the ability to be a primary ballhandler but he also has the ability to really score the basketball," Schroyer said. "He is a great shooter and the other thing I like about him is that he is a fearless competitor. He's a guy that will be asked to defend the best perimeter player on many nights. Jalen is really growing into having a huge role on our team. He has the ability to really break down defenders and can get to the lane to create other opportunities for open people. He has picked up our system as fast as any new guy that we've had since we've been here."

A pair of juniors will vie for playing time on the wing in **Kedar Edwards** and **James Harrison**. Edwards averaged 16.8 points and 7.7 rebounds per game at State Fair Community College in 2013-14 while Harrison is an accurate shooter who earned all-conference honors at McLennan Community College last season.

"Kedar hasn't played a lot of college basketball but he has a lot of talent," Schroyer said. "We're working on harnessing that talent into our system of play. He's going to be as big and athletic of a wing as there will be in our league. James is a big guard that brings us the ability to shoot the ball. He's an unbelievable kid off the floor and he really fits our locker room well. Once he figures it out and trusts his instincts, he has a chance to be a really special player."

Junior Malik London and redshirt freshman Fatodd Lewis are expected to contribute immediately in the frontcourt. London shot .560 and swatted away 83 blocked shots in two seasons at Missouri State-West Plains while Lewis averaged 23.8 points and 14 rebounds per game as a senior at Raleigh-Egypt High School in Memphis.

"Malik is by far our longest, most athletic post player," Schroyer said. "He has the ability to protect the rim and change or alter shots. He's a perimeter defensive player for a post guy so his ability to switch ball screens late in the shot clock and switch screens late in the game is something that we are looking forward to being able to utilize him for. I think Fatodd has a chance to be Freshman of the Year in the conference. He has God-given ability and talent on the offensive end. Once he understands the toughness and the grit that you have to play with at this level, he's going to be a monster."

27/

Schroyer has boasted on his team's willingness to learn during the preseason as he tries his hand at mixing and matching the pieces in order to make another deep run into March.

"Our strengths right now are that our post play has gotten better and I think we will be better defensively this year just because of our length and we have more athleticism," Schroyer said. "With that said, this league still runs through Murray State and Belmont. If we want to become one of those teams year-in and year-out, we're going to have to find a way to get into that conversation. That's hopefully the next step for our program. But we also need to understand that we have to be ready because we are going to get everyone's best shot every night."

After UT Martin engineered the nation's fourth-best turnaround under first-year head coach Heath Schroyer in 2014-15, the Skyhawks enter this highly-anticipated season with championship aspirations. UT Martin has been tabbed as the preseason favorites in the OVC West by Sporting News and Athlon Sports college basketball preseason publications, one year after the program finished with 21 wins (one shy of the school record), including the first three postseason victories as a Division-I member.

In the official OVC Preseason Poll, voted on by the league's head coaches and sports information directors, the Skyhawks were tabbed to finish second in the OVC West. UT Martin received nine out of 24 first-place votes in the West division, garnering 115 overall points. Murray State was tabbed as the league's preseason favorite in the West, tallying 15 first-place votes and 125 points. Voters were also asked to crown an overall champion, as the Skyhawks received the second-most first-place votes with two. Belmont - the preseason East division leader - received 21 overall first-place votes while Murray State accounted for the remaining vote.



28

**Athlon Sports** 

**OVC West Predicted Finish** 1. UT Martin 2. Eastern Illinois 3. Murray State 4. Southeast Missouri 5. Austin Peav 6. SIU Edwardsville

Preseason All-OVC Twymond Howard, UT Martin



Lindy's by Jeremy Peppas

**OVC West Predicted Finish** 1. Murray State 2. UT Martin 3. Eastern Illinois 4. Southeast Missouri 5. SIU Edwardsville 6. Austin Peay

Preseason All-OVC First Team Twymond Howard, UT Martin

Preseason All-OVC Second Team Alex Anderson, UT Martin

**OVC Best Playmaker** Twymond Howard, UT Martin

**OVC Best Shooter** Alex Anderson, UT Martin



**Sporting News** by Michael Grant

**OVC West Predicted Finish** 1. UT Martin 2. Murray State 3. Austin Peay 4. Eastern Illinois 5. Southeast Missouri 6. SIU Edwardsville

**Preseason All-OVC** Twymond Howard, UT Martin

# 2015-16 UT MARTIN MET'S GASKETGALL



## **OKLAHOMA STATE**





Location	Stillwater, Okla.
Nickname	
Conference	Big 12
Home Arena Gallaghe	er-Iba Arena (13,ŏ11)
Head Coach	Travis Ford
Alma Mater	Kentucky, 1994
HC Career Record	333-237 (18 vrs.)
HC Record At School Assistant Coach	
Assistant Coach	Butch Pierre
Assistant Coach	James Dickey
Assistant Coach	
2014-15 Record	
<b>Conference Record (Finish)</b>	
Players Returning/Lost	
Starters Returning/Lost	
Starters Returning/Lost MBB SID	Stephen Howard
SID Phone	
SID Emailstephen.h	noward@okstate.edu
All-Time Series	First Meeting
Last Meeting	N/Ā
Game Result	N/A
Streak	N/A
First Meeting	N/A
UTM vs. OSU in Stillwater	
UTM vs. OSU in Martin	

Location	Davtona Beach, Fla.
Nickname	Wildcats
Conference	Mid-Eastern Athletic
Home Arena	
Head Coach	Gravelle Craig
Alma Mater	Cleveland State, 1999
HC Career Record	
HC Record At School	
Assistant Coach	Rodney Martin
Assistant Coach	Stacey Beckton
Assistant Coach	Chrys Cornelius
2014-15 Record	
<b>Conference Record (Finish</b>	<b>n)</b> 7-9 (t-7th)
Players Returning/Lost	
Starters Returning/Lost	
Starters Returning/Lost MBB SID	Dan Ryan
SID Phone	
SID Email	ryand@cookman.edu
All-Time Series	
Last Meeting	
Game Result	
Streak	
First Meeting	Nov. 25, 2014
UTM vs. BCU in Martin	
UTM vs. BCU in Daytona	<b>Beach</b> 1-0

## **ORAL ROBERTS**





Location	Tulsa, Okla.
Nickname	Golden Eagles
Conference	Summit League
Home Arena	Mabee Center (10,575)
Head Coach	Scott Sutton
Alma Mater	Oklahoma State, 1995
HC Career Record	
HC Record At School	
Assistant Coach	Kvan Brown
Assistant Coach	
Assistant Coach	Wade Mason
2014-15 Record	
<b>Conference Record (Finis)</b>	h)10-6 (3rd)
Players Returning/Lost Starters Returning/Lost MBB SID	
Starters Returning/Lost	
MBB SID	Blake Freeland
SID Phone	
SID Email	bfreeland@oru.edu
All-Time Series	Series tied 1-1
Last Meeting	March 2, 1996
Game Result	@ORU 85, UTM 69
Streak	ORU W1
First Meeting	Jan. 14, 1995
First Meeting UTM vs. ORU in Tulsa	
UTM vs. ORU in Martin	






Location
Nickname Panthers
Conference Conference USA
Home Arena Lime Court FIU Arena (5,000)
Head Coach Anthony Evans
Alma Mater St. Thomas Aquinas, 1994
HC Career Record
HC Record At School
Assistant CoachMike Gillian
Assistant Coach Chris Capko
Assistant Coach Spencer Wright
<b>2014-15 Record</b>
Conference Record (Finish)
Players Returning/Lost
Starters Returning/Lost
MBB SIDMike Hogan
SID Phone(305) 348-1496
SID EmailN/A
All-Time SeriesUTM leads 1-0
Last Meeting
Game ResultUTM 77, @FIU 76 (OT)
Streak UTM W1
<b>First Meeting</b>
UTM vs. FIU in Miami 1-0
UTM vs. FIU in Martin 0-0

## **JAMES MADISON**





# HARRIS-STOWE





29

Location	St. Louis, Mo.
Nickname	Hornets
Conference Ameri	can Midwest (NAIA)
Home Arena Emerson Perf	ormance Center (2,490)
Head Coach	
Alma Mater	Xavier (La.), 2008
HC Career Record	0-0 (1st vr.)
HC Record At School	0-0 (1st yr.)
Assistant Coach	Ň/Á
Assistant Coach	N/A
Assistant Coach	N/A
2014-15 Record	
<b>Conference Record (Finish</b>	) 5-17 (t-10th)
Players Returning/Lost	N/A
Starters Returning/Lost MBB SID	N/A
SID Phone	
SID Email	calhounj@hssu.edu
All-Time Series	UTM leads 1-0
Last Meeting	Nov. 20, 2009
Game Result	@UTM 79, HSSU 67
Streak	UTM W1
First Meeting	
UTM vs. HSSU in Martin.	
UTM vs. HSSU in St. Loui	<b>s</b>

# 2015-16 SKYHAUK MEATS GASKETGALL



## **MISSISSIPPI STATE**





Location	Starkville, Miss.
Nickname	Bulldogs
Nickname Conference	Southeastern
Home Arena Humph	rev Coliseum (10,575)
Head Coach	Ben Howland
Alma Mater	Weber College 1979
HC Career Record	
HC Career Record HC Record At School	0-0 (1st vr.)
Assistant Coach	George Brooks
Assistant Coach	Korey McCray
Assistant Coach	Ernie Zeigler
2014-15 Record	
<b>Conference Record (Finisl</b>	h) 6-12 (t-11th)
Players Returning/Lost	
Starters Returning/Lost	
MBB SID	Gregg Ellis
MBB SID SID Phone	
SID Emailgellis@	Pathletics.msstate.edu
All-Time Series	MSU leads 7-1
Last Meeting	Nov. 25, 2011
Game Result	@MSU 76. UTM 50
Streak	MSU W6
First Meeting	Dec. 17, 1980
UTM vs. MŠU in Starkvil	
UTM vs. MSU in Martin	



LocationKansas City, Mo.
NicknameKangaroos
NicknameKangaroos ConferenceWestern Athletic
Home Arena Municipal Auditorium (9,827)
Head CoachKareem Richardson
Alma Mater Evansville, 1997
HC Career Record 24-39 (2 yrs.)
HC Record At School 24-39 (2 yrs.)
Assistant Coach Angres Thorpe
Assistant Coach Conner Hampton Assistant Coach Chris Hollender
Assistant Coach Chris Hollender
2014-15 Record 14-19
Conference Record (Finish)
Players Returning/Lost
Starters Returning/Lost
MBB SIDRob McCutcheon
SID Phone
SID Emailmccutcheonrb@umkc.edu
All-Time SeriesUMKC leads 1-0
Last MeetingNov. 20, 2013 Game Result
Game Result UMKC 79, @UTM 67
StreakUMKC W1
First MeetingNov. 20, 2013
UTM vs. UMKC in Kansas City 0-0
UTM vs. UMKC in Martin0-1

## **TEXAS TECH**





Location	Lubbock, Texas
Nickname	
Conference	Big 12
Home Arena United Superm	arkets Arena (15,098)
Head Coach	Tubby Smith
Head Coach Alma Mater	High Point, 1973
HC Career Record	538-263 (24 vrs.)
HC Record At School	
Assistant Coach	Ioe Esposito
Assistant Coach	Vince Tavlor
Assistant Coach	Pooh Williamson
2014-15 Record	
Conference Record (Finish)	
Playare Raturning/Last	8/7
Starters Returning/Lost	
MBB SID	Matt Dunaway
MBB SID SID Phone	
SID Email matthew	.dunaway@ttu.edu
All-Time Series	First Meeting
Last Meeting	N/Ă
Game Result	Ň/A
Streak	
First Meeting	N/A
UTM vs. TTU in Lubbock	Ó-0
UTM vs. TTU in Martin	

# **TEXAS-RIO GRANDE VALLEY**



**A**Î



Location Edinburg, Texas
NicknameVaqueros ConferenceWestern Athletic
ConferenceWestern Athletic
Home Arena UTRGV Fieldhouse (2,500)
Head Coach Dan Hinsher
Alma MaterBowling Green State, 1977
HC Career Record 257-226 (17 yrs.)
HC Record At School 19-44 (2 yrs.)
Assistant Coach Andy Hipsher
Assistant CoachJai Šteadman
Assistant Coach Willie Watson
<b>2014-15 Record</b> 10-21
Conference Record (Finish)
Players Returning/Lost
Starters Returning/Lost
MBB SIDJonah Goldberg
MBB SIDJonah Goldberg SID Phone(956) 665-2240
SID Emailjonah.goldberg@utrgv.edu All-Time Series
All-Time Series First Meeting
Last MeetingN/Å
Game ResultN/A
StreakN/A
First MeetingN/A
UTM vs. UTRGV in Edinburg
UTM vs. UTRGV in Martin

## **SAINT LOUIS**



Location	St. Louis, Mo.
Nickname	Billikens
Conference	
Home ArenaCh	aifetz Arena (10,600)
Head Coach	Jim Crews
Alma Mater	Indiana, 1976
HC Career Record	420-383 (27 vrs.)
HC Record At School	
Assistant Coach	Tanner Bronson
Assistant Coach	Calbert Cheaney
Assistant Coach	
2014-15 Record	
<b>Conference Record (Finish)</b>	
Players Returning/Lost	
Starters Returning/Lost	
MBB SID	Brian Kunderman
SID Phone	(314) 977-3346
SID Email	bkunderm@slu.edu
All-Time Series	SLU leads 3-1
Last Meeting	Dec. 15, 2012
Game Result	@SLU 73, UTM 51
Streak	
First Meeting	Feb. 21, 1996
UTM vs. SLU in St. Louis	
UTM vs. SLU in Martin	

# **ARKANSAS STATE**



<b>x</b>	T 1 4 1
Location	
Nickname	Red Wolves
Conference	
Home ArenaConvo	ocation Center (10,038)
Head Coach	Iohn Brady
Alma Mater	Belhaven 1976
HC Career Record	
HC Record At School	110-109 (7  yrs)
Assistant Coach	Melvin Haralson
Assistant Coach	Carlos Wilson
Assistant Coach	
2014-15 Record	
Conference Record (Finis	(11-10)
Players Returning/Lost	
Starters Returning/Lost MBB SID	
MBB SID	Mark Taylor
SID Phone	
SID Email	martavlor@astate.edu
All-Time Series	ÁSU leads 15-6
Last Meeting	Nov. 17, 2014
Game Result	UTM 75, @ASU 73
Streak	
First Meeting	Dec 29 1962
First Meeting UTM vs. ASU in Martin	3-5
UTM vs. ASU in Jonesbo	2 10
U I WI VS. ABU IN JONESDO	<b>10</b>

# 2015-16 UT MARTIN MER'S BASKETBALL



# **ALCORN STATE**





Location	Lorman, Miss.
Nickname	Braves
Conference	
Home Arena Davey L. W	hitney Complex (7,500)
Home ArenaDavey L. W Head Coach	Montez Robinson
Alma Mater Nor	th Georgia State, 2002
HC Career Record	
HC Record At School	0-0 (1st vr.)
Assistant Coach	Terrance Chatman
Assistant Coach	Alexander Ireland
Assistant Coach	
2014-15 Record	
Conference Record (Finis	<b>h)</b> 4-14 (9th)
Players Returning/Lost	N/A
Starters Returning/Lost	N/A
MBB SID	Herman Shelton
SID Phone	
SID Email	.hshelton@alcorn.edu
All-Time Series	
Last Meeting	N/A
Game Result	
Streak	N/A
First Meeting UTM vs. ASU in Martin	N/A
UTM vs. ASU in Martin	
UTM vs. ASU in Lorman.	



Location	Boca Raton, Fla
Nickname	Orazle
Conference	Conference USA
Home Arena	EALL Arona (2.980)
Head Coach	
Alma Mater	Coordia Southarm 1000
Alma Mater	Georgia Southern, 1990
HC Career Record HC Record At School	
HC Record At School	
Assistant Coach	Eric Snow
Assistant Coach Assistant Coach	Robbie Laing
Assistant Coach	. Charlemagne Gibbons
2014-15 Record	
2014-15 Record Conference Record (Fini	<b>sh</b> )
Players Returning/Lost	
Starters Returning/Lost.	
Starters Returning/Lost. MBB SID	Justin Johnson
SID Phone	
SID Email	jjohn218@fau.edu
All-Time Series	
Last Meeting	N/Ă
Game Result	N/A
Streak	
First Meeting	N/A
UTM vs. FAU in Boca Ra	aton 0-0
UTM vs. FAU in Martin	
U INI VS. IAU III Martin	

## **BOYCE COLLEGE**





31

LocationLouisville, Ky. NicknameBulldogs
NicknameBulldogs
Conference Mid-East Region (NCCAA)
Conference Mid-East Region (NCCAA) Home Arena Health and Recreation Center (300)
Head CoachBlake Rogers
Alma MaterBovce College, 2011
HC Career Record
Head CoachBlake Rogers Alma MaterBoyce College, 2011 HC Career Record
Assistant Coach
Assistant Coach
Assistant CoachJon Ensign
2014-15 Record
Conference Record (Finish)
Conference Record (Finish)
Players Returning/LostN/Á
Starters Returning/Lost N/A
Starters Returning/LostN/A MBB SIDBlake Rogers
SID Phone(229) 318-9593
SID Emailbtrogers@sbts.edu
All-Time Series First Meeting
Last MeetingN/Å
Game ResultN/A
StreakN/A
First MeetingN/A
UTM vs. BC in Martin
UTM vs. BC in Louisville
U I WI VS. DC III LOUISVIIIe

# **EASTERN KENTUCKY**





LocationRichmond, Ky.
Nickname Colonels
ConferenceOhio Valley
Home Arena McBrayer Arena (6,500)
Head Coach Dan McHale
Alma MaterKentucky, 2001
HC Career Record0-0 (1st yr.)
HC Record At School 0-0 (1st yr.)
Assistant CoachMichael Bradley
Assistant Coach Reece Gaines
Assistant CoachDoug Davenport
2014-15 Record 21-12
Conference Record (Finish) 11-5 (t-2nd)
Players Returning/Lost
Starters Returning/Lost
MBB SID Steve Fohl
SID Phone
SID Emailsteve.fohl@eku.edu
All-Time SeriesEKU leads 27-17
Last Meeting March 25, 2015
Game Result UTM 70, @EKU 69
Streak UTM W1
First Meeting Feb. 1, 1992 UTM vs. EKU in Richmond
UTM vs. EKU in Martin 12-9

## **MOREHEAD STATE**



Location Morehead V	
Location Morehead, K	
NicknameEagle	25
ConferenceOhio Valle	y
Home Arena Ellis T. Johnson Arena (6,500	
Head CoachSean Wood	ls
Alma MaterKentucky, 199	92
HC Career Record 102-129 (7 yrs	5.)
HC Record At School 52-49 (3 yrs	5.)
Assistant Coach Dylan Howar	
Assistant Coach Preston Spradli	in
Assistant CoachDerrick Tilmo	n
2014-15 Record 17-1	17
Conference Record (Finish) 10-6 (t-4th	n)
Players Returning/Lost6,	/8
Starters Returning/Lost2	/3
MBB SIDNick Evar	
SID Phone(606) 783-255	57
SID Emailn.evans@moreheadstate.ed	u
All-Time Series MSU leads 33-1	4
Last Meeting March 5, 201	15
Game Result MSU 76, UTM 6	55
StreakMSU W	/1
First Meeting	91
UTM vs. MSU in Morehead 4-1	8
UTM vs. MSU in Martin	1

# **TENNESSEE TECH**



LocationCookeville, Tenn.
Nickname Golden Eagles
ConferenceOhio Valley
Home ArenaHooper Eblen Center (7,500)
Head CoachSteve Payne
Head CoachSteve Payne Alma MaterUnion College, 1990
HC Career Record
HC Record At School 60-65 (4 yrs.)
Assistant CoachRick Cabrera
Assistant Coach Frank Davis
Assistant CoachJason Taylor
<b>2014-15 Record</b> 12-18
Conference Record (Finish) 4-12 (10th)
Players Returning/Lost
Starters Returning/Lost
MBB SID Mike Lehman
SID Phone(931) 372-6139
SID Email mlehman@tntech.edu
All-Time Series TTU leads 36-11
Last MeetingJan. 15, 2015
Game ResultUTM 63, @TTU 60
Streak UTM W1
First MeetingDec. 14, 1968 UTM vs. TTU in Martin
<b>UTM vs. TTŬ in Martin</b>
UTM vs. TTU in Cookeville 5-20

# 2015-16 SKYHRUIK MEN'S CASKETCALL



# **JACKSONVILLE STATE**





Location Jacksonville, Ala.
NicknameGamecocks
ConferenceOhio Valley
Home Arena Pete Mathews Coliseum (3,500)
Head Coach James Green
Alma Mater Ole Miss, 1983
HC Career Record 248-280 (18 yrs.)
HC Record At School
Assistant Coach Reggie Sharp
Assistant CoachRonnie Dean
Assistant CoachGarland Wilson
<b>2014-15 Record</b> 12-19
Conference Record (Finish)
Players Returning/Lost 4/7
Starters Returning/Lost 1/4
MBB SIDJosh Underwood
SID Phone(256) 782-5915
SID Email underwood@jsu.edu
All-Time SeriesJSU leads 38-22
Last Meeting Jan. 17, 2015
Game Result@UTM 55, JSU 52
Streak UTM W1
<b>First Meeting</b> Jan. 15, 1972
UTM vs. JSU in Jacksonville7-22
<b>UTM vs. JSU in Martin</b> 15-15



LocationNashville, Tenn.
NicknameBruins
Conference Ohio Valley
Home Arena Curb Event Center (5,000)
Head Coach Rick Byrd
Alma Mater Tennessee 1976
HC Career Record
HC Record At School 619-312 (29 yrs.)
Assistant CoachBrian Avers
Assistant CoachJames Strong
Assistant Coach Mark Price
2014-15 Record
Conference Record (Finish) 11-5 (t-2nd)
Players Returning/Lost 11/4
Starters Returning/Lost
MBB SIDGreg Sage
SID Phone(615) 460-6698
SID Emailgreg.sage@belmont.edu All-Time SeriesUTM leads 20-14
Last MeetingJan. 22, 2015 Game Result@BU 72, UTM 67
StreakBU W3
First Meeting Jan. 14, 1954
UTM vs. BU in Martin 12-3
UTM vs. BU in Nashville 5-10

## SOUTHEAST MISSOUR





Location	Cape Girardeau, Mo.
Nickname	Redhawks
Conference	Ohio Valley
Home Arena	.Show Me Center (7,000)
Head Coach	Rick Ray Grand View College, 1994
Alma MaterG	Frand View College, 1994
HC Career Record	
HC Record At School	0-0 (1st yr.)
Assistant Coach	Adam Gordon
Assistant Coach	Chris Moore
	Jamie Rosser
2014-15 Record	
Conference Record (Fin	nish)7-9 (8th)
Players Returning/Lost	
Starters Returning/Los	t 2/3
MBB SID	Jeff Honza
SID Phone	(573) 651-2933
SID Email	jhonza@semo.edu
All-Time Series	ŚEMO leads 46-28
	Feb. 12, 2015
	@SEMO 98, UTM 76
	SEMO W1
First Meeting	Dec. 14, 1962
UTM vs. SEMO in Cap	e Girardeau6-31 rtin 22-13
UTM vs. SEMO in Mai	r <b>tin</b> 22-13

## **EASTERN ILLINOIS**



82



Location	Charleston, Ill.
Nickname	Panthers
Conference	Ohio Valley
Home Arena	. Lantz Arena (5,300)
Head Coach Alma Mater	Jay Spoonhour
Alma Mater	Pittsburg State, 1994
HC Career Record	
HC Record At School	
Assistant Coach	
Assistant Coach	JR Reynolds
Assistant Coach	Marc Stricker
2014-15 Record	
Conference Record (Finish)	)
Players Returning/Lost	
Starters Returning/Lost	
MBB SID	Rich Moser
SID Phone	
SID Email	
All-Time Series	Series tied 20-20
Last Meeting	Feb. 19, 2015
Game ResultU	ГМ 75, @EIU 73 (OT)
Streak	UTM W2
First Meeting	Dec. 3, 1994
UTM vs. EIU in Charleston	
UTM vs. EIU in Martin	

# **MURRAY STATE**



Location	
Nickname	
Conference	Ohio Vallev
Home Arena	CFSB Center (8,600)
Head Coach	Matt McMahon
Alma Mater A	Appalachian State, 2000
HC Career Record	
HC Record At School	0-0 (1st yr.)
Assistant Coach	James Kane
Assistant Coach	
Assistant Coach	Shane Nichols
2014-15 Record	
Conference Record (Fini	<b>sh</b> )16-0 (1st)
Players Returning/Lost	
Starters Returning/Lost. MBB SID	
MBB SID	Dave Winder
SID Phone	
SID Email dwi	inder@murraystate.edu
All-Time Series	MSU leads 46-4
Last Meeting	Feb. 28, 2015
Game Result	MSU 73, @UTM 67
Streak	
First Meeting	
UTM vs. MSU in Murra UTM vs. MSU in Martin	<b>y</b> 1-24
UTM vs. MSU in Martin	

# **AUSTIN PEAY**



LocationClarksville, Tenn. Nickname		
ConferenceOhio Valley Home ArenaWinfield Dunn Center (7,257) Head CoachDave Loos Alma MaterMemphis, 1970 HC Career Record		
Home ArenaWinfield Dunn Center (7,257) Head Coach	Nickname	Governors
Home ArenaWinfield Dunn Center (7,257) Head Coach	Conference	Ohio Valley
Head Coach       Dave Loos         Alma Mater       Memphis, 1970         HC Career Record       473-426 (29 yrs.)         HC Record At School       391-373 (25 yrs.)         Assistant Coach       Jay Bowen         Assistant Coach       Jay Bowen         Assistant Coach       Julian Terrell         2014-15 Record       8-22         Conference Record (Finish)       3-13 (11th)         Players Returning/Lost       6/6         Starters Returning/Lost       3/2         MBB SID       Brad Kirtley         SID Phone       931) 221-656         SID Phone       473) 221-656         SID Email       kirtleyb@apsu.edu         All-Time Series       APSU leads 57-20         Last Meeting       Feb. 14, 2015         Game Result       @UTM 67, APSU 61         Streak       UTM W2         First Meeting       1959-60         UTM vs. APSU in Clarksville       6-32	Home ArenaWinfield	l Dunn Center (7,257)
Alma Mater       Memphis, 1970         HC Career Record       473-426 (29 yrs.)         HC Record At School       391-373 (25 yrs.)         Assistant Coach       Jay Bowen         Assistant Coach       Jay Bowen         Assistant Coach       Jay Bowen         Assistant Coach       Julian Terrell         2014-15 Record       8-22         Conference Record (Finish)       3-13 (11th)         Players Returning/Lost       6/6         Starters Returning/Lost       3/2         MBB SID       Brad Kirtley         SID Phone       (931) 221-6561         SID Email       kirtleyb@apsu.edu         All-Time Series       APSU leads 57-20         Last Meeting       Feb. 14, 2015         Game Result       @UTM 67, APSU 61         Streak       UTM W2         First Meeting       1959-60         UTM vs. APSU in Clarksville       6-32	Head Coach	Dave Loos
HC Record At School	Alma Mater	Memphis 1970
HC Record At School	HC Career Record	473-426(29  vrs)
Assistant Coach	HC Record At School	391-373 (25 yrs.)
Assistant CoachJulian Terrell 2014-15 Record	Assistant Coach	Lav Bowen
Assistant CoachJulian Terrell 2014-15 Record	Assistant Coach	Kevin Hogan
2014-15 Record       8-22         Conference Record (Finish)       3-13 (11th)         Players Returning/Lost       6/6         Starters Returning/Lost       3/2         MBB SID       Brad Kirtley         SID Phone       (931) 221-6561         SID Email       kirtleyb@apsu.edu         All-Time Series       APSU leads 57-20         Last Meeting       Feb. 14, 2015         Game Result       @UTM 67, APSU 61         Streak       UTM W2         First Meeting       1959-60         UTM vs. APSU in Clarksville       6-32	Assistant Coach	Iulian Terrell
Conference Record (Finish)	2014-15 Record	8-22
Players Returning/Lost       6/6         Starters Returning/Lost       3/2         MBB SID       Brad Kirtley         SID Phone       (931) 221-6561         SID Email       kirtleyb@apsu.edu         All-Time Series       APSU leads 57-20         Last Meeting       Feb. 14, 2015         Game Result       @UTM 67, APSU 61         Streak       UTM W2         First Meeting       1959-60         UTM vs. APSU in Clarksville       6-32	Conference Record (Finish	$3_{-13}(11th)$
Starters Returning/Lost       3/2         MBB SID       Brad Kirtley         SID Phone       (931) 221-6561         SID Email       kirtleyb@apsu.edu         All-Time Series       APSU leads 57-20         Last Meeting       Feb. 14, 2015         Game Result       @UTM 67, APSU 61         Streak       UTM W2         First Meeting       1959-60         UTM vs. APSU in Clarksville       6-32	Diawara Datumin a/Lost	(1101)
SID Phone	Tiayers Returning/Lost	
SID Phone	Starters Keturning/Lost	
SID Phone	MBB SID	Brad Kirtley
SID Emailkirtleyb@apsu.edu All-Time SeriesAPSU leads 57-20 Last MeetingFeb. 14, 2015 Game Result@UTM 67, APSU 61 StreakUTM W2 First Meeting1959-60 UTM vs. APSU in Clarksville6-32	SID Phone	
All-Time Series	SID Email	kirtleyb@apsu.edu
Game Result@UTM 67, APSU 61 StreakUTM W2 First Meeting	All-Time Series	APSU leads 57-20
Game Result@UTM 67, APSU 61 StreakUTM W2 First Meeting	Last Meeting	Feb. 14, 2015
StreakUTM W2 First Meeting	Game Result	@UTM 67, APSU 61
UTM vs. APSU in Clarksville	Streak	UTM W2
UTM vs. APSU in Clarksville	First Meeting	
	UTM vs. APSU in Clarksv	ille

# 2015-16 UT MARTIN MER'S BASKETBALL



## SIU EDWARDSVILLE





Location......Edwardsville, Ill. Nickname.....Cougars Conference.....Ohio Valley Home Arena ......Vadalabene Center (4,000) Head Coach .....Jon Harris Alma Mater..... Marquette, 2002 HC Career Record ......0-0 (1st yr.) Assistant Coach ......Kent Williams Assistant Coach ......Charles Wells 2014-15 Record ..... 12-16 Starters Returning/Lost.....0/5 MBB SID......Joe Pott Last Meeting..... Feb. 21, 2015 Game Result.....@SIUE 76, UTM 68 Streak.....SIUE W1 First Meeting......Dec. 18, 1970 UTM vs. SIUE in Edwardsville ......2-4 UTM vs. SIUE in Martin...... 4-3

## TENNESSEE STATE





Location	Nashville, Tenn.
Nickname	Tigers
Conference	Ohio Vallev
Home ArenaGentry	v Center (10,500)
Head Coach	Dana Ford
Alma MaterIll	inois State, 2006
HC Career Record	
HC Record At School	
Assistant Coach	Randy Peele
Assistant CoachRo	odney Hamilton
Assistant Coach	Pierre Jordan
2014-15 Record	5-26
Conference Record (Finish)	
Players Returning/Lost	
Starters Returning/Lost MBB SID	
MBB SID	Gavin Nevill
SID Phone	
SID Email the	
All-Time Series	TSU leads 32-24
Last Meeting	Feb. 26, 2015
Game ResultU	TM 69, @TSU 52
Streak	
First Meeting	
UTM vs. TSŬ in Martin	
UTM vs. TSU in Nashville	

## OVC TOURNAMENT

March 2-5 Nashville, Tenn. UTM All-time: 3-10 Appearances: 10 Last Appearance: 2013

OVC Location	Brentwood, Tenn.
Founded	
Home Arena Mun	icipal Auditorium (9,654)
Commissioner	Beth DeBauche
MBB SID	Kyle Schwartz
SID Phone	
SID Email	kschwartz@ovc.org
Web Site	www.OVCSports.com

# **UTM IN OVC TOURNAMENT**

Home: 2-0	. Away: 0-5	Neutral: 1-5
Feb. 29, 2000	. at Southeast Misso	ouriL, 76-74
Feb. 27, 2001	. at Tennessee Tech	L, 69-58
Feb. 26, 2002	. at Austin Peay	L, 72-69
March 4, 2003	. at Tennessee Tech	L, 76-62
Feb. 28, 2006	.at Murray State	L, 65-52
March 4, 2008	.vs. Samford	W, 101-94 (3OT)
March 7, 2008	Austin Peay*	L, 78-77
March 3, 2009	.vs. Tennessee Tech	nW, 93-75
March 6, 2009	.Morehead State*	L, 63-55
March 2, 2011	. Tennessee State*	W, 68-64
March 3, 2011	. Tennessee Tech*	L, 83-59
March 6, 2013	.Morehead State*	L, 73-66
March 5, 2015	.Morehead State*	L, 76-65

\*Game Played in Nashville, Tenn.

## **POSTSEASON HISTORY**

Year.....Opponent ..... Site..... Result ..... Head Coach

2015.....Evansville ...... A...... L 79-66..... Heath Schroyer Deville Smith (career-high six 3-pointers) and Twymond Howard (17 points, 10 rebounds) lead the Skyhawks but Evansville shoots 57.1 percent for the contest

2015...Eastern Kentucky ..... A......W 70-69 .... Heath Schroyer

Marshun Newell buries a go-ahead trey with 3.3 seconds left and Twymond Howard ties a career-high with 23 points to help UT Martin overcome a seven-point second half deficit 2015....USC Upstate ...... A......W 60-49 .... Heath Schroyer

Twymond Howard leads UT Martin with 15 points as the Skyhawks end the game on a 14-3 run and hold USC Upstate to 29.6 percent shooting for the contest

2015 ... Northwestern St. ..... A ...... W 104-79 ... Heath Schroyer

Lester Hudson concludes his career with 33 points, 12 rebounds and seven assists in UT Martin's Division-I postseason debut at the NIT after winning program's first OVC title

1983 ....Stephen F. Austin ...... N...... L 83-70 ..... Tom Hancock

Gulf South Conference Player of the Year Jerry Davis pours in 26 points as UT Martin wraps up the season at the NCAA Division II Tournament after winning its first GSC title **1983** ... **SE Missouri** ...... **A**...... **L 83-71** ..... **Tom Hancock** 

Gus Rudolph tallies a double-double (21 points and 18 rebounds) while Mitch Stentiford scores 21 points as UT Martin falls just short in overtime at the NCAA Division II Tournament

1982 ... SE Missouri ...... N...... L 56-53 ..... Art Tolis

Mitch Stentiford's 20 points and Larry Brooks' 12 rebounds lead UT Martin at the NCAA Division II Tournament but the program's first 20-win team comes up just short

1982 ... Central Missouri ..... A...... W 47-43 .... Art Tolis

All-Gulf South Conference first team honoree Larry Brooks leads UT Martin with 14 points as the program notches its first-ever postseason win in the NCAA Division II Tournament

## 2015-16 SKYHAUK MET'S GASKETBALL



#### Friday, November 13

Jacksonville State at Central Michigan, 3:30 p.m. Eastern Illinois at Indiana, 6:00 p.m. Coppin State at Eastern Kentucky, 6:00 p.m. Southeast Missouri at Dayton, 6:00 p.m. Tennessee State at Loyola (Md.), 6:30 p.m. Cincinnati Christian at Morehead State, 6:45 p.m. UT Martin at Oklahoma State, 7:00 p.m. Harris-Stowe at Murray State, 7:00 p.m. 1-Austin Peay at Vanderbilt, 7:00 p.m. 2-Belmont at Marquette, 8:00 p.m. Arkansas State at SIUE, 8:00 p.m.

#### Saturday, November 14

Piedmont College at Tennessee Tech, 7:30 p.m.

#### Sunday, November 15

Fort Valley State at Jacksonville State, 2:00 p.m. Southeast Missouri at Evansville, 2:00 p.m.

## Monday, November 16

Eastern Illinois at Ball State, 6:00 p.m. 1-Austin Peay at Indiana, 6:00 p.m. Bethune-Cookman at UT Martin, 6:00 p.m. Tennessee State at Ohio, 6:00 p.m. Oakwood at Jacksonville State, 7:00 p.m. Morehead State at Illinois State, 7:00 p.m. 3-Tennessee Tech at Air Force, 8:00 p.m. 2-Belmont at Arizona State, 9:00 p.m. Eastern Kentucky at UNC Wilmington, TBA

#### Tuesday, November 17

Middle Tennessee at Murray State, 7:00 p.m.

#### Wednesday, November 18

4-Jacksonville State at Virginia Tech, 6:00 p.m.
Western Kentucky at Belmont, 6:00 p.m.
IPFW at Austin Peay, 7:00 p.m.
Fisk at Tennessee State, 7:00 p.m.
Saint Louis at SIUE, 7:00 p.m.
3-Tennessee Tech at New Mexico State, 8:00 p.m.

Thursday, November 19 Southeast Missouri at Alabama A&M, 7:00 p.m.

Friday, November 20 5-UT Martin vs. Oral Roberts, 12:00 p.m. 6-Ball State at Eastern Kentucky, 5:00 p.m. Jacksonville State at Winthrop, 6:00 p.m. Murray State at Georgia, 6:00 p.m.

#### Saturday, November 21

Belmont at Evansville, 12:30 p.m.
6-South Carolina State at Eastern Kentucky, 1:00 p.m.
SIUE at IPFW, 1:30 p.m.
7-Austin Peay vs. Cal Poly, 3:30 p.m.
Morehead State at Northern Kentucky, 6:00 p.m.
5-UT Martin vs. FIU, 6:30 p.m.
Western Illinois at Eastern Illinois, 7:00 p.m.
Middle Tennessee at Tennessee State, 7:00 p.m.

#### Sunday, November 22

6-Longwood at Eastern Kentucky, 1:00 p.m.5-UT Martin at James Madison, 2:30 p.m.4-Jacksonville State at UAB, 4:00 p.m.7-Austin Peay vs. Northern Colorado/UMBC, TBA

#### Monday, November 23

8-Murray State vs. Milwaukee, 11:00 a.m.9-Belmont vs. South Alabama, 3:00 p.m.

#### Tuesday, November 24

8-Murray State vs. Pepperdine/Duquesne, 11 am/5 pm
9-Belmont vs. IUPUI/Kennesaw State, 2/4:30 p.m.
Jackson State at Tennessee Tech, 6:00 p.m.
Marshall at Morehead State, 6:00 p.m.
Campbell at SIUE, 7:00 p.m.
Reinhardt at Tennessee State, 7:00 p.m.
Southeast Missouri at Texas Rio Grande Valley, 7:00 p.m.
Alabama A&M at Jacksonville State, 8:00 p.m.

### Wednesday, November 25

Thomas More at Eastern Kentucky, 1:00 p.m. Harris-Stowe at UT Martin, 4:00 p.m. Oakland City at Austin Peay, 7:00 p.m. 8-Murray State vs. TBD, TBD

### Friday, November 27

10-Jacksonville State vs. Chicago State, 1:30 p.m.3-Robert Morris at Tennessee Tech, 6:00 p.m.

#### Saturday, November 28

10-Jacksonville State vs. Chattanooga/Alabama State, 11/1:30 p.m. Southern Utah at Eastern Kentucky, 12:00 p.m. Loyola Marymount at Southeast Missouri, 2:00 p.m. Southern Miss at Morehead State, 3:00 p.m. SIUE at Butler, 4:00 p.m. UC Clermont at Tennessee Tech, 5:30 p.m. Tennessee State at Kennesaw State, 6:00 p.m. Samford at Austin Peay, 7:00 p.m. Alabama A&M at Murray State, 7:00 p.m. Green Bay at Eastern Illinois, 7:00 p.m. Belmont at BYU, 8:00 p.m. UT Martin at Mississippi State, TBA

Sunday, November 29

3-Mississippi Valley State at Tennessee Tech, 2:00 p.m.

### Monday, November 30 Green Bay at SIUE, 7:00 p.m.

## Tuesday, December 1

Indiana State at Eastern Illinois, 7:00 p.m. Eastern Kentucky at Western Kentucky, 7:00 p.m. Lipscomb at Belmont, 7:00 p.m. UT Martin at UMKC, 7:05 p.m. Samford at Jacksonville State, 8:00 p.m.

### Wednesday, December 2

East Tennessee State at Tennessee Tech, 6:00 p.m. Austin Peay at Texas A&M-Corpus Christi, 7:00 p.m. Murray State at Houston, 7:00 p.m. Southeast Missouri at Southern Illinois, 7:00 p.m. Morehead State at Saint Louis, 7:00 p.m.

#### Thursday, December 3

SIUE at Milwaukee, 6:00 p.m. Belmont at Valparaiso, 7:00 p.m.

#### Saturday, December 5

Austin Peay at Troy, 12:00 p.m. Stetson at Tennessee State, 2:00 p.m. SIUE at Northwestern, 2:00 p.m. Morehead State at Indiana, 6:00 p.m. Southeast Missouri at Memphis, 6:00 p.m. Tennessee Tech at Lipscomb, 6:30 p.m. Northern Kentucky at Eastern Illinois, 7:00 p.m. Jacksonville at Jacksonville State, 7:00 p.m. Eastern Kentucky at Savannah State, 7:00 p.m. Evansville at Murray State, 7:30 p.m.

### Monday, December 7

Belmont at Lipscomb, 6:30 p.m.

# 2015-16 UT MARTIN MEATS GASKETBALL



<u>Tuesday, December 8</u> Bowling Green at Southeast Missouri, 7:00 p.m.

#### Wednesday, December 9

Eastern Kentucky at Kentucky, 6:00 p.m. 11-Eastern Illinois at Marshall, 6:00 p.m. SIUE at Southern Illinois, 7:00 p.m. UT Martin at Texas Tech, 8:00 p.m.

<u>Friday, December 11</u> UT Martin at Texas Rio Grande Valley, 7:00 p.m.

#### Saturday, December 12

12-Tennessee State vs. Grambling, 1:00 p.m. Austin Peay at IPFW, 1:30 p.m. Ole Miss at Southeast Missouri, 2:00 p.m. Eastern Illinois at Western Illinois, 2:00 p.m. Portland State at SIUE, 4:00 p.m. Eastern Kentucky at Marshall, 6:00 p.m. Tennessee Tech at Arkansas, 7:00 p.m.

#### Sunday, December 13

Alabama State at Jacksonville State, 3:00 p.m. Murray State at Illinois State, 3:00 p.m. 13-Morehead State at Pittsburgh, 3:00 p.m.

<u>Monday, December 14</u> Tennessee State at Stetson, 6:00 p.m.

#### Tuesday, December 15

Florida Atlantic at Eastern Kentucky, 6:00 p.m. Tennessee Tech at Chattanooga, 6:00 p.m. Ouachita Baptist at Belmont, 7:00 p.m. UT Martin at Saint Louis, 7:00 p.m.

<u>Wednesday, December 16</u> Austin Peay at North Florida, 6:30 p.m.

Thursday, December 17 Belmont at Middle Tennessee, 6:00 p.m. Lipscomb at Tennessee State, 7:00 p.m. 13-Morehead State at Eastern Washington, 8:05 p.m.

#### Friday, December 18

Eastern Kentucky at East Tennessee State, 6:00 p.m. Arkansas State at UT Martin, 6:00 p.m. Southern Illinois at Murray State, 7:00 p.m. Miami (Ohio) at Tennessee Tech, 7:30 p.m. Jacksonville State at Loyola Marymount, 8:00 p.m.

#### Saturday, December 19

Belmont at Cleveland State, 12:00 p.m. 11-Eastern Illinois at Houston, 3:00 p.m. 14-Tennessee State vs. Alcorn State, 4:00 p.m. Southeast Missouri at Northern Kentucky, 6:00 p.m.

#### Sunday, December 20

Austin Peay at Lipscomb, 2:00 p.m. 13-Western Carolina at Morehead State, 3:00 p.m.

#### Monday, December 21

15-Eastern Illinois vs. Omaha, 1:00 p.m. Eastern Kentucky at West Virginia, 6:00 p.m. Alcorn State at UT Martin, 6:00 p.m. Northern Colorado at Jacksonville State, 7:00 p.m. SIUE at USC, 10:00 p.m.

#### Tuesday, December 22

Murray State at Wright State, 6:00 p.m. Tennessee State at Illinois State, 6:00 p.m. Wofford at Austin Peay, 7:00 p.m. Southeast Missouri at Missouri State, 7:05 p.m. Tennessee Tech at Iowa, 7:30 p.m. 15-Eastern Illinois vs. Southern/N.C. Central, TBA

<u>Wednesday, December 23</u> 13-Morehead State at Davidson, 12:00 p.m.

<u>Sunday, December 27</u> Harris-Stowe at Southeast Missouri, 2:00 p.m.

#### Monday, December 28

Green Bay at Morehead State, 6:00 p.m. Texas A&M-Corpus Christi at Austin Peay, 7:00 p.m. Hannibal-LaGrange at Eastern Illinois, 7:00 p.m. Grand Canyon at SIUE, 7:00 p.m. Valparaiso at Belmont, 7:00 p.m.

#### Tuesday, December 29

UT Martin at Florida Atlantic, 11:00 a.m. Manhattan at Eastern Kentucky, 1:00 p.m. Tennessee State at Tennessee, 6:00 p.m. Jacksonville State at Alabama, 7:00 p.m.

#### Wednesday, December 30

Morehead State at East Tennessee State, 6:00 p.m.

Westminster (Mo.) at Austin Peay, 7:00 p.m. Brescia at Murray State, 7:00 p.m.

#### Thursday, December 31

\*Belmont at Southeast Missouri, 12:00 p.m. \*Eastern Illinois at Tennessee Tech, 3:00 p.m. \*SIUE at Jacksonville State, 4:30 p.m.

#### Saturday, January 2

\*Morehead State at Murray State, 2:00 p.m. \*Tennessee State at Southeast Missouri, 4:15 p.m. \*Eastern Illinois at Jacksonville State, 4:30 p.m. Boyce College at UT Martin, 6:00 p.m. \*Eastern Kentucky at Austin Peay, 7:00 p.m. \*SIUE at Tennessee Tech, 7:30 p.m.

#### Wednesday, January 6

\*Tennessee State at Eastern Illinois, 7:00 p.m. \*Belmont at SIUE, 8:00 p.m.

#### Thursday, January 7

\*Southeast Missouri at Morehead State, 5:00 p.m. \*UT Martin at Eastern Kentucky, 7:00 p.m. \*Tennessee Tech at Murray State, 7:00 p.m. \*Jacksonville State at Austin Peay, 7:30 p.m.

#### <u>Saturday, January 9</u>

\*Southeast Missouri at Eastern Kentucky, 1:00 p.m. \*Eastern Illinois at Belmont, 2:00 p.m. \*UT Martin at Morehead State, 5:00 p.m. \*Jacksonville State at Murray State, 5:30 p.m. \*Tennessee Tech at Austin Peay, 7:00 p.m. \*SIUE at Tennessee State, 7:30 p.m.

#### Wednesday, January 13

\*Tennessee Tech at UT Martin, 6:00 p.m. \*Jacksonville State at Southeast Missouri, 7:45 p.m.

#### Thursday, January 14

- \*Austin Peay at Tennessee State, 7:30 p.m.
  \*Eastern Kentucky at Eastern Illinois, 8:00 p.m.
  \*Murray State at Belmont, 8:00 p.m.
- \*Morehead State at SIUE, 8:00 p.m.

#### Saturday, January 16

\*UT Martin at Jacksonville State, 12:00 p.m. \*Eastern Kentucky at SIUE, 1:00 p.m. \*Morehead State at Eastern Illinois, 3:15 p.m.

### 2015-16 SKYHAUK MEN'S CASKETCALL



\*Austin Peay at Belmont, 7:00 p.m. \*Murray State at Tennessee State, 7:30 p.m. \*Southeast Missouri at Tennessee Tech, 7:30 p.m.

<u>Tuesday, January 19</u> Hannibal-LaGrange at Southeast Missouri, 7:00 p.m.

#### Thursday, January 21

\*Jacksonville State at Eastern Kentucky, 6:00 p.m.
\*Tennessee Tech at Morehead State, 6:00 p.m.
\*SIUE at Austin Peay, 7:00 p.m.
\*Eastern Illinois at Murray State, 7:00 p.m.
\*Belmont at UT Martin, 8:00 p.m.

Saturday, January 23

\*Jacksonville State at Morehead State, 11:00 a.m. \*Tennessee Tech at Eastern Kentucky, 1:00 p.m. \*UT Martin at Southeast Missouri, 4:15 p.m. \*Tennessee State at Belmont, 5:00 p.m. \*Eastern Illinois at Austin Peay, 7:00 p.m. \*SIUE at Murray State, 7:00 p.m.

Wednesday, January 27

\*Austin Peay at Morehead State, 6:45 p.m. \*Murray State at Eastern Kentucky, 7:00 p.m.

#### Thursday, January 28

\*UT Martin at Eastern Illinois, 7:00 p.m. \*Belmont at Jacksonville State, 7:00 p.m.

- \*Southeast Missouri at SIUE, 8:00 p.m.
- \*Tennessee State at Tennessee Tech, 8:00 p.m.

#### Saturday, January 30

- \*Murray State at UT Martin, 3:00 p.m.
- \*Austin Peay at Southeast Missouri, 4:15 p.m.
- \*Tennessee State at Jacksonville State, 4:30 p.m.
- \*Eastern Illinois at SIUE, 5:00 p.m.
- \*Morehead State at Eastern Kentucky, 6:00 p.m.
- \*Belmont at Tennessee Tech, 7:30 p.m.

<u>Monday, February 1</u> St. Ambrose at Eastern Illinois, 7:00 p.m.

#### <u>Thursday, February 4</u>

\*Austin Peay at UT Martin, 6:00 p.m.
\*Eastern Kentucky at Tennessee State, 7:00 p.m.
\*Morehead State at Belmont, 7:00 p.m.
\*Murray State at Southeast Missouri, 8:00 p.m.

#### Saturday, February 6

\*Southeast Missouri at Eastern Illinois, 11:00 a.m.
\*Tennessee Tech at Jacksonville State, 4:30 p.m.
\*Eastern Kentucky at Belmont, 5:00 p.m.
\*UT Martin at SIUE, 5:00 p.m.
\*Austin Peay at Murray State, 7:00 p.m.
\*Morehead State at Tennessee State, 7:30 p.m.

#### Wednesday, February 10

\*Tennessee Tech at Tennessee State, 7:30 p.m. \*Jacksonville State at Belmont, 7:30 p.m. \*Austin Peay at Eastern Illinois, 8:00 p.m.

#### Thursday, February 11

\*Eastern Kentucky at Morehead State, 6:00 p.m. \*Southeast Missouri at UT Martin, 6:00 p.m. \*Murray State at SIUE, 7:00 p.m.

#### Saturday, February 13

\*Belmont at Morehead State, 11:00 a.m. \*Tennessee State at Eastern Kentucky, 1:00 p.m. \*SIUE at Eastern Illinois, 7:00 p.m. \*Southeast Missouri at Murray State, 7:00 p.m. \*UT Martin at Austin Peay, 7:30 p.m. \*Jacksonville State at Tennessee Tech, 7:30 p.m.

<u>Tuesday, February 16</u> St. Catharine at Morehead State, 6:00 p.m.

#### Thursday, February 18

\*Tennessee State at Morehead State, 6:00 p.m.
\*Eastern Illinois at UT Martin, 6:00 p.m.
\*SIUE at Southeast Missouri, 7:00 p.m.
\*Belmont at Eastern Kentucky, 8:00 p.m.

#### Saturday, February 20

\*Eastern Illinois at Southeast Missouri, 4:15 p.m.
\*Tennessee Tech at Belmont, 5:00 p.m.
\*SIUE at UT Martin, 6:00 p.m.
\*Murray State at Austin Peay, 7:00 p.m.
\*Jacksonville State at Tennessee State, 7:30 p.m.

#### Thursday, February 25

\*Tennessee State at UT Martin, 6:00 p.m.
\*Morehead State at Tennessee Tech, 6:00 p.m.
\*Austin Peay at SIUE, 7:00 p.m.
\*Eastern Kentucky at Jacksonville State, 7:00 p.m.
\*Murray State at Eastern Illinois, 8:30 p.m.

#### Saturday, February 27

\*Morehead State at Jacksonville State, 4:30 p.m.
\*Southeast Missouri at Austin Peay, 7:00 p.m.
\*UT Martin at Murray State, 7:00 p.m.
\*Belmont at Tennessee State, 7:30 p.m.
\*Eastern Kentucky at Tennessee Tech, 7:30 p.m.

#### Wednesday, March 2

16-OVC Tournament First Round, 6:00/8:00 p.m.

<u>Thursday, March 3</u> 16-OVC Tournament Quarterfinals, 6:00/8:00 p.m.

<u>Friday, March 4</u> 16-OVC Tournament Semifinals, 6:30/8:30 p.m.

<u>Saturday, March 5</u> 16-OVC Tournament Championship, 5:00 p.m.

\* - Denotes OVC contest All Times CST; dates/times subject to change

#### **Tournament Key**

1-Maui Jim Maui Invitational Opening Games (campus sites) 2-Legends Classic (campus sites) 3-Air Force Classic (campus sites) 4-Emerald Coast Classic (campus sites) 5-JMU Men Against Breast Cancer Classic (Harrisonburg, Va.) 6-@EKUHoops Classic (Richmond, Ky.) 7-Maui Jim Maui Invitational Regional Games (Greeley, Colo.) 8-Gulf Coast Showcase (Estero, Fla.) 9-Legends Classic (Kennesaw, Ga.) 10-Emerald Coast Classic (Niceville, Fla.) 11-Global Sports Las Vegas Invite (campus sites) 12-HBCU Legends Hardwood Classic (Chicago, Ill.) 13-Gotham Classic (campus sites) 14-HBCU Heritage Hardwood Classic (Memphis, Tenn.) 15-Global Sports Las Vegas Invite (Las Vegas, Nev.) 16-OVC Tournament (Nashville, Tenn.)

### 2015-16 UT MARTIN MEATS GASKETGALL





One of the most successful seasons in University of Tennessee at Martin men's basketball history played out under first-year head coach Heath Schroyer in 2014-15. Schroyer, who was hired after the Skyhawks posted an 8-23 overall record and 3-13 mark in the Ohio Valley Conference in 2013-14, oversaw a remarkable resurgence of the UT Martin program. The Skyhawks finished one win shy of the school record, going 21-13 with a 10-6 league mark while notching the first three postseason victories in the program's Division-I history (since 1992). The 13-win increase was tied for the fourth-best improvement in Division-I behind only Temple (17), UC Davis (16) and Northern Iowa (15) as UT Martin advanced all the way to the Final Four of the 2015 CollegeInsider.com Postseason Tournament before falling to eventual champion Evansville. Out of 345 Division-I members, the Skyhawks were one of the final 14 teams alive in the hunt for a postseason championship.

A staple of UT Martin's success in 2014-15 was attributed to its gritty



Marshun Newell was an All-OVC second team honoree and also hit the game-winner at EKU in the CIT.

performances on the road, as the Skyhawks ranked first nationally with 12 road victories (also a school record). That came after UT Martin had posted just 11 combined road wins over the past five seasons.

The tone for the Skyhawks' successful campaign was set in just the second game of the season. Following a 79-63 loss at Big East member Marquette to open the season, UT Martin engineered an incredible come-frombehind win at Arkansas State on Nov. 17. The Skyhawks were down by 19 points early in the second half before staging a comeback for the ages, as Twymond Howard scored 21 of his team-best 23 points in the second half to lift UT Martin to a 75-73 victory. It was the program's first win in Jonesboro since 1968.

The Skyhawks then broke a school record for largest margin of victory in their home opener on Nov. 20, defeating Champion Baptist by a 115-29 margin. UT Martin broke a record that had stood since 1991 and also set a new mark for fewest points allowed in the Division-I era.

UT Martin then notched another road win with a convincing 74-56 win at Bethune-Cookman before falling by a 75-64 margin at Big Ten Conference power Nebraska. The Skyhawks were within four points of the Cornhuskers with nine minutes left to play before coming up short against a squad that was nationally ranked for the first two weeks of the season.

The road streak continued with three more nonconference wins away from home, as UT Martin knocked off Northern Kentucky (71-56), Longwood (77-67) and Illinois-Chicago (81-78 in overtime). The victory at Longwood came with a price, as the Skyhawks lost four-year starting power forward Myles Taylor for the season after the Preseason All-OVC honoree reaggravated a knee injury he suffered at the end of his sophomore campaign.

The gutsy win at Illinois-Chicago also served as a coming-out party of sorts for senior guard Deville Smith, who transferred in from UNLV where he played for Schroyer when he was the Runnin' Rebels associate head coach. Smith – who received an NCAA waiver to play immediately – tallied a career-high 26 points, seven assists, six rebounds, five blocks and three steals against the Flames. According to STATS, LLC, Smith's final stat line marked the first time a player had at least 25 points, five assists, five rebounds, five blocks and three steals in a single game featuring two NCAA Division-I teams since Minnesota's Joel Przybilla accomplished the feat against Iowa on Jan. 12, 2000.

UT Martin then held its own before falling 64-54 at eventual National Invitation Tournament participant Illinois State on Dec. 17, its eighth road game in the first nine outings of the season. The Skyhawks then returned home to defeat Presbyterian by a 77-60 margin on Dec. 20, marking the best 10-game start (7-3) for UT Martin since 2001-02.

In their next game, the Skyhawks were only down by eight points at the halftime break to future NCAA Tournament team Butler before falling 64-37. A disappointing 63-60 home loss to Maryland-Eastern Shore then followed before UT Martin rounded out nonconference play with an 84-61 home win over Crowley's Ridge.

The Skyhawks opened OVC action at home against defending OVC Tournament champion Eastern Kentucky. UT Martin led from the 11:44 mark of the first half until 4:32 to go in the second half before the Colonels came back for a 66-58 win. The Skyhawks then bounced back with an impressive 75-72 overtime triumph over Morehead State just two days later. That victory snapped a nine-game losing skid since 2009 to the Eagles and also passed UT Martin's win total from the previous season.

Another lengthy losing streak to a conference foe was snapped in the Skyhawks' next outing, as UT Martin dialed up a 63-60 overtime win at Tennessee Tech. That marked the program's first win over the Golden Eagles since March 3, 2009 – ending an eight-game skid.

UT Martin then grinded out a 55-52 home win over Jacksonville State for the fourth 3-1 start to the OVC season in program history and first since the 2002-03 campaign. The Skyhawks' rise did not go unnoticed on the national level, as Mike Lopresti of NCAA.com identified UT Martin as one of 10 midseason candidates for the All-Improved list. The Skyhawks were referenced along the likes of Notre Dame, Maryland, TCU, DePaul, UC Davis, Hofstra, Cornell,

### 2015-16 UT MARTIN MEN'S BASKETBALL





#### Deville Smith tallied All-OVC second and OVC All-Newcomer accolades after a remarkable season.

Lamar and Temple.

The Skyhawks then held a nine-point halftime advantage at eventual OVC Tournament champion Belmont before narrowly falling 72-67. A pair of OVC wins followed as UT Martin dispatched Southeast Missouri (70-53) and Eastern Illinois (81-51) in a span of five days. The Skyhawks led wire-to-wire against Eastern Illinois and registered their first 30-plus point conference victory since a 92-62 win over Southeast Missouri on Feb. 20, 1997.

The Skyhawks then pushed OVC regular season champion Murray State to the brink before falling on the road, 65-62. That would be the first of two tight matchups with the Racers, who finished the season with a perfect 16-0 OVC mark before advancing to the NIT quarterfinals.

A monster night by redshirt senior guard Marshun Newell (career-highs of 23 points, 17 rebounds) helped UT Martin get back on the right track with a 76-64 win at Austin Peay to open the month of February, as the Skyhawks won in Clarksville for the first time in exactly six years. UT Martin then recorded a 6459 win over SIU Edwardsville to improve to 7-3 in the OVC standings.

A rare defensive letdown at Southeast Missouri resulted in a 98-76 loss but the Skyhawks won their next two contests – a 67-61 win over Austin Peay followed by a 75-73 overtime road victory at Eastern Illinois. The Austin Peay win marked the first season sweep over Austin Peay since 1995-96 and was the 100th in Schroyer's career while the Eastern Illinois game was decided on a tip-in layup by Howard with 3.7 seconds remaining.

UT Martin fell 76-68 at SIU Edwardsville before closing out the OVC regular season with a 69-52 win at Tennessee State and a narrow 73-67 home loss to Murray State. The Skyhawks led over the Racers in the regular season finale before the loss settled UT Martin in for the No. 4 seed in the OVC Tournament.

The Skyhawks failed to find a rhythm offensively in the OVC quarterfinals against Morehead State, falling by a 76-65 margin. However, that would not mark the end of UT Martin's season, as the Skyhawks accepted an invitation into the CIT, reaching the postseason for just the second time in the program's Division-I history (also playing in the 2009 NIT).

True to form, UT Martin's road to the CIT semifinals was on the road – as the Skyhawks chalked up three straight road victories to get to that point.

The CIT-opening win at Northwestern State was an offensive explosion, as UT Martin posted a 104-79 victory. The Skyhawks never trailed in the contest and drained a school-record 16 three-pointers. Individually, Alex Anderson canned seven trifectas on his way to a career-best 30 points while Smith notched a triple-double of 21 points, 12 rebounds and 11 assists. He became just the second player in program history to accumulate a triple-double, tallying only the 11th triple-double in OVC history.

Less than 48 hours later and after a 780-mile bus ride, the Skyhawks grinded out a 60-49 win at USC Upstate in the second round of the CIT. UT Martin did not take a lead until 5:37 left to play in the game and ended the contest on a 14-3 run.

Four days later, the Skyhawks found themselves squaring off against a familiar foe in OVC rival Eastern Kentucky. In a game that swayed backand-forth throughout, Newell emerged as the hero, as he buried a three-pointer in front of the Skyhawk bench with 3.3 seconds left for the game-winning bucket in UT Martin's 70-69 win. The victory was the Skyhawks' first in Richmond since 2003.

In a nationally-televised CIT Final Four showdown at Evansville, the Skyhawks matched the Purple Aces blow-for-blow in the first half before UT Martin ultimately ran out of gas, falling 79-67.

Schroyer concluded the season by taking home the Tennessee Sports Writers Association Men's Basketball Coach of the Year honors. He was also one of 16 finalists for the 2015 Hugh Durham National Coach of the Year Award, which honors the nation's top mid-major coach. Schroyer guided UT Martin to just the sixth 20-win campaign in program history and second at the Division-I level (first time since 2008-09). The Skyhawks also received votes throughout the season in the College Insider Mid-Major Poll for the first time since 2008-09.

39

The trio of Smith, Newell and Howard each earned All-OVC accolades. Smith and Newell were both named to the All-OVC second team as well as the National Association of Basketball Coaches All-District 19 second team. Howard joined Smith on the five-man OVC All-Newcomer squad while Smith was also one of 26 finalists for the Riley Wallace Award, presented annually to the nation's top transfer.

All in all, four Skyhawks (Smith, Howard, Anderson, Arkeem Joseph) garnered adidas OVC Newcomer of the Week honors during the season. UT Martin became only the second team in the league's history to tally four different recipients on the weekly top newcomer list, joining former member Middle Tennessee in 1999-2000.

UT Martin led the OVC and was 15th in the nation in three-point field goal percentage (.394), defensive rebounding (30.5 per game) and defensive rebound percentage (.747). Individually, Anderson led the OVC and ranked third nationally in three-point field goals made (2.8 per game) while Smith (35.9 minutes per game), Newell (35.3), Anderson (34.9) and Howard (34.8) ranked first through fourth in the OVC in playing time.

### 2015-16 SKYHAULK MEN'S GASKETCALL



Overall record: 21-13 Conf: 10-6 Home: 9-3 Away: 12-9 Neutral: 0-1

					Total		3-Poir	nt	F-Thro	w		Rebou	inds									
##	Player	gp-gs	min	avg	fg-fga	fg%	3fg-fga	3fg%	ft-fta	ft%	off	def	tot	avg	pf	dq	а	to	blk	stl	pts	avg
24	SMITH, Deville	34-33	1220	35.9	170-410	.415	61-190	.321	68-103	.660	18	135	153	4.5	69	2	153	102	19	59	469	13.8
30	HOWARD, Twymond	34-33	1182	34.8	167-351	.476	21-61	.344	106-148	.716	62	161	223	6.6	85	3	58	61	20	29	461	13.6
25	NEWELL, Marshun	34-34	1199	35.3	146-354	.412	69-170	.406	85-112	.759	52	182	234	6.9	59	0	91	75	3	35	446	13.1
03	ANDERSON, Alex	34-33	1187	34.9	141-292	.483	94-196	.480	48-54	.889	11	69	80	2.4	35	0	66	43	0	14	424	12.5
33	TAYLOR, Myles	7-7	142	20.3	25-34	.735	0-1	.000	28-35	.800	12	30	42	6.0	23	1	7	12	3	3	78	11.1
40	MARTINEZ, Javier	33-15	514	15.6	78-111	.703	0-0	.000	31-41	.756	59	67	126	3.8	67	3	6	18	6	8	187	5.7
20	JOSEPH, Arkeem	30-8	466	15.5	69-132	.523	0-0	.000	8-27	.296	42	42	84	2.8	52	1	6	31	4	1	146	4.9
01	OLDHAM, Dee	7-0	117	16.7	6-17	.353	3-10	.300	8-14	.571	3	20	23	3.3	4	0	11	5	1	5	23	3.3
04	LEE, Richard	25-0	184	7.4	16-34	.471	10-21	.476	2-3	.667	4	8	12	0.5	15	0	2	4	0	2	44	1.8
00	DAVIS, CJ	15-0	37	2.5	9-22	.409	6-16	.375	1-3	.333	1	1	2	0.1	1	0	1	0	0	3	25	1.7
10	ROWE, Chandler	34-7	357	10.5	17-43	.395	1-1	1.000	18-27	.667	29	41	70	2.1	69	6	13	18	6	10	53	1.6
11	DURHAM, Terrence	29-0	213	7.3	6-25	.240	1-9	.111	8-13	.615	3	22	25	0.9	25	0	21	15	1	8	21	0.7
02	TAYLOR, Khristian	16-0	43	2.7	4-8	.500	2-4	.500	1-2	.500	1	13	14	0.9	2	0	3	1	0	1	11	0.7
05	HAWKS, Harrison	5-0	14	2.8	1-5	.200	0-2	.000	0-0	.000	0	0	0	0.0	0	0	3	1	0	0	2	0.4
	Team										35	52	87					8				
	Total	34	6875		855-1838	.465	268-681	.394	412-582	.708	332	843	1175	34.6	506	16	441	394	63	178	2390	70.3
	Opponents	34	6875		805-1859	.433	245-706	.347	369-521	.708	286	750	1036	30.5	562	13	434	354	105	195	2224	65.4

TEAM STATISTICS	UTM	OPP	Date	e	Opponent		Score	Att.
SCORING	2390	2224	11/1	14/14	at Marguette	L	63-79	12901
Points per game	70.3	65.4	11/1	17/14	at Arkansas State	W	75-73	1517
Scoring margin	+4.9	-	11/2	20/14	CHAMPION BAPTIST	W	115-29	1451
FIELD GOALS-ATT	855-1838	805-1859	11/2	25/14	at Bethune-Cookman	W	74-56	901
Field goal pct	.465	.433	11/2	28/14	at Nebraska	L	64-75	15987
3 POINT FG-ATT	268-681	245-706	12/0	)3/14	at Northern Kentucky	W	71-56	1272
3-point FG pct	.394	.347	12-0	06-14	at Longwood	W	77-67	1038
3-pt FG made per game	7.9	7.2	12-1	15-14	at Illinois-Chicago	Wot	81-78	1599
FREE THROWS-ATT	412-582	369-521	12/1	17/14	at Illinois State	L	54-64	4037
Free throw pct	.708	.708	12/2	20/14	PRESBYTERIAN	W	77-60	1139
F-Throws made per game	12.1	10.9	12/2	22/14	at Butler	L	37-64	5891
REBOUNDS	1175	1036	12-3	30-14	UMES	L	60-63	917
Rebounds per game	34.6	30.5	1-1-	15	CROWLEY'S RIDGE	W	84-61	727
Rebounding margin	+4.1	-	* 1/8/1	15	EASTERN KENTUCKY	L	58-66	3108
ASSISTS	441	434	* 1/10	)/15	MOREHEAD STATE	Wot	75-72	2132
Assists per game	13.0	12.8	* 01/1	15/15	at Tennessee Tech	W	63-60	1856
TURNOVERS	394	354	* 1/17		JACKSONVILLE STATE	W	55-52	2605
Turnovers per game	11.6	10.4	* 1/22	2/15	at Belmont	L	67-72	2426
Turnover margin	-1.2	-	* 1/24	/15	SOUTHEAST MISSOURI	W	70-53	2983
Assist/turnover ratio	1.1	1.2	* 1/29		EASTERN ILLINOIS	W	81-51	3103
STEALS	178	195			at Murray State	L	62-65	6302
Steals per game	5.2	5.7	* 2/5/2		at Austin Peay	W	76-64	3140
BLOCKS	63	105	* 2/7/1		SIU EDWARDSVILLE	W	64-59	2417
Blocks per game	1.9	3.1			at Southeast Missouri	L	76-98	2431
ATTENDANCE	27485	75540	* 2/14		AUSTIN PEAY	W	67-61	1903
Home games-Avg/Game	12-2290	21-3557	* 2/19		at Eastern Illinois	Wot	75-73	1202
Neutral site-Avg/Game	-	1-839			at SIU Edwardsville	L	68-76	1810
					at Tennessee State	W	69-52	683
		otals	* 2/28		MURRAY STATE	L	67-73	5000
UT Martin 1122		2390			vs Morehead State	L	65-76	839
Opponents 1044	1150 30 2	2224	3/19		at Northwestern State	W	104-79	2712
			+ 03/2		at USC Upstate	W	60-49	688
					at Eastern Kentucky	W	70-69	3300
			3/31	/15	at Evansville	L	66-79	3008

41

\* = Conference game

FINAL OVC STATS

UXA

**m** 

	RECO	RD:			ov	<b>ERA</b>	LL	н	ОМЕ		A	WAY			NEU	TRA	L	_				
	ALL G	AMES				10-6			6-2			4-4			0	-0		_				
	CONFI	ERENC	E			10-6			6-2			4-4			0	-0						
	NON-0	CONFE	RENC	E		0-0			0-0			0-0			0	-0						
					Total		3-Poir	nt	F-Thro	w		Rebou	inds									
<u>##</u>	Player	gp-gs	min	avg	fg-fga	fg%	3fg-fga	3fg%	ft-fta	ft%	off	def	tot	avg	pf	dq	а	to	blk	stl	pts	avg
25	NEWELL, Marshun	16-16	601	37.6	82-182	.451	34-75	.453	40-56	.714	22	110	132	8.3	26	0	39	34	0	12	238	14.9
24	SMITH, Deville	16-16	588	36.8	80-187	.428	30-83	.361	32-56	.571	10	65	75	4.7	27	0	69	49	5	22	222	13.9
30	HOWARD, Twymond	16-15	556	34.8	75-164	.457	9-27	.333	53-71	.746	29	81	110	6.9	43	3	28	27	9	13	212	13.3
03	ANDERSON, Alex	16-16	591	36.9	62-131	.473	43-90	.478	26-27	.963	5	29	34	2.1	16	0	32	19	0	5	193	12.1
40	MARTINEZ, Javier	16-14	248	15.5	37-51	.725	0-0	.000	13-18	.722	27	31	58	3.6	37	2	2	11	2	1	87	5.4
20	JOSEPH, Arkeem	16-0	229	14.3	38-65	.585	0-0	.000	3-15	.200	20	26	46	2.9	23	0	2	17	0	0	79	4.9
04	LEE, Richard	13-0	128	9.8	10-21	.476	6-14	.429	2-3	.667	3	4	7	0.5	9	0	1	2	0	2	28	2.2
10	ROWE, Chandler	16-3	203	12.7	7-17	.412	0-0	.000	11-17	.647	13	25	38	2.4	42	4	3	9	6	5	25	1.6
00	DAVIS, CJ	7-0	12	1.7	2-9	.222	2-7	.286	0-0	.000	1	1	2	0.3	0	0	0	0	0	0	6	0.9
02	TAYLOR, Khristian	9-0	13	1.4	1-2	.500	1-2	.500	0-0	.000	0	4	4	0.4	1	0	1	0	0	0	3	0.3
11	DURHAM, Terrence	12-0	78	6.5	0-6	.000	0-1	.000	0-2	.000	0	6	6	0.5	11	0	8	9	0	3	0	0.0
12	HAWKS, Harrison	1-0	3	3.0	0-0	.000	0-0	.000	0-0	.000	0	0	0	0.0	0	0	0	0	0	0	0	0.0
	Team										17	29	46					5				
	Total	16	3250		394-835	.472	125-299	.418	180-265	.679	147	411	558	34.9	235	9	185	182	22	63	1093	68.3
	Opponents	16	3250		380-888	.428	124-348	.356	163-247	.660	140	344	484	30.3	258	5	198	133	57	85	1047	65.4

TEAM STATISTICS	UTM	OPP		Date	Opponent		Score	Att.
SCORING	1093	1047	*	1/8/15	EASTERN KENTUCKY	L	58-66	3108
Points per game	68.3	65.4	*	1/10/15	MOREHEAD STATE	Wot	75-72	2132
Scoring margin	+2.9	-	*	01/15/15	at Tennessee Tech	W	63-60	1856
FIELD GOALS-ATT	394-835	380-888	*	1/17/15	JACKSONVILLE STATE	W	55-52	2605
Field goal pct	.472	.428	*	1/22/15	at Belmont	L	67-72	2426
3 POINT FG-ATT	125-299	124-348	*	1/24/15	SOUTHEAST MISSOURI	W	70-53	2983
3-point FG pct	.418	.356	*	1/29/15	EASTERN ILLINOIS	W	81-51	3103
3-pt FG made per game	7.8	7.8	*	01/31/15	at Murray State	L	62-65	6302
FREE THROWS-ATT	180-265	163-247	*	2/5/15	at Austin Peay	W	76-64	3140
Free throw pct	.679	.660	*	2/7/15	SIU EDWARDSVILLE	W	64-59	2417
F-Throws made per game	11.3	10.2	*	02-12-15	at Southeast Missouri	L	76-98	2431
REBOUNDS	558	484	*	2/14/15	AUSTIN PEAY	W	67-61	1903
Rebounds per game	34.9	30.3	*	2/19/15	at Eastern Illinois	Wot	75-73	1202
Rebounding margin	+4.6	-	*	02/21/15	at SIU Edwardsville	L	68-76	1810
ASSISTS	185	198	*	02/26/15	at Tennessee State	W	69-52	683
Assists per game	11.6	12.4	*	2/28/15	MURRAY STATE	L	67-73	5000
TURNOVERS	182	133						
Turnovers per game	11.4	8.3	*	= Conference	e game			
Turnover margin	-3.1	-			0			
Assist/turnover ratio	1.0	1.5						
STEALS	63	85						
Steals per game	3.9	5.3						
BLOCKS	22	57						

BLOCKS			2	2	57
Blocks per game			1.	4	3.6
ATTENDANCE			2325	1	19850
Home games-Avg/Ga	me		8-290	6	8-2481
Neutral site-Avg/Gam	е			-	0-0
Score by Periods	1st	2nd	ОТ	Totals	
UT Martin	536	535	22	1093	
Opponents	496	534	17	1047	

Ē

# 2015-16 SKYTHUK MET'S CASKETCALL

4

UTM



### GAME 2



Friday, Nov. 14 Bradley Center - Milwaukee, Wis. UTM: 0-1 / MU: 1-0

<u>HIGH</u>	<u>UTM</u>	<u>MU</u>
Points:	Smith (12)	Johnson (20)
Rebounds:	MTaylor (11)	Anderson (7)
Assists:	Newell (3)	Carlino (7)
Steals:	3 Tied (1)	Anderson/Johnson (4)
Blocks:	Newell (1)	Johnson/DeWilson (2)

#### SKYHAWKS BATTLE BUT FALL 79-63 IN SEASON OPENER **AT MAROUETTE**

The University of Tennessee at Martin men's basketball team gave a valiant effort in its season opener at Marquette before falling by a 79-63 margin at the BMO Harris Bradley Center.

A trio of newcomers led the Skyhawks in scoring in head coach Heath Schroyer's UT Martin debut, led by Deville Smith's 12 points. Twymond Howard and Alex Anderson each added 11 points for UT Martin while Marshun Newell provided nine points, five rebounds and a team-high three assists.

Myles Taylor snared a game-high 11 rebounds in only 15 minutes of play before fouling out, helping the Skyhawks outrebound their Big East Conference opponent by a 34-25 margin.

Marquette was led by Jajuan Johnson, who scored a game-high 20 points. Juan Anderson (16 points, seven rebounds), Matt Carlino (11 points, seven assists) and Deonte Burton (10 points) also cracked double-figures in the scoring column for the Golden Eagles.



Monday, Nov. 17 Convocation Center - Jonesboro, Ark. UTM: 1-1 / ASU: 0-1

<u>HIGH</u>	<u>UTM</u>
Points:	Howard (23
Rebounds:	MTaylor (9
Assists:	Smith (5)
Steals:	Smith (5)
Blocks:	None

ASU ard (23) Livingston (26) ylor (9) Livingston (9) Golden (3) 3 Tied (2) Livingston (1)

#### UTM GRINDS OUT 75-73 **COMEBACK VICTORY** AT ARKANSAS STATE

Down by 19 points early in the second half, the University of Tennessee at Martin men's basketball team staged a comeback for the ages at Arkansas State, downing the Red Wolves by a 75-73 victory to give firstyear head coach Heath Schroyer his first win as a Skyhawk.


Down by 43-24 with 18:54 left, Howard and Newell put the Skyhawks on their back to post UT Martin's first victory in Jonesboro since 1968. The duo combined to score 33 of UT Martin's 52 points in the final 20 minutes to snap a seven-game skid against the perennial Sun Belt Conference power.

Howard poured in 21 of his team-best 23 points in the second half, shooting 9-for-15 from the floor to go along with five rebounds, three assists and a steal in 37 minutes. Newell tallied 12 of his 15 points in the final half, connecting on a careerhigh four 3-pointers (in five attempts).

Myles Taylor narrowly missed a doubledouble with 11 points and nine rebounds while the backcourt of Deville Smith (11 points, five assists, five steals and three rebounds) and Alex Anderson (nine points, three steals) helped UT Martin shoot 56.7 percent (17-for-30) in the second half.

Arkansas State was led by Anthony Livingston's 26 points and nine rebounds. Cameron Golden (17) and Sean Gardner (15) also reached double-figures in the scoring column for the Red Wolves.

### **GAME 3**



Thursday, Nov. 20 Elam Center - Martin, Tenn. UTM: 2-1 / CBC: 1-8

<u>HIGH</u>	<u>UTM</u>	<u>CBC</u>
Points:	MTaylor (18)	Hurst (13)
<b>Rebounds:</b>	Howard/KTaylor (9)	) Hurst (5)
Assists:	Smith (9)	Johnson (3)
Steals:	4 Tied (2)	4 Tied (1)
Blocks:	MTaylor (3)	Hurst/Linville (1)

#### **SKYHAWKS COAST TO 115-29** WIN OVER CHAMPION BAPTIST IN HOME OPENER

A pair of school records were broken as the University of Tennessee at Martin men's basketball team soared to a 115-29 victory over Champion Baptist in the Kathleen and Tom Elam Center.

UT Martin set a school record for biggest margin of victory (previously 76 points against St. Louis Christian on Jan. 5, 1991) and also lowest points allowed in the Division-I era (1992-present).

All 14 Skyhawks who saw playing time scored, as no UT Martin player logged more than 18 minutes of time on the court. Myles Taylor scored a game-high 18 points with three blocks for the Skyhawks while Alex Anderson and Richard Lee (5-for-5 shooting, 3-for-3 from three-point range in collegiate debut) added 13 points apiece.

Twymond Howard scored 12 points with a career-best nine rebounds while Marshun Newell tallied 10 points for the Skyhawks. Deville Smith handed out a career-high nine assists (against zero turnovers) and Khristian Taylor set a new career-high with nine rebounds.

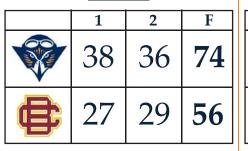
As a team, UT Martin shot 60.6 percent (43-for-71), including 14 three-pointers in 29 attempts, falling one trifecta short of the school record.

Champion Baptist, a member of the Association of Christian College Athletics located in Hot Springs, Ark., was led by 13 points and five rebounds out of Stephen Hurst. The Tigers shot 23.1 percent (12-for-52) from the floor for the contest.

### 2015-16 UT MARTIN MEA'S CASKETCALL



#### GAME 5



Tuesday, Nov. 25 Moore Gym - Daytona Beach, Fla. UTM: 3-1 / MU: 2-3

<u>HIGH</u>	<u>UTM</u>	<b>BCU</b>
Points:	MTaylor (16)	Trapp (11)
<b>Rebounds:</b>	MTaylor (9)	Brewer (6)
Assists:	Smith/Oldham (5)	Kynard (3)
Steals:	MTaylor/Smith (2)	Dulin (2)
Blocks:	Smith (3)	None

#### UTM FLIES HIGH FOR THIRD STRAIGHT WIN, 74-56 AT BETHUNE-COOKMAN

A balanced scoring attack and hard-nosed defense lifted the University of Tennessee at Martin men's basketball team to its third consecutive victory as the Skyhawks defeated Bethune-Cookman by a 74-56 margin.

The Skyhawks boasted six players with eight or more points, led by Myles Taylor's 16 points. The senior forward out of Little Rock, Ark. went 4-for-6 from the floor and sank all eight of his free throw attempts while adding nine rebounds in 23 minutes.

Marshun Newell tied a career-high with four 3-pointers, scoring 15 points in 20 minutes. Twymond Howard rode a strong first half to 14 points and seven rebounds while the backcourt trio of Alex Anderson, Deville Smith (five assists, four rebounds, three blocks, two steals) and Dee Oldham (five assists, seven rebounds and a steal) also added eight points apiece for UT Martin, who shot 52.4 percent (11-for-21) in the second half and knocked down 88.5 percent of its free throw attempts (23-for-26) for the game.

Bethune-Cookman was led by Mikel Trapp (11 points) and Denzel Dulin (10 points). The Skyhawk defense held the Wildcats to 34.9 percent shooting for the contest (15-for-43) while winning the battle on the glass (37-28) for the fourth straight game.



Friday, Nov. 28 Pinnacle Bank Arena - Lincoln, Neb. UTM: 3-2 / UN: 4-1

<u>HIGH</u>	<u>UTM</u>	<u>UN</u>
Points:	Howard (18)	Pitchford (19)
Rebounds:	Smith (6)	Rivers (6)
Assists:	Smith (6)	Petteway (8)
Steals:	Smith/Newell (3)	Petteway (2)
Blocks:	Oldham/Joseph (1)	3 Tied (1)

#### FOUR CRACK DOUBLE-FIGURES IN SCORING BUT SKYHAWKS FALL 75-64 AT NEBRASKA

The University of Tennessee at Martin men's basketball team went toe-to-toe with Big Ten Conference member Nebraska before the Cornhuskers claimed a 75-64 win at Pinnacle Bank Arena.

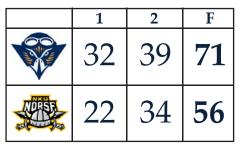
The Skyhawks were within four points with nine minutes left to play in front of the crowd of 15,987 – the second-largest attended game in school history. UT Martin stayed within single-digits for a majority of the time the rest of the way until the Cornhuskers made five of six free throws in the final minute.

Twymond Howard led four Skyhawks in double-figures in the scoring column, pouring in 18 points on 8-of-12 shooting. Deville Smith put on a shooting exhibition midway through the second half, finishing with 15 points on a career-best five 3-pointers, game-high six rebounds, team-best six assists and game-high three steals.

Myles Taylor sank all seven of his free throw attempts on his way to 11 points tonight while Alex Anderson added 10 points for UT Martin, who knocked down 11 three-pointers but committed 18 turnovers and lost the rebounding battle (34-25) for the first time all season.

Nebraska, who was ranked at No. 21 nationally for the first two weeks of the season, was led by 19 points on six 3-pointers by Walter Pitchford, who entered tonight's contest shooting 6.3 percent from three-point range. Preseason All-American Terran Petteway scored 18 points with a game-high eight assists to round out the double-digit scorers for Nebraska. The Skyhawks held Shavon Shields, who was the nation's fifth-leading scorer, to five points.

### GAME 6



Wednesday, Dec. 3 Bank of Kentucky Center - Highland Heights, Ky. UTM: 4-2 / NKU: 3-4

<u>HIGH</u>	<u>UTM</u>	<u>NKU</u>
Points:	Newell/Anderson (15)	Persons (15)
<b>Rebounds:</b>	Newell (11)	CJackson (5)
Assists:	Newell (5)	3 Tied (2)
Steals:	Newell (2) Ca	amps/Billups (2)
Blocks:	Howard/Smith (1)	3 Tied (1)

#### NEWELL'S DOUBLE-DOUBLE LEADS UTM TO CONVINCING 71-56 WIN AT NKU

19

Redshirt senior guard Marshun Newell accumulated his third career doubledouble to propel the University of Tennessee at Martin men's basketball team to a resounding 71-56 victory at Northern Kentucky.

Newell tallied game-highs of 15 points, 11 rebounds, five assists and two steals in 39 minutes of action for the Skyhawks. It marked the third time this season that the Memphis, Tenn. native had scored 15 points while the 11 rebounds equaled a career-high set against Belmont on Jan. 11, 2014. It also was UT Martin's first doubledouble of the season by any player.

With the win, the Skyhawks surpass their road win total from last season. First-year head coach Heath Schroyer also joins Tom Hancock (1982-83) as the only coaches in UT Martin history to win at least four games in their first six tries.

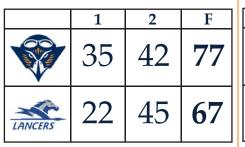
Alex Anderson added 15 points on 6-of-9 shooting for UT Martin while Deville Smith (14 points) and Twymond Howard (10 points) also cracked double-figures for the Skyhawks. Myles Taylor (eight points, 4-for-4 from the floor) helped UT Martin shoot 61.9 percent (13-for-21) in the second half while winning the battle on the glass by a 37-22 margin.

Northern Kentucky was led by Tayler Persons' 15 points while Tyler White and Chad Jackson contributed 12 and 10 points, respectively.

### 2015-16 SKYHAUJK MEN'S BASKETBALL



#### GAME 8



Saturday, Dec. 6 Willett Hall - Farmville, Va. UTM: 5-2 / LU: 3-6

<u>HIGH</u>	<u>UTM</u>	<u>LU</u>
Points:	Smith (16)	Taylor (26)
<b>Rebounds:</b>	Howard/Oldham (5)	Nwogbo (6)
Assists:	Smith/MTaylor (3)	Obi-Rapu (2)
Steals:	Smith/Howard (2)	5 Tied (1)
Blocks:	Howard (2)	Geter (1)

#### SKYHAWKS PULL AWAY FOR 77-67 ROAD WIN AT LONGWOOD

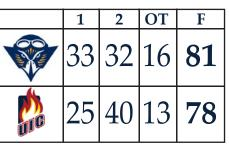
The University of Tennessee at Martin men's basketball team passed another road test with flying colors with a 77-67 triumph over Big South Conference member Longwood at Willett Hall.

UT Martin led by as many as 15 points in the second half but Longwood made a late run to get within seven points with 8:15 to go. Sophomore forward Javier Martinez then played big down the stretch, scoring eight of the Skyhawks' 10 points during a span of 3:33 to help UT Martin stretch its lead back out to 15 points with four minutes remaining.

Martinez, who entered the game with a total of 10 points in 41 minutes played in five games this season, tallied 10 points and four huge rebounds in 11 minutes.

Joining Martinez in double-figures was Deville Smith and Twymond Howard, who each poured in 16 points for UT Martin. Marshun Newell added 10 points for the Skyhawks, who torched the nets for a 57.1 percent (24-for-42) shooting night.

Longwood was led by a game-high 26 points out of Quincy Taylor. Shaquille Johnson and Lotanna Nwogbo added 11 points apiece for the Lancers.



Monday, Dec. 15 UIC Pavilion - Chicago, Ill. UTM: 6-2 / UIC: 3-8

<u>HIGH</u>	<u>UTM</u>	<u>UIC</u>
Points:	Smith (26)	Burns (24)
Rebounds:	Howard (10)	Brown/Harris (6)
Assists:	Smith (7)	Burns (5)
Steals:	Smith (3)	Brown (3)
Blocks:	Smith (5)	Odiase (4)

#### SMITH POWERS UTM TO **81-78 OVERTIME VICTORY** AT ILLINOIS-CHICAGO

Senior guard Deville Smith affected the game in all phases to help guide the University of Tennessee at Martin men's basketball team to an 81-78 overtime road victory at Illinois-Chicago.

Smith tallied a career-best 26 points, seven assists, career-high six rebounds, careerhigh five blocks and three steals in 36 minutes of play – all while battling foul trouble for a majority of the second half and overtime. He made eight of his 15 field goal attempts and knocked down 10 of his 14 shots from the free throw line to help the Skyhawks improve to 6-2 for the first time since the 2002-03 campaign.

Twymond Howard added his first career double-double with 14 points and 10 rebounds for UT Martin while Alex Anderson set new career-high totals in points (16), assists (six), rebounds (five) and minutes played (44). Marshun Newell also added double-figures in the scoring column with 12 points for UT Martin, who led by as many as 17 points and never trailed despite playing without four-year starter Myles Taylor (knee injury) for the first time all season.

Illinois-Chicago was led by Paris Burns' 24 points off the bench while Marc Brown (23 points) and Jay Harris (18 points) also led the Flames, who turned the ball over only six times but shot just 38 percent (27-for-71) from the floor.

#### GAME 9

1	2	F
18	36	54
28	36	64

Wednesday, Dec. 17 Redbird Arena - Normal, Ill. UTM: 6-3 / ISU: 6-3

<u>HIGH</u>	<b>UTM</b>	<u>ISU</u>
Points:	Smith (16)	Knight (18)
Rebounds:	Howard (8)	McIntosh (9)
Assists:	Anderson (5)	Knight (5)
Steals:	Smith (2)	3 Tied (2)
Blocks:	None	Lvnch (2)

#### SKYHAWKS BATTLE BUT FALL 64-54 AT MVC POWER **ILLINOIS STATE**

The University of Tennessee at Martin men's basketball team left it all on the floor but fell 64-54 at Missouri Valley Conference member Illinois State at Redbird Arena.

The Skyhawks trailed by 10 points at the halftime break but came out on fire in the second half, knocking down their first 10 shot attempts to take a five-point advantage with 11:20 to play. The score was knotted at 52-all with just under four minutes to play before Illinois State closed out the game on a 12-2 run.

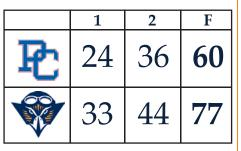
Deville Smith led UT Martin in scoring for the second straight game, pouring in 16 points while playing all 40 minutes. Marshun Newell also played the duration of tonight's game, scoring 14 points while Twymond Howard compiled 11 points and a team-best eight rebounds for the Skyhawks. Alex Anderson added nine points, six rebounds and a game-high five assists for UT Martin, who shot 58.3 percent (14-for-24) in the second half.

Illinois State was led by Daishon Knight, who scored all of his 18 points in the second half. Reggie Lynch scored 12 points while Justin McCloud compiled 11 points to round out the double-figure scorers for the Redbirds.

### 2015-16 UT MARTIN MEA'S GASKETGALL



#### GAME 11



Saturday, Dec. 20 Elam Center - Martin, Tenn. UTM: 7-3 / PC: 4-8

<u>HIGH</u>	<u>UTM</u>	<u>PC</u>
Points:	Smith (23)	Truss/Downing (12)
Rebounds:	Martinez (10)	Truss (8)
Assists:	Smith (9)	Anderson (10)
Steals:	Smith (1)	Terry (1)
Blocks:	Martinez (2)	Anderson/Truss (1)

#### **UTM CRUISES TO** 77-60 HOME VICTORY **OVER PRESBYTERIAN**

In its first home game in a month, the University of Tennessee at Martin men's basketball team sped past the visiting Presbyterian Blue Hose by a 77-60 margin in the Kathleen and Tom Elam Center.

The Skyhawks led for all but 1:29 of the contest this evening and turned a nine-point halftime lead into a 21-point lead midway through the second half. UT Martin committed only three turnovers while shooting 58 percent (29-for-50) from the floor

Deville Smith led the Skyhawks in scoring for the fourth straight game, pouring in 23 points while tying a career-high with five 3-pointers. He also tied a career-high with nine assists against only one turnover in 39 minutes of play.

Twymond Howard added 16 points this evening, joining Alex Anderson (12 points on four 3-pointers) and Marshun Newell (11 points, nine rebounds, six assists) in doublefigures. Javier Martinez also máde a huge impact off the bench, scoring nine points to go along with career-highs of 10 rebounds and two blocks in 27 minutes for UT Martin, who won the rebounding battle (29-24) and shot 52.4 percent (11-for-21) from threepoint range.

Presbyterian was led by William Truss' 12 points and eight rebounds. Jordan Downing also compiled 12 points while Austin Anderson handed out a game-high 10 assists for the Blue Hose.



Monday, Dec. 22 Hinkle Fieldhouse - Indianapolis, Ind. UTM: 7-4 / BU: 9-3

UTM

Joseph (7)

3 Tied (2)

Newell (3)

Joseph (1)

HIGH Points: **Rebounds:** Assists: Steals: Blocks:

BU Joseph (12) Chrabascz (17) Woods (9) Woods (3) Barlow (3) Wideman (2)

#### SKYHAWKS FALL 64-37 AT BIG EAST **POWER BUTLER**

Arkeem Joseph established new careerhighs in scoring and rebounding for the University of Tennessee at Martin men's basketball team but the Skyhawks fell in a tough 64-37 loss to Butler at Hinkle Fieldhouse.

Joseph also contributed a career-high 32 minutes, scoring 12 points to go along with seven rebounds for UT Martin. He made five of his eight shot attempts and also blocked a shot for the Skyhawks, who forced Butler into 16 turnovers but struggled offensively with season-lows in points (37) and field goal percentage (33.3 percent).

Butler, who has spent a majority of the season ranked in the top-25, was led by Andrew Chrabascz's 17 points. Kellen Dunham (15 points) and Kelan Martin (10 points) also chipped in with double-figures in the scoring column for the Bulldogs.

### **GAME 12**



Tuesday, Dec. 30 Elam Center - Martin, Tenn. UTM: 7-5 / UMES: 8-8

<u>HIGH</u>	<u>UTM</u>	<b>UMES</b>
Points:	Smith (15)	Walker (16)
<b>Rebounds:</b>	Newell (10)	Myers (10)
Assists:	Newell/Howard (3)	Myers (6)
Steals:	Smith (2)	Martin/Blackmon (2)
Blocks:	Smith/Howard (1)	3 Tied (1)

#### **UTM FALLS IN HEARTBREAKING FASHION TO MARYLAND-EASTERN SHORE, 63-60**

The University of Tennessee at Martin men's basketball team held a lead with under a minute to play but Maryland-Eastern Shore closed out the contest with four unanswered points to escape with a 63-60 win at the Kathleen and Tom Elam Center.

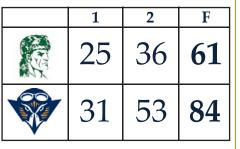
The Skyhawks led for a majority of the first half before the game was tied at 26-all at the halftime break. After UT Martin accounted for the first bucket of the second half, Maryland-Eastern Shore held on to a lead until UT Martin went ahead 54-53 with 3:27 to go. The two sides then swapped seven leads in the waning stages, as the Skyhawks held on to a 60-59 advantage until a turnover and three missed three-pointers in the final 23 seconds came back to haunt UT Martin.

Deville Smith led the Skyhawks with 15 points while Marshun Newell amassed his fourth career double-double with 14 points and 10 rebounds. Twymond Howard (nine points, seven rebounds, three assists) and Javier Martinez (nine points on 3-of-3 shooting and 3-for-3 from the free throw line) also nearly cracked double-figures for UT Martin, who committed only five turnovers for the game but shot 38.6 percent from the field and 22.2 percent from three-point range.

Maryland-Eastern Shore was paced by Devon Walker's 16 points while Michael Myers tallied 14 points, 10 rebounds and six assists. The Hawks shot 51.1 percent (24-for-47) for the contest en route to their third straight road win.



#### GAME 14



Thursday, Jan. 1 Elam Center - Martin, Tenn. UTM: 8-5 / CRC: 9-3

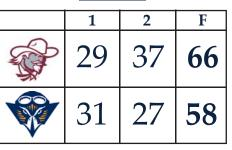
<u>HIGH</u>	<u>UTM</u>	<u>CRC</u>
Points:	Smith (17)	Cooper (26)
<b>Rebounds:</b>	Howard (9)	Guess (10)
Assists:	Smith (7)	Walker (7)
Steals:	Smith (6)	Shepard (2)
Blocks:	3 Tied (1)	Guess (2)

#### SKYHAWKS PULL AWAY FOR 84-61 HOME VICTORY OVER CROWLEY'S RIDGE

All five University of Tennessee at Martin starters reached double-figures in the scoring column as the Skyhawk men's basketball team raced past Crowley's Ridge College by a 84-61 margin at the Kathleen and Tom Elam Center.

Deville Smith led UT Martin in scoring for the seventh time this season, pouring in 17 points to go along with seven assists, a career-best six steals and five rebounds. Alex Anderson tied a career-high with 16 points while Twymond Howard racked up 15 points and a team-high nine rebounds. Marshun Newell (13 points, eight rebounds, five assists) and Javier Martinez (season-high 12 points) rounded out the top scorers for the Skyhawks, who shot 57.6 percent in the second half on their way to matching last season's win total.

Crowley's Ridge, an Association of Christian College Athletics member located in Paragould, Ark., was guided by Quinn Cooper's 26 points and eight rebounds. Roy Marshall (15 points) and Skylor Guess (13 points, 10 rebounds) also led the Pioneers, who were forced into 21 turnovers by the Skyhawk defense.



Thursday, Jan. 8 Elam Center - Martin, Tenn. UTM: 8-6 (0-1) / EKU: 9-5 (1-0)

<u>HIGH</u>	<u>UTM</u>	<u>EKU</u>
Points:	Martinez (17)	Walden (21)
Rebounds:	Newell/Martinez (8)	Richardson (11)
Assists:	Newell (7)	Walden (5)
Steals:	Anderson (1)	McGlone (3)
Blocks:	None	Stutz (1)

#### UTM FIGHTS BUT COMES UP JUST SHORT AGAINST EASTERN KENTUCKY, 66-58

The University of Tennessee at Martin men's basketball team led for a majority of the game against defending Ohio Valley Conference champion Eastern Kentucky but the Colonels made enough plays down the stretch to hand the Skyhawks a 66-58 loss at the Kathleen and Tom Elam Center.

The lead changed hands seven times in the first six-plus minutes until UT Martin took a lead with 11:44 to go in the first half. That lead lasted until the 4:32 mark of the second half, as Corey Walden – last season's OVC Tournament Most Valuable Player – scored 12 of his game-high 21 points in the second half to lead Eastern Kentucky to the win.

The Skyhawks were led by a career performance out of sophomore forward Javier Martinez. The 6-7, 210-pound native of St. Croix, Virgin Islands made all six of his field goal attempts and added five free throws in six attempts for a career-best 17 points to go along with eight rebounds in 35 minutes. Deville Smith added 12 points while Marshun Newell (11 points, eight rebounds, seven assists) had a great all-around performance for the Skyhawks, who had 19 assists on 20 made baskets.

In addition to Walden, Eastern Kentucky was led by Denzel Richardson's double-double of 14 points and 11 rebounds. Timmy Knipp (14 points) and Eric Stutz (13 points) also reached double-figures in the scoring column for the Colonels, who shot 17.4 percent from threepoint range (4-for-23) but committed only five turnovers.

### GAME 15



#### Saturday, Jan. 10 Elam Center - Martin, Tenn. UTM: 9-6 (1-1) / MSU: 6-12 (1-2)

<u>HIGH</u>	<u>UTM</u>	<u>MSU</u>
Points:	Newell (20)	Storey (22)
Rebounds:	Joseph (8)	Collins (9)
Assists:	Smith/Newell (4)	3 Tied (3)
Steals:	Smith (2)	Storey (3)
Blocks:	Howard (1)	3 Tied (2)

#### SKYHAWKS CLAIM FIRST OVC WIN IN 75-72 OVERTIME THRILLER OVER MOREHEAD STATE

Marshun Newell poured in a seasonbest 20 points – six of which came in the overtime period – to help the University of Tennessee at Martin men's basketball team seize a 75-72 victory over Morehead State at the Kathleen and Tom Elam Center.

The win was the first Ohio Valley Conference victory in the young career of first-year Skyhawk head coach Heath Schroyer and also gave UT Martin nine wins – one more than the program tallied all of last season. The victory also was UT Martin's first over Morehead State since Feb. 28, 2009 – snapping a nine-game losing skid to the Eagles.

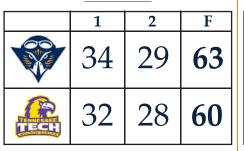
A trio of Skyhawk newcomers joined Newell with double-figures in the scoring column. Deville Smith had 18 points (five of which came in overtime), while Arkeem Joseph established new career-highs in points (18), rebounds (eight) and minutes played (36) tonight. Twymond Howard chipped in 14 points and seven rebounds for the Skyhawks, who made four of their six field goal attempts and both free throw shots in overtime.

Morehead State was led by Kareem Storey's 22 points. Brent Arrington and Angelo Warner also added 15 points apiece for the Eagles, who were held to 16.7 percent shooting (1-for-6) in the overtime period.

## 2015-16 UT MARTIN MEATS GASKETBALL



#### GAME 17



Thursday, Jan. 15 Eblen Center - Cookeville, Tenn. UTM: 10-6 (2-1) / TTU: 9-9 (1-4)

<u>HIGH</u>	<u>UTM</u>	<u>TTU</u>
Points:	Smith (16)	Jackson (21)
Rebounds:	Newell (7)	Jackson (10)
Assists:	Smith/Newell (5)	Rowe (8)
Steals:	Howard (2)	McKay (2)
Blocks:	Smith (1)	Jackson (2)

#### UTM DIALS UP 63-60 ROAD WIN AT IN-STATE OVC RIVAL TENNESSEE TECH

Long range accuracy and several late-game defensive stops propelled the University of Tennessee at Martin men's basketball team to a big 63-60 Ohio Valley Conference road victory over Tennessee Tech.

The win was the Skyhawks' first against Tennessee Tech since March 3, 2009 – snapping an eight-game losing skid against the Golden Eagles.

As a team, the Skyhawks sank 10 threepointers – the fourth time this season that UT Martin had knocked down doubledigit treys in a game. Conversely, the Skyhawks held Tennessee Tech to 27.3 percent shooting (6-for-22) from beyond the three-point arc.

Deville Smith led UT Martin in scoring for the eighth time this season, tallying 16 points while burying four 3-pointers in the process. Twymond Howard and Alex Anderson also added 11 points for the Skyhawks, who also received seven points, seven rebounds and five assists out of Marshun Newell.

Tennessee Tech was led by Charles Jackson's 21 points and 10 rebounds. Torrance Rowe also chipped in with 14 points and eight assists for the Golden Eagles, who had won seven of their eight home games entering the contest.



Saturday, Jan. 17 Elam Center - Martin, Tenn. UTM: 11-6 (3-1) / JSU: 8-12 (1-5)

<u>HIGH</u>	<u>UTM</u>	<u>JSU</u>
Points:	Newell (17)	Moore/Drumwright (17)
Rebounds:	Howard (12)	Hunter (6)
Assists:	Smith (5)	Townser/Rackley (3)
Steals:	4 Tied (1)	3 Tied (2)
Blocks:	3 Tied (1)	Hunter (2)

#### SKYHAWKS ENDURE LATE RALLY TO PICK UP 55-52 OVC WIN OVER JACKSONVILLE STATE


The University of Tennessee at Martin men's basketball team staved off a furious comeback attempt by Jacksonville State to earn a 55-52 victory over Ohio Valley Conference rival Jacksonville State at the Kathleen and Tom Elam Center.

The Skyhawks led by 21 points with 15:35 left to play in the second half before Jacksonville State used a 26-5 run to even the score with 2:49 remaining. UT Martin senior guard Deville Smith then accounted for the final three points of the contest to help the Skyhawks to the victory. The win marks the fourth 3-1 start to the OVC season in program history and first since the 2002-03 campaign.

Marshun Newell tossed in 17 points to go along with seven rebounds while Twymond Howard notched his second career double-double with 10 points and a career-best 12 rebounds for UT Martin. Smith chipped in 11 points, six rebounds and five assists for the Skyhawks, who attempted a season-low 10 three-pointers but connected on six trifectas.

Jacksonville State was led by Avery Moore and Malcolm Drumwright, who each scored 17 points to lead the Gamecocks' second half charge.

#### GAME 18



Thursday, Jan. 22 Curb Event Center - Nashville, Tenn. UTM: 11-7 (3-2) / BU: 12-7 (4-2)

<u>HIGH</u>	<u>UTM</u>	<u>BU</u>
Points:	Smith (19)	Bradds (22)
Rebounds:	Howard (8)	Bradds (10)
Assists:	Smith (3)	Chamberlain (5)
Steals:	Smith/Newell (2)	Chamberlain (3)
Blocks:	Howard (2)	Laidig (1)

#### UTM BATTLES UNTIL THE END BUT FALLS AT OVC POWER BELMONT, 72-67

47/

The University of Tennessee at Martin men's basketball team led for a majority of the contest at Belmont but the host Bruins took a late lead and escaped with a 72-67 win at the Curb Event Center.

UT Martin continuously led from the 5:23 mark of the first half until 3:31 remaining in the second half, leading by as many as 11 points in the second half until Belmont used a critical 13-2 run late in the game to claim the victory.

The Skyhawks were led by Deville Smith's 19 points – all of which came in the second half. Twymond Howard added 15 points and a team-high eight rebounds while Marshun Newell contributed 15 points for UT Martin, who shot 49.1 percent (26-for-53) and outrebounded the Bruins by a 33-31 margin.

Evan Bradds' double-double of 22 points and 10 rebounds lifted Belmont. Craig Bradshaw scored 21 points while Reece Chamberlain added 14 points for the Belmont, who was tabbed as the OVC East preseason favorite.

### 2015-16 SKYHAUK MEITS GASKETBALL



#### GAME 20



Saturday, Jan. 24 Elam Center - Martin, Tenn. UTM: 12-7 (4-2) / SEMO: 9-11 (3-4)

<u>HIGH</u>	<u>UTM</u>	<b>SEMO</b>
Points:	Smith (18)	IJones (21)
Rebounds:	Newell (9)	Johnson (7)
Assists:	Smith (4)	3 Tied (3)
Steals:	Smith (3)	Johnson/IJones (2)
Blocks:	None	Johnson (4)

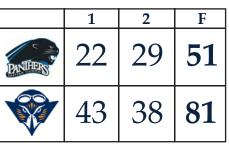
#### SKYHAWKS SURGE PAST OVC WEST RIVAL SOUTHEAST MISSOURI, 70-53

Four Skyhawks poured in double-figures in the scoring column to help the University of Tennessee at Martin men's basketball team pick up a 70-53 Ohio Valley Conference home victory over Southeast Missouri.

UT Martin led for over 27 minutes of the game and did not trail after the 3:12 mark of the first half. The Skyhawks shot 53.8 percent from three-point range (7-for-13) and won the rebounding battle by a 37-26 margin.

Deville Smith tossed in 18 points to lead UT Martin, while Twymond Howard accumulated 17 points for the Skyhawks. Alex Anderson scored 13 points while Marshun Newell racked up 12 points and a game-high nine rebounds for UT Martin.

Southeast Missouri was led by 21 points out of Isiah Jones. Antonius Cleveland pitched in with 11 points for the Redhawks, who were playing without leading scorer Jarekious Bradley.



Thursday, Jan. 29 Elam Center - Martin, Tenn. UTM: 13-7 (5-2) / EIU: 12-9 (6-3)

<u>HIGH</u>	<u>UTM</u>	<u>EIU</u>
Points:	Howard (22)	TAnderson (14)
<b>Rebounds:</b>	Howard (12)	TAnderson (5)
Assists:	Smith (6)	TAnderson/Smith (3)
Steals:	Smith/Rowe (1)	TAnderson/Chatman (2)
Blocks:	Howard (1)	KAnderson/Verhagen (1)

#### UTM LEADS FROM WIRE-TO-WIRE IN BIG 81-51 OVC WIN OVER EASTERN ILLINOIS

The University of Tennessee at Martin men's basketball team never trailed and saw two players tally double-doubles in a convincing 81-51 victory over Ohio Valley Conference rival Eastern Illinois at the Kathleen and Tom Elam Center.

The win marks the first 30-plus point conference victory for UT Martin since the Skyhawks defeated Southeast Missouri by a 92-62 margin on Feb. 20, 1997.

Twymond Howard accumulated 22 points – one point shy of his career-high total – and grabbed 12 rebounds for his third doubledouble of the season for UT Martin. Howard became just the fifth Skyhawk in the last eight years to make at least 10 free throws in a game without a miss (10-for-10). Marshun Newell also tallied his third double-double of the season with 15 points and 11 rebounds for the Skyhawks, who shot a season-high 60.9 percent (28-for-46) against the OVC's top team in fewest points allowed and defensive field goal percentage.

The Skyhawks also placed Alex Anderson in double figures in scoring, as he tied a career-high with 16 points on 6-of-8 shooting, including four 3-pointers in five tries. Devile Smith added 12 points and a game-high six assists for UT Martin, who doubled up the Panthers on the glass (37 to 19).

Eastern Illinois was led by Trae Anderson's 14 points while Dylan Chatman added 12 points for the Panthers, who were playing without leading scorer and rebounder Chris Olivier.

### GAME 21

	1	2	F
	25	37	62
Ń	36	29	65

Saturday, Jan. 31 CFSB Center - Murray, Ky. UTM: 13-8 (5-3) / MSU: 19-4 (9-0)

<u>HIGH</u>	<u>UTM</u>	<u>MSU</u>
Points:	Smith (20)	Sapp (20)
Rebounds:	4 Tied (5)	Williams (11)
Assists:	Howard (2)	Payne (7)
Steals:	Newell (2)	Rambo (2)
Blocks:	None	Payne (2)

#### SKYHAWKS PUSH OVC LEADER MURRAY STATE TO THE BRINK BEFORE FALLING, 65-62

The University of Tennessee at Martin men's basketball team pushed the nation's second-longest winning streak to the edge but Ohio Valley Conference leader Murray State made just enough plays in the end to win by a 65-62 margin at the CFSB Center.

The Skyhawks trailed by 11 points at the halftime break but found themselves leading by one point with four minutes to play. After the score was knotted at 60-all with a minute remaining, Murray State was able to hit a three-pointer and a pair of free throws with four seconds left to hang on for the win.

Deville Smith keyed the Skyhawk comeback, tossing in 18 of his game-high 20 points in the second half. Marshun Newell contributed 18 points while Twymond Howard chipped in 13 points for UT Martin, who shot 41.8 percent compared to Murray State's 41.1 percent.

Murray State was led by TJ Sapp, who tallied 20 points – including the go-ahead three-pointer from the right wing with 55 seconds left in the contest. Cameron Payne added 16 points and seven assists while Jarvis Williams pulled down a game-high 11 rebounds for the Racers, whose 17consecutive wins trail only No. 1 Kentucky for the longest winning streak in NCAA Division-I basketball.

### 2015-16 UT MARTIN MEATS GASKETGALL



### GAME 23



Thursday, Feb. 5 Dunn Center - Clarksville, Tenn. UTM: 14-8 (6-3) / APSU: 7-16 (2-7)

<u>HIGH</u>	<u>UTM</u>	<u>APSU</u>
Points:	Newell (23)	Robinson (15)
Rebounds:	Newell (17)	Horton (9)
Assists:	Smith (5)	Dyson/Purvis (2)
Steals:	Smith/Newell (3)	Freeman/Horton (2)
Blocks:	Howard (1)	Horton (4)

#### NEWELL'S CAREER NIGHT PROPELS UTM TO A 76-64 WIN AT AUSTIN PEAY

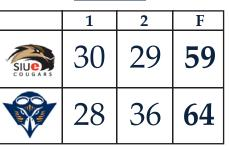
Redshirt senior guard Marshun Newell accumulated career-high totals of 23 points and 17 rebounds to boost the University of Tennessee at Martin men's basketball team to a 76-64 victory over Austin Peay.

A 6-3, 195-pound Memphis native, Newell accounted for his fourth double-double of the season while adding three assists and three steals for the Skyhawks. He went 8-for-12 from the floor (including 4-of-5 from three-point range) and knocked down four of his five free throw attempts.

Alex Anderson also had a big night offensively, establishing a new career-high with 19 points while logging all 40 minutes. He made all six of his free throw attempts – all of which came in the final 49 seconds after Austin Peay got within single-digits.

Deville Smith compiled 15 points, five assists, four rebounds and three steals for the Skyhawks, who shot 62.5 percent (15-for-24) in the second half to win in Clarksville for the first time in exactly six years (Feb. 5, 2009).

Austin Peay was led by Josh Robinson's 15 points off the bench. Chris Horton tallied 14 points and nine rebounds while Ed Dyson tallied 10 points for the Governors, who shot 38.9 percent for the contest (21-for-54).



Saturday, Feb. 7 Elam Center - Martin, Tenn. UTM: 15-8 (7-3) / SIUE: 9-13 (5-6)

<u>HIGH</u>	<u>UTM</u>	<b>SIUE</b>
Points:	Newell (18)	Davis (18)
Rebounds:	Newell (10)	3 Tied (6)
Assists:	Smith (5)	4 Tied (2)
Steals:	Smith (2)	Nunn (2)
Blocks:	Martinez/Rowe (2)	Jackson (1)

#### SKYHAWKS RUN HOME WIN STREAK TO FIVE GAMES WITH 64-59 WIN OVER SIUE

Marshun Newell scored six straight points down the stretch on his way to another double-double to help the University of Tennessee at Martin men's basketball team post a come-from-behind 64-59 victory over the SIU Edwardsville Cougars at the Kathleen and Tom Elam Center.

Newell was responsible for game-highs of 18 points and 10 rebounds. It was his fourth double-double of the season and third in the last four games for UT Martin. The Skyhawks trailed by six points with 7:32 to go before Newell took over, immediately answering with an oldfashioned three-point play. With five minutes left and UT Martin trailing by two points, Newell scored six straight points in a span of 1:08 to give the Skyhawks a lead they would not concede the rest of the way.

Alex Anderson tallied 15 points for UT Martin while the Skyhawks received a big lift out of freshman Richard Lee, who piled up 12 points (one shy of his career-high) in 20 minutes.

SIU Edwardsville was led by Kris Davis' 18 points. Rozell Nunn tallied 12 points and a team-best six rebounds for the Cougars, who were held to 35.8 percent shooting (19-for-53) in the game.

### **GAME 24**



Thursday, Feb. 12 Show Me Center - Cape Girardeau, Mo. UTM: 15-9 (7-4) / SEMO: 12-13 (6-6)

<u>HIGH</u>	<u>UTM</u>	<b>SEMO</b>
Points:	Howard (21)	Bradley (21)
<b>Rebounds:</b>	Newell (7)	Johnson (10)
Assists:	Anderson (5)	IJones (4)
Steals:	Howard (2)	Wallace (3)
Blocks:	None	Johnson (3)

#### TURNOVERS HAMPER UTM IN 98-76 LOSS AT SOUTHEAST MISSOURI

19

The University of Tennessee at Martin men's basketball team committed 15 first-half turnovers and could not recover in a 98-76 at Southeast Missouri.

The Skyhawks sank 13 three-pointers – the most against a Division-I team opponent all season long – in just 24 attempts but Southeast Missouri shot 58.5 percent for the game, the highest a UT Martin opponent has shot all season.

Twymond Howard registered a game-high 21 points for the Skyhawks, while Deville Smith battled foul trouble throughout the game but still managed 20 points. Alex Anderson added 16 points while Marshun Newell tallied 11 points and a team-high seven rebounds for UT Martin, who shot 51.1 percent for the game (24-for-47) but ended with 17 turnovers.

Southeast Missouri was led by Jarekious Bradley's 21 points while Antonius Cleveland scored 19 points. Nino Johnson had a double-double (13 points, 10 rebounds) while Isiah Jones and Marcus Wallace added 16 and 14 points, respectively, for the Redhawks.

## 2015-16 SKYHAULK MEA'S BASKETBALL



#### GAME 26



Saturday, Feb. 14 Elam Center - Martin, Tenn. UTM: 16-9 (8-4) / APSU: 7-19 (2-10)

<u>HIGH</u>	<u>UTM</u>	<u>APSU</u>
Points:	Newell (20)	Robinson (21)
Rebounds:	Howard (11)	Horton (14)
Assists:	Smith (7)	Davis/Smith (3)
Steals:	Smith (2)	Horton/Robinson (2)
Blocks:	Smith (2)	Horton (1)

50

#### SCHROYER NOTCHES CAREER WIN NO. 100 IN 67-61 SKYHAWK VICTORY OVER AUSTIN PEAY

The University of Tennessee at Martin men's basketball team earned a hardfought 67-61 victory over Ohio Valley Conference foe Austin Peay.

The win marked the 100th in the head coaching career of Skyhawk bench leader Heath Schroyer. The first-year UT Martin coach also had previous head coaching stops at Portland State (35 wins in three years) and Wyoming (49 wins in four years).

Marshun Newell scored 20 points to go along with seven rebounds for the Skyhawks. Alex Anderson registered 13 points, Twymond Howard recorded a team-best 11 rebounds and Deville Smith flirted with a triple-double (nine points, career-high 10 rebounds, seven assists) in addition to two blocks and two steals for UT Martin, who trailed with three minutes to play until a 7-0 run provided some breathing room at the end.

Austin Peay was led by 21 points off the bench by Josh Robinson. Chris Horton tallied a double-double of 10 points and 14 rebounds while Khalil Davis (11 points) and Ed Dyson (10) also cracked doublefigures in the scoring column for the Governors.



Thursday, Feb. 19 Lantz Arena - Charleston, Ill. UTM: 17-9 (9-4) / EIU: 15-12 (8-6)

<u>HIGH</u>	<u>UTM</u>	<u>EIU</u>
Points:	Newell (24)	Olivier (25)
Rebounds:	Howard (13)	Olivier (7)
Assists:	Smith (6)	Johnston (6)
Steals:	Rowe (2)	Piper (2)
Blocks:	Rowe (1)	Olivier (6)

#### HOWARD'S PUTBACK LAYUP BOOSTS UTM TO 75-73 OVERTIME WIN AT EASTERN ILLINOIS

Junior forward Twymond Howard accumulated his fourth double-double of the season – including the game-winning layup with less than four seconds to go in overtime – to lift the University of Tennessee at Martin men's basketball team to a 75-73 victory at Ohio Valley Conference rival Eastern Illinois.

Howard's offensive rebound preceding the final bucket of the game gave him a careerbest 13 boards while his layup resulted in 14 points for the evening.

UT Martin also received a huge effort out of redshirt senior Marshun Newell, who scored a career-high 24 points to go along with seven rebounds while logging all 45 minutes of playing time. The 6-3, 195-pound Memphis, Tenn. native poured in seven straight points for the Skyhawks in the final 2:05 of regulation to send the game into overtime.

Alex Anderson compiled 14 points (including four 3-pointers) while Arkeem Joseph (nine points, seven rebounds) and Deville Smith (eight points, six rebounds, six assists) also had noteworthy performances for UT Martin, who improves to 3-0 in overtime games this season.

Chris Olivier posted 25 points, seven rebounds and six blocks for Eastern Illinois while Cornell Johnston tallied 15 points and LeTrell Viser added 11 points for the Panthers.

### **GAME 27**

1	2	F
36	32	68
37	39	76

Saturday, Feb. 21 Vadalabene Center - Edwardsville, Ill. UTM: 17-10 (9-5) / SIUE: 12-14 (8-7)

<u>HIGH</u>	<u>UTM</u>	SIUE
Points:	Anderson (17)	Carr (21)
Rebounds:	Newell (9)	Stewart (8)
Assists:	Smith (6)	Stewart (7)
Steals:	Smith (2)	Nunn (2)
Blocks:	Howard (2)	Jackson (4)

#### SKYHAWKS COME UP JUST SHORT AT SIU EDWARDSVILLE, 76-68

The University of Tennessee at Martin men's basketball team placed four players in double-digits in the scoring column but SIU Edwardsville ended the game on an 11-3 run to claim a 76-68 win at the Vadalabene Center.

In a game that featured 12 lead changes and five ties, the score was even at 65-all with just under three minutes to play. The Cougars then concluded the contest with the aforementioned run.

The Skyhawks were led by Alex Anderson, who sank a career-high five 3-pointers on his way to 17 points tonight. Marshun Newell narrowly missed a double-double (12 points, nine rebounds) while Deville Smith and Arkeem Joseph each scored 10 points to carry UT Martin.

SIU Edwardsville was led by CJ Carr's 21 points in 24 minutes off the bench. Kris Davis added 19 points while Rozell Nunn (12 points) and Michael Messer (10) also reached double-figures in scoring for the Cougars.

### 2015-16 UT MARTIN MEATS GASKETBALL



#### **GAME 29**



Thursday, Feb. 26 Gentry Center - Nashville, Tenn. UTM: 18-10 (10-5) / TSU: 5-25 (2-13)

<u>HIGH</u>	<u>UTM</u>	<u>TSU</u>	
Points:	Anderson (21)	Harris (18)	
<b>Rebounds:</b>	Smith (10)	Richards (8)	
Assists:	Anderson/Howard (2)	Richards (3)	
Steals:	Durham (1)	Harris (2)	
Blocks:	Howard (1)	None	

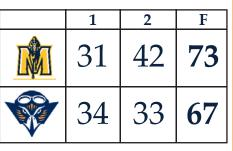
#### SECOND HALF SURGE PROPELS UTM PAST TENNESSEE STATE, 69-52

A trio of juniors tossed in double-figures in the scoring column as the University of Tennessee at Martin men's basketball team soared past Tennessee State by a 69-52 margin at the Gentry Center.

The Skyhawks broke a tie with 11 unanswered points in the early stages of the second half to break the game open. Tennessee State would not get any closer than five points for the duration of the contest.

Reigning OVC Newcomer of the Week Alex Anderson established a new careerhigh with 21 points, sinking four 3-pointers while going a perfect 7-of-7 from the charity stripe. Twymond Howard was responsible for 19 points on 8-of-13 shooting while also adding seven rebounds for the Skyhawks, who also received 14 points and seven rebounds out of Arkeem Joseph. Deville Smith pulled down a career-best 10 rebounds to help UT Martin win the battle on the glass by a 38-26 margin.

Tennessee State was led by Jay Harris' 18 points while Darreon Reddick scored 13 points to round out the double-digit scorers for the Tigers.



#### Saturday, Feb. 28 Elam Center - Martin, Tenn. UTM: 18-11 (10-6) / MSU: 26-4 (16-0)

<u>HIGH</u>	<u>UTM</u>	<u>MSU</u>
Points:	Smith (20)	Payne (31)
<b>Rebounds:</b>	Newell (10)	Williams (10)
Assists:	Smith (4)	Payne (6)
Steals:	Howard (2)	4 Tied (1)
Blocks:	Smith (1)	Payne/Fairell (1)

#### SKYHAWKS LEAVE IT ALL ON THE FLOOR BUT FALL 73-67 TO OVC CHAMPION MURRAY STATE

The University of Tennessee at Martin men's basketball team led Ohio Valley Conference champion Murray State at halftime but ultimately fell by a 73-67 margin on Senior Night at the Kathleen and Tom Elam Center.

The Skyhawks led by three points at the halftime break but Murray State shot 51.6 percent (16-for-31) in the second half while UT Martin shot 36.7 percent (11-for-30) in the game's final 20 minutes.

Deville Smith cracked the 20-point plateau for the fifth time this season, scoring 21 points to go along with four rebounds and four assists. Twymond Howard added 17 points while Marshun Newell (eight points, team-high 10 rebounds) narrowly missed a double-double for UT Martin, who only committed eight turnovers tonight.

Murray State won its 24th straight game and became the fifth team in OVC history to go undefeated in league play thanks in large part to Cameron Payne, who registered 31 points, eight rebounds and six assists. Jarvis Williams tallied 15 points and 10 rebounds while Jeffery Moss also added 11 points for the Racers.

#### GAME 30

	1	2	F
MOREHEAD	36	40	76
	28	37	65

Thursday, March 5 Municipal Auditorium - Nashville, Tenn. UTM: 18-12 / MSU: 17-16

<u>HIGH</u>	<u>UTM</u>	<u>MSU</u>
Points:	Anderson (23)	Warner (27)
<b>Rebounds:</b>	Newell (8)	Warner (8)
Assists:	Smith (5)	Storey (8)
Steals:	Martinez (2)	Storey/Mashour (3)
Blocks:	Howard (1)	Storey/Elechi (1)

#### UTM SEES OVC TOURNAMENT RUN COME TO AN END WITH 76-65 LOSS TO MOREHEAD STATE

51

For the second time in three years the University of Tennessee at Martin men's basketball squad saw its quest for an Ohio Valley Conference Tournament title come to an end at the hands of Morehead State, dropping the quarterfinal contest 76-65 at Municipal Auditorium.

Struggling to find their groove on either side of the ball, the Skyhawks shot just 37 percent from the floor while committing 16 turnovers which led to 19 points for the opposition.

Shining his light brightest for the Skyhawks was the play of junior sharpshooter Alex Anderson. Anderson not only notched his 10th double figure contest in the last 12 games, but set a new career high with 23 points while converting on 6-of-9 shots from beyond the arc. Joining Anderson in double figures was senior Marshun Newell with 13 points and a game-high eight rebounds.

Playing its second game in as many days, Morehead State shot 51.9 percent from the field and placed three players in double figures, including two players with 25 points or more. Senior Angelo Warner led all scorers with 27 points off the bench, shooting 10-of-16 from the field while snagging eight rebounds. Karam Mashour tallied 25 points while Brent Arrington joined in the action with 11 points.

## 2015-16 SKYHAUJK MEATS GASKETBALL



-72

	1	2	F
	52	52	104
NORT HWESTERN	44	35	79

Thursday, March 19 Prather Coliseum - Natchitoches, La. UTM: 19-12 / NSU: 19-13

<u>HIGH</u>	<u>UTM</u>	<u>NSU</u>
Points:	Anderson (30)	West (34)
Rebounds:	Smith (12)	West (11)
Assists:	Smith (11)	West (7)
Steals:	Newell (4)	Killian/Thompson (1)
Blocks:	None	3 Tied (1)

#### SKYHAWKS NOTCH FIRST-EVER DIVISION-I POSTSEASON WIN BEHIND RECORD SHOOTING

The University of Tennessee at Martin men's basketball team recorded the first Division-I postseason victory in the history of the program with a dominant 104-79 win at Northwestern State in the first round of the 2015 CollegeInsider. com Postseason Tournament.

UT Martin did not trail for the entire contest, thanks in large part to a sizzling effort from three-point range. The Skyhawks drilled a school-record 16 three-pointers in 28 attempts, besting the previous mark of 15 trifectas made against Morehead State on Dec. 17, 2007.

Alex Anderson set the tone for UT Martin's long-range accuracy, as he concluded his evening with seven trifectas as part of a career-high 30 points.

Deville Smith also made school history tonight, racking up a triple-double of 21 points and career-highs of 12 rebounds and 11 assists. Marshun Newell (18 points, career-high four steals), Twymond Howard (16 points, seven rebounds) and Javier Martinez (14 points on 7-of-7 shooting, seven rebounds) also reached double-figures for UT Martin, who handed out 20 assists against only six turnovers this evening.

Northwestern State was led by 34 points and 10 rebounds out of Jalan West. Tony Dobbinson (12 points), Marvin Frazier (10) and Sabri Thompson (10) also reached double-figures in the scoring column for the Demons, who entered the game as the top scoring team in the nation.



### 2015-16 UT MARTIN MEARS GASKETGALL



	1	2	F
Ŵ	29	31	60
Spartans	31	18	49

Saturday, March 21 Hodge Center - Spartanburg, SC UTM: 20-12 / USCU: 24-12

HIGHUTMPoints:Howard (15)Rebounds:Newell (8)Assists:Newell (3)Steals:Smith (4)Blocks:Smith/Newell (1)

USCU Greene (17) Stephens (8) Miller (3) Greene (3) Schulte (4)

#### UTM ADVANCES TO CIT ELITE EIGHT WITH GRITTY 60-49 WIN AT USC UPSTATE

The University of Tennessee at Martin men's basketball team shook off a slow start and took command of the final five minutes of the contest at USC Upstate, winning by a 60-49 margin in the second round of the 2015 CollegeInsider.com Postseason Tournament.

The Skyhawks took their first lead of the game with 5:37 left to play, ending the game on a 14-3 run. In the process, UT Martin won its second postseason game in less than 48 hours and its third postseason game in the history of the program.

Twymond Howard led the Skyhawks with 15 points while adding seven rebounds and three steals. Deville Smith added 14 points, seven rebounds and four steals while Alex Anderson scored seven of his 13 points in the game-ending 14-3 spurt. Marshun Newell narrowly missed a double-double (nine points, eight rebounds) for UT Martin, who shot 28.3 percent but made four of its nine three-pointers in the final 7:48.

USC Upstate was led by Atlantic Sun Conference Player of the Year Ty Greene, who scored 17 points but struggled from the field (4-for-21 overall, 1-for-15 from three-point range). Fred Miller and Jacob Schulte also added 10 points apiece for the Spartans, who were held to 19.2 percent shooting (5-for-26) in the second half and 29.6 percent (16-for-54) for the contest.



53

### 2015-16 SKYHAUK METS GASKETBALL



54

1	2	F
36	34	70
30	39	69

Wednesday, March 25 McBrayer Arena - Richmond, Ky. UTM: 21-12 / EKU: 21-12

HIGHUTMPoints:Howard (23)Rebounds:Newell/SmithAssists:Smith (5)Steals:5 Tied (1)Blocks:None

UTMEKUHoward (23)Walden (21)Newell/Smith (8)Walden (7)Smith (5)Walden/McGlone (6)5 Tied (1)5 Tied (2)NoneMuff (2)

#### NEWELL DELIVERS GAME-WINNER AS SKYHAWKS ADVANCE TO CIT FINAL FOUR WITH 70-69 WIN AT EKU

Marshun Newell swished a go-ahead three-pointer from the right corner with 3.3 seconds left for the game-winner in the University of Tennessee at Martin's 70-69 victory at Eastern Kentucky in the 2015 CollegeInsider.com Postseason Tournament quarterfinals.

Newell's last-second trey was his fourth of the second half alone, as he made all four of his three-point attempts in the final 7:17 of the contest after the Colonels built a seven-point lead. The senior out of Memphis concluded the game with 16 points to go along with a game-high eight rebounds to lead the Skyhawks to their nation-leading 12th road win and first win in Richmond since 2003.

Twymond Howard equaled a career-high with 23 points for UT Martin this evening, converting nine of his 13 shot attempts while adding seven rebounds. Alex Anderson drained four 3-pointers on his way to 14 points while Javier Martinez (11 points on 5-for-5 shooting, seven rebounds) played big in 24 minutes off the bench for the Skyhawks, who led for 25:26 of the contest and outrebounded Eastern Kentucky by a 43-19 margin.

Eastern Kentucky was led by Corey Walden's 21 points, seven rebounds and six assists. Timmy Knipp scored all 15 of his points in the second half while Eric Stutz added 10 points for the Colonels, who made nine of their 15 three-pointers in the final 20 minutes.



### 2015-16 UT MARTIN MEARS GASKETCALL



	1	2	F
	34	32	66
Aces	46	33	79

Tuesday, March 31 Ford Center - Evansville, Ind. UTM: 21-13 / UE: 23-12

HIGHUTMPoints:Smith (18)Rebounds:Howard (10)Assists:Newell (4)Steals:Smith/Newell (2)Blocks:Howard (2)

<u>UE</u> Balentine (28) Mockevicius/Brzoja (7) Gibson (8) Simmons (3) Mockevicius/Gibson (1)

#### UTM'S REMARKABLE SEASON COMES TO AN END IN CIT SEMIFINALS AT EVANSVILLE

The incredible journey of the 2014-15 University of Tennessee at Martin men's basketball team concluded in the CollegeInsider.com Postseason Tournament semifinals, as the Skyhawks fell 79-67 at Evansville at the Ford Center this evening.

UT Martin wraps up the season with a 21-13 overall record under first-year head coach Heath Schroyer. The Skyhawks end the season with 12 road wins (tied for the most in Division-I basketball) and the fourth-largest turnaround in the nation (13-win improvement).

Tonight's game also marked the end of the collegiate careers of UT Martin seniors Deville Smith, Marshun Newell and Khristian Taylor. The trio was instrumental in the Skyhawks posting the second-highest win single-season win total and first three Division-I postseason victories in program history.

Smith racked up 18 points behind a career-high six 3-pointers to lead UT Martin in scoring for the 13th time this season. Twymond Howard recorded his fifth double-double of the year with 17 points and 10 rebounds while Alex Anderson tallied 15 points on five trifectas for the Skyhawks, who made 13 three-pointers on 27 attempts (48.1 percent) tonight.

Evansville was led by DJ Balentine's game-high 28 points. Adam Wing (16 points) and Blake Simmons (13 points) also reached double-figures for the Purple Aces, who shot 57.1 percent (32-for-56) for the contest.



55

## 2015-16 SKYHAUK MEATS GASKETGALL

# GAME STARTERS/SITUATIONAL RECORDS

IIXI

Date Opponent	G		G	G/F	F	F/C
Nov. 14 at Marquette	Smith	Ne	well	Howard	MTaylor	Joseph
Nov. 17 at Arkansas State	Anderson	Ne	well	Howard	MTaylor	Joseph
Nov. 20 Champion Baptist	. Anderson	Sn	nith	Newell	Howard	MTaylor
Nov. 25 at Bethune-Cookman						
Nov. 28 at Nebraska	Anderson	Sn	nith	Newell	Howard	MTaylor
Dec. 3 at Northern Kentucky	. Anderson	Sn	nith	Newell	Howard	MTaylor
Dec. 6 at Longwood	. Anderson	Sn	nith	Newell	Howard	MTaylor
Dec. 15 at Illinois-Chicago						
Dec. 17 at Illinois State	. Anderson	Sn	nith	Newell	Howard	Joseph
Dec. 20 Presbyterian	. Anderson	Sn	nitn	Newell	Howard	Joseph
Dec. 22 at Butler						
Dec. 30 MdEastern Shore Jan. 1 Crowley's Ridge	Anderson	Sn	nitn	Newell	Howard	Josepn
Jan. 8 Eastern Kentucky	Anderson		niin aith	Newell	Howard	Martinez
Jan. 10 Morehead State	Anderson		aith	Nowell	Howard	Martinez
Jan. 15 at Tennessee Tech						
Jan. 17 Jacksonville State						
Jan. 22 at Belmont						
Jan. 24 Southeast Missouri						
Jan. 29 Eastern Illinois						
Jan. 31 at Murray State						
Feb. 5 at Austin Peay	Anderson	Sn	nith	Newell	Howard	Martinez
Feb. 7 SIU Edwardsville	Anderson	Sn	nith	Newell	Howard	Martinez
Feb. 12 at Southeast Missouri						
Feb. 14 Austin Peay	. Anderson	Sn	nith	Newell	Howard	Martinez
Feb. 19 at Eastern Illinois	.Anderson	Sn	nith	Newell	Howard	Rowe
Feb. 21 at SIU Edwardsville						
Feb. 26 at Tennessee State						
Feb. 28 Murray State	Anderson	Sn	nith	Newell	Howard	Martinez
March 5 Morehead State	. Anderson	Sn	nith	Newell	Howard	Joseph
March 19 at Northwestern State						
March 21 at USC Upstate	.Anderson	Sn	nith	Newell	Howard	Rowe
March 25 at Eastern Kentucky						
March 31 at Evansville	.Anderson	Sn	nith	Newell	Howard	Rowe
Playing at home		9-3	Leading	with 5 minutes	left in second ha	lf 17-2
Playing on the road					left in second hal	
Playing on a neutral floor		0-1	Tied wit	h 5 minutes left	in second half	
Playing day games					left in second ha	
Playing night games		17-13				<b>f</b> 2-12 1-1
Playing in November		3-2	fied wit	n z minutes iert	In second nall	
Playing in December			Scorina	less than 60 poi	nts	
Playing in January			Scoring	60-69 points		
Playing in February		5-3				10-1
Playing in March			Scoring	80 or more poin	ts	
Playing on a Monday Playing on a Tuesday			Shooting	nundor 40 porce	nt	
Playing on a Wednesday						
Playing on a Thursday						
Playing on a Friday						10-0
Playing on a Saturday						10-8
Playing on a Sunday		0-0	Oppone	nt shoots over 5	0 percent	
Playing in overtime		3-0	Making	more 3-pointers	than opponent	11-7
Playing in double overtime		0-0	Making	ess/same 3-poi	nters than oppor	<b>ent</b> 10-6
Playing in triple overtime		0-0				nt 17-4
Leading at halftime						s 4-9
Trailing at halftime						amount 17-3
Game is decided by single digits						
Game is decided by 10 or more points						opponent 15-9
,				3		1 T T





UXI

#### **INDIVIDUAL SEASON RECORDS**

	Points	
1. 880	Lester Hudson	2008-09
2. 847	Lester Hudson	2007-08
3. 664	Mike Meschede	1987-88
4. 625	Marcus Glass	1985-86
5. 616	Michael Hart	1995-96
6. 573	Jerry Davis	1982-83
7. 565	Marquis Weddle	2007-08
8. 546	Mitch Stentiford	1983-84
9. 528	Gus Rudolph	1982-83
10. 527	Jared Newson	2005-06
	Field Goals Made	
1. 313	Lester Hudson	2008-09
2. 291	Lester Hudson	2007-08
3. 246	Michael Hart	1995-96
4. 235	Marcus Glass	1985-86
5. 227	Jerry Davis	1982-83
t6. 214	Mitch Stentiford	1983-84
t6. 214	Gus Rudolph	1982-83
t8. 213	Larry Carter Don McDonald	1976-77
t8. 213 10. 209	Mike Meschede	1969-70 1987-88
	Field Geole Attempted	
1 (07	Field Goals Attempted	2008.00
1. 697 2. 627	Lester Hudson Lester Hudson	2008-09
2. 627 3. 506	Marcus Glass	2007-08 1985-86
4. 487	Marquis Weddle	2007-08
4. 467 5. 469	Mike Meschede	1987-88
6. 456	Don McDonald	1969-70
7. 449	Mitch Stentiford	1983-84
8. 448	Mike Liabo	2011-12
9. 436	Michael Hart	1995-96
10. 420	Gus Rudolph	1982-83
3	-Point Field Goals Mad	e
1. 124	Lester Hudson	2007-08
2. 106	Lester Hudson	2008-09
3. 99	Marquis Weddle	2007-08
4. 98	Earl Bullock	2002-03
t5. 94		014-active
t5. 94	Mike Meschede	1987-88
7. 92	Marquis Weddle	2008-09
8. 91	DeWayne Powell	1995-96
t9.77 t9.77	Mike Hansen DeWayne Powell	1988-89 1994-95
19. 77	Dewayne i Owen	1994-93
	<u>oint Field Goals Attemp</u>	
1. 320 2. 299	Lester Hudson	2007-08 2008-09
	Lester Hudson	
<ol> <li>3. 294</li> <li>4. 278</li> </ol>	Marquis Weddle Earl Bullock	2007-08 2002-03
4. 278 5. 273	Marquis Weddle	
6. 251	DeWayne Powell	2008-09 1995-96
t7. 223	Mike Liabo	2011-12
t7. 223	Mike Meschede	1987-88
9. 201	DeWayne Powell	1993-94
10. 196		014-active
	Free Throws Made	
1. 150	Marcus Glass	1985-86
2. 148	Lester Hudson	2008-09
3. 147	Mike Meschede	1987-88
4. 145	Myles Taylor	2012-13
t5. 141	Jared Newson	2004-05
t5. 141	Lester Hudson	2007-08

Ę(

7. 134

2010-11

Benzor Simmons

8. 133	Jeremy Kelly	2005-06
9. 129	Jared Newson	2005-06
t10.125	Terence Smith	2013-14
	Myles Taylor	
t10.125		2011-12
t10.125	Tim Britt	1991-92
	Free Throws Attempted	
1. 210	Marcus Glass	1985-86
2. 194	Myles Taylor	2012-13
3. 190	Jared Newson	2004-05
4. 188	Tim Britt	1991-92
t5. 182	Mike Meschede	1987-88
t5. 182	Jared Newson	2005-06
7. 176	Jerry Davis	1982-83
8. 173	Jeremy Kelly	2005-06
9. 173		
	Michael Hart	1995-96
t10. 169	Roy Cotton	1986-87
t10. 169	Lester Hudson	2007-08
	Rebounds	
1. 320	Marcus Glass	1985-86
2. 315	Gus Rudolph	1982-83
3. 313	Mike Rudolphi	1968-69
t4. 305	Darrell Smith	1980-81
t4. 305	Mike Rudolphi	1969-70
6. 291	Fred Sanders	1972-73
7. 267	Roy Cotton	1987-88
8. 262	Darrell Smith	1981-82
9. 259	Lester Hudson	2007-08
10. 255	Ryan DeMichael	1997-98
	Assists	
1. 209	Larry Martin	1982-83
t2. 160	Eric Rivers	1985-86
t2. 160	Larry Martin	1981-82
4. 159	Kyle Herrin	1984-85
5. 158	Delrico Lane	2008-09
6. 155	Jair Peralta	2001-02
7. 153	Deville Smith	2014-15
	Ryan Owens	1995-96
t8. 148	Lester Hudson	2007-08
10. 146	Tyler George	2003-04
	Blocks	
1. 78	Jack Bendure	1969-70
2. 74		2001-02
	Jeremy Sargent	
3. 66	Jack Bendure	1970-71
t4. 52	Ryan DeMichael	1997-98
t4. 52	Jeremy Sargent	2000-01
6. 50	Roy Cotton	1987-88
7. 49	Ryan DeMichael	1998-99
t8. 39	Jack Bendure	1971-72
t8. 39	Fred Sanders	1971-72
t10.38	Roy Cotton	1986-87
t10.38	Marcus Glass	1985-86
t10.38	Fred Sanders	1972-73
	Ctesla	
1 04	<u>Steals</u>	2007.00
1. 94	Lester Hudson	2007-08
2. 75	Lester Hudson	2008-09
t3. 74	William McFadden	1996-97
t3. 74	Andrae Betts	1999-00
5. 73	Larry Martin	1981-82
6. 72	Delrico Lane	2008-09
7. 69	DeWayne Powell	1993-94
	DoWarma Dowell	
8. 68		
0 (5	DeWayne Powell	1994-95
9. 65	DeWayne Powell	1992-93
9. 65 10. 61		

#### **CAREER RECORDS**

6. 7. 8. 289

2010-14

Benzor Simmons 2007-11

Terence Smith

	<u>Points</u>	
1. 1729	Mike Meschede	1984-88
2. 1727	Lester Hudson	2007-09
3. 1626	DeWayne Powell	1992-96
	Mike Liabo	
		2010-14
5. 1347	Jared Newson	2003-06
6. 1342	Myles Taylor 20	011-active
7. 1332	Mitch Stentiford	1981-84
8. 1304	Marquis Weddle	2007-10
9. 1213	Jeremy Kelly	2001-06
10. 1130	Benzor Simmons	2007-11
10. 1150	Denzor Similions	2007-11
	Field Goals Made	
1. 604 I	Lester Hudson	2007-09
2. 575 I	Mike Meschede	1984-88
3. 529 I	Mike Liabo	2010-14
	Mitch Stentiford	1981-84
	DeWayne Powell	1992-96
6. 458 l	Marquis Weddle	2007-10
<b>7. 455</b>	Myles Taylor 20	011-active
	ared Newson	2003-06
	Michael Hart	1994-96
	Don Hubbard	1978-82
10.452 1	John Hubbaru	1770-02
	Field Coole Attempted	
	Field Goals Attempted	
1. 1421	Mike Liabo	2010-14
1. 1324	Lester Hudson	2007-09
2. 1272	Mike Meschede	1984-88
3. 1206	DeWayne Powell	1992-96
4. 1186	Marquis Weddle	2007-10
6. 1054	Mitch Stentiford	1981-84
7. 1016	Jared Newson	2003-06
8. 1003	Jeremy Kelly	2001-06
9. 914	Myles Taylor 20	011-active
10. 913	Don Hubbard	1978-82
10. 710	Donnacoura	10.000
5	Point Field Goals Ma	de
1. 302	DeWayne Powell	1992-96
2. 246	Mike Liabo	2010-14
3. 239	Marquis Weddle	2007-10
4. 230	Lester Hudson	2007-09
5. 152	Earl Bullock	2002-05
6. 147	Demarko Wright	1993-97
7. 144	Mike Meschede	1984-88
		1904-00
		2001 07
8. 122	Jeremy Kelly	2001-06
8. 122 9. 101	Terence Smith	2001-06 2010-14
9. 101	Terence Smith	2010-14
9. 101 10. 95	Terence Smith Marshun Newell	2010-14 2013-15
9. 101 10. 95 <b>3-P</b>	Terence Smith Marshun Newell Coint Field Goals Atten	2010-14 2013-15
9. 101 10. 95 <b>3-P</b> 1. 763	Terence Smith Marshun Newell Ioint Field Goals Atten DeWayne Powell	2010-14 2013-15 <b>pted</b> 1992-96
9. 101 10. 95 <b>3-P</b> 1. 763 2. 723	Terence Smith Marshun Newell <b>oint Field Goals Atten</b> DeWayne Powell Mike Liabo	2010-14 2013-15 <b>pted</b> 1992-96 2010-14
9. 101 10. 95 <b>3-P</b> 1. 763 2. 723 3. 704	Terence Smith Marshun Newell <b>oint Field Goals Atten</b> DeWayne Powell Mike Liabo Marquis Weddle	2010-14 2013-15 <b>pted</b> 1992-96 2010-14 2007-10
9. 101 10. 95 <b>3-P</b> 1. 763 2. 723 3. 704 4. 619	Terence Smith Marshun Newell <b>bint Field Goals Atten</b> DeWayne Powell Mike Liabo Marquis Weddle Lester Hudson	2010-14 2013-15 <b>ppted</b> 1992-96 2010-14 2007-10 2007-09
9. 101 10. 95 <b>3-P</b> 1. 763 2. 723 3. 704	Terence Smith Marshun Newell <b>oint Field Goals Atten</b> DeWayne Powell Mike Liabo Marquis Weddle	2010-14 2013-15 <b>pted</b> 1992-96 2010-14 2007-10
9. 101 10. 95 <b>3-P</b> 1. 763 2. 723 3. 704 4. 619	Terence Smith Marshun Newell <b>bint Field Goals Atten</b> DeWayne Powell Mike Liabo Marquis Weddle Lester Hudson Earl Bullock	2010-14 2013-15 <b>1992-96</b> 2010-14 2007-10 2007-09 2002-05
9. 101 10. 95 <b>3-P</b> 1. 763 2. 723 3. 704 4. 619 5. 470 6. 423	Terence Smith Marshun Newell <b>bint Field Goals Atten</b> DeWayne Powell Mike Liabo Marquis Weddle Lester Hudson Earl Bullock Jeremy Kelly	2010-14 2013-15 1992-96 2010-14 2007-10 2007-09 2002-05 2001-06
9. 101 10. 95 <b>3-P</b> 1. 763 2. 723 3. 704 4. 619 5. 470 6. 423 7. 368	Terence Smith Marshun Newell DeWayne Powell Mike Liabo Marquis Weddle Lester Hudson Earl Bullock Jeremy Kelly Demarko Wright	2010-14 2013-15 1992-96 2010-14 2007-10 2007-09 2002-05 2001-06 1993-97
9. 101 10. 95 <b>3-P</b> 1. 763 2. 723 3. 704 4. 619 5. 470 6. 423 7. 368 8. 335	Terence Smith Marshun Newell DeWayne Powell Mike Liabo Marquis Weddle Lester Hudson Earl Bullock Jeremy Kelly Demarko Wright Mike Meschede	2010-14 2013-15 1992-96 2010-14 2007-10 2007-09 2002-05 2001-06 1993-97 1984-88
9. 101 10. 95 <b>3-F</b> 1. 763 2. 723 3. 704 4. 619 5. 470 6. 423 7. 368 8. 335 9. 292	Terence Smith Marshun Newell DeWayne Powell Mike Liabo Marquis Weddle Lester Hudson Earl Bullock Jeremy Kelly Demarko Wright Mike Meschede Reuben Clayton	2010-14 2013-15 1992-96 2010-14 2007-10 2007-09 2002-05 2001-06 1993-97 1984-88 2008-11
9. 101 10. 95 <b>3-P</b> 1. 763 2. 723 3. 704 4. 619 5. 470 6. 423 7. 368 8. 335	Terence Smith Marshun Newell DeWayne Powell Mike Liabo Marquis Weddle Lester Hudson Earl Bullock Jeremy Kelly Demarko Wright Mike Meschede	2010-14 2013-15 1992-96 2010-14 2007-10 2007-09 2002-05 2001-06 1993-97 1984-88
9. 101 10. 95 <b>3-F</b> 1. 763 2. 723 3. 704 4. 619 5. 470 6. 423 7. 368 8. 335 9. 292	Terence Smith Marshun Newell DeWayne Powell Mike Liabo Marquis Weddle Lester Hudson Earl Bullock Jeremy Kelly Demarko Wright Mike Meschede Reuben Clayton Marshun Newell	2010-14 2013-15 1992-96 2010-14 2007-10 2007-09 2002-05 2001-06 1993-97 1984-88 2008-11
9. 101 10. 95 <b>3-F</b> 1. 763 2. 723 3. 704 4. 619 5. 470 6. 423 7. 368 8. 335 9. 292	Terence Smith Marshun Newell DeWayne Powell Mike Liabo Marquis Weddle Lester Hudson Earl Bullock Jeremy Kelly Demarko Wright Mike Meschede Reuben Clayton	2010-14 2013-15 1992-96 2010-14 2007-10 2007-09 2002-05 2001-06 1993-97 1984-88 2008-11
9. 101 10. 95 <b>3-F</b> 1. 763 2. 723 3. 704 4. 619 5. 470 6. 423 7. 368 8. 335 9. 292 10. 264	Terence Smith Marshun Newell DeWayne Powell Mike Liabo Marquis Weddle Lester Hudson Earl Bullock Jeremy Kelly Demarko Wright Mike Meschede Reuben Clayton Marshun Newell Free Throws Made	2010-14 2013-15 1992-96 2010-14 2007-10 2007-09 2002-05 2001-06 1993-97 1984-88 2008-11 2013-15
9. 101 10. 95 <b>3-P</b> 1. 763 2. 723 3. 704 4. 619 5. 470 6. 423 7. 368 8. 335 9. 292 10. 264 <b>1.</b> 415	Terence Smith Marshun Newell <b>bint Field Goals Atten</b> DeWayne Powell Mike Liabo Marquis Weddle Lester Hudson Earl Bullock Jeremy Kelly Demarko Wright Mike Meschede Reuben Clayton Marshun Newell <b>Free Throws Made</b> Mike Meschede	2010-14 2013-15 1992-96 2010-14 2007-10 2002-05 2001-06 1993-97 1984-88 2008-11 2013-15
9. 101 10. 95 <b>3-F</b> 1. 763 2. 723 3. 704 4. 619 5. 470 6. 423 7. 368 8. 335 9. 292 10. 264	Terence Smith Marshun Newell DeWayne Powell Mike Liabo Marquis Weddle Lester Hudson Earl Bullock Jeremy Kelly Demarko Wright Mike Meschede Reuben Clayton Marshun Newell Free Throws Made Mike Meschede	2010-14 2013-15 1992-96 2010-14 2007-10 2007-09 2002-05 2001-06 1993-97 1984-88 2008-11 2013-15

Jared Newson Mike Meschede Benzor Simmons Cleve Woodfork Jeremy Kelly Terence Smith Tim Britt Don Hubbard Mitch Stentiford <b>Rebounds</b> Mike Rudolphi Ryan DeMichael Will Lewis	2003-07 1981-84 1992-96 1978-82 <b>11-active</b> 2003-06 1984-88 2007-11 2003-07 2001-06 2010-14 1991-93 1978-82 1981-84 <b>1967-70</b> 1995-00 2003-07 <b>11-active</b> 1980-82 1984-86 2003-07 <b>1980-88</b> 1983-87 1983-87 1981-83 2001-06 1972-75 1992-96 1974-78 2007-09
DeWayne Powell Don Hubbard Free Throws Attempted Myles Taylor 20 Jared Newson Mike Meschede Benzor Simmons Cleve Woodfork Jeremy Kelly Terence Smith Tim Britt Don Hubbard Mitch Stentiford Mitch Stentiford Mitch Stentiford Mitch Stentiford Mitch Stentiford Mitch Stentiford Mitch Stentiford Mitch Stentiford Mitch Stentiford Nitch Stentiford Mitch Stentiford Mitch Stentiford On Hubbard Mitch Stentiford Mitch Stentiford Cleve Woodfork Jared Newson Lester Hudson Roy Cotton Myle Herrin Larry Martin Jeremy Kelly Arthur Boykin DeWayne Powell Terry Pearcy Lester Hudson	1992-96 1978-82 2003-06 1984-88 2007-11 2003-07 2001-06 2010-14 1991-93 1978-82 1981-84 1967-70 1995-00 2003-07 11-active 1980-82 1980-82 1980-82 1980-82 1980-82 1980-88 2003-07 2003-06 2007-09 1986-88 1983-87 1981-83 2001-06 1972-75 1992-96 1974-78
Don Hubbard  Free Throws Attempted Myles Taylor 20 Jared Newson Mike Meschede Benzor Simmons Cleve Woodfork Jeremy Kelly Terence Smith Tim Britt Don Hubbard Mitch Stentiford  Mike Rudolphi Ryan DeMichael Will Lewis  Myles Taylor 20 Darrell Smith Marcus Glass Cleve Woodfork Jared Newson Lester Hudson Roy Cotton  Kyle Herrin Larry Martin Jeremy Kelly Arthur Boykin DeWayne Powell Terry Pearcy Lester Hudson	1978-82 <b>11-active</b> 2003-06 1984-88 2007-11 2003-07 2001-06 2010-14 1991-93 1978-82 1981-84 <b>1967-70</b> 1995-00 2003-07 <b>11-active</b> 1980-82 1980-82 1980-82 1980-82 1980-88 <b>1983-87</b> 1983-87 1981-83 2001-06 1972-75 1992-96 1974-78
Don Hubbard  Free Throws Attempted Myles Taylor 20 Jared Newson Mike Meschede Benzor Simmons Cleve Woodfork Jeremy Kelly Terence Smith Tim Britt Don Hubbard Mitch Stentiford  Mike Rudolphi Ryan DeMichael Will Lewis  Myles Taylor 20 Darrell Smith Marcus Glass Cleve Woodfork Jared Newson Lester Hudson Roy Cotton  Kyle Herrin Larry Martin Jeremy Kelly Arthur Boykin DeWayne Powell Terry Pearcy Lester Hudson	1978-82 <b>11-active</b> 2003-06 1984-88 2007-11 2003-07 2001-06 2010-14 1991-93 1978-82 1981-84 <b>1967-70</b> 1995-00 2003-07 <b>11-active</b> 1980-82 1980-82 1980-82 1980-82 1980-88 <b>1983-87</b> 1983-87 1981-83 2001-06 1972-75 1992-96 1974-78
Myles Taylor20Jared NewsonMike MeschedeBenzor SimmonsCleve WoodforkJeremy KellyTerence SmithTim BrittDon HubbardMitch StentifordMitch StentifordMike RudolphReboundsMike RudolphMyles Taylor20Darrell SmithMarcus GlassCleve WoodforkJared NewsonLester HudsonRyle HerrinLarry MartinJeremy KellyArthur BoykinDeWayne PowellTerry PearcyLester Hudson	11-active 2003-06 1984-88 2007-11 2003-07 2001-06 2010-14 1991-93 1978-82 1981-84 1967-70 1995-00 2003-07 11-active 1980-82 1984-86 2007-09 1986-88 1983-87 1983-87 1981-83 2001-06 1972-75 1992-96 1974-78
Myles Taylor20Jared NewsonMike MeschedeBenzor SimmonsCleve WoodforkJeremy KellyTerence SmithTim BrittDon HubbardMitch StentifordMitch StentifordMike RudolphReboundsMike RudolphMyles Taylor20Darrell SmithMarcus GlassCleve WoodforkJared NewsonLester HudsonRyle HerrinLarry MartinJeremy KellyArthur BoykinDeWayne PowellTerry PearcyLester Hudson	11-active 2003-06 1984-88 2007-11 2003-07 2001-06 2010-14 1991-93 1978-82 1981-84 1967-70 1995-00 2003-07 11-active 1980-82 1984-86 2007-09 1986-88 1983-87 1983-87 1981-83 2001-06 1972-75 1992-96 1974-78
Jared Newson Mike Meschede Benzor Simmons Cleve Woodfork Jeremy Kelly Terence Smith Tim Britt Don Hubbard Mitch Stentiford <b>Rebounds</b> Mike Rudolphi Ryan DeMichael Will Lewis <b>Myles Taylor</b> 20 Darrell Smith Marcus Glass Cleve Woodfork Jared Newson Lester Hudson Roy Cotton <b>Assists</b> Kyle Herrin Larry Martin Jeremy Kelly Arthur Boykin DeWayne Powell Terry Pearcy Lester Hudson	2003-06 1984-88 2007-11 2001-06 2010-14 1991-93 1978-82 1981-84 1967-70 1995-00 2003-07 11-active 1980-82 1984-86 2003-07 2003-06 2007-09 1986-88 1983-87 1981-83 2001-06 1972-75 1992-96 1974-78
Mike Meschede Benzor Simmons Cleve Woodfork Jeremy Kelly Terence Smith Tim Britt Don Hubbard Mitch Stentiford <b>Rebounds</b> Mike Rudolphi Ryan DeMichael Will Lewis <b>Myles Taylor</b> 20 Darrell Smith Marcus Glass Cleve Woodfork Jared Newson Lester Hudson Roy Cotton <b>Assists</b> Kyle Herrin Larry Martin Jeremy Kelly Arthur Boykin DeWayne Powell Terry Pearcy Lester Hudson	1984-88 2007-11 2003-07 2001-06 2010-14 1991-93 1978-82 1981-84 1987-70 1995-00 2003-07 11-active 1980-82 1984-86 2003-07 2003-06 2007-09 1988-88 1983-87 1981-83 2001-06 1972-75 1992-96 1974-78
Benzor Simmons Cleve Woodfork Jeremy Kelly Terence Smith Tim Britt Don Hubbard Mitch Stentiford <b>Rebounds</b> Mike Rudolphi Ryan DeMichael Will Lewis <b>Myles Taylor 20</b> Darrell Smith Marcus Glass Cleve Woodfork Jared Newson Lester Hudson Roy Cotton <b>Assists</b> Kyle Herrin Larry Martin Jeremy Kelly Arthur Boykin DeWayne Powell Terry Pearcy Lester Hudson	2007-11 2003-07 2001-06 2010-14 1991-93 1978-82 1981-84 1967-70 1995-00 2003-07 <b>11-active</b> 1980-82 1984-86 2003-07 2003-06 2007-09 1986-88 1983-87 1981-83 2001-06 1972-75 1992-96 1974-78
Cleve Woodfork Jeremy Kelly Terence Smith Tim Britt Don Hubbard Mitch Stentiford Mike Rudolphi Ryan DeMichael Will Lewis Myles Taylor 20 Darrell Smith Marcus Glass Cleve Woodfork Jared Newson Lester Hudson Roy Cotton Kyle Herrin Larry Martin Jeremy Kelly Arthur Boykin DeWayne Powell Terry Pearcy Lester Hudson	2003-07 2001-06 2010-14 1991-93 1978-82 1981-84 1967-70 1995-00 2003-07 <b>11-active</b> 1980-82 1984-86 2003-07 2003-06 2007-09 1986-88 1983-87 1981-83 2001-06 1972-75 1992-96 1974-78
Jeremy Kelly Terence Smith Tim Britt Don Hubbard Mitch Stentiford Mike Rudolphi Ryan DeMichael Will Lewis Myles Taylor 20 Darrell Smith Marcus Glass Cleve Woodfork Jared Newson Lester Hudson Roy Cotton Kyle Herrin Larry Martin Jeremy Kelly Arthur Boykin DeWayne Powell Terry Pearcy Lester Hudson	2001-06 2010-14 1991-93 1978-82 1981-84 1981-84 1980-82 1980-82 1980-82 1980-82 1980-82 1980-82 2003-07 2003-06 2007-09 1986-88 1983-87 1981-83 2001-06 1972-75 1992-96 1974-78
Terence Smith Tim Britt Don Hubbard Mitch Stentiford Mitch Stentiford Mike Rudolphi Ryan DeMichael Will Lewis Myles Taylor 20 Darrell Smith Marcus Glass Cleve Woodfork Jared Newson Lester Hudson Roy Cotton Kyle Herrin Larry Martin Jeremy Kelly Arthur Boykin DeWayne Powell Terry Pearcy Lester Hudson	2010-14 1991-93 1978-82 1981-84 1981-84 1995-00 2003-07 <b>11-active</b> 1980-82 1984-86 2003-07 2003-06 2007-09 1986-88 1983-87 1981-83 2001-06 1972-75 1992-96 1974-78
Tim Britt Don Hubbard Mitch Stentiford <b>Rebounds</b> Mike Rudolphi Ryan DeMichael Will Lewis <b>Myles Taylor</b> 20 Darrell Smith Marcus Glass Cleve Woodfork Jared Newson Lester Hudson Roy Cotton <b>Assists</b> Kyle Herrin Larry Martin Jeremy Kelly Arthur Boykin DeWayne Powell Terry Pearcy Lester Hudson	1991-93 1978-82 1981-84 1981-84 1995-00 2003-07 <b>11-active</b> 1980-82 1984-86 2007-09 1986-88 2007-09 1986-88 1983-87 1981-83 2001-06 1972-75 1992-96 1974-78
Don Hubbard Mitch Stentiford Mitch Stentiford Mike Rudolphi Ryan DeMichael Will Lewis <b>Myles Taylor</b> 20 Darrell Smith Marcus Glass Cleve Woodfork Jared Newson Lester Hudson Roy Cotton <b>Assists</b> Kyle Herrin Larry Martin Jeremy Kelly Arthur Boykin DeWayne Powell Terry Pearcy Lester Hudson	1978-82 1981-84 1967-70 1995-00 2003-07 <b>11-active</b> 1980-82 1984-86 2003-07 2003-06 2007-09 1986-88 1983-87 1981-83 2001-06 1972-75 1992-96 1974-78
Mitch Stentiford	1981-84 1967-70 1995-00 2003-07 <b>11-active</b> 1980-82 1984-86 2003-07 2003-06 2007-09 1986-88 1983-87 1981-83 2001-06 1972-75 1992-96 1974-78
ReboundsMike RudolphiRyan DeMichaelWill LewisMyles Taylor20Darrell SmithMarcus GlassCleve WoodforkJared NewsonLester HudsonRoy CottonRoy CottonKyle HerrinLarry MartinJeremy KellyArthur BoykinDeWayne PowellTerry PearcyLester Hudson	1967-70 1995-00 2003-07 1 <b>1-active</b> 1980-82 1984-86 2003-07 2003-06 2007-09 1986-88 1983-87 1981-83 2001-06 1972-75 1992-96 1974-78
Mike Rudolphi Ryan DeMichael Will Lewis <b>Myles Taylor 20</b> Darrell Smith Marcus Glass Cleve Woodfork Jared Newson Lester Hudson Roy Cotton <b>Assists</b> Kyle Herrin Larry Martin Jeremy Kelly Arthur Boykin DeWayne Powell Terry Pearcy Lester Hudson	1995-00 2003-07 <b>11-active</b> 1980-82 1984-86 2003-07 2003-06 2007-09 1986-88 1983-87 1981-83 2001-06 1972-75 1992-96 1974-78
Mike Rudolphi Ryan DeMichael Will Lewis <b>Myles Taylor 20</b> Darrell Smith Marcus Glass Cleve Woodfork Jared Newson Lester Hudson Roy Cotton <b>Assists</b> Kyle Herrin Larry Martin Jeremy Kelly Arthur Boykin DeWayne Powell Terry Pearcy Lester Hudson	1995-00 2003-07 <b>11-active</b> 1980-82 1984-86 2003-07 2003-06 2007-09 1986-88 1983-87 1981-83 2001-06 1972-75 1992-96 1974-78
Will Lewis       Myles Taylor       20         Darrell Smith       Marcus Glass       20         Cleve Woodfork       Jared Newson       Lester Hudson         Jared Newson       Lester Hudson       Roy Cotton <b>Assists</b> Kyle Herrin       Larry Martin         Jeremy Kelly       Arthur Boykin         DeWayne Powell       Terry Pearcy         Lester Hudson       Kester Hudson	2003-07 <b>11-active</b> 1980-82 1984-86 2003-07 2003-06 2007-09 1986-88 1983-87 1981-83 2001-06 1972-75 1992-96 1974-78
Myles Taylor 20 Darrell Smith Marcus Glass Cleve Woodfork Jared Newson Lester Hudson Roy Cotton Assists Kyle Herrin Larry Martin Jeremy Kelly Arthur Boykin DeWayne Powell Terry Pearcy Lester Hudson	11-active 1980-82 1984-86 2003-07 2003-06 2007-09 1986-88 1983-87 1981-83 2001-06 1972-75 1992-96 1974-78
Myles Taylor 20 Darrell Smith Marcus Glass Cleve Woodfork Jared Newson Lester Hudson Roy Cotton Assists Kyle Herrin Larry Martin Jeremy Kelly Arthur Boykin DeWayne Powell Terry Pearcy Lester Hudson	1980-82 1984-86 2003-07 2003-06 2007-09 1986-88 1983-87 1981-83 2001-06 1972-75 1992-96 1974-78
Marcus Glass Cleve Woodfork Jared Newson Lester Hudson Roy Cotton Assists Kyle Herrin Larry Martin Jeremy Kelly Arthur Boykin DeWayne Powell Terry Pearcy Lester Hudson	1984-86 2003-07 2003-06 2007-09 1986-88 1983-87 1981-83 2001-06 1972-75 1992-96 1974-78
Cleve Woodfork Jared Newson Lester Hudson Roy Cotton <b>Assists</b> Kyle Herrin Larry Martin Jeremy Kelly Arthur Boykin DeWayne Powell Terry Pearcy Lester Hudson	2003-07 2003-06 2007-09 1986-88 1983-87 1981-83 2001-06 1972-75 1992-96 1974-78
Jared Newson Lester Hudson Roy Cotton <b>Assists</b> Kyle Herrin Larry Martin Jeremy Kelly Arthur Boykin DeWayne Powell Terry Pearcy Lester Hudson	2003-07 2003-06 2007-09 1986-88 1983-87 1981-83 2001-06 1972-75 1992-96 1974-78
Jared Newson Lester Hudson Roy Cotton <b>Assists</b> Kyle Herrin Larry Martin Jeremy Kelly Arthur Boykin DeWayne Powell Terry Pearcy Lester Hudson	2003-06 2007-09 1986-88 1983-87 1981-83 2001-06 1972-75 1992-96 1974-78
Lester Hudson Roy Cotton <b>Assists</b> Kyle Herrin Larry Martin Jeremy Kelly Arthur Boykin DeWayne Powell Terry Pearcy Lester Hudson	2007-09 1986-88 1983-87 1981-83 2001-06 1972-75 1992-96 1974-78
Roy Cotton <b>Assists</b> Kyle Herrin Larry Martin Jeremy Kelly Arthur Boykin DeWayne Powell Terry Pearcy Lester Hudson	1986-88 1983-87 1981-83 2001-06 1972-75 1992-96 1974-78
Assists Kyle Herrin Larry Martin Jeremy Kelly Arthur Boykin DeWayne Powell Terry Pearcy Lester Hudson	1983-87 1981-83 2001-06 1972-75 1992-96 1974-78
Kyle Herrin Larry Martin Jeremy Kelly Arthur Boykin DeWayne Powell Terry Pearcy Lester Hudson	1981-83 2001-06 1972-75 1992-96 1974-78
Larry Martin Jeremy Kelly Arthur Boykin DeWayne Powell Terry Pearcy Lester Hudson	1981-83 2001-06 1972-75 1992-96 1974-78
Jeremy Kelly Arthur Boykin DeWayne Powell Terry Pearcy Lester Hudson	2001-06 1972-75 1992-96 1974-78
Arthur Boykin DeWayne Powell Terry Pearcy Lester Hudson	1972-75 1992-96 1974-78
DeWayne Powell Terry Pearcy Lester Hudson	1992-96 1974-78
Terry Pearcy Lester Hudson	1974-78
Lester Hudson	
	2007-09
Andrae Bette	
Andrae Deus	1998-00
Mike Meschede	1984-88
Mike Liabo	2010-14
Blocks	
Jack Bendure	1969-72
Jeremy Sargent	2000-02
Ryan DeMichael	1995-99
Roy Cotton	1986-88
Fred Sanders	1971-73
Marcus Glass	1984-86
	11-active
	2003-07
	2003-07
Andres Irarrazabal	2000-04
	1007 04
	1992-96
	2001-06
	2007-09
	1984-88
	1998-00
	1981-83
	2003-06
Marcus Washington	1000.00
Marcus Washington Jon Roos Reuben Clayton	1999-03 2008-11
	Will Lewis Kenan Asceric Andres Irarrazabal <b>Steals</b> DeWayne Powell Jeremy Kelly Lester Hudson Mike Meschede Andrae Betts Larry Martin Jared Newson Marcus Washington

2007-09

Lester Hudson

#### BASKETBALL 2015-1B III MENS MART

4. 341

5. 292

#### **Team Game Records**

- Most Points: 129 vs. Miles (12-17-86)
- Most Field Goals Made: 51 vs. Lambuth (11-22-82); vs. Union (2-27-73)
- Most Field Goals Attempted: 98 vs. North Central (12-3-80) • Best Field Goal Percentage: .672 (41-of-61) vs. Tennessee State
  - (1-11-03)
- Most 3-Point Field Goals Made: 16 at Northwestern State (3-19-15)
- Most 3-Point Field Goals Attempted: 37 (14 made) vs. Samford (3-4-08)
- Most Free Throws Made: 48 (of 67) vs. Cumberland (11-30-87)

• Most Free Throws Attempted: 67 (48 made) vs. Cumberland (11-30-87)

- Best Free Throw Percentage: 1.000 (16-of-16) at Southeast Missouri (2-26-05); (16-of-16) vs. Christian Brothers (11-29-99)
- Most Rebounds: 68 vs. Troy State (2-24-79); vs. Union (2-19-74)
- Most Assists: 37 vs. Bethel (12-14-02)
- Most Blocks: 11 vs. Jackson State (11-22-13); vs. Bethel (12-3-01); vs. Union (1-17-70)
- Most Steals: 24 vs. Maryville (11-14-08)
- Largest Victory: 86 points (115-29) vs. Champion Baptist (11-20-14)
- Largest Defeat: 74 points (124-50) at Kentucky (11-26-94)

#### **Team Season Records**

- Most Points: 2,560 (2007-08)
- Most Field Goals Made: 933 (of 1,799), 1982-83
- Most Field Goals Attempted: 2,031 (892 made), 2007-08
- Best Field Goal Percentage: .521 (826-of-1,585), 1984-85
- Most 3-Point Field Goals Made: 309 (of 897), 2007-08
- Most 3-Point Field Goals Attempted: 897 (309 made), 2007-08
- Most Free Throws Made: 557 (of 776), 1983-84
- Most Free Throws Attempted: 776 (557 made), 1983-84
- Best Free Throw Percentage: 74.2 (475-of-640), 2012-13
- Most Rebounds: 37.2 avg. (1,227 total in 33 games), 2007-08
- Most Assists: 472, 2001-02; 1985-86
- Most Blocks: 133, 1969-70
- Most Steals: 310, 2001-02

#### **Individual Game Records**

- Most Points: 44, Okechi Egbe vs. Bethel (11-20-00)
- Most Field Goals Made: 18 (of 25), Larry Carter vs. Freed-Hardeman (1-29-76)
- Most Field Goals Attempted: 31 (15 made) Jim Martin vs. Chattanooga (2-13-74)
- Best Field Goal Percentage: 1.000 (10-of-10), Jack King vs. Christian Brothers (11-27-57) • Most 3-Point Field Goals Made: 10 (of 14), Mike Meschede vs.
- Mississippi College (1-16-88) • Most 3-Point Field Goals Attempted: 21 (9 made), Marquis

Weddle vs. Samford (3-4-08)

- Most Free Throws Made: 17 (of 19), Mitch Stentiford vs. Southeast Missouri (1-3-84)
- Most Free Throws Attempted: 24, Marcus Glass vs. Bethel (12 - 2 - 85)
- Best Free Throw Percentage: 1.000 (14-of-14), Benzor Simmons at Eastern Kentucky

(12-4-10)

- Most Rebounds: 27, Darrell Smith vs. Maryville (12-20-80)
- Most Assists: 16, Kyle Herrin vs. Miles (12-17-86)
- Most Blocked Shots: 11, Jack Bendure vs. Union (1-17-70)
- Most Steals: 10, Lester Hudson vs. Central Baptist (11-13-07)
- •Quadruple Doubles: 1, Lester Hudson (25 points,
- 12 rebounds, 10 assists and 10 steals) vs. Central Baptist (11-13-07)

#### **Miscellaneous Records**

• Most Consecutive Free Throws: 27, Alex Anderson (2014-15); Dee Oldham (2013-14); Lester Hudson (2008-09) Most Victories in a Season: 22 (2008-09)

- Longest Winning Streak at Home: 25 (1983-84 to 1984-85; 1981-82 to 1982-83)
- Highest Scoring Average: 84.4 (1985-86)
- Lowest Scoring Average: 57.4 (1981-82)
- Lowest Scoring Game: UT Martin 17, Delta State 11 (3-1-83)
- Most Home Wins in a Season: 18 (1985-86)
- Most Road Wins in a Season: 12 (2014-15)
- School's Longest Winning Streak: 11 (2008-09 and 1985-86)

\*Includes only performances against four-year colleges.



Skyhawk guard Lester Hudson tallied the NCAA's firstever quadrupledouble on Nov. 13, 2007 against Central Baptist. The Memphis native recorded a final line of 25 points, 12 rebounds, 10 assists and 10 steals in the 116-74 UT Martin victory.

# 2015-16 SKYHAUK MEN'S OASKETBALL

# NOTABLE SKYHAWKS

1005 06

#### First Team All-OVC

Michael Hart	1995-96
Ryan DeMichael	1997-98
Jared Newson	2005-06
Lester Hudson	2007-08
Lester Hudson	2008-09

#### Second Team All-OVC

Tim Britt	1992-93
DeWayne Powell	1993-94
DeWayne Powell	1994-95
Michael Hart	1994-95
DeWayne Powell	1995-96
Ryan DeMichael	1998-99
Brian Foster	2000-01
Brian Foster	2001-02
Gerald Robinson	2007-08
Deville Smith	2014-15
Marshun Newell	2014-15

#### Third Team All-OVC

Jeremy Sargent	2001-02
Earl Bullock	2002-03
Joey Walker	2002-03
Jared Newson	2003-04

#### OVC All-Newcomer

DeWayne Powell	1992-93
Michael Hart	1994-95
Gerald Robinson	2006-07
Lester Hudson	2007-08
Marquis Weddle	2007-08
Delrico Lane	2008-09
Myles Taylor	2011-12
Deville Smith	2014-15
Twymond Howard	2014-15

#### **OVC All-Tournament**

Lester Hudson	2007-08
Lester Hudson	2008-09

#### OVC Player of the Year

Lester	Hudson	2007-08
Lester	Hudson	2008-09

#### OVC Male Athlete of the Year

Lester Hudson	2007-08
Lester Hudson	2008-09

#### OVC Freshman of the Year

Okechi Egbe	1999-00
Marquis Weddle	2007-08
Myles Taylor	2011-12

#### OVC Newcomer of the Year

Michael Hart	1994-95
Brian Foster	2000-01
Earl Bullock	2002-03

#### OVC Coach of the Year

Cal Luulei	1990-90
Bret Campbell	2008-09

Callerth

#### **Division II All-Americans**

Marcus Glass...... 1985-86 Basketball Times Third Team

#### **Division I All-Americans**

Lester Hudson 2007-08
Associated Press Honorable Mention
CollegeInsider.com
CollegeHoops.net Second Team
Lester Hudson 2008-09
Associated Press Honorable Mention
FoxSports.com Mid-Major
NaismithLives.com All-Mid Major
CollegeInsider.com All-American
Lowe's Senior CLASS All-American

#### All-GSC First Team

Fred Sanders	1972-73
Jim Martin	1973-74
Larry Carter	1976-77
Larry Brooks	1981-82
Darrell Smith	1981-82
Jerry Davis	1982-83
Gus Rudolph	1982-83
Mitch Stentiford	1982-83
Marcus Glass	1985-86
Mike Meschede	1986-87
Mike Meschede	1987-88
Roy Cotton	1987-88
Shannon Redmond	1989-90

#### All-GSC Second Team

1971-72
1971-72
1972-73
1977-78
1979-80
1980-81

#### GSC Coach of the Year

Tom Hancock	1982-8	33
-------------	--------	----

<u>GSC Player of the Year</u>	
Jerry Davis	1982-83
Mike Meschede	1987-88

Mike Meschede	1987-8

<u>GSC Rookie of the Year</u>

Shannon Redmond ..... 1989-90

#### **OVC Championships**

2008-09	22-10	(14-4	OVC)
---------	-------	-------	------

#### **GSC Championships**

1982-83	21-10 (11-3 GSC)
1987-88	20-8 (12-4 GSC)

#### **Ohio Valley Conference Weekly Recipients**

#### **Player of the Week**

Michael Hart (1-8-95) Dewayne Powell (2-26-95) Michael Hart (12-10-95) Michael Hart (1-7-96) Michael Hart (2-4-96) Hayden Prescott (1-2-01) Joey Walker (11-25-02) JC Howe (12-16-02) Joey Walker (1-13-03) Jeremy Kelly (11-21-05) Jared Newson (12-5-05) Jared Newson (2-6-06) Jared Newson (2-13-06) Gerald Robinson (2-12-07) Lester Hudson (11-12-07) Lester Hudson (11-19-07) Lester Hudson (1-14-08) Gerald Robinson (1-28-08) Lester Hudson (2-11-08) Gerald Robinson (2-18-08) Gerald Robinson (2-25-08) Lester Hudson (11-17-08) Lester Hudson (12-22-08) Lester Hudson (12-29-08) Lester Hudson (1-5-09) Lester Hudson (1-12-09) Lester Hudson (1-19-09) Lester Hudson (2-9-09) Benzor Simmons (12-21-09) Marquis Weddle (12-28-09) Myles Taylor (2-4-13) Deville Smith (12-22-14) Marshun Newell (2-9-15)

Newcomer of the Week Michael Hart (2-5-95)Michael Hart (2-7-95)Jason Ohlsen (1-4-98)Steve Sensabaugh (1-24-00)Jeremy Sargent (11-27-00)Jair Peralta (11-19-01)Brian Foster (2-2-01)Brian Foster (2-2-01)Brian Foster (2-12-01)Brian Foster (2-12-01)Brian Foster (2-19-01)JC Howe (12-16-02)Earl Bullock (12-23-02)Earl Bullock (12-23-02)Earl Bullock (2-3-03)JC Howe (2-24-03)Justin Smith (11-24-03)Jared Newson (12-15-03)Justin Smith (12-22-03)Jared Newson (2-2-04)Gerald Robinson (12-4-06)Gerald Robinson (12-4-06)Gerald Robinson (1-2-07)Djero Riedewald (12-10-07)Djero Riedewald (1-2-08)Lester Hudson (1-2-08)Lester Hudson (1-28-08)Djero Riedewald (2-11-08)Lester Hudson (2-18-08)Delrico Lane (12-22-08)Delrico Lane (12-22-08)Delrico Lane (12-29-14)Deville Smith (1-12-15)Deville Smith (1-19-15)Twymond Howard (2-2-15)Twymond Howard (2-2-15)

#### Freshman of the Week

Dewayne Powell (1-25-93) Steve Wright (12-5-93) Ryan Owens (1-7-96) Ryan Owens (2-4-96) Andrae Betts (1-18-99) Andrae Betts (2-8-99) Okechi Egbe (1-17-00) Okechi Egbe (1-24-00) Will Lewis (12-15-03) Marquis Weddle (11-26-07) Marquis Weddle (11-26-07) Marquis Weddle (11-26-07) Marquis Weddle (12-3-07) Marquis Weddle (2-4-08) Mike Liabo (11-29-10) Mike Liabo (12-6-10) Troy King (12-13-10) Terence Smith (1-27-10) Troy King (1-17-11) Troy King (2-21-11) Mike Liabo (2-28-11) Myles Taylor (12-12-11) Myles Taylor (12-19-11) Myles Taylor (12-26-11) Myles Taylor (2-6-12)

### 2015-16 UT MARTIN MET'S CASKETCALL



#### A

Abney, Norman: 1972-73\*, 73-76 Akinbobola, Wale: 2011-12 Anderson, Alex: 2014-present Apple, Jessie: 1981-84 Armstrong, John: 1965-66\*, 66-69 Armstrong, Ronnie: 1963-65 Asceric, Kenan: 2000-04 Ashcraft, Caleb: 2011-12

#### B

Bailey, Joe: 2005-09 Baker, Mike: 1972-73\*, 1973-76 Barger, Robert: 1964-65\*, 1965-68 Barker, Sherrill: 1966-67 Barnett, Reggie: 1962-63 Barton, Wayne: 1976-77 Basso, Richard: 1970-72\* Belew, Rick: 1964-65 Belote, David: 1971-73\*, 1973-76 Bendure, Jack: 1969-72 Bentley, Jim: 1969-71\*, 1971-73 Benton, Byron: 1999-00 Benton, Sidney: 1992-94 Betts, Andrae: 1998-00 Bledsoe, Jared: 1999-00 Bloodworth, Brice: 1991-92 Boddie, Joe: 1974-75\*, 75-78 Bowling, Darrin: 1991-93 Boykin, Arthur: 1971-72\*, 72-75 Braden, Mike: 1973-75\* Bradley, Jim: 1977-80 Bradley, Stan: 1989-91 Braxton, Pat: 1989-90 Breen, Bob: 1973-74 Brewer, Webb: 1972-74\*, 74-75 Bright, Phil: 1973-75\* Britt, Tim: 1991-93 Brixey, Roger: 1973-75\* Brooks, Larry: 1980-82 Brown, Jones: 1960-61 Brown, MJ: 2008-10 Bryan, Thomas: 1964-65\* Bryant, Bill: 1971-72\* Bryant, Donald: 1967-68\* Bullock Earl: 2002-03 04-05 Burge, Ryan: 1993-97 Burnette, Don: 1964-66 Busyn, Chris: 1991-94 Byars, Richard: 1975-76

Carigan, Robert: 1987-88 Carr, John: 1977-79 Carter, Chris: 2003-05 Carter, Larry: 1964-65 Carter, Larry: 1964-05 Carter, Larry: 1975-77 Casey, Mike: 1970-72 Castle, Art: 1995-98 Castle, Roger: 1995-98 Castlellaw, John: 1968-69 Chaffin, Lester: 1969-70\* Cherry, Sam: 1983-85 Childs, Justin: 2012-14 Clayton, Reuben: 2008-11 Coleman, Donnell: 1973-74' Coleman, Terrance: 2009-10 Coleman, Tim: 2013-14 Collins, Ricky: 1976-78 Combest, Jerry: 1963-65 Congiusta, Ben: 2008-09 Cooper, Chris: 1984-85 Cosby, Gregg: 1973-74' Cotton, Roy: 1986-88 Cox, Vejer: 1987-89 Craig, Bryant: 2006-08 Crumby, Joe: 1995-99 Cude, Robin: 1994-98 Cunningham, Don: 1962-63

D

Daeger, Tony: 1970-71 Daniels, Tommy: 1981-82 Davis, CJ: 2014-15 Davis, Danny: 1964-65\* Davis, Don Wayne: 1969-70\* Davis, Jerry: 1983-85 Dawe, Robert: 1960-61 DeMichael, Ryan: 1995-99 Denbow, Steve: 1977-80 Desormey, Kent: 1971-73

Detlev, Nick: 2014-present Diekman, Jerry: 1972-74 Donohue, Mike: 1969-70\*, 70-72 Doris, Rod: 1968-70 Dorse, Lorenzo: 2005-07 Dowdell, Tobias: 2012-14 Drewry, Paul: 1986-87 Dugger, Jimmy: 1974-75\* Dunlap, Gary: 1968-69\* Durham, Terrence: 2013-present

Edwards, Kedar: 2015-present Edwards, Kenneth: 1986-87 Edwards, Trey: 2010-11 Egbe, Okechi: 1999-03 Elder, Donald: 1999-01 Elliott, Don: 1974-76 Elliott, Lee: 1967-68\* Elliott, Thomas: 1966-67\* Ellison: David: 1981-82 Elzey, David: 1968-69\*, 69-72

F Ferrell, Aaron: 2002-06 Flatt, Justin: 2004-07 Flippen, Hayes: 1976-77 Flowers, Mike: 2001-02 Forbes, Willie: 1982-86 Ford, John: 1981-83 Ford, Marcus: 2004-05 Foster, Brian: 2000-02 Franklin, Robert: 1980-81 Fry, Bob: 1960-62 Fulks, Joe: 1965-66\*, 66-69 Furches, Tim: 1970-72\*, 72-74

#### h

Garner, Wilber: 1971-73\* Garrett, Troy: 1986-87 Gatewood, Carl: 1960-61 George, Tyler: 2003-05 Gher, Norman: 1960-62 Gifford, Thomas: 1968-69\* Glass, Marcus: 1984-86 Glover, Donald: 1963-65 Goehring, Ray: 1965-66 Goodman, Steve: 1967-68\* Graham, John: 1964-65\* Guarian, Rushell: 1987-89 Guffin, Sean: 1997-99 Guy, Greg: 1973-75\*

#### H

Hamilton, John: 1974-75\* Hamilton, Leonard: 1969-71 Hammonds, Ken: 1983-84 Hampton, Billy Ray: 1977-81 Hampton, Jermi: 1999-02 Hansen, Mike: 1988-89 Hardy, Mark: 1988-92 Harper, Derrick: 1997-98 Harper, Oswago: 1996-98 Harris, Martez: 2011-12 Harris, Spencer: 2005-07 Harris, Thomas: 2004-04 Harrison, James: 2015-present Hart, Michael: 1994-96 Harvey, Andrew W.: 1978-80 Hassett, Adam: 1995-99 Hauser, Bob: 1960-62 Hawks, Harrison: 2014-15 Hay, Olajide: 2007-09 Hendrix, Ben: 1982-83 Herrin, Kyle: 1983-87 Herron, Roy: 1971-72\* Higgs, Adrian: 2001-02 High, Curtis: 1980-82 High, Donald Ray: 1963-68 Hill, John: 1968-69\*, 69-70 Hitchman, Brandon: 2014-15 Hobbs, Robert: 1968-69\*, 69-72 Hoffman, Alan: 1966-67\*, 67-68 Hoffman, Walter: 1962-65 Hogg, Freddy: 1968-69 Hood, Daron: 2006-11 Howard, Twymond: 2014-present Howe, J.C.: 2002-03 Hubbard, Don: 1978-82 Hubbard, Gary: 1968-69 Hudson, Joe: 1960-62

Hudson, Lester: 2007-09 Huff, Paul: 1988-89 Humphrey, Tony: 1971-72'

## Ingram, Vashon: 2005-07 Irarrazabal, Andres: 2007-11

Jackson, Franky Lee: 1980-81 Jackson, Glenn: 1964-65\* Jackson, Michael: 2000-02 Jacobus, Marty: 1970-72\*, 72-73 James, Robert: 2000-01 Jankowski, John: 1979-80 Jennings, George: 1965-67 Johnson, Gari: 1988-89 Johnson, Richard: 1962-63 Iones, Bobby: 2012-14 Jones, McKale: 2005-07 Jones, Zach: 2009-10 Jordan, Steve: 1998-00 Joseph, Arkeem: 2014-15 Joslin, Andrew: 1986-88 Iovner, Edward: 1968-69\*

Kalis, Scott: 1983-85 Kelley, Stan: 1976-78 Kelly, Jeremy: 2001-06 Kinard, Bobby: 1963-64 King, Troy: 2010-12 Kirkham, Mike: 1964-65\* Knight, Zerek: 2005-07 Knox, Carlos: 1993-94 Kuehner, Bryan: 1965-68

Lacy, Jerry: 1963-65 Laman, Jon: 1975-79 Lampley, Danny: 1967-68\* Landers, Moore: 1963-65 Lane, Delrico: 2008-10 Lane, Larry: 1985-87 Lanigan, Robert: 1986-87 Larimer, Dolph: 1960-64 Larkins, Leonard: 1971-72\* Lawler, Darren: 1989-91 Lee, John: 1964-65\* Lee, Leslie: 1985-86 Lee, Richard: 2014-present Leeper, Rick: 1968-70 Lewis, Fatodd: 2015-present Lewis, Will: 2003-07 Liabo, Mike: 2010-14 Lingle, Larry: 1971-72\* Littleton, Edward: 1978-79 Locum, Jim: 1992-94 Logan, Steven: 1977-78 London, Malik: 2015-present Love, Gary: 2011-12 Lowery, Joe: 1968-70

#### Μ

Maclin, Corderio: 2011-13 Madden, Marty: 1969-70 Maggitt, Greg: 1982-83 Malone, Craig: 1989-90 March, Kenneth Ross: 1978-80 Martin, Jim: 1971-72\*, 72-75 Martin, Larry: 1981-83 Martin, Mickey: 1966-68 Martin, Thomas: 1964-65 Martinez, Javier: 2013-present Mason, David: 1966-67\*, 67-70 Massey, Eric: 2008-09 Mathis, Verdell: 1969-71\* Mayer, Hal: 1972-74\*, 74-75 McDonald, Don: 1968-70 McDonald, Kenneth: 1966-67\* McFadden, William: 1995-97 McLaughlin, BJ: 2012-13 McLemore, Marcus: 1968-69\*, 69-72 Mears, Matt: 1984-87 Meschede, Mike: 1984-88 Meyers, Robert: 1974-75\*, 75-76 Minor, Omari: 2010-14 Misner, Brad: 1990-92 Mitchell, Stacy: 1988-89 Mobley, Jacolby: 2015-present Monn, John: 1984-86

Mopo, Pierre: 2010-14 Morris, Perry: 1993-94 Mpondo, Dominique: 2008-10 Murray, Darryl: 1983-86 Muse, Eddie: 1964-65\* Myrick, Scott: 1971-72\*

N Nelson, B.J.: 1994-97 Nelson, Marcus: 1989-91 Nesbitt, Burl E.: 1979-80 Newell, Marshun: 2013-15 Newson, Jared: 2003-06 Newton, Tom: 1982-83 Nobles, Parker: 1970-71

Ohlsen, Jason: 1997-98 Oldham, Dee: 2012-15 Oliver, Daryl: 1965-66\*, 66-67 Oliver, Terry: 1964-68 'Nan, Dennis: 1964-65\*, 65-68 Oseman, Steve: 1966-67 Ousley, John: 1985-86 Owens, Ryan: 1995-97

#### Page, Mel: 1969-70\*, 70-73 Palmquist, john: 1970-71 Pangrazio, Nino: 1987-88 Parker, A.J.: 1990-91 Parks, Larry: 1966-67\* Partee, Thomas: 1975-77 Patterson, Bennie: 1973-75 Patterson, James: 1964-65\* Patterson, Mike: 1976-78 Paul, Brad: 1972-73\* Pearcy, Terry: 1974-75\*, 75-78 Peralta, Jair: 2001-02 Perry, Danny: 1968-69\* Phillips, Jimmy: 1964-65\* Phillips, Felipe: 1992-94 Polite, Greg: 1980-81 Pollock, Joe: 1962-65 Potts, Ronnie: 1963-64 Povaleri, Tony: 1983-85 Powell, Dewayne: 1992-96 Powers, Larry: 1960-64 Prescott, Hayden: 1999-00 Pritchett, James: 1960-61 Pritchett, Jim: 1984-85 Pruitt, George: 2006-07

Quinn, Vic: 1971-73 R

Rawls, Jerry: 1960-64 Rayford, Maurice: 1988-89 Reagan, Bill: 1972-73 Redmond, Ken: 1969-72\*, 72-74 Redmond, Shannon: 1989-91 Reed, Kenneth: 1996-70\*, 70-71 Reed, Ron: 1982-85, 86-87 Riales, Larry: 1966-67\* Richardson, Joe: 1967-68 Richardson, Chris: 2010-12 Richardson, DeMarc: 2012-14 Richardson, Marquis: 2009-10 Richardson, Spencer: 1980-82 Riddick, Tim: 1988-89 Riedewald, Djero: 2007-09 Rivers, Eric: 1985-86 Roberts, Arnold: 1974-75\*, 75-78 Roberts, Ronnie: 1967-68 Robertson, Jerry: 1978-80 Robinson, Gerald: 2006-08 Robinson, John: 1968-69\*, 69-72 Rodgers, Tony: 1970-72 Rolsma, Ned: 2000-02 Roos, Jon: 1999-03 Rowe, Chandler: 2013-present Rowland, Will: 1991-92 Rounds, Alan: 1967-68\* Rudolph, Gus: 1980-83 Rudolphi, Michael: 1966-67\*, 67-70 Ryan, Mike: 1967-68\*

> 5 Sanders, Fred: 1971-73 Sargent, Jeremy: 2000-02

Sasser, Buddy: 1962-64 Sawyers, Bill: 1969-70\* Scott, Kyle: 1980-81 Seals, Lloyd: 1974-75\* Seay, Gary: 1962-63 Sellers, Larry: 1968-69\* Sensabaugh, Steve: 1999-00 Shannon, Kenneth: 1985-86 Sherberg, Jerry: 1970-71 Shore, Roger: 1960-62 Simmons, Benzor: 2007-11 Singleton, Lee Charles: 1979-80 Sisco, Shane: 1988-89 Sipes, James: 1983-84, 85-87 Sledd, Kenneth: 1965-66\*, 66-69 Small, David: 1963-65 Smith, Brooks: 2001-03 Smith, Chip: 1982-84 Smith, Courtney: 2003-06 Smith, Dane: 2010-12 Smith, Darrell: 1980-82 Smith, Deville: 2014-15 Smith, Ioe: 1961-63 Smith, Justin: 2003-05 Smith, Reese: 1966-67 Smith, Terence: 2010-14 Sosnowski, Kevin: 1990-91 Spencer, Ron: 2009-11 Stentiford, Mitch: 1981-84 Stokes, Jerry: 1973-74 Suiter, Brad: 1988-89 Sullivan, Rick: 1971-72 Swope, Jim; 1960-63

-i

Taylor, Freddie: 1978-79 Taylor, Gary: 1969-71\* Taylor, Ken: 1969-71\* Taylor, Khristian: 2011-15 Taylor, Myles: 2011-present Taylor, Pat: 1964-65\*, 65-68 Thomas, Kevin: 1988-89 Thompson, Jason: 2004-06 Threw, Dave: 1970-71\* Tidwell, Barry: 1978-80 Tidwell, Billy: 1979-80 Tolliver, McClenon: 2005-07 Tuck, Kevin: 1981-83 Turpin, David: 1963-64

Ī

Taylor, Cataurius: 2009-10

### Variste, Jalen: 2015-present

Vaughn, Jude: 1980-81 Vaughn, Paul: 1966-67\* Viniard, Buddy: 1960-61 Vowell, Tab: 1989-91

Walker, Craig: 1987-88 Walker, Dave: 1960-62 Walker, Dwight: 1980-81 Walker, Joey: 2001-03 Washington, Jeremy: 2011-13 Washington, Marcus: 1988-89 Watts, Marvin: 1987-88 Webb, Phil: 1973-74\*, 74-75 Weddle, Marquis: 2007-10 Weems, Ken: 1985-86 Werts, Mike: 1989-91 Wilcox, Ronald: 1965-66\*, 66-69 Willett, Darrell: 1979-80 Williams, Don: 1967-69 Williams, Jerry: 1968-69\* Williams, Johnny: 1962-65 Wilson, Darrell: 1966-67\*, 68-70 Wilson, Harold: 1966-67\*, 67-70 Wilson, Kirk: 1987-88 Winegar, Darrell: 1973-74\* Woodfork, Cleve: 2003-08 Woods, Don: 1970-71\* Woods, Richard: 1991-93 Wright, Demarko: 1993-97 Wright, Steve: 1993-94 Wyatt, Bruce: 1979-80

> York, Eli: 2011-12 Young, Shawn: 1987-89

#### SIMINE MEN'S 153 (131

F			3		-		E		These	-	-				
						100	U.T.M		1 4	1 TE		2			
				1		No.		2-11			14	- TA	110		
	AL ANY			- Larm			( Ville				UTI	71			
	-and	A14		ЛЕ 1.	ПГ	D P		NT G	<b>F</b> A			3			
	A CONTRACTOR	#12			In the second	984-88)			- MANU		1 7 2				
		#13  				904-00) Merrill					1,12	9 PO	INIS		
		YEAR				3FG-FGA		FT-FTA	РСТ	REB	RPG	PTS	PPG		
	36	1984-85	28-6	85-169	.503			69-89	.775	44	1.5	239	8.5		
	1001	1985-86	26-26	137-315	.435			107-122	.887	92	3.5	396	15.2		
		1986-87	26-17	144-319	.451	50-112	.446	92-117	.786	101	3.9	430	16.5		
	5 6 18	1987-88	28-28	209-469	.445	94-223	.422	147-182	.807	83	2.9	664	23.7		
		4 years	108-77	575-1272	.452	144-335	.430	415-510	.814	320	2.9	1729	16.0		
		#5 L		Hudson							1,72	27 PO	INTS		
	and					Мемрнія									
	a a b	YEAR				3FG-FGA		FT-FTA	РСТ	REB	RPG	-	PPG		
	E.	2007-08	33-32	291-627	.464	124-320	.388	141-169	.834	259	7.8	847	25.7		
		2008-09	32-32	313-697	.449	106-299	.355	148-168	.881	254	7.9	880	27.5		
		2 years	65-64	604-1324	.456	203-619	.372	289-337	.858	513	7.9	1727	26.6		
	#11 DEWAYNE "POOH" POWELL (1992-96) GUARD, 6-2, 160, FORT WAYNE, IND.											1,626 POINTS			
<mark>62</mark>															
			GUAR	d, <b>6-2</b> , 1	60, I	FORT WA	YNE	, Ind.							
		YEAR				FORT WA		, <b>Ind.</b> FT-FTA	РСТ	REB	RPG	PTS	PPG		
62	60	1992-93	<b>GP-GS</b> 26-26	<b>FG-FGA</b> 91-218		<b>3FG-FGA</b> 58-135	<b>PCT</b> .430	<b>FT-FTA</b> 61-78	.782	72	<b>RPG</b> 2.8	<b>PTS</b> 301	11.6		
<mark>62</mark>	60	1992-93 1993-94	<b>GP-GS</b> 26-26 27-27	<b>FG-FGA</b> 91-218 147-355	PCT .417 .414	<b>3FG-FGA</b> 58-135 76-201	PCT .430 .378	<b>FT-FTA</b> 61-78 75-88	.782 .852	72 65	2.8 2.4	301 445	11.6 16.5		
62	<b>B</b>	1992-93 1993-94 1994-95	<b>GP-GS</b> 26-26 27-27 27-27	FG-FGA 91-218 147-355 131-268	PCT .417 .414 .489	<b>3FG-FGA</b> 58-135 76-201 77-178	PCT .430 .378 .433	<b>FT-FTA</b> 61-78 75-88 68-89	.782 .852 .764	72 65 91	2.8 2.4 3.4	301 445 407	11.6 16.5 15.1		
62 		1992-93 1993-94 1994-95 1995-96	<b>GP-GS</b> 26-26 27-27 27-27 27-27	FG-FGA 91-218 147-355 131-268 153-365	PCT .417 .414 .489 .419	<b>3FG-FGA</b> 58-135 76-201 77-178 91-251	PCT .430 .378 .433 .363	<b>FT-FTA</b> 61-78 75-88 68-89 76-102	.782 .852 .764 .745	72 65 91 71	2.8 2.4 3.4 2.6	301 445 407 473	11.6 16.5 15.1 17.5		
62		1992-93 1993-94 1994-95 <u>1995-96</u> <b>4 years</b>	GP-GS 26-26 27-27 27-27 27-27 107-107	FG-FGA 91-218 147-355 131-268 153-365 522-1206	PCT .417 .414 .489 .419 .433	3FG-FGA 58-135 76-201 77-178 91-251 302-765	PCT .430 .378 .433	<b>FT-FTA</b> 61-78 75-88 68-89	.782 .852 .764	72 65 91	2.8 2.4 3.4 2.6 <b>2.8</b>	301 445 407 473 <b>1626</b>	11.6 16.5 15.1 17.5 <b>15.2</b>		
62		1992-93 1993-94 1994-95 <u>1995-96</u> <b>4 years</b> #10/	GP-GS 26-26 27-27 27-27 27-27 107-107	FG-FGA 91-218 147-355 131-268 153-365 522-1206 KE LIAB	PCT .417 .414 .489 .419 .433 o (20	3FG-FGA 58-135 76-201 77-178 91-251 302-765 010-14)	PCT .430 .378 .433 .363 .395	FT-FTA           61-78           75-88           68-89           76-102           280-357	.782 .852 .764 .745 .784	72 65 91 71	2.8 2.4 3.4 2.6 <b>2.8</b>	301 445 407 473	11.6 16.5 15.1 17.5 <b>15.2</b>		
62		1992-93 1993-94 1994-95 1995-96 4 years #10/	GP-GS 26-26 27-27 27-27 27-27 107-107 '12 MI GUAR	FG-FGA 91-218 147-355 131-268 153-365 522-1206 KE LIABO D/FORM	PCT .417 .414 .489 .419 .433 o (20 VARD	3FG-FGA 58-135 76-201 77-178 91-251 302-765 010-14) , 6-6, 19	PCT .430 .378 .433 .363 .395	FT-FTA 61-78 75-88 68-89 76-102 280-357 APLES, F	.782 .852 .764 .745 .784	72 65 91 71 <b>299</b>	2.8 2.4 3.4 2.6 <b>2.8</b> <b>1,52</b>	301 445 407 473 <b>1626</b> <b>3 POI</b>	11.6 16.5 15.1 17.5 <b>15.2</b> NTS		
62		1992-93 1993-94 1994-95 <u>1995-96</u> <b>4 years</b> <b># 10</b> / YEAR	GP-GS 26-26 27-27 27-27 107-107 12 Mil GUAR GP-GS	FG-FGA 91-218 147-355 131-268 153-365 522-1206 KE LIAB D/FORV FG-FGA	PCT .417 .414 .489 .419 .433 o (20 VARD PCT	3FG-FGA 58-135 76-201 77-178 91-251 302-765 10-14) , 6-6, 19 3FG-FGA	PCT .430 .378 .433 .363 .395 5, N PCT	FT-FTA 61-78 75-88 68-89 76-102 280-357 APLES, F FT-FTA	.782 .852 .764 .745 .784	72 65 91 71 <b>299</b> <b>REB</b>	2.8 2.4 3.4 2.6 2.8 1,52 RPG	301 445 407 473 1626 <b>3 POI</b> PTS	11.6 16.5 15.1 17.5 <b>15.2</b> NTS PPG		
62		1992-93 1993-94 1994-95 <u>1995-96</u> <b>4 years</b> <b>#10/</b> <u>YEAR</u> 2010-11	GP-GS 26-26 27-27 27-27 27-27 107-107 12 MI GUAR GP-GS 33-13	FG-FGA 91-218 147-355 131-268 153-365 522-1206 KE LIABO FG-FGA 138-349	PCT .417 .414 .489 .419 .433 o (20 VARD PCT .395	3FG-FGA 58-135 76-201 77-178 91-251 302-765 910-14) , 6-6, 19 3FG-FGA 52-157	PCT .430 .378 .433 .363 .395 <b>5, N</b> PCT .331	FT-FTA 61-78 75-88 68-89 76-102 280-357 APLES, F FT-FTA 41-59	.782 .852 .764 .745 .784	72 65 91 71 <b>299</b> <b>REB</b> 107	2.8 2.4 3.4 2.6 2.8 1,52 RPG 3.2	301 445 407 473 <b>1626</b> <b>3 POI</b> <b>PTS</b> 369	11.6 16.5 15.1 17.5 <b>15.2</b> <b>NTS</b> <b>PPG</b> 11.2		
62		1992-93 1993-94 1994-95 1995-96 <b>4 years</b> <b># 10</b> / YEAR 2010-11 2011-12	GP-GS 26-26 27-27 27-27 107-107 12 MI GUAR GP-GS 33-13 30-22	FG-FGA 91-218 147-355 131-268 153-365 522-1206 KE LIABO D/FORV FG-FGA 138-349 156-448	PCT .417 .414 .489 .419 .433 o (2C VARD PCT .395 .348	3FG-FGA 58-135 76-201 77-178 91-251 302-765 010-14) , 6-6, 19 3FG-FGA 52-157 68-223	PCT .430 .378 .433 .363 .395 <b>5, N</b> . PCT .331 .305	FT-FTA 61-78 75-88 68-89 76-102 280-357 APLES, F FT-FTA 41-59 77-96	.782 .852 .764 .745 <b>.784</b> <b>- LA.</b> <b>PCT</b> .695 .802	72 65 91 71 <b>299</b> <b>REB</b> 107 120	2.8 2.4 3.4 2.6 <b>2.8</b> <b>1,52</b> <b>RPG</b> 3.2 4.0	301 445 407 473 <b>1626</b> <b>3 POI</b> <b>PTS</b> 369 457	11.6 16.5 15.1 17.5 <b>15.2</b> <b>NTS</b> <b>PPG</b> 11.2 15.2		
62		1992-93 1993-94 1994-95 1995-96 <b>4 years</b> <b># 10/</b> YEAR 2010-11 2011-12 2012-13	GP-GS 26-26 27-27 27-27 107-107 107-107 12 MI GUAR GP-GS 33-13 30-22 30-16	FG-FGA 91-218 147-355 131-268 153-365 522-1206 KE LIAB D/FORW FG-FGA 138-349 156-448 131-353	PCT .417 .414 .489 .419 .433 o (2C VARD PCT .395 .348 .371	3FG-FGA 58-135 76-201 77-178 91-251 302-765 010-14) , 6-6, 19 3FG-FGA 52-157 68-223 74-195	PCT .430 .378 .433 .363 .395 5, N. PCT .331 .305 .379	FT-FTA           61-78           75-88           68-89           76-102           280-357   APLES, F FT-FTA 41-59 77-96 67-87	.782 .852 .764 .745 .784 FLA. PCT .695 .802 .770	72 65 91 71 <b>299</b> <b>REB</b> 107 120 95	2.8 2.4 3.4 2.6 <b>2.8</b> <b>1,52</b> <b>RPG</b> 3.2 4.0 3.2	301 445 407 473 <b>1626</b> <b>3 POI</b> <b>9 PTS</b> 369 457 403	11.6 16.5 15.1 17.5 <b>15.2</b> <b>NTS</b> <b>PPG</b> 11.2 15.2 13.4		
62		1992-93 1993-94 1994-95 1995-96 <b>4 years</b> <b># 10</b> / YEAR 2010-11 2011-12	GP-GS 26-26 27-27 27-27 107-107 12 Mi GUAR GP-GS 33-13 30-22 30-16 24-6	FG-FGA 91-218 147-355 131-268 153-365 522-1206 KE LIABO D/FORV FG-FGA 138-349 156-448	PCT .417 .414 .489 .419 .433 o (2C VARD PCT .395 .348	3FG-FGA 58-135 76-201 77-178 91-251 302-765 010-14) , 6-6, 19 3FG-FGA 52-157 68-223	PCT .430 .378 .433 .363 .395 <b>5, N</b> . PCT .331 .305	FT-FTA 61-78 75-88 68-89 76-102 280-357 APLES, F FT-FTA 41-59 77-96	.782 .852 .764 .745 <b>.784</b> <b>- LA.</b> <b>PCT</b> .695 .802	72 65 91 71 <b>299</b> <b>REB</b> 107 120	2.8 2.4 3.4 2.6 <b>2.8</b> <b>1,52</b> <b>RPG</b> 3.2 4.0	301 445 407 473 <b>1626</b> <b>3 POI</b> <b>PTS</b> 369 457	11.6 16.5 15.1 17.5 <b>15.2</b> <b>NTS</b> <b>PPG</b> 11.2 15.2		
62		1992-93 1993-94 1994-95 1995-96 <b>4 years</b> <b># 10/</b> YEAR 2010-11 2011-12 2012-13 2013-14 <b>4 years</b>	GP-GS 26-26 27-27 27-27 107-107 12 Mil GUAR GP-GS 33-13 30-22 30-16 24-6 117-57	FG-FGA 91-218 147-355 131-268 153-365 522-1206 KE LIAB D/FORW FG-FGA 138-349 156-448 131-353 104-271 529-1421	PCT .417 .414 .489 .419 .433 o (2C VARD PCT .395 .348 .371 .384 .372	3FG-FGA 58-135 76-201 77-178 91-251 302-765 010-14) , 6-6, 19 3FG-FGA 52-157 68-223 74-195 52-148 246-723	PCT .430 .378 .433 .363 .395 .395 .331 .305 .379 .351	FT-FTA           61-78           75-88           68-89           76-102           280-357             APLES, F           FT-FTA           41-59           77-96           67-87           34-42	.782 .852 .764 .745 .784 FLA. PCT .695 .802 .770 .810	72 65 91 71 <b>299</b> <b>REB</b> 107 120 95 56	2.8 2.4 3.4 2.6 <b>2.8</b> <b>1,52</b> <b>RPG</b> 3.2 4.0 3.2 2.3 <b>3.2</b> <b>3.2</b>	301 445 407 473 <b>1626</b> <b>3 POI</b> <b>9 PTS</b> 369 457 403 294 <b>1523</b>	11.6 16.5 15.1 17.5 <b>15.2</b> <b>NTS</b> <b>PPG</b> 11.2 15.2 13.4 12.3 <b>13.0</b>		
62		1992-93 1993-94 1994-95 1995-96 <b>4 years</b> <b># 10/</b> YEAR 2010-11 2011-12 2012-13 2013-14 <b>4 years</b>	GP-GS 26-26 27-27 27-27 107-107 12 Mi GUAR GP-GS 33-13 30-22 30-16 24-6 117-57 ARED	FG-FGA 91-218 147-355 131-268 153-365 522-1206 KE LIAB D/FORW FG-FGA 138-349 156-448 131-353 104-271 529-1421 NEWSON	PCT .417 .414 .489 .433 o (20 VARD PCT .395 .348 .371 .384 .371 .384 .372	3FG-FGA 58-135 76-201 77-178 91-251 302-765 010-14) , 6-6, 19 3FG-FGA 52-157 68-223 74-195 52-148 246-723 03-06)	PCT .430 .378 .433 .363 .395 <b>5, N</b> PCT .331 .305 .379 .351 .340	FT-FTA           61-78           75-88           68-89           76-102           280-357   APLES, F FT-FTA 41-59 77-96 67-87 34-42 219-284	.782 .852 .764 .745 .784 FLA. PCT .695 .802 .770 .810	72 65 91 71 <b>299</b> <b>REB</b> 107 120 95 56	2.8 2.4 3.4 2.6 <b>2.8</b> <b>1,52</b> <b>RPG</b> 3.2 4.0 3.2 2.3 <b>3.2</b> <b>3.2</b>	301 445 407 473 <b>1626</b> <b>3 POI</b> <b>PTS</b> 369 457 403 294	11.6 16.5 15.1 17.5 <b>15.2</b> <b>NTS</b> <b>PPG</b> 11.2 15.2 13.4 12.3 <b>13.0</b>		
62		1992-93 1993-94 1994-95 1995-96 4 years #10/ YEAR 2010-11 2012-13 2013-14 4 years #1 J	GP-GS 26-26 27-27 27-27 107-107 107-107 12 Mil GUAR GUAR GP-GS 33-13 30-22 30-16 24-6 117-57 ARED N FORW	FG-FGA 91-218 147-355 131-268 153-365 522-1206 KE LIAB D/FORW FG-FGA 138-349 156-448 131-353 104-271 529-1421 NEWSON (ARD, 6-5	PCT .417 .414 .489 .419 .433 o (20 VARD PCT .395 .348 .371 .384 .371 .384 .372 I (20 5, 21)	3FG-FGA 58-135 76-201 77-178 91-251 302-765 010-14) , 6-6, 19 3FG-FGA 52-157 68-223 74-195 52-148 246-723 03-06) 5, BELLE	PCT .430 .378 .433 .363 .395 .395 .395 .331 .305 .379 .351 .326 .379 .351 .340	FT-FTA         61-78         75-88         68-89         76-102         280-357 <b>APLES, F FT-FTA</b> 41-59 77-96 67-87 34-42 <b>219-284 E, ILL.</b>	.782 .852 .764 .745 .784 FLA. PCT .695 .802 .770 .810 .771	72 65 91 71 <b>299</b> <b>REB</b> 107 120 95 56 <b>378</b>	2.8 2.4 3.4 2.6 <b>2.8</b> <b>1,52</b> <b>RPG</b> 3.2 4.0 3.2 2.3 <b>3.2</b> <b>3.2</b> <b>1,34</b>	301 445 407 473 <b>1626</b> <b>3 POI</b> <b>9 PTS</b> 369 457 403 294 <b>1523</b> <b>7 PO</b>	11.6 16.5 15.1 17.5 <b>15.2</b> <b>NTS</b> <b>PPG</b> 11.2 15.2 13.4 12.3 <b>13.0</b> <b>INTS</b>		
62		1992-93 1993-94 1994-95 1995-96 4 years #10/ YEAR 2010-11 2012-13 2013-14 4 years #1 J/ YEAR	GP-GS 26-26 27-27 27-27 107-107 12 Mit GUAR GP-GS 33-13 30-22 30-16 24-6 117-57 ARED M FORW GP-GS	FG-FGA 91-218 147-355 131-268 153-365 522-1206 KE LIAB D/FORW FG-FGA 138-349 156-448 131-353 104-271 529-1421 NEWSON (ARD, 6-S FG-FGA	PCT .417 .414 .489 .433 o (20 VARD PCT .395 .348 .371 .384 .371 .384 .372 I (20 5, 21) PCT	3FG-FGA 58-135 76-201 77-178 91-251 302-765 910-14) , 6-6, 19 3FG-FGA 52-157 68-223 74-195 52-148 246-723 03-06) 5, BELLE 3FG-FGA	PCT .430 .378 .433 .363 .395 .395 .395 .331 .305 .379 .351 .325 .379 .351 .340 EVILL PCT	FT-FTA 61-78 75-88 68-89 76-102 280-357 APLES, F FT-FTA 41-59 77-96 67-87 34-42 219-284 E, ILL. FT-FTA	.782 .852 .764 .745 .784 FLA. PCT .695 .802 .770 .810 .771 PCT	72 65 91 71 <b>299</b> <b>REB</b> 107 120 95 56 <b>378</b> <b>REB</b>	2.8 2.4 3.4 2.6 <b>2.8</b> <b>1,52</b> <b>3.2</b> 4.0 3.2 2.3 <b>3.2</b> <b>1,34</b> <b>RPG</b>	301 445 407 473 <b>1626</b> <b>3 POI</b> <b>9 PTS</b> 369 457 403 294 <b>1523</b> <b>7 PO</b>	11.6 16.5 15.1 17.5 <b>15.2</b> <b>NTS</b> <b>PPG</b> 11.2 15.2 13.4 12.3 <b>13.0</b> <b>INTS</b>		
62		1992-93 1993-94 1994-95 1995-96 4 years #10/ YEAR 2010-11 2012-13 2013-14 4 years #1 J	GP-GS 26-26 27-27 27-27 107-107 12 Mi GUAR GP-GS 33-13 30-22 30-16 24-6 117-57 ARED M FORW GP-GS 28-16	FG-FGA 91-218 147-355 131-268 153-365 522-1206 KE LIAB D/FORW FG-FGA 138-349 156-448 131-353 104-271 529-1421 NEWSON (ARD, 6-5	PCT .417 .414 .489 .419 .433 o (20 VARD PCT .395 .348 .371 .384 .371 .384 .372 I (20 5, 21)	3FG-FGA 58-135 76-201 77-178 91-251 302-765 010-14) , 6-6, 19 3FG-FGA 52-157 68-223 74-195 52-148 246-723 03-06) 5, BELLE	PCT .430 .378 .433 .363 .395 .395 .395 .331 .305 .379 .351 .326 .379 .351 .340	FT-FTA         61-78         75-88         68-89         76-102         280-357 <b>APLES, F FT-FTA</b> 41-59 77-96 67-87 34-42 <b>219-284 E, ILL.</b>	.782 .852 .764 .745 .784 FLA. PCT .695 .802 .770 .810 .771	72 65 91 71 <b>299</b> <b>REB</b> 107 120 95 56 <b>378</b>	2.8 2.4 3.4 2.6 <b>2.8</b> <b>1,52</b> <b>RPG</b> 3.2 4.0 3.2 2.3 <b>3.2</b> <b>3.2</b> <b>1,34</b>	301 445 407 473 <b>1626</b> <b>3 POI</b> <b>9 PTS</b> 369 457 403 294 <b>1523</b> <b>7 PO</b> <b>PTS</b>	11.6 16.5 15.1 17.5 <b>15.2</b> <b>NTS</b> <b>PPG</b> 11.2 15.2 13.4 12.3 <b>13.0</b> <b>INTS</b>		
62		1992-93 1993-94 1994-95 1995-96 4 years #10/ YEAR 2010-11 2011-12 2012-13 2013-14 4 years #1 J YEAR 2003-04	GP-GS 26-26 27-27 27-27 107-107 107-107 12 Mil GUAR GP-GS 33-13 30-22 30-16 24-6 117-57 ARED N FORW GP-GS 28-16 27-27	FG-FGA 91-218 147-355 131-268 153-365 522-1206 KE LIAB D/FORW FG-FGA 138-349 156-448 131-353 104-271 529-1421 NEWSON (ARD, 6-5 FG-FGA 136-297	PCT .417 .414 .489 .419 .433 o (2C VARD .395 .348 .371 .384 .371 .384 .372 I (20) 5, 215 PCT .458	3FG-FGA 58-135 76-201 77-178 91-251 302-765 010-14) , 6-6, 19 3FG-FGA 52-157 68-223 74-195 52-148 246-723 03-06) 5, BELLEE 3FG-FGA 24-61	PCT .430 .378 .433 .363 .395 .395 .395 .331 .305 .379 .351 .340 EVILL PCT .393	FT-FTA         61-78         75-88         68-89         76-102         280-357    APLES, F FT-FTA 41-59 77-96 67-87 34-42 219-284  E, ILL. FT-FTA 108-154	.782 .852 .764 .745 .784 FLA. PCT .695 .802 .770 .810 .771 PCT .701	72 65 91 71 <b>299</b> <b>REB</b> 107 120 95 56 <b>378</b> <b>8EB</b> 166	2.8 2.4 3.4 2.6 <b>2.8</b> <b>1,52</b> <b>1,52</b> <b>3.2</b> 4.0 3.2 2.3 <b>3.2</b> <b>1,34</b> <b>RPG</b> 5.9	301 445 407 473 <b>1626</b> <b>3 POI</b> <b>9 PTS</b> 369 457 403 294 <b>1523</b> <b>17 PO</b> <b>PTS</b> 404	11.6 16.5 15.1 17.5 <b>15.2</b> <b>NTS</b> <b>PPG</b> 11.2 15.2 13.4 12.3 <b>13.0</b> <b>INTS</b> <b>PPG</b> 14.4		
62		1992-93 1993-94 1994-95 1995-96 <b>4 years</b> <b>#10/</b> YEAR 2010-11 2011-12 2012-13 2013-14 <b>4 years</b> <b>#1 J</b> YEAR 2003-04 2004-05	GP-GS 26-26 27-27 27-27 107-107 107-107 12 Mil GUAR GP-GS 33-13 30-22 30-16 24-6 117-57 ARED N FORW GP-GS 28-16 27-27	FG-FGA 91-218 147-355 131-268 153-365 522-1206 KE LIAB D/FORW FG-FGA 138-349 156-448 131-353 104-271 529-1421 NEWSON (ARD, 6-5 FG-FGA 136-297 135-319	PCT .417 .414 .489 .419 .433 o (20 VARD PCT .395 .348 .371 .384 .371 .384 .372 I (20 5, 21 5, 21 5, 21 5, 21 9CT .458 .423	3FG-FGA 58-135 76-201 77-178 91-251 302-765 010-14) , 6-6, 19 3FG-FGA 52-157 68-223 74-195 52-148 246-723 03-06) 5, BELLE 3FG-FGA 24-61 5-27	PCT .430 .378 .433 .363 .395 .395 .331 .305 .379 .351 .305 .379 .351 .340 EVILL PCT .393 .185	FT-FTA         61-78         75-88         68-89         76-102         280-357 <b>APLES, F FT-FTA</b> 41-59 77-96 67-87 34-42 <b>219-284 E, ILL. FT-FTA</b> 108-154         141-190	.782 .852 .764 .745 .784 FLA. PCT .695 .802 .770 .810 .771 .701 .701 .742	72 65 91 71 <b>299</b> <b>107</b> 120 95 56 <b>378</b> <b>378</b> <b>REB</b> 166 184	2.8 2.4 3.4 2.6 <b>2.8</b> <b>1,52</b> <b>3.2</b> 4.0 3.2 4.0 3.2 2.3 <b>3.2</b> <b>1,34</b> <b>RPG</b> 5.9 6.8	301 445 407 473 <b>1626</b> <b>3 POI</b> <b>9 PTS</b> 369 457 403 294 <b>1523</b> <b>17 PO</b> <b>9 PTS</b> 404 416	11.6 16.5 15.1 17.5 <b>15.2</b> <b>NTS</b> <b>PPG</b> 11.2 15.2 13.4 12.3 <b>13.0</b> <b>INTS</b> <b>PPG</b> 14.4 15.4		

A

# 2015-16 UT MARTIN MET'S GASKETBALL

					(M		P.	a, 4			2	- 3	20,	ļ
	AT A	A. 75	100	i al	1	an cul	IXM	PL.					-	
		P	100	1 1	RY.	No.	A per				HTD	-	m	
1									In	m				
	-115/	ALL	-T/N	<i>151.</i>		10 P		NT S			<b> -</b>  -			
		#331	MYLES	TAYLOR	Day .	11-ACTIV		1. 2016.	THE R		1.34	2 POI	INTS	
					•	5, LITTLE	•	CK. ARK			.,			
		YEAR		-		3FG-FGA		FT-FTA	РСТ	REB	RPG	PTS	PPG	
	PS91	2011-12	28-27	128-261	.490	3-16	.188	125-167	.749	146	5.2	384	13.7	
	COM.	2012-13	29-28	158-336	.470	10-31	.323	145-194	.747	209	7.2	471	16.2	
		2013-14	28-21	144-283	.509	8-25	.320	113-153	.739	177	6.3	409	14.6	
		2014-15	7-7	25-34	.735	0-1	.000	28-35	.700	42	6.0	78	11.1	
		4 years	92-83	455-914	.498	21-73	.288	411-549	.749	574	6.2	1342	14.6	
	d'and	#23				(1981-8		_			1,33	2 PO	INTS	
	A Streethors					BATON F								
		YEAR				3FG-FGA	PCT	FT-FTA	РСТ	REB	RPG	PTS	PPG	
	S	1981-82	31-16	112-213	.526			61-75	.831	55	1.8	285	9.2	
		1982-83	31-24	214-420	.508			103-127	.811	75	2.4	501	16.2	
	1 July	1983-84	29-29 <b>91-69</b>	214-499 540-1132	.477 .477			118-142 282-344	.831 .819	82 212	2.8 2.3	546 1332	18.8 <b>14.6</b>	
	1010	3 years						202-544	.019	212				
		<b>#4</b> №				2007-10		<b></b>			1,30	4 PO	INTS	
		VEAD							DOT	пгр	DDC	DTC	DDC	6
	001	YEAR 2007-08	33-29	199-487	.409	<b>3FG-FGA</b> 99-294	.337	<b>FT-FTA</b> 68-91	PCT .747	<b>REB</b> 94	<b>RPG</b> 2.8	565	<b>PPG</b> 17.1	
	121	2007-08	32-30	156-434	.359	99-294 93-273	.341	35-44	.747	57	2.8 1.8	440	17.1	
		2000-09	19-9	103-265	.389	48-137	.350	45-52	.865	65	3.4	299	15.7	
	1 AC	$\frac{2009}{3 \text{ years}}$	84-68	458-1186	.386	240-704	.341	148-187	.791	216	2.6	1304	15.5	
		-	FREMY	KELLY (	200	1-04, 05	-06)				1 21	3 PO	INTS	
						Louisvii		Kv			1, 21			
	6	YEAR				3FG-FGA	-	FT-FTA	РСТ	REB	RPG	PTS	PPG	
	1-01	2001-02		55-141	.390	20-60	.333	16-36	.444	84	2.9	146	5.1	
	and the second second							30-58	.517	84	3.0	214	7.8	
	4 - 1	2002-03	28-21	84-182	.462	16-59	.271	50-56						
	ACA	2002-03 2003-04		84-182 138-328	.462 .421	16-59 39-136	.271 .287	70-111	.631	115	4.1	385	13.8	
	404		28-27									385 468	13.8 16.7	
	10	2003-04	28-27	138-328	.421	39-136	.287	70-111	.631	115	4.1			
	131	2003-04 2005-06 <b>4 years</b>	28-27 28-28 <b>113-80</b>	138-328 144-352 <b>421-1003</b>	.421 .409 .419	39-136 47-168 <b>122-423</b>	.287 .280 .288	70-111 133-173	.631 .769	115 97	4.1 3.5 <b>3.4</b>	468 <b>1213</b>	16.7 <b>10.7</b>	
		2003-04 2005-06 <b>4 years</b>	28-27 28-28 <b>113-80</b>	138-328 144-352 421-1003	.421 .409 .419	39-136 47-168 <b>122-423</b> 2007-11)	.287 .280 .288	70-111 133-173 <b>249-378</b>	.631 .769	115 97	4.1 3.5 <b>3.4</b>	468	16.7 <b>10.7</b>	
	0	2003-04 2005-06 4 years #1 B	28-27 28-28 113-80 ENZOF	138-328 144-352 421-1003 X SIMMO (ARD, 6-5	.421 .409 .419 NS (2 5, 21	39-136 47-168 <b>122-423</b> 2007-11) 5, MIAM	.287 .280 .288	70-111 133-173 249-378	.631 .769 .658	115 97 <b>380</b>	4.1 3.5 <b>3.4</b> <b>1,13</b>	468 1213 0 PO	16.7 10.7	
		2003-04 2005-06 4 years #1 B YEAR	28-27 28-28 113-80 ENZOF FORW GP-GS	138-328 144-352 421-1003 SIMMO ARD, 6-5 FG-FGA	.421 .409 .419 NS (2 5, 21 PCT	39-136 47-168 122-423 2007-11) 5, MIAM 3FG-FGA	.287 .280 .288 .288	70-111 133-173 249-378 A. FT-FTA	.631 .769 .658 PCT	115 97 380 REB	4.1 3.5 3.4 1,13 RPG	468 1213 O PO PTS	16.7 10.7 INTS PPG	
		2003-04 2005-06 4 years #1 B YEAR 2007-08	28-27 28-28 113-80 ENZOF FORW GP-GS 27-10	138-328 144-352 421-1003 ACT SIMMO (ARD, 6-5 FG-FGA 44-90	.421 .409 .419 NS (2 5, 21 <u>PCT</u> .489	39-136 47-168 <b>122-423</b> <b>2007-11)</b> <b>5, MIAM</b> <b>3FG-FGA</b> 2-10	.287 .280 .288 .288	70-111 133-173 249-378 A. FT-FTA 44-52	.631 .769 .658 PCT .846	115 97 <b>380</b> <b>REB</b> 49	4.1 3.5 <b>3.4</b> <b>1,13</b> <b>RPG</b> 1.8	468 1213 0 PO PTS 134	16.7 10.7 INTS PPG 5.0	
		2003-04 2005-06 4 years #1 B YEAR	28-27 28-28 <b>113-80</b> <b>ENZOF</b> <b>FORW</b> <b>GP-GS</b> 27-10 32-6	138-328 144-352 421-1003 X SIMMO (ARD, 6-5 FG-FGA 44-90 72-148	.421 .409 .419 NS (2 5, 21 <u>PCT</u> .489 .486	39-136 47-168 <b>122-423</b> <b>2007-11)</b> <b>5, MIAM</b> <b>3FG-FGA</b> 2-10 9-29	.287 .280 .288 .288 .288 .288 .287 .287 .28	70-111 133-173 <b>249-378</b> <b>A.</b> <b>FT-FTA</b> 44-52 54-76	.631 .769 .658 PCT .846 .711	115 97 <b>380</b> <b>REB</b> 49 115	4.1 3.5 <b>3.4</b> <b>1,13</b> <b>RPG</b> 1.8 3.6	468 1213 0 PO PTS 134 207	16.7 10.7 INTS PPG 5.0 6.5	
		2003-04 2005-06 4 years #1 B YEAR 2007-08 2008-09	28-27 28-28 <b>113-80</b> <b>ENZOF</b> <b>FORW</b> <b>GP-GS</b> 27-10 32-6	138-328 144-352 421-1003 ACRD, 6-5 FG-FGA 44-90	.421 .409 .419 NS (2 5, 21 <u>PCT</u> .489	39-136 47-168 <b>122-423</b> <b>2007-11)</b> <b>5, MIAM</b> <b>3FG-FGA</b> 2-10	.287 .280 .288 .288	70-111 133-173 249-378 A. FT-FTA 44-52	.631 .769 .658 PCT .846	115 97 <b>380</b> <b>REB</b> 49	4.1 3.5 <b>3.4</b> <b>1,13</b> <b>RPG</b> 1.8	468 1213 0 PO PTS 134	16.7 10.7 INTS PPG 5.0	
		2003-04 2005-06 4 years #1 B YEAR 2007-08 2008-09 2009-10	28-27 28-28 <b>113-80</b> <b>ENZOF</b> <b>FORW</b> <b>GP-GS</b> 27-10 32-6 29-24	138-328 144-352 421-1003 2 SIMMO 2 ARD, 6-5 FG-FGA 44-90 72-148 129-309	.421 .409 .419 NS (2 5, 21 .489 .486 .417	39-136 47-168 <b>122-423</b> <b>2007-11)</b> <b>5, MIAMI</b> <b>3FG-FGA</b> 2-10 9-29 27-91	.287 .280 .288 	70-111 133-173 249-378 <b>A.</b> <b>FT-FTA</b> 44-52 54-76 109-135	.631 .769 .658 PCT .846 .711 .807	115 97 <b>380</b> <b>REB</b> 49 115 152	4.1 3.5 3.4 1,13 RPG 1.8 3.6 5.2	468 1213 O PO PTS 134 207 394	16.7 10.7 INTS PPG 5.0 6.5 13.6	

# 2015-16 SKYHAULK MEATS GASKETBALL

**B**3


n

2			7		-	-	EP.		-	-					
	R	1.54				SEL	IXM		1	1 ar		2			
	Uut			1	R.	N.	Ner.				UTO		m		
		л				no P			In						
												S I	15		
	#31 DON HUBBARD (1978-82) 1,124 POINTS FORWARD, 6-5, 200, MAYFIELD, KY.														
	Alta	YEAR	GP			3FG-FGA		FT-FTA	РСТ	REB	RPG	PTS	PPG		
	and was	1978-79	25	90-181	.497			52-75	.693	134	5.4	232	9.3		
	N XK	1979-80	26	170-341	.499			84-109	.771	191	7.3	424	16.3		
		1980-81	26	145-332	.437			113-142	.796	161	6.2	403	15.5		
	$\lesssim$ (2)	1981-82	15	27-59	.457			14-22	.636	38	2.5	65	4.3		
		4 years	92	432-913	.473			263-348	.755	524	5.7	1124	12.2		
		#33	Місна	EL HAR	г (19	94-96)					1,119	9 POI	NTS		
			Forw	ard, <b>6</b> -7	7, 22	0, LEBAI	NON,	Mo.							
	000	YEAR	GP-GS	FG-FGA	PCT	3FG-FGA	РСТ	FT-FTA	РСТ	REB	RPG	PTS	PPG		
		1994-95	27-27	197-371	.531	1-2	.500	108-152	.711	205	7.6	503	18.6		
		1995-96	27-27	246-436	.564	1-1	1.000	123-172	.715	248	9.2	616	22.8		
	1 7	2 years	54-54	443-807	.549	2-3	.667	231-324	.713	453	8.4	1119	20.7		
		#43	Marcu	JS GLAS	s (19	984-86)					1,115	5 POI	NTS		
<u>р</u> л			CENT	ER, 6-7, 2	210,	Jackso	N, TE	INN.			,				
64	6	YEAR	GP-GS	FG-FGA	РСТ	3FG-FGA	РСТ	FT-FTA	РСТ	REB	RPG	PTS	PPG		
	9	1984-85	29-29	196-324	.605			98-143	.742	244	8.4	490	16.9		
		1985-86	28-28	235-506	.464			150-210	.714	320	11.4	625	22.3		
	00	2 years	57-57	431-830	.519			248-353	.702	564	10.1	1115	19.6		
		#42	CLEVE	WOODF	ORK	(2003-0	)7)				1,09	94 ро	INTS		
	0		CENT	er, <b>6-9</b> ,	235	, <b>ST. Lο</b> ι	JIS, M	10.							
	and.	YEAR	GP-GS	FG-FGA	РСТ	3FG-FGA	РСТ	FT-FTA	РСТ	REB	RPG	PTS	PPG		
	C = V	2003-04		105-206	.510	0-0	.000	44-77	.571	161	5.8	254	9.1		
		2004-05		124-225	.551	0-0	.000	77-118	.653	108	4.0	325	12.0		
		2005-06 2006-07	27-17 31-30	63-130	.485 .514	0-0 0-0	.000	64-86 99-131	.744 .756	121 155	4.5 5.0	190 325	7.0 10 5		
		$\frac{2000-07}{4 \text{ years}}$	<b>113-92</b>	113-220 405-781	.514	0-0	.000 .000	284-412	.756	<b>545</b>	<u> </u>	<u> </u>	<u>10.5</u> 9.7		
		5						201 112	.005	010					
		#30				(1993-9	•		-		1,07	'3 PO	INTS		
						o, 6-5, 19	,		·		DDC	DEC	DDC		


A

A COMPANY	GUARD/ FORWARD, 6-5, 190, DANVILLE, ILL.											
	YEAR	GP-GS	FG-FGA	РСТ	3FG-FGA	РСТ	FT-FTA	РСТ	REB	RPG	PTS	PPG
	1993-94	27-12	72-193	.373	19-56	.339	30-41	.732	90	3.3	193	7.1
	1994-95	27-27	106-242	.438	41-97	.423	79-106	.745	94	3.5	332	12.3
	1995-96	27-24	66-207	.415	34-88	.386	66-91	.725	98	3.6	272	10.1
	1996-97	27-27	94-229	.410	53-127	.417	35-52	.673	82	3.0	276	10.2
	4 years	108-90	338-871	.388	147-368	.399	210-290	.724	364	3.4	1073	9.9

# #45 RVAN DEMICHAEL (1995-99)



	#45	RYAN I	<b>ЭЕМІСН</b>	AEL	(1995-99	<b>)</b> )				1,06	6 PO	INTS			
	Forward/Center, 6-9, 225, Woodhaven, Mich.														
	YEAR	GP-GS	FG-FGA	РСТ	3FG-FGA	PCT	FT-FTA	PCT	REB	RPG	PTS	PPG			
	1995-96	26-0	20-43	.465	0-1	.000	9-17	.529	41	1.6	49	1.9			
	1996-97	27-2	81-150	.540	0-2	.000	58-84	.690	123	4.6	220	8.1			
	1997-98	26-25	160-314	.510	2-4	.500	66-96	.688	255	9.8	388	14.9			
1	1998-99	26-26	153-307	.498	32-88	.364	71-101	.703	230	8.8	409	15.7			
	4 years	105-53	414-814	.509	34-95	.358	204-298	.685	649	6.2	1066	10.2			
	# <b>0</b> O	KECHI	EGBE (1	999	-2003)					1,06	53 PO	INTS			



	#0 O	1,063 POINTS										
	YEAR	GP-GS	FG-FGA	РСТ	3FG-FGA	PCT	FT-FTA	РСТ	REB	RPG	PTS	PPG
13	1999-00	28-21	88-198	.444	25-66	.379	54-74	.730	110	3.9	255	9.1
P	2000-01	28-28	140-289	.484	32-85	.376	57-83	.687	105	3.8	369	13.2
	2001-02	28-13	66-144	.458	11-40	.275	19-33	.576	81	2.9	162	5.8
	2002-03	28-21	105-241	.436	23-64	.359	44-57	.772	119	4.3	277	9.9
	4 years	112-83	399-872	.457	91-255	.357	174-247	.704	415	3.7	1063	9.5

65

PPG 11.3 10.6 14.6

12.3



84-72

322-752

.428

	5											
								1,037 POINTS				
	Guard, 6-4, 195, Russellville, Ala.											
a.	YEAR	GP-GS	FG-FGA	РСТ	3FG-FGA	PCT	FT-FTA	PCT	REB	RPG	PTS	PPG
3	2010-11	33-28	123-283	.435	23-73	.315	104-133	.782	129	3.9	373	11.3
12 -	2012-13	20-16	65-157	.414	18-43	.419	63-76	.829	61	3.1	211	10.6
	2013-14	31-28	134-312	.429	60-137	.438	125-152	.822	112	3.6	453	14.6

.399

101-253

Jared Newson was a two-time All-OVC performer - including a spot on the OVC's first team in 2005-06 when his 18.8 points per game ranked second in the league. Despite the fact that he only played three years, he left the program as the third all-time leading scorer with 1,347 points.



.809

292-361

302

3.6

1037

2015-16 SKYHAUK MEN'S GASKETBALL





Ushering the m e n ' e bas<sup>1</sup>

era at UT Martin was James C. Henson. Henson, former

а standout football player and track performer at Mississippi State, served in numerous capacities during his early years at UT Martin. He coached football and basketball, headed the Department of Physical Education, served as director of athletics and taught a chemistry class. Colleagues and students both remember his philosophy of life, good humor and amicable manner.



6f

Henson's funding. Henson also was at the helm of some of the most successful programs in school history - the men's tennis program. Henson won four Volunteer State Athletic Conference titles in the 1970's. After coaching the team for three decades, Henson retired in 1980.

Henson's presence is still very much around the UT Martin campus, as the Henson House overlooks the team's varsity tennis courts, and serves as an office for head coach Dennis Taylor as well as a dressing room, media room equipped with surround sound, a stringing room with three stringing machines, a full kitchen and a team meeting room.

All in all, Henson served as athletics director from 1947-71, and head coach of the football (1947-56), men's basketball (1947-52) and men's tennis (1952-80) squads.

In 1984, Henson was the ninth member inducted into the UT Martin Athletics Hall of Fame.

SEASONS: 1

1951-52:	6-12
TOTAL:	6-12
	(.333



RURDETTE 1952-71 The longest tenured

FLOYD

coach in UT Martin history, Floyd Burdette was at the helm when UT Martin competed in the Volunteer State Athletic Conference.

Burdette, who played basketball at UT Martin in the mid-1930's, returned home to head the men's basketball program in 1952. A native of Martin, Burdette had served for seven years as the head basketball coach at the University of Alabama prior to his appointment at Martin.


Burdette won the most games of any coach in ŬT Martin history (197), and posted a .500 record or better in nine of his 11 seasons in the VSAC. As the team prepared to exit the VSAC and enter the Mid-South Conference in 1970, Burdette's team stormed to three successive victories and the conference championship Burdette also was part of

a major change in UT Martin athletics history in 1969, as he recruited Leonard Hamilton, who was the first African-American to suit up for a UT Martin athletics program.

Burdette was a charter member into the UT Martin Athletics Hall of Fame in 1983

#### SEASONS: 19

	TOTAL	VSAC
1952-53:	7-9	<u>vonc</u>
1953-54:	15-3	
1954-55:	14-4	
1955-56:	13-6	
1956-57:	7-13	
1957-58:	8-2	
1958-59:	9-13	
1959-60:	10-9	
1960-61:	13-10	7-5
1961-62:	13-11	8-6
1962-63:	12-12	6-4
1963-64:	11-10	8-4
1964-65:	11-13	6-6
1965-66:	12-8	7-2
<b>1966-67</b> :	11-13	6-1
1967-68:	3-18	3-7
1968-69:	8-12	5-5
1969-70:	14-12	6-4
<u>1970-71:</u>	3-20	0-9
TOTAL:	197-201	62-53
	(.495)	(.539)



program entered the Gulf South Conference, Bob Paynter was appointed to run the men's basketball program, as well as direct the athletics department in 1971.


Prior to becoming head coach and director of athletics, Paynter had been serving as an administrative assistant to UT Martin Chancellor Archie R. Dykes. A native of Richmond, Ky., he received his bachelors degree from St. Mary's College in Minnesota, his master's degree from Eastern Kentucky University, and a doctorate in education from the University of Tennessee in Knoxville. His coaching experience included a 14-year stint as head coach at the University High School of East Tennessee State University.

Paynter compiled three seasons with a .500 or better record, but could never reach that mark in GSC competition. Paynter did, however, coach eight different players to All-GSC honors. Paynter was responsible for Fred Sanders, Jim Martin and Larry Carter earning All-GSC first team accolades in his tenure, as well as guiding Jack Bendure, Marcus McLemore, Vic Quinn, Joe Biddie and Don Hubbard to All-GSC second team mentions in his tenure.

In fact, Paynter was the man responsible for recruiting Hubbard, who ended his four-year UT Martin career as the school's all-time leading scorer, reaching 1,124 points.

#### SEASONS: 9

	TOTAL	GSC
1971-72:	10-16	3-5
1972-73:	13-13	5-9
1973-74:	8-15	3-10
1974-75:	11-13	6-7
1975-76:	15-8	5-6
1976-77:	13-9	7-9
1977-78:	11-14	5-7
1978-79:	7-19	2-14
1979-80:	11-15	3-9
TOTAL:	99-122	39-76
	(.448)	(.339)



to its first-ever 20-win season and NCAA Division II Tournament appearance was head coach Art Tolis.

Tolis, who had served as an assistant coach at Louisiana State University for six years, was highly respected as a coach and a recruiter prior to his appointment at UT Martin by Chancellor Charles E. Smith and athletics director Ray Mears. In Tolis' first season

at the helm, he led UT Martin to five Gulf South Conference wins, which was the total of combined GSC wins the team had accumulated in the previous two seasons. Don Hubbard earned All-GSC second team honors in 1980-81.

The team took off in Tolis' second season, setting a program record for single-season overall wins (20) and GSC victories (nine). The team earned one of the program's biggest wins at the time, a 65-41 drubbing of Mississippi State in Starkville on Dec. 12, 1981. In the season's 11 losses, only one loss was more than eight points, including an amazing seven losses by five points or less. Three of the team's losses came to GSC rival Livingston by a combined eight points, including the GSC Tournament championship game. Even with the loss, the team advanced to the NCAA Division II Tournament, defeating Central Missouri before falling to future OVC member Southeast Missouri by a 56-53 score. Tolis' second season

also produced another school record, as the team landed two first-team All-GSC selections in Larry Brooks and Darrell Smith.

#### **SEASONS: 2**

	TOTAL	GSC
1980-81:	12-14	5-7
1981-82:	20-11	9-3
TOTAL:	32-25	14-10
	(.561)	(.583)

# HANCOCK 1982-90

Leading the most successful stretch

TOM

in UT Martin basketball history was Glen Ellyn, Ill. native Tom Hancock.

Hancock had spent one season as an assistant coach at UT Martin before being promoted to head coach after the resignation of Art Tolis concluding the 1981-82 season.

Hancock's first season was a season of many firsts in UT Martin program history, as the team broke or tied 19 school records en route to a programbest 21 win season, its first Gulf South Conference championship, and second consecutive NCAA and Division II South Central

Division II South Central Regional Tournament. Picked seventh out of eight teams in the preseason poll in 1982-83, Hancock earned GSC Coach of the Year Honors and 6-7 junior center Jerry Davis was named GSC Player of the Year - both of which were the first time UT Martin was represented in those GSC categories. The Pacers went 17-1 at home and ranked No. 4 in the NCAA in defense, as Davis, Gus Rudolph and Mitch Stentiford were all named to the GSC's first team.

Hancock would go on to post two more 20-win seasons and win one more GSC championship in the 1987-88 season. Overall, Hancock's teams shattered more than 40 records in his nine-year tenure, and his average of 19 wins per season are the highest of any UT Martin coach.

#### **SEASONS:** 9

	TOTAL	GSC
1982-83:	21-10	11-3
1983-84:	19-10	8-6
1984-85:	20-9	10-6
1985-86:	18-11	9-7
<b>1986-87</b> :	17-11	7-9
1987-88:	20-8	12-4
1988-89:	1-25	1-15
1989-90:	10-17	6-10
<u> 1990-91:</u>	1-6	0-0
TOTAL:	132-122	66-74
	(.520)	(.471)

#### 





the most influential coach

in UT Martin history was Cal Luther. Tabbed by UT Martin athletics director Don McLeary to guide the UT Martin program through the NCAA Division-I re-classification process, Luther had more than 30 years of coaching experience.

After rebuilding DePauw (Ind.) to an Indiana Collegiate Conference Conference p, Luther championship, Luther moved on to Ohio Valley Moved on to Onto Valley Conference member Murray State, where he was credited for laying the foundation for the program's success. At Murray State, Luther led the Boorny to three OVC filler Racers to three OVC titles, was named OVC Coach of the Year three times, and earned a spot in the school's athletics Hall of Fame after leading the team to two NCAA Tournaments. From Murray State, Luther went to Longwood in Virginia, where he led a former all-girls school to a transition from Division-III to Division-II, earning five winning seasons and a 20-7

record in 1988-89. At UT Martin, Luther guided the team into the Ohio Valley Conference and made the change from the Pacers nickname to Skyhawks. While the team scheduled the toughest opponents for most of Luther's tenure to keep up with Division-I budget restraints, Luther still found success - earning OVC Coach of the Year in 1996 after his program earned its first winning season in the OVC.

#### SEASONS: 9

	TOTAL	GSC
*1990-91:	5-15	2-14
1991-92:	9-19	
		OVC
1992-93:	7-19	4-12
1993-94:	5-22	3-13
1994-95:	7-20	5-11
1995-96:	13-14	9-7
1996-97:	11-16	8-10
1997-98:	7-20	5-13
1998-99:	8-18	5-13
TOTAL:	72-163	39-79
	(.306)	(.331)

\*Interim coach for last 20 games





first-ever postseason berth as a Division-I member under the guidance of Bret Campbell. An assistant coach at OVC member Austin Peay before his arrival in Martin, Campbell gave the Skyhawks its first-ever winning season since joining the Division-I ranks in just his third

season in charge. Six of the 14 UT Martin all-time 1,000 point scorers played under Campbell, including standout guard Lester Hudson. In Campbell's last two seasons as coach, the Skyhawks were led by Hudson, who quickly became one of the most dynamic players in the NCAA after tallying the NCAA's first-ever quadruple double (25 points, 12 rebounds, 10 assists and 10 steals) against Central Baptist in his third career game.

Under Campbell, the Skyhawks hosted its first OVC Tournament game and won its first two OVC Tournament games.The best season by far in Campbell's tenure was 2008-09, when the Skyhawks secured its first-ever outright regular-season OVC championship. The Skyhawks posted its first 20-win season since 1987-88, and made an appearance in the National Invitation Tournament, where it hung tough with Auburn before falling 87-82. For his efforts, Campbell received OVC Coach of the Year honors.

#### SEASONS: 10

	TOTAL	OVC
1999-2000:	10-18	7-11
2000-01:	10-18	5-11
2001-02:	15-14	7-9
2002-03:	14-14	7-9
2003-04:	10-18	5-11
2004-05:	6-21	3-13
2005-06:	13-15	9-11
2006-07:	8-23	5-15
2007-08:	17-16	11-9
<u>2008-09:</u>	22-10	14-4
TOTAL:	125-168	73-103
	(.427)	(.415)



seasons as an assistant coach at UT

After

Martin, including the role of associate head coach during the 2008-09 OVC championship season, Jason James was named the program's eighth head coach. A native of St. Louis, Mo., he was the nation's second-youngest NCAA Division-I men's basketball head coach at the time of his hiring. A bit of history occured

in December of James' debut season, as the Skyhawks earned back-to-back OVC Player of the Week accolades for just the second time ever.

In Year Two of the James Era, the team tripled its win output from the previous season. Senior Benzor Simmons became the program's 15th member of the 1,000 point club, while a trio of freshmen combined to win eight adidas OVC Freshman of the Week awards, the most awards recorded by one school since the league began handing out the award in

1978-79. In 2011-12, James coached OVC Freshman of the Year Myles Taylor, who was also a member of the OVC's All-Newcomer team.

The following season, James led UT Martin back to the OVC Tournament, downing heavyweights league Eastern Kentucky (25-10 record) and winning at OVC West champion Murray State champion Murray State (21-10) for the first time in program history.

In 2013-14, Iames oversaw three players who joined UT Martin's exclusive 1,000 career point club in Mike Liabo, Myles Taylor and Terence Smith.

#### SEASONS: 5

	TOTAL	OVC
2009-10:	4-25	1-17
2010-11:	12-21	6-12
2011-12:	4-27	0-16
2012-13:	9-21	5-11
2013-14:	8-23	3-13
TOTAL:	37-117	15-69
	(.240)	(.179)



SCHROYER 2014-active

HEATH

an

unprecedented era of success is Heath Schroyer, who was introduced as the program's ninth head men's basketball coach in program history on March 20, 2014.

In his debut season at UT Martin, Schroyer was at the forefront of one of the most successful seasons in school history in 2014-15, as the Skyhawks finished one win shy (21) of the school record. UT Martin's 13-win increase from the previous season was tied for the fourth-best improvement in the nation as the Skyhawks led all of Division-I with 12 road victories, which was a school record

UT Martin notched the first three postseason victories in the program's Division-I history (since 1992), advancing all the way to the Final Four of CollegeInsider.com the Postseason Tournament. Out of 345 Division-I members, the Skyhawks were one of the final 14 teams alive in the hunt for a postseason championship.

After guiding UT Martin to just the second 20-win campaign in the program's Division-I era, Schroyer was named the Tennessee Sports Writers Association Men's Basketball Coach of the Year in 2014-15. He was also one of 16 finalists for the 2015 Hugh Durham National Coach of the Year Award, which honors the nation's top mid-major coach.

At all seven of Schroyer's stops at a Division-I institution, the Walkersville, Md. native has helped that team to either a conference championship or postseason play.

#### SEASONS: 1

	TOTAL	OVC
2013-14:	21-13	10-6
TOTAL:	21-13	10-6
	(.618)	(.625)

#### I FONEN PAGE NTERN NTIFERN PR



#### 1951-52 Coach: J.C. Henson

Record: 6-12			
Opponent	W-L	Score	
Murray State Jr. Varsity	L	25-98	
Missouri Baptist	L	47-52	
Bethel College	L	47-81	
Martin College	W	69-53	
Martin College	W	77-62	
Bethel College	L	36-70	
Lambuth	L	53-100	
Missouri Baptist	L	38-42	
Paducah Jr. College	L	47-98	
Freed-Hardeman	W	65-58	
Martin College	L	40-47	
Martin College	W	51-40	
Murray State Jr. Varsity	L	41-81	
Paducah Jr. College	L	70-85	
Lambuth	L	48-98	
Freed-Hardeman	W	70-64	
Christian Brothers	L	43-47	
Christian Brothers	W	77-60	

1952-53 Coach: Floyd Burdette Record: 7-9				
<u>Opponent</u>	W-L	Score		
Freed-Hardeman	L	49-53		
Bethel College	L	66-77		
Northwest	L	61-68		
Union Frosh	W	63-61		
Austin Peay Frosh	W	61-55		
Lambuth	L	55-72		
Paducah	L	72-87		
Christian Brothers	W	60-55		
Freed-Hardeman	W	71-67		
Bethel College	W	70-65		
Northwest	W	78-56		
Union Frosh	L	55-65		
Austin Peay Frosh	L	62-76		
Lambuth	L	60-66		
Paducah	L	65-81		
Christian Brothers	W	48-47		

R

#### 1953-54 Coach: Floyd Burdette Record: 15-3

Opponent	W-L	Score
Rutherford Independent	W	84-58
Rivers Independent	W	79-50
Athens	W	92-49
Murray St. Jr. Varsity	W	90-73
Bethel College	L	74-79
Freed-Hardeman	W	70-64
Lambuth	L	67-74
Austin Peay Jr. Varsity	W	78-48
Belmont College	W	83-81
Christian Brothers	W	50-49
Bethel College	W	70-59
Freed-Hardeman	W	91-74
Christian Brothers	W	69-64
Austin Peay Jr. Varsity	W	78-49
NE Miss. Jr. College	W	84-60
Belmont College	L	60-67
Memphis Navy	W	83-75
Lambuth	W	87-75

1954-55 Coach: Floyd Burdette Record: 14-4			
	W-L	Score	
Opponent Parsons Independent	W	88-63	
Pilot Oak Independent	W	76-61	
Freed-Hardeman	W	64-52	
Lambuth	W	89-86	
Union University	W	68-56	
Freed-Hardeman	Ŵ	72-52	
Murray State Jr. Varsity	L	69-75	
Vanderbilt Frosh	Ŵ	75-58	
Christian Brothers	Ŵ	71-37	
Union University	Ŵ	92-85	
Memphis Navy	L	69-82	
Murray State Jr. Varsity	Ĺ	50-56	
Vanderbilt Frosh	Ŵ	62-56	
Paducah Jr. College	W	95-75	
Christian Brothers	L	57-60	
Memphis Navy	W	85-64	
Steward A.F. Base	W	83-81	
Lambuth	W	86-56	
Lanoun	vv	00-00	

1955-56 Coach: Floyd Burdette Record: 13-6			
Opponent	W-L	Score	
Trenton Independent	W	109-43	
Kennett Missouri	W	72-69	
Freed-Hardeman	W	72-66	
Oakland City	W	71-65	
Bethel College	L	102-104	
Paducah Jr. College	L	81-93	
Freed-Hardeman	W	82-78	
Lambuth College	W	87-74	
Bethel College	W	86-81	
Murray State Jr. Varsity	W	79-74	
Middle Tenn. Jr. Varsity	W	84-76	
Union University	W	84-62	
Union University	L	73-77	
Vanderbilt Frosh	L	69-90	
Vanderbilt Frosh	L	65-93	
Paducah Jr. College	W	70-60	
Clarksville Naval	W	75-61	
Lambuth	W	70-66	
Murray State Jr. Varsity	L	83-99	

1950		
Coach: Floy	/d Burdett	e
Record	d: 7-13	
Opponent	W-L	Score
Trenton	W	121-38
Oakland City	L	86-96
Oakland City	L	61-82
Paducah Jr. Čollege	L	66-70
Delta State	W	87-78
Freed-Hardeman	L	71-75
Mo. School of Mines	L	60-75
Union University	L	57-66
Trenton	W	91-44
Paducah Jr. College	L	70-92
Athens	L	52-72
Union University	W	79-63
Lambuth	W	87-69
Murray State Jr. Varsity	W	68-67
Lambuth	L	66-68
Vanderbilt Frosh	L	48-72
Freed-Hardeman	W	92-90
Murray State	L	74-80
Delta Śtate	L	65-78
Vanderbilt Frosh	L	70-84

1)57-50		
Coach: Floyd Burdette		
Record: 8-2		
W-L	Score	
W	92-39	
L	79-84	
W	83-75	
W	70-59	
W	69-58	
W	97-73	
W	79-55	
W	82-75	
W	67-63	
L	69-72	
	yd Burdette rd: 8-2 W-L W L W W W W W W W W	

#### 1958-59 Coach: Floyd Burdette

Record: 9-13		
Opponent	W-L	Score
Union University	W	87-47
Bethel College	L	62-63
Oakland City	L	91-94
Oakland City	L	67-80
Bethel College	L	62-72
Freed-Hardeman	W	58-38
Missouri School of Mines	W	79-74
David Lipscomb	W	71-70
David Lipscomb	L	59-70
Union University	W	71-68
Freed-Hardeman	L	60-77
Christian Brothers	L	55-66
Lambuth College	W	65-64
Union University	L	65-94
Bethel College	W	83-72
Christian Brothers	L	50-58
Tennessee Doctors	W	76-66
Belmont College	W	83-61
David Lipscomb	L	61-63

#### 1959-60 Coach: Floyd Burdette

Coach: Floyd Burdelle		
Record: 10-9		
Opponent	W/L	Result
Ky-Tenn. All-Stars	W	88-74
Arkansas College	W	74-72
Christian Brothers	L	50-69
Union University	W	67-64
Freed-Hardeman	W	90-81
Missouri School of Mines	W	84-32
Austin Peay	L	50-75
Belmont College	W	72-67
Lambuth College	L	51-52
Freed-Hardeman	L	69-71
Union University	W	59-56
David Lipscomb	L	54-58
Christian Brothers	L	48-71
Belmont Colllege	L	60-62
Austin Peay	L	75-78
Lambuth College	W	68-57
David Lipscomb	W	71-68
Milligan	W	61-58
Tennessee Wesleyan	L	63-66
1960-	61	

1960-61 Coach: Floyd Burdette Record: 13-10/ VSAC: 7-5			
Date	Opponent	H/A	Result
11/18	Arkansas College	Η	W, 86-69
11/24	Harding Academy	А	L, 67-68
11/24	Arkansas College	А	W, 95-73

### 2015-16 UT MARTIN MEA'S GASKETBALL

11/28	Harding Academy	Н	W, 95-71
12/1	* Freed-Hardeman	Η	W, 100-63
12/5	* Austin Peay	А	W, 73-72
12/8	* Freed-Hardeman	А	W, 82-64
12/17	Mo. School of Mines	А	L, 71-81
1/7	Delta State	А	L, 50-73
1/14	* David Lipscomb	Η	W, 62-57
1/19	* Union University	Η	L, 68-69
1/21	Delta State	Η	W, 89-86
1/23	* Lambuth	Η	W, 87-70
1/28	* Belmont College	Α	L, 74-76
1/30	Florence	Α	L, 69-72
2/2	Florence	Η	W, 87-76
2/4	* David Lipscomb	Α	L, 65-82
2/9	* Union University	Α	L, 61-67
2/11	* Austin Peay	Η	L, 86-95
2/14	* Lambuth	Α	W, 92-73
2/18	* Belmont College	Η	W, 87-86
	\$ Lincoln Memorial		W, 79-76
	\$ Austin Peay		L, 75-82
* - Volunteer State Athletic Conference Game			

Volunteer State Athletic Conference Game \$ - VSAC Tournament

10(1 (0			
1961-62 Coach: Floyd B			
Record: 13-11/ V			
<u>Opponent</u>	H/A	Result	
* Freed-Hardeman	H	W, 96-75	
Arkansas College	А	L, 72-90	
* Lambuth	А	Ĺ, 73-74	
Mo. School of Mines	Н	W, 109-83	
Arkansas College	Η	W, 92-80	
* Bethel College	Н	W, 89-74	
Florence State	А	L, 77-79	
* Freed-Hardeman	А	W, 85-67	
* Belmont College	А	W, 84-64	
* Bethel	Н	L, 69-71	
* Belmont	Н	W, 68-57	
* Austin Peay	А	L, 79-82	
* David Lipscomb	Η	W, 62-61	
* Austin Peay	Η	L, 76-80	
* Union University	А	L, 81-92	
Florence State	Η	L, 82-89	
* Union University	Η	W, 98-73	
Delta State	А	L, 76-87	
* Lambuth	Η	W, 90-75	
* David Lipscomb	А	L, 56-58	
\$ Lincoln Memorial		W, 77-59	
\$ Tusculum College		W, 62-48	
\$ Austin Peay		W, 74-65	
\$ Carson-Newman		L, 42-63	
- Volunteer State Athletic Conference Game			

#### \$ - VSAC Tournament

#### 1962-63 Coach: Floyd Burdette Record: 12-12/ VSAC: 6-4 Opponent Date H/A Result 12/6 Lambuth Η W ,85-83 L, 77-93 12/14Southeast Missouri А 12/17 # Wofford А L, 59-66 # Mississippi College Arkansas College Arkansas College 12/18 L, 73-85 А 12/20 W,83-80 Η 12/21 Η W, 85-62 % Arkansas College 12/28 L, 44-62 А W, 78-75 12/29 % Arkansas State А 1/7Delta State Η L, 60-70 1/10Florence State Η W, 86-69 L, 64-70 1/12\* David Lipscomb А А 1/17Lambuth L, 64-65

1/21	* Belmont College	Η	W, 83-61
1/24	* Bethel College	Η	W, 80-70
1/28	* Union University	Η	W, 87-76
1/31	* Austin Peay	Η	W, 82-74
2/2	* Belmont College	А	W, 99-81
2/4	* Bethel College	А	W, 69-57
2/7	* Austin Peay	А	L, 57-74
2/11	* Union University	А	L, 69-78
2/14	* David Lipscomb	Η	L, 60-70
2/16	Florence State	А	L, 78-94
2/20	\$ Milligan	А	W, 70-63
2/22	\$ Tennessee Wesleyan	А	L, 67-79
# - Union University Invitational			
% - Arkansas College Invitational			

\* - Volunteer State Athletic Conference Game

#### \$ - VSAC Tournament

#### 1963-64 Coach: Floyd Burdette Record: 11-10/ VSAC: 8-4

	Recold, 11-10/ V SAC. 0-4			
Date	Opponent	H/A	Result	
	* Âustin Peay	А	L, 65-89	
12/7	* Lambuth College	Η	W, 89-66	
12/11	Florence State	Η	L, 65-73	
12/14	Southeast Missouri	А	L, 80-110	
12/20	Arkansas College	Η	W, 75-71	
12/31	Arkansas College	А	L, 66-74	
1/8	Southeast Missouri	Η	L, 56-63	
1/11	* David Lipscomb	Η	W, 68-61	
1/14	* Union University	Α	W, 69-65	
1/18	* Belmont College	Α	L, 68-71	
	Florence State	Н	W, 79-76	
1/25	Delta State	А	W, 80-74	
1/27	* Bethel College	Η	W, 70-54	
1/30	* Lambuth	А	W, 70-63	
2/1	* Belmont College	Η	W, 81-74	
2/3	* Union University	Η	L, 73-75	
2/6	Delta State	Η	L, 76-80	
2/10	* Austin Peay	Η	L, 68-82	
2/13	* Bethel College	Α	W, 57-56	
2/15	* David Lipscomb	Α	W, 65-59	
2/19	\$ Tennessee Wesleyan	Α	L, 62-72	
* - Volu	unteer State Athletic Co	nferer	nce Game	
\$ - VSA	AC Tournament			

#### 1964-65 **Coach: Floyd Burdette** Record: 11-13/ VSAC: 6-6

Date	Opponent	H/A	Result
12/3	Middle Tennessee	Н	L, 89-94
12/7	* Lambuth	Н	W, 72-58
12/9	* Austin Peay	Н	W, 58-48
12/11	Southeast Missouri	Н	L, 55-71
12/17	* Lambuth	А	L, 66-69
12/18	Southeast Missouri	А	L, 66-76
12/28	# Hendrix College	А	L, 81-87
12/29	# Arkansas Tech	А	W, 97-94
12/30	# Harding College	А	W, 71-70
1/2	* David Lipscomb	А	W, 59-56
1/4	Christian Brothers	А	W, 91-82
1/9	* Belmont College	А	L, 56-61
1/14	* Bethel College	Н	W, 80-76
1/16	* David Lipscomb	Н	W, 71-64
1/18	* Union University	Н	L, 62-67
1/23	Delta State	А	L, 65-73
1/26	* Bethel College	А	W, 68-65
1/28	* Austin Peay	Α	L, 69-70
2/3	Christian Brothers	А	L, 74-84
2/6	Delta State	Н	W, 85-71
2/8	* Belmont College	Н	L, 72-86

2/13	* Union University	Α	L, 67-75
2/17	\$ King College	А	W, 84-70
2/18	\$ Tusculum	А	L, 70-82
# - AI	C Holiday Tournament		

\* - Volunteer State Athletic Conference Game \$ - VSAC Tournament

10/5		

1965-66			
Coach: Floyd Burdette			
Record: 12-8	VSAC: 7	7-2	
VSAC Western Div	vision Ch	ampions	
Opponent	H/A	Result	
Middle Tennessee	А	L, 57-59	
* Bethel College	Н	W, 75-62	
* Bethel College	А	W, 83-61	
* Belmont College	А	W, 68-63	
Southeast Missouri	Н	W, 92-84	
Arkansas College	А	L, 56-74	
Arkansas College	А	L, 74-77	
* Belmont College	Н	W, 86-66	
* Austin Peay	А	L, 84-99	
Christian Brothers	Н	L, 82-84	
* Union University	А	L, 68-73	
Ark. St. Teachers	Н	W, 77-70	
Delta State	Н	W, 75-65	
Christian Brothers	Н	W, 75-63	
* Union University	Н	W, 71-67	
* Lambuth	А	W, 64-53	
* Austin Peay	Н	W, 107-86	
Southeast Missouri	Н	L, 86-113	
\$ Lincoln Memorial	А	W, 71-64	
\$ Tusculum College	А	L, 50-59	
<b>TT 1</b> . <b>C</b> . <b>L</b> . <b>T</b> 1 .		~	

* -	Volunteer State Athletic Conference Game
\$ -	VSAC Tournament

#### 1966-67 **Coach: Floyd Burdette**

	Record: 11-13/VSAC: 6-1			
v	SAC Western Division			
Date		H/A	Result	
12/1	Middle Tennessee	А	L, 94-108	
12/5	# Tennessee State	А	L, 51-64	
12/6	# Birmingham Southern	Α	L, 74-80	
12/10	Middle Tennessee	Н	W, 94-78	
12/15	* Belmont College	А	W, 87-79	
12/19	Arkansas College	Н	W, 60-58	
12/20	Arkansas College	Н	W, 95-63	
12/22	Southeast Missouri	А	L, 71-75	
1/4	Austin Peay	А	L, 66-77	
1/6	Delta State	А	L, 61-82	
1/7	Delta State	А	L, 57-67	
1/12	Bethel College	А	L, 53-55	
1/14	* Christian Brothers	А	L, 55-58	
1/19	Austin Peay	Н	L, 71-74	
1/21	* Union University	Н	W, 61-57	
1/25	Southeast Missouri	Н	W, 87-77	
1/28	Arkansas State	Α	L, 71-96	
1/30	Arkansas State	Α	L, 67-77	
2/2	* Christian Brothers	Н	W, 77-70	
2/9	* Bethel College	Н	W, 66-56	
2/11	* Belmont College	Н	W, 78-60	
2/16	* Union University	Α	W, 88-68	
2/18	Delta State	А	W, 87-77	
	\$ Tusculum College	А	L, 63-66	
# - Mus	sic City Invitational			
* - Volunteer State Athletic Conference Came				

- \* Volunteer State Athletic Conference Game \$ - VSAC Tournament
- 5-1B STATEMAR Man 8 man 8 man

**YEARLY RESULTS** 

1967-68 **Coach: Floyd Burdette** Record: 3-18/VSAC: 3-7 Date H/A Result Opponent L, 70-76 12/5 Austin Peay A L, 69-88 12/9 Middle Tennessee Η 12/14 Delta State А L, 84-97 L, 67-77 12/19 David Lipscomb Η 1/3 Southwestern L, 81-82 А 1/6 \* Christian Brothers А L, 68-73 Kentucky Wesleyan \* Bethel College 1/8 L, 65-79 А 1/11 Ŵ, 76-75 А 1/17 Austin Peay Η L, 64-68 1/20\* Union University Η L, 73-77 1/25 \* Christian Brothers L, 70-73 Η 1/27 W, 85-59 \* Belmont College Η 1/30 Arkansas College Η L, 58-67 2/1 Middle Tennessee L, 83-100 А L, 73-79 \* Bethel College \* Belmont College 2/8 Η 2/10 L, 62-68 А

2/17 Delta State L, 64-67 Η \* King College Ŵ, 86-64 2/21 А 2/22 \* Union University L, 64-66 А 3/2 Kentucky Wesleyan Η L, 86-97

\* Union University

2/15

\* - Volunteer State Athletic Conference Game

А

L, 59-68

#### 1968-69 Coach: Floyd Burdette Record: 8-12/VSAC: 5-5

Date	Opponent	H/A	Result
11/30	Southwestern	Η	L, 72-86
12/2	Arkansas State	Α	W, 76-66
12/4	* Austin Peay	Α	L, 64-84
12/7	Middle Tennessee	Η	L, 89-103
12/14	Tennessee Tech	Α	L, 69-100
12/16	Delta State	Α	L, 73-78
12/18	* Austin Peay	Η	L, 73-95
1/4	* Christian Brothers	Η	W, 86-65
1/9	* Bethel College	Η	W, 80-68
1/13	David Lipscomb	Α	L, 67-82
1/18	* Union Ûniversity	Η	L, 68-74
1/21	Southwestern	Α	L, 76-77
1/24	* Belmont College	Α	W, 75-68
1/28	Arkansas State	Η	W, 87-69
2/1	* Christian Brothers	Α	W, 81-77
2/6	* Bethel College	Α	L, 76-112
2/8	* Belmont College	Η	W, 102-71
2/13	* Union University	Α	L, 72-73
2/15	Delta State	Η	W, 89-85
	Tennessee Wesleyan	Η	L, 64-66

#### \* - Volunteer State Athletic Conference Game

1969-70 Coach: Floyd Burdette Record: 14-12/VSAC: 6-4 VSAC Western Division Champions VSAC Champions			
Date	Opponent	H/A	Results
12/1	Southwestern	Η	W, 86-85
12/3	* Austin Peay	Α	L, 98-118
12/5	# Bethel College	А	L, 88-94
12/6	# LaGrange	А	W, 76-66
12/8	Arkansas State	Н	L, 74-83
12/13	Delta State	Н	W, 89-66
12/20	LeMoyne-Owen	Α	L, 68-81
12/22	Missouri-St. Louis	Н	L, 77-86
12/30	Middle Tennessee	Α	L, 78-83
1/3	Missouri-St. Louis	Α	L, 85-86
1/7	* Christian Brothers	Η	W, 78-51

1/10	* Bethel College	Η	W, 94-92
1/14	* Austin Peay	Η	W, 89-87
1/17	* Union University	Η	W, 74-69
1/19	Southwestern	А	W, 91-80
1/22	Arkansas State	А	L, 67-73
1/24	* Belmont College	Η	W, 119-75
1/26	LeMoyne-Owen	Η	W, 101-72
1/31	* Christian Brothers	Η	L, 66-67
2/5	* Bethel College	А	L, 69-76
2/7	* Belmont College	А	L, 77-79
2/12	* Union University	А	W, 67-65
2/14	Delta State	А	L, 86-89
2/18	\$ Union University	Ν	W, 78-75
2/19	\$ Carson-Newman	Ν	W, 92-81
2/21	\$ LeMoyne-Owen	Ν	W, 80-55
# - Lam	buth College Tournam	ient-J	ackson
* 171		C	C

\* - Volunteer State Athletic Conference Game

\$ - VSAC Tournament

#### 1970-71 Coach: Floyd Burdette Record: 3-20/VSAC: 0-9

Record: 3-20/VSAC: 0-9				
Date	Opponent	H/A	<u>Result</u>	
12/1	Southwestern	Α	W, 94-88	
12/5	* Austin Peay	Α	L, 83-97	
12/7	Delta State	Н	L, 80-94	
12/12	Southern Indiana	Н	W, 88-82	
12/17	Missouri-St. Louis	А	W, 85-78	
12/18	SIU Edwardsville	А	L, 75-85	
12/30	Missouri-St. Louis	Н	L, 70-71	
1/1	SIU Edwardsville	Н	L, 76-103	
1/6	* Christian Brothers	Α	L, 66-68	
1/9	* Bethel	А	L, 66-72	
1/14	LeMonyne-Owen	Н	L, 90-103	
1/16	* Belmont College	Α	L, 70-71	
1/21	* Union University	Α	L, 78-84	
1/23	* Christian Brothers	Н	L, 65-70	
1/26	LeMoyne-Owen	Α	L, 66-75	
1/30	* Belmont	Η	L, 80-84	
2/4	* Union University	Η	L, 73-74	
2/6	Southwestern	Η	L, 83-86	
2/11	* Bethel College	Η	L, 77-97	
2/15	\$ Belmont College	Α	L, 52-74	
2/25	Middle Tennessee	Α	L, 59-66	
2/27	Delta State	Α	L, 68-70	
3/4	Middle Tennessee	Н	L, 72-74	
* - Volu	nteer State Athletic Co	onferer	nce Game	
¢ VEAC Tournament				

\$ - VSAC Tournament

# 1971-72 Coach: Bob Paynter Coach: Bob Paynter Record: 10-16/Gulf South Conference: 3-5 Date Opponent H/A Result 12/1 Austin Peay A L, 76-89 12/4 Middle Tennessee H W, 66-65 12/8 Lambuth A L, 89-97 12/11 \* Florence State H W, 83-82 12/17 # Southeast Missouri A L, 87-95

12/4	Middle Tennessee	Η	W, 66-65
12/8	Lambuth	Α	L, 89-97
12/11	* Florence State	Η	W, 83-82
12/17	# Southeast Missouri	Α	L, 87-95
12/18	# Christian Brothers	Α	L, 62-73
12/23	Ind. State Evansville	Α	W, 76-64
1/6	Union University	Η	L, 69-78
1/8	* Livingston	Η	L, 71-92
1/13	Christian Brothers	А	L, 64-72
1/15	* Jacksonville State	Α	L, 79-85
1/20	Middle Tennessee	Α	L, 57-77
1/22	Lambuth	Η	W, 84-75
1/27	Bethel College	А	L, 81-98
1/29	* Jacksonville State	Η	W, 99-79
1/31	* Troy State	Η	W, 87-83
2/3	Austin Peay	Η	W, 78-77

2/5	* Florence State	А	L, 75-88	
2/10	Bethel College	Η	L, 84-88	
2/12	* Livingston	Α	L, 77-90	
2/14	* Troy Štate	Α	L, 75-84	
2/17	Christian Brothers	Η	W, 77-69	
2/19	Union University	Α	L, 63-87	
2/22	\$ Nicholls State	Α	W,111-94	
2/23	\$ Troy State	Α	L, 77-81	
2/26	Southeast Missouri	Η	W, 91-87	
# - Girardot Classic				
* - Gulf South Conference Came				

\* - Gult South Conterence Game

\$ - GSC Tournament

#### 1972-73

Coach: Bob Paynter					
Record: 13-13/Gulf South Conference: 5-9					
Date	Opponent	H/A	Result		
11/28	Southwestern	А	W, 72-60		
12/1	# Union University	А	L, 78-87		
12/2	# Lincoln Memorial	А	W, 75-59		
12/6	Lambuth	А	W, 66-60		
12/9	Ind. StEvansville	Η	W, 67-50		
12/16	Bethel College	А	L, 76-83		
12/22	Southeast Missouri	А	L, 72-81		
1/4	Lambuth College	Η	W, 89-88		
1/6	Southwestern	Η	W, 87-59		
1/11	Union University	Α	W, 85-78		
1/13	* Southeastern La.	Η	W, 76-75		
1/15	* Nicholls State	Η	W, 75-72		
1/19	* Jacksonville State	Α	L, 71-84		
1/20	* Troy State	Α	L, 85-103		
1/25	* Florence State	Η	L, 81-91		
1/27	* Livingston	А	L, 95-96		
1/31	* Delta State	А	W, 78-69		
2/2	* Nicholls State	А	L, 64-87		
2/3	*Southeastern La.	А	L, 57-76		
2/9	* Jacksonville State	Η	L, 71-81		
2/10	* Troy State	Η	W, 89-90		
2/13	Bethel College	Η	L, 73-79		
2/17	* Livingston	Η	W, 76-72		
2/19	* Delta State	Η	L, 69-74		
2/23	* Florence State	Α	L, 84-68		
2/27	Union University	Η	W, 106-80		
# - Middlesboro Invitational					
* - Gulf South Conference Game					

#### 1973-74 Coach: Bob Paynter

Coach: Bob Paynter					
Record: 8-15/Gulf South Conference: 3-10					
Date	Opponent	H/A	Result		
12/1	Bradley	Α	L, 65-99		
12/5	Arkansas	Α	L, 68-80		
12/8	Lambuth	Η	W, 88-75		
12/14	Ind. StEvansville	Α	L, 66-74		
12/17	* Nicholls State	Η	W, 73-64		
12/19	Christian Brothers	Η	W, 74-69		
1/2	Chattanooga	Α	L, 83-88		
1/5	* Livingston	Η	W, 85-69		
1/11	* Troy Štate	Α	L, 61-74		
1/12	* Jacksonville State	Α	L, 67-78		
1/15	* Mississippi College	Η	L, 59-74		
1/17	Union University	Α	W, 77-73		
1/24	David Lipscomb	Α	W, 85-78		
1/26	* Florence State	Α	L, 80-83		
1/30	Chattanooga	Η	L, 78-94		
2/2	* Southeastern La.	Η	L, 59-75		
2/6	* Florence State	Η	L, 80-83		
2/9	* Livingston	Α	L, 73-79		
2/15	* Troy State	Η	W, 88-81		
2/16	* Jacksonville State	Η	L, 71-77		

#### **2015-16 UT MARTIN MEN'S BASKETBALL**

2/19	Union University	Η	W, 95-78	
2/22	* Delta State	А	L, 76-77	
2/23	* Northwestern La.	А	L, 83-100	
* - Gulf South Conference Game				

1974-75				
	Coach: Bob Pay			
	ord: 11-13/Gulf South C			
Date	Opponent	H/A		
11/30	Chattanooga	A	L, 98-108	
12/4	Lambuth College	Α	W, 89-80	
12/7	Union University	Н	W, 75-67	
12/16	Indiana State	Α	L, 83-95	
12/18	Christian Brothers	Α	L, 71-75	
12/21	Arkansas State	Α	L, 73-95	
1/3	* Mississippi College	Α	W, 82-76	
1/4	* Livingston	Α	W, 77-52	
1/7	Indiana State	Η	W, 79-75	
1/10	* Troy State	Н	L, 70-74	
1/11	* Jacksonville State	Н	Ŵ, 67-65	
1/16	* North Alabama	Н	Ŵ, 73-72	
1/18	Chattanooga	Н	L, 69-70	
1/20	Missouri-St. Louis	Н	Ŵ, 78-73	
1/25	David Lipscomb	Н	Ŵ, 68-66	
1/31	* SE Louisiana	Α	L, 66-79	
2/2	* Nicholls State	А	L, 74-76	
2/6	* North Alabama	Н	L, 58-74	
2/8	* Livingston	Н	Ŵ, 78-75	
2/10	Bethel College	Н	L, 58-60	
2/15	* Troy State	А	L, 70-76	
2/17	* Jacksonville State	A	L, 75-99	
2/22	* Northwestern La.	H	W, 90-74	
2/24	* Delta State	н	L, 61-62	
'	South Conference Gam		2, 01 02	
Sun	could conditioned our			
1975-76				

## Coach: Bob Paynter

Record: 15-8/Gulf South Conference: 5-6			
Date	Opponent	H/A	Result
11/29	Fort Campbell	Η	W, 97-51
12/1	Chattanooga	Α	L, 69-95
12/3	Lambuth College	Α	W, 87-80
12/6	* Livingston	Η	W, 80-60
12/9	Christian Brothers	Α	W, 64-53
12/18	* Delta State	Α	W, 85-74
1/3	Christian Brothers	Η	W, 74-58
1/8	Lambuth College	Η	W, 76-61
1/10	* North Alabama	Η	L, 59-62
1/12	Arkansas State	Η	W, 81-66
1/17	* Troy State	Α	L, 53-63
1/19	* Jacksonville State	Α	L, 53-61
1/23	Missouri-St. Louis	Α	W, 77-75
1/26	* Mississippi College	Η	W, 93-55
1/29	Freed-Hardeman	Η	W, 99-80
1/31	Chattanooga	Η	W, 76-70
2/6	* SE Louisiana	Η	W, 61-48
2/7	* Nicholls State	Η	L, 64-81
2/9	Bethel College	Α	W, 79-69
2/14	* Livingston	Α	L, 74-82
2/20	* Troy Štate	Η	W, 68-66
2/21	* Jacksonville State	Η	L, 74-76
	\$ North Alabama		L, 56-58
	South Conference Gam	ne	
\$ - GSC	Tournament		

1976-77				
Coach: Bob Paynter				
Record: 13-9/Gulf South Conference: 7-9				
Date	Opponent	H/A Result		
11/27	* Delta State	A W, 69-65		

12/3 12/4 12/8 12/13 1/7 1/8 1/13 1/15 1/21	* Mississippi College * Livingston Tennessee State Lambuth * SE Louisiana * Nicholls State Union University * North Alabama * Troy State	A A A H H A H	L, 84-97 L, 76-78 W, 51-49 W, 78-67 L, 54-57 W, 80-70 W, 73-57 L, 62-68 L, 56-60
1/13	Union University	Α	W, 73-57
,			,
1/22	* Jacksonville State	A	L, 94-100
1/28	* Mississippi College	H	W, 64-62
1/29	* Livingston	H	W, 76-62
2/1	Union University	H	W, 59-57
2/5	* Delta State	H	W, 91-68
2/8	Tennessee State	H	W, 65-63
2/11	* Nicholls State	A	L, 94-118
2/12	* SE Louisiana	A	L, 61-76
2/17	Lambuth	H	W, 73-61
2/19	* North Alabama	A	L, 73-82
2/25	* Troy State	H	W, 80-78
2/26	* Jacksonville State	H	W, 97-79
	South Conference Gam		,

## 1977-78 Coach: Bob Paynter

Coach: Bob Paynter			
Record: 11-14/Gulf South Conference: 5-7			
Date	Opponent	H/A	Result
11/25	Nicholls State	Α	L, 63-70
11/26	SE Louisiana	Α	L, 62-66
12/1	Fort Campbell	Η	W, 90-68
12/3	Tennessee State	Α	L, 53-83
12/6	Union University	Α	L, 86-95
12/12	Lambuth	Α	W, 72-69
12/16	Chapman	Α	L, 78-91
12/19	San Diego	Α	L, 68-96
12/21	Calif. StNorthridge	Α	L,46-47
1/4	Tennessee State	Η	W, 66-58
1/7	* Livingston	Η	L, 71-75
1/9	* Delta State	Η	W, 82-71
1/12	* Mississippi College	Α	L, 55-64
1/14	Indiana-Purdue	Η	W, 63-49
1/16	Union University	Η	W, 82-79
1/20	* Jacksonville State	Η	W, 71-62
1/27	* North Alabama	Α	W, 51-50
1/30	* North Alabama	Η	L, 55-57
2/4	* SE Louisiana	Η	W, 68-65
2/6	* Nicholls State	Н	W, 83-73
2/10	* Delta State	Α	L, 62-64
2/11	* Livingston	Α	L, 61-79
2/17	* Mississippi College	Н	L, 52-55
2/20	Lambuth	H	W, 85-77
2/24	* Jacksonville State	A	L, 74-75
	f South Conference Gam	ne	, -

## 1978-79 Coach: Bob Paynter Record: 7-19/Gulf South Conference: 2-14 Date Opponent H/A Result

11/25	Indiana-Purdue	Α	W, 94-81
11/27	Westminster	Η	W, 95-83
12/1	* SE Louisiana	Η	W, 73-69
12/2	* Nicholls	Η	L, 74-77
12/7	North Dakota State	Η	L, 71-84
12/13	Murray State	Α	L, 65-75
1/3	Tennessee State	Η	L, 56-68
1/6	* Livingston	Α	L, 70-92
1/8	* Delta State	Α	L, 62-93
1/11	* Mississippi College	Η	W, 79-64
1/15	Tennessee State	Α	L, 67-83
1/18	Fort Campbell	Η	W, 75-65

1/20	* Troy State	А	L, 54-60
1/22	* Jacksonville State	А	L, 85-88
1/25	* North Alabama	А	L, 81-86
1/30	Kentucky Wesleyan	Η	W, 89-84
2/2	* SE Louisiana	Α	L, 65-78
2/3	* Nicholls State	Α	L, 91-114
2/9	* Delta State	Η	L, 70-83
2/10	* Livingston	Η	L, 57-60
2/13	Southeast Missouri	Η	L, 72-81
2/15	* North Alabama	Η	L, 75-92
2/17	* Mississippi College	Α	L, 79-83
2/19	Columbia College	Η	W, 77-60
2/23	* Jacksonville State	Η	L, 58-71
2/24	* Troy State	Η	L, 87-93
* - Culf	South Conference Cam		

- Gulf South Conference Game

## 1979-80

71)

	1979-00				
_	Coach: Bob Paynter				
Reco	ord: 11-15/Gulf South C				
<u>Date</u>	Opponent	H/A	Result		
12/1	Anderson College	Η	W, 72-67		
12/7	Central Methodist	Η	W, 72-71		
12/8	Missouri Baptist	Η	W, 115-60		
12/12	North Dakota	Α	L, 64-79		
12/13	North Dakota State	Α	L, 69-72		
12/20	# Kentucky State	Α	L, 58-75		
12/21	# St. Mary's	Α	W, 75-74		
12/22	# Olivet	Α	W, 77-58		
1/3	Kentucky Wesleyan	Α	L, 68-104		
1/5	* Livingston	Η	W, 74-69		
1/7	* Delta State	Η	W, 83-78		
1/11	* Mississippi College	Α	L, 74-90		
1/14	Tennessee State	Α	L, 72-92		
1/16	* North Alabama	Η	L, 64-72		
1/19	* Troy State	Η	W, 67-63		
1/21	* Jacksonville State	Η	L, 73-75		
1/24	* North Alabama	Α	L, 63-81		
1/26	Blackburn	Η	W, 78-63		
1/30	Southeast Missouri	Η	W, 85-74		
2/2	Westminster	Η	W, 90-61		
2/6	Tennessee State	Η	L, 76-83		
2/9	* Livingston	А	L, 67-71		
2/11	* Delta State	А	L, 60-84		
2/15	* Mississippi College	Η	L, 52-56		
2/22	* Jacksonville State	А	L, 78-95		
2/23	* Troy State	А	L, 69-79		
	ago State University Cla	assic	-		
	South Conference Gam				

## 1980-81 Coach: Art Tollis

	Coach: Art To	llıs	
Rec	ord: 12-14/Gulf South	Confe	rence: 5-7
Date	Opponent	H/A	Result
11/29	Lindenwood	Η	W, 107-46
12/3	North Central	Η	W, 107-72
12/5	North Dakota	Η	W, 62-59
12/8	Tennessee Temple	Η	L, 62-74
12/11	Austin Peay	Α	L, 75-86
12/17	Mississippi State	Α	L, 60-87
12/20	Maryville	Η	W, 105-78
12/22	Tennessee State	Α	L, 58-62
1/2	New York State	Η	W, 76-61
1/5	Southeast Missouri	Α	L, 71-73
1/9*	Mississippi College	Η	W, 88-77
1/12	* North Alabama	Η	W, 83-66
1/16	* Livingston	Α	L, 66-72
1/17	* North Alabama	Α	L, 43-49
1/20	Tennessee State	Η	W, 68-67
1/23	* Troy State	Η	W, 67-65
1/24	* Livingston	Η	L, 58-72

### 2015-16 SKYLBULK METS CASKETCA

**YEARLY RESULTS** 

1/30\* Jacksonville State L. 35-48 Α \* Troy State 1/31 L, 63-64 А W, 82-77 W, 47-46 2/4Missouri Baptist Η 2/7 \* Jacksonville State Η 2/9 2/14 Murray State \* Delta State L, 58-59 Η W, 58-55 Η L, 69-78 L, 74-75 2/20 \* Delta State А 2/21 \* Mississippi College Α \$ Delta State L (OT), 59-62 \* - Gulf South Conference Game

\$ - GSC Tournament

### 1981-82 Coach: Art Tollis

### Record: 20-11/Gulf South Conference: 9-3

Date	Opponent	H/A	Result
11/23	Bethel	Η	L, 71-79
11/28	Lambuth	Α	W, 86-84
	Alabama	Α	L, 94-64
12/4	# West Georgia	Α	L, 57-59
12/5	# Oakland City	Α	W, 81-76
12/12	Mississippi State	Α	W, 65-41
12/14	Lane	Η	W, 96-81
12/19	Rust College	Η	W, 69-60
12/21	Augustana	Η	L, 62-70
12/28	Chattanooga	Η	L, 42-48
12/29	Freed-Hardeman	Η	W, 85-69
1/4	* North Alabama	Η	W, 52-45
1/9	* Livingston	Η	L, 40-41
1/11	Southwest Baptist	Η	W, 69-51
1/13	Southeast Missouri	Η	W, 77-43
1/16	* Delta State	Α	L, 14-15
1/18	* Mississippi College	Η	W, 68-63
1/23	* Troy State	Η	W, 67-55
1/25	* Jacksonville State	Η	W, 68-62
1/30	* North Alabama	Α	W, 55-54
2/1	Kentucky Wesleyan	Α	L, 53-55
2/6	* Delta State	Н	W, 78-64
2/13	* Troy State	Α	W, 80-68
2/15	* Jacksonville State	Α	W, 69-64
2/19	* Mississippi College	Α	W, 47-43
2/20	* Livingston	Α	L, 57-62
2/22	\$ Mississippi College		W, 82-50
	\$ Delta State		W, 48-36
	\$ Livingston		L, 47-49
	& Central Missouri		W, 46-42
	& Southeast Missouri		L, 53-56
* - Gulf	South Conference Gan	ne	
¢ CSC	Tournamont		

\$ - GSC Tournament

7/2

& - NCAA Division II Tournament

10	82-	87
19	02-	00

	Coach: Tom Hancock			
Reco	ord: 21-10/Gulf South	Confe	rence: 11-3	
Date	Opponent	H/A	<u>Result</u>	
11/22	Lambuth	Н	W, 124-83	
11/23	Union University	Н	W, 90-68	
11/27	William Penn	Н	W, 101-68	
11/30	Arkansas College	Н	W, 76-74	
12/2	Lane	Н	W, 97-77	
12/4	Freed-Hardeman	Н	W, 85-71	
12/6	Tennessee Tech	Α	L, 89-102	
12/9	Bethel	Н	W, 108-90	
12/10	Southeast Missouri	Α	L, 65-71	
12/20	Missouri	Α	L, 58-71	
12/22	Rust College	Н	W, 64-50	
1/3	Chattanooga	Α	L, 68-81	
1/4	Blackburn College	Н	W, 103-84	
1/8	* Livingston	Α	L, 61-64	
1/10	* Jacksonville State	Α	L, 59-71	

1/15	* Valdosta State	H	W, 90-84		
1/17	* Troy State	Η	W, 93-77		
1/22	* Delta State	Α	L, 56-59		
1/24	* Mississippi College	Α	W, 70-58		
1/29	* North Alabama	Н	W, 101-89		
2/5	* Livingston	Н	W, 76-65		
2/7	* Jacksonville State	Н	W, 84-78		
2/12	* Valdosta State	Α	W, 75-63		
2/14	* Troy State	Α	W, 55-52		
2/19	* Delta State	Н	W, 48-36		
2/21	* Mississippi College	Н	W, 90-70		
2/26	* North Alabama	Α	W, 68-63		
3/1	\$ Delta State		W, 17-11		
3/3	\$ Valdosta State		L, 76-77		
	! Southeast Missouri	Α	L, 71-83		
	! Stephen F. Austin	Α	L, 70-83		
* - Gulf South Conference Game					
\$ - GSC Tournament					
! - NCA	AA Division II Tournan	nent			

### 1983-84

Coach: Tom Hancock				
Record: 19-10/Gulf South Conference: 8-6				
Date	Opponent	H/A	Result	
11/19	Union University	Η	W, 87-71	
11/21	Bethel	Η	W, 84-70	
11/26	Illinois State	Α	L, 56-68	
11/28	Central Methodist	Η	Ŵ, 98-81	
12/2	Lambuth	Η	W, 110-81	
12/3	Otterbein	Η	W, 110-84	
12/6	Kentucky Wesleyan	Η	L, 66-102	
12/8	Freed-Hardeman	Η	W, 87-69	
12/10	Alabama	Α	L, 71-95	
12/19	Southwest Baptist	Η	W, 99-81	
12/22	Rust College	Η	W, 71-44	
1/3	Southeast Missouri	Η	W, 78-64	
1/7	* Livingston	Η	W, 92-71	
1/9	* Jacksonville State	Η	W, 66-63	
1/12	* Valdosta State	Α	L, 58-60	
1/16	* Troy State	Α	L, 64-82	
1/21	* Delta State	Η	W, 61-60	
1/23	* Mississippi College	Η	W, 88-66	
1/28	* North Alabama	Α	L, 71-77	
1/30	Lane	Η	W, 105-72	
2/4	* Livingston	Α	W, 91-72	
2/6	* Jacksonville State	Α	L, 66-90	
2/11	* Valdosta State	Η	W, 94-68	
2/13	* Troy State	Η	W, 65-62	
2/18	* Delta State	Α	L, 65-73	
2/20	* Mississippi College	Α	L, 74-84	
2/25	* North Alabama	Η	W, 81-77	
	\$ Delta State		W, 65-64	
	\$ Jacksonville State		L, 82-97	
* - Gulf	South Conference Gar	ne		
\$ - GSC Tournament				

#### 1984-85 **Coach: Tom Hancock** Record: 20-9/Gulf South Conference: 10-6 Opponent H/A Result Date 11/19 Bethel College Η W, 111-75 11/24 Freed-Hardeman W, 80-63 Η H W, 100-67 11/26 Rust 12/1 Southeast Missouri А L, 59-74 12/3 Lane College Η W, 116-64 W, 96-71 Union University 12/6 Н \* Mississippi College 12/8Η W, 66-55 \* Livingston 12/10 Η W, 47-37 12/15 Belmont Η W, 105-64

12/20	Stetson	А	W, 75-61		
			'		
1/5	* West Georgia	Α	W, 57-55		
1/7	* Jacksonville State	А	L, 70-98		
1/9	Rhodes College	Η	W, 85-72		
1/12	Cumberland (Tenn.)	Η	W, 69-55		
1/19	* Valdosta State	A	W (OT), 94-93		
1/21	* Troy State	А	W, 78-74		
1/26	* Valdosta State	Η	W, 52-47		
1/28	* Troy State	Η	W, 73-71		
2/2	* Delta State	Η	L, 58-63		
2/4	* Delta State	А	L, 63-64		
2/9	* North Alabama	А	W, 67-61		
2/11	* Livingston	А	L, 48-50		
2/16	* Jacksonville State	Η	L, 82-92		
2/18	* Mississippi College	А	W, 69-66		
2/21	* West Georgia	Η	L, 67-73		
2/23	* North Alabama	Η	W, 80-77		
	\$ Troy State		W, 50-47		
	\$ Delta State		L, 60-71		
* - Guli	* - Gulf South Conference Game				
\$ - GSC Tournament					

### 1985-86 Coach: Tom Hancock

Coach: Tom Hancock			
Rec	ord: 18-11/Gulf South	Conf	erence: 9-7
Date	Opponent	H/A	Result
11/24	# Grand Valley State	Α	L, 76-79
11/25	# St. Xavier (Ill.)	Α	L, 53-56
11/27	Grace (Ind.)	Η	W, 102-58
11/30	Rust	Η	W, 88-70
12/2	Bethel	Η	W, 91-72
12/5	Union University	Η	W, 100-82
12/7	Southeast Missouri	Η	W, 84-67
12/9	Missouri Baptist	Η	W, 97-65
12/11	Charleston (W.Va.)	Η	W, 110-103
12/17	Trevecca-Nazarene	Η	W, 101-85
12/21	LeMoyne-Owen	Η	W, 85-81
1/4	* Norťh Alabama	Α	W, 80-71
1/6	* Livingston	Η	W, 76-65
1/11	* Jacksonville State	Η	L, 92-94
1/13	* Troy State	Η	W, 78-75
1/18	* West Georgia	Α	W, 78-75
1/20	* Jacksonville State	Α	L, 89-98
1/25	* Delta State	Η	L, 78-80
2/1	* Mississippi College	Α	L, 61-63
2/3	* Livingston	Α	W, 74-71
2/6	* North Alabama	Η	W, 80-75
2/8	* Delta State	Α	L, 76-83
2/10	* West Georgia	Η	L, 74-78
2/13	* Valdosta State	Η	L, 95-108
2/15	* Troy State	Α	W, 83-81
2/20	* Mississippi College	Η	W, 92-60
2/22	* Valdosta State	Α	W, 105-79
2/27	\$ Delta State		L, 77-89
# - Lev	vis University Tournam	ent	
* - Gul	f South Conference Gan	ne	
A CC(			

\$ - GSC Tournament

### 1986-87 Coach: Tom Hancock

	Couch. Fom Hu	neoen		
Record: 17-11/Gulf South Conference: 7-9				
Date	Opponent	H/A	Result	
11/26	Christian Brothers	Η	W, 83-80	
11/29	Kansas	Α	L, 69-88	
12/1	Rust	Η	W, 72-69	
12/4	Union University	Η	W, 95-90	
12/6	Southeast Missouri	А	W, 66-64	
12/8	Cumberland	Η	W, 98-85	
12/11	Lambuth	Η	W, 84-60	
12/13	Bethel	Η	W, 101-76	

## 2015-16 UT MARTIN MEATS BASKETBALL

L, 73-90

А

Florida State

12/18

**YEARLY RESULTS** 

12/15	Alabama-Huntsville	Н	W, 72-61
12/16	Miles	Η	W, 129-90
12/20	Austin Peay	А	W, 91-87
1/3	* Valdosta State	Η	W (OT), 84-80
1/5	* Mississippi College	Η	W, 74-60
1/8	* Valdosta State	Α	L, 73-77
1/10	* Troy State	Α	L, 67-72
1/15	* North Alabama	Η	W, 66-58
1/17	* West Georgia	Η	L, 75-85
1/19	* Delta State	А	L, 59-58
1/24	* Livingston	А	W, 78-75
1/26	* Mississippi College	А	L, 56-62
2/2	* Delta State	Η	L, 69-70
2/7	* Jacksonville State	А	W, 66-61
2/9	* West Georgia	А	L, 91-105
2/12	* North Alabama	А	W, 76-69
2/14	* Troy State	Η	L, 78-81
2/16	* Jacksonville State	Η	L, 62-84
2/21	* Livingston	Η	W, 69-64
2/26	\$ Delta State		L, 57-58
* - Gulf	South Conference Gar	ne	

\* - Gulf South Conference Game \$ - GSC Tournament

	1987-88		
	Coach: Tom Ha	ncock	
Rec	ord: 20-8/Gulf South (		
Date	Opponent		Result
11/22	Rhodes College	H	W, 93-63
11/25	Lane	Ĥ	W, 110-59
11/28	Centre	Ĥ	W, 95-62
11/30	Cumberland (Tenn.)	Н	W, 118-62
12/3	Union University	Н	W, 100-67
12/5	Southeast Missouri	А	L, 77-89
12/7	Auburn	Α	L, 77-99
12/10	Belmont	Н	W, 122-98
12/12	Austin Peay	Н	L, 63-65
12/14	Lincoln Memorial	Н	W, 82-63
12/16	Rust	Η	W, 75-60
1/2	* West Georgia	Η	W, 73-69
1/4	* Jacksonville State	Η	W, 82-78
1/9	* Livingston	Α	W, 75-65
1/11	* Delta State	Α	W, 79-64
1/14	* North Alabama	Α	W, 83-74
1/16	* Mississippi College	Η	W, 91-69
1/23	* Valdosta State	Α	L, 63-73
1/25	* Troy State	Α	L, 82-84
1/30	* West Georgia	Α	W, 82-80
2/1	* Jacksonville State	Α	L, 69-85
2/6	* Livingston	Н	W, 76-65
2/8	* Delta State	Н	W, 78-60
2/13	* Mississippi College	Α	W, 59-50
2/20	* Valdosta State	Н	W, 60-50
2/22	* Troy State	Н	L, 71-79
2/25	* North Alabama	Η	W, 114-86
3/3	\$ North Alabama		L, 55-56
* - Gulf South Conference Game			

### <sup>\*</sup> - Gulf South Conference Game

\$ - GSC Tournament

1988-89 Coach: Tom Hancock Record: 1-25/Gulf South Conference: 1-15				
Date Opponent H/A Result				
11/19	Tennessee Wesleyan	Η	L, 94-98	
11/21	# Christain Brothers	Η	L, 94-79	
11/23	# Lambuth	Η	L, 102-95	
11/28	Missouri	А	L, 55-97	
11/30	Henderson State	Η	L, 80-84	
12/3	Southeast Missouri	А	L, 65-86	
12/5	# Union	Η	L, 88-82	
12/8	# * West Georgia	А	L, 83-78	

12/10	* I	А	T 74 02	
12/10	* Jacksonville State		L, 74-92	
12/13	% Rust	Η	L, 75-76	
12/17	# Rhodes College	Η	L, 63-58	
12/20	LSU	А	L, 89-128	
1/3	Quincy	Η	L, 64-82	
1/7	* Delta State	Η	W, 48-43	
1/9	* Livingston	Η	L, 50-57	
1/12	* North Alabama	Η	L, 80-98	
1/14	* Mississippi College	Α	L, 72-92	
1/21	* Troy State	Η	L, 70-80	
1/23	* Valdosta State	Η	L, 61-103	
1/28	* Jacksonville State	Η	L, 77-106	
1/30	* West Georgia	Η	L, 86-90	
2/4	* Delta State	Α	L, 59-65	
2/6	* Livingston	Α	L, 70-72	
2/11	* Mississippi College	Η	L, 70-96	
2/18	* Troy State	Α	L, 61-81	
2/20	* Valdosta State	Α	L, 61-71	
2/25	* North Alabama	Α	L, 68-94	
* - Gulf South Conference Game				
# - For	feit			
	_			

% - No Contest

1989-90

Coach: Tom Hancock				
Rece	ord: 10-17/Gulf South	Conf	erence: 6-10	
Date	Opponent	H/A	Result	
11/20	Christian Brothers	Η	W, 90-54	
11/22	Lambuth	Η	W, 103-67	
11/25	Rhodes College	Η	W, 97-69	
11/27	Southern Indiana	А	L, 68-86	
12/2	Missouri	А	L, 58-78	
12/4	Kansas	А	L, 48-103	
12/9	Southeast Missouri	Η	L, 76-87	
12/11	Rust College	Η	L, 66-67	
12/13	Kentucky Wesleyan	А	L, 73-101	
12/16	Union University	Η	W, 92-81	
12/18	Campbellsville	Η	L, 67-70	
1/6	* Jacksonville State	Η	L, 55-77	
1/8	* West Georgia	Η	L (OT), 69-73	
1/13	* Delta State	А	L, 52-83	
1/15	* Livingston	А	W, 58-52	
1/18	* North Alabama	А	L, 63-88	
1/20	* Mississippi College	Η	L, 80-84	
1/27	* Troy State	А	L, 91-92	
1/29	* Valdosta State	А	L, 74-79	
2/3	* Jacksonville State	А	L, 86-95	
2/5	* West Georgia	А	W, 86-69	
2/10	* Delta State	Η	W, 91-74	
2/12	* Livingston	Η	W, 71-61	
2/17	* Mississippi College	А	L, 66-76	
2/24	* Troy State	Η	L, 89-98	
2/26	* Valdosta State	Η	W, 85-70	
3/1	* North Alabama	Η	W (OT), 99-94	
* - Gulf South Conference Game				

## 1990-91

Coach: Tom Hancock % Interim Coach: Cal Luther				
Rec	ord: 6-21/Gulf South			
Date	Opponent	H/A	Result	
11/16	Alaska-Anchorage	Α	L, 65-83	
11/17	Alaska-Anchorage	Α	L, 75-77	
11/19	Alaska-Fairbanks	Α	L, 89-96	
11/20	Alaska-Fairbanks	Α	W, 110-101	
11/24	Rhodes College	Η	L (OT), 59-61	
11/27	Christian Brothers	Η	L, 76-78	
12/1	Southeast Missouri	Α	L, 73-101	
12/6	% Lambuth	Η	L, 82-86	
12/10	Rust	Η	W, 62-59	

10/00	* D 1: C: :		T 71 00	
12/20	* Delta State	А	L, 71-93	
12/22	* Mississippi College	Α	L, 62-73	
1/5	St. Louis Christian	Η	W, 113-37	
1/7	* North Alabama	А	L, 58-90	
1/10	Lane	Η	W, 92-66	
1/12	* Troy State	Η	L (OT), 99-109	
1/14	* Valdosta State	Η	L, 57-59	
1/21	* Livingston	А	L, 69-70	
1/26	* Jacksonville State	Η	L, 65-75	
1/28	* West Georgia	Η	W, 67-62	
2/4	* North Alabama	Η	L, 79-89	
2/9	* Troy State	А	L, 85-103	
2/11	* Valdosta State	А	L, 77-86	
2/16	* Livingston	Η	W, 53-50	
2/23	* Jacksonville State	А	L, 87-118	
2/25	* West Georgia	А	L, 76-88	
2/28	* Delta State	Η	L, 71-87	
3/2	* Mississippi College	Η	L, 67-69	
* - Gulf South Conference Game				
~ ~ ~	<b>x 1 1 1</b>			

% - Cal Luther's first game as interim coach

### 1991-92 Coach: Cal Luther Record: 9-19

78

	Record. 9-1		
Date	Opponent	H/A	Results
11/22	Southern Cal	Α	L, 81-102
11/25	Missouri Southern	Н	L, 71-72
11/27	Mississippi State	Α	L, 54-86
11/30	Western Kentucky	Α	L, 61-75
12/2	Kentucky Wesleyan	Н	L, 57-72
12/4	Christian Brothers	Н	L, 80-82
12/6	* Ball State	Α	L, 41-88
12/7	* Grambling	Α	W, 87-80
12/13	# Central Michigan	Α	L,70-97
12/14	# Boston University	Α	L, 64-67
12/16	Morehead State	Α	L, 76-90
12/18	Austin Peay	Α	L, 64-71
1/4	Missouri Southern	Α	L (OT), 77-85
1/11	Lincoln Memorial	Η	W, 68-59
1/13	Lambuth University	Η	W, 91-63
1/15	Middle Tennessee	Α	L, 55-94
1/18	Troy State	Α	L, 97-110
1/23	Tennessee State	Α	L, 49-66
1/25	Lindsey Wilson	Η	L, 76-87
1/27	SIU Edwardsville	Η	W, 90-87
2/1	Eastern Kentucky	Α	L, 62-77
2/3	Tennessee Tech	Α	L, 81-99
2/5	Williams Baptist	Η	W, 85-70
2/8	Troy State	Η	W, 110-97
2/15	Lincoln Memorial	Α	W, 58-52
2/22	SIU Edwardsville	Α	L, 57-70
2/25	Southern Indiana	Н	W, 77-74
2/29	Alabama-Huntsville	Η	W, 92-87
* - Ball	State Cardinal Varsity	Club	Classic
	iana Classic		

#### 1992-93 **Coach: Cal Luther** Record: 7-19/Ohio Valley Conference: 4-12 Date Opponent H/A Result 12/1 Oakland City Η W, 82-71 12/3 Arkansas L, 69-90 А W, 75-59 12/5 Samford Η 12/11 # Texas Christian A L (2OT), 67-75 12/12 # Houston Baptist W, 82-74 А Georgia State Arkansas-Little Rock 12/14 А L, 54-58 L, 58-88 12/16 А L, 63-92 12/21 Minnesota А 1/13 \* Murray State А L, 66-92 1/16 \* Tennessee Tech Η L, 76-81

## 2015-16 SKYHAUJK MEA'S BASKETBALL

1/18	* Middle Tennessee	Н	W, 71-67
1/23	* Austin Peay	А	W, 74-71
1/25	* Tennessee State	Α	L, 67-85
1/27	* Southeast Missouri	Η	W, 90-89
1/30	* Eastern Kentucky	Α	L, 58-64
2/1	* Morehead State	Α	L, 74-77
2/6	* Tennessee Tech	Α	L, 70-87
2/8	* Middle Tennessee	Α	L, 60-70
2/10	* Murray State	Η	L, 74-100
2/13	* Austin Peay	Η	L, 59-61
2/15	* Tennessee State	Η	L, 70-79
2/18	Samford	Α	L, 63-85
2/20	Arkansas-Little Rock	Η	L, 67-81
2/24	* Southeast Missouri	А	L, 68-69
2/27	* Eastern Kentucky	Η	L, 56-66
3/1	* Morehead State	Η	W, 89-86
# D	· / T () · T 1		1

# - Runnin' Joe Classic-Jonesboro, Ark.\* - Ohio Valley Conference Game

-			
	1993-94		
	Coach: Cal Luth	ner	
Reco	ord: 5-22/Ohio Valley Co	onfei	rence: 3-13
Date	11	H/A	Result
11/26	Tennessee	А	L, 80-97
11/29	Arkansas College	Η	W, 72-67
12/1	Vanderbilt	А	L, 66-102
12/4	Southern Cal	Η	L, 72-78
12/10	# American University		L, 81-99
12/11	# Morehead State	Ν	L, 77-82
12/13	Georgia State	А	L, 68-95
1/3	* Middle Tennessee	ΗV	N (OT), 70-64
1/5	Alabama Huntsville	А	W, 75-70
1/10	* Tennessee Tech	Α	L, 62-70
1/13	* Morehead State	Η	L, 66-70
1/15	* Eastern Kentucky	Η	L, 54-70
1/17	Alabama	Α	L, 68-104
1/22	* Murray State	Α	L, 70-99
1/24	* Southeast Missouri	Α	L, 63-86
1/26	Evansville	Η	L, 69-87
1/31	* Middle Tennessee	Α	L, 60-66
2/2	* Tennessee State	Α	L, 79-94
2/5	* Austin Peay	Η	L, 64-79
2/7	* Tennessee Tech	Η	W, 95-86
2/9	* Tennessee State	Η	L, 80-93
2/16	* Austin Peay	Α	L, 80-93
2/19	* Morehead State	ΑI	L (OT), 98-101
2/21	* Eastern Kentucky	А	L, 75-97
2/26	* Southeast Missouri	Η	W, 102-87
2/28	* Murray State	Η	L, 77-80
3/2	Evansville	А	L, 56-75
# - Figh	ting Illini Classic		
* - Ohio Valley Conference Game			

1994-95				
Coach: Cal Luther				
Reco	Record: 7-20/Ohio Valley Conference: 5-11			
Date	Opponent	H/A	Result	
11/26	Kentucky	Α	L, 50-124	
11/28	San Francisco State	Η	W, 86-62	
12/1	Arkansas State	Η	L, 65-76	
12/3	Eastern Illinois	Α	L, 52-75	
12/5	Va. Commonwealth	Η	L, 60-67	
12/9	# Marshall	Α	L, 84-92	
12/10	# Cincinnati	Α	L, 56-110	
12/13	Arkansas State	Α	L, 72-77	
12/31	Evansville	Α	L, 41-83	
1/3	* Middle Tennessee	Α	W, 66-64	
1/7	* Tennessee State	Α	L, 66-78	
1/9	* Tennessee Tech	Η	L, 80-81	
1/14	Oral Roberts	Η	W, 83-70	

1/01	* Marman Chata	н	MI 02 70	
1/21	* Murray State		W, 83-70	
1/23	* Southeast Missouri	Н	L, 59-61	
1/26	* Morehead State	А	L, 70-78	
1/28	* Eastern Kentucky	Α	L, 78-92	
1/30	* Middle Tennessee	Η	L, 76-69	
2/2	Eastern Illinois	Η	L, 50-63	
2/4	* Austin Peay	Α	L, 59-74	
2/6	* Tennessee Tech	Α	L, 59-74	
2/8	* Tennessee State	Η	L, 74-87	
2/16	* Austin Peay	Η	W, 64-55	
2/18	* Eastern Kentucky	Η	W, 85-79	
2/20	* Morehead State	Η	W, 71-64	
2/25	* Southeast Missouri	Α	L, 66-75	
2/27	* Murray State	Α	L, 75-107	
# - Bearcat Classic - Cincinnati, Ohio				
* - Ohi	o Valley Conference Gan	ne		
	-			

## 1995-96 Coach: Cal Luther Record: 13-14/Ohio Valley Conference: 9-7

Date	Opponent	H/A	Result
11/24	Virginia	Α	L, 65-84
11/25	Radford	Α	L, 77-92
11/27	Covenant College	Η	W,88-65
12/1	# SW Missouri State	Α	L, 71-105
12/2	# Idaho State	Α	L, 72-89
12/4	Lyon College	Η	W, 83-65
12/7	Georgia State	Η	W, 90-68
12/9	Tennessee Temple	Η	W, 77-48
12/16	LSU	Α	L, 74-93
1/6	* Tennessee Tech	Α	W, 78-74
1/8	* Tennessee State	Α	L, 78-83
1/11	* Southeast Missouri	Α	L, 61-71
1/13	* Morehead State	Η	W, 74-62
1/15	* Eastern Kentucky	Η	L, 59-60
1/20	* Murray State	Η	L, 68-80
1/27	* Middle Tennessee	Α	L, 68-81
1/29	* Austin Peay	Α	W, 91-83
2/3	* Tennessee State	Η	W, 71-67
2/5	* Tennessee Tech	Η	W, 75-71
2/8	* Southeast Missouri	Η	W, 79-59
2/10	* Eastern Kentucky	Α	L, 74-77
2/12	* Morehead State	Α	W, 77-67
2/17	* Murray State	Α	L, 81-87
2/21	Saint Louis	Α	L, 65-91
2/24	* Austin Peay	Η	W, 67-64
2/26	* Middle Tennessee	Η	W, 91-83
3/2	Oral Roberts	Α	L, 69-85
# - Sout	thwest Missouri Classic		
* - Ohio	Valley Conference Ca	mo	

\* - Ohio Valley Conference Game

Record: 11-16/Ohio Valley Conference: 8-1DateOpponentH/AResult11/22NorthwesternAL, 55-6111/24Cumberland (Tenn.)HW, 70-68	1996-97 Coach: Cal Luther Beard: 11 16(Ohio Valley Conference: 8 10			
11/22 Northwestern A L, 55-61	U			
,, ,,				
	3			
11/26 Radford H L, 59-82				
11/29 Western Kentucky A L, 56-73				
12/1 Evansville H L, 58-62				
12/3 Lyon College H W, 87-68	3			
12/5 # Iowa State A L, 36-57				
12/6 # Stephen F. Austin A W, 83-68	3			
2/16 Purdue A L, 45-75				
1/6 * Murray State H L, 68-80				
1/9 * Southeast Missouri A L (OT), 72-	82			
1/11 * Tennessee State H W, 65-54	Ł			
1/13 * Austin Peay H L, 52-64				
1/16 * Tennessee Tech A L, 59-70				
1/18 * Morehead State A L, 62-72				

1/20	* Eastern Kentucky	Α	W, 70-55	
1/25	* Tennessee Tech	Η	L (OT), 62-64	
1/27	* Middle Tennessee	Η	W, 61-59	
1/30	* Eastern Illinois	Α	W, 71-68	
2/1	* Murray State	Α	L, 69-88	
2/8	* Austin Peay	Α	L, 75-92	
2/10	* Tennessee State	Α	L (2OT), 84-86	
2/13	* Eastern Illinois	Η	W, 83-53	
2/15	* Eastern Kentucky	Η	W, 77-66	
2/17	* Morehead State	Η	W, 100-85	
2/20	* Southeast Missouri	Η	W, 92-62	
2/22	* Middle Tennessee	Α	L, 71-96	
# - Cyclone Challenge - Ames, Iowa				
* - Oĥi	o Valley Conference Gar	ne		

### 1997-98 Coach: Cal Luther

Coach: Cal Luther				
Record: 7-20/Ohio Valley Conference: 5-13				
Date	Opponent	H/A	<u>Result</u>	
11/21	Virginia Tech	Α	L, 55-71	
11/22	Va. Commonwealth	Α	L, 42-69	
11/26	Vanderbilt	Α	L, 57-87	
12/1	Lyon College	Η	W, 84-56	
12/4	* Morehead State	Η	W, 77-66	
12/6	* Eastern Kentucky	Η	W, 67-64	
12/12	# Purdue	Α	L, 56-87	
12/13	# Idaho State	Α	L, 50-63	
12/20	Mississippi State	Α	L, 60-80	
12/31	Evansville	Α	L, 64-78	
1/3	* Tennessee Tech	Α	W, 82-69	
1/5	* Middle Tennessee	Α	L, 46-66	
1/10	* Murray State	Η	L, 56-67	
1/13	* Morehead State		W (OT), 68-66	
1/15	* Southeast Missouri	Η	W (2OT), 91-82	
1/17	* Eastern Illinois		L (OT), 65-70	
1/22	* Tennessee State	Α	L, 70-74	
1/24	* Austin Peay	Α	L, 51-85	
1/26	Western Kentucky	Η	W, 70-67	
1/29	* Tennessee Tech	Η	L, 63-65	
1/31	* Middle Tennessee	Η	L, 54-78	
2/3	* Eastern Kentucky	Α	L, 77-83	
2/7	* Murray State	Α	L, 66-94	
2/12	* Southeast Missouri	Α	L, 61-87	
2/14	* Eastern Illinois	Α	L, 83-95	
2/19	* Tennessee State	Η	L, 53-68	
2/21	* Austin Peay	Η	L, 41-65	
* - Ohio	Valley Conference Ga	me		
# - Boile	ermaker Invitational			

## 1998-99 b: Cal Luth

0

Coach: Cal Luther				
Record: 8-18/Ohio Valley Conference: 5-13				
Opponent	H/A	Result		
Lyon	Η	W, 74-56		
Evansville	Η	L, 70-83		
Bradley	А	L, 47-68		
Illinois	А	L, 35-71		
Mississippi State	Ν	L, 67-85		
Bethel	Η	W, 78-53		
* Eastern Kentucky	А	W, 74-63		
* Morehead State	А	L, 64-74		
Ohio State	Α	L, 56-92		
* Middle Tennessee	Н	L, 50-56		
* Tennessee Tech	Η	L, 46-56		
* Murray State	Α	L, 58-87		
* Eastern Kentucky	Η	L, 60-64		
* Eastern Illinois	Α	W, 83-75		
* Southeast Missouri	А	L, 75-84		
* Austin Peay	Η	W, 70-69		
* Tennessee State	Η	L, 56-67		
	rd: 8-18/Ohio Valley ( Opponent Lyon Evansville Bradley Illinois Mississippi State Bethel * Eastern Kentucky * Morehead State Ohio State * Middle Tennessee * Tennessee Tech * Middle Tennessee * Tennessee Tech * Murray State * Eastern Kentucky * Eastern Kentucky * Eastern Illinois * Southeast Missouri * Austin Peay	rd: 8-18/Ohio Valley ConferOpponentH/ALyonHEvansvilleHBradleyAIllinoisAMississippi StateNBethelH* Eastern KentuckyA* Morehead StateAOhio StateA* Middle TennesseeH* Tennessee TechH* Murray StateA* Eastern KentuckyH* Eastern KentuckyH* Southeast MissouriA* Austin PeayH		

## 2015-16 UT MARTIN MEA'S BASKETBALL

1/28\* Middle Tennessee L.78-80 А 1/30 L, 59-75 \* Tennessee Tech А 2/2 \* Morehead State Η L, 69-85 2/6 \* Murray State Η Ŵ, 74-73 W, 67-64 2/8 Brescia Η 2/11 \* Eastern Illinois Η W, 87-81 2/13 \* Southeast Missouri Η L, 49-60 L, 63-77 2/18\* Austin Peav А \* Tennessee State 2/20 А L, 57-66 \* - Ohio Valley Conference Game

### 1999-2000 **Coach: Bret Campbell**

## Record: 10-19/Ohio Valley Conference: 7-11

Date	Opponent	H/A	Result
11/19	# Ĥawaii	А	L, 68-84
11/21	# Jackson State	Ν	L, 48-63
11/27	Vanderbilt	А	L, 64-87
11/29	Christian Brothers	Η	W, 82-66
12/2	Bethel	Η	W, 59-47
12/11	* Austin Peay	А	L, 53-64
12/14	LSU	А	L, 45-73
12/16	Evansville	А	L, 51-87
12/21	Alabama-Birmingham	А	L, 84-91
12/30	Southern Illinois	А	L, 48-69
1/3	Butler	Η	W, 64-62
1/8	* Murray State	Η	L, 79-94
1/13	* Southeast Missouri	Η	W, 75-66
1/15	* Eastern Illinois	Η	W, 74-65
1/18	* Tennessee State	Η	W, 75-59
1/20	* Morehead State	Α	W, 79-62
1/22	* Eastern Kentucky	Α	W, 82-74
1/27	* Tennessee Tech	Η	L, 74-82
1/29	* Middle Tennessee	Η	L, 63-71
2/5	* Murray State	Α	L, 72-90
2/8	* Austin Peay	Н	L, 58-81
2/10	* Southeast Missouri	Α	L, 68-80
2/12	* Eastern Illinois	Α	L, 75-82
2/17	* Morehead State	Н	W, 69-68
2/19	* Eastern Kentucky	Н	W, 82-75
2/21	* Tennessee State	Α	L, 71-74
2/24	* Tennessee Tech	Α	L, 65-81
2/26	* Middle Tennessee	Α	L, 78-96
2/29	\$ Southeast Missouri	Α	L, 74-76
	vaii Voice Stream		
* - Ohio	Valley Conference Ga	ne	

\$ - OVC Tournament

### 2000-01 **Coach: Bret Campbell** Record: 10-18/Ohio Valley Conference: 5-11

Date	Opponent	H/A	Result
11/20	Bethel	Η	W, 121-65
11/25	Centenary	Η	W, 69-56
11/29	Memphis	Α	L, 49-81
12/4	Webster	Η	W, 66-60
12/9	Illinois State	Α	L, 60-77
12/18	Butler	Α	L, 48-77
12/21	Alabama A&M	Η	W, 92-88
12/29	Miami	Α	L, 54-70
1/2	Centenary	Α	L, 66-78
1/6	* Murray State	Α	L, 69-76
1/11	* Eastern Illinois	Α	L, 68-80
1/13	* Southeast Missouri	Α	L, 49-60
1/15	* Austin Peay	Η	W, 76-74
1/18	* Eastern Kentucky	Η	W, 71-60
1/20	* Morehead State	Η	L, 61-63
1/25	* Tennessee State	Η	L, 76-93
1/27	* Tennessee Tech	Α	L, 84-92
1/29	Saint Mary's	Η	W, 112-64

2/1	Alabama A&M	А	L, 69-72
2/1	Alabama AœM	A	
2/3	* Murray State	Н	W, 80-73
2/6	* Tennessee State	А	W, 93-77
2/8	* Eastern Illinois	Η	W, 85-71
2/10	* Southeast Missouri	Η	L, 73-81
2/15	* Eastern Kentucky	Α	L, 62-75
2/17	* Morehead State	Α	L, 77-86
2/22	* Austin Peay	Α	L, 74-90
2/24	* Tennessee Tech	Η	L, 59-66
2/27	\$ Tennessee Tech	Α	L, 58-69
* - Ohi	o Valley Conference Ga	me	

- Dhio Valley Conterence Game \$ - OVC Tournament

### 2001-02 Coach: Bret Campbell

## Record: 15-14/Ohio Valley Conference: 7-9

Date	Opponent	H/A	Result
11/13	& Missouri	Α	L, 63-89
11/14	& Yale	Α	W, 99-87
11/19	Lipscomb	Η	W, 86-79
11/29	St. Mary's	Η	W, 109-38
12/3	Bethel	Η	W, 81-57
12/6	Middle Tennessee	Α	W, 76-71
12/8	Northern Arizona	Η	W, 54-51
12/16	Ole Miss	Α	L, 72-83
12/21	# Winthrop	Α	L, 60-86
12/22	# W. Virginia State	Α	W, 89-69
12/28	Memphis	Α	L, 58-88
1/3	* Murray State	Α	L, 76-90
1/7	Berry	Η	W, 108-74
1/10	* Austin Peay	Α	W, 71-65
1/12	* Tennessee State	Α	W, 91-79
1/17	* Southeast Missouri	Η	W, 89-73
1/19	* Eastern Illinois	Η	W (OT), 81-79
1/21	* Tennessee Tech	Α	L, 75-83
1/24	* Eastern Kentucky	Α	L (OT), 100-108
1/26	* Morehead State	Α	L, 88-89
1/31	* Austin Peay	Η	L (OT), 68-69
2/2	* Murray State	Η	L, 74-92
2/7	* Tennessee State	Η	W, 84-78
2/9	* Tennessee Tech	Η	L, 68-75
2/14	* Southeast Missouri	Α	L, 51-78
2/16	* Eastern Illinois	Α	W, 68-62
2/21	* Morehead State	Η	L, 72-84
2/23	* Eastern Kentucky	Η	W, 82-77
2/26	\$ Austin Peay	Α	L, 69-72
& - 200	l Guardians Classic		
# - Win	throp Holiday Classic		
* - Ohio	Valley Conference Ga	me	
\$ - OVC	Tournament		

2002-03				
Reco	Coach: Bret Cam ord: 14-14/Ohio Valley			
Date	Opponent		Result	
11/22	Saint Louis	Α	W, 63-58	
11/25	Missouri Valley	Η	W, 77-58	
11/27	Middle Tennessee	А	L, 77-87	
12/5	Union	Η	W, 72-60	
12/7	Lipscomb	A	W (OT), 99-90	
12/14	Bethel	Η	W, 116-57	
12/15	Central Florida	Η	W, 63-58	
12/17	UNLV	Α	L, 78-101	
12/21	Northern Arizona	Α	L, 76-92	
12/30	Tennessee	Α	L, 50-77	
1/6	Concordia	Η	W, 98-68	
1/9	* Austin Peay	Η	W, 66-64	
1/11	* Tennessee State	Η	W, 106-86	
1/16	* Southeast Missouri	Α	W, 88-80	
1/18	* Eastern Illinois	Α	L, 60-68	

1/20	* Tennessee Tech	Н	L, 77-82	
1/23	* Eastern Kentucky	Η	W, 85-75	
1/25	* Morehead State	Η	L, 60-83	
1/27	* Austin Peay	Α	L, 56-64	
2/1	* Murray State	Α	L, 70-89	
2/6	* Tennessee State	Α	W, 95-75	
2/8	* Tennessee Tech	Α	L, 77-87	
2/13	* Southeast Missouri	Η	W, 77-61	
2/15	* Eastern Illinois	Η	L, 84-85	
2/20	* Morehead State	Α	L, 76-104	
2/22	* Eastern Kentucky	Α	W, 78-70	
3/1	* Murray State	Η	L, 59-80	
3/4	\$ Tennessee Tech	Α	L, 62-76	
* - Ohio Valley Conference Game				
\$ - OVC Tournament				

## OVC Tournament

#### 2003-04 **Coach: Bret Campbell** Record: 10-18/Ohio Valley Conference: 5-11 <u>Date</u> Opponent <u>H/A Results</u> 11/17% San Francisco L, 62-73 А W, 96-67 L, 74-90 % Western Illinois 11/18А Mississippi State Central Baptist 11/22 Α 11/24W, 105-78 Η 11/29 Vanderbilt L, 60-94 А 12/3 Memphis L, 64-84 А Mississippi Valley St. Rochester College L, 69-79 12/6Α 12/13Η W, 88-64 12/20Mississippi Valley St. W, 99-70 Η Indiana State Central Florida 12/22 L, 60-87 А 12/30 А L, 68-80 1/2 Portland State H W (OT), 76-65 L, 68-72 1/8\* Eastern Kentucky А \* Morehead State L, 68-70 1/10А L, 85-96 \* Jacksonville State 1/15Η 1/17\* Samford Η L, 45-51 1/20 \* Murray State L, 70-94 А \* Tennessee State W, 78-69 1/22 А W, 72-64 W, 76-74 1/29 \* Morehead State Η 1/31 \* Eastern Kentucky Η L, 78-89 2/5 \* Southeast Missouri А \* Eastern Illinois 2/7 L (OT), 79-83 А 2/12 \* Austin Peay А L, 55-79 2/14\* Tennessee Tech L, 61-64 А \* Murray State 2/17 L, 44-77 H \* Tennessee State 2/21 Η L, 72-81 2/26 \* Eastern Illinois Η W, 77-73 \* Southeast Missouri W, 88-71 2/28 Η % - Guardians Classic \* - Ohio Valley Conference Game

2004-05 Coach: Bret Campbell				
Reco	ord: 6-21/Ohio Valley C	onfer	ence: 3-13	
Date	Opponent	H/A	<u>Result</u>	
11/20	Duke	А	L, 88-46	
11/22	Reinhardt	Η	W, 84-79	
11/27	Illinois State	Α	L, 80-51	
11/29	Bethel	Н	W, 87-46	
12/1	Evansville	Α	L, 81-74	
12/6	Arkansas State	Α	L, 92-65	
12/11	IPFW	Α	W, 63-61	
12/18	Portland State	А	L, 79-66	
12/21	Ole Miss	А	L, 92-64	
12/29	# Birmingham Southerr	ιN	L, 64-53	
12/30	# North Texas	Ν	L, 75-70	
1/6	* Eastern Kentucky	Н	L, 71-67	
1/8	* Morehead State	Н	L, 81-73	
1/13	* Jacksonville State	А	Ŵ, 75-71	
1/15	* Samford	А	L, 62-59	

#### (11) Ξ

L, 96-70 1/18\* Murray State Η \* Tennessee State L, 92-76 1/20 Η 1/27 \* Morehead State Α L, 75-69 1/29 \* Eastern Kentucky А L, 95-71 L, 75-68 2/3 2/5 \* Southeast Missouri Η \* Eastern Illinois H L (OT), 96-91 2/10 \* Austin Peay H L (OT), 67-63 2/12 2/15 W, 59-56 L, 80-56 \* Tennessee Tech Η \* Murray State А \* Tennessee State 2/19 А W, 74-68 2/24 \* Eastern Illinois L, 72-68 А \* Southeast Missouri L, 72-52 2/26 А

# - Chattanooga Tournament\* - Ohio Valley Conference Game

## 2005-06 Coach: Bret Campbell Record:13-15/Ohio Valley Conference: 9-11

Date	Opponent	H/A	Result
11/19	Louisville	А	L, 61-78
11/26	Webster	Η	W, 94-72
12/1	Arkansas State	Η	W (OT), 80-77
12/3	* Southeast Missouri	Η	W, 72-60
12/5	Spalding	Η	W, 79-59
12/10	* Jacksonville State	Η	L, 84-93
12/19	* Morehead State	Α	W, 80-67
12/21	* Eastern Kentucky	А	L, 61-75
12/28	Purdue	Α	L, 54-62
12/30	Illinois	А	L, 46-84
1/2	* Austin Peay	Η	W, 84-75
1/5	* Samford	Η	L, 65-79
1/7	* Tennessee State	Α	L, 82-85
1/12	* Eastern Illinois	Α	L (OT), 70-80
1/14	* Morehead State	Η	W (OT) 71-66
1/19	* Austin Peay	Α	L, 88-96
1/21	* Murray State	Η	L, 73-79
1/26	* Samford	Α	L, 60-67
1/28	* Jacksonville State	Α	L, 80-85
1/30	* Eastern Kentucky	Η	W, 90-83
2/2	* Tennessee Tech	Η	W, 88-78
2/4	* Southeast Missouri	Α	W, 66-55
2/9	* Tennessee State	Α	W, 71-68
2/11	* Eastern Illinois	Η	W, 85-61
2/16	* Tennessee Tech	Α	L, 72-74
2/18	Evansville	Α	W, 69-62
2/25	* Murray State	Α	L, 63-81
2/28	\$ Murray State	Α	L, 52-65
* - Ohio	o Valley Ćonference Ga	me	
\$ - OVC	2 Tournament		

2006-07				
	Coach: Bret Cam	pbell		
Rec	ord: 8-23/Ohio Valley O		ence: 5-15	
Date	Opponent	H/A	Result	
11/10	\$ Ĥigh Point	Α	W, 64-61	
11/11	\$ Cincinnati	А	L, 67-49	
11/12	\$ Howard	А	L, 86-81	
11/16	Southern Miss	А	L, 77-67	
11/20	Arkansas State	Η	L, 68-63	
11/25	Arkansas-Little Rock	А	L, 58-56	
11/29	Evansville	Η	L, 75-57	
12/2	* Southeast Missouri	Α	L, 81-79	
12/5	Freed-Hardeman	Η	W, 70-58	
12/9	* Jacksonville State	Α	W, 70-69	
12/16	Saint Louis	Α	L, 77-53	
12/18	* Morehead State	Η	L, 56-55	
12/20	* Eastern Kentucky	Η	L, 82-69	
12/28	Hawaii	Α	L, 66-53	
1/2	* Austin Peay	Α	L, 74-61	
1/4	* Samford	А	L, 55-41	

1/6 1/11 1/13	* Tennessee State * Eastern Illinois * Morehead State	H H A	W, 73-65 W, 67-43 L, 70-48			
1/18	* Austin Peay	Η	L, 75-60			
1/20	* Murray State	А	L, 78-65			
1/25	* Samford	Η	L, 71-66			
1/27	* Jacksonville State	Η	W, 83-60			
1/29	* Eastern Kentucky	А	L, 94-57			
2/1	* Tennessee Tech	А	L, 82-74			
2/3	* Southeast Missouri	Η	L, 73-69			
2/6	* Tennessee State	Α	W, 76-74			
2/10	* Eastern Illinois	Α	L, 74-59			
2/12	* Tennessee Tech	Η	L, 65-61			
2/17	Saint Peter's	Η	W, 59-58			
2/24	* Murray State	Η	L, 74-52			
\$ - Jim	\$ - Jim Thorpe Association Classic					

\* - Ohio Valley Conference Game

### 2007-08 Coach: Bret Campbell Record: 17-16/Ohio Valley Conference: 11-9

Reco	iu. 17-10/Ollio valley		
Date	Opponent	H/A	Result
11/05	Memphis	Α	L, 71-102
11/06	Maine	Ν	W, 66-62
11/13	Central Baptist	Н	W, 116-74
11/15	Central Arkansas	Н	L, 75-78
11/17	Mississippi State	Α	L, 70-86
11/19	Covenant College	Н	W, 103-77
11/29	Arkansas State	Α	L, 69-71
12/01	Saint Peter's College	Α	W, 78-74
12/8	* Jacksonville State	Н	W, 90-81
12/17	* Morehead State	Α	L, 75-80
12/19	* Eastern Kentucky	Α	L, 51-70
12/22	UNLV	Α	L, 48-74
12/29	Vanderbilt	Α	L, 85-92
1/3	* Austin Peay	Η	L (OT), 85-90
1/5	* Samford	Η	W, 63-49
1/7	* Tennessee State	Α	W, 75-74
1/10	* Eastern Illinois	Α	W, 69-63
1/12	* Morehead State	Η	L, 79-81
1/17	* Austin Peay	Α	L, 71-86
1/19	* Murray State	Η	L, 72-76
1/24	* Samford	Α	W, 61-43
1/26	* Jacksonville State	Α	W, 81-70
1/29	* Eastern Kentucky	Η	L, 60-74
1/31	* Tennessee Tech	Η	L, 100-95
2/2	* Southeast Missouri	Α	W, 90-71
2/7	* Tennessee State	Η	W, 91-80
2/9	* Eastern Illinois	Η	W, 73-62
2/14	* Tennessee Tech	Α	W, 82-79
2/16	* Southeast Missouri	Η	W, 98-85
2/23	Elon	А	W, 81-77
3/1	* Murray State	А	L, 59-98
3/4	#Samford	ΗV	N, (3OT) 101-94
3/7	#Austin Peay	Ν	Ĺ, 77-78
* - Ohio	o Valley Conference ga	me	
# - OV0	C Tournament		

#### 2008-09 Coach: Bret Campbell Record: 22-10/Ohio Valley Conference: 14-4 **OVC CHAMPIONS** H/A Date Opponent **Result** 11/14 Maryville (St. Louis) Η W, 121-56 11/18 Tennessee L, 64-91 11/22 11/25 Ŵ, 82-65 Elon H L, 67-76 Arkansas State 11/28 Southern Cal L, 43-70 A L, 71-80 L, 75-78 12/4\* Morehead State A 12/6 \* Eastern Kentucky

12/15	Middle Tennessee	Α	W, 72-65
12/18	Brescia	Η	W, 97-44
12/27	\$ Florida International	Α	W (OT), 77-76
12/28	\$ Fordham	Ν	W, 82-70
12/31	Central Arkansas	Α	W, 84-65
1/5	* Murray State	Η	W, 75-71
1/8	* Austin Peay	Η	L, 76-85
1/10	* Tennessee State	Η	W, 78-65
1/12	* Southeast Missouri	Α	W, 81-67
1/15	* Tennessee Tech	Α	W, 83-72
1/17	* Jacksonville State	Α	W, 92-73
1/22	* Southeast Missouri	Η	W, 86-73
1/24	* Eastern Illinois	Η	W, 65-51
2/5	* Austin Peay	Α	W (OT), 87-82
2/7	* Tennessee State	Α	Ŵ, 100-73
2/12	* Jacksonville State	Η	W, 99-74
2/14	* Tennessee Tech	Η	W, 71-62
2/18	* Eastern Illinois	А	W, 76-60
2/21	Missouri State	Η	L, 77-79
2/23	* Murray State	А	L, 59-74
2/26	* Eastern Kentucky	Η	Ŵ, 74-55
2/28	* Morehead State	Η	W, 79-65
3/3	# Tennessee Tech	Η	W, 93-75
3/6	# Morehead State	Ν	L, 55-63
3/18	! Auburn	Α	L, 82-87
* - Ohi	o Valley Conference gam	ie	,
\$ - FIU	Holiday Tournament - N	Mia	mi, Fla.
# - OV	C Tournament		
	ional Invitation Tournam	ient	

### 2009-10 **Coach: Jason James**

Record: 4-25/Ohio Valley Conference: 1-17				
Date	Opponent	H/A	Result	
11/14	Southern Illinois	А	L, 63-91	
11/17	Missouri	Α	L, 68-83	
11/20	Harris-Stowe	Н	W, 79-67	
11/25	Arkansas State	Α	L, 66-80	
12/3	* Morehead State	Н	L, 66-74	
12/5	* Eastern Kentucky	Н	L, 74-85	
12/9	Missouri State	Α	L, 51-79	
12/12	Central Arkansas	Н	L, 71-81	
12/19	Evansville	Α	L, 63-84	
12/22	Florida State	Α	L, 68-95	
12/30	Westminster	Н	W, 71-59	
1/4	* Murray State	Α	L, 59-83	
1/7	* Austin Peay	Α	L, 72-90	
1/9	* Tennessee State	А	L, 59-73	
1/14	* Tennessee Tech	Н	L, 63-76	
1/16	* Jacksonville State	Н	L, 63-73	
1/21	* Southeast Missouri	А	L, 63-77	
1/23	* Eastern Illinois	Α	L, 46-60	
1/25	SIU Edwardsville	Н	W, 68-52	
1/30	* Murray State	Н	L, 45-77	
2/4	* Austin Peay	Н	L, 69-74	
2/6	* Tennessee State	Η	L, 68-74	
2/9	* Southeast Missouri	Η	W, 73-70	
2/11	* Jacksonville State	Α	L, 68-80	
2/13	* Tennessee Tech	А	L, 61-70	
2/16	* Eastern Illinois	Η	L, 68-83	
2/20	Ball State	Α	L, 52-68	
2/25	* Eastern Kentucky	Α	L, 60-84	
2/27	* Morehead State	А	L, 63-73	
* - Ohio Valley Conference game				

### 2010-11

-010 11						
Coach: Jason James						
Reco	Record: 12-21/Ohio Valley Conference: 6-12					
Date	Opponent	H/A	Result			
11/12	MacMurray	Н	W, 70-49			

#### **MANATA PAR** 20154 EIK

2012-13

**Coach: Jason James** 

Record: 9-21/Ohio Valley Conference: 5-11

<u>Result</u> L, 68-84 L, 57-80

W, 84-58

L, 65-93

Ŵ, 65-63 L, 86-87

L, 62-86

L, 51-73 L, 62-75

L, 60-65

L, 54-64

L, 62-73 H W (OT), 76-74

L, 48-80 L, 53-90 L, 74-88

L, 56-69

W, 65-62 W, 72-65

L, 65-93 W, 77-68 L, 74-96

L, 68-83 W, 89-79

W, 69-68

L, 58-91

L, 66-73

H L (3OT), 73-77 H W, 92-58 A L, 57-80

H/A

А

А

Η

А Η

А А

А

Η

А

Η

Η

А

А Η

А

А Η

Η Η

Η

A H

А

А

Ν

11/15	Centenary	Н	W, 79-56
11/18	LSU	A	L, 56-79
11/20	Northwestern State	A	L, 94-103
11/23	Memphis	A	L, 80-102
11/27	Lipscomb	Ĥ	L, 71-90
12/2	* Morehead State	A	L, 49-70
12/4	* Eastern Kentucky	A	L, 69-77
12/8	Central Arkansas	A	W, 73-64
12/11	IPFW	A	L, 61-85
12/19	William Woods	H	W, 87-57
12/21	* Murray State	Н	L, 54-66
12/27	Ohio State	А	L, 40-100
12/29	Tennessee	Α	Ĺ, 62-68
1/3	* Southeast Missouri	Α	L, 75-82
1/8	* Tennessee State	Η	L, 64-67
1/10	* Austin Peay	Η	L, 61-71
1/13	* Tennessee Tech	Α	L (3OT), 105-10
1/15	* Jacksonville State	Α	W, 63-60
1/20	* Southeast Missouri	Η	W, 79-69
1/22	* Eastern Illinois	Η	W, 63-62
1/24	SIU Edwardsville	Α	W, 78-69
1/29	* Murray State	Α	L, 75-92
2/3	* Austin Peay	Α	L, 53-82
2/5	* Tennessee State	Α	L, 47-56
2/10	* Jacksonville State	Η	W, 68-55
2/12	* Tennessee Tech	Η	L, 71-85
2/15	* Eastern Illinois	Α	W, 73-54
2/19	Bradley	Η	L, 75-81
2/24	* Eastern Kentucky	Η	W, 78-70
2/26	* Morehead State	Η	L, 64-77
3/2	# Tennessee State	Ν	W, 68-64
3/3	# Tennessee Tech	Ν	L, 59-83
* - Ohio	o Valley Conference gai	me	

Dhio Valley Conference game # - OVC Tournament

2011-12							
	Coach: Jason James						
Rec	ord: 4-27/Ohio Valley C	onfer	ence: 0-16				
Date	Opponent	H/A	Result				
11/11	Louisville	Α	L, 48-83				
11/13	Ohio	Α	L, 65-74				
11/17	Arkansas State	Α	L, 45-63				
11/19	Rochester	Η	W, 76-59				
11/22	Lamar	Η	L, 69-80				
11/25	Mississippi State	Α	L, 50-76				
11/27	UAB	Α	Ŵ, 59-54				
11/30	Central Arkansas	Η	L, 68-75				
12/3	Ball State	Η	L, 48-71				
12/6	Lipscomb	Α	L, 55-70				
12/10	Middle Tennessee	Α	L, 62-78				
12/13	Bethel	Η	W, 86-83				
12/18	IPFW	Η	L, 76-82				
12/21	* Murray State	Α	L, 54-78				
12/29	* Tennessee State	Α	L, 67-83				
12/31	* Tennessee Tech	Η	L, 62-85				
1/5	* Southeast Missouri	Η	L, 71-73				
1/7	* SIU Edwardsville	Η	L, 65-69				
1/12	* Eastern Illinois	Α	L, 55-68				
1/19	* Eastern Kentucky	ΑL	(OT), 78-86				
1/21	* Morehead State	Α	L, 56-62				
1/26	* Tennessee State	Η	L, 59-72				
1/28	* Austin Peay	Α	L, 73-92				
2/2	* Jacksonville State	Η	L, 74-85				
2/4	* Murray State	Η	L, 58-65				
2/9	* Southeast Missouri	Α	L, 56-86 L, 71-74				
2/11	* Eastern Illinois	Η	L, 71-74				
2/14	Kennesaw State	A V	V (OT), 76-75				
2/18	Southeastern Louisiana	Α	Ľ, 48-64				
2/23	* Austin Peay	Η	L, 67-85				
2/25	* Iacksonville State	А	L. 46-77				

А А

L, 46-77

2/14Kellicouv curc2/18Southeastern LouisianaA2/23\* Austin PeayH2/25\* Jacksonville StateA\* - Ohio Valley Conference game

0,-11	11/14	1 OILDOILLC
73-64	11/16	Arkansas State
61-85	11/20	Lyon College
87-57	11/24	Bradley
54-66	11/29	Memphis
40-100	12/1	Kennesaw State
62-68	12/5	Central Arkansas
75-82	12/8	Lipscomb
64-67	12/15	Saint Louis
61-71	12/19	Samford
Г), 105-109	12/29	* Southeast Missouri
63-60	12/31	* Jacksonville State
79-69	1/3	* Murray State
63-62	1/5	* Austin Peay
78-69	1/10	* Tennessee State
75-92	1/12	* Belmont
53-82	1/19	* Morehead State
47-56	1/24	* Eastern Illinois
68-55	1/26	* SIU Edwardsville
71-85	1/31	* Eastern Kentucky
73-54	2/7	* Eastern Illinois
75-81	2/9	* SIU Edwardsville
78-70	2/16	* Southeast Missouri
64-77	2/21	* Tennessee Tech
68-64	2/23	Longwood
59-83	2/28	* Murray State

Date 11/9

11/11

11/14

Opponent

Cincinnati

Fontbonne

Arkansas-Little Rock

3/6 # Morehead State \* - Ohio Valley Conference game

\* Austin Peay

\_

3/2

# - OVC Tournament

## 2013-14

Coach: Jason James				
Rec	ord: 8-23/Ohio Valley C	onfei	rence: 3-13	
Date	Opponent	H/A	<u>Result</u>	
11/8	Wyoming	А	L, 60-78	
11/10	Colorado	А	L, 65-91	
11/13	Arkansas State	А	L, 62-72	
11/15	Rochester College	Н	W, 79-64	
11/17	Florida State	А	L, 61-89	
11/20	Kansas City	Η	L, 67-79	
11/22	Jackson State	Η	L, 64-68	
11/25	Lipscomb	Η	L, 84-95	
11/27	Bethel	Η	Ŵ, 95-82	
11/30	UNLV	А	L, 55-85	
12/4	Samford	А	Ŵ, 89-73	
12/7	Northern Kentucky	Η	W, 79-66	
12/16	Presbyterian	А	W, 73-70	
12/19	Arkansas	А	L, 56-102	
12/21	Southeastern Louisiana	Η	L, 76-80	
12/30	* Jacksonville State	А	L, 65-70	
1/2	* Austin Peay	А	L, 68-81	
1/5	* Murray State	А	L, 77-91	
1/11	* Belmont	Η	L, 72-87	
1/13	* Tennessee State	Η	W, 100-81	
1/18	* Morehead State	А	L, 75-82	
1/23	* Eastern Illinois	Η	W, 84-77	
1/25	* SIU Edwardsville	Η	L, 82-87	
1/30	* Eastern Kentucky	А	L, 66-89	
2/6	* Eastern Illinois	А	L, 79-91	
2/8	* SIU Edwardsville	А	L, 78-84	
2/12	* Southeast Missouri	А	W, 79-70	
2/20	* Tennessee Tech	Н	L, 83-91	
2/22	* Southeast Missouri	Η	L, 74-77	

2/27	* Murray State	Н	L, 72-86
3/1	* Austin Peay	Н	L, 85-88
* - Ohi	io Valley Conference	game	

### 2014-15

	2014-15					
Daga	Coach: Heath Scl					
	rd: 21-13/Ohio Valley					
<u>Date</u> 11/14	Opponent Marguetta	H/A A	<u>Result</u> L, 63-79			
	Marquette Arkansas State	A				
11/17 11/20		H	W, 75-73 W, 115-29			
11/20 11/25	Champion Baptist Bethune-Cookman	A	W, 74-56			
11/23	Nebraska	A	L, 64-75			
12/3	Northern Kentucky	A	U, 04-75 W, 71-56			
12/5	Longwood	A	W, 77-67			
$\frac{12}{15}$	Illinois-Chicago	A	W (OT), 81-78			
12/13 12/17	Illinois State	A	L, 54-64			
12/17	Presbyterian	Ĥ	W, 77-60			
12/20	Butler	A	L, 37-64			
12/22	MdEastern Shore	H	L, 57-64 L, 60-63			
1/1	Crowley's Ridge	H	W, 84-61			
1/1	* Eastern Kentucky	H	L, 58-66			
1/10	* Morehead State	Ĥ	W (OT), 75-72			
1/15	* Tennessee Tech	A	W, 63-60			
1/17	* Jacksonville State	Ĥ	W, 55-52			
1/22	* Belmont	A	L, 67-72			
1/24	* Southeast Missouri	Ĥ	W, 70-53			
1/29	* Eastern Illinois	Ĥ	W, 81-51			
1/31	* Murray State	A	L, 62-65			
2/5	* Austin Peay	A	W, 76-64			
2/7	* SIU Edwardsville	Н	W, 64-59			
2/12	* Southeast Missouri	Α	L, 76-98			
2/14	* Austin Peay	Н	W, 67-61			
2/19	* Eastern Illinois	Α	W (OT), 75-73			
2/21	* SIU Edwardsville	Α	Ì, 68-76			
2/26	* Tennessee State	Α	W, 69-52			
2/28	* Murray State	Η	L, 67-73			
3/5	# Morehead State	Ν	L, 65-76			
3/19	\$ Northwestern State	Α	W, 104-79			
3/21	\$ USC Upstate	Α	W, 60-49			
3/25	\$ Eastern Kentucky	Α	W, 70-69			
3/31	\$ Evansville	Α	L, 66-79			
* - Ohio	o Valley Conference ga	me				
# - OV0	C Tournament					
\$ - Coll	egeInsider.com Postsea	son 7	Tournament			
	0					

77

#### 2015-16 BUBKETBUL SKA IET KK

ALL-TIME SERIES RECORDS

-

**U**Xm

(ALT)

TI

П

78

							and the second	And the Real Property lies of the Real Prope	113 10	
OPPONENT R	ECORD	FIRST MTG	LAST MTG	OPPONENT	RECORD	<b>FIRST MTG</b>	LAST MTG	OPPONENT RECORD	FIRST MTG	LAST MTG
Alabama	0-3	1981-82	1993-94	Illinois-Chicago	1-0	2014-15	2014-15	Paducah JC 8-3	1951-52	1957-58
Alabama A&M	1-1	2000-01	2000-01	Illinois State	0-3	1983-84	2014-15	Parsons Indep. 1-0	1954-55	1954-55
AlaHuntsville	3-0	1986-87	1993-94	IPFW	1-2	2004-05	2011-12	Pilot Oak 1-0	1954-55	1954-55
Alaska-Anchorage	0-2	1990-91	1990-91	IUPUI	2-0	1977-78	1978-79	Portland State 1-1	2003-04	2004-05
Alaska-Fairbanks	1-1	1990-91	1990-91	Indiana State	1-2	1974-75	2003-04	Presbyterian 2-0	2013-14	2014-15
American	0-1	1993-94	1993-94	Iowa State	0-1	1996-97	1996-97	Purdue 0-3	1996-97	2005-06
Anderson	1-0	1979-80	1979-80	Jackson Indep.	1-0	1957-58	1957-58	Quincy 0-1	1988-89	1988-89
Arkansas	0-3	1973-74	2013-14	Jackson State	0-2	1999-00	2013-14	Radford 0-2	1995-96	1996-97
ArkLittle Rock	0-4	1992-93	2012-13	Jacksonville St.	22-38	1971-72	2014-15	Reinhardt 1-0	2004-05	2004-05 1990-91
Arkansas State	6-15 1-0	1962-63 1965-66	2014-15 1965-66	Kansas Kennesaw State	0-2 2-0	1986-87 2011-12	1988-89 2012-13	#Rhodes College 8-6 Rivers Indep. 1-0	1967-68 1953-54	1990-91
Ark. St. Teachers Arkansas Tech	1-0	1964-65	1964-65	Kennett	1-0	1955-56	1955-56	Rivers Indep. 1-0 Rochester College 3-0	2003-04	2013-14
Athens State	1-0	1953-54	1957-58	Kentucky	0-1	1994-95	1994-95	Rust 8-2	1967-68	1990-91
Auburn	0-2	1987-88	2008-09	Kentucky State	0-1	1979-80	1979-80	Rutherford 1-0	1953-54	1953-54
Augustana	0-1	1981-82	1981-82			1964-65	1967-68	Saint Louis 1-3	1995-96	2012-13
	20-57	1959-60	2014-15	King College KyTenn. All-St	ars 1-0	1959-60	1959-60	St. Louis Christian 1-0	1990-91	1990-91
Austin Peay Frosh		1952-53	1952-53	Ky. Wesleyan	1-7	1967-68	1991-92	St. Mary's 3-0	1979-80	2001-02
Austin Peay JV	2-0	1953-54	1953-54	LaGrange	1-0	1969-70	1969-70	Saint Peter's 2-0	2006-07	2007-08
Ball State	0-3	1991-92	2011-12	Lamar	0-1	2011-12	2011-12	St. Xavier (III.) 0-1	1985-86	1985-86
Belmont	20-14	1953-54	2014-15	Lambuth	34-12	1951-52	1991-92	Samford 5-8	1992-93	2013-14
Berry	1-0	2001-02	2001-02	Lane	6-0	1981-82	1990-91	San Diego 0-1	1977-78	1977-78
	31-21	1951-52	2013-14	LeMoyne-Owen		1969-70	1985-86	San Francisco 0-1	2003-04	2003-04
Bethune-Cookman	1-0	2014-15	2014-15	Lincoln Memori		1960-61	1991-92	San Francisco St. 1-0	1994-95	1994-95
Birmingham Southern		1966-67	2004-05	Lindenwood	1-0	1980-81	1980-81	SIU Edwardsville 6-7	1970-71	2014-15
Blackburn	2-0	1979-80	1982-83	Lindsey Wilson	0-1	1991-92	1991-92	SE Missouri 28-46	1962-63	2014-15
Boston Univ.	0-1	1991-92	1991-92	Lipscomb	12-13	1958-59	2013-14	Southeastern La. 4-9	1972-73	2013-14
Bradley	0-4	1973-74	2012-13	Livingston	19-21	1971-72	1990-91	Southern Illinois 0-2	1999-00	2009-10
Brescia	2-0	1998-99	2008-09	Longwood	2-0	2012-13	2014-15	Southern Indiana 4-2	1970-71	1991-92
Butler Cal St Northridge	1-2	1999-00 1977-78	2014-15 1977-78	LSU	0-4 0-2	1988-89 2005-06	2010-11 2011-12	Southern Miss 0-1 Southwest Baptist 2-0	2006-07 1981-82	2006-07 1983-84
Cal. St. Northridge Campbellsville	0-1	1989-90	1989-90	Louisville *Lyon College	16-6	1959-60	2012-13	Southwest Baptist 2-0 Spalding 1-0	2005-06	2005-06
Carson Newman	1-1	1961-62	1969-70	MacMurray	1-0	2010-11	2012-13	Spalding 1-0 Stephen F. Austin 1-1	1982-83	1996-97
Centenary	2-1	2000-01	2010-11	Maine	1-0	2007-08	2007-08	Stetson 1-0	1984-85	1984-85
Central Arkansas	2-4	2007-08	2012-13	Marquette	0-1	2014-15	2014-15	Stewart AF Base 1-0	1954-55	1954-55
Central Baptist	2-0	2003-04	2007-08	Marshall	0-1	1994-95	1994-95	Tennessee 0-4	1993-94	2010-11
Central Florida	1-1	2002-03	2003-04	Martin College	3-1	1951-52	1951-52	Tennessee Doctors 1-0	1958-59	1958-59
Cent. Methodist	2-0	1979-80	1983-84	MdEastern Sho	ore 0-1	2014-15	2014-15	Tennessee State 24-32	1966-67	2014-15
Central Michigan	0-1	1991-92	1991-92	Maryville St. Lo	uis 2-0	1980-81	2008-09	Tennessee Tech 11-36	1968-69	2014-15
Central Missouri	1-0	1981-82	1981-82	Memphis	0-6	2000-01	2012-13	Tennessee Temple 1-1	1980-81	1995-96
Centre	1-0	1987-88	1987-88	Memphis Navy	2-1	1953-54	1954-55	Tenn. Wesleyan 0-5	1959-60	1988-89
Champion Baptist	1-0	2014-15	2014-15	Miami	0-1	2000-01	2000-01	TCU 0-1	1992-93	1992-93
Chapman	0-1	1977-78	1977-78	Middle Tenn.	9-24	1964-65	2011-12	Trenton Indep. 3-0	1955-56	1956-57
Charleston (WV)	1-0	1985-86	1985-86	Middle Tenn. (J	V) 1-0	1955-56	1955-56	Trevecca 1-0	1985-86	1985-86
Chattanooga	1-6	1973-74	1982-83	Miles	1-0	1986-87	1986-87	Troy% 18-23	1971-72	1991-92
	19-20 0-3	1951-52 1994-95	1999-00 2012-13	Milligan	2-0 0-1	1959-60 1992-93	1962-63 1992-93	Tusculum 1-3 UAB 1-1	1964-65 1999-00	1966-67 2011-12
Cincinnati Clarksville Naval	1-0	1955-56	1955-56	Minnesota Mississippi Coll		1992-93	1992-93	UMKC 0-1	2013-14	2011-12 2013-14
Colorado	0-1	2013-14	2013-14	Mississippi Con Mississippi State	e 1-7	1980-81	2011-12	UNLV 0-3	2002-03	2013-14
Columbia College	1-0	1978-79	1978-79	Miss. Valley St.	1-1	2003-04	2003-04	USC 0-3	1991-92	2008-09
Concordia	1-0	2002-03	2002-03	Missouri	0-5	1982-83	2009-10	USC Upstate 1-0	2014-15	2014-15
Covenant	2-0	1995-96	2007-08	Missouri Baptist		1951-52	1985-86	Union 32-21	1954-55	2002-03
Crowley's Ridge	1-0	2014-15	2014-15	Missouri-St. Lou	iis 3-3	1969-70	1975-76	Union Frosh 1-1	1952-53	1952-53
Cumberland (TN)	4-0	1984-85	1996-97	Mo. School of Mir		1956-57	1961-62	Valdosta State 8-10	1982-83	1990-91
Delta State	25-37	1956-57	1990-91	Mo. Southern	0-2	1991-92	1991-92	Vanderbilt 0-5	1993-94	2007-08
Duke	0-1	2004-05	2004-05	Missouri State^	0-3	1995-96	2009-10	Vanderbilt Frosh 2-4	1955-56	1955-56
	20-20	1994-95	2014-15	Missouri Valley	1-0	2002-03	2002-03	Virginia 0-1	1995-96	1995-96
Eastern Kentucky		1991-92	2014-15	Morehead State		1991-92	2014-15	Va. Commonwealth 0-2	1994-95	1997-98
Elon	2-0	2007-08	2008-09	Murray State	4-46	1956-57	2014-15	Virginia Tech 0-1	1997-98	1997-98
Evansville	1-11	1993-94	2014-15	Murray State (JV	/) 3-4	1951-52	1956-57	Webster 2-0	2000-01	2005-06
Florida Int'l	1-0	2008-09	2008-09	Nebraska	0-1	2014-15	2014-15	West Georgia 6-9	1981-82	1990-91
Florida State	0-3 1-0	1984-85 2012-13	2013-14 2012-13	New York State Nicholls State	1-0 5-7	1980-81 1971-72	1980-81 1978-79	West Virginia St. 1-0 Western Illinois 1-0	2001-02 2003-04	2001-02 2003-04
Fontbonne Fordham	1-0 1-0	2012-13 2008-09	2012-13 2008-09	North Alabama	5-7 21-28	1971-72	1978-79 1990-91	Western Kentucky 1-2	2003-04 1991-92	2003-04 1997-98
Fort Campbell	1-0 3-0	1975-76	2008-09 1978-79	North Central	21-28 1-0	1960-61	1990-91 1980-81	Westminster 3-0	1991-92 1978-79	2009-10
Freed-Hardeman	22-4	1951-52	2006-07	North Dakota	1-0	1979-80	1980-81	William Penn 1-0	1982-83	1982-83
Georgia State	1-2	1992-93	1995-96	North Dakota St	. 0-2	1978-79	1979-80	William Woods 1-0	2010-11	2010-11
Grace	1-0	1985-86	1985-86	North Texas	0-1	2004-05	2004-05	Williams Baptist 0-1	1991-92	1991-92
Grambling	1-0	1991-92	1991-92	NE Miss. JC	1-0	1953-54	1953-54	Winthrop 0-1	2001-02	2001-02
Grand Valley St.	0-1	1985-86	1985-86	Northern Arizor	na 1-1	2001-02	2002-03	Wofford 0-1	1962-63	1962-63
Harding Acad.	1-1	1960-61	1960-61	Northern Ky.	2-0	2013-14	2014-15	Wyoming 0-1	2013-14	2013-14
Harding College	1-0	1964-65	1964-65	NW Mississippi	1-1	1952-53	1952-53	Yale 1-0	2001-02	2001-02
Harris-Stowe	1-0	2009-10	2009-10	Northwestern	0-1	1996-97	1996-97	64 seasons	All-time reco	rd: 713-925
Hawaii	0-2	1999-00	2006-07	!Northwestern S		1973-74	2014-15		~	
Henderson State	0-1	1988-89	1988-89	Oakland City	5-4	1955-56	1992-93	* Formerly known as Ark		;e
Hendrix College	0-1	1964-65	1964-65	Ohio Ohio Stata	0-1	2011-12	2011-12	# Formerly known as Sou	thwestern	
High Point Houston Bantist	1-0 1-0	2006-07 1992-93	2006-07 1992-93	Ohio State	0-2 0-2	1998-99 2001-02	2010-11 2004-05	^ Formerly known as Sou	uiwest Miss	ouri
Houston Baptist Howard	1-0 0-1	2006-07	2006-07	Ole Miss Olivet	0-2 1-0	1979-80	2004-05 1979-80	! Formerly known as Nor %Formerly known as Tro		ouisidila
Idaho State	0-1	1995-96	1997-98	Oral Roberts	1-0	1979-80	1995-96	, or ormerry known as 110	, suit	
Illinois	0-2	1998-99	2005-06	Otterbein	1-1	1983-84	1983-84			

## 2015-16 UT MARTIN MER'S BASKETBALL

Н

L, 81-67

L, 58-56

А

111

	41.1	
	Alaban Alabama lea	
F	Away: 0	
Data	H/A/N	Result
<u>Date</u> 1981-82		L, 94-64
1981-82	A A	L, 94-04 L, 95-71
1/17/94	A	L, 93-71 L, 104-68
1/1//94	Л	L, 104-00
	Alabama A	1&M
	Series tied	
	Home: 1	
	Away: 0	
Date		Result
12/21/00	Н	W, 92-88
2/1/01	A	L, 72-69
_, _,		_,,
Al	abama-Hu	ntsville
	T Martin le	
	Home: 2	2-0
	Away: 1	-0
Date		Result
12/15/86	Н	W, 72-61
2/29/92	Н	W, 92-87
1/5/94	А	W, 75-70
А	laska-Ancl	horage
Alask	a-Anchorag	ge leads 2-0
	Away: 0	-2
Date	H/A/N	Result
11/16/90	А	L, 83-65
11/17/90	А	L, 77-75
A	laska-Fair	
	Series tied	
	Away: 1	-1
Date	H/A/N	-1 Result
11/19/90	А	L, 96-69
11/20/90	Α	W, 110-101
	America	
А	merican lea	
D (	Away: 0	
Date 12/10/93	<u>H/A/N</u> A	Result L, 99-81
12/10/93	А	L, 99-81
	nderson C	ollege
IT IT	T Martin le	ads 1-0
0	Home: 1	_0
Date		
12/1/79	H	W, 72-67
12/1// )	11	11, 72 07
	Arkans	as
A	rkansas lea	
	Away: 0	
Date	H/A/N	Result
12/5/73		
	А	L, 80-68
12/3/92		L, 80-68 L, 90-69
	А	
12/3/92	A A	L, 90-69
12/3/92 12/19/13	A A	L, 90-69 L, 102-56
12/3/92 12/19/13	A A A	L, 90-69 L, 102-56 <b>tle Rock</b>
12/3/92 12/19/13	A A A kansas-Litt	L, 90-69 L, 102-56 <b>tle Rock</b> Is 4-0
12/3/92 12/19/13	A A A kansas-Litt UALR lead	L, 90-69 L, 102-56 tle Rock ls 4-0 )-1
12/3/92 12/19/13	A A A kansas-Litt UALR lead Home: 0 Away: 0	L, 90-69 L, 102-56 tle Rock ls 4-0 )-1

12/16/92

А

L, 88-58

11/25/06	A	L, 58-56
11/9/12	А	L, 84-68
11/2/12		2,0100
		_
	Arkansas	State
Arka	ansas State	leads 15-6
	Home:	3-5
_	Away: 3	-
Date	H/A/N	
12/29/62	А	W, 78-75
1/28/67	А	L, 96-71
1/30/67	A	L, 77-67
12/2/68	А	W, 76-66
1/28/69	Н	W, 87-69
12/8/69	Н	L, 83-74
1/22/70	А	L, 73-67
12/21/74	A	
		L, 95-73
1/12/76	Н	W, 81-66
12/1/94	Н	L, 76-65
12/13/94	А	L, 77-72
12/6/04	А	L, 92-65
12/1/05	Н	W, 80-77 (OT)
11/20/06	Н	L, 68-63
11/29/07	А	L, 71-69
11/25/08	Н	L, 76-67
11/25/09	A	L, 80-66
11/17/11	А	L, 63-45
11/16/12	Н	L, 77-73 (3OT)
11/13/13	А	L, 72-62
11/17/14	А	W, 75-73
		a Taa ah ana
		e Teachers
	ansas Stat T Martin v	
		wins 1-0
U	T Martin Home:	wins 1-0 1-0
U Date	T Martin Home: <b>H/A/N</b>	wins 1-0 1-0 <u>Result</u>
U	T Martin Home:	wins 1-0 1-0
U Date	T Martin y Home: <u>H/A/N</u> H	wins 1-0 1-0 <u>Result</u> W, 77-70
U <u>Date</u> 1965-66	T Martin Home: <u>H/A/N</u> H Arkansas	wins 1-0 1-0 W, 77-70
U <u>Date</u> 1965-66	T Martin y Home: <u>H/A/N</u> H	wins 1-0 1-0 W, 77-70
U <u>Date</u> 1965-66	T Martin Home: <u>H/A/N</u> H Arkansas T Martin l	wins 1-0 1-0 W, 77-70 T <b>ech</b> eads 1-0
U Date 1965-66 U	T Martin v Home: <u>H/A/N</u> H Arkansas T Martin l Away:	wins 1-0 1-0 W, 77-70 T <b>ech</b> eads 1-0 1-0
U <u>Date</u> 1965-66 U' <u>Date</u>	T Martin v Home: H/A/N H Arkansas T Martin l Away: H/A/N	wins 1-0 1-0 W, 77-70 Tech eads 1-0 1-0 <u>Result</u>
U Date 1965-66 U	T Martin v Home: <u>H/A/N</u> H Arkansas T Martin l Away:	wins 1-0 1-0 W, 77-70 T <b>ech</b> eads 1-0 1-0
U <u>Date</u> 1965-66 U' <u>Date</u>	T Martin y Home: H/A/N H Arkansas T Martin l Away: H/A/N A	wins 1-0 1-0 <b>Result</b> W, 77-70 <b>Tech</b> eads 1-0 1-0 <b>Result</b> W, 97-94
U Date 1965-66 U Date 12/29/64	T Martin y Home: H/A/N H Arkansas T Martin l Away: H/A/N A A	wins 1-0 1-0 <b>Result</b> W, 77-70 <b>Tech</b> eads 1-0 1-0 <b>Result</b> W, 97-94 15
U Date 1965-66 U Date 12/29/64	T Martin y Home: H/A/N H Arkansas T Martin l Away: H/A/N A A Athen Athens lea	wins 1-0 1-0 <b>Result</b> W, 77-70 <b>Tech</b> eads 1-0 1-0 <b>Result</b> W, 97-94 15
U Date 1965-66 U Date 12/29/64	T Martin y Home: H/A/N H Arkansas T Martin l Away: H/A/N A A Athen Athens lea	wins 1-0 1-0 <b>Result</b> W, 77-70 <b>Tech</b> eads 1-0 1-0 <b>Result</b> W, 97-94 ns ds 2-1
U Date 1965-66 U Date 12/29/64	T Martin y Home: H/A/N H Arkansas T Martin l Away: H/A/N A Athen Athens lea H/A/N	wins 1-0 1-0 <b>Result</b> W, 77-70 <b>Tech</b> eads 1-0 1-0 <b>Result</b> W, 97-94 <b>Is</b> ds 2-1 <b>Result</b>
U Date 1965-66 U Date 12/29/64 Date 1953-54	T Martin y Home: H/A/N H Arkansas T Martin l Away: H/A/N A Athen Athens lea H/A/N N/A	wins 1-0 1-0 <b>Result</b> W, 77-70 <b>Tech</b> eads 1-0 1-0 <b>Result</b> W, 97-94 <b>Is</b> ds 2-1 <b>Result</b> W, 92-49
U Date 1965-66 U Date 12/29/64 <u>Date</u> 1953-54 1956-57	T Martin y Home: H/A/N H Arkansas T Martin l Away: H/A/N A Athen Athens lea H/A/N N/A N/A	wins 1-0 1-0 <b>Result</b> W, 77-70 <b>Tech</b> eads 1-0 1-0 <b>Result</b> W, 97-94 <b>Is</b> dds 2-1 <b>Result</b> W, 92-49 L, 72-52
U Date 1965-66 U Date 12/29/64 Date 1953-54	T Martin y Home: H/A/N H Arkansas T Martin l Away: H/A/N A Athen Athens lea H/A/N N/A	wins 1-0 1-0 <b>Result</b> W, 77-70 <b>Tech</b> eads 1-0 1-0 <b>Result</b> W, 97-94 <b>Is</b> ds 2-1 <b>Result</b> W, 92-49
U Date 1965-66 U Date 12/29/64 <u>Date</u> 1953-54 1956-57	T Martin y Home: H/A/N H Arkansas T Martin l Away: H/A/N A Athen Athens lea H/A/N N/A N/A	wins 1-0 1-0 <b>Result</b> W, 77-70 <b>Tech</b> eads 1-0 1-0 <b>Result</b> W, 97-94 <b>Is</b> dds 2-1 <b>Result</b> W, 92-49 L, 72-52
U Date 1965-66 U Date 12/29/64 <u>Date</u> 1953-54 1956-57	T Martin y Home: H/A/N H Arkansas T Martin l Away: H/A/N A Athen Athens lea H/A/N N/A N/A	wins 1-0 1-0 <b>Result</b> W, 77-70 <b>Tech</b> eads 1-0 1-0 <b>Result</b> W, 97-94 <b>Is</b> dds 2-1 <b>Result</b> W, 92-49 L, 72-52 L, 84-79
U Date 1965-66 U Date 12/29/64 <u>Date</u> 1953-54 1956-57 1957-58	T Martin y Home: H/A/N H Arkansas T Martin I Away: H/A/N A A Athen Athens lea H/A/N N/A N/A N/A	wins 1-0 1-0 <b>Result</b> W, 77-70 <b>Tech</b> eads 1-0 1-0 <b>Result</b> W, 97-94 <b>Is</b> dds 2-1 <b>Result</b> W, 92-49 L, 72-52 L, 84-79 <b>rn</b>
U Date 1965-66 U Date 12/29/64 <u>Date</u> 1953-54 1956-57 1957-58	T Martin y Home: H/A/N H Arkansas T Martin I Away: H/A/N A Athens lea H/A/N N/A N/A N/A N/A N/A Auburn lea	wins 1-0 1-0 <b>Result</b> W, 77-70 <b>Tech</b> eads 1-0 1-0 <b>Result</b> W, 97-94 <b>Is</b> dds 2-1 <b>Result</b> W, 92-49 L, 72-52 L, 84-79 <b>rn</b> ads 2-0
U Date 1965-66 U Date 12/29/64 1953-54 1955-57 1957-58	T Martin y Home: H/A/N H Arkansas T Martin l Away: H/A/N A Athens lea H/A/N N/A N/A N/A N/A N/A N/A Auburn lea Away:	wins 1-0 1-0 <b>Result</b> W, 77-70 <b>Tech</b> eads 1-0 1-0 <b>Result</b> W, 97-94 M, 97-94 <b>Is</b> ds 2-1 <b>Result</b> W, 92-49 L, 72-52 L, 84-79 <b>rn</b> ads 2-0 0-2
U Date 1965-66 U Date 12/29/64 Date 1953-54 1956-57 1957-58	T Martin y Home: H/A/N H Arkansas T Martin I Away: H/A/N A Athens lea H/A/N N/A N/A N/A N/A N/A N/A N/A Auburn lea Away: H/A/N	wins 1-0 1-0 <b>Result</b> W, 77-70 <b>Tech</b> eads 1-0 1-0 <b>Result</b> W, 97-94 Ms ds 2-1 <u>Result</u> W, 92-49 L, 72-52 L, 84-79 <b>rn</b> ads 2-0 0-2 <b>Result</b>
U Date 1965-66 U Date 12/29/64 Date 1953-54 1955-57 1957-58 Date 12/7/87	T Martin y Home: H/A/N H Arkansas T Martin l Away: H/A/N A Athens lea H/A/N N/A N/A N/A N/A N/A N/A Auburn lea Away:	wins 1-0 1-0 <b>Result</b> W, 77-70 <b>Tech</b> eads 1-0 1-0 <b>Result</b> W, 97-94 M, 97-94 <b>Is</b> ds 2-1 <b>Result</b> W, 92-49 L, 72-52 L, 84-79 <b>rn</b> ads 2-0 0-2
U Date 1965-66 U Date 12/29/64 Date 1953-54 1956-57 1957-58	T Martin y Home: H/A/N H Arkansas T Martin I Away: H/A/N A Athens lea H/A/N N/A N/A N/A N/A N/A N/A N/A Auburn lea Away: H/A/N	wins 1-0 1-0 <b>Result</b> W, 77-70 <b>Tech</b> eads 1-0 1-0 <b>Result</b> W, 97-94 Ms ds 2-1 <u>Result</u> W, 92-49 L, 72-52 L, 84-79 <b>rn</b> ads 2-0 0-2 <b>Result</b>
U Date 1965-66 U Date 12/29/64 Date 1953-54 1955-57 1957-58 Date 12/7/87	T Martin y Home: H/A/N H Arkansas T Martin I Away: H/A/N A Athens lea H/A/N N/A N/A N/A N/A N/A N/A N/A Auburn lea Away: 1 H/A/N A	wins 1-0 1-0 <b>Result</b> W, 77-70 <b>Tech</b> eads 1-0 1-0 <b>Result</b> W, 97-94 MS ds 2-1 <b>Result</b> W, 92-49 L, 72-52 L, 84-79 <b>rn</b> ads 2-0 0-2 <b>Result</b> L, 99-77
U Date 1965-66 U Date 12/29/64 Date 1953-54 1955-57 1957-58 Date 12/7/87	T Martin y Home: H/A/N H Arkansas T Martin l Away: H/A/N A Athens lea H/A/N N/A N/A N/A N/A N/A N/A N/A Aubur Auburn lea Away: H/A/N A	wins 1-0 1-0 <b>Result</b> W, 77-70 <b>Tech</b> eads 1-0 1-0 <b>Result</b> W, 97-94 M, 97-94 M, 97-94 I, 72-52 L, 84-79 <b>rn</b> ads 2-0 0-2 <b>Result</b> L, 99-77 L, 87-82
U Date 1965-66 U Date 12/29/64 Date 1953-54 1953-57 1957-58 Date 12/7/87 3/18/09*	T Martin y Home: H/A/N H Arkansas T Martin l Away: H/A/N A Athens lea H/A/N N/A N/A N/A N/A N/A N/A N/A N/A N/A	wins 1-0 1-0 <b>Result</b> W, 77-70 <b>Tech</b> eads 1-0 1-0 <b>Result</b> W, 97-94 M, 97-94 M, 92-49 L, 72-52 L, 84-79 <b>Fn</b> ads 2-0 0-2 <b>Result</b> L, 99-77 L, 87-82 <b>ana</b>
U Date 1965-66 U Date 12/29/64 Date 1953-54 1953-57 1957-58 Date 12/7/87 3/18/09*	T Martin y Home: H/A/N H Arkansas T Martin l Away: H/A/N A Athens lea H/A/N N/A N/A N/A N/A N/A N/A N/A N/A Aubur Auburn lea Away: H/A/N A Auburn lea Away: H/A/N	wins 1-0 1-0 <b>Result</b> W, 77-70 <b>Tech</b> eads 1-0 1-0 <b>Result</b> W, 97-94 <b>NS</b> ds 2-1 <b>Result</b> W, 92-49 L, 72-52 L, 84-79 <b>Fn</b> ads 2-0 0-2 <b>Result</b> L, 99-77 L, 87-82 <b>ana</b> eads 1-0
U Date 1965-66 U Date 12/29/64 Date 1953-54 1953-57 1957-58 Date 12/7/87 3/18/09* Ar	T Martin y Home: H/A/N H Arkansas T Martin I Away: H/A/N A Athens lea H/A/N N/A N/A N/A N/A N/A N/A N/A Auburn lea Away: H/A/N A A A Auburn lea Away: H/A/N A A A A A A A A A A A A A A A A A A	wins 1-0 1-0 <b>Result</b> W, 77-70 <b>Tech</b> eads 1-0 1-0 <b>Result</b> W, 97-94 <b>N</b> dds 2-1 <b>Result</b> W, 92-49 L, 72-52 L, 84-79 <b>rn</b> nds 2-0 0-2 <b>Result</b> L, 99-77 L, 87-82 <b>ana</b> eads 1-0 0-1
U Date 1965-66 U Date 12/29/64 Date 1953-54 1953-57 1957-58 Date 12/7/87 3/18/09* Ar	T Martin y Home: H/A/N H Arkansas T Martin I Away: H/A/N A Athens lea H/A/N N/A N/A N/A N/A N/A N/A N/A Auburn lea Away: H/A/N A A A Auburn lea Away: H/A/N A A A A A A A A A A A A A A A A A A	wins 1-0 1-0 <b>Result</b> W, 77-70 <b>Tech</b> eads 1-0 1-0 <b>Result</b> W, 97-94 <b>NS</b> ds 2-1 <b>Result</b> W, 92-49 L, 72-52 L, 84-79 <b>Fn</b> ads 2-0 0-2 <b>Result</b> L, 99-77 L, 87-82 <b>ana</b> eads 1-0

2/20/93

11/25/06

12/21/81

Н

L, 70-62

	Austin	Dooy	 1/18/07	Н	L, 75-60
A115		eads 57-20	1/3/08	Н	L, 90-85 (OT)
1103	Home: 1		1/17/08	A	L, 86-71
	Away: 6		3/7/08*	N	L, 78-77
	Neutral		1/8/09	Н	L, 85-76
Date	H/A/N		2/5/09	A	W, 87-82 (OT)
1959-60	N/A	L, 75-50	1/7/10	А	L, 90-72
1959-60	N/A	L, 78-75	2/4/10	Н	L, 74-69
12/5/60	А	W, 73-72	1/10/11	Η	L, 71-61
2/11/61	Η	L, 95-86	2/3/11	А	L, 82-53
1960-61*	N/A	L, 82-75	1/28/12	А	L, 92-73
1961-62	А	L, 82-79	2/23/12	Η	L, 85-67
1961-62	Н	L, 80-76	1/5/13	Н	W, 76-74 (OT)
1961-62*	N/A	W, 74-65	3/2/13	A	L, 91-58
1/31/63	Н	W, 82-74	2/2/14	A	L, 81-68
2/7/63	A	L, 74-57	3/1/14	H	L, 88-85
1963-64	A	L, 89-65	2/5/15	A	W, 76-64
2/10/64	H H	L, 82-68 W, 58-48	2/14/15	Η	W, 67-61
12/9/64 1/28/65	A	L, 70-69		Austin Pea	v Erech
1/28/05	A	L, 99-84	P	Series tie	•
1965-66	H	W, 107-86	Date		Result
1/4/67	A	L, 77-66	1952-53	N/A	W, 61-55
1/19/67	H	L, 74-71	1952-53	N/A	L, 76-62
12/5/68	A	L, 76-70	1702 00	- 1/	2,,,,,,,,
1/17/69	Н	L, 68-64	Austi	in Peay Ju	nior Varsity
12/4/68	А	L, 84-64		T Martin l	
12/18/68	Н	L, 95-73	Date	H/A/N	Result
12/3/69	А	L, 118-98	1953-54	N/A	W, 78-48
1/14/70	Η	W, 89-87	1953-54	N/A	W, 78-49
12/5/70	А	L, 97-83			
12/1/71	А	L, 89-76		Ball St	
2/3/72	Η	W, 78-77	E	Ball State le	
12/11/80	А	L, 86-75		Home:	
12/20/86	А	W, 91-87	_	Away:	
12/12/87	Н	L, 65-63	Date	H/A/N	Result
2/18/92	A	L, 71-64	12/6/91	A	L, 88-41
1/23/93	A	W, 74-71	2/20/10	A	L, 68-52
2/13/93 2/5/94	H H	L, 61-59 L, 79-64	12/3/11	Η	L, 71-48
2/3/94 2/16/94	A	L, 79-04 L, 93-80		Belmo	nt
2/10/94 2/4/95	A	L, 93-80 L, 74-59	דינו	Martin le	
2/16/95	H	W, 64-55	01	Home:	
1/29/96	A	W, 91-83		Away: 5	
2/24/96	Н	W, 67-64	Date	H/A/N	Result
1/13/97	Н	L, 64-52	1/14/54	Н	W, 83-81
2/8/97	А	L, 92-75	2/15/54	А	L, 67-60
1/24/98	А	L, 85-51	1957-58	N/A	W, 82-75
2/21/98	Η	L, 65-41	1958-59	N/A	W, 83-61
1/21/99	Η	W, 70-69	1959-60	N/A	W, 72-67
2/18/99	А	L, 77-63	1959-60	N/A	L, 62-60
12/11/99	А	L, 64-53	1/28/61	А	L, 76-74
2/8/00	Н	L, 81-58	2/18/61	Н	W, 87-86
1/15/01	Н	W, 76-74	1961-62	A	W, 84-64
2/22/01	A	L, 90-74	1961-62	Н	W, 68-57
1/10/02	A	L, 71-65	1/21/63	H	W, 83-61
1/31/02	H	L, 69-68 (OT)	2/2/63	A	W, 99-81
2/26/02*	А н	L, 72-69 W 66-64	1/18/64	А н	L, 71-68
1/9/03 1/27/03	H A	W, 66-64 L, 64-56	2/1/64 1/9/65	H H	W, 81-74 L, 61-56
2/12/03	A	L, 04-30 L, 79-55	2/8/65	A	L, 86-72
2/12/04	H	L, 67-63 (OT)	1965-66	A	W, 68-63
1/2/06	Н	W, 84-75	1965-66	H	W, 86-66
1/19/06	A	L, 96-88	12/15/66	A	W, 87-79
1/2/07	A	L, 74-61	2/11/67	Н	W, 78-60
		-	 •		

2015-16 MARS CONSTRA 8111

UXI

1/27/68	Н	W, 85-59
2/10/68	Α	L, 68-62
1/24/69	А	W, 75-68
2/8/69	Η	W, 102-71
1/24/70	Η	W, 119-75
2/7/70	А	L, 79-77
1/16/71	А	L, 71-70
1/30/71	Η	L, 84-80
2/15/71*	А	L, 74-52
12/15/84	Η	W, 105-64
12/10/87	Η	W, 122-98
1/12/13	А	L, 90-53
1/11/14	Η	L, 87-72
1/22/15	А	L, 72-67

	Berry	7			
	UT Martin leads 1-0				
	Home: 1-0				
Date	H/A/N	Result			
1/7/02	Н	W, 108-74			

91

Bethel					
UT Martin leads 31-21					
	Home: 21-7 Away: 6-7				
D (					
Date		Result			
1951-52	N/A	L, 81-47			
1951-52	N/A	L, 70-36			
1952-53	N/A	L, 77-66			
1952-53	N/A	W, 70-65			
1953-54	N/A	L, 79-74			
1953-54	N/A	W, 70-59			
1955-56	N/A	L, 104-102			
1955-56	N/A	W, 86-81			
1958-59	N/A	L, 63-62			
1958-59	N/A	L, 72-62			
1958-59	N/A	W, 83-72			
1961-62	Н	W, 89-74			
1961-62	Н	L, 71-69			
1/24/63	Н	W, 80-70			
2/4/63	А	W, 69-57			
1/27/64	Н	W, 70-54			
2/13/64	А	W, 57-56			
1/14/65	Н	W, 80-76			
1/26/65	A	W, 68-65			
1965-66	Н	W, 75-62			
1965-66	А	W, 83-61			
1/12/67	А	L, 55-53			
2/9/67	Н	W, 66-56			
1/11/68	А	W, 76-75			
2/8/68	Η	L, 79-73			
1/9/69	Н	W, 80-68			
2/6/69	А	L, 112-76			
12/5/69	Α	L, 94-88			
1/10/70	Н	W, 94-92			
2/5/70	А	L, 76-69			
1/9/71	Α	L, 72-66			
2/11/71	Н	L, 97-77			
1/27/72	А	L, 98-81			
2/10/72	Н	L, 88-84			
12/16/72	А	L, 83-76			
2/13/73	Н	L, 79-73			
2/10/75	Н	L, 60-58			
2/9/76	А	W, 79-69			
11/23/81	Н	L, 79-71			

<u>i El f</u> i		) Eh
12/9/82	Н	W, 108-90
11/21/83	Н	W, 84-70
11/19/84	Н	W, 111-75
12/2/85	Н	W, 91-72
12/13/86 11/30/98	H H	W, 101-76 W, 78-53
12/2/99	H	W, 78-55 W, 59-47
11/20/00	Н	W, 121-65
12/3/01	Н	W, 81-57
12/14/02	H	W, 116-57
11/29/04 12/13/11	H H	W, 87-46 W, 86-83
11/27/13	Н	W, 95-82
B	ethune-Co	okman
	Г Martin le	
	Away: 1	-0
Date		Result
11/25/14	А	W, 74-56
Birı	ningham	Southern
Birming		hern leads 2-0
	Away: 0 Neutral:	
Date		Result
12/6/66	A	L, 80-74
12/29/04	Ν	L, 64-53
	Blackbu	ırn
U	Г Martin le	
D (	Home: 2	
Date 1/26/80	<u>H/A/N</u> H	<u>Result</u> W, 78-63
1/4/83	Н	W, 103-84
	Bosto	n
]	Boston lead	
	Away: 0	)-1
Date	H/A/N	
12/14/91	А	L, 67-64
	Bradle	
I	Bradley lea Home: (	
	Away: 0	
Date	H/A/N	
12/1/73	А	L, 99-65
11/21/98	A	L, 68-47
2/19/11	H A	L, 81-75 L, 80-57
11/24/12	А	L, 80-57
T.T	<b>Bresci</b> Г Martin le	
U	Home: 2	
Date	H/A/N	Result
2/8/99	Н	W, 67-64
12/18/08	Н	W, 97-44
	Butle	
	Butler lead Home:	
	Away: 0	
Date	H/A/N	Result
1/3/00	Н	W, 64-62
12/18/00	А	L, 77-48

	BALL SHOP	
12/22/14	А	L, 64-37
12/22/14	11	L, 04-57
0.110		
		lorthridge
		ridge leads 1-0
	Away: 0	-1
Date	H/A/N	-1 Result
12/21/77	A	L, 47-46
12/21///	11	L, 47-40
		.11
	Campbell	
Can	npellsville	leads 1-0
	Home: (	)-1
Date	H/A/N	Result
12/18/89	Н	L, 70-67
		,
C	arean No	
C	arson-Ne	
	Series tied	
	Neutral:	1-0
Date	H/A/N	Result
1961-62*	N/A	L, 63-42
2/19/70*	Ν	W, 92-81
2/17/70	1	11, 72 01
	<b>6</b> (	
	Centena	
UI	Martin le	eads 2-1
	Home: 2	2-0
	Away: 0	-1
Date		Result
11/25/00	Н	W, 69-56
1/2/01	Α	L, 78-66
11/15/10	Н	W, 79-56
С	entral Arl	kansas
		is leads 4-2
Gentia		
	Home: (	
	Away: 2	
Date	H/A/N	Result
11/15/07	Η	L, 78-75
12/31/08	А	W, 84-65
12/12/09	Н	L, 81-71
12/8/10	A	W, 73-64
11/30/11	Н	L, 75-68
12/5/12	A	L, 87-86
(	Central Ba	aptist
	' Martin le	
	Home: 2	
Data		
Date		Result
11/24/03	Н	W, 105-78
11/13/07	Н	W, 116-74
(	Central Fl	orida
	Series tied	
	Home: 1	
	Away: 0	
Date	H/A/N	
12/15/02	Η	W, 63-58
12/30/03	А	L, 80-68
C	entral Met	hodist
	Martin le	
UI		
	Home: 2	
Date	H/A/N	Result
12/7/79	Η	W, 72-71
11/28/83	Н	W, 98-81
	-	

ALC: NO	B/ B	
C	Central Mic	higan
	al Michigar	
Genti	Away: 0-	
Date	H/A/N	Result
12/13/91	A	L, 97-70
12/13/91	11	L, )/ /0
(	Central Mis	souri
	Γ Martin lea	
1981-82*	H/A/N N/A	W. 46-42
		,
	Centre	
U'	Г Martin lea	
	Home: 1	-0
Date	H/A/N	Result
11/28/87	Н	W, 95-62
C	hampion B	aptist
U'	Г Martin lea	ads 1-0
	Home: 1	
Date	H/A/N	Result
11/20/14	Н	W, 115-29
	Chapma	n
С	hapman lea	
	Away: 0-	-1
Date	H/A/N	Result
12/16/77	А	L, 91-78
	harleston (	
U	Г Martin lea	
_	Home: 1	-0
Date 12/11/85	H/A/N	Result
12/11/85	H \	N, 110-103
	<b>C1</b>	
	Chattano	oga
Ch	attanooga le Home: 1	eads /-1
	Home: 1	-3
Diti	Away: 0-	-4 D14
Date		T 00 02
1/2/74	A H	L, 88-83
1/30/74 11/30/74	A	L, 94-78 L, 108-98
1/18/75	H	L, 108-98 L, 70-69
12/1/75	A	L, 95-69
1/31/76	H	W, 76-70
12/28/81	Н	L, 48-42
1/3/83	A	L, 40-42 L, 81-68
1/5/05	11	1,01 00
C	hristian Br	others
		leads 20-19
511150	Home: 10	
	Away: 3-	
Date	H/A/N	Result
1951-52	N/A	L, 47-43
1951-52	N/A	W, 77-60
1952-53	N/A	W, 60-55
1952-53	N/A	W, 48-47
1953-54	N/A	W, 50-49
1953-54	N/A	W, 69-64
1954-55	N/A	W, 71-37
1954-55	N/A	L 60-57

L, 60-57 L, 66-55

L, 58-50

L, 69-50

N/A

N/A

N/A

N/A

1954-55

1958-59 1958-59

1959-60

#### 2015-1 **MART MERS** BRATE

Sug	1	12/20		100		100		1		
									$I \times$	
	<b>=</b> 1		= 1	<b>=</b> 1				▛▖▼▖		
100						BV/L	1001		100	

1/21/84

Η

W, 61-60

1050 (0	NT/A	T 71 40
1959-60	N/A	L, 71-48
1/4/65	Α	W, 91-82
2/3/65	А	L, 84-74
1965-66	Η	L, 84-82
1965-66	Н	W, 75-63
1/14/67	А	L, 58-55
2/2/67	Н	W, 77-70
1/6/68	Α	L, 73-68
1/25/68	Η	L, 73-70
1/4/69	Н	W, 86-65
2/1/69	А	W, 81-77
1/7/70	Η	W, 78-51
1/31/70	Н	L, 67-66
1/6/71	А	L, 68-66
1/23/71	Н	L, 70-65
12/18/71	Α	L, 73-62
1/13/72	Н	L, 72-64
2/17/72	Н	W, 77-69
12/19/73	Н	W, 74-69
12/18/74	Α	L, 75-71
12/9/75	А	W, 64-53
1/3/76	Н	W, 74-58
11/26/86	Н	W, 83-80
11/21/88	Н	L, 94-79
11/20/89	Η	W, 90-54
11/27/90	Н	L, 78-76
12/4/91	Н	L, 82-80
11/29/99	Η	W, 82-66
	Cincinn	ati
Ci	ncinnati le	ads 3-0
	Away: 0	-3
_	•	
	H/A/N	
Date 12/10/94	H/A/N A	
12/10/94	А	L, 110-56
12/10/94 11/11/06	A A	L, 110-56 L, 67-49
12/10/94	А	L, 110-56
12/10/94 11/11/06	A A	L, 110-56 L, 67-49
12/10/94 11/11/06 11/11/12	A A A	L, 110-56 L, 67-49 L, 80-57
12/10/94 11/11/06 11/11/12	A A A Clarksville	L, 110-56 L, 67-49 L, 80-57 Naval
12/10/94 11/11/06 11/11/12	A A A	L, 110-56 L, 67-49 L, 80-57 Naval
12/10/94 11/11/06 11/11/12 UT	Α Α Α C <b>larksville</b> Γ Martin le	L, 110-56 L, 67-49 L, 80-57 <b>Naval</b> ads 1-0
12/10/94 11/11/06 11/11/12 UT Date	A A A Clarksville I Martin le H/A/N	L, 110-56 L, 67-49 L, 80-57 Naval eads 1-0 <u>Result</u>
12/10/94 11/11/06 11/11/12 UT	Α Α Α C <b>larksville</b> Γ Martin le	L, 110-56 L, 67-49 L, 80-57 <b>Naval</b> ads 1-0
12/10/94 11/11/06 11/11/12 UT Date	Α Α Α C <b>larksville</b> Γ Martin le <u>H/A/N</u> N/A	L, 110-56 L, 67-49 L, 80-57 Naval eads 1-0 <u>Result</u> W, 75-61
12/10/94 11/11/06 11/11/12 UT Date	A A A Clarksville I Martin le H/A/N	L, 110-56 L, 67-49 L, 80-57 Naval eads 1-0 <u>Result</u> W, 75-61
12/10/94 11/11/06 11/11/12 UT Date 1955-56	A A Clarksville I Martin le <u>H/A/N</u> N/A Colorad	L, 110-56 L, 67-49 L, 80-57 Naval eads 1-0 <u>Result</u> W, 75-61 do
12/10/94 11/11/06 11/11/12 UT Date 1955-56	A A Clarksville I Martin le <u>H/A/N</u> N/A Colorado lea	L, 110-56 L, 67-49 L, 80-57 Maval eads 1-0 <u>Result</u> W, 75-61 do ads 1-0
12/10/94 11/11/06 11/11/12 UT Date 1955-56	A A Clarksville T Martin le <u>H/A/N</u> N/A Colorado lea Away: 0	L, 110-56 L, 67-49 L, 80-57 Maval eads 1-0 <u>Result</u> W, 75-61 do ads 1-0 -1
12/10/94 11/11/06 11/11/12 UT Date 1955-56	A A Clarksville T Martin le <u>H/A/N</u> N/A Colorado lea Away: 0	L, 110-56 L, 67-49 L, 80-57 Maval eads 1-0 <u>Result</u> W, 75-61 do ads 1-0 -1
12/10/94 11/11/06 11/11/12 UT Date 1955-56 C Date	A A Clarksville I Martin le <u>H/A/N</u> N/A Colorado lea Away: 0 H/A/N	L, 110-56 L, 67-49 L, 80-57 Maval eads 1-0 <u>Result</u> W, 75-61 do ads 1-0 -1 <u>Result</u>
12/10/94 11/11/06 11/11/12 UT Date 1955-56	A A Clarksville T Martin le <u>H/A/N</u> N/A Colorado lea Away: 0	L, 110-56 L, 67-49 L, 80-57 Maval eads 1-0 <u>Result</u> W, 75-61 do ads 1-0 -1
12/10/94 11/11/06 11/11/12 UT Date 1955-56 C Date	A A Clarksville I Martin le <u>H/A/N</u> N/A Colorado lea Away: 0 H/A/N	L, 110-56 L, 67-49 L, 80-57 Maval eads 1-0 <u>Result</u> W, 75-61 do ads 1-0 -1 <u>Result</u>
12/10/94 11/11/06 11/11/12 <b>Date</b> 1955-56 C <b>Date</b> 11/10/13	A A A Clarksville T Martin le <u>H/A/N</u> N/A Colorado lorado lea Away: 0 <u>H/A/N</u> A	L, 110-56 L, 67-49 L, 80-57 Naval ads 1-0 <u>Result</u> W, 75-61 do ads 1-0 -1 <u>Result</u> L, 91-65
12/10/94 11/11/06 11/11/12 <b>Date</b> 1955-56 C <b>Date</b> 11/10/13 C	A A A Clarksville T Martin le <u>H/A/N</u> N/A Colorado olorado lea Away: 0 <u>H/A/N</u> A	L, 110-56 L, 67-49 L, 80-57 Naval eads 1-0 $\underline{Result}$ W, 75-61 do ads 1-0 -1 $\underline{Result}$ L, 91-65 College
12/10/94 11/11/06 11/11/12 <b>Date</b> 1955-56 C <b>Date</b> 11/10/13 C	A A A Clarksville T Martin le <u>H/A/N</u> N/A Colorado lorado lea Away: 0 <u>H/A/N</u> A	L, 110-56 L, 67-49 L, 80-57 Naval eads 1-0 $\underline{Result}$ W, 75-61 do ads 1-0 -1 $\underline{Result}$ L, 91-65 College
12/10/94 11/11/06 11/11/12 <b>Date</b> 1955-56 C <b>Date</b> 11/10/13 C	A A A Clarksville T Martin le <u>H/A/N</u> N/A Colorado olorado lea Away: 0 <u>H/A/N</u> A	L, 110-56 L, 67-49 L, 80-57 Naval eads 1-0 $\underline{Result}$ W, 75-61 do ads 1-0 -1 $\underline{Result}$ L, 91-65 College eads 1-0
12/10/94 11/11/06 11/11/12 <b>C</b> UT Date 1955-56 C Date 11/10/13 C UT	A A A Clarksville I Martin le H/A/N N/A Colorado lea Away: 0 H/A/N A olumbia C I Martin le Home: 1	L, 110-56 L, 67-49 L, 80-57 Naval eads 1-0 $\underline{Result}$ W, 75-61 do eds 1-0 -1 $\underline{Result}$ L, 91-65 College eads 1-0 L-0
12/10/94 11/11/06 11/11/12 <b>C</b> UT Date 1955-56 C Date 11/10/13 C UT Date	A A A Clarksville I Martin le H/A/N N/A Colorado lea Olorado lea Away: 0 H/A/N A olumbia C I Martin le Home: 1 H/A/N	L, 110-56 L, 67-49 L, 80-57 Naval eads 1-0 $\underline{Result}$ W, 75-61 do eds 1-0 -1 L, 91-65 College eads 1-0 -0 $\underline{Result}$
12/10/94 11/11/06 11/11/12 <b>C</b> UT Date 1955-56 C Date 11/10/13 C UT	A A A Clarksville I Martin le H/A/N N/A Colorado lea Away: 0 H/A/N A olumbia C I Martin le Home: 1	L, 110-56 L, 67-49 L, 80-57 Naval eads 1-0 $\underline{Result}$ W, 75-61 do eds 1-0 -1 $\underline{Result}$ L, 91-65 College eads 1-0 L-0
12/10/94 11/11/06 11/11/12 <b>C</b> UT Date 1955-56 C Date 11/10/13 C UT Date	A A A Clarksville I Martin le H/A/N N/A Colorado lea Olorado lea Away: 0 H/A/N A olumbia C I Martin le Home: 1 H/A/N	L, 110-56 L, 67-49 L, 80-57 Naval eads 1-0 $\underline{Result}$ W, 75-61 do eds 1-0 -1 L, 91-65 College eads 1-0 -0 $\underline{Result}$
12/10/94 11/11/06 11/11/12 <b>C</b> UT Date 1955-56 C Date 11/10/13 C UT Date	A A A Clarksville I Martin le <u>H/A/N</u> N/A Colorado lea Away: 0 <u>H/A/N</u> A olumbia C I Martin le Home: 1 <u>H/A/N</u> H	L, 110-56 L, 67-49 L, 80-57 Naval eads 1-0 $\underline{Result}$ W, 75-61 do ads 1-0 -1 L, 91-65 College eads 1-0 L-0 $\underline{Result}$ W, 77-60
12/10/94 11/11/06 11/11/12 <b>Date</b> 1955-56 C <b>Date</b> 11/10/13 <b>C</b> UT <b>Date</b> 2/19/79	A A A Clarksville I Martin le H/A/N N/A Colorado lea Away: 0 H/A/N A olumbia C I Martin le Home: 1 H/A/N H Concord	L, 110-56 L, 67-49 L, 80-57 Naval eads 1-0 $\underline{Result}$ W, 75-61 do $\frac{Result}{L}$ L, 91-65 College eads 1-0 1-0 $\frac{Result}{V}$ W, 77-60
12/10/94 11/11/06 11/11/12 <b>Date</b> 1955-56 C <b>Date</b> 11/10/13 <b>C</b> UT <b>Date</b> 2/19/79	A A A Clarksville I Martin le <u>H/A/N</u> N/A Colorado lea Away: 0 <u>H/A/N</u> A olumbia C I Martin le Home: 1 <u>H/A/N</u> H	L, 110-56 L, 67-49 L, 80-57 Naval eads 1-0 $\underline{Result}$ W, 75-61 do $\frac{Result}{L}$ L, 91-65 College eads 1-0 1-0 $\frac{Result}{V}$ W, 77-60
12/10/94 11/11/06 11/11/12 <b>Date</b> 1955-56 C <b>Date</b> 11/10/13 <b>C</b> UT <b>Date</b> 2/19/79	A A A Clarksville I Martin le H/A/N N/A Colorado lea Away: 0 H/A/N A olumbia C I Martin le Home: 1 H/A/N H Concord	L, 110-56 L, 67-49 L, 80-57 Naval eads 1-0 $\underline{Result}$ W, 75-61 do ads 1-0 -1 $\underline{Result}$ L, 91-65 College eads 1-0 $\underline{Result}$ W, 77-60 dia eads 1-0
12/10/94 11/11/06 11/11/12 <b>C</b> UT Date 1955-56 C Date 11/10/13 <b>C</b> UT Date 2/19/79	A A A Clarksville T Martin le <u>H/A/N</u> N/A Colorado lea Away: 0 <u>H/A/N</u> A olumbia C T Martin le Home: 1 <u>H/A/N</u> H Concord T Martin le	L, 110-56 L, 67-49 L, 80-57 Naval eads 1-0 $\underline{Result}$ W, 75-61 do $\frac{1}{10}$ $\underline{Result}$ L, 91-65 College eads 1-0 $\underline{Result}$ W, 77-60 dia $\underline{Result}$ W, 77-60 dia $\underline{Result}$
12/10/94 11/11/06 11/11/12 <b>C</b> UT Date 1955-56 C Date 11/10/13 <b>C</b> UT Date 2/19/79 UT Date	A A A Clarksville T Martin le <u>H/A/N</u> N/A Colorado lea Away: 0 <u>H/A/N</u> A Olumbia C T Martin le Home: 1 <u>H/A/N</u> H Concord T Martin le Home: 1 <u>H/A/N</u>	L, 110-56 L, $67-49$ L, $80-57$ Naval eads 1-0 $\underline{Result}$ W, 75-61 do uds 1-0 -1 $\underline{Result}$ L, 91-65 College eads 1-0 -0 $\underline{Result}$ W, 77-60 dia eads 1-0 -0 $\underline{Result}$
12/10/94 11/11/06 11/11/12 <b>C</b> UT Date 1955-56 C Date 11/10/13 <b>C</b> UT Date 2/19/79	A A A Clarksville T Martin le <u>H/A/N</u> N/A Colorado lea Away: 0 <u>H/A/N</u> A olumbia C T Martin le Home: 1 <u>H/A/N</u> H Concord T Martin le	L, 110-56 L, 67-49 L, 80-57 Naval eads 1-0 $\underline{Result}$ W, 75-61 do $\frac{1}{10}$ $\underline{Result}$ L, 91-65 College eads 1-0 $\underline{Result}$ W, 77-60 dia $\underline{Result}$ W, 77-60 dia $\underline{Result}$
12/10/94 11/11/06 11/11/12 <b>C</b> UT Date 1955-56 C Date 11/10/13 <b>C</b> UT Date 2/19/79 UT Date	A A A Clarksville T Martin le <u>H/A/N</u> N/A Colorado lea Away: 0 <u>H/A/N</u> A Olumbia C T Martin le Home: 1 <u>H/A/N</u> H Concord T Martin le Home: 1 <u>H/A/N</u>	L, 110-56 L, $67-49$ L, $80-57$ Naval eads 1-0 $\underline{Result}$ W, 75-61 do uds 1-0 -1 $\underline{Result}$ L, 91-65 College eads 1-0 -0 $\underline{Result}$ W, 77-60 dia eads 1-0 -0 $\underline{Result}$
12/10/94 11/11/06 11/11/12 <b>Date</b> 1955-56 C <b>Date</b> 11/10/13 <b>C</b> UT <b>Date</b> 2/19/79 UT <b>Date</b> 1/6/03	A A A Clarksville T Martin le H/A/N N/A Colorado lea Away: 0 H/A/N A olumbia C T Martin le Home: 1 H/A/N H Concore T Martin le Home: 1 H/A/N H	L, 110-56 L, $67-49$ L, $80-57$ Naval ads 1-0 <b>Result</b> W, 75-61 do ads 1-0 -1 <b>Result</b> L, 91-65 College ads 1-0 -0 <b>Result</b> W, 77-60 dia ads 1-0 -0 W, 97-60
12/10/94 11/11/06 11/11/12 <b>Date</b> 1955-56 C <b>Date</b> 11/10/13 <b>C</b> UT <b>Date</b> 2/19/79 UT <b>Date</b> 1/6/03	A A A Clarksville T Martin le H/A/N N/A Colorado lea Away: 0 H/A/N A olumbia C T Martin le Home: 1 H/A/N H Concord T Martin le Home: 1 H/A/N H Concord T Martin le Home: 1 H/A/N H	L, 110-56 L, $67-49$ L, $80-57$ Naval ads 1-0 Model 1-0
12/10/94 11/11/06 11/11/12 <b>Date</b> 1955-56 C <b>Date</b> 11/10/13 <b>C</b> UT <b>Date</b> 2/19/79 UT <b>Date</b> 1/6/03	A A A Clarksville T Martin le H/A/N N/A Colorado lea Away: 0 H/A/N A olumbia C T Martin le Home: 1 H/A/N H Concore T Martin le Home: 1 H/A/N H	L, 110-56 L, $67-49$ L, $80-57$ Naval ads 1-0 Model 1-0
12/10/94 11/11/06 11/11/12 <b>Date</b> 1955-56 C <b>Date</b> 11/10/13 <b>C</b> UT <b>Date</b> 2/19/79 UT <b>Date</b> 1/6/03	A A A Clarksville I Martin le H/A/N N/A Colorado olorado lea Away: 0 H/A/N A olumbia C I Martin le Home: 1 H/A/N H Concord I Martin le Home: 1 H/A/N H	L, 110-56 L, 67-49 L, 80-57 Naval rads 1-0 <u>Result</u> W, 75-61 do ads 1-0 -1 <u>Result</u> L, 91-65 College rads 1-0 -0 <u>Result</u> W, 77-60 dia rads 1-0 -0 <u>Result</u> W, 98-68 College rads 2-0
12/10/94 11/11/06 11/11/12 <b>Date</b> 1955-56 C <b>Date</b> 11/10/13 <b>C</b> UT <b>Date</b> 2/19/79 UT <b>Date</b> 1/6/03	A A A Clarksville C Martin le H/A/N N/A Colorado lea Away: 0 H/A/N A olumbia C C Martin le Home: 1 H/A/N H Concord C Martin le Home: 1 H/A/N H Concord C Martin le Home: 2	L, 110-56 L, 67-49 L, 80-57 Naval rads 1-0 <u>Result</u> W, 75-61 do ads 1-0 -1 <u>Result</u> L, 91-65 College rads 1-0 -0 <u>Result</u> W, 77-60 dia rads 1-0 -0 <u>Result</u> W, 98-68 College rads 2-0

H/A/N

Η

Date 11/27/95 Result

W, 88-65

2/19/83

3/1/83\*

Н

N/A

W, 48-36

W, 17-11

11/19/0/	Н	W, 103-77
	·····	D: J
	Crowley's	
U	Γ Martin le	
	Home: 1	_
Date	H/A/N	
1/1/15	Н	W, 84-61
	Cumberl	
U	Γ Martin le	
D.	Home: 4	_
Date	H/A/N	Result
1/12/85	H	W, 69-55
12/8/86	H	W, 98-85
11/30/87	H	W, 118-62
11/24/96	Н	W, 70-68
	Delta St	ata
Dal		
Dei	ta State lea	
	Home: 14	
Diti	Away: 6	-
Date	H/A/N	Result
1956-57	N/A	W, 87-78
1956-57	N/A	L, 78-65
1957-58	N/A	W, 69-58
1/7/61	A A	L, 73-50
1961-62		L, 87-76
1/7/63	H A	L, 70-60
1/25/64	A H	W, 80-74
2/6/64	A	L, 80-76
1/23/65	H	L, 73-65
2/6/65	Н	W, 85-71 W, 75-65
1965-66	А	L, 82-61
1/6/67	A	
1/7/67 2/18/67	A	L, 67-57 W 87-77
12/14/67	A	W, 87-77 L, 97-84
12/14/07	A	L, 78-73
2/15/69	H	L, 78-75 W, 89-85
12/13/69	H	W, 89-66
2/14/70	A	L, 89-86
12/7/70	Н	L, 94-80
2/27/71	A	L, 70-68
1/31/73	A	W, 78-69
2/19/73	Н	L, 74-69
2/22/74	A	L, 77-76
2/24/75	Н	L, 62-61
12/18/75	A	W, 85-74
11/27/76	A	W, 69-65
2/5/77	Н	W, 91-68
1/9/78	Н	W, 82-71
2/10/78	A	L, 64-62
1/8/79	A	L, 93-62
2/9/79	Н	L, 83-70
1/7/80	Н	W, 83-78
2/11/80	A	L, 84-60
2/14/81	Н	W, 58-55
2/20/81	A	L, 78-69
1980-81*	N/A	L, 62-59(OT)
1/16/82	A	L, 15-14
2/6/82	Н	W, 78-64
1981-82*	N/A	W, 48-36
1/22/83	A	L, 59-56
2/19/83	н	W 48-36

11/19/07

Η

W, 103-77

1/21/84	н	VV, 61-60
2/18/84	A	L, 73-65
1983-84*	N/A	W, 65-64
2/2/85	Η	L, 63-58
2/4/85	А	L, 64-63
1984-85*	N/A	L, 71-60
1/25/86	Н	L, 80-78
2/8/86	А	L, 83-76
2/27/86*	N/A	L, 89-77
2/2/87	Н	L, 70-69
2/26/87*	N/A	L, 58-57
1/11/88	A	W, 79-64
2/8/88	Н	W, 78-60
1/7/89	Н	W, 48-43
2/4/89	A	L, 65-59
1/13/90		
	A	L, 83-52
2/10/90	Н	W, 91-74
12/20/90	A	L, 93-71
2/28/91	Н	L, 87-71
	Duka	
	Duke lead	
Det	Away: (	
Date		Result
11/20/04	А	L, 88-46
	Eastann II	linaia
	Eastern Il	
	Series tied	
	Home: 1	
-	Away: 7	
Date	H/A/N	Result
12/3/94	А	L, 75-52
12/3/94 2/2/95	A H	L, 75-52 L, 63-50
12/3/94	А	L, 75-52 L, 63-50 W, 71-68
12/3/94 2/2/95	A H	L, 75-52 L, 63-50
12/3/94 2/2/95 1/30/97	A H A	L, 75-52 L, 63-50 W, 71-68
12/3/94 2/2/95 1/30/97 2/13/97	A H A H	L, 75-52 L, 63-50 W, 71-68 W, 83-53
12/3/94 2/2/95 1/30/97 2/13/97 1/17/98	A H A H H	L, 75-52 L, 63-50 W, 71-68 W, 83-53 L, 70-65 (OT)
12/3/94 2/2/95 1/30/97 2/13/97 1/17/98 2/14/98	A H A H H A	L, 75-52 L, 63-50 W, 71-68 W, 83-53 L, 70-65 (OT) L, 95-83
12/3/94 2/2/95 1/30/97 2/13/97 1/17/98 2/14/98 1/14/99	A H A H A A	L, 75-52 L, 63-50 W, 71-68 W, 83-53 L, 70-65 (OT) L, 95-83 W, 83-75
12/3/94 2/2/95 1/30/97 2/13/97 1/17/98 2/14/98 1/14/99 2/11/99	A H H H A A H	L, 75-52 L, 63-50 W, 71-68 W, 83-53 L, 70-65 (OT) L, 95-83 W, 83-75 W, 87-81
12/3/94 2/2/95 1/30/97 2/13/97 1/17/98 2/14/98 1/14/99 2/11/99 1/15/00 2/12/00	A H H A A H H H	L, 75-52 L, 63-50 W, 71-68 W, 83-53 L, 70-65 (OT) L, 95-83 W, 83-75 W, 87-81 W, 74-65 L, 82-75
12/3/94 2/2/95 1/30/97 2/13/97 1/17/98 2/14/98 1/14/99 2/11/99 1/15/00 2/12/00 1/11/01	A H H A A H H A A	L, 75-52 L, 63-50 W, 71-68 W, 83-53 L, 70-65 (OT) L, 95-83 W, 83-75 W, 87-81 W, 74-65 L, 82-75 L, 80-68
12/3/94 2/2/95 1/30/97 2/13/97 1/17/98 2/14/98 1/14/99 2/11/99 1/15/00 2/12/00 1/11/01 2/8/01	A H H A A H H A A H H	L, 75-52 L, 63-50 W, 71-68 W, 83-53 L, 70-65 (OT) L, 95-83 W, 83-75 W, 87-81 W, 74-65 L, 82-75 L, 80-68 W, 85-71
12/3/94 2/2/95 1/30/97 2/13/97 1/17/98 2/14/98 1/14/99 2/11/99 1/15/00 2/12/00 1/11/01 2/8/01 1/19/02	A H H A A H H A A H H H	L, 75-52 L, 63-50 W, 71-68 W, 83-53 L, 70-65 (OT) L, 95-83 W, 83-75 W, 87-81 W, 74-65 L, 82-75 L, 80-68 W, 85-71 W, 81-79 (OT)
12/3/94 2/2/95 1/30/97 2/13/97 1/17/98 2/14/98 1/14/99 2/11/99 1/15/00 2/12/00 1/11/01 2/8/01 1/19/02 2/16/02	A H H A H H A A H H A A	L, 75-52 L, 63-50 W, 71-68 W, 83-53 L, 70-65 (OT) L, 95-83 W, 83-75 W, 87-81 W, 74-65 L, 82-75 L, 80-68 W, 85-71 W, 81-79 (OT) W, 68-62
12/3/94 2/2/95 1/30/97 2/13/97 1/17/98 2/14/98 1/14/99 2/11/99 1/15/00 2/12/00 1/11/01 2/8/01 1/19/02 2/16/02 1/18/03	A H H A H H A A H H A A A	L, 75-52 L, 63-50 W, 71-68 W, 83-53 L, 70-65 (OT) L, 95-83 W, 83-75 W, 87-81 W, 74-65 L, 82-75 L, 82-75 L, 82-68 W, 85-71 W, 81-79 (OT) W, 68-62 L, 68-60
12/3/94 2/2/95 1/30/97 2/13/97 1/17/98 2/14/98 1/14/99 2/11/99 1/15/00 2/12/00 1/11/01 2/8/01 1/19/02 2/16/02 1/18/03 2/15/03	A H H A H H A A H H A A H H A A H	L, 75-52 L, 63-50 W, 71-68 W, 83-53 L, 70-65 (OT) L, 95-83 W, 83-75 W, 87-81 W, 74-65 L, 82-75 L, 82-75 L, 82-68 W, 85-71 W, 81-79 (OT) W, 68-62 L, 68-60 L, 85-84
12/3/94 2/2/95 1/30/97 2/13/97 1/17/98 2/14/98 1/14/99 2/11/99 1/15/00 2/12/00 1/11/01 2/8/01 1/19/02 2/16/02 1/18/03 2/15/03 2/7/04	A H H A H H A A H H A A H A A H A	L, 75-52 L, 63-50 W, 71-68 W, 83-53 L, 70-65 (OT) L, 95-83 W, 83-75 W, 87-81 W, 74-65 L, 82-75 L, 80-68 W, 85-71 W, 81-79 (OT) W, 68-62 L, 68-60 L, 85-84 L, 83-79 (OT)
12/3/94 2/2/95 1/30/97 2/13/97 1/17/98 2/14/98 1/14/99 2/11/99 1/15/00 2/12/00 1/11/01 2/8/01 1/19/02 2/16/02 1/18/03 2/15/03 2/7/04 2/26/04	A H H A H H A A H H A A H A H A H A H A	L, 75-52 L, 63-50 W, 71-68 W, 83-53 L, 70-65 (OT) L, 95-83 W, 83-75 W, 87-81 W, 74-65 L, 82-75 L, 80-65 W, 85-71 W, 81-79 (OT) W, 68-62 L, 68-60 L, 85-84 L, 83-79 (OT) W, 77-73
12/3/94 2/2/95 1/30/97 2/13/97 1/17/98 2/14/98 1/14/99 2/11/99 1/15/00 2/12/00 1/11/01 2/8/01 1/19/02 2/16/02 1/18/03 2/15/03 2/7/04 2/26/04 2/5/05	A H H A H H A A H H A A H H A H H A H H H A H	L, 75-52 L, 63-50 W, 71-68 W, 83-53 L, 70-65 (OT) L, 95-83 W, 83-75 W, 87-81 W, 74-65 L, 82-75 L, 80-68 W, 85-71 W, 81-79 (OT) W, 68-62 L, 68-60 L, 85-84 L, 83-79 (OT) W, 77-73 L, 96-91 (OT)
12/3/94 2/2/95 1/30/97 2/13/97 1/17/98 2/14/98 1/14/99 2/11/99 1/15/00 2/12/00 1/11/01 2/8/01 1/19/02 2/16/02 1/18/03 2/15/03 2/7/04 2/26/04 2/5/05 2/24/05	A H H A H H A H H A H H A H H A H H A H H A H H A H H A H H A H H A H H A H H A H H A H H A H H A H H A H H A A H H A A H H H A A H H A A H H H A A A H H A A A H H A A A H H H A A A H H H A A A H H H A A A H H A A A H H A A A A H H A A A A A H H A A A A H H A A A A A A A H H A A A A A H H A A A A A A A A H H A A A A H H A A A A H H A	L, 75-52 L, 63-50 W, 71-68 W, 83-53 L, 70-65 (OT) L, 95-83 W, 83-75 W, 87-81 W, 74-65 L, 82-75 L, 80-68 W, 85-71 W, 81-79 (OT) W, 68-62 L, 68-60 L, 85-84 L, 83-79 (OT) W, 77-73 L, 96-91 (OT) L, 72-68
12/3/94 2/2/95 1/30/97 2/13/97 1/17/98 2/14/98 1/14/99 2/11/99 1/15/00 2/12/00 1/11/01 2/8/01 1/19/02 2/16/02 1/18/03 2/15/03 2/7/04 2/26/04 2/5/05 2/24/05 1/12/06	A H H A H H A A H H A A H H A A H A A A	L, 75-52 L, 63-50 W, 71-68 W, 83-53 L, 70-65 (OT) L, 95-83 W, 83-75 W, 87-81 W, 74-65 L, 82-75 L, 80-68 W, 85-71 W, 81-79 (OT) W, 68-62 L, 68-60 L, 85-84 L, 83-79 (OT) W, 77-73 L, 96-91 (OT) L, 72-68 L, 80-70 (OT)
12/3/94 2/2/95 1/30/97 2/13/97 1/17/98 2/14/98 1/14/99 2/11/99 1/15/00 2/12/00 1/11/01 2/8/01 1/19/02 2/16/02 1/18/03 2/7/04 2/26/04 2/26/05 2/24/05 1/12/06 2/11/06	A H H A H H A A H H H A A H H A A H H A A H H H A A H H A A H H A A H H H A A H H H A A H H H A A H H H A A H H H A A H H H A A H H H A A H H H H A A H H H A A H H H A A H H H H A A H H H H A A H H H H A A H H H H A A H H H H A A H H H A A H H H A A H H H A A H H A A H H H A A H H A A H H A A H H A A H H H A A H H A A H H A A H H A A H H A A H H A A H H A A H H A A H H A A H H A A A H H A A H H A A H H A A H A A H H A A H A A A H A A A A H A	L, 75-52 L, 63-50 W, 71-68 W, 83-53 L, 70-65 (OT) L, 95-83 W, 83-75 W, 87-81 W, 74-65 L, 82-75 L, 80-68 W, 85-71 W, 81-79 (OT) W, 68-62 L, 68-60 L, 85-84 L, 83-79 (OT) W, 77-73 L, 96-91 (OT) L, 72-68 L, 80-70 (OT) W, 85-61
12/3/94 2/2/95 1/30/97 2/13/97 1/17/98 2/14/98 1/14/99 2/11/99 1/15/00 2/12/00 1/11/01 2/8/01 1/19/02 2/16/02 1/18/03 2/15/03 2/7/04 2/26/04 2/5/05 2/24/05 1/12/06 2/11/06 1/11/07	A H H H A H H A A H H H A A H H A A H H A A H H H A A H H H A A H H H A A H H H A A H H H A A H H H H A A H H H A A H H H A A H H H A A H H H A A H H H A A H H H A A H H H H A A H H H A A H H H A A H H H H A A H H H H H A A H H H A A H H H H A A H H H H A A H H H A A H H H H A A H H H H A A H H H H A A H H H A A H H H A A H H H A A H H A A H H H A A H H A A H H A A H H H A A H H A A H H H A A H H H A A H H H A A H H H A A H H H A A H H H A A H H H A A H H A A H H A A H H H A A H H H A A H H A A H H A H H A A H H A A H H A A H H A H A A H H A A H H A A H A H A H A H A H A A H A H A A H A A H H A A H A A A H A A A H A A A H A A A H A	L, 75-52 L, 63-50 W, 71-68 W, 83-53 L, 70-65 (OT) L, 95-83 W, 83-75 W, 87-81 W, 74-65 L, 82-75 L, 80-68 W, 85-71 W, 81-79 (OT) W, 68-62 L, 68-60 L, 85-84 L, 83-79 (OT) W, 77-73 L, 96-91 (OT) L, 72-68 L, 80-70 (OT) W, 85-61 W, 67-43
12/3/94 2/2/95 1/30/97 2/13/97 1/17/98 2/14/98 1/14/99 2/11/99 1/15/00 2/12/00 1/11/01 2/8/01 1/19/02 2/16/02 1/18/03 2/7/04 2/26/04 2/26/05 2/24/05 1/12/06 2/11/06	A H H A H H A A H H H A A H H A A H H A A H H H A A H H A A H H A A H H H A A H H H A A H H H A A H H H A A H H H A A H H H A A H H H A A H H H H A A H H H A A H H H A A H H H H A A H H H H A A H H H H A A H H H H A A H H H H A A H H H A A H H H A A H H H A A H H A A H H H A A H H A A H H A A H H A A H H H A A H H A A H H A A H H A A H H A A H H A A H H A A H H A A H H A A H H A A A H H A A H H A A H H A A H A A H H A A H A A A H A A A A H A	L, 75-52 L, 63-50 W, 71-68 W, 83-53 L, 70-65 (OT) L, 95-83 W, 83-75 W, 87-81 W, 74-65 L, 82-75 L, 80-68 W, 85-71 W, 81-79 (OT) W, 68-62 L, 68-60 L, 85-84 L, 83-79 (OT) W, 77-73 L, 96-91 (OT) L, 72-68 L, 80-70 (OT) W, 85-61
12/3/94 2/2/95 1/30/97 2/13/97 1/17/98 2/14/98 1/14/99 2/11/99 1/15/00 2/12/00 1/11/01 2/8/01 1/19/02 2/16/02 1/18/03 2/15/03 2/7/04 2/26/04 2/5/05 2/24/05 1/12/06 2/11/06 1/11/07	A H H H A H H A A H H H A A H H A A H H A A H H H A A H H H A A H H H A A H H H A A H H H A A H H H H A A H H H A A H H H A A H H H A A H H H A A H H H A A H H H A A H H H H A A H H H A A H H H A A H H H H A A H H H H H A A H H H A A H H H H A A H H H H A A H H H A A H H H H A A H H H H A A H H H H A A H H H A A H H H A A H H H A A H H A A H H H A A H H A A H H A A H H H A A H H A A H H H A A H H H A A H H H A A H H H A A H H H A A H H H A A H H H A A H H A A H H A A H H H A A H H H A A H H A A H H A H H A A H H A A H H A A H H A H A A H H A A H H A A H A H A H A H A H A A H A H A A H A A H H A A H A A A H A A A H A A A H A A A H A	L, 75-52 L, 63-50 W, 71-68 W, 83-53 L, 70-65 (OT) L, 95-83 W, 83-75 W, 87-81 W, 74-65 L, 82-75 L, 80-68 W, 85-71 W, 81-79 (OT) W, 68-62 L, 68-60 L, 85-84 L, 83-79 (OT) W, 77-73 L, 96-91 (OT) L, 72-68 L, 80-70 (OT) W, 85-61 W, 67-43
12/3/94 2/2/95 1/30/97 2/13/97 1/17/98 2/14/98 1/14/99 2/11/99 1/15/00 2/12/00 1/11/01 2/8/01 1/19/02 2/16/02 1/18/03 2/15/03 2/7/04 2/26/04 2/26/04 2/5/05 2/24/05 1/12/06 2/11/06 1/11/07 2/10/07	A H H H A H H A A A H H A A A H A A H H A A A H H A A A H H A A A H A A H H A A A H H A A A H H A A A H A A H H A A A H A A H H A A A H H A A A H H A A A H H A A A H H A A A H H A A A A H H A A A H H A A A H H A A A H H A A A H H A A A A H H A A A A A H A	L, 75-52 L, 63-50 W, 71-68 W, 83-53 L, 70-65 (OT) L, 95-83 W, 83-75 W, 87-81 W, 74-65 L, 82-75 L, 80-68 W, 85-71 W, 81-79 (OT) W, 68-62 L, 68-60 L, 85-84 L, 83-79 (OT) W, 77-73 L, 96-91 (OT) L, 72-68 L, 85-61 W, 67-43 L, 74-59 W, 69-63 W, 73-62
12/3/94 2/2/95 1/30/97 2/13/97 1/17/98 2/14/98 1/14/99 2/11/99 1/15/00 2/12/00 1/11/01 2/8/01 1/19/02 2/16/02 1/18/03 2/15/03 2/7/04 2/26/04 2/26/04 2/26/04 2/26/05 1/12/06 2/11/06 1/11/07 2/10/07 1/10/08	A H H H A A A H H A A A H H A A A H H A A A H H A A A H H A A A H H A A A H H A A A H H A A A H H A A A H H A A A H H A A A H H A A A H H A A A H H A A A H H A A A H H A A A H H A A A H H A A A H A A H A A A H H A A A H H A A A H A A A H H A A A H A A A H A A A H A A A H A A A H A A A A H A A A H A A A H A A A A H A A A A H A A A H A A A A H A A A A A A H A	L, 75-52 L, 63-50 W, 71-68 W, 83-53 L, 70-65 (OT) L, 95-83 W, 83-75 W, 87-81 W, 74-65 L, 82-75 L, 80-68 W, 85-71 W, 81-79 (OT) W, 68-62 L, 68-60 L, 85-84 L, 83-79 (OT) W, 77-73 L, 96-91 (OT) U, 72-68 L, 80-70 (OT) W, 85-61 W, 67-43 L, 74-59 W, 69-63 W, 73-62 W, 65-51
12/3/94 2/2/95 1/30/97 2/13/97 1/17/98 2/14/98 1/14/99 2/11/99 1/15/00 2/12/00 1/11/01 2/8/01 1/19/02 2/16/02 1/18/03 2/7/04 2/5/05 2/24/05 1/12/06 2/11/06 2/11/07 1/10/08 2/9/08	A H H A H H A A H H A A H H A A H H A A H H A A H H A A H H A A H H A A H H A A H H A A H H A A H H A A H H A A H H A A A H H A A A H H A A A H H A A A H H A A A H H A A A H H A A A H H A A A H H A A A H H A A A H H A A A H H A A A H H A A A H H A A A H H A A A H H A A A H H A A A H H A A A H H A A H H A A A H H A A A H H A A H H A A H H A A H H A A H H A A H H A A H H A A H H A A A H H A A H H A A H H A A A H H A A A H H A A A H A A H A A H A A A H A A A A H A A H A A A H A A A H A A A A H A A A H A A A H A A A H A A A H A A A H A A A A H A A A A A A H A	L, 75-52 L, 63-50 W, 71-68 W, 83-53 L, 70-65 (OT) L, 95-83 W, 83-75 W, 87-81 W, 74-65 L, 82-75 L, 80-68 W, 85-71 W, 81-79 (OT) W, 68-62 L, 68-60 L, 85-84 L, 83-79 (OT) W, 77-73 L, 96-91 (OT) L, 72-68 L, 85-61 W, 67-43 L, 74-59 W, 69-63 W, 73-62
12/3/94 2/2/95 1/30/97 2/13/97 1/17/98 2/14/98 1/14/99 2/11/99 1/15/00 2/12/00 1/11/01 2/8/01 1/19/02 2/16/02 1/18/03 2/15/03 2/7/04 2/26/04 2/5/05 2/24/05 1/12/06 2/11/06 1/11/07 2/10/07 1/10/08 2/9/08 1/24/09	A H A H H A A H H A A H H A A H H A A H H H A A H H H A A H H H A A H H H A A H H H A A H H H A A H H H A A H H H H A A H H H H H A A H H H H H H H A A H	L, 75-52 L, 63-50 W, 71-68 W, 83-53 L, 70-65 (OT) L, 95-83 W, 83-75 W, 87-81 W, 74-65 L, 82-75 L, 80-68 W, 85-71 W, 81-79 (OT) W, 68-62 L, 68-60 L, 85-84 L, 83-79 (OT) W, 77-73 L, 96-91 (OT) U, 72-68 L, 80-70 (OT) W, 85-61 W, 67-43 L, 74-59 W, 69-63 W, 73-62 W, 65-51
12/3/94 2/2/95 1/30/97 2/13/97 1/17/98 2/14/98 1/14/99 2/11/99 1/15/00 2/12/00 1/11/01 2/8/01 1/19/02 2/16/02 1/18/03 2/15/03 2/7/04 2/26/04 2/5/05 2/24/05 1/12/06 2/11/06 1/11/07 2/10/07 1/10/08 2/9/08 1/24/09 2/18/09	A H A H H A A	L, 75-52 L, 63-50 W, 71-68 W, 83-53 L, 70-65 (OT) L, 95-83 W, 83-75 W, 87-81 W, 74-65 L, 82-75 L, 80-68 W, 85-71 W, 81-79 (OT) W, 68-62 L, 68-60 L, 85-84 L, 83-79 (OT) W, 77-73 L, 96-91 (OT) U, 72-68 L, 80-70 (OT) W, 85-61 W, 67-43 L, 74-59 W, 69-63 W, 73-62 W, 65-51 W, 76-60

		Contract States of the
1/24/13	А	L, 69-56
2/7/13	Н	L, 93-65
1/23/14	Н	W, 84-77
2/6/14	А	L, 91-79
1/29/15	Н	W, 81-51
2/19/15	Α	W, 75-73 (OT)
F	astern K	entucky
Eastern		y leads 27-17
	Home:	
	Away:	5-18
Data		
Date	H/A/N	
2/1/92	А	L, 77-62
1/30/93	А	L, 64-58
2/27/93	Н	L, 66-56
1/15/94	Н	L, 70-54
2/21/94	А	L, 97-75
1/28/95	А	L, 92-78
2/18/95	Н	W, 85-79
1/15/96	Н	L, 60-59
2/10/96	А	L, 77-74
		W, 70-55
1/20/97	A	vv, 70-55
2/15/97	Н	W, 77-66
12/6/97	Н	W, 67-64
2/3/98	А	L, 83-77
12/3/98	Α	W, 74-63
1/12/99	Н	L, 64-60
1/22/00	А	W, 82-74
2/19/00	Н	W, 82-75
1/18/01	Н	W, 71-60
2/15/01	А	L, 75-62
1/24/02	A	L, 108-100 (OT)
2/23/02	Н	W, 82-77
1/23/03	Н	W, 85-75
2/22/03	А	W, 78-70
1/8/04	А	L, 72-68
1/31/04	Н	W, 76-74
1/6/05	Н	L, 71-67
1/29/05	А	L, 95-71
12/21/05	Α	L, 75-61
1/30/06	Н	W, 90-83
12/20/06	Н	L, 82-69
1/29/07	A	
		L, 94-57
12/19/07	Α	L, 70-51
1/29/08	Н	L, 74-60
12/6/08	А	L, 78-75
2/26/09	Н	W, 74-55
12/5/09	Н	L, 85-74
2/25/10	А	L, 84-60
12/4/10	А	L, 77-69
2/24/11	Н	W, 78-70
1/19/12	Α	L, 86-78 (2OT)
1/31/13	Н	W, 72-65
1/30/14	Α	L, 89-66
1/8/15	Н	L, 66-58
3/25/15	А	W, 70-69
	••	,
	Elo	
U	T Martin	leads 2-0
	Home:	1-0
	Away:	
D (		
		Result
2/23/08	Α	W, 81-77
11/22/08	н	W 82-65

#### 2015-i i ska (ta ci i 1874

1/22/11

2/15/11

1/12/12

2/11/12

Η

А

А

Η

W, 63-62

W, 73-54

L, 68-55

L, 74-71

11/22/08

Н

W, 82-65

Evansville Evansville leads 11-1 Home: 0-4 Away: 1-7 H/A/N Result Date 1/26/94 Η L, 87-69 3/2/94 L, 75-56 А 12/31/94 L, 83-41 А 12/1/96 L, 62-58 Н 12/31/97 А L, 78-64 11/18/98 L, 83-70 Η L, 87-51 12/16/99 А 12/1/04 L, 81-74 А 2/18/06 W, 69-62 А L, 75-57 11/29/06 Η 12/19/09 L, 84-63 А 3/31/15 А L, 79-66

Flo	orida Intei	national	
U	T Martin l	eads 1-0	
Away: 1-0			
Date	H/A/N	Result	
2/27/08	А	W, 77-76 (OT)	

Florida International			
UT Martin leads 1-0			
	Away:	1-0	
Date	H/A/N	Result	
12/27/08	А	W, 77-76 (OT)	
	Florida		
Flo	orida State		
	Away:		
Date	H/A/N	Result	
12/18/84	А	L, 90-73	
12/22/09	А	L, 95-68	
11/17/13	А	L, 89-61	
	Fontbo		
U	T Martin	leads 1-0	
	Home:		
Date	H/A/N	Result	
11/14/12	Н	W, 84-58	
	Fordh	am	
U	T Martin	leads 1-0	
	Neutra	l 1-0	
Date	H/A/N	Result	
12/28/08	Ν	W, 82-70	
	Fort Can		
U	T Martin	leads 3-0	
	Home:	3-0	
	H/A/N	Result	
11/29/75	Н	W, 97-51	
12/1/77	Η	W, 90-68	
1/18/79	Η	W, 75-65	
	Freed-Hai		
U	T Martin l		
	Home:		
	Away:		
Date	H/A/N	Result	
1951-52	N/A	W, 65-58	
1951-52	N/A	W, 70-64	
1952-53	N/A	L, 53-49	

1952-53

1953-54

1953-54

1954-55

1954-55

N/A

N/A

N/A

N/A

N/A

W, 71-67

W, 70-64

W, 91-74

W, 64-52

W, 72-52

		The second second
1955-56	N/A	W, 72-66
1955-56	N/A	W, 82-78
1956-57	N/A	L, 75-71
1956-57	N/A	W, 92-90
1958-59	N/A	W, 58-38
1958-59	N/A	L, 77-60
1959-60	N/A	W, 90-81
1959-60	N/A	L, 71-69
12/1/60	Н	W, 100-63
12/8/60	А	W, 82-64
1961-62	Н	W, 96-75
1961-62	А	W, 85-67
1/29/76	Н	W, 99-80
12/29/81	Н	W, 86-69
12/4/82	Н	W, 85-71
12/8/83	Н	W, 87-69
11/24/84	Н	W, 80-63
12/5/06	Н	W, 70-58
Georgia State		
Georgia State leads 2-1		
Home: 1-0		

Georgia State leads 2-1		
Home: 1-0		
	Away: 0	-2
Date	H/A/N	Result
12/14/92	А	L, 58-54
12/13/93	А	L, 95-68
12/7/95	Н	W, 90-68
Grace (Ind.)		

UT Martin leads 1-0		
Home: 1-0		
Date	H/A/N	Result
11/27/85	Н	W, 102-58

	Grambling	ç
	UT Martin lead	ls 1-0
	Away: 1-0	
Date	H/A/N	Result

12/7/91 А W, 87-80 **Grand Valley State** 

Grand Valley leads 1-0 Away: 0-1 Date H/A/N Result L, 79-76 11/24/85 А

Harding Academy Series tied 1-1 Home: 1-0 Away: 0-1 H/A/N Date Result 11/24/60 А L, 68-67 11/28/60 Η W, 95-71

Harding College UT Martin leads 1-0 Away: 1-0 Date H/A/N Result 12/30/64W, 71-70 А

Harris-Stowe UT Martin leads 1-0 Home: 1-0 H/A/N Result Date 11/20/09 Η W, 79-67

	Hawaii	
1	Hawaii lead	
-	Away: 0-	
Date		Result
11/19/99	A	L, 84-68
12/28/06	A	L, 66-53
12/20/00	Л	L, 00-55
т	Henderson	State
	lerson State	
Henc	Home: 0	
Date	H/A/N	-1 Docult
11/30/88	<u>п/А/N</u> Н	L, 84-80
11/30/00	п	L, 04-00
	Ion dain Co	11.000
	Hendrix Collogo	
Henc	lrix College	
Diti	Away: 0-	
Date		
12/28/64	А	L, 87-81
	High Poi	
U'.	Г Martin le	
	Away: 1-	-0
Date	H/A/N	Result
11/10/06	А	W, 64-61
_		
	Houston Ba	
U'.	Г Martin le	
_	Away: 1-	-0
Date	H/A/N	
12/12/92	А	W, 82-74
	Howard	
ł	Ioward lead	
	Away: 0-	
Date	H/A/N	Result
11/12/06	А	L, 86-81
. 1	Idaho Sta	
Ida	aho State le	
D.	Away: 0-	-2
Date	H/A/N	<u>Result</u>
12/2/95	A	L, 89-72
12/13/97	А	L, 63-50
	T11.	
,	Illinois	
1	Illinois lead	-
D (	Away: 0-	
Date		Result
11/23/98	A	L, 71-35
12/30/05	А	L, 84-46
_		
	llinois-Chi	
U'.	Г Martin le	
<b>D</b> (	Away: 1-	
Date		Result
12/15/14	A	W, 81-78 (OT)
	Illinois St	
Illi	nois State le	eads 4-0

Away: 1-0			
Date	H/A/N	Result	
12/15/14	А	W, 81-78 (OT)	
Illinois State			
Illinois State leads 4-0			
Away: 0-4			
Date	H/A/N	Result	
11/26/83	А	L, 68-56	
12/9/00	А	L, 77-60	
11/27/04	А	L, 80-51	
12/17/14	А	L, 64-54	

A ST	13/14	387 MY 60	
	IPFW		
	IPFW lead	s 2-1	
	Home: 0-1		
	Away: 1-1		
Date	H/A/N	Result	
12/11/04	А	W, 63-61	
12/11/10	А	L, 85-61	
12/18/11	Н	L, 82-76	
		,	
	Indiana S	tate	
Ind	iana State l	eads 2-1	
	Home: 1		
	Away: 0		
Date	H/A/N	Result	
12/16/74	А	L, 95-83	
1/7/75	Н	W, 79-75	
12/22/03	А	L, 87-60	
	Iowa Sta	nte	
Io	wa State lea	ads 1-0	
	Away: 0	-1	
Date		Result	
12/5/96	А	L, 57-36	
	IUPU	I	
U'	Г Martin le	ads 2-0	
	Home: 1	-0	
	Away: 1	-0	
Date	H/A/N	Result	
1/14/78	Н	W, 63-49	
11/25/78	А	W, 94-81	
Jac	kson Indej	pendent	
U'	T Martin le	ads 1-0	
Date			
1957-58	N/A	W, 92-39	
	Jackson S	tate	
Jac	kson State l	eads 2-0	
	Home: 0	)-1	
	Neutral:	0-1	
Date	H/A/N	Result	
11/21/99	Ν	L, 63-48	
11/22/13	Н	L, 68-64	
	acksonville		
Jackso	nville State	leads 38-22	
	Home: 15	5-15	
	Away: 7-		
Date	H/A/N	Result	
1/15/72	А	L, 85-79	
1/29/72	Н	W, 99-79	
1/19/73	А	L, 84-71	
2/9/73	Н	W, 81-71	
1/12/74	А	L, 78-67	
2/16/74	Η	L, 77-71	
1/11/75	Н	W, 67-65	
2/17/75	А	L, 99-75	
1/19/76	А	L, 61-53	
2/21/76		I 76 74	
2/21/76	Н	L, 76-74	
1/22/77	H A	L, 100-94	
1/22/77	А	L, 100-94	
1/22/77 2/26/77	A H	L, 100-94 W, 97-79	
1/22/77 2/26/77 1/20/78	A H H	L, 100-94 W, 97-79 W, 71-62	

#### การกรุการชุกราบ 2015-1997

Kentucky

Kentucky leads 1-0 Away: 0-1

Kentucky State

Kentucky State leads 1-0

Away: 0-1

H/A/N

А

А

H/A/N Result L, 124-50

Result

L, 75-58

Date

Date 12/20/79

11/26/94

and the second se		
2/23/79	Н	L, 71-58
1/21/80	Н	L, 75-73
2/22/80	A	L, 95-78
1/30/81	А	L, 48-35
2/7/81	Н	W, 47-46
1/25/82	Н	W, 68-62
2/15/82	А	W, 69-64
1/10/83	А	L, 71-59
2/7/83	Н	W, 84-78
1/9/84	Н	W, 66-63
	A	
2/6/84		L, 90-66
1983-84*	N/A	L, 97-82
1/7/85	А	L, 98-70
2/16/85	Η	L, 92-82
1/11/86	Н	L, 94-92
1/20/86	А	L, 98-89
2/7/87	А	W, 66-61
2/16/87	Н	L, 84-62
1/4/88	Н	W, 82-78
2/1/88	A	L, 85-69
12/10/88	A	L, 92-74
	H	
1/28/89		L, 106-77
1/6/90	Н	L, 77-55
2/3/90	А	L, 95-86
1/26/91	Η	L, 75-65
2/23/91	А	L, 118-87
1/15/04	Η	L, 96-85
1/13/05	А	W, 75-71
12/10/05	Н	L, 93-84
1/28/06	А	L, 85-80
12/9/06	A	W, 70-69
1/27/07	Н	W, 83-60
	Н	
12/8/07		W, 90-81
1/26/08	A	W, 81-70
1/17/09	А	W, 92-73
2/12/09	Η	W, 99-74
1/16/10	Н	L, 73-63
2/11/10	А	L, 80-68
1/15/11	А	W, 63-60
2/10/11	Н	W, 68-55
2/2/12	Н	L, 85-74
2/25/12	А	L, 77-46
12/31/12	Н	L, 64-54
12/30/13	A	
		L, 70-65
1/17/15	Н	W, 55-52
	Kansa	s
	Kansas lead	
	Away: 0	
Data	H/A/N	-2 Result
<u>Date</u>	A A	
11/29/86		L, 88-69
12/4/89	А	L, 103-48

	Kennesaw State		
	UT Martin leads 2-0		
	Home:	1-0	
	Away: 1-0		
Date	H/A/N	Result	
2/14/12	А	W, 76-75(OT)	
12/1/12	Н	W, 65-63	
Kennett			
	UT Martin leads 1-0		

H/A/N

N/A

Result

W, 72-69

Date

1955-56

Ken	tucky-Tenn	. All-Stars	
U	T Martin le	eads 1-0	
Date	H/A/N	<b>Result</b> W, 88-74	
1959-60	N/A	W, 88-74	
T/	· · · • · · · 1 147		
K	entucky W	esleyan	
Kentu		an leads 7-1	
	Home: 1 Away: 0		
Date	H/A/N	Result	
1/8/68	A	L, 79-65	
3/2/68	H	L, 97-86	
1/30/79	Н	W, 89-84	
1/3/80	A	L, 75-58	
2/1/82	A	L, 75-58 L, 55-53	
12/6/83	Н	L, 102-66	
12/13/89	A	L, 101-73	
12/2/91	Η	L, 72-57	
	King Col	lege	
U	T Martin le		
	Away: 2		
Date	H/A/N	Result	
2/17/65*	А	W, 84-70	
2/21/68	A	W, 86-64	
_, _ ,		,	
	LaGran		
U	T Martin le		
	Away: 1		
Date		Result	
12/6/69	А	W, 76-66	
	Lamar		
	Lamar lead		
	Home: (		
Date	H/A/N	Pocult	
11/22/11	H	L, 80-69	
11/22/11	11	L, 00-07	
	Lambu	th	
UI	Martin lea	ds 34-12	
	Home: 1		
	Away: 9	-4	
Date		Result	
1951-52	N/A	L, 100-53	
1951-52	N/A	L, 98-48	
1952-53	N/A	L, 72-55	
1952-53	N/A	L, 66-60	
1953-54	N/A	L, 74-67	
1953-54	N/A	W, 87-75	
1954-55	N/A	W, 89-86	
1954-55	N/A	W, 86-56	
1955-56	N/A	W, 87-74	
1955-56	N/A	W, 70-66	
	,	,	
	-		
	▙▀▋ቘ▀ቘፇ፟፟፟፝፝፞፞	/8.860888	

1956-57	N/A	W, 87-69
1956-57	N/A	W, 68-66
1958-59	N/A	W, 65-64
1959-60	N/A	L, 52-51
1959-60	N/A	W, 68-57
1/23/61	Н	W, 87-70
2/14/61	А	W, 92-73
1961-62	А	L, 74-73
1961-62	Н	W, 90-75
12/6/62	Н	W, 85-83
1/17/63	А	L, 65-64
	Н	
12/7/63	п	W, 89-66
1/30/64	А	W, 70-63
	Н	
12/7/64		W, 72-58
12/9/64	Α	L, 69-66
1965-66	А	W, 64-53
12/8/71	Α	L, 97-89
1/22/72	Н	W, 84-75
1/22/72		
12/6/72	Α	W, 66-60
1/4/73	Н	W, 89-88
12/8/73	Н	W, 88-75
12/4/74	А	W, 89-80
12/3/75	А	W, 87-80
1/8/76	Н	W, 76-61
12/13/76	Α	W, 78-67
2/17/77	Н	W, 73-61
12/12/77	Α	W, 72-69
2/20/78	Н	W, 85-77
11/28/81	Α	W, 86-84
11/22/82	Н	W, 124-83
12/2/83	Н	W, 110-81
12/11/86	Н	W, 84-60
11/23/88	Н	L, 102-95
11/22/89	Н	W, 103-67
12/6/90	Н	L, 86-82
1/13/92	Н	W, 91-63
1/15/72	11	11, 21 05
	Lane	•
T 17		
U	l' Martin le	eads 6-0
	Home:	6-0
Data		_
Date	H/A/N	
12/14/81	Н	W, 96-81
12/2/82	Н	W, 97-77
1/30/84	Н	W, 105-72
12/3/84	Н	W, 116-64
12/25/87	Н	W, 110-59
1/10/91	Н	W, 92-66
1/10/21		11,92 00
]	Lemoyne-	Owen
	•	
	Series tie	
	Home:	2-1
	Away: (	
	Neutral:	1-0
Date	H/A/N	Result
12/20/69	А	L, 81-68
1/26/70	Н	W, 101-72
2/21/70*	Ν	W, 80-55
1/14/71	Н	L, 103-90
1/26/71	А	L, 75-66
12/21/85	Н	W, 85-81

A STATEMENT	11/13		
Lincoln Memorial			
	Г Martin l		
	Home:		
	Away: 3		
Date	H/A/N	-	
1961*	N/A	W, 79-76	
1961-62*	N/A	W, 77-59	
1965-66*	А	W, 71-64	
12/2/72	А	W, 75-59	
12/14/87	Н	W, 82-63	
1/11/92	Н	W, 68-59	
2/15/92	А	W, 58-52	
	Lindenw	ood	
U	Г Martin l	eads 1-0	
	Home:	1-0	
Date	H/A/N	Result	
11/29/80	Η	W, 107-46	
1	Lindsey W	Vilson	
Lind	sey Wilson	n leads 1-0	
	Home:		
Date	H/A/N	Result	
1/25/92	Η	L, 87-67	
	Lipscon		
Lip	scomb lea		
	Home:		
	Away: 4		
Date		Result	
1958-59	N/A	W, 71-70	
1958-59	N/A	L, 70-59	
1958-59	N/A	L, 63-61	
1959-60	N/A	L, 58-54	
1959-60	N/A	W, 71-68	
1/14/61	Н	W, 62-57	
2/4/61	A	L, 82-65	
1961-62	Н	W, 62-61	
1961-62	A	L, 58-56	
1/12/63	A	L, 70-64	
2/14/63	H	L, 70-60	
1/11/64	H	W, 68-61	
2/15/64	A	W, 65-59	
1/2/65	A	W, 59-56	
1/16/65	H	W, 71-64	
12/19/67	H	L, 77-67	
1/13/69	A	L, 82-67	
1/24/74	A	W, 85-78	
1/25/75	H	W, 68-66	
11/19/01	H	W, 86-79	
12/7/02	A	W, 99-90 (OT)	
11/27/10	H	L, 90-71	
12/6/11	A	L, 70-55	
12/8/12	A	L, 86-62	
11/25/13	Η	L, 95-84	
Livingsofan			
Livingston			
Livingston leads 21-19			

Livingston			
L	Livingston leads 21-19		
	Home: 14-6		
	Away: 7-12		
Date	H/A/N	Result	
1/8/72	Η	L, 92-71	
2/12/72	А	L, 90-77	
1/27/73	А	L, 96-95	
2/17/73	Н	W, 76-72	

## 2015-16 SKYHAUJK MEA'S GASKETCALL

117

1/5/74

Н

W, 85-69

1/5/74	Н	W, 85-69
2/8/74	А	L, 79-73
1/4/75	А	W, 77-52
2/8/75	Н	W, 78-75
12/6/75	Η	W, 80-60
2/14/76	А	L, 82-74
12/4/76	А	L, 78-76
1/29/77	Н	W, 76-62
1/7/78	Н	L, 75-71
2/11/78	A	L, 79-61
1/6/79	A	L, 92-70
	Н	L, 92-70 L, 60-57
2/10/79		
1/5/80	H	W, 74-69
2/9/80	A	L, 71-67
1/16/81	A	L, 72-66
1/24/81	Η	L, 72-58
1/9/82	Η	L, 41-40
2/20/82	А	L, 62-57
1981-82*	N/A	L, 49-47
1/8/83	А	L, 64-61
2/5/83	Η	W, 76-65
1/7/84	Η	W, 92-71
2/4/84	А	W, 91-72
12/10/84	Н	W, 47-37
2/11/85	А	L, 50-48
1/6/86	Н	W, 76-65
2/3/86	A	W, 74-71
2/21/87	Н	W, 69-64
1/9/88	A	W, 75-65
2/6/88	H	W, 76-65
	H	L, 57-50
1/9/89		
2/6/89	A	L, 72-70
1/15/90	A	W, 58-52
2/12/90	Н	W, 71-61
1/21/91	А	L, 70-69
2/16/91	Н	W, 53-50
	Longwo	
U	T Martin le	
	Home: 1	
	Away: 1	
Date	H/A/N	Result
2/23/13	Н	W, 89-79
12/6/14	А	W, 77-67
	LSU	
	LSU leads	s <b>4-0</b>
	Away: 0	
Date	H/A/N	Result
12/20/88	A	L, 128-89
12/16/95	A	L, 120 05 L, 93-74
12/14/99	A	L, 73-45
11/18/10	A	L, 79-45 L, 79-56
11/10/10	Л	L, 79-30
	Louisvi	lle
L	ouisville le	ads 2-0
	Away: 0	-2
Diti	H/A/N	Dooult
Date	11/11/11	Result
11/19/05	A	L, 78-61

Lyon College			
UT Martin leads 16-6			
Home: 14-1			
_	Away: 1		
Date		Result	
1959-60	N/A	W, 74-72	
11/18/60 11/24/60	H A	W, 86-69 W, 95-73	
1961-62	A	L, 90-72	
1961-62	H	W, 92-80	
12/20/62	Н	W, 83-80	
12/21/62	Н	W, 85-62	
12/28/62	A	L, 62-44	
12/20/63	Н	W, 75-71	
12/31/63	А	L, 74-66	
1965-66	А	L, 74-56	
1965-66	А	L, 77-74	
12/19/66	Н	W, 60-58	
12/20/66	Н	W, 95-63	
1/30/68	Н	L, 67-58	
11/30/82	Н	W, 76-74	
11/29/93	Н	W, 72-67	
12/4/95	Н	W, 83-65	
12/3/96	Н	W, 87-68	
12/1/97	Н	W, 84-56	
11/6/98	Н	W, 74-56	
11/20/12	Н	W, 92-58	
דיד ד	MacMur Martin le		
01	Home: 1		
Date		Result	
11/12/10	H	W, 70-49	
11/12/10	11	(1,70 1)	
	Maine	e	
UT	' Martin le	ads 1-0	
	Neutral:	1-0	
Date	H/A/N	Result	
11/6/07	Ν	W, 66-62	
М	<b>Marque</b> arquette le		
1012	Away: 0		
Date		Result	
11/14/14	A	L, 79-63	
		2,77 00	
	Marsha	ıll	
Μ	arshall lea	ds 1-0	
	Away: 0	-1	
Date	H/A/N		
12/9/94	А	L, 92-84	
	Martin Co		
	Martin le		
<u>Date</u> 1951-52	N/A	<u>Result</u> W, 69-53	
1951-52	N/A	W, 09-33 W, 77-62	
1951-52	N/A	V, 77-02 L, 47-40	
1951-52	N/A	W, 51-40	
1701 34	11/11	,,, J1 -IU	
Marv	land-East	ern Shore	
		shore leads 1-0	
7	Home: 0		
Data	LI/A/N	Decult	

Date

12/30/14

H/A/N

Η

	Maryv	ille	12/6/01
τ	JT Martin l		11/27/02
	Home:		12/15/08
Date		Result	12/10/11
12/20/80	Н	W, 105-78	
11/14/08	Н	W, 121-56	Midd
			τ
	Memp	his	Date
	Memphis le		1955-56
	Away:		
Date	H/A/N	Result	
11/29/00	A	L, 81-49	τ
12/28/01	A	L, 88-58	_
12/3/03	Α	L, 84-64	Date
11/5/07	Α	L, 102-71	12/16/86
11/23/10	A	L, 102-80	
11/29/12	А	L, 93-65	
	N 11	NT	τ
	Memphis	•	
	JT Martin l		Date
Date		Result	1959-60
1953-54	N/A	W, 83-75	2/20/63*
1954-55	N/A	L, 82-69	
1954-55	N/A	W, 85-64	,
	Mian	.:	1
	Miami lea		Data
	Away:		Date 12/21/92
Date		Result	12/21/92
12/29/00	A	L, 70-54	1
12/29/00	Л	L, 70-34	1
Mi	iddle Tenne	essee State	
		State leads 24-9	
	Home:	6-8	Date
			Date 12/18/62
Date	Away: 3	5-16	Date 12/18/62 1/15/74
Date 12/3/64	Away: 3	-16 Result	12/18/62 1/15/74
	Away: 3 <b>H/A/N</b>	5-16	12/18/62
12/3/64	Away: 3 <b>H/A/N</b> H	8-16 <u>Result</u> L, 94-89	12/18/62 1/15/74 1/3/75
12/3/64 1965-66	Away: 3 H/A/N H A	B-16 <u>Result</u> L, 94-89 L, 59-57	12/18/62 1/15/74 1/3/75 1/26/76
12/3/64 1965-66 12/1/66	Away: 3 H/A/N H A A	E-16 <b>Result</b> L, 94-89 L, 59-57 L, 108-94	12/18/62 1/15/74 1/3/75 1/26/76 12/3/76
12/3/64 1965-66 12/1/66 12/10/66	Away: 3 H/A/N H A A H	L, 94-89 L, 59-57 L, 108-94 W, 94-78	12/18/62 1/15/74 1/3/75 1/26/76 12/3/76 1/28/77
12/3/64 1965-66 12/1/66 12/10/66 12/9/67	Away: 3 H/A/N H A A H H H	-16 <u>Result</u> L, 94-89 L, 59-57 L, 108-94 W, 94-78 L, 88-69	12/18/62 1/15/74 1/3/75 1/26/76 12/3/76 1/28/77 1/12/78
12/3/64 1965-66 12/1/66 12/10/66 12/9/67 2/1/68	Away: 3 H/A/N H A A H H H A	-16 <u>Result</u> L, 94-89 L, 59-57 L, 108-94 W, 94-78 L, 88-69 L, 100-83	12/18/62 1/15/74 1/3/75 1/26/76 12/3/76 1/28/77 1/12/78 2/17/78
12/3/64 1965-66 12/1/66 12/10/66 12/9/67 2/1/68 12/7/68	Away: 3 H/A/N H A A H H A H A H H	-16 <u>Result</u> L, 94-89 L, 59-57 L, 108-94 W, 94-78 L, 88-69 L, 100-83 L, 103-89	12/18/62 1/15/74 1/3/75 1/26/76 12/3/76 1/28/77 1/12/78 2/17/78 1/11/79
12/3/64 1965-66 12/1/66 12/10/66 12/9/67 2/1/68 12/7/68 12/30/69	Away: 3 H/A/N H A A H H A H A H A	-16 <u>Result</u> L, 94-89 L, 59-57 L, 108-94 W, 94-78 L, 88-69 L, 100-83 L, 103-89 L, 83-78	12/18/62 1/15/74 1/3/75 1/26/76 12/3/76 1/28/77 1/12/78 2/17/78 1/11/79 2/17/79
12/3/64 1965-66 12/1/66 12/10/66 12/9/67 2/1/68 12/7/68 12/30/69 2/25/71	Away: 3 H/A/N H A A H H A H A A A	-16 <u>Result</u> L, 94-89 L, 59-57 L, 108-94 W, 94-78 L, 88-69 L, 100-83 L, 103-89 L, 83-78 L, 83-78 L, 66-59	12/18/62 1/15/74 1/3/75 1/26/76 12/3/76 1/28/77 1/12/78 2/17/78 1/11/79 2/17/79 1/11/80
12/3/64 1965-66 12/1/66 12/10/66 12/9/67 2/1/68 12/7/68 12/30/69 2/25/71 3/4/71	Away: 3 H/A/N H A A H H A H A A H A A H	Result           L, 94-89           L, 59-57           L, 108-94           W, 94-78           L, 88-69           L, 100-83           L, 103-89           L, 83-78           L, 66-59           L, 74-72	12/18/62 1/15/74 1/3/75 1/26/76 12/3/76 1/28/77 1/12/78 2/17/78 1/11/79 2/17/79 1/11/80 2/15/80
12/3/64 1965-66 12/1/66 12/10/66 12/9/67 2/1/68 12/7/68 12/30/69 2/25/71 3/4/71 12/4/71	Away: 3 H/A/N H A A H H A A H A A H H H	Result           L, 94-89           L, 59-57           L, 108-94           W, 94-78           L, 88-69           L, 100-83           L, 103-89           L, 83-78           L, 66-59           L, 74-72           W, 66-65	12/18/62 1/15/74 1/3/75 1/26/76 12/3/76 1/28/77 1/12/78 2/17/78 1/11/79 2/17/79 1/11/80 2/15/80 1/9/81
12/3/64 1965-66 12/1/66 12/10/66 12/9/67 2/1/68 12/7/68 12/30/69 2/25/71 3/4/71 12/4/71 1/20/72	Away: 3 H/A/N H A A H H A H A A H H A A H H A	Result         L, 94-89         L, 59-57         L, 108-94         W, 94-78         L, 88-69         L, 100-83         L, 103-89         L, 83-78         L, 66-59         L, 74-72         W, 66-65         L, 77-57	12/18/62 1/15/74 1/3/75 1/26/76 12/3/76 1/28/77 1/12/78 2/17/78 1/11/79 2/17/79 1/11/80 2/15/80 1/9/81 2/21/81
12/3/64 1965-66 12/1/66 12/9/67 2/1/68 12/7/68 12/30/69 2/25/71 3/4/71 12/4/71 1/20/72 1/15/92	Away: 3 H/A/N H A A H H A A H A A H H A A A H A A A	Result           L, 94-89           L, 59-57           L, 108-94           W, 94-78           L, 88-69           L, 100-83           L, 103-89           L, 83-78           L, 66-59           L, 74-72           W, 66-65           L, 77-57           L, 94-55	12/18/62 1/15/74 1/3/75 1/26/76 12/3/76 1/28/77 1/12/78 2/17/78 1/11/79 2/17/79 1/11/80 2/15/80 1/9/81 2/21/81 1/18/82
12/3/64 1965-66 12/1/66 12/9/67 2/1/68 12/30/69 2/25/71 3/4/71 12/4/71 1/20/72 1/15/92 1/18/93	Away: 3 H/A/N H A A H H A A H H A A H H H A A H H H A A H	Result           L, 94-89           L, 59-57           L, 108-94           W, 94-78           L, 88-69           L, 100-83           L, 103-89           L, 83-78           L, 66-59           L, 74-72           W, 66-65           L, 77-57           L, 94-55           W, 71-67	12/18/62 1/15/74 1/3/75 1/26/76 12/3/76 1/28/77 1/12/78 2/17/78 1/11/79 2/17/79 1/11/80 2/15/80 1/9/81 2/21/81 1/18/82 2/19/82
12/3/64 1965-66 12/1/66 12/9/67 2/1/68 12/7/68 12/30/69 2/25/71 3/4/71 12/4/71 1/20/72 1/15/92 1/18/93 2/8/93	Away: 3 H/A/N H A A H H A A H H A A H H A A H H A A H A A H A	Result           L, 94-89           L, 59-57           L, 108-94           W, 94-78           L, 88-69           L, 100-83           L, 103-89           L, 83-78           L, 66-59           L, 74-72           W, 66-65           L, 77-57           L, 94-55           W, 71-67           L, 70-67	12/18/62 1/15/74 1/3/75 1/26/76 12/3/76 1/28/77 1/12/78 2/17/78 1/11/79 2/17/79 1/11/80 2/15/80 1/9/81 2/21/81 1/18/82 2/19/82 2/22/82*
12/3/64 1965-66 12/1/66 12/9/67 2/1/68 12/7/68 12/30/69 2/25/71 3/4/71 12/4/71 1/20/72 1/15/92 1/18/93 2/8/93 1/3/94	Away: 3 H/A/N H A A H H A A H H A A H H A A H H A A H H A H A H H A H H A A H H A A H H H A A H H H H A H H H H H H A H	Result           L, 94-89           L, 59-57           L, 108-94           W, 94-78           L, 88-69           L, 100-83           L, 103-89           L, 83-78           L, 66-59           L, 74-72           W, 66-65           L, 77-57           L, 94-55           W, 71-67           L, 70-67           W, 70-64(OT)	12/18/62 1/15/74 1/3/75 1/26/76 12/3/76 1/28/77 1/12/78 2/17/78 1/11/79 2/17/79 1/11/80 2/15/80 1/9/81 2/21/81 1/18/82 2/19/82 2/22/82* 1/24/83
12/3/64 1965-66 12/1/66 12/9/67 2/1/68 12/7/68 12/30/69 2/25/71 3/4/71 12/4/71 1/20/72 1/15/92 1/18/93 2/8/93 1/3/94 1/31/94	Away: 3 H/A/N H A A H H A A H H A A H H A A H A A H A A H A A H A A A H A A A H A A A A A H A	Result           L, 94-89           L, 59-57           L, 108-94           W, 94-78           L, 88-69           L, 100-83           L, 103-89           L, 83-78           L, 66-59           L, 74-72           W, 66-65           L, 77-57           L, 94-55           W, 71-67           L, 70-67           W, 70-64(OT)           L, 66-60	12/18/62 1/15/74 1/3/75 1/26/76 12/3/76 1/28/77 1/12/78 2/17/78 1/11/79 1/11/80 2/15/80 1/9/81 2/21/81 1/18/82 2/19/82 2/22/82* 1/24/83 2/21/83
12/3/64 1965-66 12/1/66 12/9/67 2/1/68 12/7/68 12/7/68 12/30/69 2/25/71 3/4/71 12/4/71 1/20/72 1/15/92 1/18/93 2/8/93 1/3/94 1/31/94 1/3/95	Away: 3 H/A/N H A A H H A A H H A A H H A A H A A H A A A H A A A A	Result           L, 94-89           L, 59-57           L, 108-94           W, 94-78           L, 88-69           L, 100-83           L, 103-89           L, 83-78           L, 66-59           L, 74-72           W, 66-65           L, 77-57           L, 94-55           W, 71-67           L, 70-67           W, 70-64(OT)           L, 66-60           W, 66-64	12/18/62 1/15/74 1/3/75 1/26/76 12/3/76 1/28/77 1/12/78 2/17/78 1/11/79 1/11/80 2/15/80 1/9/81 2/21/81 1/18/82 2/19/82 2/22/82* 1/24/83 2/21/83 1/23/84
12/3/64 1965-66 12/1/66 12/9/67 2/1/68 12/7/68 12/30/69 2/25/71 3/4/71 12/4/71 1/20/72 1/15/92 1/18/93 2/8/93 1/3/94 1/31/94 1/3/95 1/30/95	Away: 3 H/A/N H A A H H A A H H A A H A A H A A H A A H A A H A A H A A H A A H A A H A A H H A A H A H A H A H A H A A H A A H A A H A A H A A H A A H A A H A A H A A H A A H A A H A A H A A H A A H A A H A A H A A H A A H A A A H A A A H A A A H A A A H A A A H A A A A H A A A A H A A A A H A	Result           L, 94-89           L, 59-57           L, 108-94           W, 94-78           L, 88-69           L, 100-83           L, 103-89           L, 83-78           L, 66-59           L, 74-72           W, 66-65           L, 77-57           L, 94-55           W, 71-67           L, 70-67           W, 70-64(OT)           L, 66-60           W, 66-64           L, 70-69	12/18/62 1/15/74 1/3/75 1/26/76 12/3/76 1/28/77 1/12/78 2/17/78 1/11/79 2/17/79 1/11/80 2/15/80 1/9/81 2/21/81 1/18/82 2/19/82 2/22/82* 1/24/83 2/21/83 1/23/84 2/20/84
12/3/64 1965-66 12/1/66 12/9/67 2/1/68 12/30/69 2/25/71 3/4/71 12/4/71 1/20/72 1/15/92 1/18/93 2/8/93 1/3/94 1/31/94 1/3/95 1/30/95 1/27/96	Away: 3 H/A/N H A A H H A A H H A A H A A H A A H A A H A A H A A H A A A H A A A H A A A H A A A A H A A A H A	Result           L, 94-89           L, 59-57           L, 108-94           W, 94-78           L, 88-69           L, 100-83           L, 103-89           L, 83-78           L, 66-59           L, 74-72           W, 66-65           L, 77-57           L, 94-55           W, 71-67           L, 70-67           W, 70-64(OT)           L, 66-60           W, 66-64           L, 76-69           L, 81-68	12/18/62 1/15/74 1/3/75 1/26/76 12/3/76 1/28/77 1/12/78 2/17/78 1/11/79 2/17/79 1/11/80 2/15/80 1/9/81 2/21/81 1/18/82 2/19/82 2/22/82* 1/24/83 2/21/83 1/23/84 2/20/84 12/8/84
12/3/64 1965-66 12/1/66 12/9/67 2/1/68 12/30/69 2/25/71 3/4/71 12/4/71 1/20/72 1/15/92 1/18/93 2/8/93 1/3/94 1/31/94 1/3/95 1/30/95 1/27/96 2/26/96	Away: 3 H/A/N H A A H H A A H H A A H H A A H A A H A A H A A H A A H A A H A A H A A H H A A A H H A A A H H A A A A H H A	Result           L, 94-89           L, 59-57           L, 108-94           W, 94-78           L, 88-69           L, 100-83           L, 103-89           L, 83-78           L, 66-59           L, 74-72           W, 66-65           L, 77-57           L, 94-55           W, 71-67           L, 70-67           W, 70-64(OT)           L, 66-69           L, 76-69           L, 81-68           W, 91-83	12/18/62 1/15/74 1/3/75 1/26/76 12/3/76 1/28/77 1/12/78 2/17/78 1/11/79 2/17/79 1/11/80 2/15/80 1/9/81 2/21/81 1/18/82 2/19/82 2/22/82* 1/24/83 2/21/83 1/23/84 2/20/84 12/8/84 2/18/85
12/3/64 1965-66 12/1/66 12/10/66 12/9/67 2/1/68 12/30/69 2/25/71 3/4/71 12/4/71 1/20/72 1/15/92 1/18/93 2/8/93 1/3/94 1/31/94 1/3/95 1/27/96 2/26/96 1/27/97	Away: 3 H/A/N H A A H H A A H H A A H H A A H A A H A A H H A A H H A A H H A A H H A A H H A A H H H H A H H H A H H H A A H H H A A H H H A A H H H H A A H H H A A A H H H A A H H H A A H H A A H H A A A H H A A A H H A A A H H A A A A H H A A A A H H A A A A H H A	Result           L, 94-89           L, 59-57           L, 108-94           W, 94-78           L, 88-69           L, 100-83           L, 103-89           L, 83-78           L, 66-59           L, 74-72           W, 66-65           L, 77-57           L, 94-55           W, 71-67           L, 70-67           W, 06-64           L, 76-69           L, 81-68           W, 91-83           W, 61-59           L, 96-71           L, 66-46	12/18/62 1/15/74 1/3/75 1/26/76 12/3/76 1/28/77 1/12/78 2/17/78 1/11/79 2/17/79 1/11/80 2/15/80 1/9/81 2/21/81 1/18/82 2/22/82* 1/24/83 2/21/83 1/23/84 2/20/84 12/8/84 2/18/85 2/1/86
12/3/64 1965-66 12/1/66 12/9/67 2/1/68 12/30/69 2/25/71 3/4/71 12/4/71 1/20/72 1/15/92 1/15/92 1/18/93 2/8/93 1/3/94 1/31/94 1/3/95 1/30/95 1/27/96 2/26/96 1/27/97 2/22/97	Away: 3 H/A/N H A A H H A A H H A A H H A A H A A H H A A H H A A H H A A H H A A H H A A H H A A H H A A H H A A H H A A A H H A A A H A A H A A H A A H A A H A A H A A A H A A A H A A A H A A A H A A A A H A A A A H A A A A H A	Result         L, 94-89         L, 59-57         L, 108-94         W, 94-78         L, 88-69         L, 100-83         L, 103-89         L, 83-78         L, 66-59         L, 74-72         W, 66-65         L, 77-57         L, 94-55         W, 71-67         L, 70-67         W, 70-64(OT)         L, 66-69         L, 76-69         L, 81-68         W, 91-83         W, 61-59         L, 96-71	12/18/62 1/15/74 1/3/75 1/26/76 12/3/76 1/28/77 1/12/78 2/17/78 1/11/79 2/17/79 1/11/80 2/15/80 1/9/81 2/21/81 1/18/82 2/22/82* 1/24/83 2/21/83 1/23/84 2/20/84 12/8/84 2/18/85 2/1/86 2/20/86
12/3/64 1965-66 12/1/66 12/9/67 2/1/68 12/30/69 2/25/71 3/4/71 12/4/71 1/20/72 1/15/92 1/18/93 2/8/93 1/3/94 1/31/94 1/31/94 1/3/95 1/30/95 1/27/96 2/26/96 1/27/97 2/22/97 1/5/98	Away: 3 H/A/N H A A H H A A H H A A H A A H A A H A A H A A H A A H A A A H A A A A H A A A A A H A A A A A H A	Result           L, 94-89           L, 59-57           L, 108-94           W, 94-78           L, 88-69           L, 100-83           L, 103-89           L, 83-78           L, 66-59           L, 74-72           W, 66-65           L, 77-57           L, 94-55           W, 71-67           L, 70-67           W, 06-64           L, 76-69           L, 81-68           W, 91-83           W, 61-59           L, 96-71           L, 66-46	12/18/62 1/15/74 1/3/75 1/26/76 12/3/76 1/28/77 1/12/78 2/17/78 1/11/79 2/17/79 1/11/80 2/15/80 1/9/81 2/21/81 1/18/82 2/19/82 2/22/82* 1/24/83 2/21/83 1/23/84 2/20/84 1/28/84 2/18/85 2/1/86 2/20/86 1/5/87
12/3/64 1965-66 12/1/66 12/9/67 2/1/68 12/30/69 2/25/71 3/4/71 12/4/71 1/20/72 1/15/92 1/18/93 2/8/93 1/3/94 1/31/94 1/3/95 1/30/95 1/27/96 2/26/96 1/27/97 2/22/97 1/5/98 1/31/98	Away: 3 H/A/N H A A H H A A H H A A H A A H A A H A A H A A H A A H A A H A A H A A H A A H A A H A A H A A H A A H A A A H A A A H A A A A H A A A H A A A A H A A A A H A A A A A H A	Result           L, 94-89           L, 59-57           L, 108-94           W, 94-78           L, 88-69           L, 100-83           L, 103-89           L, 83-78           L, 66-59           L, 74-72           W, 66-65           L, 77-57           L, 94-55           W, 71-67           L, 70-67           W, 66-64           L, 76-69           L, 81-68           W, 91-83           W, 61-59           L, 96-71           L, 66-46           L, 78-54	12/18/62 1/15/74 1/3/75 1/26/76 12/3/76 1/28/77 1/12/78 1/11/79 2/17/79 1/11/80 2/15/80 1/9/81 2/21/81 1/18/82 2/19/82 2/22/82* 1/24/83 2/21/83 1/23/84 2/20/84 12/8/84 2/18/85 2/1/86 2/20/86 1/5/87 1/16/88
12/3/64 1965-66 12/1/66 12/9/67 2/1/68 12/7/68 12/30/69 2/25/71 3/4/71 12/4/71 1/20/72 1/15/92 1/18/93 2/8/93 1/3/94 1/31/94 1/3/95 1/30/95 1/27/96 2/26/96 1/27/97 2/22/97 1/5/98 1/31/98 1/2/99	Away: 3 H/A/N H A A H H A A H H A A H A A H A A H A A H A A H A A H A A H H A A A H H A A H H A A H H A A H H H A A H H A A H H A A H H A A H H A A H H A A H H A A H H A A H H A A H H A A A A H H A A A H H A A A H H A A A H H A A A H H A A A H H A A A H H A A A H H A A A H H A A A H H A A A A H H A A H H A A A H H A A H H A A A H H A A A H H A A A H H A A A H H A A H H A A H H A A A H H A A H H A A A H H A A H H A A A H H A A A H H A A A A H H A A A A H H A A A A H H A A A A A H H A	Result           L, 94-89           L, 59-57           L, 108-94           W, 94-78           L, 88-69           L, 100-83           L, 103-89           L, 83-78           L, 66-59           L, 74-72           W, 66-65           L, 77-57           L, 94-55           W, 71-67           L, 70-67           W, 66-64           L, 76-69           L, 81-68           W, 91-83           W, 61-59           L, 96-71           L, 66-46           L, 78-54           L, 56-50	12/18/62 1/15/74 1/3/75 1/26/76 12/3/76 1/28/77 1/12/78 2/17/78 1/11/79 2/17/79 1/11/80 2/15/80 1/9/81 2/21/81 1/18/82 2/19/82 2/22/82* 1/24/83 2/21/83 1/23/84 2/20/84 12/8/84 2/18/85 2/1/86 2/20/86 1/5/87 1/16/88 2/13/88

L, 96-78

А

1/20/90

Н

L, 84-80

1/27/02	A	L, 87-77
2/15/08	А	W, 72-65
2/10/11	А	L, 78-62
2,10,11		2,70 02
Mid	dla Tannacaa	o In Vancity
wita	dle Tennesse	
	UT Martin le	
Date	H/A/N	Result
955-56	N/A	W, 84-76
	Miles	
	UT Martin le	
	Home: 1	
at a		
Date		Result
2/16/86	Н	W, 129-90
	Milliga	ın
	UT Martin le	eads 2-0
	Away: 1	-0
Date	H/A/N	Result
959-60	NI/A	W, 61-58
		W, 01-30
/20/63*	А	W, 70-63
	Minnes	ota
	Minnesota le	eads 1-0
	Away: 0	)-1
Date	H/A/N	
2/21/92	A	L, 92-63
2/21/92	A	L, 92-03
	Mississippi (	
	Series tied	17-17
	Home: 1	1-6
	Away: 5-	
Date		Result
2/18/62		L, 85-73
/15/74	Н	L, 74-59
/3/75	А	W, 82-76
/26/76	Н	W, 93-55
2/3/76	А	L, 97-84
/28/77	Н	W, 64-62
/12/78	А	L, 64-55
/17/78	Н	L, 55-52
/11/79	Н	W, 79-64
/17/79	А	L, 83-79
/11/80	Α	L, 90-74
/15/80	Н	L, 56-52
/9/81	Н	W, 88-77
/21/81	А	L, 75-74
/18/82	Н	W, 68-63
/19/82	A	W, 47-43
/22/82*	N/A	W, 82-50
/24/83	А	W, 70-58
/21/83	Н	W, 90-70
/23/84	Н	W, 88-66
/20/84	A	L, 84-74
	H	L, 64-74 W, 66-55
2/8/84		
/18/85	A	W, 69-66
/1/86	А	L, 63-61
/20/86	Н	W, 92-60
/5/87	Н	W, 74-60
/16/88	H	W, 91-69
/13/88	A	W, 59-50
	А	L, 92-72
/14/89 /11/89 /20/90		

А

А

W, 76-71

L, 87-77

#### 2015 14(11) 181165 -8481

2/26/00

Result

L, 63-60

2/17/90 А L, 76-66 12/22/90 L, 73-62 А 3/2/91 Н L, 69-67 Mississippi State Mississippi State leads 7-1 Away: 1:6 Neutral: 0-1 Date H/A/N Result 12/17/80 L, 87-60 А W, 65-41 12/12/81 A 11/27/91 L, 86-54 А L, 80-60 12/20/97 А L, 85-67 11/28/98 Ν 11/22/03 А L, 90-74 11/17/07 L, 86-70 А 11/25/11 L, 76-50 A Mississippi Valley State Series tied 1-1 Home: 1-0 Away: 0-1 H/A/N Date Result 12/6/03 A L, 79-69 W, 99-70 12/20/03 Η Missouri Missouri leads 5-0 Away: 0-5 Date H/A/N Result 12/20/82 L, 71-58 А 11/28/88 L, 97-55 А 12/2/89 А L, 78-58 L, 89-63 11/13/01 А 11/17/09 L, 83-68 А **Missouri Baptist** UT Martin leads 3-2 Home: 3-0 Date H/A/N Result 1951-52 L, 52-47 N/A 1951-52 N/A L, 42-38 12/8/79 Н W, 115-60 2/4/81 Η W, 82-77 12/9/85 Η W, 97-65 Missouri- St. Louis Series tied 3-3 Home: 1-2 Away: 2-1 Date H/A/N Result 12/22/69 L, 86-77 Η 1/3/70 L, 86-85 А W, 85-78 12/17/70 А 12/30/70 Н L, 71-70 1/20/75 Η W, 78-73 W, 77-75 1/23/76 А **Missouri School of Mines** UT Martin leads 4-2 Home: 1-0 Away: 0-1 Date H/A/N Result

1956-57

1957-58

L, 75-60

W, 79-55

N/A

N/A

1958-59	N/A	W, 79-74
1959-60	N/A	W, 84-32
12/17/60	Α	L, 81-71
1961-62	Н	W, 109-83
	issouri S	
Missou		ern leads 2-0
	Home: Away:	
Date	H/A/N	
11/25/91	Н	L, 72-71
1/4/92	А	L, 85-77 (OT)
	Missouri	
Miss	ouri State Home:	e leads 3-0
	Away:	
Date	H/A/N	Result
12/1/95	A	L, 105-71
2/21/09	Н	L, 79-77
12/9/09	А	L, 79-51
	Missouri	
U'I	Martin	
Date	Home: H/A/N	1-0 Result
11/25/02	H	W, 77-58
11/25/02		(1,77 50
	Morehead	
Moreh		leads 33-14
	Home: 1	
	Away: 4	
D.4.	Neutral	
Date	H/A/N	Result
12/16/91	H/A/N A	Result L, 90-76
12/16/91 2/1/93	H/A/N A A	<u>Result</u> L, 90-76 L, 77-74
12/16/91 2/1/93 3/1/93	H/A/N A A H	<u>Result</u> L, 90-76 L, 77-74 W, 89-86
12/16/91 2/1/93 3/1/93 12/11/93	H/A/N A H N	Result L, 90-76 L, 77-74 W, 89-86 L, 82-77
12/16/91 2/1/93 3/1/93	H/A/N A A H	Result L, 90-76 L, 77-74 W, 89-86 L, 82-77 L, 70-66
12/16/91 2/1/93 3/1/93 12/11/93 1/13/94	H/A/N A H N H	Result L, 90-76 L, 77-74 W, 89-86 L, 82-77
12/16/91 2/1/93 3/1/93 12/11/93 1/13/94 2/19/94	H/A/N A A H N H A	Result           L, 90-76           L, 77-74           W, 89-86           L, 82-77           L, 70-66           L, 101-98 (OT)           L, 78-70           W, 71-64
12/16/91 2/1/93 3/1/93 12/11/93 1/13/94 2/19/94 1/26/95	H/A/N A A H N H A A	Result           L, 90-76           L, 77-74           W, 89-86           L, 82-77           L, 70-66           L, 101-98 (OT)           L, 78-70           W, 71-64           W, 74-62
12/16/91 2/1/93 3/1/93 12/11/93 1/13/94 2/19/94 1/26/95 2/20/95	H/A/N A A H N H A A A H	Result           L, 90-76           L, 77-74           W, 89-86           L, 82-77           L, 70-66           L, 101-98 (OT)           L, 78-70           W, 71-64           W, 74-62           W, 77-67
12/16/91 2/1/93 3/1/93 12/11/93 1/13/94 2/19/94 1/26/95 2/20/95 1/13/96 2/12/96 1/18/97	H/A/N A A H N H A A H H A A A	Result           L, 90-76           L, 77-74           W, 89-86           L, 82-77           L, 70-66           L, 101-98 (OT)           L, 78-70           W, 71-64           W, 72-62           W, 77-67           L, 72-62
12/16/91 2/1/93 3/1/93 12/11/93 12/11/93 1/13/94 2/19/94 1/26/95 2/20/95 1/13/96 2/12/96 1/18/97 2/17/97	H/A/N A A H N H A A H H A A A H	Result           L, 90-76           L, 77-74           W, 89-86           L, 82-77           L, 70-66           L, 101-98 (OT)           L, 78-70           W, 71-64           W, 74-62           W, 72-62           W, 100-85
12/16/91 2/1/93 3/1/93 12/11/93 1/13/94 2/19/94 1/26/95 2/20/95 1/13/96 2/12/96 1/18/97 2/17/97 12/4/97	H/A/N A A H N H A A A H H A A A H H H	Result           L, 90-76           L, 77-74           W, 89-86           L, 82-77           L, 70-66           L, 101-98 (OT)           L, 78-70           W, 74-62           W, 77-67           L, 72-62           W, 100-85           W, 77-66
12/16/91 2/1/93 3/1/93 12/11/93 1/13/94 2/19/94 1/26/95 2/20/95 1/13/96 2/12/96 1/18/97 2/17/97 12/4/97 1/13/98	H/A/N A A H N H A A A H H A A A H H A A	Result           L, 90-76           L, 77-74           W, 89-86           L, 82-77           L, 70-66           L, 101-98 (OT)           L, 78-70           W, 74-62           W, 77-67           L, 72-62           W, 100-85           W, 77-66           W, 68-66 (OT)
12/16/91 2/1/93 3/1/93 12/11/93 1/13/94 2/19/94 1/26/95 2/20/95 1/13/96 2/12/96 1/18/97 2/17/97 12/4/97 1/13/98 12/5/98	H/A/N A A H N H A A H H A A A H H A A A A	Result           L, 90-76           L, 77-74           W, 89-86           L, 82-77           L, 70-66           L, 101-98 (OT)           L, 78-70           W, 71-64           W, 77-67           L, 72-62           W, 100-85           W, 77-66           W, 68-66 (OT)           L, 74-64
12/16/91 2/1/93 3/1/93 12/11/93 1/13/94 2/19/94 1/26/95 2/20/95 1/13/96 2/12/96 1/18/97 2/17/97 12/4/97 1/13/98 12/5/98 2/2/99	H/A/N A A H N H A A H H A A H H A A H H A A H H A A H H A A H H H A A A H H A	Result           L, 90-76           L, 77-74           W, 89-86           L, 82-77           L, 70-66           L, 101-98 (OT)           L, 78-70           W, 71-64           W, 72-62           W, 100-85           W, 77-66           W, 68-66 (OT)           L, 74-64           L, 85-69
12/16/91 2/1/93 3/1/93 12/11/93 1/13/94 2/19/94 1/26/95 2/20/95 1/13/96 2/12/96 1/18/97 2/17/97 12/4/97 1/13/98 12/5/98 2/2/99 1/20/00	H/A/N A A H N H A A H H A A H H A A A H A A A A	Result           L, 90-76           L, 77-74           W, 89-86           L, 82-77           L, 70-66           L, 101-98 (OT)           L, 78-70           W, 71-64           W, 77-67           L, 72-62           W, 100-85           W, 77-66           W, 68-66 (OT)           L, 74-64           L, 85-69           W, 79-62
12/16/91 2/1/93 3/1/93 12/11/93 1/13/94 2/19/94 1/26/95 2/20/95 1/13/96 2/12/96 1/18/97 2/17/97 12/4/97 1/13/98 12/5/98 2/2/99 1/20/00 2/17/00	H/A/N A A H N H A A H H A A H H A A H H A A H H A A H H A A H H A A H H H A A A H H A A A H H A A H H A	Result           L, 90-76           L, 77-74           W, 89-86           L, 82-77           L, 70-66           L, 101-98 (OT)           L, 78-70           W, 71-64           W, 74-62           W, 77-67           L, 72-62           W, 100-85           W, 77-66           W, 68-66 (OT)           L, 74-64           L, 85-69           W, 79-62           W, 69-68
12/16/91 2/1/93 3/1/93 12/11/93 1/13/94 2/19/94 1/26/95 2/20/95 1/13/96 2/12/96 1/18/97 2/17/97 12/4/97 1/13/98 12/5/98 2/2/99 1/20/00 2/17/00 1/20/01	H/A/N A A H N H A A H H A A H H A A A H A A A A	Result           L, 90-76           L, 77-74           W, 89-86           L, 82-77           L, 70-66           L, 101-98 (OT)           L, 78-70           W, 71-64           W, 74-62           W, 77-67           L, 72-62           W, 100-85           W, 77-66           W, 68-66 (OT)           L, 74-64           L, 85-69           W, 79-62           W, 69-68           L, 63-61
12/16/91 2/1/93 3/1/93 12/11/93 1/13/94 2/19/94 1/26/95 2/20/95 1/13/96 2/12/96 1/18/97 2/17/97 12/4/97 1/13/98 12/5/98 2/2/99 1/20/00 2/17/00	H/A/N A A H N H A A H H A A H H A A H H A A H H A H H A H H A H H H H A A H H H H A A H	Result           L, 90-76           L, 77-74           W, 89-86           L, 82-77           L, 70-66           L, 101-98 (OT)           L, 78-70           W, 71-64           W, 74-62           W, 77-67           L, 72-62           W, 100-85           W, 77-66           W, 68-66 (OT)           L, 74-64           L, 85-69           W, 79-62           W, 69-68
12/16/91 2/1/93 3/1/93 12/11/93 1/13/94 2/19/94 1/26/95 2/20/95 1/13/96 2/12/96 1/18/97 2/17/97 12/4/97 1/13/98 2/2/99 1/20/00 2/17/00 1/20/01 2/17/01	H/A/N A A H H A A H H A A H H A A H H A A H H A A	Result           L, 90-76           L, 77-74           W, 89-86           L, 82-77           L, 70-66           L, 101-98 (OT)           L, 78-70           W, 74-62           W, 71-64           W, 72-62           W, 100-85           W, 77-66           U, 68-66 (OT)           L, 85-69           W, 79-62           W, 69-68           L, 63-61           L, 86-77
12/16/91 2/1/93 3/1/93 12/11/93 1/13/94 2/19/94 1/26/95 2/20/95 1/13/96 2/12/96 1/13/96 2/12/96 1/18/97 2/17/97 12/4/97 1/13/98 12/5/98 2/2/99 1/20/00 2/17/00 1/20/01 2/17/01 1/26/02 2/21/02 1/25/03	H/A/N A A H N H A A H H A A H H A A H H A A H H H A A H H H A A H H H A A H H H H A A A H H H A A H H A A H H A A A H H A A A H H A A A H H A A A H H A A A A A H A A A A H H A A A A H A A A A A A H A A A A H A	$\begin{array}{c} \textbf{Result} \\ L, 90-76 \\ L, 77-74 \\ W, 89-86 \\ L, 82-77 \\ L, 70-66 \\ I, 101-98 (OT) \\ L, 78-70 \\ W, 71-64 \\ W, 74-62 \\ W, 77-67 \\ L, 72-62 \\ W, 100-85 \\ W, 77-66 \\ W, 68-66 (OT) \\ L, 74-64 \\ L, 85-69 \\ W, 79-62 \\ W, 69-68 \\ L, 63-61 \\ L, 86-77 \\ L, 89-88 \\ L, 84-72 \\ L, 83-60 \\ \end{array}$
12/16/91 2/1/93 3/1/93 12/11/93 1/13/94 2/19/94 1/26/95 2/20/95 1/13/96 2/12/96 1/13/96 2/12/96 1/18/97 2/17/97 12/4/97 1/13/98 12/5/98 2/2/99 1/20/00 2/17/00 1/20/01 2/17/01 1/26/02 2/21/02 1/25/03 2/20/03	H/A/N A A H N H A A H H A A H H A A H H A A H H A A A H H A A A H H A A A H A	$\begin{array}{c} \textbf{Result} \\ L, 90-76 \\ L, 77-74 \\ W, 89-86 \\ L, 82-77 \\ L, 70-66 \\ I, 101-98 (OT) \\ L, 78-70 \\ W, 71-64 \\ W, 74-62 \\ W, 77-67 \\ L, 72-62 \\ W, 100-85 \\ W, 77-66 \\ W, 68-66 (OT) \\ L, 74-64 \\ L, 85-69 \\ W, 79-62 \\ W, 69-68 \\ I, 63-61 \\ L, 86-77 \\ L, 89-88 \\ L, 84-72 \\ L, 83-60 \\ L, 104-76 \\ \end{array}$
12/16/91 2/1/93 3/1/93 12/11/93 1/13/94 2/19/94 1/26/95 2/20/95 1/13/96 2/12/96 1/13/96 2/12/96 1/13/97 2/17/97 12/4/97 1/13/98 12/5/98 2/2/99 1/20/00 2/17/00 1/20/01 2/17/00 1/26/02 2/21/02 1/25/03 2/20/03 1/10/04	H/A/N A A H N H A A H H A A H H A A H H A A H H A A A H H A A A H A A A H A A A A H A	ResultL, 90-76L, 77-74W, 89-86L, 82-77L, 70-66L, 101-98 (OT)L, 78-70W, 71-64W, 77-67L, 72-62W, 100-85W, 77-66W, 68-66 (OT)L, 74-64L, 85-69W, 79-62W, 69-68L, 63-61L, 86-77L, 89-88L, 84-72L, 83-60L, 104-76L, 70-68
12/16/91 2/1/93 3/1/93 12/11/93 1/13/94 2/19/94 1/26/95 2/20/95 1/13/96 2/12/96 1/13/96 2/12/96 1/13/96 2/12/97 1/13/98 12/5/98 2/2/99 1/20/00 2/17/00 1/20/01 2/17/01 1/26/02 2/21/02 1/25/03 2/20/03 1/10/04 1/29/04	H/A/N A A H N H A A H H A A H H A A H H A A H H A A H H A A H H A A H H A A A H H A A A H A A A H A	ResultL, 90-76L, 77-74W, 89-86L, 82-77L, 70-66L, 101-98 (OT)L, 78-70W, 71-64W, 77-67L, 72-62W, 100-85W, 77-66W, 68-66 (OT)L, 74-64L, 85-69W, 79-62W, 69-68L, 63-61L, 86-77L, 89-88L, 84-72L, 83-60L, 104-76L, 70-68W, 72-64
12/16/91 2/1/93 3/1/93 12/11/93 1/13/94 2/19/94 1/26/95 2/20/95 1/13/96 2/12/96 1/13/96 2/12/96 1/13/96 2/12/97 1/13/98 12/5/98 2/2/99 1/20/00 2/17/00 1/20/01 2/21/02 1/25/03 2/20/03 1/10/04 1/29/04 1/8/05	H/A/N A A H N H A A H H A A H H A A H H A A H H A A H H H A A H H H A A H H H A A H H H A A H H H A A A H H A A A H H A A A H H A A A A H H A	ResultL, 90-76L, 77-74W, 89-86L, 82-77L, 70-66L, 101-98 (OT)L, 78-70W, 71-64W, 74-62W, 77-67L, 72-62W, 100-85W, 77-66W, 68-66 (OT)L, 74-64L, 85-69W, 79-62W, 69-68L, 63-61L, 86-77L, 89-88L, 84-72L, 83-60L, 104-76L, 70-68W, 72-64L, 81-73
12/16/91 2/1/93 3/1/93 12/11/93 1/13/94 2/19/94 1/26/95 2/20/95 1/13/96 2/12/96 1/18/97 2/17/97 12/4/97 1/13/98 12/5/98 2/2/99 1/20/00 2/17/00 1/20/01 2/21/02 1/25/03 2/20/03 1/10/04 1/29/04 1/8/05 1/27/05	H/A/N A A H N H A A H H A A H H A A H H A A H H A A A H H A A A H H A A A H A A H A A A A H A	ResultL, 90-76L, 77-74W, 89-86L, 82-77L, 70-66L, 101-98 (OT)L, 78-70W, 71-64W, 74-62W, 77-67L, 72-62W, 100-85W, 77-66W, 68-66 (OT)L, 74-64L, 85-69W, 79-62W, 69-68L, 63-61L, 86-77L, 89-88L, 84-72L, 83-60L, 104-76L, 70-68W, 72-64L, 81-73L, 75-69
12/16/91 2/1/93 3/1/93 12/11/93 1/13/94 2/19/94 1/26/95 2/20/95 1/13/96 2/12/96 1/18/97 2/12/96 1/18/97 2/17/97 12/4/97 1/13/98 12/5/98 2/2/99 1/20/00 2/17/00 1/20/01 2/27/00 2/21/02 1/25/03 2/20/03 1/10/04 1/29/04 1/8/05 1/27/05 12/19/05	H/A/N A A H N H A A H H A A H H A A H H A A H H A A A H H A A A H H A A A H A A A H A	ResultL, 90-76L, 77-74W, 89-86L, 82-77L, 70-66L, 101-98 (OT)L, 78-70W, 71-64W, 77-67L, 72-62W, 100-85W, 77-66W, 68-66 (OT)L, 74-64L, 85-69W, 79-62W, 69-68L, 63-61L, 86-77L, 89-88L, 84-72L, 83-60L, 104-76L, 70-68W, 72-64L, 81-73L, 75-69W, 80-67
12/16/91 2/1/93 3/1/93 12/11/93 1/13/94 2/19/94 1/26/95 2/20/95 1/13/96 2/12/96 1/18/97 2/17/97 12/4/97 1/13/98 12/5/98 2/2/99 1/20/00 2/17/00 1/20/01 2/21/02 1/25/03 2/20/03 1/10/04 1/29/04 1/8/05 1/27/05	H/A/N A A H N H A A H H A A H H A A H H A A H H A A A H H A A A H H A A A H A A H A A A A H A	ResultL, 90-76L, 77-74W, 89-86L, 82-77L, 70-66L, 101-98 (OT)L, 78-70W, 71-64W, 74-62W, 77-67L, 72-62W, 100-85W, 77-66W, 68-66 (OT)L, 74-64L, 85-69W, 79-62W, 69-68L, 63-61L, 86-77L, 89-88L, 84-72L, 83-60L, 104-76L, 70-68W, 72-64L, 81-73L, 75-69

	BVL DEGI	
1/12/07	А	I 70 48
1/13/07		L, 70-48
12/17/07	Α	L, 80-75
1/12/08	Н	L, 81-79
12/4/08	А	L, 80-71
2/28/09	Н	W, 79-65
3/6/09*	Ν	L, 63-55
12/3/09	Н	L, 74-66
2/27/10	А	L, 73-63
12/2/10	Α	L, 70-49
2/26/11	Н	L, 77-64
	A	
1/21/12		L, 62-56
1/19/13	Н	L, 88-74
3/6/13*	Ν	L, 73-66
	A	L, 82-75
1/18/14		
1/10/15	Н	W, 75-72 (OT)
3/5/15	Ν	L, 76-65
		_,,
	Murray S	
Mu	irray State l	eads 46-4
	Home: 3	
	Away: 1	-24
Date	H/A/N	Result
1956-57	N/A	L, 80-74
12/13/78	А	L, 75-65
2/9/81	Н	L, 59-58
1/13/93	А	L, 92-66
2/10/93	Н	L, 100-74
1/22/94	Α	L, 99-70
2/28/94	Н	L, 80-77
1/21/95	Н	L, 83-70
2/27/95	А	L, 107-75
1/20/96	Н	L, 80-68
2/17/96	А	L, 87-81
1/6/97	Η	L, 80-68
2/1/97	Α	L, 88-69
1/10/98	Н	L, 67-56
2/7/98	А	L, 94-66
1/9/99	Α	L, 87-58
2/6/99	Н	W, 74-73
	Н	L, 94-79
1/8/00		
2/5/00	А	L, 90-72
1/6/01	А	L, 76-69
2/3/01	Н	W, 80-73
1/3/02	А	L, 90-76
2/2/02	Н	L, 92-74
2/1/03	А	L, 89-70
3/1/03		
	Н	L, 80-59
1/20/04	Α	L, 94-70
2/17/04	Н	L, 77-44
1/18/05	Н	L, 96-70
2/15/05	Α	L, 80-56
1/21/06	Н	L, 79-73
2/25/06	А	L, 81-63
2/28/06*	А	L, 65-52
1/20/07	А	L, 78-65
2/24/07	Н	L, 74-52
1/19/08	Н	L, 76-72
3/1/08	Α	L, 98-59
1/5/09	Н	W, 75-71
2/23/09	A	L, 74-59
1/4/10	А	L, 83-59
1/30/10	Α	L, 77-45
12/21/10	Н	L, 66-54
1/29/11	А	L, 92-75
10/01/11		T = 0 = 1

2/4/12	11	L, 05-50
1/3/13	Н	L, 73-62
2/28/13	А	W, 69-68
1/5/14	A	L, 91-77
2/27/14	Η	L, 86-72
1/31/15	А	L, 65-62
2/28/15	Η	L, 73-67
Mur	ray State J	r. Varsity
Murr	ay State JV	leads 4-3
Date	H/A/N	Result
1951-52	N/A	L, 98-25
1951-52	N/A	L, 81-41
1953-54	N/A	W, 90-73
1954-55	N/A	L, 75-69
1954-55	N/A	L, 56-50
1955-56	N/A	W, 79-74
1956-57	N/A	W, 68-67
	Nebrasl	ka
N	ebraska lea	
10	Away: 0	
Date	$H/\Lambda/N$	Result
11/28/14	A	L, 75-64
11/20/14	A	L, 75-04
	New York	State
	ſ Martin le	
01		
-	Home: 1	
		Result
1/2/81	Η	W, 76-61
	Nicholls S	
Nicl	holls State	leads 7-5
	Home: 4	-2
	Away: 1	-5
Date		Result
2/22/72*	A	W, 111-94
1/15/73	Н	W, 75-72
2/2/73	Α	L, 87-64
12/17/73	Н	W, 73-64
2/2/75	А	L, 76-74
2/7/76	Н	L, 81-64
1/8/77	Н	W, 80-70
2/11/77	A	L, 118-94
11/25/77	A	L, 70-63
2/6/78	Н	W, 83-73
12/2/78	Н	L, 77-74
2/3/79	Α	L, 114-91
	North Alal	
North		eads 28-21
	Home: 14	
	Away: 7-	-14
Date	H/A/N	Result
1/30/61	А	L, 72-69
2/2/61	Η	W, 87-76
1961-62	А	L, 79-77
1961-62	Н	L, 89-82
1/10/63	H	W, 86-69
2/16/63	A	L, 94-78
12/11/63	H	L, 73-65
1963-64	Н	W, 79-76
12/11/71	Η	W, 83-82
2/5/72	۸	I 99 75

2/5/72

1/25/73

L. 88-75

L, 91-81

А

Η

2/4/12

Н

L, 65-58

12/21/11

А

L, 78-54

UXM

-		-	
657	50	15	55
85	55	225	
20	÷.	207	10
88	88	88.	100
1.000	9¥,	1999	62

and the second second		
2/23/73	А	L, 84-68
1/26/74	А	L, 83-80
	H	
2/6/74		L, 83-80
1/16/75	Н	W, 73-72
2/6/75	Н	L, 74-58
1/10/76	Н	L, 62-59
1975-76*	N/A	L, 58-56
1/15/77	Н	L, 68-62
2/19/77	A	L, 82-73
1/27/78	Α	W, 51-50
1/30/78	Н	L, 57-55
1/25/79	Α	L, 86-81
2/15/79	Н	L, 92-75
1/16/80	Н	L, 72-64
1/24/80	A	L, 81-63
1/12/81	Н	W, 83-66
1/17/81	Α	L, 49-43
1/4/82	Н	W, 52-45
1/30/82	Α	W, 55-54
1/29/83	Н	W, 101-89
2/26/83	A	W, 68-63
1/28/84	A	L, 77-71
2/25/84	Н	W, 81-77
2/9/85	Α	W, 67-61
2/23/85	Н	W, 80-77
1/4/86	А	W, 80-71
2/6/86	Н	W, 80-75
1/15/87	Н	W, 66-58
2/12/87	A	W, 76-69
1/14/88	A	W, 83-74
2/25/88	Н	W, 114-86
3/3/88*	N/A	L, 56-55
1/12/89	Н	L, 98-80
2/25/89	Α	L, 94-68
1/18/90	А	L, 88-63
3/1/90	H	W, 99-94(OT)
1/7/91	A	L, 90-58
2/4/91	Н	L, 89-79
TT	<b>North C</b> T Martin 1	
0		
Diti	Home:	
Date	H/A/N	
12/3/80	Н	W, 107-72
	North D	akota
	Series tie	ed 1-1
	Home:	
	Away:	
Data		Result
<u>Date</u>		
12/12/79	A	L, 79-64
12/5/80	Н	W, 62-59
	orth Dake	
North	Dakota S	tate leads 2-0
	Home:	0-1
	Away:	0-1
Date		Result
12/7/78	H	L, 84-71
	A	L, 84-71 L, 72-69
12/13/79	Α	L, /2-09

	North Te	xas
No	orth Texas le	eads 1-0
_ 10	Neutral:	
Data		
Date		Result
12/30/04	Ν	L, 75-70
N	E Miss. Jr. (	College
	T Martin le	
	H/A/N	<u>Kesuit</u>
1953-54	N/A	W, 84-60
N	lorthern A	rizona
	Series tied	1-1
	Home: 1	-0
	Away: 0	
D (		
Date		Result
12/8/01	Н	W, 54-51
12/21/02	А	L, 92-76
N	orthern Ke	ntu dar
U	T Martin le	
	Home: 1	
	Away: 1	-0
Date		Result
12/7/13	Н	W, 79-66
12/3/14	А	W, 71-56
	Northwe	est
	Series tied	1-1
Date	H/A/N	Result
1952-53	NT/A	L, 68-61
	N/A	
1952-53	N/A	W, 78-56
	Northwes	tern
Not	thwestern	leads 1-0
1101		
	Away: 0	-1
Date		Result
11/22/96	А	L, 61-55
N	orthwester	n State
	Series tied	
	Home: 1	
	Away: 1	
Date	H/A/N	Result
2/23/74	А	L, 100-83
2/22/75	Н	W, 90-74
11/20/10	A	L, 103-94
3/19/15	Α	W, 104-79
	Oakland	City
U	T Martin le	ads 5-4
6	Home: 1	
<b>D</b> (	Away: 1	
Date	H/A/N	Result
1955-56	N/A	W, 71-65
1956-57	N/A	L, 96-86
1956-57	N/A	L, 81-62
1957-58	N/A	W, 83-75
1957-58	N/A	W, 70-59
1958-59	N/A	L, 94-91
1958-59	N/A	L, 80-67
12/5/81	A	W, 81-76
12/1/92	H	W, 82-71
14/1/74	11	11,02-/1

	Ohio	
	Ohio lead	s 1-0
	Away (	)-1
Data		Result
Date		
11/13/11	А	L, 74-65
	Ohio St	ate
O	hio State le	ads 2-0
	Away: 0	)-2
Date	H/A/N	Result
12/14/98	A	L, 92-56
12/27/10	А	L, 100-40
	Ole Mi	
C	le Miss lea	ads 2-0
	Away: 0	)-2
Date		Result
12/16/01	A	L, 83-72
12/21/04	A	L, 92-64
12/21/04	А	L, 92-04
	Olive	
U	Г Martin le	
	Away: 1	
Date	H/A/N	Result
12/22/79	А	W, 77-58
		,,,,,,
	Oral Rob	orte
	Series tied	
	Home:	
	Away: 0	)-1
Date	H/A/N	Result
1/14/95	Н	W, 83-70
3/2/96	А	L, 85-69
0/2/20		2,00 05
	Otterbe	in
T 77		
U	Г Martin le	
	Home:	
	H/A/N	Result
12/3/83	Н	W, 110-84
Pa	ducah Jr.	College
Paduca	ah Ir. Colle	ge leads 8-3
Date	H/A/N	Result
	N/A	I 09 47
1951-52		L, 98-47
1951-52	N/A	L, 85-70
1952-53	N/A	L, 87-72
1952-53	N/A	L, 81-65
1954-55	N/A	W, 95-75
1955-56	N/A	L, 93-81
1955-56	N/A	W, 70-60
1956-57	N/A	L, 70-66
	N/A	
1956-57		L, 92-70
1957-58	N/A	W, 97-73
1957-58	N/A	L, 72-69
Par	sons Inde	pendent
	Г Martin le	
Date	H/A/N	Result
1954-55	N/A	W, 88-63
1751-55	11/11	11,00-03
7.1	40.1-T 1	
	t Oak Ind	
U	Г Martin le	eads 1-0
Date	H/A/N	Result

	Series tie	ed 1-1
	Home:	
	Away:	
		Result
1/2/04	H	W, 76-65(OT)
12/18/04	А	L, 79-66
	Presbyt	erian
UT		leads 2-0
	Home:	
	Away:	
Date	H/A/N	Result
12/16/13	Α	W, 73-70
12/20/14	Н	W, 77-60
	Purd	
D	urdue le	
1	Away:	
Date		Result
12/16/96	A	L, 75-45
12/12/97	А	L, 87-56
12/28/05	Α	L, 62-54
	Quin	
Ç	Quincy le	
<b>D</b> (	Home:	
		Result
1/3/89	Н	L, 82-64
	Radfo	ord
R	adford le	
	Home:	1-0
	Home: Away:	
Date	Away:	
Date 11/25/95	Away:	1-0
Date 11/25/95 11/26/96	Away: H/A/N	1-0 Result
11/25/95	Away: H/A/N A H	1-0 <u>Result</u> L, 92-77 L, 82-59
11/25/95 11/26/96	Away: H/A/N A H Reinha	1-0 <u>Result</u> L, 92-77 L, 82-59 ardt
11/25/95 11/26/96	Away: H/A/N A H Reinha	1-0 <u>Result</u> L, 92-77 L, 82-59 ardt leads 1-0
11/25/95 11/26/96 UT	Away: H/A/N A H Reinha Martin Home:	1-0 <u>Result</u> L, 92-77 L, 82-59 ardt leads 1-0 1-0
11/25/95 11/26/96 UT Date	Away: H/A/N A H Reinha Martin Home: H/A/N	1-0 <u>Result</u> L, 92-77 L, 82-59 ardt leads 1-0 1-0 <u>Result</u>
11/25/95 11/26/96 UT	Away: H/A/N A H Reinha Martin Home:	1-0 <u>Result</u> L, 92-77 L, 82-59 ardt leads 1-0 1-0
11/25/95 11/26/96 UT <u>Date</u> 11/22/04	Away: H/A/N A H Reinha Martin Home: H/A/N H	1-0 <u>Result</u> L, 92-77 L, 82-59 ardt leads 1-0 1-0 <u>Result</u> W, 84-79
11/25/95 11/26/96 UT Date 11/22/04	Away: <u>H/A/N</u> A H Reinha Martin Home: <u>H/A/N</u> H	1-0 <u>Result</u> L, 92-77 L, 82-59 ardt leads 1-0 1-0 <u>Result</u> W, 84-79
11/25/95 11/26/96 UT Date 11/22/04	Away: H/A/N A H Reinha 'Martin Home: H/A/N H Rhodes C 'Martin Home:	1-0 <u>Result</u> L, 92-77 L, 82-59 ardt leads 1-0 1-0 <u>Result</u> W, 84-79 College leads 8-6 5-4
11/25/95 11/26/96 UT Date 11/22/04	Away: H/A/N A H Reinha 'Martin Home: H/A/N H Rhodes C 'Martin Home: Away:	1-0 <u>Result</u> L, 92-77 L, 82-59 ardt leads 1-0 1-0 <u>Result</u> W, 84-79 College leads 8-6 5-4 3-2
11/25/95 11/26/96 UT Date 11/22/04	Away: H/A/N A H Reinha 'Martin Home: H/A/N H Rhodes C 'Martin Home:	1-0 <u>Result</u> L, 92-77 L, 82-59 ardt leads 1-0 1-0 <u>Result</u> W, 84-79 College leads 8-6 5-4 3-2
11/25/95 11/26/96 UT Date 11/22/04 E UT Date 1/3/68	Away: H/A/N A H Reinha Martin Home: H/A/N H Rhodes C Martin Home: Away: H/A/N A	1-0 <u>Result</u> L, 92-77 L, 82-59 ardt leads 1-0 1-0 <u>Result</u> W, 84-79 College leads 8-6 5-4 3-2 <u>Result</u> L, 82-81
11/25/95 11/26/96 UT Date 11/22/04 E UT Date 1/3/68 11/30/68	Away: H/A/N A H Reinha Martin Home: H/A/N H Rhodes C Martin Home: Away: H/A/N A H	1-0 <b>Result</b> L, 92-77 L, 82-59 <b>ardt</b> leads 1-0 1-0 <b>Result</b> W, 84-79 <b>College</b> leads 8-6 5-4 3-2 <b>Result</b> L, 82-81 L, 82-81 L, 86-72
11/25/95 11/26/96 UT Date 11/22/04 E UT Date 1/3/68 11/30/68 1/21/69	Away: H/A/N A H Reinha Martin Home: H/A/N H Rhodes C Martin Home: Away: H/A/N A H A	1-0 <b>Result</b> L, 92-77 L, 82-59 <b>ardt</b> leads 1-0 1-0 <b>Result</b> W, 84-79 <b>College</b> leads 8-6 5-4 3-2 <b>Result</b> L, 82-81 L, 86-72 L, 77-76
11/25/95 11/26/96 UT Date 11/22/04 E UT Date 1/3/68 11/30/68 11/30/68 11/21/69 12/1/69	Away: H/A/N A H Reinha Martin Home: H/A/N H Rhodes C Martin Home: Away: H/A/N A H A H	1-0 <b>Result</b> L, 92-77 L, 82-59 <b>ardt</b> leads 1-0 1-0 <b>Result</b> W, 84-79 <b>College</b> leads 8-6 5-4 3-2 <b>Result</b> L, 82-81 L, 86-72 L, 77-76 W, 86-85
11/25/95 11/26/96 UT Date 11/22/04 <b>F</b> UT Date 1/3/68 11/30/68 1/21/69 12/1/69 12/1/69 1/19/70	Away: H/A/N A H Reinha 'Martin Home: H/A/N H Rhodes C 'Martin Home: Away: H/A/N A H A H A H A	1-0 <b>Result</b> L, 92-77 L, 82-59 <b>ardt</b> leads 1-0 1-0 <b>Result</b> W, 84-79 <b>College</b> leads 8-6 5-4 3-2 <b>Result</b> L, 82-81 L, 86-72 L, 77-76 W, 86-85 W, 91-80
11/25/95 11/26/96 UT Date 11/22/04 <b>F</b> UT Date 1/3/68 11/30/68 1/21/69 12/1/69 12/1/69 12/1/70	Away: H/A/N A H Reinha 'Martin Home: H/A/N H Away: H/A/N A H A H A A H A A A	1-0 <b>Result</b> L, 92-77 L, 82-59 <b>ardt</b> leads 1-0 1-0 <b>Result</b> W, 84-79 <b>College</b> leads 8-6 5-4 3-2 <b>Result</b> L, 82-81 L, 82-81 L, 82-81 L, 82-81 L, 82-81 U, 82-81 L, 82-81 L, 82-81 U, 82-81 L, 82-81 U, 92-80 U, 92
11/25/95 11/26/96 UT Date 11/22/04 <b>F</b> UT Date 1/3/68 11/30/68 11/30/68 12/1/69 12/1/69 12/1/70 12/1/70 2/6/71	Away: H/A/N A H Reinha 'Martin Home: H/A/N H Away: H/A/N A H A A H A A H A H A H	1-0 Result L, 92-77 L, 82-59 ardt leads 1-0 1-0 Result W, 84-79 College leads 8-6 5-4 3-2 Result L, 82-81 L, 86-72 L, 77-76 W, 86-85 W, 91-80 W, 94-88 L, 86-83
11/25/95 11/26/96 UT Date 11/22/04 F UT Date 1/3/68 11/30/68 11/30/68 12/1/69 12/1/69 12/1/70 12/1/70 2/6/71 11/28/72	Away: H/A/N A H Reinha 'Martin Home: H/A/N H Away: H/A/N A H A A H A A H A A H A A	1-0 Result L, 92-77 L, 82-59 ardt leads 1-0 1-0 Result W, 84-79 College leads 8-6 5-4 3-2 Result L, 82-81 L, 86-72 L, 77-76 W, 86-85 W, 91-80 W, 94-88 L, 86-83 W, 72-60
11/25/95 11/26/96 UT Date 11/22/04 F UT Date 1/3/68 11/30/68 1/21/69 12/1/69 12/1/69 12/1/70 2/6/71 11/28/72 1/6/73	Away: H/A/N A H Reinha 'Martin Home: H/A/N H Away: H/A/N A H A A H A A H A H A H	1-0 Result L, 92-77 L, 82-59 ardt leads 1-0 1-0 Result W, 84-79 College leads 8-6 5-4 3-2 Result L, 82-81 L, 86-72 L, 77-76 W, 86-85 W, 91-80 W, 94-88 L, 86-83 W, 72-60 W, 87-59
11/25/95 11/26/96 UT Date 11/22/04 F UT Date 1/3/68 11/30/68 11/30/68 12/1/69 12/1/69 12/1/70 12/1/70 2/6/71 11/28/72	Away: H/A/N A H Reinha 'Martin Home: H/A/N H Away: H/A/N A H A H A H A H A H A H A H A H A H	1-0 Result L, 92-77 L, 82-59 ardt leads 1-0 1-0 Result W, 84-79 College leads 8-6 5-4 3-2 Result L, 82-81 L, 86-72 L, 77-76 W, 86-85 W, 91-80 W, 94-88 L, 86-83 W, 72-60
11/25/95 11/26/96 UT Date 11/22/04 F UT Date 1/3/68 11/30/68 1/21/69 12/1/69 12/1/69 12/1/70 22/6/71 11/28/72 1/6/73 1/9/85	Away: H/A/N A H Reinha 'Martin Home: H/A/N H Chodes C 'Martin Home: Away: H/A/N A H A A H A A H A H H A A H H H H H H H H H H H H H	1-0 Result L, 92-77 L, 82-59 ardt leads 1-0 1-0 Result W, 84-79 College leads 8-6 5-4 3-2 Result L, 82-81 L, 82-81 L, 86-72 L, 77-76 W, 86-85 W, 91-80 W, 94-88 L, 86-83 W, 72-60 W, 87-59 W, 85-72
11/25/95 11/26/96 UT Date 11/22/04 F UT <u>Date</u> 1/3/68 11/30/68 1/21/69 12/1/69 12/1/69 12/1/70 22/6/71 11/28/72 1/6/73 1/9/85 1/22/87	Away: H/A/N A H Reinha 'Martin Home: H/A/N H Rhodes C 'Martin Home: Away: H/A/N A H A A H A A H A H H H H	1-0 Result L, 92-77 L, 82-59 ardt leads 1-0 1-0 Result W, 84-79 College leads 8-6 5-4 3-2 Result L, 82-81 L, 82-81 L, 86-72 L, 77-76 W, 86-85 W, 91-80 W, 94-88 L, 86-83 W, 72-60 W, 87-59 W, 85-72 W, 93-63
11/25/95 11/26/96 UT Date 11/22/04 F UT Date 1/3/68 1/3/68 1/30/68 1/21/69 12/1/69 12/1/70 2/6/71 11/28/72 1/6/73 1/9/85 1/22/87 12/17/88	Away: H/A/N A H Reinha Martin Home: H/A/N H Chodes C Martin Home: Away: H/A/N A H A A H A H A H A H H H H H H H H H H H H H	1-0 Result L, 92-77 L, 82-59 ardt leads 1-0 1-0 Result W, 84-79 College leads 8-6 5-4 3-2 Result L, 82-81 L, 86-72 L, 77-76 W, 86-85 W, 91-80 W, 94-88 L, 86-83 W, 72-60 W, 87-59 W, 85-72 W, 93-63 L, 63-58

UTI

Portland State

## 2015-16 UT MARTIN MER'S BASKETBALL

1954-55

N/A

W, 76-61

UXM

**W**atu

R	ivers Indep	endent
	T Martin le	
Date	H/A/N	Result
1953-54	N/A	W, 84-58
F U	<b>Rochester C</b> T Martin le	college
Ũ	Home: 3	
Date	H/A/N	
12/13/03	Н	W, 88-64
11/19/11	Η	W, 76-59 W, 79-64
11/15/13	Н	W, 79-64
U	<b>Rust Col</b> l T Martin le	ads 8-2
	Home: 8	
Date		Result
12/19/81	Н	W, 69-60
12/22/82	Н	W, 64-50
12/22/83	Н	W, 71-44
11/26/84	H H	W, 100-67
11/30/85		W, 88-70
12/1/86 12/16/87	H H	W, 72-69 W, 75-60
12/16/8/	п Н	VV, 75-60
12/13/88	Н	L, 76-75 L, 67-66
12/11/89	Н	L, 67-66 W, 62-59
12/10/90	11	W, 02-57
Rutl	nerford Ind	ependent
U	T Martin le	
	H/A/N	
1953-54	N/A	W, 69-55
	Saint Lo	nis
Sa	int Louis le	
	Away: 1	
Date	H/A/N	Result
2/21/96	А	L, 91-65
11/22/02	А	W, 63-58
12/16/06	А	L, 77-53
12/15/12	А	L, 73-51
S	t. Louis Ch	ristian
	T Martin le	
	Home: 1	-0
Date	H/A/N	Result
1/5/91	Н	W, 113-37
	St Man	r <sup>2</sup> o
TT	<b>St. Mar</b> T Martin le	
0	Home: 2	
	Away: 1	
Date	H/A/N	Result
12/21/79	A	W, 75-74
1/29/01	Н	W, 112-64
11/29/01	Н	W, 109-38
тт	Saint Pet	
U	T Martin le Home: 1	
	Home: 1 Away: 1	
Date	H/A/N	-0 Result
Date 2/17/07	H H	W, 59-58
2/1//0/		11, 39-30

12/1/07

А

W, 78-74

	C4 W	(111)
	St. Xavier . Xavier lea	
51	Away: 0	
Data		Result
Date 11/25/85	A	L, 56-53
11/25/05	л	L, 50-55
	Samfor	rd.
S	amford lea	
	Home: 3	
	Away: 2	
Date	H/A/N	Result
12/5/92	Н	W, 75-59
2/18/93	А	L, 85-63
1/17/04	Н	L, 51-45
1/15/05	А	L, 62-59
1/5/06	Н	L, 79-65
1/26/06	А	L, 67-60
1/4/07	А	L, 55-41
1/25/07	Η	L, 71-66
1/5/08	Η	W, 63-49
1/24/08	А	W, 61-43
3/4/08*	H W	, 101-94 (3OT)
12/19/12	Η	L, 75-62
12/4/13	А	W, 89-73
-	San Die	
Sa	n Diego le	
<b>D</b> (	Away: 0	
		Result
12/19/77	А	L, 96-68
	San Franc	
San	Francisco	
San	Away: 0	
Date		
11/17/03	A	L, 73-62
11/1//05	11	L, 75-02
Sa	n Franciso	o State
	' Martin le	eads 1-0
01	Martin le Home: 1	
	Home: 1	1-0
Date	Home: 1	l-0 <b>Result</b>
	Home: I H/A/N	1-0
Date 11/28/94	Home: I H/A/N	1-0 <u>Result</u> W, 86-62
Date 11/28/94	Home: D H/A/N H IU Edward	1-0 <u>Result</u> W, 86-62
Date 11/28/94	Home: D H/A/N H IU Edward	I-0 <u>Result</u> W, 86-62 dsville e leads 7-6
Date 11/28/94	Home: 1 <u>H/A/N</u> H IU Edward dwardsvill	1-0 <b>Result</b> W, 86-62 <b>dsville</b> e leads 7-6 1-3
Date 11/28/94	Home: 1 H/A/N H IU Edward dwardsvill Home: 4	1-0 <b>Result</b> W, 86-62 <b>dsville</b> e leads 7-6 1-3
Date 11/28/94 SIU E	Home: 1 H/A/N H IU Edward dwardsvill Home: 4 Away: 2	1-0 <b>Result</b> W, 86-62 <b>dsville</b> e leads 7-6 1-3 1-4
Date 11/28/94 SIU E Date	Home: 1 H/A/N H IU Edward dwardsvill Home: 4 Away: 2 H/A/N	Result           W, 86-62           dsville           e leads 7-6           4-3           -4           Result           L, 85-75           L, 103-76
Date 11/28/94 SIU E Date 12/18/70	Home: 1 H/A/N H U Edward dwardsvill Home: 4 Away: 2 H/A/N A	1-0 <b>Result</b> W, 86-62 <b>dsville</b> e leads 7-6 1-3 1-4 <u>Result</u> L, 85-75
Date 11/28/94 SIU E Date 12/18/70 1/1/71 1/27/92 2/22/92	Home: 1 H/A/N H U Edward dwardsvill Home: 4 Away: 2 H/A/N A H H H A H A H A	Result           W, 86-62           dsville           e leads 7-6           4-3           -4           Result           L, 85-75           L, 103-76
Date 11/28/94 SIU E Date 12/18/70 1/1/71 1/27/92 2/22/92 1/25/10	Home: 1 H/A/N H U Edward dwardsvill Home: 4 Away: 2 H/A/N A H H H A H H H A H H H	1-0 <b>Result</b> W, 86-62 dsville e leads 7-6 4-3 -4 <u>Result</u> L, 85-75 L, 103-76 W, 90-87 L, 70-57 W, 68-52
Date 11/28/94 SIU E Date 12/18/70 1/1/71 1/27/92 2/22/92 1/25/10 1/24/11	Home: 1 H/A/N H U Edward dwardsvill Home: 4 Away: 2 H/A/N A H H A H H A H A A H A A	1-0 <b>Result</b> W, 86-62 dsville e leads 7-6 4-3 -4 <b>Result</b> L, 85-75 L, 103-76 W, 90-87 L, 70-57 W, 68-52 W, 78-69
Date 11/28/94 SIU E Date 12/18/70 1/1/71 1/27/92 2/22/92 1/25/10 1/24/11 1/7/12	Home: 1 H/A/N H U Edward dwardsvill Home: 4 Away: 2 H/A/N A H H A H A H A H A H A H A H A H A H	Result           W, 86-62           dsville           e leads 7-6           4-3           -4           Result           L, 85-75           L, 103-76           W, 90-87           L, 70-57           W, 68-52           W, 78-69           L, 69-65
Date 11/28/94 SIU E Date 12/18/70 1/1/71 1/27/92 2/22/92 1/25/10 1/24/11 1/7/12 1/26/13	Home: 1 H/A/N H U Edward dwardsvill Home: 4 Away: 2 H/A/N A H H A H A H A H A H A H A H A A H A A H A A H A A	Result           W, 86-62           dsville           e leads 7-6           4-3           -4           Result           L, 85-75           L, 103-76           W, 90-87           L, 70-57           W, 68-52           W, 78-69           L, 69-65           W, 65-62
Date 11/28/94 SIU E Date 12/18/70 1/1/71 1/27/92 2/22/92 1/25/10 1/24/11 1/7/12 1/26/13 2/9/13	Home: 1 H/A/N H U Edward dwardsvill Home: 4 Away: 2 H/A/N A H A H A H A H A H A H A H A H A H A	Result           W, 86-62           dsville           e leads 7-6           4-3           -4           Result           L, 85-75           L, 103-76           W, 90-87           L, 70-57           W, 68-52           W, 78-69           L, 69-65           W, 65-62           W, 77-68
Date 11/28/94 SIU E Date 12/18/70 1/1/71 1/27/92 2/22/92 1/25/10 1/24/11 1/7/12 1/26/13 2/9/13 1/25/14	Home: 1 H/A/N H UEdward dwardsvill Home: 4 Away: 2 H/A/N A H H A H A H A H A H A H A H A H A H	Result           W, 86-62           dsville           e leads 7-6           4-3           -4           Result           L, 85-75           L, 103-76           W, 90-87           L, 70-57           W, 68-52           W, 78-69           L, 69-65           W, 65-62           W, 77-68           L, 87-82
Date 11/28/94 SIU E Date 12/18/70 1/1/71 1/27/92 2/22/92 1/25/10 1/24/11 1/7/12 1/26/13 2/9/13 1/25/14 2/8/14	Home: 1 H/A/N H UEdward dwardsvill Home: 2 Away: 2 H/A/N A H H A H A H A H A H A H A H A H A H	Result           W, 86-62           dsville           e leads 7-6           4-3          4           Result           L, 85-75           L, 103-76           W, 90-87           L, 70-57           W, 68-52           W, 78-69           L, 69-65           W, 65-62           W, 77-68           L, 84-78
Date 11/28/94 SIU E Date 12/18/70 1/1/71 1/27/92 2/22/92 1/25/10 1/24/11 1/7/12 1/26/13 2/9/13 1/25/14 2/8/14 2/7/15	Home: 1 H/A/N H UEdward dwardsvill Home: 2 Away: 2 H/A/N A H H A H A H H A H A H A H H A H H A H H A H H A H H A H H H H	Result           W, 86-62           dsville           e leads 7-6           1-3           -4           Result           L, 85-75           L, 103-76           W, 90-87           L, 70-57           W, 68-52           W, 78-69           L, 69-65           W, 65-62           W, 77-68           L, 84-78           W, 64-59
Date 11/28/94 SIU E Date 12/18/70 1/1/71 1/27/92 2/22/92 1/25/10 1/24/11 1/7/12 1/26/13 2/9/13 1/25/14 2/8/14	Home: 1 H/A/N H UEdward dwardsvill Home: 2 Away: 2 H/A/N A H H A H A H A H A H A H A H A H A H	Result           W, 86-62           dsville           e leads 7-6           4-3          4           Result           L, 85-75           L, 103-76           W, 90-87           L, 70-57           W, 68-52           W, 78-69           L, 69-65           W, 65-62           W, 77-68           L, 84-78
Date 11/28/94 SIU E Date 12/18/70 1/1/71 1/27/92 2/22/92 1/25/10 1/24/11 1/7/12 1/26/13 2/9/13 1/25/14 2/8/14 2/7/15	Home: 1 H/A/N H UEdward dwardsvill Home: 2 Away: 2 H/A/N A H H A H A H H A H A H A H H A H H A H H A H H A H H A H H H H	Result           W, 86-62           dsville           e leads 7-6           1-3           -4           Result           L, 85-75           L, 103-76           W, 90-87           L, 70-57           W, 68-52           W, 78-69           L, 69-65           W, 65-62           W, 77-68           L, 84-78           W, 64-59
Date 11/28/94 SIU E Date 12/18/70 1/1/71 1/27/92 2/22/92 1/25/10 1/24/11 1/7/12 1/26/13 2/9/13 1/25/14 2/8/14 2/7/15	Home: 1 H/A/N H UEdward dwardsvill Home: 2 Away: 2 H/A/N A H H A H A H H A H A H A H H A H H A H H A H H A H H A H H H H	Result           W, 86-62           dsville           e leads 7-6           1-3           -4           Result           L, 85-75           L, 103-76           W, 90-87           L, 70-57           W, 68-52           W, 78-69           L, 69-65           W, 65-62           W, 77-68           L, 84-78           W, 64-59

Southeast Missouri leads 46-28         1/12/09           Southeast Missouri leads 46-28         1/22/09           Home: 22-13         1/21/10           Away: 6-31         2/9/10           Date         H/A/N         Result           1/21/162         A         L, 93-77           1/2/14/63         A         L, 10-80           1/2/14/64         H         L, 63-56           1/2/11/64         H         L, 71-55           1/2/2/17         A         L, 75-76           1/2/2/66         A         L, 75-71           1/2/2/72         A         L, 81-72           1/3/080         H         W, 97-77           1/2/2/72         A         L, 81-72           1/3/181         A         L, 73-71           1/3/82         H         W, 77-43           1/13/82         H         W, 77-43           1/13/82         H         W, 77-43           1/3/384         H         W, 78-64           1/2/17/7         1/2/17/7           1/2/184         L, 89-77         2/14/78           1/2/185         H         W, 86-65           1/2/17/84         L, 89-77         2/14/78 <td< th=""><th></th><th>BAL PR</th><th></th><th></th></td<>		BAL PR		
Home: $22.13$ $1/21/10$ Away: $6.31$ $2/9/10$ Date $H/A/N$ Result $1/3/11$ $12/14/62$ A         L, 93-77 $1/20/11$ $1/21/4/63$ A         L, 110-80 $1/5/12$ $1/21/4/63$ A         L, 110-80 $1/5/12$ $1/21/4/63$ A         L, 71-55 $12/29/12$ $1/21/16/4$ H         L, 63-56 $2/12/14$ $1965-66$ H         W, 92-84 $2/12/14$ $1/25/67$ H         W, 87-77 $2/12/15$ $1/21/771$ A         L, 95-87 $2/12/15$ $1/21/771$ A         L, 95-87 $2/12/15$ $1/3/80$ H         W, 87-71 $2/12/15$ $1/3/81$ A         L, 73-71         Date $1/13/82$ H         W, 77-43 $1/13/73$ $1/21/083$ A         L, 74-59 $1/7/77$ $1/21/084$ A         L, 74-59 $1/7/77$ $1/21/84$ H         W, 78-64	S	outheast	Missouri	1/12/09
Away: 6-31 $2/9/10$ Date         H/A/N         Result         1/3/11           12/14/62         A         L, 93-77         1/20/11           12/14/63         A         L, 10-80         1/5/12           12/14/63         A         L, 10-80         1/5/12           12/11/64         H         L, 63-56         2/9/12           12/11/64         H         L, 76-66         2/16/13           1965-66         H         W, 92-84         2/12/14           1965-66         H         L, 95-87         2/12/14           1/2/22/66         A         L, 75-71         1/24/15           1/2/27/2         A         L, 81-72         Southea           2/13/79         H         L 81-72         Southea           1/3/80         H         W, 77-43         1/13/73           1/13/82         H         W, 77-43         1/13/73           1/13/82         H         W, 77-43         1/13/73           1/13/84         H         W, 78-64         2/16/76           1/2/1/84         A         L, 74-59         1/7/77           1/2/6/86         A         K, 66-64         11/26/77           1/2/1/84	Southe	ast Misso	uri leads 46-28	1/22/09
Date         H/A/N         Result         1/3/11           12/14/62         A         L, 93-77         1/20/11           12/14/63         A         L, 110-80         1/5/12           1/8/64         H         L, 63-56         2/9/12           12/11/64         H         L, 71-55         12/29/12           12/11/64         H         L, 71-55         12/29/12           12/11/64         H         L, 71-55         12/29/12           12/12/166         A         L, 75-71         1/24/15           12/22/76         H         W, 91-87         Sout           12/22/72         A         L, 81-72         Southea           12/22/72         A         L, 81-72         Southea           1/30/80         H         W, 85-74         1/13/73           1/31/82         H         W, 77-43         1/13/73           1/21/083         A         L, 71-65         2/2/74           1982-83*         N/A         L, 83-71         2/31/75           1/3/84         H         W, 78-64         2/6/76           1/21/184         A         L, 74-59         1/777           12/5/87         A         L, 80-65         12/1/78<		Home:	22-13	1/21/10
Date         H/A/N         Result         1/3/11           12/14/62         A         L, 93-77         1/20/11           12/14/63         A         L, 110-80         1/5/12           1/8/64         H         L, 63-56         2/9/12           12/11/64         H         L, 71-55         12/29/12           12/11/64         H         L, 71-55         12/29/12           12/11/64         H         L, 71-55         12/29/12           12/12/166         A         L, 75-71         1/24/15           12/22/76         H         W, 91-87         Sout           12/22/72         A         L, 81-72         Southea           12/22/72         A         L, 81-72         Southea           1/30/80         H         W, 85-74         1/13/73           1/31/82         H         W, 77-43         1/13/73           1/21/083         A         L, 71-65         2/2/74           1982-83*         N/A         L, 83-71         2/31/75           1/3/84         H         W, 78-64         2/6/76           1/21/184         A         L, 74-59         1/777           12/5/87         A         L, 80-65         12/1/78<		Away:	6-31	
12/14/62       A       L, 93-77 $1/20/11$ $12/14/63$ A       L, 110-80 $1/5/12$ $1/8/64$ H       L, 63-56 $2/9/12$ $12/11/64$ H       L, 71-55 $12/29/12$ $12/11/64$ A       L, 76-66 $2/16/13$ $1965-66$ H       W, 92-84 $2/12/14$ $12/22/66$ A       L, 75-71 $1/24/15$ $1/25/67$ H       W, 91-87       Southea $2/12/72$ A       L, 81-72       Southea $2/13/79$ H       L 81-72       Southea $1/30/80$ H       W, 85-74 $1/13/73$ $1/3/82$ H       W, 77-43 $1/11/73$ $1/13/82$ H       W, 77-43 $1/11/73$ $1/21/083$ A       L, 71-65 $2/2/74$ $1982-83*$ N/A       L, 83-71 $2/31/75$ $1/3/84$ H       W, 88-67 $2/12/77$ $12/6/86$ A       W, 66-64 $11/26/77$ $12/7/85$ H       K, 87-76 $2/2/279$ $1/21/98$ A	Date			
12/14/63       A       L, 110-80       1/5/12         1/8/64       H       L, 63-56       2/9/12         12/11/64       H       L, 71-55       12/29/12         12/18/64       A       L, 76-66       2/16/13         1965-66       H       W, 92-84       2/12/14         1965-66       H       L, 113-86       2/22/14         12/21/70       A       L, 95-87       2/12/15         12/17/71       A       L, 95-87       2/12/15         12/17/71       A       L, 95-87       Sout         2/13/79       H       L 81-72       Southea         1/3/80       H       W, 77-43       1/13/73         1/13/82       H       W, 77-43       1/13/73         1/13/82       H       W, 77-43       1/13/73         1/21/184       A       L, 74-59       1/7/77         1/3/84       H       W, 78-64       2/16/76         1/21/84       A       L, 74-59       1/7/77         12/5/87       A       L, 89-77       2/4/78         12/3/88       A       L, 66-65       12/1/78         12/3/98       H       L, 87-76       2/2/79         1/2				
1/8/64       H       L, 63-56 $2/9/12$ $12/11/64$ H       L, 71-55 $12/29/12$ $12/18/64$ A       L, 76-66 $2/16/13$ $1965-66$ H       W, 92-84 $2/12/14$ $1965-66$ H       L, 113-86 $2/22/14$ $1965-66$ H       L, 113-86 $2/22/14$ $1/2/22/66$ A       L, 75-71 $1/24/15$ $1/2/177$ A       L, 95-87       Southeat $2/13/79$ H       L 81-72       Southeat $2/13/79$ H       L 81-72       Southeat $1/30/80$ H       W, 85-74       I $1/30/80$ H       W, 85-74       I $1/13/82$ H       W, 77-43 $1/13/73$ $1981-82*$ N/A       L, 83-71 $2/31/75$ $1/2/184$ A       L, 74-59 $1/7/77$ $1/2/785$ H       W, 86-64 $11/26/77$ $1/2/786$ A       L, 80-65 $12/1/78$ $1/2/9/89$ H       K, 87-76 $2/2/2/9$ $1/2/1/92$ A       L,				
12/11/64       H       L, 71-55       12/29/12         12/18/64       A       L, 76-66       2/16/13         1965-66       H       W, 92-84       2/12/14         1965-66       H       L, 113-86       2/22/14         12/22/66       A       L, 75-71       1/24/15         12/22/72       H       W, 91-87       Southea         2/13/79       H       L 81-72       Southea         1/30/80       H       W, 85-74       1/13/73         1/31/82       H       W, 77-43       1/13/73         1/13/82       H       W, 77-43       1/13/73         1/21/083       A       L, 74-55       2/2/74         1981-82*       N/A       L, 83-71       2/31/75         1/3/84       H       W, 78-64       2/6/76         12/10/83       A       L, 74-59       1/7/77         12/6/86       A       W, 66-64       11/26/77         12/5/87       A       L, 89-77       2/14/78         12/3/88       A       L, 86-63       12/2/79         12/17/90       A       L, 69-68       12/2/1/3         1/24/94       A       L, 86-63       25				
12/18/64       A       L, 76-66 $2/16/13$ $1965-66$ H       L, 113-86 $2/22/14$ $12/22/66$ A       L, 75-71 $1/24/15$ $1/25/67$ H       W, 87-77 $2/12/14$ $12/22/72$ A       L, 81-72       Southeat $2/13/79$ H       X 85-74       1/13/73 $1/3/80$ H       W, 85-74       1/13/73 $1/5/81$ A       L, 73-71       Date $1/3/80$ H       W, 85-74       1/13/73 $1/5/81$ A       L, 73-71       Date $1/13/82$ H       W, 77-43 $1/13/73$ $1981-82*$ N/A       L, 56-53 $2/3/73$ $1/21/84$ H       W, 78-64 $2/6/76$ $1/21/84$ H       W, 78-64 $2/6/76$ $1/21/84$ A       L, 86-65 $12/1/78$ $1/23/85$ H       W, 86-67 $2/12/77$ $1/24/94$ A       L, 86-63 $5000000000000000000000000000000000000$				
1965-66       H       W, 92-84 $2/12/14$ 1965-66       H       L, 113-86 $2/22/14$ 12/22/66       A       L, 75-71 $1/24/15$ 1/25/67       H       W, 87-77 $2/12/15$ 1/2/22/72       A       L, 81-72       Southea         2/13/79       H       L 81-72       Southea         1/3/80       H       W, 85-74       1/13/73         1/3/81       A       L, 73-71       Date         1/13/82       H       W, 77-43       1/13/73         1981-82*       N/A       L, 56-53 $2/3/73$ 1/1/1/83       A       L, 74-59       1/7/7         1/3/84       H       W, 78-64 $2/6/76$ 1/2/1/84       A       L, 74-59       1/7/77         12/5/87       A       L, 89-77 $2/4/78$ 12/3/88       A       L, 86-65 $2/2/79$ 12/1/90       A       L, 101, 73 $2/18/12$ 1/22/93       A       L, 60-68 $9$ 1/24/94       A       L, 87-76 $2/2/79$ 1/21/90       A       L, 71-61       12/30/99 <t< td=""><td></td><td></td><td></td><td></td></t<>				
1965-66       H       L, 113-86 $2/22/14$ 12/22/66       A       L, 75-71 $1/24/15$ 1/25/67       H       W, 87-77 $2/12/15$ 12/17/71       A       L, 95-87 $2/12/15$ 12/17/71       A       L, 95-87 $2/12/15$ 12/17/71       A       L, 81-72       Southeat         12/12/72       A       L, 81-72       Southeat         1/30/80       H       W, 85-74       1/13/73         1/13/82       H       W, 77-43       1/13/73         1981-82*       N/A       L, 56-53       2/3/73         12/10/83       A       L, 71-65       2/2/74         1982-83*       N/A       L, 83-71       2/31/75         1/3/84       H       W, 78-64       2/6/76         12/1/84       A       L, 74-59       1/777         12/5/87       A       L, 89-77       2/4/78         12/3/88       A       L, 66-64       11/26/77         1/2/9/89       H       L, 87-76       2/2/79         1/2/19/0       A       L, 69-68       1/2/2/13         1/2/2/93       A       L, 69-68       1/2/2/14 </td <td></td> <td></td> <td></td> <td></td>				
$12/22/66$ A       L, 75-71 $1/24/15$ $1/25/67$ H       W, 87-77 $2/12/15$ $12/17/71$ A       L, 95-87       Sout $12/22/72$ A       L, 81-72       Southea $2/13/79$ H       L 81-72       Southea $1/30/80$ H       W, 85-74       I/13/73 $1/30/80$ H       W, 85-74       I/13/73 $1/13/82$ H       W, 77-43 $1/13/73$ $1/210/83$ A       L, 71-65 $2/2/74$ $1982-83^*$ N/A       L, 83-71 $2/31/75$ $1/3/84$ H       W, 78-64 $2/6/76$ $12/1/84$ A       L, 74-59 $1/7/77$ $12/5/87$ A       L, 89-77 $2/4/78$ $1/23/88$ A       L, 86-65 $2/2/79$ $1/21/90$ A       L, 101, 73 $2/18/12$ $1/22/93$ A       L, 66-68 $2/2/2/94$ $1/22/94$ H       W, 90-89 $12/21/13$ $2/26/94$ H       W, 90-87 $11/14/09$ $1/23/95$ H <td< td=""><td></td><td></td><td>,</td><td></td></td<>			,	
$1/25/67$ H       W, 87-77 $2/12/15$ $12/17/71$ A       L, 95-87       Southeat $2/26/72$ H       W, 91-87       Southeat $2/13/79$ H       L 81-72       Southeat $1/30/80$ H       W, 85-74       1/13/73 $1/30/80$ H       W, 85-74       1/13/73 $1/13/82$ H       W, 77-43 $1/13/73$ $1981-82^*$ N/A       L, 56-53 $2/3/73$ $12/10/83$ A       L, 71-65 $2/2/74$ $1982-83^*$ N/A       L, 83-71 $2/3/75$ $1/3/84$ H       W, 78-64 $2/6/76$ $12/1/84$ A       L, 74-59 $1/7/77$ $12/6/86$ A       W, 66-64 $11/26/77$ $12/3/88$ A       L, 86-65 $2/21/78$ $12/1/90$ A       L, 101, 73 $2/18/12$ $1/27/93$ H       W, 90-89 $12/21/13$ $2/26/94$ H       W, 90-287       South $1/12/90$ A       L, 61-59 $2/25/95$ $2/25/95$ A				
$12/17/71$ A       L, 95-87       Southeat $2/26/72$ H       W, 91-87       Southeat $12/22/72$ A       L, 81-72       Southeat $2/13/79$ H       L 81-72       Southeat $1/30/80$ H       W, 85-74       1/13/73 $1/5/81$ A       L, 73-71       Date $1/13/82$ H       W, 77-43 $1/13/73$ $1981-82^*$ N/A       L, 83-71 $2/3/73$ $12/10/83$ A       L, 74-59 $1/777$ $1/3/84$ H       W, 78-64 $2/6/76$ $12/1/84$ A       L, 74-59 $1/777$ $12/5/87$ A       L, 89-77 $2/4/78$ $12/3/88$ A       L, 86-65 $12/1/78$ $1/24/94$ A       L, 86-63       Q/2/79 $1/24/94$ A       L, 86-63       Q/2/2/99 $1/21/90$ A       L, 61-59       Q/2/2/99 $2/25/95$ A       L, 71-61 $12/30/99$ $1/23/95$ H       L, 61-59       Q/2/2/09 $2/26/94$ H       W, 90-262 </td <td></td> <td></td> <td></td> <td></td>				
$2/26/72$ H       W, 91-87       Sou $12/22/72$ A       L, 81-72       Southea $2/13/79$ H       L 81-72       Southea $2/13/79$ H       L 81-72       Southea $1/3/80$ H       W, 85-74       I $1/13/82$ H       W, 77-43 $1/13/73$ $1/13/82$ H       W, 77-43 $1/13/73$ $1/210/83$ A       L, 71-65 $2/2/74$ $1982-83^*$ N/A       L, 83-71 $2/31/75$ $1/3/84$ H       W, 78-64 $2/6/76$ $12/1/84$ A       L, 74-59 $1/7/77$ $12/6/86$ A       W, 66-64 $11/26/77$ $12/3/88$ A       L, 89-77 $2/4/78$ $1/21/90$ A       L, 101, 73 $2/18/12$ $1/24/94$ A       L, 86-63       S $2/26/94$ H       W, 90-89 $12/21/13$ $1/23/95$ H       L, 61-59       S $2/26/94$ H       W, 79-59 $11/14/09$ $1/9/97$ A       L, 82-72(0T) <t< td=""><td></td><td></td><td></td><td>2/12/15</td></t<>				2/12/15
$12/22/72$ A       L, 81-72       Southeat $2/13/79$ H       L 81-72       1/30/80       H       W, 85-74 $1/5/81$ A       L, 73-71 <b>Date</b> 1/13/73 $1/13/82$ H       W, 77-43 $1/13/73$ $1981-82^*$ N/A       L, 56-53 $2/3/73$ $12/10/83$ A       L, 71-65 $2/2/74$ $1982-83^*$ N/A       L, 83-71 $2/31/75$ $1/3/84$ H       W, 78-64 $2/6/76$ $12/1/84$ A       L, 74-59 $1/7/77$ $12/6/86$ A       W, 66-64 $11/26/77$ $12/5/87$ A       L, 89-77 $2/21/78$ $12/3/88$ A       L, 86-65 $12/1/78$ $12/21/90$ H       L, 87-76 $2/22/79$ $12/1/90$ A       L, 101, 73 $2/18/12$ $1/22/93$ H       W, 90-89 $12/21/13$ $2/26/94$ H       W, 102-87       Southeat $1/12/97$ A       L, 82-72 (OT)       U $2/25/95$ A       L, 75-66       Date     <			,	
$2/13/79$ H       L 81-72 $1/30/80$ H       W, 85-74 $1/5/81$ A       L, 73-71       Date $1/13/82$ H       W, 77-43 $1/13/73$ $1981-82^*$ N/A       L, 56-53 $2/3/73$ $12/10/83$ A       L, 71-65 $2/2/74$ $1982-83^*$ N/A       L, 83-71 $2/31/75$ $1/3/84$ H       W, 78-64 $2/6/76$ $12/1/84$ A       L, 74-59 $1/7/77$ $12/7/85$ H       W, 84-67 $2/12/77$ $12/6/86$ A       W, 66-64 $11/26/77$ $12/1/84$ A       L, 89-77 $2/4/78$ $12/1/90$ A       L, 87-76 $2/2/79$ $12/1/90$ A       L, 101, 73 $2/18/12$ $1/24/94$ A       L, 86-63       S $2/26/94$ H       W, 102-87       South $1/12/95$ A       L, 75-66       Date $1/11/96$ A       L, 71-61 $12/30/99$ $2/20/97$ H       W, 90-82       S <td< td=""><td></td><td></td><td></td><td></td></td<>				
1/30/80       H       W, 85-74       Date         1/5/81       A       L, 73-71       Date         1/13/82       H       W, 77-43       1/13/73         1981-82*       N/A       L, 56-53       2/3/73         12/10/83       A       L, 71-65       2/2/74         1982-83*       N/A       L, 83-71       2/3/75         1/3/84       H       W, 78-64       2/6/76         12/1/84       A       L, 74-59       1/7/77         12/5/87       A       L, 89-77       2/4/78         12/3/88       A       L, 80-77       2/4/78         12/3/88       A       L, 80-77       2/4/78         12/3/88       A       L, 80-65       12/1/78         1/2/9/89       H       L, 87-76       2/2/79         1/12/9/80       A       L, 60-68       1/2/2/1/3         1/2/2/93       A       L, 60-68       1         1/2/2/94       A       L, 82-72 (0T)       U         1/12/94       A       L, 82-72 (0T)       U         2/2/25/95       A       L, 75-66       Date         1/11/96       A       L, 87-61       1/14/99         1/15/98				Southea
$1/5/81$ A       L, 73-71       Date $1/13/82$ H       W, 77-43 $1/13/73$ $1981-82^*$ N/A       L, 56-53 $2/3/73$ $12/10/83$ A       L, 71-65 $2/2/74$ $1982-83^*$ N/A       L, 83-71 $2/31/75$ $1/3/84$ H       W, 78-64 $2/6/76$ $12/1/84$ A       L, 74-59 $1/7/77$ $12/7/85$ H       W, 84-67 $2/12/77$ $12/5/87$ A       L, 89-77 $2/4/78$ $12/3/88$ A       L, 86-65 $12/1/78$ $12/3/88$ A       L, 69-68       1 $1/24/93$ A       L, 69-68       1 $1/24/94$ A       L, 86-63       Q $2/26/94$ H       W, 102-87       South $1/12/95$ A       L, 75-66       Date $1/11/96$ A       L, 71-61 $12/30/99$ $2/25/95$ A       L, 75-66       Date $1/11/96$ A       L, 71-61 $12/30/99$ $2/20/97$ H       W, 92-62       S	2/13/79	Н	L 81-72	
$1/13/82$ H       W, 77-43 $1/13/73$ $1981-82^*$ N/A       L, 56-53 $2/3/73$ $12/10/83$ A       L, 71-65 $2/2/74$ $1982-83^*$ N/A       L, 83-71 $2/31/75$ $1/3/84$ H       W, 78-64 $2/6/76$ $12/1/84$ A       L, 74-59 $1/7/77$ $12/7/85$ H       W, 84-67 $2/12/77$ $12/6/86$ A       W, 66-64 $11/26/77$ $12/5/87$ A       L, 89-77 $2/4/78$ $12/3/88$ A       L, 87-76 $2/2/79$ $12/1/90$ A       L, 101, 73 $2/18/12$ $1/27/93$ H       W, 90-89 $12/21/13$ $2/24/93$ A       L, 69-68 $1/24/94$ $1/23/95$ H       L, 61-59 $5$ $2/12/94$ A       L, 87-766 $Date$ $1/11/96$ A       L, 71-61 $12/30/99$ $2/25/95$ A       L, 75-66 $Date$ $1/11/96$ A       L, 71-61 $12/30/99$ $2/8/96$ H	1/30/80	Н		
1981-82*       N/A       L, 56-53 $2/3/73$ 12/10/83       A       L, 71-65 $2/2/74$ 1982-83*       N/A       L, 83-71 $2/31/75$ 1/3/84       H       W, 78-64 $2/6/76$ 12/1/84       A       L, 74-59 $1/7/77$ 12/7/85       H       W, 84-67 $2/12/77$ 12/6/86       A       W, 66-64 $11/26/77$ 12/5/87       A       L, 89-77 $2/4/78$ 12/3/88       A       L, 87-76 $2/2/79$ 12/1/90       A       L, 101, 73 $2/18/12$ 1/27/93       H       W, 90-89 $12/21/13$ 2/24/93       A       L, 69-68 $2/26/94$ 1/23/95       H       L, 61-59 $5$ 2/25/95       A       L, 71-61 $12/30/99$ 2/25/95       A       L, 72-66 $Date$ 1/11/96       A       L, 71-61 $12/30/99$ 2/8/96       H       W, 79-59 $11/14/09$ 1/9/97       A       L, 82-72 (0T)       U         2/11/98       H       W, 91-82 (20T)       U	1/5/81	Α	L, 73-71	Date
$12/10/83$ A       L, 71-65 $2/2/74$ $1982-83^*$ N/A       L, 83-71 $2/31/75$ $1/3/84$ H       W, 78-64 $2/6/76$ $12/1/84$ A       L, 74-59 $1/7/77$ $12/7/85$ H       W, 84-67 $2/12/77$ $12/6/86$ A       W, 66-64 $11/26/77$ $12/5/87$ A       L, 89-77 $2/2/79$ $12/1/88$ A       L, 87-76 $2/2/79$ $12/1/90$ A       L, 101, 73 $2/18/12$ $1/27/93$ H       W, 90-89 $12/21/13$ $2/24/93$ A       L, 69-68 $0$ $1/24/94$ A       L, 86-63 $0$ $2/26/94$ H       W, 102-87       South $1/12/95$ H       L, 61-59 $0$ $2/25/95$ A       L, 75-66 $D$ $1/11/96$ A       L, 71-61 $12/30/99$ $2/8/96$ H       W, 79-59 $11/14/09$ $1/9/97$ A       L, 82-72 (0T)       U $2/21/97$ H       W, 90-86	1/13/82	Η	W, 77-43	1/13/73
$1982-83^*$ N/A       L, 83-71 $2/31/75$ $1/3/84$ H       W, 78-64 $2/6/76$ $12/1/84$ A       L, 74-59 $1/7/77$ $12/7/85$ H       W, 84-67 $2/12/77$ $12/7/85$ H       W, 84-67 $2/12/77$ $12/7/85$ H       W, 84-67 $2/12/77$ $12/7/85$ A       L, 89-77 $2/4/78$ $12/3/88$ A       L, 89-77 $2/4/78$ $12/3/88$ A       L, 87-76 $2/2/79$ $12/1/90$ A       L, 101, 73 $2/18/12$ $1/27/93$ H       W, 90-89 $12/21/13$ $2/24/93$ A       L, 69-68 $0$ $1/23/95$ H       L, 61-59 $0$ $2/25/95$ A       L, 75-66 $D$ $1/11/96$ A       L, 71-61 $12/30/99$ $1/11/96$ H       W, 92-62       S $S$ $1/11/97$ A       L, 82-72 (OT)       U $2/12/98$ A       L, 87-61 $1/11/09$ $1/9/97$ A       L	1981-82*	N/A	L, 56-53	2/3/73
$1982-83^*$ N/A       L, 83-71 $2/31/75$ $1/3/84$ H       W, 78-64 $2/6/76$ $12/1/84$ A       L, 74-59 $1/7/77$ $12/7/85$ H       W, 84-67 $2/12/77$ $12/7/85$ H       W, 84-67 $2/12/77$ $12/7/85$ A       L, 89-77 $2/4/78$ $12/5/87$ A       L, 89-77 $2/4/78$ $12/3/88$ A       L, 87-76 $2/2/79$ $12/1/90$ A       L, 101, 73 $2/18/12$ $1/27/93$ H       W, 90-89 $12/21/13$ $2/24/93$ A       L, 69-68 $0$ $1/24/94$ A       L, 86-63 $0$ $2/25/95$ A       L, 75-66       Date $1/11/96$ A       L, 71-61 $12/30/99$ $2/20/97$ H       W, 90-82 $0$ $0$ $2/20/97$ H       W, 92-62       S $S$ $1/11/96$ A       L, 87-61 $1/11/09$ $1/9/97$ A       L, 84-75 $2/21/20/97$ $2/13/99$ <t< td=""><td>12/10/83</td><td>А</td><td>L, 71-65</td><td>2/2/74</td></t<>	12/10/83	А	L, 71-65	2/2/74
$1/3/84$ HW, 78-64 $2/6/76$ $12/1/84$ AL, 74-59 $1/7/77$ $12/7/85$ HW, 84-67 $2/12/77$ $12/6/86$ AW, 66-64 $11/26/77$ $12/5/87$ AL, 89-77 $2/4/78$ $12/3/88$ AL, 86-65 $12/1/78$ $12/9/89$ HL, 87-76 $2/2/79$ $12/1/90$ AL, 101, 73 $2/18/12$ $1/27/93$ HW, 90-89 $12/21/13$ $2/24/93$ AL, 69-681/24/94 $1/24/94$ AL, 86-63S $2/26/94$ HW, 102-87South $1/23/95$ HL, 61-591/14/09 $1/23/95$ HL, 61-59South $1/19/97$ AL, 82-72 (OT)U $2/20/97$ HW, 92-62S $1/15/98$ HW, 91-82 (2OT)U $2/12/98$ AL, 87-611/2/27/0 $2/13/99$ HL, 60-49Date $1/13/00$ HW, 75-6612/12/70 $2/10/07$ AL, 80-6812/23/71 $2/29/00^*$ AL, 76-7412/9/72 $1/13/01$ AL, 60-4912/14/73 $2/10/01$ HL, 81-7311/27/89 $1/17/02$ HW, 89-732/25/92 $2/14/02$ AL, 78-511/16/06 $2/28/04$ HW, 88-71Date $2/3/05$ HL, 75-6811/16/06 $2/26/05$ AL, 72-52U $2/$	1982-83*	N/A		2/31/75
12/1/84       A       L, 74-59 $1/7/77$ $12/7/85$ H       W, 84-67 $2/12/77$ $12/6/86$ A       W, 66-64 $11/26/77$ $12/5/87$ A       L, 89-77 $2/4/78$ $12/3/88$ A       L, 86-65 $12/1/78$ $12/3/88$ A       L, 87-76 $2/2/79$ $12/1/90$ A       L, 101, 73 $2/18/12$ $1/27/93$ H       W, 90-89 $12/21/13$ $2/24/93$ A       L, 66-63 $5000000000000000000000000000000000000$				
12/7/85       H       W, 84-67 $2/12/77$ $12/6/86$ A       W, 66-64 $11/26/77$ $12/5/87$ A       L, 89-77 $2/4/78$ $12/3/88$ A       L, 86-65 $12/1/78$ $12/3/88$ A       L, 87-76 $2/2/79$ $12/1/90$ A       L, 101, 73 $2/18/12$ $1/21/90$ A       L, 101, 73 $2/18/12$ $1/27/93$ H       W, 90-89 $12/21/13$ $2/24/93$ A       L, 69-68 $2/26/94$ $1/123/95$ H       L, 61-59 $5000000000000000000000000000000000000$				
12/6/86       A       W, 66-64 $11/26/77$ $12/5/87$ A       L, 89-77 $2/4/78$ $12/3/88$ A       L, 86-65 $12/1/78$ $12/3/89$ H       L, 87-76 $2/2/79$ $12/1/90$ A       L, 101, 73 $2/18/12$ $1/27/93$ H       W, 90-89 $12/21/13$ $2/24/93$ A       L, 69-68 $2/26/94$ $1/24/94$ A       L, 86-63 $5$ $2/26/94$ H       W, 102-87       South $1/23/95$ H       L, 61-59 $2/25/95$ A       L, 75-66 <b>Date</b> $1/11/96$ A       L, 71-61 $12/30/99$ $11/14/09$ $1/9/97$ A       L, 82-72 (OT)       U $2/20/97$ H       W, 91-82 (2OT)       U       U $2/212/99$ U       U $2/115/98$ H       W, 91-82 (2OT)       U       U $2/23/11$ $2/23/11$ $2/23/11$ $2/23/11$ $2/23/11$ $2/23/11$ $2/23/11$ $2/23/11$ $2/23/11$ $2/23/11$ $2/23/11$ $2/23/11$ $2/23/11$ $2/23/11$				
$12/5/87$ A       L, 89-77 $2/4/78$ $12/3/88$ A       L, 86-65 $12/1/78$ $12/9/89$ H       L, 87-76 $2/2/79$ $12/1/90$ A       L, 101, 73 $2/18/12$ $1/27/93$ H       W, 90-89 $12/21/13$ $2/24/93$ A       L, 69-68 $1/24/94$ $1/24/94$ A       L, 86-63 $53$ $2/26/94$ H       W, 102-87       South $1/23/95$ H       L, 61-59 $2/25/95$ A       L, 75-66 $2/12/95$ A       L, 75-66       Date $11/14/09$ $1/11/96$ A       L, 71-61 $12/30/99$ $11/14/09$ $1/9/97$ A       L, 82-72 (OT)       U $U$ $2/20/97$ H       W, 92-62       S $S$ $1/15/98$ H       W, 91-82 (20T)       U $U$ $2/12/98$ A       L, 87-61 $U$ $U$ $1/13/00$ H       W, 75-66 $12/12/70$ $U$ $2/10/00^4$ A       L, 60-49 $12/14/73$ $2$				
$12/3/88$ A       L, 86-65 $12/1/78$ $12/9/89$ H       L, 87-76 $2/2/79$ $12/1/90$ A       L, 101, 73 $2/18/12$ $1/27/93$ H       W, 90-89 $12/21/13$ $2/24/93$ A       L, 69-68       1/2/21/13 $2/24/93$ A       L, 69-68       1/2/21/13 $2/26/94$ H       W, 102-87       South $1/23/95$ H       L, 61-59       2/25/95 $2/25/95$ A       L, 75-66       Date $1/11/96$ A       L, 71-61 $12/30/99$ $2/8/96$ H       W, 79-59 $11/14/09$ $1/9/97$ A       L, 82-72 (OT)       U $2/20/97$ H       W, 92-62       S $1/15/98$ H       W, 91-82 (2OT)       U $2/12/98$ A       L, 86-68 $12/23/10$ $2/11/99$ H       L, 60-49       Date $1/13/00$ H       W, 75-66 $12/12/70$ $2/10/00^*$ A       L, 80-68 $12/23/11$ $2/29/00^*$ A       L, 76-74 <td></td> <td></td> <td>,</td> <td></td>			,	
12/9/89       H       L, $87-76$ $2/2/79$ $12/1/90$ A       L, $101, 73$ $2/18/12$ $1/27/93$ H       W, $90-89$ $12/21/13$ $2/24/93$ A       L, $69-68$ $12/21/13$ $2/24/93$ A       L, $69-68$ $12/21/13$ $2/24/93$ A       L, $69-68$ $12/21/13$ $2/26/94$ H       W, $102-87$ South $1/23/95$ H       L, $61-59$ $2/25/95$ A $2/25/95$ A       L, $71-61$ $12/30/99$ $2/25/95$ A       L, $71-61$ $12/30/99$ $2/8/96$ H       W, $79-59$ $11/14/09$ $1/9/97$ A       L, $82-72$ (OT)       U $2/20/97$ H       W, $92-62$ S $1/15/98$ H       W, $91-82$ (2OT)       U $2/12/98$ A       L, $87-61$ U $1/15/98$ H       W, $91-82$ (2OT)       U $2/11/99$ H       L, $60-49$ Date $1/13/00$ H       W, $75-66$ $12/12/70$ $2/10$				
$12/1/90$ A       L, 101, 73 $2/18/12$ $1/27/93$ H       W, 90-89 $12/21/13$ $2/24/93$ A       L, 69-68 $12/21/13$ $2/24/93$ A       L, 69-68 $12/21/13$ $2/26/94$ H       W, 102-87       South $1/23/95$ H       L, 61-59 $2/25/95$ A       L, 75-66       Date $1/11/96$ A       L, 71-61 $12/30/99$ $11/14/09$ $1/9/97$ A       L, 82-72 (OT) $U$ $2/20/97$ H       W, 92-62       S $1/15/98$ H       W, 91-82 (2OT) $U$ $2/13/99$ H       L, 60-49       Date $1/13/00$ H       W, 75-66 $12/12/70$ $2/10/00$ A       L, 80-68 $12/23/11$ $2/29/00^*$ A       L, 76-74 $12/9/72$ $1/13/01$ A       L, 60-49       Date $2/10/01$ H       L, 81-73 $11/27/89$ $1/17/02$ H       W, 88-71       Date $2/13/03$ H       W, 77-61       South <td></td> <td></td> <td></td> <td></td>				
1/27/93       H       W, 90-89 $12/21/13$ $2/24/93$ A       L, 69-68       12/21/13 $1/24/94$ A       L, 86-63       South $1/23/95$ H       L, 61-59       South $1/23/95$ H       L, 61-59       12/30/99 $2/25/95$ A       L, 75-66       Date $1/11/96$ A       L, 71-61 $12/30/99$ $2/8/96$ H       W, 79-59 $11/14/09$ $2/20/97$ H       W, 92-62       S $1/15/98$ H       W, 91-82 (20T)       U $2/12/98$ A       L, 87-61       1/11/00 $2/11/99$ H       L, 60-49       Date $1/13/00$ H       W, 75-66 $12/12/70$ $2/13/99$ H       L, 60-49       Date $2/10/00$ A       L, 80-73 $2/25/92$ $2/11/301$ A       L, 60-49 $12/14/73$ $2/10/01$ H       L, 81-73 $11/27/89$ $1/17/02$ H       W, 88-71       Date $2/13/03$ H       W, 77-61       Sout				
$2/24/93$ A       L, 69-68       South $1/24/94$ A       L, 86-63       South $1/23/95$ H       L, 61-59       South $1/23/95$ H       L, 61-59       Jate $2/25/95$ A       L, 75-66       Date $1/11/96$ A       L, 71-61       12/30/99 $2/8/96$ H       W, 79-59       11/14/09 $2/8/96$ H       W, 91-82 (20T)       U $2/20/97$ H       W, 91-82 (20T)       U $2/12/98$ A       L, 87-61       U $2/13/99$ H       L, 60-49       Date $1/16/99$ A       L, 84-75       U $2/13/99$ H       L, 60-49       Date $1/13/00$ H       W, 75-66       12/12/70 $2/13/99$ H       L, 60-49       12/12/70 $2/13/90$ H       L, 80-68       12/23/71 $2/29/00^*$ A       L, 76-74       12/9/72 $1/13/01$ A       L, 60-49       12/14/73 $2/11/02$ A       L, 78-51       I				
$1/24/94$ AL, 86-63South $2/26/94$ HW, 102-87South $1/23/95$ HL, 61-59Jate $2/25/95$ AL, 75-66Date $1/11/96$ AL, 71-61 $12/30/99$ $2/8/96$ HW, 79-59 $11/14/09$ $1/9/97$ AL, 82-72 (OT)Jate $2/20/97$ HW, 91-82 (OT)U $2/20/97$ HW, 91-82 (OT)U $2/12/98$ AL, 84-75Jate $1/16/99$ AL, 84-75Jate $2/13/99$ HL, 60-49Date $1/13/00$ HW, 75-66 $12/12/70$ $2/10/00$ AL, 80-68 $12/23/71$ $2/29/00^+$ AL, 76-74 $12/9/72$ $1/13/01$ AL, 60-49 $12/14/73$ $2/10/01$ HL, 81-73 $11/27/89$ $1/17/02$ HW, 89-73 $2/25/92$ $2/14/02$ AL, 78-51South $1/16/03$ AW, 88-71Date $2/28/04$ HW, 88-71Date $2/26/05$ AL, 72-52Jayo5 $12/3/05$ HU, 75-68 $11/16/06$ $2/24/06$ AW, 66-55U $12/2/06$ AL, 81-79Jate $2/3/07$ HL, 73-69Date $2/2/08$ AW, 90-71 $1/11/82$				12/21/13
$2/26/94$ HW, 102-87South $1/23/95$ HL, 61-59 $1/123/95$ $2/25/95$ AL, 75-66 <b>Date</b> $1/11/96$ AL, 71-61 $12/30/99$ $2/8/96$ HW, 79-59 $11/14/09$ $1/9/97$ AL, 82-72 (OT) $2/20/97$ $2/20/97$ HW, 92-62S $1/15/98$ HW, 91-82 (2OT)U $2/12/98$ AL, 87-61 $1/16/99$ AL, 84-75 $2/13/99$ HL, 60-49 <b>Date</b> $1/13/00$ HW, 75-66 $12/12/70$ $2/10/00$ AL, 80-68 $12/23/71$ $2/29/00^+$ AL, 76-74 $12/9/72$ $1/13/01$ AL, 60-49 $12/14/73$ $2/10/01$ HL, 81-73 $11/27/89$ $1/17/02$ HW, 89-73 $2/25/92$ $2/14/02$ AL, 78-51South $1/16/03$ AW, 88-71 <b>Date</b> $2/28/04$ HW, 88-71 <b>Date</b> $2/23/05$ HL, 75-68 $11/16/06$ $2/24/06$ AW, 72-60S $2/4/06$ AW, 66-55U $12/2/06$ AL, 81-79 $2/3/07$ HL, 73-69 $2/20/08$ AW, 90-71				
$1/23/95$ H       L, 61-59       Date $2/25/95$ A       L, 75-66       Date $1/11/96$ A       L, 71-61 $12/30/99$ $2/8/96$ H       W, 79-59 $11/14/09$ $2/20/97$ H       W, 92-62       S $2/10/97$ H       W, 92-62       S $1/15/98$ H       W, 91-82 (20T)       U $2/12/98$ A       L, 87-61       U $2/12/98$ A       L, 84-75       Date $2/13/99$ H       L, 60-49       Date $1/13/00$ H       W, 75-66 $12/12/70$ $2/10/00$ A       L, 80-68 $12/23/71$ $2/29/00^*$ A       L, 76-74 $12/9/72$ $1/13/01$ A       L, 60-49 $12/14/73$ $2/10/01$ H       L, 81-73 $11/27/89$ $1/17/02$ H       W, 89-73 $2/25/92$ $2/14/02$ A       L, 78-51       I/16/03 $1/16/03$ A       W, 88-71       Date $2/23/05$ H       L, 75-68 $11/16/06$ <td></td> <td></td> <td></td> <td></td>				
$2/25/95$ AL, 75-66Date $1/11/96$ AL, 71-61 $12/30/99$ $2/8/96$ HW, 79-59 $11/14/09$ $1/9/97$ AL, 82-72 (OT) $2/20/97$ $2/20/97$ HW, 92-62S $1/15/98$ HW, 91-82 (2OT)U $2/12/98$ AL, 87-61 $1/16/99$ AL, 84-75 $2/13/99$ HL, 60-49Date $1/13/00$ HW, 75-66 $12/12/70$ $2/10/00$ AL, 80-68 $12/23/71$ $2/29/00^*$ AL, 76-74 $12/9/72$ $1/13/01$ AL, 60-49 $12/14/73$ $2/10/01$ HL, 81-73 $11/27/89$ $1/17/02$ HW, 89-73 $2/25/92$ $2/14/02$ AL, 78-511/16/03 $1/16/03$ AW, 88-802/2/3/05 $2/28/04$ HW, 88-71Date $2/28/04$ HW, 77-61Sour $2/26/05$ AL, 72-5211/16/06 $2/2/05$ AL, 72-52U $2/3/05$ HU, 72-60S $2/4/06$ AW, 66-55U $12/2/06$ AL, 81-792/2/3/07 $2/3/07$ HL, 73-69Date $2/2/08$ AW, 90-71 $1/11/82$				Sout
$1/11/96$ AL, 71-61 $12/30/99$ $2/8/96$ HW, 79-59 $11/14/09$ $1/9/97$ AL, 82-72 (OT) $2/20/97$ $2/20/97$ HW, 92-62S $1/15/98$ HW, 91-82 (2OT)U $2/12/98$ AL, 87-61 $1/16/99$ $1/16/99$ AL, 84-75 $2/13/99$ $1/13/00$ HW, 75-66 $12/12/70$ $2/10/00$ AL, 80-68 $12/23/71$ $2/29/00^*$ AL, 76-74 $12/9/72$ $1/13/01$ AL, 60-49 $12/14/73$ $2/10/01$ HL, 81-73 $11/27/89$ $1/17/02$ HW, 89-73 $2/25/92$ $2/14/02$ AL, 78-51 $1/16/03$ $1/16/03$ AW, 88-80 $2/23/05$ $2/28/04$ HW, 88-71Date $2/28/04$ HW, 77-61Sout $2/26/05$ AL, 72-52 $11/16/06$ $2/2/05$ AL, 72-50S $2/4/06$ AW, 66-55U $12/2/06$ AL, 81-79 $2/23/07$ $2/3/07$ HL, 73-69Date $2/2/08$ AW, 90-71 $1/11/82$				_
$2/8/96$ HW, 79-59 $11/14/09$ $1/9/97$ AL, 82-72 (OT)2/200/97HW, 92-62S $1/15/98$ HW, 91-82 (2OT)UU $2/12/98$ AL, 87-61U $2/12/98$ AL, 87-61U $2/13/99$ HL, 60-49Date $1/13/00$ HW, 75-66 $12/12/70$ $2/10/00$ AL, 80-68 $12/23/71$ $2/29/00^+$ AL, 76-74 $12/9/72$ $1/13/01$ AL, 60-49 $12/14/73$ $2/10/01$ HL, 81-73 $11/27/89$ $1/17/02$ HW, 89-73 $2/25/92$ $2/14/02$ AL, 78-5111/27/89 $1/16/03$ AW, 88-80S $2/28/04$ HW, 88-71Date $2/28/04$ HW, 77-61Sout $2/26/05$ AL, 72-5211/16/06 $2/26/05$ HU, 72-60S $2/4/06$ AW, 66-55U $12/2/06$ AL, 81-792 $2/3/07$ HL, 73-69Date $2/2/08$ AW, 90-71 $1/11/82$				
$1/9/97$ A       L, 82-72 (OT)       J $2/20/97$ H       W, 92-62       S $1/15/98$ H       W, 91-82 (20T)       U $2/12/98$ A       L, 87-61       U $2/12/98$ A       L, 87-61       U $2/13/99$ H       L, 60-49       Date $2/13/99$ H       L, 60-49       Date $2/10/00$ A       L, 80-68 $12/12/70$ $2/10/00$ A       L, 80-68 $12/23/71$ $2/29/00^*$ A       L, 76-74 $12/9/72$ $1/13/01$ A       L, 60-49 $12/14/73$ $2/10/01$ H       L, 81-73 $11/27/89$ $1/17/02$ H       W, 89-73 $2/25/92$ $2/14/02$ A       L, 78-51       11/27/89 $1/16/03$ A       W, 88-70       South $2/5/04$ A       L, 89-78       11/16/06 $2/28/04$ H       W, 88-71       Date $2/3/05$ H       L, 72-52       U $2/2/6/05$ A       L, 72-52       U      <				
$2/20/97$ H         W, 92-62         S $1/15/98$ H         W, 91-82 (20T)         U $2/12/98$ A         L, 87-61         U $2/12/98$ A         L, 87-61         U $2/12/98$ A         L, 84-75         U $2/13/99$ H         L, 60-49         Date $2/13/99$ H         L, 60-49         Date $2/10/00$ A         L, 80-68         12/21/70 $2/10/00$ A         L, 80-68         12/23/71 $2/29/00^*$ A         L, 60-49         12/14/73 $2/10/01$ H         L, 81-73         11/27/89 $1/17/02$ H         W, 89-73         2/25/92 $2/14/02$ A         L, 78-51         11/16/03 $1/16/03$ A         W, 88-70         Date $2/5/04$ A         L, 89-78         11/16/06 $2/26/05$ A         L, 72-52         12/3/05         H         W, 72-60         S $2/4/06$ A         W, 66-55         U         U         1/2/2/06				11/14/09
$1/15/98$ HW, 91-82 (20T)U $2/12/98$ AL, 87-611 $1/16/99$ AL, 84-752 $2/13/99$ HL, 60-49Date $1/13/00$ HW, 75-66 $12/12/70$ $2/10/00$ AL, 80-68 $12/23/71$ $2/29/00^*$ AL, 76-74 $12/9/72$ $1/13/01$ AL, 60-49 $12/14/73$ $2/10/01$ HL, 81-73 $11/27/89$ $1/17/02$ HW, 89-73 $2/25/92$ $2/14/02$ AL, 78-511 $1/16/03$ AW, 88-71Date $2/5/04$ AL, 89-782 $2/3/05$ HL, 75-68 $11/16/06$ $2/26/05$ AL, 72-521 $12/3/05$ HW, 72-60S $2/4/06$ AW, 66-55U $12/2/06$ AL, 81-792 $2/3/07$ HL, 73-69Date $2/2/08$ AW, 90-71 $1/11/82$	1/9/97		, , ,	
2/12/98       A       L, 87-61         1/16/99       A       L, 84-75         2/13/99       H       L, 60-49       Date         1/13/00       H       W, 75-66       12/12/70         2/10/00       A       L, 80-68       12/23/71         2/29/00*       A       L, 76-74       12/9/72         1/13/01       A       L, 60-49       12/14/73         2/10/01       H       L, 81-73       11/27/89         1/17/02       H       W, 89-73       2/25/92         2/14/02       A       L, 78-51       1/16/03         1/16/03       A       W, 88-80       2/13/03       H       W, 88-78         2/25/04       A       L, 89-78       2/25/92       2/14/02       A       L, 80-78         2/13/03       H       W, 77-61       Sou       Sou       2/25/04       A       L, 89-78         2/28/04       H       W, 88-71       Date       2/26/05       A       L, 72-52         12/3/05       H       L, 72-52       11/16/06       S       S         2/4/06       A       W, 66-55       U       U       S         2/3/07       H       L, 73-69		Н	W, 92-62	
$1/16/99$ A       L, 84-75 $2/13/99$ H       L, 60-49 <b>Date</b> $1/13/00$ H       W, 75-66 $12/12/70$ $2/10/00$ A       L, 80-68 $12/23/71$ $2/29/00^*$ A       L, 76-74 $12/9/72$ $1/13/01$ A       L, 60-49 $12/14/73$ $2/10/01$ H       L, 81-73 $11/27/89$ $1/17/02$ H       W, 89-73 $2/25/92$ $2/14/02$ A       L, 78-51       1/16/03 $1/16/03$ A       W, 88-80       504 $2/25/04$ A       L, 89-78       2/25/04 $2/25/04$ H       W, 88-71       Date $2/3/05$ H       L, 75-68       11/16/06 $2/26/05$ A       L, 72-52       12/3/05 $12/2/06$ A       L, 81-79       5 $12/2/06$ A       L, 81-79       1/12/2/06 $2/3/07$ H       L, 73-69       Date $2/2/08$ A       W, 90-71 $1/11/82$	1/15/98	Н	W, 91-82 (2OT)	U
$2/13/99$ HL, 60-49Date $1/13/00$ HW, 75-66 $12/12/70$ $2/10/00$ AL, 80-68 $12/23/71$ $2/29/00^*$ AL, 76-74 $12/9/72$ $1/13/01$ AL, 60-49 $12/14/73$ $2/10/01$ HL, 81-73 $11/27/89$ $1/17/02$ HW, 89-73 $2/25/92$ $2/14/02$ AL, 78-5111/27/89 $1/16/03$ AW, 88-802/25/94 $2/13/03$ HW, 77-61Sou $2/5/04$ AL, 89-782/28/04 $2/28/04$ HW, 88-71Date $2/3/05$ HL, 75-6811/16/06 $2/24/06$ AW, 66-55U $12/2/06$ AL, 81-792/3/07 $2/3/07$ HL, 73-69Date $2/2/08$ AW, 90-71 $1/11/82$	2/12/98	Α	L, 87-61	
1/13/00       H       W, 75-66       12/12/70         2/10/00       A       L, 80-68       12/23/71         2/29/00*       A       L, 76-74       12/9/72         1/13/01       A       L, 60-49       12/14/73         2/10/01       H       L, 81-73       11/27/89         1/17/02       H       W, 89-73       2/25/92         2/14/02       A       L, 78-51       11/27/89         1/16/03       A       W, 88-80       2/13/03       H         2/5/04       A       L, 89-78       2/25/92         2/5/04       A       L, 89-78       2/25/04         2/25/04       H       W, 88-71       Date         2/26/05       A       L, 72-52       11/16/06         2/26/05       A       L, 72-56       U         12/3/05       H       W, 72-60       S         2/4/06       A       W, 66-55       U         12/2/06       A       L, 81-79       1         2/3/07       H       L, 73-69       Date         2/2/08       A       W, 90-71       1/11/82	1/16/99	Α	L, 84-75	
$\begin{array}{cccccccccccccccccccccccccccccccccccc$	2/13/99	Η	L, 60-49	Date
2/29/00*         A         L, 76-74         12/9/72           1/13/01         A         L, 60-49         12/14/73           2/10/01         H         L, 81-73         11/27/89           1/17/02         H         W, 89-73         2/25/92           2/14/02         A         L, 78-51         1/16/03           1/16/03         A         W, 88-80         2/25/92           2/13/03         H         W, 77-61         Souther and the additional additionadditionadditex           2/2/2/06	1/13/00	Η	W, 75-66	12/12/70
1/13/01       A       L, 60-49       12/14/73         2/10/01       H       L, 81-73       11/27/89         1/17/02       H       W, 89-73       2/25/92         2/14/02       A       L, 78-51       11/27/89         1/16/03       A       W, 89-73       2/25/92         2/14/02       A       L, 78-51       11/27/89         1/16/03       A       W, 89-73       2/25/92         2/13/03       H       W, 77-61       Souther and the second	2/10/00	А	L, 80-68	12/23/71
2/10/01         H         L, 81-73         11/27/89           1/17/02         H         W, 89-73         2/25/92           2/14/02         A         L, 78-51         11/27/89           2/13/03         H         W, 77-61         Souther state st	2/29/00*	Α	L, 76-74	12/9/72
1/17/02       H       W, 89-73       2/25/92         2/14/02       A       L, 78-51       1         1/16/03       A       W, 88-80       2         2/13/03       H       W, 77-61       Sout         2/5/04       A       L, 89-78       2         2/3/05       H       U, 72-56       11/16/06         2/26/05       A       L, 72-52       11/16/06         2/2/05       H       W, 72-60       S         2/4/06       A       W, 66-55       U         12/2/06       A       L, 81-79       2         2/3/07       H       L, 73-69       Date         2/2/08       A       W, 90-71       1/11/82	1/13/01	А	L, 60-49	12/14/73
1/17/02       H       W, 89-73       2/25/92         2/14/02       A       L, 78-51       1         1/16/03       A       W, 88-80       2         2/13/03       H       W, 77-61       Sout         2/5/04       A       L, 89-78       2         2/3/05       H       U, 72-56       11/16/06         2/26/05       A       L, 72-52       11/16/06         2/2/05       H       W, 72-60       S         2/4/06       A       W, 66-55       U         12/2/06       A       L, 81-79       2         2/3/07       H       L, 73-69       Date         2/2/08       A       W, 90-71       1/11/82	2/10/01		L, 81-73	
2/14/02       A       L, 78-51         1/16/03       A       W, 88-80         2/13/03       H       W, 77-61       Sou         2/5/04       A       L, 89-78       2/2/2/2/2/2/2/2/2/2/2/2/2/2/2/2/2/2/2/				
1/16/03       A       W, 88-80         2/13/03       H       W, 77-61       Sou         2/5/04       A       L, 89-78       2/2/2/2/2/2/2/2/2/2/2/2/2/2/2/2/2/2/2/				
2/13/03       H       W, 77-61       Sou         2/5/04       A       L, 89-78       Date         2/28/04       H       W, 88-71       Date         2/3/05       H       L, 75-68       11/16/06         2/26/05       A       L, 72-52       12/3/05         12/3/05       H       W, 72-60       S         2/4/06       A       W, 66-55       U         12/2/06       A       L, 81-79       2/3/07         2/3/07       H       L, 73-69       Date         2/2/08       A       W, 90-71       1/11/82				
2/5/04       A       L, 89-78         2/28/04       H       W, 88-71       Date         2/3/05       H       L, 75-68       11/16/06         2/26/05       A       L, 72-52       12/3/05         12/3/05       H       W, 72-60       S         2/4/06       A       W, 66-55       U         12/2/06       A       L, 81-79       2/3/07         2/3/07       H       L, 73-69       Date         2/2/08       A       W, 90-71       1/11/82				Sou
2/28/04         H         W, 88-71         Date           2/3/05         H         L, 75-68         11/16/06           2/26/05         A         L, 72-52         12/3/05           12/3/05         H         W, 72-60         S           2/4/06         A         W, 66-55         U           12/2/06         A         L, 81-79         12/2/06           2/3/07         H         L, 73-69         Date           2/2/08         A         W, 90-71         1/11/82				004
2/3/05         H         L, 75-68         11/16/06           2/26/05         A         L, 72-52         12/3/05           12/3/05         H         W, 72-60         S           2/4/06         A         W, 66-55         U           12/2/06         A         L, 81-79         12/2/06           2/3/07         H         L, 73-69         Date           2/2/08         A         W, 90-71         1/11/82				Data
2/26/05         A         L, 72-52           12/3/05         H         W, 72-60         S           2/4/06         A         W, 66-55         U           12/2/06         A         L, 81-79         2/3/07           2/3/07         H         L, 73-69         Date           2/2/08         A         W, 90-71         1/11/82				
12/3/05         H         W, 72-60         S           2/4/06         A         W, 66-55         U           12/2/06         A         L, 81-79         2/3/07           2/3/07         H         L, 73-69         Date           2/2/08         A         W, 90-71         1/11/82				11/10/00
2/4/06         A         W, 66-55         U           12/2/06         A         L, 81-79         1           2/3/07         H         L, 73-69         Date           2/2/08         A         W, 90-71         1/11/82				
12/2/06         A         L, 81-79           2/3/07         H         L, 73-69         Date           2/2/08         A         W, 90-71         1/11/82				
2/3/07         H         L, 73-69         Date           2/2/08         A         W, 90-71         1/11/82				0
2/2/08 A W, 90-71 1/11/82				D.
2/16/08 H W, 98-85 12/19/83				
	2/16/08	Н	W, 98-85	12/19/83

	TM	E	
	4	41	
2/09	А	W, 81-67	
2/09	Н	W, 86-73	
/10	A	L, 77-63	
10	H	W, 73-70	
11 )/11	A H	L, 82-75 W, 79-69	
12	Н	L, 73-71	
12	A	L, 86-56	
9/12	А	L, 65-60	
6/13	Η	L, 96-74	
2/14	A	W, 79-70	
2/14	H	L, 77-74	
15 2/15	H A	W, 70-53 L, 98-76	
,15	11	L, 90-70	
	theastern I		
outhea		iana leads 9-4	
	Home: 4 Away: 0		
e	<u>H/A/N</u>		
6/73	Н	W, 76-75	
73	А	L, 76-57	
74	Η	L, 75-59	
/75	А	L, 79-66	
76	Н	W, 61-48	
77	H	L, 57-54	
2/77 26/77	A A	L, 76-61 L, 66-62	
.0/ <i>/ /</i> 78	H	W, 68-65	
/78	Н	W, 73-69	
79	А	L, 78-65	
8/12	А	L, 64-48	
21/13	Н	L, 80-76	
	Southern II	linois	
	hern Illinoi		
	Away: 0	-2	
e	H/A/N		
0/99	A	L, 69-48	
4/09	А	L, 91-63	
	Southern Ir		
U	T Martin le		
	Home: 3 Away: 1		
e	H/A/N	Result	
2/70	Н	W, 88-82	
3/71	А	W, 76-64	
/72	Н	W, 67-50	
4/73	A	L, 74-66	
27/89	A	L, 86-68	
5/92	Н	W, 77-74	
	Southern	Miss	
Sou	thern Miss	leads 1-0	

Sou	thern Miss	leads 1-0
	Away: 0	-1
Date	H/A/N	Result
11/16/06	А	L, 77-67
S	outhwest E	Baptist
U	T Martin le	ads 2-0
	Home: 2	-0
Date	H/A/N	Result
1/11/82	Н	W, 69-51
12/19/83	Н	W, 99-81

## 2015-16 SKYHAUK MEA'S GASKETBALL

TIM L, 86-84 (2OT)

L, 74-70

UXI

**U**du

	C 1.1.	-
T 17	<b>Spaldin</b> Γ Martin le	ig . J. 1.0
U		
D (	Home: 1	
		Result
12/5/05	Η	W, 79-59
6	4 <b>Γ</b> /	
5	tephen F. A	
	Series tied	
Diti	Away: 1	-U D14
Date 1982-83*	N/A	Result L, 83-70
1982-85	A A	L, 83-70 W, 83-68
12/0/90	A	vv, 0 <i>3</i> -00
	Stetsor	1
U'	Г Martin le	
0	Away: 1	
Date	H/A/N	Result
12/20/84	A	W, 75-61
12/20/01		11,70 01
S	tewart A.F	. Base
	Г Martin le	
Date		
1954-55	N/A	W, 83-81
		,
	Tenness	ee
Te	ennessee lea	ads 4-0
	Away: 0	-4
Date		Result
11/26/93	А	L, 97-80
12/30/02		L, 77-50
11/18/08	A A A	L, 91-64
12/29/10	А	L, 68-62
	ennessee D	
	Г Martin le	
Date		
1958-59	N/A	W, 76-66
	Tennessee	
	essee State l	eads 32-24
	essee State l Home: 13	eads 32-24 -13
	essee State l Home: 13 Away: 10	eads 32-24 -13 -19
Tenne	essee State l Home: 13 Away: 10 Neutral:	eads 32-24 -13 -19 1-0
Tenne <u>Date</u>	essee State l Home: 13 Away: 10 Neutral: <b>H/A/N</b>	eads 32-24 -13 -19 1-0 <b>Result</b>
Tenne <u>Date</u> 12/5/66	essee State l Home: 13 Away: 10 Neutral: <u>H/A/N</u> A	eads 32-24 -13 -19 1-0 <u><b>Result</b></u> L, 64-51
Tenne <u>Date</u> 12/5/66 12/8/76	essee State l Home: 13 Away: 10 Neutral: H/A/N A A	eads 32-24 -13 -19 1-0 <b><u>Result</u></b> L, 64-51 W, 51-49
Tenne Date 12/5/66 12/8/76 2/8/77	essee State l Home: 13 Away: 10 Neutral: <u>H/A/N</u> A A H	eads 32-24 -13 -19 1-0 <b>Result</b> L, 64-51 W, 51-49 W, 65-63
Tenne Date 12/5/66 12/8/76 2/8/77 12/3/77	essee State l Home: 13 Away: 10 Neutral: <u>H/A/N</u> A A H A A	eads 32-24 -13 -19 1-0 <b>Result</b> L, 64-51 W, 51-49 W, 65-63 L, 83-53
Tenne Date 12/5/66 12/8/76 2/8/77 12/3/77 1/4/78	essee State l Home: 13 Away: 10 Neutral: <u>H/A/N</u> A A H A H H H	eads 32-24 -13 -19 1-0 <b>Result</b> L, 64-51 W, 51-49 W, 65-63 L, 83-53 W, 66-58
Tenne Date 12/5/66 12/8/76 2/8/77 12/3/77 1/4/78 1/3/79	essee State l Home: 13 Away: 10 Neutral: <u>H/A/N</u> A A H A H H H	eads 32-24 -13 -19 1-0 <b>Result</b> L, 64-51 W, 51-49 W, 65-63 L, 83-53 W, 66-58 L, 68-56
Tenne Date 12/5/66 12/8/76 2/8/77 12/3/77 1/4/78 1/3/79 1/15/79	essee State l Home: 13 Away: 10 Neutral: <u>H/A/N</u> A A H A H H A H H A	eads 32-24 -13 -19 1-0 <b>Result</b> L, 64-51 W, 51-49 W, 65-63 L, 83-53 W, 66-58 L, 68-56 L, 83-67
Tenne Date 12/5/66 12/8/76 2/8/77 12/3/77 1/4/78 1/3/79 1/15/79 1/14/80	essee State l Home: 13 Away: 10 Neutral: <u>H/A/N</u> A A H A H H A H H A A A	eads 32-24 -13 -19 1-0 <b>Result</b> L, 64-51 W, 51-49 W, 65-63 L, 83-53 W, 66-58 L, 68-56 L, 83-67 L, 92-72
Tenne Date 12/5/66 12/8/76 2/8/77 12/3/77 1/4/78 1/3/79 1/15/79 1/14/80 2/6/80	essee State l Home: 13 Away: 10 Neutral: <u>H/A/N</u> A A H H H A H H A A A A A	eads 32-24 -13 -19 1-0 <b>Result</b> L, 64-51 W, 51-49 W, 65-63 L, 83-53 W, 66-58 L, 68-56 L, 83-67 L, 92-72 L, 83-76
Tenne Date 12/5/66 12/8/76 2/8/77 12/3/77 1/4/78 1/3/79 1/15/79 1/14/80 2/6/80 12/22/80	essee State l Home: 13 Away: 10 Neutral: <u>H/A/N</u> A A H H A H H A A A A A A A	eads 32-24 -13 -19 1-0 <b>Result</b> L, 64-51 W, 51-49 W, 65-63 L, 83-53 W, 66-58 L, 68-56 L, 83-67 L, 92-72 L, 83-76 L, 62-58
Tenno Date 12/5/66 12/8/76 2/8/77 12/3/77 1/4/78 1/3/79 1/15/79 1/15/79 1/14/80 2/6/80 12/22/80 1/20/81	essee State l Home: 13 Away: 10 Neutral: <u>H/A/N</u> A A H H A A H H A A A A A A A A A H	eads 32-24 -13 -19 1-0 <b>Result</b> L, 64-51 W, 51-49 W, 65-63 L, 83-53 W, 66-58 L, 68-56 L, 83-67 L, 92-72 L, 83-76 L, 62-58 W, 68-67
Tenno Date 12/5/66 12/8/76 2/8/77 12/3/77 1/4/78 1/3/79 1/15/79 1/15/79 1/14/80 2/6/80 12/22/80 1/20/81 1/23/92	essee State l Home: 13 Away: 10 Neutral: <u>H/A/N</u> A A H H A A H H A A A A A A A A A A A	eads 32-24 -13 -19 1-0 <b>Result</b> L, 64-51 W, 51-49 W, 65-63 L, 83-53 W, 66-58 L, 68-56 L, 83-67 L, 92-72 L, 83-76 L, 62-58 W, 68-67 L, 66-49
Tenne Date 12/5/66 12/8/76 2/8/77 12/3/77 1/4/78 1/3/79 1/15/79 1/14/80 2/6/80 12/22/80 1/20/81 1/23/92 1/25/93	essee State l Home: 13 Away: 10 Neutral: <u>H/A/N</u> A A H H A A H H A A A A A A A A A A A	eads 32-24 -13 -19 1-0 <b>Result</b> L, 64-51 W, 51-49 W, 65-63 L, 83-53 W, 66-58 L, 68-56 L, 83-67 L, 92-72 L, 83-76 L, 62-58 W, 68-67 L, 66-49 L, 85-67
Tenno Date 12/5/66 12/8/76 2/8/77 12/3/77 1/4/78 1/3/79 1/15/79 1/15/79 1/14/80 2/6/80 12/22/80 1/20/81 1/23/92 1/25/93 2/15/93	essee State l Home: 13 Away: 10 Neutral: H/A/N A A H H A A H H A A A A A A A A A H A A A H A A A H H A A A H H A	eads 32-24 -13 -19 1-0 <b>Result</b> L, 64-51 W, 51-49 W, 65-63 L, 83-53 W, 66-58 L, 68-56 L, 83-67 L, 92-72 L, 83-76 L, 62-58 W, 68-67 L, 66-49 L, 85-67 L, 79-70
Tenne Date 12/5/66 12/8/76 2/8/77 12/3/77 1/4/78 1/3/79 1/15/79 1/14/80 2/6/80 1/20/81 1/23/92 1/25/93 2/15/93 2/2/94	essee State l Home: 13 Away: 10 Neutral: H/A/N A A H H A H H A A A A A A A H A A A H A A A H A A A H A	eads 32-24 -13 -19 1-0 <b>Result</b> L, 64-51 W, 51-49 W, 65-63 L, 83-53 W, 66-58 L, 68-56 L, 83-67 L, 92-72 L, 83-76 L, 62-58 W, 68-67 L, 66-49 L, 85-67 L, 79-70 L, 94-79
Tenne Date 12/5/66 12/8/76 2/8/77 12/3/77 1/4/78 1/3/79 1/15/79 1/14/80 2/6/80 1/22/80 1/22/80 1/22/80 1/22/81 1/23/92 1/25/93 2/15/93 2/2/94 2/9/94	essee State l Home: 13 Away: 10 Neutral: H/A/N A A H H A A H H A A A A H A A A H A A H A A H H A A H H A A H H A A H H A A H H A A H	eads 32-24 -13 -19 1-0 <b>Result</b> L, 64-51 W, 51-49 W, 65-63 L, 83-53 W, 66-58 L, 68-56 L, 83-67 L, 92-72 L, 83-76 L, 62-58 W, 68-67 L, 62-58 W, 68-67 L, 66-49 L, 85-67 L, 79-70 L, 94-79 L, 93-80
Tenne Date 12/5/66 12/8/76 2/8/77 12/3/77 1/4/78 1/3/79 1/15/79 1/14/80 2/6/80 1/20/81 1/23/92 1/25/93 2/15/93 2/2/94 2/9/94 1/7/95	essee State l Home: 13 Away: 10 Neutral: H/A/N A A H A H H A A A A H A A A H A A H A A H A A H A A H A A H A	eads 32-24 -13 -19 1-0 <b>Result</b> L, 64-51 W, 51-49 W, 65-63 L, 83-53 W, 66-58 L, 68-56 L, 83-67 L, 92-72 L, 83-76 L, 62-58 W, 68-67 L, 66-49 L, 85-67 L, 79-70 L, 94-79 L, 93-80 L, 78-66
Tenne Date 12/5/66 12/8/76 2/8/77 12/3/77 1/4/78 1/3/79 1/15/79 1/15/79 1/15/79 1/14/80 2/6/80 12/22/80 1/20/81 1/23/92 1/25/93 2/15/93 2/15/93 2/2/94 1/7/95 2/8/95	essee State l Home: 13 Away: 10 Neutral: H/A/N A A H A H H A A A H A A A H A A H A A H A A H A A H A A H A A H A A H A A H A	eads 32-24 -13 -19 1-0 <b>Result</b> L, 64-51 W, 51-49 W, 65-63 L, 83-53 W, 66-58 L, 68-56 L, 83-67 L, 92-72 L, 83-76 L, 62-58 W, 68-67 L, 66-49 L, 85-67 L, 79-70 L, 94-79 L, 93-80 L, 78-66 L, 87-74
Tenne Date 12/5/66 12/8/76 2/8/77 12/3/77 1/4/78 1/3/79 1/15/79 1/14/80 2/6/80 1/20/81 1/23/92 1/25/93 2/15/93 2/2/94 2/9/94 1/7/95	essee State l Home: 13 Away: 10 Neutral: H/A/N A A H A H H A A A A H A A A H A A H A A H A A H A A H A A H A	eads 32-24 -13 -19 1-0 <b>Result</b> L, 64-51 W, 51-49 W, 65-63 L, 83-53 W, 66-58 L, 68-56 L, 83-67 L, 92-72 L, 83-76 L, 62-58 W, 68-67 L, 66-49 L, 85-67 L, 79-70 L, 94-79 L, 93-80 L, 78-66

**AA** 

1/11/97

Η

W, 65-54

1/22/98	A	L, 74-70
2/19/98	Η	L, 68-53
1/23/99	Η	L, 67-56
2/20/99	А	L, 66-57
1/18/00	Н	W, 75-59
2/21/00	A	L, 74-71
	Н	
1/25/01		L, 93-76
2/6/01	A	W, 93-77
1/12/02	А	W, 91-79
2/7/02	Н	W, 84-78
1/11/03	Η	W, 106-86
2/6/03	А	W, 95-75
1/22/04	А	W, 78-69
2/21/04	Н	L, 81-72
1/20/05	Н	L, 92-76
2/19/05	А	W, 74-68
1/7/06	А	L, 85-82
2/9/06	Η	W, 71-68
1/6/07	Н	W, 73-65
2/6/07	А	W, 76-74
1/7/08	A	W, 75-74
2/7/08	Н	W, 91-80
1/10/09	Η	W, 78-65
2/7/09	А	W, 100-73
1/9/10	А	L, 73-59
2/6/10	Н	L, 74-68
1/8/11	Н	L, 67-64
2/5/11	A	L, 56-47
3/2/11*	Ν	W, 68-64
12/29/11	А	L, 83-67
1/26/12	Н	L, 72-59
1/10/13	А	L, 80-48
1/13/14	н	
1/13/14	Н	W, 100-81
1/13/14 2/26/15	H A	
2/26/15	А	W, 100-81 W, 69-52
2/26/15	A Tennessee	W, 100-81 W, 69-52 e Tech
2/26/15	A <b>Tennessee</b> ssee Tech	W, 100-81 W, 69-52 <b>2 Tech</b> leads 36-11
2/26/15	A <b>Tennessee</b> ssee Tech Home: 6	W, 100-81 W, 69-52 e <b>Tech</b> leads 36-11 5-15
2/26/15	A <b>Tennessee</b> ssee Tech Home: 6 Away: 5	W, 100-81 W, 69-52 e <b>Tech</b> leads 36-11 5-15 5-20
2/26/15 , Tenne	A Tennessee ssee Tech Home: 6 Away: 5 Neutral:	W, 100-81 W, 69-52 <b>2 Tech</b> leads 36-11 5-15 20 0-1
2/26/15 , Tenne Date	A <b>Tennessee</b> ssee Tech Home: 6 Away: 5 Neutral: <u>H/A/N</u>	W, 100-81 W, 69-52 <b>2 Tech</b> leads 36-11 5-15 -20 0-1 <u>Result</u>
2/26/15 , Tenne	A <b>Tennessee</b> ssee Tech Home: 6 Away: 5 Neutral: <u>H/A/N</u> A	W, 100-81 W, 69-52 <b>2 Tech</b> leads 36-11 5-15 -20 0-1 <b>Result</b> L, 100-69
2/26/15 , Tenne Date	A <b>Tennessee</b> ssee Tech Home: 6 Away: 5 Neutral: <u>H/A/N</u>	W, 100-81 W, 69-52 <b>2 Tech</b> leads 36-11 5-15 -20 0-1 <u>Result</u>
2/26/15 , Tenne <u>Date</u> 12/14/68	A <b>Tennessee</b> ssee Tech Home: 6 Away: 5 Neutral: <u>H/A/N</u> A	W, 100-81 W, 69-52 <b>2 Tech</b> leads 36-11 5-15 -20 0-1 <b>Result</b> L, 100-69
2/26/15 Tenne Date 12/14/68 12/6/82 2/3/92	A <b>Tennessee</b> ssee Tech Home: 6 Away: 5 Neutral: <u>H/A/N</u> A A A A	W, 100-81 W, 69-52 <b>2 Tech</b> leads 36-11 5-15 -20 0-1 <b>Result</b> L, 100-69 L, 102-89 L, 99-81
2/26/15 Tenne Date 12/14/68 12/6/82 2/3/92 1/16/93	A Tennessee ssee Tech Home: 6 Away: 5 Neutral: <u>H/A/N</u> A A A H	W, 100-81 W, 69-52 <b>2 Tech</b> leads 36-11 5-15 -20 0-1 <b>Result</b> L, 100-69 L, 102-89 L, 99-81 L, 81-76
2/26/15 Tenne Date 12/14/68 12/6/82 2/3/92 1/16/93 2/6/93	A Tennessee ssee Tech Home: 6 Away: 5 Neutral: H/A/N A A A H A	W, 100-81 W, 69-52 <b>2 Tech</b> leads 36-11 5-15 -20 0-1 L, 100-69 L, 102-89 L, 99-81 L, 81-76 L, 87-70
2/26/15 Tenne 12/14/68 12/6/82 2/3/92 1/16/93 2/6/93 1/10/94	A <b>Tennessea</b> ssee Tech Home: 6 Away: 5 Neutral: <b>H/A/N</b> A A A H A A A H A A	W, 100-81 W, 69-52 <b>2 Tech</b> leads 36-11 5-15 6-20 0-1 L, 100-69 L, 102-89 L, 99-81 L, 81-76 L, 87-70 L, 70-62
2/26/15 Tenne 12/14/68 12/6/82 2/3/92 1/16/93 2/6/93 1/10/94 2/7/94	A Tennessea ssee Tech Home: 6 Away: 5 Neutral: H/A/N A A A H A A H A A H A H	W, 100-81 W, 69-52 <b>Fech</b> leads 36-11 5-15 -20 0-1 L, 100-69 L, 102-89 L, 99-81 L, 81-76 L, 87-70 L, 70-62 W, 95-86
2/26/15 Tenne 12/14/68 12/6/82 2/3/92 1/16/93 2/6/93 1/10/94	A <b>Tennessea</b> ssee Tech Home: 6 Away: 5 Neutral: <b>H/A/N</b> A A A H A A A H A A	W, 100-81 W, 69-52 <b>2 Tech</b> leads 36-11 5-15 6-20 0-1 L, 100-69 L, 102-89 L, 99-81 L, 81-76 L, 87-70 L, 70-62
2/26/15 Tenne 12/14/68 12/6/82 2/3/92 1/16/93 2/6/93 1/10/94 2/7/94	A Tennessea ssee Tech Home: 6 Away: 5 Neutral: H/A/N A A A H A A H A A H A H	W, 100-81 W, 69-52 <b>Fech</b> leads 36-11 5-15 -20 0-1 L, 100-69 L, 102-89 L, 99-81 L, 81-76 L, 87-70 L, 70-62 W, 95-86
2/26/15 Tenne 12/14/68 12/6/82 2/3/92 1/16/93 2/6/93 1/10/94 2/7/94 1/9/95 2/6/95	A Tennessee ssee Tech Home: 6 Away: 5 Neutral: <u>H/A/N</u> A A A A H A A H A A H A A H A A	W, 100-81 W, 69-52 <b>2 Tech</b> leads 36-11 5-15 -20 0-1 L, 100-69 L, 102-89 L, 99-81 L, 81-76 L, 87-70 L, 70-62 W, 95-86 L, 81-80 L, 81-80 L, 74-59
2/26/15 Tenne 12/14/68 12/6/82 2/3/92 1/16/93 2/6/93 1/10/94 2/7/94 1/9/95 2/6/95 1/6/96	A Tennessee ssee Tech Home: 6 Away: 5 Neutral: <u>H/A/N</u> A A A A H A A H A A H H A A A A A A A A A A A A A	W, 100-81 W, 69-52 <b>P Tech</b> leads 36-11 5-15 -20 0-1 <b>Result</b> L, 100-69 L, 102-89 L, 99-81 L, 81-76 L, 87-70 L, 70-62 W, 95-86 L, 81-80 L, 81-80 L, 74-59 W, 78-74
2/26/15 Tenne 12/14/68 12/6/82 2/3/92 1/16/93 2/6/93 1/10/94 2/7/94 1/9/95 2/6/95 1/6/96 2/5/96	A Tennessee ssee Tech Home: 6 Away: 5 Neutral: <u>H/A/N</u> A A A A H A A H A A H H A A H H H A A H H H	W, 100-81 W, 69-52 P Tech leads 36-11 5-15 -20 0-1 Kesult L, 100-69 L, 102-89 L, 99-81 L, 81-76 L, 87-70 L, 70-62 W, 95-86 L, 81-80 L, 74-59 W, 78-74 W, 75-71
2/26/15 Tenne 12/14/68 12/6/82 2/3/92 1/16/93 1/10/94 2/7/94 1/9/95 2/6/95 1/6/96 2/5/96 1/16/97	A Tennessee ssee Tech Home: 6 Away: 5 Neutral: H/A/N A A A A H A A H A A H H A A H H A A H H A A	W, 100-81 W, 69-52 Perech leads 36-11 5-15 -20 0-1 E, 100-69 L, 102-89 L, 99-81 L, 81-76 L, 87-70 L, 70-62 W, 95-86 L, 81-80 L, 74-59 W, 78-74 W, 75-71 L, 70-59
2/26/15 Tenne 12/14/68 12/6/82 2/3/92 1/16/93 2/6/93 1/10/94 2/7/94 1/9/95 2/6/95 1/6/96 2/5/96 1/16/97 1/25/97	A Tennessee ssee Tech Home: 6 Away: 5 Neutral: H/A/N A A A H A A H A A H H A A H H A A H H A A H H A A H H A A H H A A H H A A H H A A A H H A A A A H H A A A A H A A A A A A A A A A A A A	W, 100-81 W, 69-52 <b>2 Tech</b> leads 36-11 5-15 -20 0-1 <b>Result</b> L, 100-69 L, 102-89 L, 99-81 L, 81-76 L, 87-70 L, 70-62 W, 95-86 L, 81-80 L, 74-59 W, 78-74 W, 75-71 L, 70-59 L, 64-62 (OT)
2/26/15 Tenne 12/14/68 12/6/82 2/3/92 1/16/93 1/10/94 2/7/94 1/9/95 2/6/95 1/6/96 2/5/96 1/16/97	A Tennessee ssee Tech Home: 6 Away: 5 Neutral: H/A/N A A A A H A A H A A H A A H A A H A A H A A H A A H A A A H A A A A A A A A A A A A A	W, 100-81 W, 69-52 <b>2 Tech</b> leads 36-11 5-15 -20 0-1 <b>Result</b> L, 100-69 L, 102-89 L, 99-81 L, 81-76 L, 87-70 L, 70-62 W, 95-86 L, 81-80 L, 74-59 W, 78-74 W, 75-71 L, 70-59 L, 64-62 (OT) W, 82-69
2/26/15 Tenne 12/14/68 12/6/82 2/3/92 1/16/93 2/6/93 1/10/94 2/7/94 1/9/95 2/6/95 1/6/96 2/5/96 1/16/97 1/25/97	A Tennessee ssee Tech Home: 6 Away: 5 Neutral: H/A/N A A A H A A H A A H H A A H H A A H H A A H H A A H H A A H H A A H H A A H H A A A H H A A A A H H A A A A H A A A A A A A A A A A A A	W, 100-81 W, 69-52 <b>2 Tech</b> leads 36-11 5-15 -20 0-1 <b>Result</b> L, 100-69 L, 102-89 L, 99-81 L, 81-76 L, 87-70 L, 70-62 W, 95-86 L, 81-80 L, 74-59 W, 78-74 W, 75-71 L, 70-59 L, 64-62 (OT)
2/26/15 Tenne 12/14/68 12/6/82 2/3/92 1/16/93 2/6/93 1/10/94 2/7/94 1/9/95 2/6/95 1/6/96 2/5/96 1/16/97 1/25/97 1/3/98	A Tennessee ssee Tech Home: 6 Away: 5 Neutral: H/A/N A A A A H A A H A A H A A H A A H A A H A A H A A H A A A H A A A A A A A A A A A A A	W, 100-81 W, 69-52 <b>2 Tech</b> leads 36-11 5-15 -20 0-1 <b>Result</b> L, 100-69 L, 102-89 L, 99-81 L, 81-76 L, 87-70 L, 70-62 W, 95-86 L, 81-80 L, 74-59 W, 78-74 W, 75-71 L, 70-59 L, 64-62 (OT) W, 82-69
2/26/15 Tenne 12/14/68 12/6/82 2/3/92 1/16/93 2/6/93 1/10/94 2/7/94 1/9/95 2/6/95 1/6/96 2/5/96 1/16/97 1/25/97 1/25/97 1/3/98 1/29/98 1/4/99	A Tennessea ssee Tech Home: 6 Away: 5 Neutral: H/A/N A A A A H A A H H A A H H A A H H A A H H A A H H H H H H H H H H H H H	W, 100-81 W, 69-52 <b>2 Tech</b> leads 36-11 5-15 -20 0-1 L, 100-69 L, 102-89 L, 99-81 L, 81-76 L, 87-70 L, 70-62 W, 95-86 L, 81-80 L, 74-59 W, 78-74 W, 75-71 L, 70-59 L, 64-62 (OT) W, 82-69 L, 65-63 L, 56-46
2/26/15 Tenne 12/14/68 12/6/82 2/3/92 1/16/93 2/6/93 1/10/94 2/7/94 1/9/95 2/6/95 1/6/95 1/6/96 2/5/96 1/16/97 1/25/97 1/3/98 1/29/98 1/4/99 1/30/99	A Tennessea ssee Tech Home: 6 Away: 5 Neutral: H/A/N A A A H A A H H A H H A H H A H H A H H A H H A A H H A A A H H A A A A H A A A A A A A A A A A A A	W, 100-81 W, 69-52 <b>Pach</b> leads 36-11 5-15 -20 0-1 L, 100-69 L, 102-89 L, 99-81 L, 81-76 L, 87-70 L, 70-62 W, 95-86 L, 81-80 L, 74-59 W, 78-74 W, 75-71 L, 70-59 L, 64-62 (0T) W, 82-69 L, 65-63 L, 56-46 L, 75-59
2/26/15 Tenne 12/14/68 12/6/82 2/3/92 1/16/93 2/6/93 1/10/94 2/7/94 1/9/95 2/6/95 1/6/95 1/6/95 1/6/95 1/25/96 1/16/97 1/25/97 1/3/98 1/29/98 1/4/99 1/30/99 1/27/00	A Tennessea ssee Tech Home: 6 Away: 5 Neutral: H/A/N A A A H A A H H A A H H A A H H A H H A H H A H H A H H A H H A H H A H H A H H A H H A H H A A H H A A H H A A H H A A H H A A A H A A A H A A H A A A H A A A H A A A H A A A H A A A H A A A H A A A H A A A H A A A H A A A H A A A H A A A H A A A H A A H A A A H A A A H A A A H A A A H A A A H A A H A A A H A A A H A A A A A A H A A A A A A A A A A A A A	W, 100-81 W, 69-52 <b>Fach</b> leads 36-11 5-15 5-20 0-1 L, 100-69 L, 102-89 L, 99-81 L, 81-76 L, 87-70 L, 70-62 W, 95-86 L, 81-80 L, 74-59 W, 78-74 W, 75-71 L, 70-59 L, 64-62 (0T) W, 82-69 L, 65-63 L, 56-46 L, 75-59 L, 82-74
2/26/15 Tenne 12/14/68 12/6/82 2/3/92 1/16/93 2/6/93 1/10/94 2/7/94 1/9/95 2/6/95 1/6/95 1/6/96 2/5/96 1/16/97 1/25/97 1/3/98 1/29/98 1/4/99 1/30/99 1/27/00 2/24/00	A Tennessee ssee Tech Home: 6 Away: 5 Neutral: H/A/N A A A H A A H H A A H H A A H H A A H H A A H H A A H H A A H H A A H H A A A H A A A H A A A A A A A A A A A A A	W, 100-81 W, 69-52 <b>Fach</b> leads 36-11 5-15 5-20 0-1 L, 100-69 L, 102-89 L, 99-81 L, 81-76 L, 87-70 L, 70-62 W, 95-86 L, 81-80 L, 74-59 W, 78-74 W, 75-71 L, 70-59 L, 64-62 (0T) W, 82-69 L, 65-63 L, 56-46 L, 75-59 L, 82-74 L, 81-65
2/26/15 Tenne 12/14/68 12/6/82 2/3/92 1/16/93 2/6/93 1/10/94 2/7/94 1/9/95 2/6/95 1/6/96 2/5/96 1/16/97 1/25/97 1/3/98 1/29/98 1/4/99 1/30/99 1/27/00 2/24/00 1/27/01	A Tennessee ssee Tech Home: 6 Away: 5 Neutral: H/A/N A A A H A A H H A A H H A A H H A A H H A A H H A A H H A A H H A A A H H A A A A A A A A A A A A A	W, 100-81 W, 69-52 <b>Perch</b> leads 36-11 5-15 5-20 0-1 L, 100-69 L, 102-89 L, 99-81 L, 81-76 L, 87-70 L, 70-62 W, 95-86 L, 81-80 L, 74-59 W, 78-74 W, 75-71 L, 70-59 L, 64-62 (OT) W, 82-69 L, 65-63 L, 56-46 L, 75-59 L, 82-74 L, 81-65 L, 92-84
2/26/15 Tenne 12/14/68 12/6/82 2/3/92 1/16/93 2/6/93 1/10/94 2/7/94 1/9/95 2/6/95 1/6/95 1/6/96 2/5/96 1/16/97 1/25/97 1/3/98 1/29/98 1/4/99 1/30/99 1/27/00 2/24/00	A Tennessee ssee Tech Home: 6 Away: 5 Neutral: H/A/N A A A H A A H H A A H H A A H H A A H H A A H H A A H H A A H H A A H H A A A H A A A H A A A A A A A A A A A A A	W, 100-81 W, 69-52 <b>Fach</b> leads 36-11 5-15 5-20 0-1 L, 100-69 L, 102-89 L, 99-81 L, 81-76 L, 87-70 L, 70-62 W, 95-86 L, 81-80 L, 74-59 W, 78-74 W, 75-71 L, 70-59 L, 64-62 (0T) W, 82-69 L, 65-63 L, 56-46 L, 75-59 L, 82-74 L, 81-65
2/26/15 Tenne 12/14/68 12/6/82 2/3/92 1/16/93 2/6/93 1/10/94 2/7/94 1/9/95 2/6/95 1/6/96 2/5/96 1/16/97 1/25/97 1/3/98 1/29/98 1/4/99 1/30/99 1/27/00 2/24/00 1/27/01	A Tennessee ssee Tech Home: 6 Away: 5 Neutral: H/A/N A A A H A A H H A A H H A A H H A A H H A A H H A A H H A A H H A A A H H A A A A A A A A A A A A A	W, 100-81 W, 69-52 <b>Perch</b> leads 36-11 5-15 5-20 0-1 L, 100-69 L, 102-89 L, 99-81 L, 81-76 L, 87-70 L, 70-62 W, 95-86 L, 81-80 L, 74-59 W, 78-74 W, 75-71 L, 70-59 L, 64-62 (OT) W, 82-69 L, 65-63 L, 56-46 L, 75-59 L, 82-74 L, 81-65 L, 92-84
2/26/15 Tenne 12/14/68 12/6/82 2/3/92 1/16/93 2/6/93 1/10/94 2/7/94 1/9/95 2/6/95 1/6/96 2/5/96 1/16/97 1/25/97 1/3/98 1/29/98 1/4/99 1/27/00 2/24/00 1/27/01 2/24/01	A Tennessee ssee Tech Home: C Away: 5 Neutral: <u>H/A/N</u> A A A A H A A H H A A H H A H H A H H A H H A H H A H H A H H A H H A H H A H H A H H A H H A H H A A H A A H A A H A A H A A H A A H A A A H A A H A A H A A A H A A H A A A H A A A H A A A H A A A H A A A H A A A H A A A H A A H A A H A A H A A A H H A A A H H A A H H A A H H A A H H A A H H A A H H A A H H A A H H A A H H A A H H A A H A A H H A A H A A H A A H A A H A A H A A H A A A H A A A A H A A A A A A A A A A A A A	W, 100-81 W, 69-52 <b>Pach</b> leads 36-11 5-15 5-20 0-1 L, 100-69 L, 102-89 L, 99-81 L, 81-76 L, 87-70 L, 70-62 W, 95-86 L, 81-80 L, 74-59 W, 78-74 W, 75-71 L, 70-59 L, 64-62 (OT) W, 82-69 L, 65-63 L, 56-46 L, 75-59 L, 82-74 L, 81-65 L, 92-84 L, 81-65 L, 92-84 L, 66-59

2/10/97

1/22/98

А

А

			)E
2/0/02	Н	I 75 40	
2/9/02		L, 75-68	
1/20/03	H	L, 82-77	
2/8/03 3/4/03*	A A	L, 87-77	
		L, 76-62	
2/14/04	A H	L, 64-61	
2/12/05	Н	W, 59-56	
2/2/06	л А	W, 88-78	
2/16/06	A	L, 74-72	
2/1/07 2/12/07	H	L, 82-74 L, 65-61	
1/31/08	H	L, 100-95	
2/14/08	A	L, 100-95 W, 82-79	
1/15/096	A	W, 82-79 W, 83-72	
2/14/09	Н	W, 71-62	
3/3/09*	H	W, 93-75	
1/14/10	Н	L, 76-63	
2/13/10	A	L, 70-61	
		, 109-105 (3OT)	
1/13/11 2/12/11	H		
		L, 85-71	
3/3/11*	N	L, 83-59	
12/31/11	H	L, 85-62	
2/21/13	A	L, 83-68	
2/20/14	Н	L, 91-83	
1/15/15	А	W, 63-60	
т		T1.	
1	ennessee	-	
	Series tie		
Data	Home:	-	
Date	<u>п/А/N</u> Н	Result	
12/8/80 12/9/95	п Н	L, 74-62	
12/9/93	п	W, 77-48	
Te	nnessee V	Veslevan	
		n leads 5-0	
10111	Home:		
	Away:		
Date		Result	
1959-60	N/A	L, 66-63	
2/22/63*	A	L, 79-67	
2/19/64*	A	L, 72-62	
1968-69	H	L, 66-64	
11/19/88	Н	L, 98-94	
11/19/00	11	1, 90 94	
	TCU	J	
	TCU lead		
	Away:		
Date		Result	
12/11/92	A	L, 75-67(2OT)	
	11	_,	
Tre	enton Inde	ependent	
	T Martin l		
Date		Result	
1955-56	N/A	W, 109-43	
1956-57	N/A	W, 109-45 W, 121-38	
1956-57	N/A	W, 91-44	
1750-57	11/11	11, 71-11	
	Treveo	ca	
I I'	T Martin l		
0	Home:		
Date	H/A/N	Result	
12/17/85	H	W, 101-85	
17103	11	11, 101-05	

	State of the local division of the local div	
	Troy	
	Troy leads 2	23-18
	Home: 14	
	Away: 3-	
Data		
Date		Result
1/31/72	H	W, 87-83
2/14/72	A	L, 84-75
2/23/72*	А	L, 81-77
1/20/73	А	L, 103-85
2/10/73	Η	W, 88-81
1/11/74	Α	L, 74-61
2/15/74	Η	W, 88-81
1/10/75	Η	L, 74-70
2/15/75	А	L, 76-70
1/17/76	А	L, 63-53
2/20/76	Н	W, 68-66
1/21/77	А	L, 60-56
2/25/77	Н	W, 80-78
1/20/79	A	L, 60-54
2/24/79	H	L, 93-87
	H	W, 67-63
1/19/80	A	
2/23/80		L, 79-69
1/23/81	Н	W, 67-65
1/31/81	A	L, 64-63
1/23/82	Н	W, 67-55
2/13/82	Α	W, 80-68
1/17/83	Η	W, 93-77
2/14/83	Α	W, 55-52
1/16/84	Α	L, 82-64
2/13/84	Н	W, 65-62
1/28/85	Н	W, 73-71
1984-85*	N/A	W, 50-47
1/13/86	Н	W, 78-75
2/15/86	A	W, 83-81
1/10/87	A	L, 72-67
2/14/87	H	L, 72 07 L, 81-78
		L, 81-78 L, 84-82
1/25/88	A	L, 04-02
2/22/88	H	L, 79-71
1/21/89	Н	L, 80-70
2/18/89	A	L, 81-61
1/27/90	А	L, 92-91
2/24/90	Η	L, 98-89
1/12/91	Η	W, 92-66
2/9/91	Α	L, 103-85
1/18/92	Α	L, 110-97
2/8/92	Н	W, 110-97
	Tusculu	m
Т	usculum lea	
Data	Away: 0 <b>H/A/N</b>	-3 <u>Result</u>
Date 1961-62*		
	N/A	W, 62-48
2/18/65*	A	L, 82-70
1965-66*	A	L, 59-50
1966-67*	А	L, 66-63
	UAB	
	Series tied Away: 1	
Date	H/A/N	Result
12/21/99	A	L, 91-84
12/21/99	A	L, 91-04

11/27/11

А

W, 59-54

UTM

## 2015-16 UT MARTIN MER'S BASKETBALL

UXI

	UMKO	2
	UMKC lead	ds 1-0
	Home: (	
Date		Result
11/20/13	Н	L, 79-67
	UNLV	τ
	UNLV lead	
D.4.	Away: 0	
Date 12/17/02	<u>H/A/N</u> A	<u>Result</u> L, 101-78
12/17/02	A	L, 101-78 L, 74-48
11/30/13	A	L, 85-55
	USC	
Sc	outhern Cal	leads 3-0
	Home: (	
	Away: 0	
Date		Result
11/22/91	А	L, 102-81
12/4/93	Н	L, 78-72
11/28/08	А	L, 70-43
	USC Ups	tate
τ	JT Martin le	
	Away: 1	-0
Date		Result
3/21/15	А	W, 60-49
	Unior	
U'	T Martin lea	
	Home: 1	
	Away: 7-	12
<b>.</b> .	Neutral:	1-0
Date	Neutral: H/A/N	1-0 Result
1954-55	Neutral: H/A/N N/A	1-0 <u>Result</u> W, 68-56
1954-55 1954-55	Neutral: H/A/N N/A N/A	1-0 <b>Result</b> W, 68-56 W, 92-85
1954-55 1954-55 1955-56	Neutral: H/A/N N/A N/A N/A	1-0 <b>Result</b> W, 68-56 W, 92-85 W, 84-62
1954-55 1954-55 1955-56 1955-56	Neutral: H/A/N N/A N/A N/A N/A	1-0 <b>Result</b> W, 68-56 W, 92-85 W, 84-62 L, 77-73
1954-55 1954-55 1955-56 1955-56 1956-57	Neutral: H/A/N N/A N/A N/A N/A N/A	1-0 <b>Result</b> W, 68-56 W, 92-85 W, 84-62 L, 77-73 L, 66-57
1954-55 1954-55 1955-56 1955-56 1956-57 1956-57	Neutral: H/A/N N/A N/A N/A N/A N/A N/A	1-0 <b>Result</b> W, 68-56 W, 92-85 W, 84-62 L, 77-73 L, 66-57 W, 79-63
1954-55 1954-55 1955-56 1955-56 1956-57 1956-57 1957-58	Neutral: H/A/N N/A N/A N/A N/A N/A N/A N/A	1-0 <b>Result</b> W, 68-56 W, 92-85 W, 84-62 L, 77-73 L, 66-57 W, 79-63 W, 67-63
1954-55 1954-55 1955-56 1955-56 1956-57 1956-57 1957-58 1958-59	Neutral: H/A/N N/A N/A N/A N/A N/A N/A N/A N/A	1-0 <b>Result</b> W, 68-56 W, 92-85 W, 84-62 L, 77-73 L, 66-57 W, 79-63 W, 67-63 W, 87-47
1954-55 1954-55 1955-56 1955-56 1956-57 1956-57 1957-58	Neutral: H/A/N N/A N/A N/A N/A N/A N/A N/A	1-0 <b>Result</b> W, 68-56 W, 92-85 W, 84-62 L, 77-73 L, 66-57 W, 79-63 W, 67-63 W, 87-47 W, 71-68
1954-55 1955-56 1955-56 1955-57 1956-57 1956-57 1957-58 1958-59 1958-59	Neutral: H/A/N N/A N/A N/A N/A N/A N/A N/A N/A N/A	1-0 <b>Result</b> W, 68-56 W, 92-85 W, 84-62 L, 77-73 L, 66-57 W, 79-63 W, 67-63 W, 87-47
1954-55 1955-56 1955-56 1956-57 1956-57 1956-57 1957-58 1958-59 1958-59 1958-59	Neutral: H/A/N N/A N/A N/A N/A N/A N/A N/A N/A N/A	1-0 <b>Result</b> W, 68-56 W, 92-85 W, 84-62 L, 77-73 L, 66-57 W, 79-63 W, 87-63 W, 87-47 W, 71-68 L, 94-65
1954-55 1955-56 1955-56 1956-57 1956-57 1957-58 1958-59 1958-59 1958-59 1958-59	Neutral: H/A/N N/A N/A N/A N/A N/A N/A N/A N/A N/A	1-0 <b>Result</b> W, 68-56 W, 92-85 W, 84-62 L, 77-73 L, 66-57 W, 79-63 W, 67-63 W, 87-47 W, 71-68 L, 94-65 W, 67-64
1954-55 1955-56 1955-56 1956-57 1956-57 1957-58 1958-59 1958-59 1958-59 1958-59 1959-60 1959-60	Neutral: H/A/N N/A N/A N/A N/A N/A N/A N/A N/A N/A	1-0 <b>Result</b> W, 68-56 W, 92-85 W, 84-62 L, 77-73 L, 66-57 W, 79-63 W, 67-63 W, 87-47 W, 71-68 L, 94-65 W, 67-64 W, 59-56 L, 67-61 L, 92-81
1954-55 1955-56 1955-56 1956-57 1956-57 1956-57 1958-59 1958-59 1958-59 1958-59 1959-60 2/9/61	Neutral: H/A/N N/A N/A N/A N/A N/A N/A N/A N/A N/A	1-0 <b>Result</b> W, 68-56 W, 92-85 W, 84-62 L, 77-73 L, 66-57 W, 79-63 W, 67-63 W, 87-47 W, 71-68 L, 94-65 W, 67-64 W, 59-56 L, 67-61
1954-55 1955-56 1955-56 1956-57 1956-57 1957-58 1958-59 1958-59 1958-59 1959-60 1959-60 2/9/61 1961-62 1961-62 2/11/63	Neutral: H/A/N N/A N/A N/A N/A N/A N/A N/A N/A N/A	1-0 <b>Result</b> W, 68-56 W, 92-85 W, 84-62 L, 77-73 L, 66-57 W, 79-63 W, 67-63 W, 87-47 W, 71-68 L, 94-65 W, 67-64 W, 59-56 L, 67-61 L, 92-81 W, 98-73 L, 78-69
1954-55 1955-56 1955-56 1956-57 1956-57 1958-59 1958-59 1958-59 1958-59 1959-60 2/9/61 1961-62 1961-62 2/11/63 1/14/64	Neutral: H/A/N N/A N/A N/A N/A N/A N/A N/A N/A N/A	1-0 <b>Result</b> W, 68-56 W, 92-85 W, 84-62 L, 77-73 L, 66-57 W, 79-63 W, 67-63 W, 87-47 W, 71-68 L, 94-65 W, 67-64 W, 59-56 L, 67-61 L, 92-81 W, 98-73 L, 78-69 W, 69-65
1954-55 1955-56 1955-56 1956-57 1956-57 1958-59 1958-59 1958-59 1958-59 1959-60 2/9/61 1961-62 2/91/63 1/14/64 2/3/64	Neutral: H/A/N N/A N/A N/A N/A N/A N/A N/A N/A N/A	1-0 <b>Result</b> W, 68-56 W, 92-85 W, 84-62 L, 77-73 L, 66-57 W, 79-63 W, 67-63 W, 87-47 W, 71-68 L, 94-65 W, 67-64 W, 59-56 L, 67-61 L, 92-81 W, 98-73 L, 78-69 W, 69-65 L, 75-73
1954-55 1955-56 1955-56 1956-57 1956-57 1958-59 1958-59 1958-59 1958-59 1959-60 2/9/61 1961-62 2/11/63 1/14/64 2/3/64 1/18/65	Neutral: H/A/N N/A N/A N/A N/A N/A N/A N/A N/A N/A	1-0 <b>Result</b> W, 68-56 W, 92-85 W, 84-62 L, 77-73 L, 66-57 W, 79-63 W, 67-63 W, 87-47 W, 71-68 L, 94-65 W, 67-64 W, 59-56 L, 67-61 L, 92-81 W, 98-73 L, 78-69 W, 69-65 L, 75-73 L, 67-62
1954-55 1955-56 1955-56 1956-57 1956-57 1958-59 1958-59 1958-59 1958-59 1958-60 2/9/61 1961-62 2/11/63 1/14/64 2/3/64 1/18/65 2/13/65	Neutral: H/A/N N/A N/A N/A N/A N/A N/A N/A N/A N/A	1-0 <b>Result</b> W, 68-56 W, 92-85 W, 84-62 L, 77-73 L, 66-57 W, 79-63 W, 67-63 W, 87-47 W, 71-68 L, 94-65 W, 67-64 W, 59-56 L, 67-61 L, 92-81 W, 98-73 L, 78-69 W, 69-65 L, 75-73 L, 67-62 L, 75-67
1954-55 1955-56 1955-56 1956-57 1956-57 1958-59 1958-59 1958-59 1958-59 1958-60 2/9/61 1961-62 2/11/63 1/14/64 2/3/64 1/18/65 2/13/65 1965-66	Neutral: H/A/N N/A N/A N/A N/A N/A N/A N/A N/A N/A	1-0 <b>Result</b> W, 68-56 W, 92-85 W, 84-62 L, 77-73 L, 66-57 W, 79-63 W, 67-63 W, 87-47 W, 71-68 L, 94-65 W, 67-64 W, 59-56 L, 67-61 L, 92-81 W, 98-73 L, 78-69 W, 69-65 L, 75-73 L, 67-62 L, 75-67 L, 73-68
1954-55 1955-56 1955-56 1955-56 1956-57 1956-57 1958-59 1958-59 1958-59 1958-59 1959-60 2/9/61 1961-62 2/11/63 1/14/64 2/3/64 1/18/65 2/13/65 1965-66 1965-66	Neutral: H/A/N N/A N/A N/A N/A N/A N/A N/A N/A N/A	1-0 <b>Result</b> W, 68-56 W, 92-85 W, 84-62 L, 77-73 L, 66-57 W, 79-63 W, 67-63 W, 87-47 W, 71-68 L, 94-65 W, 67-64 W, 59-56 L, 67-61 L, 92-81 W, 98-73 L, 78-69 W, 69-65 L, 75-73 L, 75-73 L, 67-62 L, 75-67 L, 73-68 W, 71-67
1954-55 1955-56 1955-56 1955-56 1956-57 1956-57 1958-59 1958-59 1958-59 1958-59 1959-60 2/9/61 1961-62 2/11/63 1/14/64 2/3/64 1/18/65 2/13/65 1965-66 1965-66 1/21/67	Neutral: H/A/N N/A N/A N/A N/A N/A N/A N/A N/A N/A	1-0 <b>Result</b> W, 68-56 W, 92-85 W, 84-62 L, 77-73 L, 66-57 W, 79-63 W, 67-63 W, 87-47 W, 71-68 L, 94-65 W, 67-64 W, 59-56 L, 67-61 L, 92-81 W, 98-73 L, 78-69 W, 69-65 L, 75-73 L, 67-62 L, 75-67 L, 73-68
1954-55 1955-56 1955-56 1955-56 1956-57 1956-57 1958-59 1958-59 1958-59 1958-59 1958-60 2/9/61 1961-62 2/11/63 1/14/64 2/3/64 1/18/65 2/13/65 1965-66 1965-66 1965-66 1/21/67 2/16/67	Neutral: H/A/N N/A N/A N/A N/A N/A N/A N/A N/A N/A	1-0 <b>Result</b> W, 68-56 W, 92-85 W, 84-62 L, 77-73 L, 66-57 W, 79-63 W, 67-63 W, 67-63 W, 87-47 W, 71-68 L, 94-65 W, 67-64 W, 59-56 L, 67-61 L, 92-81 W, 98-73 L, 78-69 W, 69-65 L, 75-73 L, 67-62 L, 75-67 L, 73-68 W, 71-67 W, 71-67
1954-55 1955-56 1955-56 1955-56 1956-57 1956-57 1958-59 1958-59 1958-59 1958-59 1959-60 2/9/61 1961-62 2/11/63 1/14/64 2/3/64 1/18/65 2/13/65 1965-66 1965-66 1/21/67	Neutral: H/A/N N/A N/A N/A N/A N/A N/A N/A N/A N/A	1-0 <b>Result</b> W, 68-56 W, 92-85 W, 84-62 L, 77-73 L, 66-57 W, 79-63 W, 67-63 W, 87-47 W, 71-68 L, 94-65 W, 67-64 W, 59-56 L, 67-61 L, 92-81 W, 98-73 L, 78-69 W, 69-65 L, 75-67 L, 75-67 L, 73-68 W, 71-67 W, 61-57 W, 88-68
1954-55 1955-56 1955-56 1955-57 1956-57 1956-57 1958-59 1958-59 1958-59 1958-60 1959-60 2/9/61 1961-62 2/11/63 1/14/64 2/3/64 1/18/65 2/13/65 1965-66 1/21/67 2/16/67 1/20/68	Neutral: H/A/N N/A N/A N/A N/A N/A N/A N/A N/A N/A	1-0 <b>Result</b> W, 68-56 W, 92-85 W, 84-62 L, 77-73 L, 66-57 W, 79-63 W, 67-63 W, 87-47 W, 71-68 L, 94-65 W, 67-64 W, 59-56 L, 67-61 L, 92-81 W, 98-73 L, 78-69 W, 69-65 L, 75-67 L, 73-68 W, 71-67 W, 71-67 W, 88-68 L, 77-73
1954-55 1955-56 1955-56 1956-57 1956-57 1958-59 1958-59 1958-59 1958-59 1959-60 2/9/61 1961-62 2/11/63 1/14/64 2/3/64 1/18/65 2/13/65 1965-66 1965-66 1/21/67 2/16/7 1/20/68 2/15/68 2/15/68 2/12/68	Neutral: H/A/N N/A N/A N/A N/A N/A N/A N/A N/A N/A	1-0 <b>Result</b> W, 68-56 W, 92-85 W, 84-62 L, 77-73 L, 66-57 W, 79-63 W, 67-63 W, 67-63 W, 87-47 W, 71-68 L, 94-65 W, 67-64 W, 59-56 L, 67-61 L, 92-81 W, 98-73 L, 78-69 W, 69-65 L, 75-73 L, 75-67 L, 73-68 W, 71-67 W, 81-67 W, 81-67 W, 88-68 L, 77-73 L, 66-59 L, 66-64 L, 74-68
1954-55 1955-56 1955-56 1955-57 1956-57 1957-58 1958-59 1958-59 1958-59 1958-60 1959-60 2/9/61 1961-62 2/11/63 1/14/64 2/3/64 1/18/65 2/13/65 1965-66 1965-66 1/21/67 2/16/67 1/20/68 2/15/68 2/22/68	Neutral: H/A/N N/A N/A N/A N/A N/A N/A N/A N/A N/A	1-0 <b>Result</b> W, 68-56 W, 92-85 W, 84-62 L, 77-73 L, 66-57 W, 79-63 W, 67-63 W, 87-47 W, 71-68 L, 94-65 W, 67-64 W, 59-56 L, 67-61 L, 92-81 W, 98-73 L, 78-69 W, 69-65 L, 75-73 L, 75-67 L, 73-68 W, 71-67 W, 88-68 L, 77-73 L, 68-59 L, 66-64

ALC: NOT		
2/12/70	А	W, 67-65
2/18/70*	N	W, 78-75
1/21/71	A	L, 84-78
2/4/71	Н	L, 74-73
1/6/72	Н	L, 78-69
2/19/72	А	L, 87-63
12/1/72	А	L, 87-78
1/11/73	А	W, 85-78
2/27/73	Н	W, 106-80
1/17/74	А	W, 77-73
2/19/74	Н	W, 95-78
12/7/74	Н	W, 75-67
1/13/77	A	W, 73-57
2/1/77	Н	W, 59-57
12/6/77	А	L, 95-86
1/16/78	Н	W, 82-79
11/23/82	Η	W, 90-68
11/19/83	Н	W, 87-71
12/6/84	Н	W, 96-71
12/5/85	Н	W, 100-82
12/4/86	Н	W, 95-90
12/3/87	Н	W, 100-67
12/5/88	Н	L, 88-82
12/16/89	Н	W, 92-81
12/5/02	Η	W, 72-60
	Union F	rosh
	Series tie	d 1-1
Date	H/A/N	
1952-53	N/A	W, 63-61
1952-53	N/A	L, 65-55
1752 55	14/11	1,05 55
	Valdasta	Stata
Vala	Valdosta	
Valo	losta State	leads 10-8
Valo	losta State Home:	leads 10-8 6-3
Valc	losta State	leads 10-8 6-3
Valc <u>Date</u>	losta State Home:	leads 10-8 6-3 4-5
	losta State Home: Away:	leads 10-8 6-3 4-5
Date	losta State Home: Away: H/A/N	leads 10-8 6-3 4-5 <u>Result</u>
Date 1/15/83	losta State Home: Away: <u>H/A/N</u> H	leads 10-8 6-3 4-5 <b>Result</b> W, 90-84 W, 75-63
Date 1/15/83 2/12/83 3/3/83*	losta State Home: Away: - H/A/N H A N/A	leads 10-8 6-3 4-5 <b>Result</b> W, 90-84 W, 75-63 L, 77-76
Date 1/15/83 2/12/83 3/3/83* 1/12/84	losta State Home: Away: · H/A/N H A N/A A	leads 10-8 6-3 4-5 <b>Result</b> W, 90-84 W, 75-63 L, 77-76 L, 60-58
Date 1/15/83 2/12/83 3/3/83* 1/12/84 2/11/84	losta State Home: Away: H/A/N H A N/A A H	leads 10-8 6-3 4-5 <b>Result</b> W, 90-84 W, 75-63 L, 77-76 L, 60-58 W, 94-68
Date 1/15/83 2/12/83 3/3/83* 1/12/84 2/11/84 1/26/85	losta State Home: Away: H/A/N H A N/A A H H H	leads 10-8 6-3 4-5 <b>Result</b> W, 90-84 W, 75-63 L, 77-76 L, 60-58 W, 94-68 W, 52-47
Date 1/15/83 2/12/83 3/3/83* 1/12/84 2/11/84 1/26/85 2/13/86	losta State Home: Away: - H/A/N H A N/A A H H H H	leads 10-8 6-3 4-5 <b>Result</b> W, 90-84 W, 75-63 L, 77-76 L, 60-58 W, 94-68 W, 52-47 L, 108-95
Date 1/15/83 2/12/83 3/3/83* 1/12/84 2/11/84 1/26/85 2/13/86 2/22/86	losta State Home: Away: - H/A/N H A N/A A H H H H A	leads 10-8 6-3 4-5 W, 90-84 W, 75-63 L, 77-76 L, 60-58 W, 94-68 W, 52-47 L, 108-95 W, 105-79
Date 1/15/83 2/12/83 3/3/83* 1/12/84 2/11/84 1/26/85 2/13/86 2/22/86 1/3/87	losta State Home: Away: H/A/N H A N/A A H H H H A H H H A H	leads 10-8 6-3 4-5 W, 90-84 W, 75-63 L, 77-76 L, 60-58 W, 94-68 W, 52-47 L, 108-95 W, 105-79 W, 84-80 (OT)
Date 1/15/83 2/12/83 3/3/83* 1/12/84 2/11/84 1/26/85 2/13/86 2/13/86 2/22/86 1/3/87 1/8/87	losta State Home: Away: H/A/N H A N/A A H H H H A H A H A A	leads 10-8 6-3 4-5 <b>Result</b> W, 90-84 W, 75-63 L, 77-76 L, 60-58 W, 94-68 W, 52-47 L, 108-95 W, 105-79 W, 84-80 (OT) L, 77-73
Date 1/15/83 2/12/83 3/3/83* 1/12/84 2/11/84 1/26/85 2/13/86 2/22/86 1/3/87	losta State Home: Away: H/A/N H A N/A A H H H H A H H H A H	leads 10-8 6-3 4-5 W, 90-84 W, 75-63 L, 77-76 L, 60-58 W, 94-68 W, 52-47 L, 108-95 W, 105-79 W, 84-80 (OT)
Date 1/15/83 2/12/83 3/3/83* 1/12/84 2/11/84 1/26/85 2/13/86 2/13/86 2/22/86 1/3/87 1/8/87	losta State Home: Away: H/A/N H A N/A A H H H H A H A H A A	leads 10-8 6-3 4-5 <b>Result</b> W, 90-84 W, 75-63 L, 77-76 L, 60-58 W, 94-68 W, 52-47 L, 108-95 W, 105-79 W, 84-80 (OT) L, 77-73
Date 1/15/83 2/12/83 3/3/83* 1/12/84 2/11/84 1/26/85 2/13/86 2/22/86 1/3/87 1/8/87 1/23/88 2/20/88	losta State Home: Away: H/A/N H A N/A A H H H H A H A H A A A	leads 10-8 6-3 4-5 <b>Result</b> W, 90-84 W, 75-63 L, 77-76 L, 60-58 W, 94-68 W, 52-47 L, 108-95 W, 105-79 W, 84-80 (OT) L, 77-73 L, 73-63 W, 60-50
Date 1/15/83 2/12/83 3/3/83* 1/12/84 2/11/84 1/26/85 2/13/86 2/22/86 1/3/87 1/8/87 1/23/88 2/20/88 1/23/89	losta State Home: Away: H/A/N H A N/A A H H H A H A H A H A H H H H H H	leads 10-8 6-3 4-5 <b>Result</b> W, 90-84 W, 75-63 L, 77-76 L, 60-58 W, 94-68 W, 52-47 L, 108-95 W, 105-79 W, 84-80 (0T) L, 77-73 L, 73-63 W, 60-50 L, 103-61
Date 1/15/83 2/12/83 3/3/83* 1/12/84 2/11/84 1/26/85 2/13/86 2/22/86 1/3/87 1/8/87 1/23/88 2/20/88 1/23/89 2/20/89	losta State Home: Away: - H/A/N H A N/A A H H H A H A H A A H H A A H H A A H H A A A H H A A A H A	leads 10-8 6-3 4-5 <b>Result</b> W, 90-84 W, 75-63 L, 77-76 L, 60-58 W, 94-68 W, 52-47 L, 108-95 W, 105-79 W, 84-80 (OT) L, 77-73 L, 73-63 W, 60-50 L, 103-61 L, 71-61
Date 1/15/83 2/12/83 3/3/83* 1/12/84 2/11/84 1/26/85 2/13/86 2/22/86 1/3/87 1/23/88 2/20/88 1/23/89 2/20/89 1/29/90	losta State Home: Away: - H/A/N H A N/A A H H H A H A A H H A A H H A A A H H A A A A A A	leads 10-8 6-3 4-5 <b>Result</b> W, 90-84 W, 75-63 L, 77-76 L, 60-58 W, 94-68 W, 52-47 L, 108-95 W, 105-79 W, 84-80 (0T) L, 77-73 L, 73-63 W, 60-50 L, 103-61 L, 71-61 L, 79-74
Date 1/15/83 2/12/83 3/3/83* 1/12/84 2/11/84 1/26/85 2/13/86 2/22/86 1/3/87 1/8/87 1/23/88 2/20/88 1/23/89 2/20/89 1/29/90 2/26/90	losta State Home: Away: H/A/N H A N/A A H H H A A H H A A H H A A H H A A H H H A A H H A A H H H A A H H H A H H H A H	leads 10-8 6-3 4-5 <b>Result</b> W, 90-84 W, 75-63 L, 77-76 L, 60-58 W, 94-68 W, 52-47 L, 108-95 W, 105-79 W, 84-80 (OT) L, 77-73 L, 73-63 W, 60-50 L, 103-61 L, 71-61 L, 79-74 W, 85-70
Date 1/15/83 2/12/83 3/3/83* 1/12/84 2/11/84 1/26/85 2/13/86 2/22/86 1/3/87 1/8/87 1/23/88 2/20/88 1/23/89 2/20/89 1/29/90 2/26/90 1/14/91	losta State Home: Away: H/A/N H A N/A A H H H A A H H A A H H H A A H H H H	leads 10-8 6-3 4-5 <b>Result</b> W, 90-84 W, 75-63 L, 77-76 L, 60-58 W, 94-68 W, 52-47 L, 108-95 W, 105-79 W, 84-80 (OT) L, 77-73 L, 73-63 W, 60-50 L, 103-61 L, 71-61 L, 79-74 W, 85-70 L, 59-57
Date 1/15/83 2/12/83 3/3/83* 1/12/84 2/11/84 1/26/85 2/13/86 2/22/86 1/3/87 1/8/87 1/23/88 2/20/88 1/23/89 2/20/89 1/29/90 2/26/90	losta State Home: Away: H/A/N H A N/A A H H H A A H H A A H H A A H H A A H H H A A H H A A H H H A A H H H A H H H A H	leads 10-8 6-3 4-5 <b>Result</b> W, 90-84 W, 75-63 L, 77-76 L, 60-58 W, 94-68 W, 52-47 L, 108-95 W, 105-79 W, 84-80 (OT) L, 77-73 L, 73-63 W, 60-50 L, 103-61 L, 71-61 L, 79-74 W, 85-70
Date 1/15/83 2/12/83 3/3/83* 1/12/84 2/11/84 1/26/85 2/13/86 2/22/86 1/3/87 1/8/87 1/23/88 2/20/88 1/23/89 2/20/89 1/29/90 2/26/90 1/14/91	losta State Home: Away: H/A/N H A N/A A H H H A H H A A H H A A H H H A A H H A A H H A A A H H A A A H A	leads 10-8 6-3 4-5 <b>Result</b> W, 90-84 W, 75-63 L, 77-76 L, 60-58 W, 94-68 W, 52-47 L, 108-95 W, 105-79 W, 84-80 (OT) L, 77-73 L, 73-63 W, 60-50 L, 103-61 L, 71-61 L, 79-74 W, 85-70 L, 59-57 L, 86-77
Date 1/15/83 2/12/83 3/3/83* 1/12/84 2/11/84 1/26/85 2/13/86 2/13/86 2/22/86 1/3/87 1/8/87 1/23/88 2/20/88 1/23/89 2/20/89 1/29/90 2/26/90 1/14/91 2/11/91	losta State Home: Away: H/A/N H A N/A A H H H A H H A A H H A A H H A A H H A A A H H A A X A H H A A X A X	leads 10-8 6-3 4-5 <b>Result</b> W, 90-84 W, 75-63 L, 77-76 L, 60-58 W, 94-68 W, 52-47 L, 108-95 W, 105-79 W, 84-80 (OT) L, 77-73 L, 73-63 W, 60-50 L, 103-61 L, 71-61 L, 79-74 W, 85-70 L, 59-57 L, 86-77
Date 1/15/83 2/12/83 3/3/83* 1/12/84 2/11/84 1/26/85 2/13/86 2/13/86 2/22/86 1/3/87 1/8/87 1/23/88 2/20/88 1/23/89 2/20/89 1/29/90 2/26/90 1/14/91 2/11/91	losta State Home: Away: H/A/N H A N/A A H H H A H H A A H H A A H H A A H H A A M H H A A M H H A A M H H A A M A M	leads 10-8 6-3 4-5 <b>Result</b> W, 90-84 W, 75-63 L, 77-76 L, 60-58 W, 94-68 W, 52-47 L, 108-95 W, 105-79 W, 84-80 (OT) L, 77-73 L, 73-63 W, 60-50 L, 103-61 L, 71-61 L, 79-74 W, 85-70 L, 59-57 L, 86-77 <b>bilt</b> eads 0-5
Date 1/15/83 2/12/83 3/3/83* 1/12/84 2/11/84 1/26/85 2/13/86 2/22/86 1/3/87 1/8/87 1/23/88 2/20/88 1/23/88 2/20/89 1/29/90 2/26/90 1/14/91 2/11/91	losta State Home: Away: H/A/N H A N/A A H H A H H A A H H A A H H A A H H A A M H H A A M H H A A M H H A A M H H A A M A M	leads 10-8 6-3 4-5 <b>Result</b> W, 90-84 W, 75-63 L, 77-76 L, 60-58 W, 94-68 W, 52-47 L, 108-95 W, 105-79 W, 84-80 (OT) L, 77-73 L, 73-63 W, 60-50 L, 103-61 L, 79-74 W, 85-70 L, 59-57 L, 86-77 <b>bilt</b> eads 0-5 0-5
Date 1/15/83 2/12/83 3/3/83* 1/12/84 2/11/84 1/26/85 2/13/86 2/13/86 2/22/86 1/3/87 1/8/87 1/23/88 2/20/88 1/23/89 2/20/89 1/29/90 2/26/90 1/14/91 2/11/91	losta State Home: Away: H/A/N H A N/A A H H A H H A A H H A A H H A A H H A A H H A A M H H A A A H H A A A H H A A A H H A A A H H A A A H H A A A H H A A A H H A A A H H A A A H A A A H A A A H A A A A H A A A H A A A H A A A A H A A A A H A A A H A A A A H A A A A A A A H A	leads 10-8 6-3 4-5 <b>Result</b> W, 90-84 W, 75-63 L, 77-76 L, 60-58 W, 94-68 W, 52-47 L, 108-95 W, 105-79 W, 84-80 (OT) L, 77-73 L, 73-63 W, 60-50 L, 103-61 L, 71-61 L, 79-74 W, 85-70 L, 59-57 L, 86-77 <b>bilt</b> eads 0-5 0-5 <b>Result</b>
Date 1/15/83 2/12/83 3/3/83* 1/12/84 2/11/84 1/26/85 2/13/86 2/22/86 1/3/87 1/8/87 1/23/88 2/20/88 1/23/88 2/20/89 1/29/90 2/26/90 1/14/91 2/11/91	losta State Home: Away: H/A/N H A N/A A H H A H H A A H H A A H H A A H H A A M H H A A M H H A A M H H A A M H H A A M A M	leads 10-8 6-3 4-5 <b>Result</b> W, 90-84 W, 75-63 L, 77-76 L, 60-58 W, 94-68 W, 52-47 L, 108-95 W, 105-79 W, 84-80 (OT) L, 77-73 L, 73-63 W, 60-50 L, 103-61 L, 79-74 W, 85-70 L, 59-57 L, 86-77 <b>bilt</b> eads 0-5 0-5
Date 1/15/83 2/12/83 3/3/83* 1/12/84 2/11/84 1/26/85 2/13/86 2/22/86 1/3/87 1/8/87 1/23/88 2/20/88 1/23/89 2/20/88 1/23/89 2/20/89 1/29/90 2/26/90 1/14/91 2/11/91 Variable State	losta State Home: Away: H/A/N H A N/A A H H A H H A A H H A A H H A A H H A A H H A A M H H A A A H H A A A H H A A A H H A A A H H A A A H H A A A H H A A A H H A A A H H A A A H A A A H A A A H A A A A H A A A H A A A H A A A A H A A A A H A A A H A A A A H A A A A A A A H A	leads 10-8 6-3 4-5 <b>Result</b> W, 90-84 W, 75-63 L, 77-76 L, 60-58 W, 94-68 W, 52-47 L, 108-95 W, 105-79 W, 84-80 (OT) L, 77-73 L, 73-63 W, 60-50 L, 103-61 L, 71-61 L, 79-74 W, 85-70 L, 59-57 L, 86-77 <b>bilt</b> eads 0-5 0-5 <b>Result</b>
Date 1/15/83 2/12/83 3/3/83* 1/12/84 1/12/84 1/26/85 2/13/86 2/22/86 1/3/87 1/8/87 1/23/88 2/20/88 1/23/89 2/20/88 1/23/89 2/20/89 1/29/90 2/26/90 1/14/91 2/11/91 Va Date 12/1/93	losta State Home: Away: - H/A/N H A N/A A H H H A H H A A H H A A H H A A H H A A M H H A A M H H A A A H H A A A H H A A A H H A A A A H H A A A A H H A A A A A A H H A A A A H A	leads 10-8 6-3 4-5 <b>Result</b> W, 90-84 W, 75-63 L, 77-76 L, 60-58 W, 94-68 W, 52-47 L, 108-95 W, 105-79 W, 84-80 (OT) L, 77-73 L, 73-63 W, 60-50 L, 103-61 L, 71-61 L, 79-74 W, 85-70 L, 59-57 L, 86-77 <b>bilt</b> eads 0-5 0-5 <b>Result</b> L, 102-66
Date 1/15/83 2/12/83 3/3/83* 1/12/84 2/11/84 2/11/84 2/11/84 2/22/86 1/3/87 1/23/88 2/22/86 1/3/87 1/23/88 2/20/88 1/23/89 2/20/89 1/29/90 2/26/90 1/14/91 2/11/91 V: Date 1/2/1/93 11/26/97 11/27/99	losta State Home: Away: - H/A/N H A N/A A H H H A H H A A H H A A H H A A H H A A A H H A A A H H A	leads 10-8 6-3 4-5 <b>Result</b> W, 90-84 W, 75-63 L, 77-76 L, 60-58 W, 94-68 W, 94-68 W, 52-47 L, 108-95 W, 105-79 W, 84-80 (OT) L, 77-73 L, 73-63 W, 60-50 L, 103-61 L, 71-61 L, 79-74 W, 85-70 L, 59-57 L, 86-77 <b>bilt</b> eads 0-5 0-5 <b>Result</b> L, 102-66 L, 87-57 L, 87-64
Date 1/15/83 2/12/83 3/3/83* 1/12/84 1/12/84 2/11/84 1/26/85 2/13/86 2/22/86 1/3/87 1/23/88 2/20/88 1/23/89 2/20/89 1/29/90 2/26/90 1/14/91 2/11/91 Va Date 12/1/93 11/26/97	losta State Home: Away: - H/A/N H A N/A A H H H A H H A A H H A A H H A A H H A A A H H A A A H H A	leads 10-8 6-3 4-5 <b>Result</b> W, 90-84 W, 75-63 L, 77-76 L, 60-58 W, 94-68 W, 52-47 L, 108-95 W, 105-79 W, 84-80 (OT) L, 77-73 L, 73-63 W, 60-50 L, 103-61 L, 71-61 L, 70-74 W, 85-70 L, 59-57 L, 86-77 <b>bilt</b> eads 0-5 0-5 <b>Result</b> L, 102-66 L, 87-57

	LL			
Vanderbilt Frosh				
Vanc	lerbilt Frosl	n leads 4-2		
Date	H/A/N	Result		
1954-55	N/A	W, 75-58		
1954-55	N/A	W, 62-56		
1955-56	N/A	L, 90-69		
1955-56	N/A	L, 93-65		
1956-57	N/A	L, 72-48		
1956-57	N/A	L, 84-70		
	Virgini	ia		
,	Virginia lea			
	Away: 0			
Date	H/A/N			
11/24/95	А	L, 84-65		
Viro	inia Comn	onwealth		
115	VCU leads			
	Home: 0			
	Away: 0	-1		
Date	H/A/N	Result		
12/5/94	Н	L, 67-60		
11/22/97	А	L, 69-42		
	Virginia	Fach		
Vir	Virginia T ginia Tech I			
V 11	Away: 0			
Date	H/A/N			
11/21/97	A	L, 71-55		
	Webste			
U	T Martin le			
Date	Home: 2	Result		
12/4/00	H	W, 66-60		
11/26/05	H	W, 94-72		
11/20/00		,		
	West Geo			
We	est Georgia I			
	Home: 2			
<b>D</b> (	Away: 4			
Date		Result		
12/4/81 1/5/85	A A	L, 59-57 W, 57-55		
2/21/85	H	L, 73-67		
1/18/86	A	W, 78-75		
2/10/86	Н	L, 78-74		
1/17/86	Н	L, 85-75		
2/9/87	А	L, 105-91		
1/2/88	Н	W, 73-69		
1/30/88	А	W, 82-80		
12/8/88	А	L, 83-78		
1/30/89	Н	L, 90-86		
1/8/90	Η	L, 73-69 (OT)		
2/5/90	A	W, 86-69		
1/28/91	H	W, 67-62		
2/25/91	А	L, 88-76		
West Virginia State				
UT Martin leads 1-0				
Away: 1-0				
Date	H/A/N	Result		
12/22/01	А	W, 89-69		

	- V	11	
1	Western II	linois	
	l' Martin le	ads 1-0	
_	Away: 1	-0	
Date 11/18/03	H/A/N	W 06 67	
11/10/03	A	W, 90-07	
	estern Ke		
Wester		ty leads 2-1	
	Home: 1 Away: 0		
Date		Result	
11/30/91	А	L, 75-61 L, 73-56	
11/29/96	A H	L, 73-56 W, 70-67	
1/26/98	п	W, 70-07	
	Westmin	ster	
UT	l' Martin le		
Date	Home: 3	3-0 Result	
11/27/78	H	W. 95-83	
2/2/80	Н	W, 95-83 W, 90-61	
12/30/09	Η	W, 71-59	
	William I	Denn	
	Martin le		
	Home: 1	-0	
Date 11/27/82	H/A/N	Result	
11/27/82	Н	W, 101-68	
,	William W	loods	
UT	l Martin le		
Diti	Home: 1	-0 D14	
Date 12/19/10	<u>H/A/N</u> H	W. 87-57	
12,19,10		(,, ), ),	
	Villiams B		
UI	Martin le آ Home: ۱		
Date			
2/5/92	Н	<u>Result</u> W, 85-70	
	¥479 - 1		
W	Winthro inthrop lea		
vv	Away: 0		
	H/A/N	Result	
12/21/01	А	L, 86-60	
Wofford			
V	Vofford lea		
	Away: 0		
Date 12/17/62	<u>H/A/N</u> A	<u>Result</u> L, 66-59	
12/17/02	Л	L, 00-39	
	Wyomi		
W	yoming le		
Date	Away: 0 <b>H/A/N</b>		
11/8/13	A A	L, 78-60	
		-	
Yale UT Martin leads 1-0			
U'I	Martin le Away: 1		
Date	•	Result	
11/4/01	А	W, 99-87	

**PP** 

## 2015-16 SKYHAULK MET'S BASKETBALL



Commissioner



Asst. Commissioner



KYLE SCHWARTZ Asst. Commissioner Media Relations



Asst. Commissioner External Affairs



STEPHANIE CASTERA Asst. Commissioner Inst. Services/SWA



SCOTT KRAPF Asst. Commissioner Championships



HEATHER BROWN Director of Media Relations



BRYCE ROBINSON Director of Comp./Digital Media



OHIO VALLEY CONFERENCE

Now in its 68th year, the Ohio Valley Conference continues to build on the success that has made it the nation's eightholdest NCAA Division I conference.

Former OVC member Western Kentucky became the first and only Conference team to reach the Final Four. The Hilltoppers defeated Jacksonville, Kentucky and Ohio State before losing to Villanova in double overtime in the national semifinals. WKU went on to finish in third place after beating Kansas 77-75 in the consolation game.

Since that time, the OVC has recorded some of the biggest upsets in the history of the NCAA Tournament. Perhaps the most famous moment came in 1987, when Austin Peay came from fourth place in the regular season to win the OVC Tournament and earn the league's automatic bid. The Governors drew powerful Illinois, and were such big underdogs, that ESPN broadcaster Dick Vitale promised to stand on his head if APSU won the game. After a 68-67 victory over the Illini, and a narrow 90-87 overtime loss to eventual Final Four participant Providence in the second round, Vitale made good on his promise in a visit to Clarksville two months later.

Murray State added to the OVC's string of upsets in 1988 when it knocked off 14th-ranked North Carolina State, 78-75. The Racers' M&M Boys - Jeff Martin and Don Mann - combined for 39 points in the win. MSU nearly went on to the Sweet 16 that year, losing to eventual national champion Kansas, 61-58. A bank shot by Mann that would've given the Racers a one-point lead rolled off the rim with three seconds left. In 1990 as a No. 16 seed, Murray State took No. 1 seed Michigan State into overtime before falling 75-71; that game still marks the closest a No. 16 seed has come to knocking off a No. 1 in men's tournament action. More recently, Murray State has dominated the OVC Tournament, reaching the championship game every year in the 1990's. The Racers' 15 OVC Tournament Championships are the most among all OVC schools.

After former member Middle Tennessee State won a first round game in 1989, the league had a drought as no other OVC team won a NCAA Tournament game for the next 19 years. But Morehead State, coming off a thrilling double overtime OVC Tournament victory over Austin Peay, topped Alabama State 58-43 in the Opening Round game at University of Dayton Arena in Dayton, Ohio. The game was played in front of an Opening Round record crowd of 11,346 and included many MSU fans who made the three-hour drive from Morehead for the game.

In 2009-10, Murray State made OVC history by winning a record 31 games (31-5) on its way to the league's regular season and tournament championships. In the first round of the NCAA Tournament, the No. 13 seed Racers topped Vanderbilt in thrilling fashion when senior Danero Thomas hit a jumper as time expired to lift MSU to a 66-65 victory. It marked the first OVC team to advance to the second round of the NCAA Tournament since 1989, and snapped a skid of 71-straight loses to Southeastern Conference foes (dating back to 2000-01). In the second round, the Racers pushed eventual national runner-up Butler to the brink before losing 54-52.

In 2010-11 Morehead State would make

it three NCAA Tournament wins in as many years for the league and got a bit of revenge for the 2009 tournament loss to Louisville in the process. After finishing second in the regular season and winning the OVC Tournament Championship, the No. 13 seeded Eagles were shipped to Denver to play the in-state foe Cardinals. MSU jumped out to a 15-2 advantage but were down four points (61-57) with just over a minute to play in regulation. After two free throws from two-time OVC Player of the Year Kenneth Faried, the Eagles held for one final shot attempt and senior Demonte Harper pulled up off a cross-over dribble to nail a 3-pointer with 4.3 seconds left that gave Morehead State a 62-61 lead. UofL had one last attempt but Faried blocked the Cardinals last shot, giving MSU the win, its first over Louisville since the 1956-57 season.

In 2011-12 Murray State put together one of the greatest seasons in OVC history, beginning the year 23-0 (an all-time OVC best) and being ranked as high as No. 7 in the coaches poll on Feb. 6. The squad was the first OVC team to be nationallyranked since Murray State was ranked in 1997-98; in addition the top 10 ranking was the first for an OVC team since the 1970-71 campaign (WKU). The Racers would top nationally-ranked Memphis and Saint Mary's during the season and win the league's regular season and tournament championships. MSU earned a No. 6 seed in NCAA Tournament, the highest-ever seed for an OVC team since the NCAA began seeding the field in 1979. The Racers would top Colorado State 58-41 in the second round before falling to Marquette in the third round. Murray State would win 31 games overall, tying the OVC all-time record the Racers set in 2009-10.

After the Murray State win in 2011-12, the league had won NCAA Tournament games in four-straight seasons, something that had never happened in league history (three-game winning streaks from 1960-62 and 1987-89 had been the previous best streaks). Over that time period (2009-12) the OVC was one of just nine conferences nationally to win a NCAA Tournament game in each season and one of only three non-BCS leagues (joining the Atlantic 10 and WCC) to do so.

In 2013-14 Murray State won five games to claim the CollegeInsider.com Postseason Tournament (CIT) and in the process became the first OVC men's basketball team to ever play games in the month of April.

The 2014-15 season saw five OVC men's basketball teams earn postseason bids, the most in league history. Those teams combined to win eight total games, the most ever by the OVC in one postseason. Entering 2015-16 OVC men's basketball teams have at least one national postseason tournament victory in seven-straight postseasons, an all-time league record.

In 2007-08, UT Martin guard Lester Hudson became the first men's Division I player to record a quadruple-double in a game, when he registered 25 points, 12 rebounds, 10 assists and 10 steals in a victory over Central Baptist College. Hudson, who ranked fourth in scoring nationally as a junior, returned for his senior season in 2008-09 and was second nationally in scoring (behind Davidson's Stephen Curry) at 27.5 points a contest. Hudson earned numerous honors (including OVC Player of the Year and OVC Male Athlete of the Year in each 2008 and 2009 and All-American status from several outlets) before being drafted by the Boston Celtics with the No. 58 pick of the 2009 NBA Draft.

During the 2010-11 year Faried, the nation's leading rebounder during the season, became the NCAA's Modern Era (since 1973) career rebounding leader, totaling 1,673 rebounds which passed Tim Duncan for the record (he is 11th all-time in NCAA history). Faried also finished his career with 86 double-doubles, second all-time to only Duncan. He is one of only six players in NCAA history to finish with 2,000-plus career points (2,009) and 1,600-plus career rebounds. Faried was drafted 22nd overall by the Denver Nuggets in the 2011 NBA Draft, becoming the first OVC player selected in the first round since Tennessee State's Carlos Rogers 1994.

Murray State guard Isaiah Canaan, a first-team All-American in 2011-12, capped his illustrious career in 2012-13 by becoming just the 17th player in OVC history to score 2,000 or more career points. Canaan, who was a key part of Murray State NCAA Tournament victories in both 2010 and 2012, earned a pair of OVC Player of the Year honors (2012 and 2013) during his career as well as being named OVC Freshman of the Year (2010), OVC Tournament MVP (2010) and OVC Male Athlete of the Year (2012). He was drafted by the Houston Rockets with the 34th overall pick (No. 2 pick of the second round) of the 2013 NBA Draft.

In 2014-15 Murray State became just the fifth OVC men's team to complete a perfect Conference season (16-0). The Racers were led by sophomore Cameron Payne who was named OVC Men's Basketball Player of the Year, OVC Male Athlete of the Year and earned third-team All-American honors from CBSSports.com. Following the season Payne declared for the NBA Draft, becoming the first sophomore in OVC history to do so and one of just four OVC players all-time to enter and stay in the draft with eligibility remaining. Payne was selected in the lottery by the Oklahoma City Thunder (pick No. 14 overall), making him just the ninth First Round NBA Draft pick in OVC history.

The Ohio Valley Conference sponsors the following sports: baseball, basketball, cross country, football, golf, tennis and track for men, and basketball, cross country, golf, soccer, softball, tennis, track and volleyball for women. In addition, the OVC also sponsors the combined men's and women's sport of rifle.

Now in its seventh decade of competition, the Ohio Valley Conference has grown significantly from its humble beginnings while increasing the number of athletics opportunities it provides for students. Current league representatives include charter members Eastern Kentucky University, Morehead State University and Murray State University, along with Austin Peay State University, Belmont University, Eastern Illinois University, Jacksonville State University, Southeast Missouri State University, Southern Illinois University Edwardsville, Tennessee State University and the University of Tennessee at Martin.


**2015-16 UT MARTIN MEN'S GASKETBALL** 



# KATHLEEN AND TOM ELAM CENTER







2015-16 UT MARTIN MET S BASKET BALL



## 2015-16 SKYHAULK MEN'S GASKETBALL

93

## SKYHAWK ATHLETICS



Above: Lester Hudson became the first Skyhawk in history to be selected in the N Draft when he was drafted by the Boston Celtics in 2009. A two-time OVC Ma Atblete of the Year, be led the UT Martin men's basketball team to its first-ever O

Above: Skyhawk rifle member Dakotah Faught notched a piece of history after appearing in back-to-back NCAA Championships along with earning All-American honors.

Above: Lester Hudson became the first Skyhawk in history to be selected in the NBA Draft when he was drafted by the Boston Celtics in 2009. A two-time OVC Male Athlete of the Year, he led the UT Martin men's basketball team to its first-ever OVC regular season championship in 2008-09. The only player in NCAA Division-I history to accumulate a quadruple-double, he has suited up for the NBA's Boston Celtics (2009-10), Memphis Grizzlies (2009-10, 2011-12), Washington Wizards (2010-11), Cleveland Cavaliers (2011-12) and Los Angeles Clippers (2014-15) since graduating from UT Martin.



Above: Skyhawk defensive lineman Montori Hughes became the 12th UT Martin football player to be drafted after going in the fifth round at pick 139 overall to the Indianapolis Colts in 2013 and first since 1996.

Above: Heather Butler became the first player in UT Martin and Ohio Valley Conference history to play in the WNBA after signing with the San Antonio Stars. She left the Skyhawks as the program and conference's all-time leading scorer with 2,865 career points, ranking 16th in NCAA history. Her 392 career 3-pointers tied the NCAA all-time record while scoring double figures in all 129 games of her career, ranking as the second longest streak in history.

I.E.B

Right: The 2015 UT Martin football team kept the Sgt. York Trophy in Martin for the second straight season after sweeping the season series against the OVC's Tennessee teams (Austin Peay, Tennessee State, Tennessee Tech).

## 2015-16 UT MARTIN MEA'S CASKETCALL



Above: The Skyhawk women's basketball team became just the sixth team in OVC history to race through the regular season with a perfect record, going 16-0 en route to the team's third regular season title in the past four years along with the program's fifth consecutive postseason appearance in the Women's NIT.



Above: Under the direction of first-year head coach Heath Schroyer, the Skyhawk men's basketball team engineered one of the best turnarounds in college basketball. The Skyhawks ranked first in the nation with 12 road wins and advanced to the Final Four of the 2015 College Insider.com Tournament, winning their first three postseason games in Division I history.

## **UT MARTIN'S OVC CHAMPIONSHIPS**

- (since 2
- 😵 🛛 Volleyball (2001)
- 😵 Volleyball (2002)\*\*
- 😵 🛛 Wom<u>en's Tennis (2005)</u>
- 💱 🛛 Football (2006)
- 😵 🛛 Women's Tennis (2006)
- 💱 🛛 Men's Basketball (2<u>009)</u>
- 😵 Softball (2009)\*
- 😵 Soccer (2009)
- 💱 🛛 Softball (2010)
- 😵 🛛 Women's Basketball (2011)\*
- 😵 🛛 Women's Tennis (2011)
- 😵 <u>Soccer (2011)\*</u>
- 😵 🛛 Women's Basketball (2012)\*\*
- 😵 Softball <u>[2012]\*\*</u>
- **Soccer (2012)**\*\*
- 😵 🛛 Women's Basketball (2013)\*

95

- 💱 🛛 Soccer (2013)
- 😵 🛛 Women's Basketball (2014)\*\*
- 💱 🛛 Women's Basketball (2015)

\* OVC Tournament Championship \*\* Team Won OVC Regular-Season and Tournament Titles



2015-16 SKYHAUK MET'S CASKETCALL

# SUCCESS AFTER UTM



- Dr. Margaret Perry ('61) is chancellor emeritus of the University of Tennessee at Martin and was the first female head of a Tennessee four-year college or university.
- Dr. Shirley Raines ('67) is president of the University of Memphis.
- Dr. Nick Dunagan ('68) is chancellor emeritus of The University of Tennessee at Martin.
- Houston Gordon ('68) is a former UT Board of Trustees member and an attorney in Covington, Tenn.
- Dr. C. Pat Taylor ('68) is president of Southwest Baptist University in Missouri.
- Lin Dunn ('69) is the retired head coach for the Indiana Fever, winning a WNBA championship in 2012
- Leonard Hamilton ('71) is head coach of the Florida State University men's basketball team.
- Pat Summitt ('74) is head coach emeritus of the eight-time national champion Lady Vols basketball team.
- Dr. Christy Shaffer ('81) is president and CEO of Inspire Pharmaceuticals, Inc., in Durham, N.C.
- Stan Bell ('85) is a well-known radio personality in Memphis.
- Jerry Reese ('87, '88) is senior vice president and general manager of the NFL's New York Giants.
- Charlie Neese ('92) is a meteorologist at News Channel 5 in Nashville.

-Jerry Reese New York Giants Senior VP and General Manager 2-Time World Champion (2008, 2012)

## Pat Head Summitt -

Tennessee Lady Vols Head Coach Emeritus 8-Time National Champion (1987, 1989, 1991, 1996, 1997, 1998, 2007, 2008)



-Lin Dunn Retired Indiana Fever Head Basketball Coach World Champion (2012)

Bill Rhodes -Auto Zone Chairman, President and CEO



- Bill Rhodes ('87) is the chairman, president and CEO of AutoZone.
- Tasha Blakney ('96) is attorney and partner at Eldridge and Blakney, P.C., in Knoxville, Tenn.
- Trent Latta ('98) is principal and COO at Structural Affiliates International, Inc., in Nashville, Tenn.
- Dr. Amanda Raley Lowery ('02) is the first UT Martin engineering student to earn a doctoral degree and is a research associate in the Vanderbilt University Department of Biomedical Engineering.

## 2015-16 UT MARTIN MEARS BASKETBALL

# OVC ACADEMIC AWARDS

These winners are selected from a group of nominees by OVC Faculty Athletics Representatives. To be eligible, honorees must have at least a 3.25 GPA and conduct themselves in a manner which has brought credit to the student-athlete, his or her institution, intercollegiate athletics and the Ohio Valley Conference.

AWARDED EACH FALL (BUT BASED ON THE PRIOR YEAR'S ACHIEVEMENTS), THE OVC SCHOLAR-ATHLETE AWARD IS THE HIGHEST INDIVIDUAL HONOR THAT CAN BE EARNED BY OVC STUDENT-ATHLETES AND IT IS GIVEN ANNUALLY TO THREE MEN AND THREE WOMEN OF JUNIOR OR SENIOR STATUS WHO HAVE ACCOMPLISHMENTS IN BOTH THE CLASSROOM AND ATHLETIC ARENA, AS WELL AS LEADERSHIP QUALITIES.

## **UT MARTIN SCHOLAR-ATHLETES**

i	1994-95	ANNA DAVIS	WOMEN'S TENNIS
		CAROLINE GROVES	WOMEN'S TENNIS
	1996-97	KLAS BRUNSKOG	MEN'S TENNIS
	Contraction of the	ANGELA OLSEN	WOMEN'S TENNIS
	1997-98	ARTHUR CASTLE	MEN'S BASKETBALL
	2001-02	KELLY PENDLETON	WOMEN'S BASKETBALL
	2002-03	RACHEL AHLERS	VOLLEYBALL
	2004-05	BRADY WAHLBERG	FOOTBALL
	2005-06	CHAD MCMAHAN	FOOTBALL
	2007-08	ANDREY YESIPOV	MEN'S TENNIS
	2008-09	JAMIE FURSTENBERG	SOCCER
	2009-10	CODY TERRY	BASEBALL
	2010-11	JENNA MILLER	VOLLEYBALL
	2011-12	LEAH TAYLOR	SOFTBALL
	2012-13	HEATHER BUTLER	WOMEN'S BASKETBALL
	2015-16	BEN REEVES	GOLF
		KATIE SCHUBERT	WOMEN'S BASKETBALL

## Commissioner's Honor Roll

THE OVC COMMISSIONER'S HONOR ROLL IS PRESENTED ANNUALLY TO STUDENT-ATHLETES WHO HAVE AT LEAST A 3.25 GPA AND WHO HAVE BEEN ELIGIBLE AND ON THE TEAM THROUGHOUT THE COMPETITIVE SEASON IN THEIR CHOSEN NCAA-SPONSORED SPORT OR SPORTS. SINCE JOINING THE OVC IN 1992, A TOTAL OF 1,645 UT MARTIN STUDENT-ATHLETES HAVE BEEN NAMED TO THE PRESTIGIOUS LIST.

Year	Total	Year	Total
1993-94	48	2004-05	78
1994-95	62	2005-06	81
1995-96	68	2006-07	81
1996-97	41	2007-08	85
1997-98	38	2008-09	73
1998-99	52	2009-10	70
1999-00	50	2010-11	93
2000-01	58	2011-12	114
2001-02	65	2012-13	116
2002-03	82	2013-14	109
2003-04	81	2014-15	100

## **OVC** MEDAL OF HONOR

THE OVC MEDAL OF HONOR IS GIVEN ANNUALLY TO THE STUDENT-ATHLETE(3) WHO ACHIEVE THE HIGHEST GPA (4.0) IN A CONFERENCE-SPONSORED SPORT. SINCE JOINING THE OVC IN 1992, UT MARTIN STUDENT ATHLETES HAVE CLAIMED 222 MEDALS OF HONOR.

Year	Total	Year	<u>Total</u>	Year	Total
1993-94	4	2001-02	7	2009-10	12
1994-95	4	2002-03	12	2010-11	15
1995-96	8	2003-04	11_	2011-12	16
1996-97	8	2004-05	7	2012-13	17
1997-98	7	2005-06	8	2013-14	22
1998-99	5	2006-07	9_	2014-15	16
1999-00	7	2007-08	13		
2000-01	6	2008-09	8		

## 97

# 2015-16 SKYHAUK MET'S GASKETGALL



# **JULIO FRERE** ATHLETICS DIRECTOR HIRED: JAN. 13, 2014

Julio Freire, formerly the assistant/associate athletics director for development at the University of Nevada, Las Vegas, was formally introduced as the 12th athletics director in University of Tennessee at Martin history on Jan. 13, 2014. He succeeds Phil Dane, who retired on Dec. 31, 2013 after 34 years of service at UT Martin, the last 14 of which were as athletics

director.

"At certain times, certain individuals rise to the top and that's really what happened in this case," UT Martin Chancellor Dr. Tom Rakes said of the athletics director search. "Julio demonstrates an understanding of protocol and team spirit necessary for this type of position. He also exhibits a level of energy and understanding of how to interact with a whole cross section of individuals. He has seen the intricacies of Division-I athletics and we are fortunate to have him here."

"It's such an exciting day for the future of Skyhawk nation," OVC Commissioner Beth DeBauche said. "I am absolutely delighted for the opportunity to work with Julio and to get to work with his family as we move forward. There are some exciting things going on in the OVC and it's the perfect time to be joining the league. I know Julio brings the right energy, excitement, vision and knowledge to really be a contributor to this fine conference."

Freire stressed three messages at his introductory press conference, noting that he had a plan for comprehensive excellence, he would remain focused on the student-athlete and he would engage the community in a meaningful way. "We will embrace the spirit of planning for comprehensive excellence, all in support of the mission of the University of Tennessee at Martin. Our plan for excellence will allow us to build upon the department's history and traditions. With this plan, we will guide and support our student-athletes as they aspire to reach their fullest potential academically, athletically and socially."

-Julio Freire



"We will embrace the spirit of planning for comprehensive excellence, all in support of the mission of the University of Tennessee at Martin," Freire said. "Our plan for excellence will allow us to build upon the department's history and traditions. With this plan, we will guide and support our student-athletes as they aspire to reach their fullest potential academically, athletically and socially."

"We will embrace high ideals that a UT Martin student-athlete should be leaving this great university with a meaningful degree and had been in position to compete for championships," Freire said. "Everyone on my staff throughout the department and throughout the university will know that the academic achievement of our student-athletes is our top priority. It is my intent to have us all represent this institution with the highest degree of integrity at all times."


"We will work to communicate a plan that will focus on the well-being of our student-athletes," Freire said. "This plan will be shared within our community, with university leaders, with the academic community, with alumni and fans. We will be inviting them all to be part of our plans and part of our success. I believe that community engagement must extend beyond the campus border, beyond the city limits and beyond the great state of Tennessee."

Freire brings 22 years of experience within intercollegiate athletics and educational settings to UT Martin. He most recently worked under athletics director Jim Livengood at the University of Nevada, Las Vegas as senior associate athletics director from 2010-13. Freire worked closely with university relations, department leadership, athletics development, external operations, athletic program administration and compliance while at the Mountain West Conference affiliate.

Prior to his time at UNLV, Freire spent time at the University of Arizona from 2007-

10 as the assistant/associate athletics director for development under Livengood. Among Freire's accomplishments at the Pac-12 school were the increase of planned gifts by \$4.5 million and serving as the athletic program liaison for the highly successful football and men's basketball programs.

## 2015-16 UT MARTIN MET'S GASKEIGALL



"We will embrace high ideals that a UT Martin student-athlete should be leaving this great university with a meaningful degree and had been in position to compete for championships,. Everyone on my staff throughout the department and throughout the university will know that the academic achievement of our student-athletes is our top priority. It is my intent to have us all represent this institution with the highest degree of integrity at all times."

-Julio Freire

Freire also served at fellow OVC institution Tennessee Tech under athletics director Mark Wilson from 2005-07 as the associate athletics director for development. While in Cookeville, Freire was responsible for the cultivation and stewardship of major gift prospects and donors. He increased annual donations by 300 percent and secured seven of the 10 largest gifts in department history.

Freire began his collegiate athletic administration career at Ohio University, where he served as an assistant/associate athletics director for development from 2000-04 under athletics director Thomas Boeh. During his time at the Mid-American Conference member, Freire managed all facets of facilities and game operations units, concession and merchandise contracts and also supervised the renovation and construction of numerous facilities.

Freire spent 10 years as a high school teacher, counselor, coach, athletics director and principal in Phoenix, Ariz. and Tempe, Ariz. before moving on to Ohio.

Born in Tijuana, Mexico and raised in Tucson, Ariz., Freire ran cross country and track and field at Arizona State University in Tempe, Ariz. He graduated with a bachelor of arts degree in education in 1990 and earned his Master's degree in counseling from the University of Phoenix in 1997.

Freire, 47, is married to the former Cherie Taylor and has two children, Christopher (11) and Gabriella (9).

### WHAT INDUSTRY LEADERS ARE SAVING:

"Congratulations to UT Martin for their selection of Julio Freire as their director of athletics. Julio has worked hard for many years to learn and develop the skills and experience necessary to lead an intercollegiate athletics department. He will exemplify a leader who focuses on the well-being of the student-athletes, knows how to help coaches achieve success and understands the significant importance of higher education."

### -Dutch Baughman, Executive Director, Division 1A Athletic Directors' Association

"Julio Freire is an outstanding choice as the director of athletics at UT Martin. Julio's unwavering commitment to a student-athlete will benefit students, faculty, staff and the university community in many ways. Julio is a tireless worker, an enthusiastic advocate and a terrific leader who will have an incredibly positive impact on all those he encounters. Congratulations and best wishes."

> -Bubba Cunningham, Director of Athletics, North Carolina

"Congratulations to UT Martin. Julio Freire is one of the very brightest and talented athletic administrators I have ever been around. There is not an area of intercollegiate athletics he is not familiar with. Student-athletes, staff, university and alums have just brightened your outstanding future at your wonderful university. UT Martin, in baseball terms you have just hit a grand slam home run." -Jim Livengood, Former Director of Athletics at UNLV, Arizona, Washington State and Southern Illinois

"I have had the distinct pleasure of knowing Julio Freire for over 10 years. At all times, Julio has embodied and modeled a code of conduct that we would wish upon every student-athlete: focus, work ethic, endurance, a competitive spirit and a commitment to excellence. Honor and integrity are often mere buzzwords but for Julio, they represent his way of life. Amongst the array of intercollegiate administrators across the United States, Julio Freire stands amongst the very best in terms of his preparation. Julio now brings his wealth of knowledge, skills, experiences and relationships to bear on the UT Martin community. You will find that Julio understands the complexities, opportunities and benefits of a successful athletics enterprise. As a former student-athlete, Julio also understands the transformative power of the intercollegiate athletics experience. UT Martin – prepare yourself. A professional and true gentleman is coming your way – his name is Julio Freire."

### -Tom Thomas, President and CEO of Cardinal Advisors


"No one that I know in our profession has prepared themselves to take on a major leadership role with more diligence and purpose than Julio Freire. He is thoughtful and a relationship builder, which is evident in his extraordinary work as a development officer. His work ethic is unmatched. Most importantly, he is a highly principled servant leader who will be a terrific addition to the UT Martin community."

### -Todd Turner, President and Founder of Collegiate Sports Associates

"UT Martin has made an exceptional hire in Julio Freire. He will bring immeasurable experience, particularly in fundraising, from a variety of top-notch institutions to the position. Most importantly, he will exhibit tremendous passion and an unwavering commitment to excellence every day that will greatly benefit the UT Martin athletics family for years to come. Having known and respected Julio since the 1990's, this is the ultimate home run hire for the Skyhawks."

-Kevin White, Vice President, Director of Athletics, Duke University

# SKYHAWK ATHLETICS STAFF



Julio Freire DIRECTOR OF INTERCOLLEGIATE ATHLETICS

## HEAD COACHES



BART BELEW Asst. Athletics Director Athletic Training



CHARLES COVINGTON ASST. ATHLETICS DIRECTOR FINANCIAL OPERATIONS



Danelle Fabianich Asst. Athletics Director/SWA Academics & S-A



idy Hendei SON COORDINATOR OF EXTERNAL OPERATIONS



BILL KALER Athletics Director Compliance Asst.



LORA MCDONALD ASST. ATHLETICS DIRECTOR CORPORATE SPONSORSHIPS & MARKETING



VERONICA WILLIAMS ASST. ATHLETICS DIRECTOR COMPLIANCE



**RICK ROBINSON** BASEBALL



100

CARPENTER

JUSTIN GRINOLDS RIFLE



John Luthi Rodeo



Phil McNamara Women's Soccer



**MEGHAN CORVIN** Equestrian

Jason Simpson Football



JACLYNN YOCUM VOLLEYBALL

GOLF 511/4\



Jerry

ALEX B Assistant Sports INFORMATION DIRECTOR



NATHAN N ORGAN University Relations PHOTOGRAPHER



Tom Britt Skyhawk Radio NETWORK BROADCASTER



CALEB POORE

Academic Support

TRACIE MOSS Athletics Secretary AND INSURANCE



ISSAC CARREL GAME OPERATIONS Intern



Ryne Rickman Sports Information Director



Витсн Dowty EQUIPMENT MANAGER



CORY SCATES Assistant Athletic Trainer



Donley Canary Softball

CHRIS GILLIES STRENGTH AND CONDITIONING TRAINER



JOHN SCHOMMER FACULTY ATHLETIC REPRESENTATIVE



DENNIS TAYLOR WOMEN'S TENNIS



SUPPORT

Nathan Sedergren Strength and Conditioning Trainer



KATHERINE MALIK ASSISTANT ATHLETIC TRAINER



REESE SHIVERS Assistant Athletic Trainer

FRAN SPEARS OPERATIONS



## 2014-15: A POSTSEASON RUN TO REMEMBER



# 2015 16 SCHEDULE

MONDRY, NOV. 9GLUE MOUNTAIN*7-30 PmFRIDAY, NOV. 13AT OKLAHOMA STATE7 PmMONDRY, NOV. 13AT OKLAHOMA STATE7 PmMONDRY, NOV. 20VS. ORAL ROBERTS%12 PmSATURDAY, NOV. 21VS. ORAL ROBERTS%2:30 PmWEONESDAY, NOV. 22AT JAMES MADISON%2:30 PmWEONESDAY, NOV. 28AT MISSISSIPPI STATETEATUESDAY, NOV. 28AT MISSISSIPPI STATETEATUESDAY, DEC. 1AT UMKC7:05 PmWEONESDAY, DEC. 9AT TEHAS TECH8 PmFRIDAY, DEC. 10AT TEHAS TECH8 PmFRIDAY, DEC. 11AT TEHAS TECH6 PmMUEDNESDAY, DEC. 13AT TEHAS TECH6 PmFRIDAY, DEC. 14AT TEHAS TECH6 PmFRIDAY, DEC. 18ARKONSAS STITE6 PmMUEDNESDAY, DEC. 29AT TEARSTECH6 PmTHURSDAY, JEC. 29AT FLORIDA ATLANTIC11 AmSATURDAY, JEC. 29AT FLORIDA ATLANTIC11 AmSATURDAY, JAN. 2BOYCE COLLECE6 PmTHURSDAY, JAN. 3TEONESSEE TECH8 PmSATURDAY, JAN. 13TEONESSEE TECH8 PmSATURDAY, JAN. 13TEONESSEE TECH8 PmSATURDAY, JAN. 13TEONESSEE TECH8 PmSATURDAY, JAN. 13TEONESSEE TECH8 PmSATURDAY, JAN. 14AT JACKSONVILLE STATE*9 PmSATURDAY, JAN. 13TEONESSEE TECH8 PmSATURDAY, JAN. 23AT SOUTHERST MISSOURI*5 PmTHURSDAY, JAN. 23AT SOUTHERST MISSOURI*5 Pm <td< th=""><th>DATE</th><th>OPPONENT</th><th> TIME</th></td<>	DATE	OPPONENT	TIME
MONDRY, NOV. 16BETHURE-COOKMAN6 PMFRIDAY, NOV. 20VS. ORAL ROBERTS%12 PMSATURDAY, NOV. 21VS. FUW6:30 PMSUNDAY, NOV. 22AT JAMES MADISON%2:30 PMWEDRESDAY, NOV. 25HARRIS-STOWE%4 PMSATURDAY, NOV. 28AT MISSISSIPPI STATETBATUESDAY, NOV. 28AT MISSISSIPPI STATETBAWEDRESDAY, NOV. 28AT MISSISSIPPI STATETBATUESDAY, DEC. 1AT VINKC7:05 PMWEDRESDAY, DEC. 29AT TEHAS TECH8 PMFRIDAY, DEC. 11AT TEHAS RIO GAANDE VALLEY7 PMWEDRESDAY, DEC. 16AT SAINT LOUIS7 PMFRIDAY, DEC. 18ARKANSAS STATE6 PMMORDAY, DEC. 29AT FLORIDA ATLANTIC11 AMSATURDAY, JAN. 2.BOYGE COLLERE6 PMTUESDAY, JAN. 2.BOYGE COLLERE6 PMTHURSDAY, JAN. 2.BOYGE COLLERE6 PMTHURSDAY, JAN. 2.AT MOREHEAD STATE*5 PMWERNESDAY, JAN. 2.AT SOUTHERST MISSOURI*4:15 PMTHURSDAY, JAN. 2.AT SOUTHERST MISSOURI*4:15 PMTHURSDAY, JAN. 2.AT SOUTHERST MISSOURI*4:15 PMTHURSDAY, JAN. 2.AT SOUTHERST MISSOURI*6 PMSATURDAY, JAN. 2.8AT ENSTERN ILLINOIS*7 PMSATURDAY, JAN. 2.8AT ENSTERN ILLINOIS*7 PMSATURDAY, JAN. 2.8AT SUE DUMARDSVILLE*5 PMTHURSDAY, FEB. 6.AT SUE DUMARDSVILLE*5 PMTHURSDAY, FEB. 8.FROSTERN ILLINOIS*6 PMSATURDAY, FEB. 8	<b>MONDAY, NOV. 9</b>	BLUE MOUNTAIN^	7:30 PM
FRIDAY, NOV. 20.       VS. ORAL ROBERTS%       12 Pm         SATURDAY, NOV. 21.       VS. FIU%       6:30 Pm         SUDDAY, NOV. 22.       AT JAMES MADISON%       2:30 Pm         WEDNESDAY, NOV. 25.       HARRIS STOWE%       4 Pm         SATURDAY, NOV. 28.       AT MISSISSIPPI STATE       TBA         TUESDAY, NOV. 28.       AT MISSISSIPPI STATE       TBA         TUESDAY, DEC. 1       AT MIRKIS STOWE%       4 Pm         WEONESDAY, DEC. 1       AT TEHAS TECH       B Pm         FRIDAY, DEC. 11       AT TEHAS TECH       B Pm         FRIDAY, DEC. 13       AT TEHAS TECH       B Pm         FRIDAY, DEC. 16       AT SAINT LOUIS       7 Pm         WEDNESDAY, DEC. 18       ARKANSAS STATE       6 Pm         MODONY, DEC. 29.       AT FLORIDA ATLANTIC       11 Am         SATURDAY, JAN. 7       AT ELASTERN KENTUCKY*       7 Pm         TUESDAY, JAN. 7       AT EASTERN KENTUCKY*       7 Pm         SATURDAY, JAN. 7       AT EASTERN KENTUCKY*       7 Pm         SATURDAY, JAN. 9       AT MOREHEAD STATE*       5 Pm         WEDNESDAY, JAN. 13       TENNESSURI*       4 15 Pm         SATURDAY, JAN. 23       AT SOUTHEAST MISSOURI*       4 15 Pm         SATURDAY, JAN. 23 <td< td=""><td>FRIDAY, NOV. 13</td><td>AT OKLAHOMA STATE</td><td>7 PM</td></td<>	FRIDAY, NOV. 13	AT OKLAHOMA STATE	7 PM
SATURDAY, NOV. 21       VS. FIU%       6:30 PM         SUNDRY, NOV. 22       AT JAMES MADISON%       2:30 PM         UFORESDRY, NOV. 25       HARAIS-STOUF%       4 PM         SATURDAY, NOV. 28       AT MISSISSIPPI STATE       TBA         TUESDRY, DEC. 1       AT UMKC       7:05 PM         WEDNESDRY, DEC. 1       AT TEHAS TECH       8 PM         FRIDRY, DEC. 1       AT TEHAS ALO GRANDE VALLEY       7 PM         WEDNESDRY, DEC. 16       ATS SHITT LOUIS       7 PM         UEDNESDRY, DEC. 18       ARKANSAS STATE       6 PM         MONDRY, DEC. 29       AT FLORIDA ATLANTIC       11 RM         SHTURDAY, DEC. 16       ATS SHITT LOUIS       7 PM         UEDNESDRY, DEC. 29       AT FLORIDA ATLANTIC       11 RM         SHTURDAY, JAN       COVE COLLECE       6 PM         MONDRY, JAN, 7       AT EASTERN KENTUCKY*       7 PM         SHTURDAY, JAN, 7       AT EASTERN KENTUCKY*       7 PM         SHTURDAY, JAN, 7       AT MOREHEAD STATE*       5 PM         UEDNESDRY, JAN, 7       AT MOREHEAD STATE*       5 PM         UEDNESDRY, JAN, 18       TEORESEE TECH*       6 PM         SHTURDAY, JAN, 21       GENERATE*       5 PM         UEDNESDRY, JAN, 23       AT SOUTHERST MI	MONDAY, NOV. 16	BETHUNECOOKMAN	6 PM
SUNDAY, NOV. 22AT JAMES MADISON%2:30 PMUFORESDAY, NOV. 25HARAIS-STOUFF%4 PMSATURDAY, NOV. 28AT MISSISSIPPI STATETBATUESDAY, DEC. 1AT UMKC7:05 PMWEDDESDAY, DEC. 1AT TEHAS TECH8 PMFRIDAY, DEC. 1AT TEHAS TECH8 PMFRIDAY, DEC. 1AT TEHAS TECH8 PMFRIDAY, DEC. 16AT SAINT LOUIS7 PMWEDNESDAY, DEC. 18ARKANSAS STATE6 PMMONDAY, DEC. 18ARKANSAS STATE6 PMMONDAY, DEC. 29AT FLORIDA ATLANTIC11 AMSATURDAY, JAN. 2BOYCE COLLEGE6 PMTUESDAY, JAN. 2BOYCE COLLEGE6 PMTHURSDAY, JAN. 3TENDESEE TECH*5 PMWEDNESDAY, JAN. 18AT MOREHEAD STATE*5 PMWEDNESDAY, JAN. 18AT JACKSONVILLE STATE*12 PMSATURDAY, JAN. 21GELTIONT*8 PMSATURDAY, JAN. 23AT SOUTHEAST MISSOURI*4:15 PMTHURSDAY, JAN. 23AT SOUTHEAST MISSOURI*4:15 PMTHURSDAY, JAN. 23AT SOUTHEAST MISSOURI*4:15 PMTHURSDAY, JAN. 23AT EASTERN ILLINOIS*7 PMSATURDAY, JAN. 30MURRAY STATE*8 PMSATURDAY, FEB. 4AUSTIN PERY*6 PMSATURDAY, FEB. 13RIT AUSTIN PERY*6 PMSATURDAY, FEB. 13RIT AUSTIN PERY*6 PMSATURDAY, FEB. 13RIT AUSTIN PERY*7:30 PMTHURSDAY, FEB. 20SUU EDUARDSVILLE*5 PMSATURDAY, FEB. 20SUU EDUARDSVILLE*6 PM	FRIDAY, NOV. 20	VS. ORAL ROBERTS%	12 PM
WEDRESDAY, NOV. 25HARRIS-STOWE%4 PmSATURDAY, NOV. 28AT MISSISSIPPI STATETBATUESDAY, DEC. 1AT MISSISSIPPI STATETBATUESDAY, DEC. 1AT TEHAS TECH8 PmFRIDAY, DEC. 11AT TEHAS TECH8 PmFRIDAY, DEC. 11AT TEHAS TECH8 PmFRIDAY, DEC. 16AT SAINT LOUIS.7 PmWEDNESDAY, DEC. 16AT SAINT LOUIS.7 PmFRIDAY, DEC. 18ARKANSAS STATE6 PmMONDAY, DEC. 21ALCORN STATE6 PmTUESDAY, DEC. 29.AT FLORIDA ATLANTIC11 AmSATURDAY, JAN. 2.BOYCE COLLERE6 PmTHURSDAY, JAN. 3.TENNESSEE TECH*5 PmWEDNESDAY, JAN. 13TENNESSEE TECH*6 PmSATURDAY, JAN. 13TENNESSEE TECH*8 PmSATURDAY, JAN. 23AT SOUTHEAST MISSOURI*4.15 PmTHURSDAY, JAN. 23AT SOUTHEAST MISSOURI*4.15 PmTHURSDAY, JAN. 23AT EASTERN ILLINOIS*7 PmSATURDAY, JAN. 30MURRAY STATE*3 PmTHURSDAY, JAN. 30MURRAY STATE*6 PmSATURDAY, JAN. 30MURRAY STATE*6 PmSATURDAY, FEB. 6AT SU EDWARDSVILLE*5 PmTHURSDAY, FEB. 6AT SU EDWARDSVILLE*5 PmSATURDAY, FEB. 6AT AUSTIN PEAY*7.30 PmTHURSDAY, FEB. 18EASTEAN ILLINDIS*6 PmSATURDAY, FEB. 18EASTEAN ILLINDIS*6 PmSATURDAY, FEB. 20SU EDWARDSVILLE*6 PmSATURDAY, FEB. 20SU EDWARDSVILLE*6 Pm<	SATURDAY, NOV. 21	VS. FIU%	6:30 PM
SATURDAY, NOV. 28       AT MISSISSIPPI STATE       TBA         TUESDAY, DEC. 1       AT UMKC       7:05 PM         WEONESDAY, DEC. 1       AT TEHAS TECH       8 PM         FRIDAY, DEC. 1       AT TEHAS TECH       8 PM         FRIDAY, DEC. 1       AT TEHAS AND GRANDE VALLEY       7 PM         WEONESDAY, DEC. 16       AT SAINT LOUIS       7 PM         FRIDAY, DEC. 18       ARKANSAS STATE       6 PM         MONDAY, DEC. 29       AT FLORIDA ATLANTIC       11 AM         SATURDAY, JAN. 2       BOYCE COLLEGE       6 PM         THURSDAY, JAN. 2       BOYCE COLLEGE       6 PM         THURSDAY, JAN. 13       TENDESSEE TECH*       5 PM         SATURDAY, JAN. 13       TENDESSEE TECH*       5 PM         WEDNESDAY, JAN. 21       BELMONT*       8 PM         SATURDAY, JAN. 23       AT SOUTHEAST MISSOURI*       4:15 PM         THURSDAY, JAN. 23       AT SOUTHEAST MISSOURI*       4:15 PM         THURSDAY, JAN. 23       AT SOUTHEAST MISSOURI*       5 PM         SATURDAY, JAN. 23       AT SOUTHEAST MISSOURI*       5 PM         THURSDAY, JAN. 23       AT SOUTHEAST MISSOURI*       5 PM         SATURDAY, JAN. 30       MURANY STATE*       5 PM         SATURDAY, JAN. 30	SUNDAY, NOV. 22	AT JAMES MADISON%	
TUESDAY, DEC. 1AT UMKC7:05 PMWEDNESDAY, DEC. 9AT TEHAS TECH8 PMFRIDAY, DEC. 11AT TEHAS FRIO GRANDE VALLEY7 PMWEDNESDAY, DEC. 16AT SAINT LOUIS7 PMFRIDAY, DEC. 18ARKANSAS STATE6 PMMONDAY, DEC. 21ALCORN STATE6 PMMUESDAY, DEC. 22AT FLORIDA ATLANTIC11 AMSATURDAY, JAN. 2BOYCE COLLEGE6 PMTHURSDAY, JAN. 2BOYCE COLLEGE6 PMTHURSDAY, JAN. 3AT EASTERN KENTUCKY*7 PMSATURDAY, JAN. 9RT MOREHEAD STATE*5 PMWEDNESDAY, JAN. 13TENTESSEE TECH*6 PMSATURDAY, JAN. 13TENTESSEE TECH*6 PMSATURDAY, JAN. 23AT SOUTHEAST MISSOURI*4 15 PMTHURSDAY, JAN. 23AT SOUTHEAST MISSOURI*4 15 PMTHURSDAY, JAN. 28AT EASTERN ILLINOIS*7 PMSATURDAY, JAN. 28AT EASTERN ILLINOIS*7 PMSATURDAY, JAN. 29MURRAY STATE*9 PMSATURDAY, JAN. 20MURRAY STATE*9 PMSATURDAY, JAN. 20MURRAY STATE*9 PMSATURDAY, JAN. 20MURRAY STATE*9 PMSATURDAY, FEB. 4AUSTIN PEAY*6 PMSATURDAY, FEB. 13AT AUSTIN PEAY*7 PMSATURDAY, FEB. 13AT AUSTIN PEAY*7 30 PMTHURSDAY, FEB. 13AT AUSTIN PEAY*7 30 PMTHURSDAY, FEB. 20SU EDWARDSVILLE*6 PMSATURDAY, FEB. 21SU EDWARDSVILLE*6 PMSATURDAY, FEB. 25TENNESSEE STATE*7 PM </td <td>WEDNESDAY, NOV. 25</td> <td>HARRIS-STOWE%</td> <td></td>	WEDNESDAY, NOV. 25	HARRIS-STOWE%	
WEDNESDAY, DEC. 9AT TEHAS TECH8 PMFRIDAY, DEC. 11AT TEHAS FRIO GRANDE VALLEY7 PMWEDNESDAY, DEC. 16AT SAINT LOUIS7 PMFRIDAY, DEC. 18ARKANSAS STATE6 PMMONDRY, DEC. 29AT FLORIDA ATLANTIC11 AMSATURDAY, JAN. 2COYCE COLLEGE6 PMTHURSDAY, JAN. 2COYCE COLLEGE6 PMTHURSDAY, JAN. 2COYCE COLLEGE6 PMTHURSDAY, JAN. 3TEMESSEE TECH*5 PMWEDNESDAY, JAN. 13TEMESSEE TECH*6 PMSATURDAY, JAN. 21BELMONT*8 PMSATURDAY, JAN. 23AT SOUTHERST MISSOURI*4 15 PMTHURSDAY, JAN. 23AT EASTERN ILLINOIS*7 PMSATURDAY, JAN. 28AT EASTERN ILLINOIS*7 PMSATURDAY, JAN. 28AT EASTERN ILLINOIS*7 PMSATURDAY, FEB. 4AUTHERST MISSOURI*6 PMTHURSDAY, FEB. 13AT EASTERN ILLINOIS*7 PMSATURDAY, FEB. 13AT AUSTIN PERY*6 PMSATURDAY, FEB. 20SUI EDWARDSVILLE*5 PMTHURSDAY, FEB. 20SUI EDWARDSVILLE*6 PMSATURDAY, FEB. 25TENNESSEE STATE*6 PMSATURDAY, FEB. 27AT MURRAY STATE*7 PM	SATURDAY, NOV. 28	AT MISSISSIPPI STATE	ТВА
FRIDAY, DEC. 11AT TEXAS-RIO GRANDE VALLEY7 PmWEDNESDAY, DEC. 16AT SAINT LOUIS7 PmFRIDAY, DEC. 18ARKANSAS STATE6 PmMONDRY, DEC. 21ALCORN STATE6 PmTUESDAY, DEC. 22AT FLORIDA ATLANTIC11 AmSATURDAY, JAN. 2GOYGE COLLEGE6 PmTHURSDAY, JAN. 2GOYGE COLLEGE6 PmTHURSDAY, JAN. 2GOYGE COLLEGE6 PmTHURSDAY, JAN. 3AT ERSTERN KENTUCKY*7 PmSATURDAY, JAN. 9AT MOREHEAD STATE*5 PmWEDNESDAY, JAN. 18TEMESSEE TECH*6 PmSATURDAY, JAN. 21BELMONT*8 PmSATURDAY, JAN. 23AT SOUTHERST MISSOURI*4 15 PmTHURSDAY, JAN. 23AT EASTERN ILLINOIS*7 PmSATURDAY, JAN. 28AT EASTERN ILLINOIS*7 PmSATURDAY, JAN. 20MURRAY STATE*3 PmTHURSDAY, FEB. 4AUTHERST MISSOURI*6 PmSATURDAY, FEB. 13AT EASTERN ILLINOIS*7 PmSATURDAY, FEB. 13AT AUSTIN PERY*6 PmSATURDAY, FEB. 20SUI EDWARDSVILLE*6 PmSATURDAY, FEB. 25TENNESSEE STATE*6 PmSATURDAY, FEB. 26TENNESSEE STATE*6 PmSATURDAY, FEB. 27AT MURRAY STATE*7 Pm	TUESDAY, DEC. 1	АТ ИМКС	
WEDRESDAY, DEC. 16AT SAINT LOUIS7 PMFRIDAY, DEC. 18ARKANSAS STATE6 PMMONDAY, DEC. 21ALCORN STATE6 PMTUESDAY, DEC. 29AT FLORIDA ATLANTIC11 AMSATURDAY, JAN. 2BUYCE COLLECE6 PMTHURSDAY, JAN. 7AT EASTERN KENTUCKY*7 PMSATURDAY, JAN. 9AT MOREHEAD STATE*5 PMWEDRESDAY, JAN. 13TENNESSEE TECH*6 PMSATURDAY, JAN. 16AT JACKSONVILLE STATE*12 PMSATURDAY, JAN. 16AT SOUTHEAST MISSOURI*4 15 PMTHURSDAY, JAN. 23AT SOUTHEAST MISSOURI*4 15 PMTHURSDAY, JAN. 28AT EASTERN ILLINDIS*7 PMSATURDAY, JAN. 30MURARY STATE*3 PMTHURSDAY, FEB. 4AUSTIN PERY*6 PMSATURDAY, FEB. 6AT SIU EDWARDSVILLE*5 PMTHURSDAY, FEB. 13AT AUSTIN PERY*6 PMSATURDAY, FEB. 13AT AUSTIN PERY*7:30 PMTHURSDAY, FEB. 20SU EDWARDSVILLE*6 PMSATURDAY, FEB. 20SU EDWARDSVILLE*6 PMSATURDAY, FEB. 21SU EDWARDSVILLE*6 PMSATURDAY, FEB. 25TENNESSEE STATE*6 PMSATURDAY, FEB. 25TENNESSEE STATE*6 PMSATURDAY, FEB. 27AT MURRAY STATE*7 PM	WEDNESDAY, DEC. 9	AT TEXAS TECH	
FRIDRY, DEC. 18ARKANSAS STATE6 PmMONDRY, DEC. 21RICORN STATE6 PmTUESDAY, DEC. 29AT FLORIDA ATLANTIC11 AmSATURDAY, JAN. 2.BOYCE COLLEGE6 PmTHURSDAY, JAN. 2.BOYCE COLLEGE6 PmTHURSDAY, JAN. 9.AT MOREHEAD STATE*.5 PmSATURDAY, JAN. 13TEANESSEE TECH*6 PmSATURDAY, JAN. 13TEANESSEE TECH*6 PmSATURDAY, JAN. 16AT JACKSONVILLE STATE*.12 PmSATURDAY, JAN. 23AT SOUTHEAST MISSOURI*4:15 PmTHURSDAY, JAN. 28AT EASTERN ILLINOIS*.7 PmSATURDAY, JAN. 28AT EASTERN ILLINOIS*.7 PmSATURDAY, FEB. 4AUSTIN PERY*5 PmTHURSDAY, FEB. 6AT SIU EDWARDSVILLE*5 PmTHURSDAY, FEB. 6AT SIU EDWARDSVILLE*5 PmSATURDAY, FEB. 8AT SU EDWARDSVILLE*5 PmTHURSDAY, FEB. 8AT AUSTIN PERY*7:30 PmTHURSDAY, FEB. 8EASTERN ILLINOIS*6 PmSATURDAY, FEB. 13AT AUSTIN PERY*7:30 PmTHURSDAY, FEB. 8EASTERN ILLINOIS*6 PmSATURDAY, FEB. 13AT AUSTIN PERY*5 PmTHURSDAY, FEB. 20SU EDWARDSVILLE*6 PmSATURDAY, FEB. 21AT MUSTIN PERY*7:30 PmTHURSDAY, FEB. 22AT MURRAY STATE*7 PmSATURDAY, FEB. 25TENNESSEE STATE*6 PmSATURDAY, FEB. 27AT MURRAY STATE*7 Pm	FRIDAY, DEC. 11	AT TEXAS-RIO GRANDE VALLEY	
MONDAY, DEC. 21.ALCORN STATE6 PMTUESDAY, DEC. 29.AT FLORIDA ATLANTICTI AMSATURDAY, JAN. 2.BOYCE COLLEGE6 PMTHURSDAY, JAN. 7.AT EASTERN KENTUCKY*7 PMSATURDAY, JAN. 9.AT MOREHEAD STATE*5 PMWEDNESDAY, JAN. 13.TENNESSEE TECH*6 PMSATURDAY, JAN. 13.TENNESSEE TECH*6 PMSATURDAY, JAN. 13.TENNESSEE TECH*6 PMSATURDAY, JAN. 21.BELMONT*8 PMSATURDAY, JAN. 23.AT SOUTHEAST MISSOURI*4:15 PMTHURSDAY, JAN. 28.AT EASTERN ILLINOIS*7 PMSATURDAY, JAN. 28.AT EASTERN ILLINOIS*7 PMSATURDAY, JAN. 28.AT EASTERN ILLINOIS*7 PMSATURDAY, JAN. 29.MURRAY STATE*3 PMTHURSDAY, FEB. 6.AT SUL EDWARDSVILLE*5 PMTHURSDAY, FEB. 11.SOUTHEAST MISSOURI*6 PMSATURDAY, FEB. 13.AT AUSTIN PEAY*7:30 PMTHURSDAY, FEB. 13.AT AUSTIN PEAY*7:30 PMTHURSDAY, FEB. 13.AT AUSTIN PEAY*6 PMSATURDAY, FEB. 18.EASTERN ILLINOIS*6 PMSATURDAY, FEB. 18.EASTERN ILLINOIS*6 PMSATURDAY, FEB. 20.SUL EDWARDSVILLE*6 PMSATURDAY, FEB. 21.AT AUSTIN PEAY*7:30 PMTHURSDAY, FEB. 25.TENNESSEE STATE*6 PMSATURDAY, FEB. 27.AT MURRAY STATE*7 PM			
TUESDAY, DEC. 29AT FLORIDA ATLANTICI AMSATUADAY, JAN. 2BOYCE COLLEGE6 PMTHURSDAY, JAN. 7AT EASTERN KENTUCKY*7 PMSATURDAY, JAN. 9AT MOREHEAD STATE*5 PMWEDNESDAY, JAN. 13TENNESSEE TECH*6 PMSATURDAY, JAN. 13TENNESSEE TECH*6 PMSATURDAY, JAN. 21BELMONT*8 PMSATURDAY, JAN. 23AT SOUTHEAST MISSOURI*4.15 PMTHURSDAY, JAN. 23AT SOUTHEAST MISSOURI*4.15 PMTHURSDAY, JAN. 28AT EASTERN ILLINOIS*7 PMSATURDAY, JAN. 30MURRAY STATE*8 PMSATURDAY, FEB. 4AUSTIN PERY*6 PMSATURDAY, FEB. 13AT SUUTHEAST MISSOURI*5 PMTHURSDAY, FEB. 13AT EASTERN ILLINOIS*7 PMSATURDAY, FEB. 13AT SUUTHEAST MISSOURI*6 PMSATURDAY, FEB. 13AT AUSTIN PERY*6 PMSATURDAY, FEB. 13AT AUSTIN PERY*6 PMSATURDAY, FEB. 20SIU EDWARDSVILLE*6 PMSATURDAY, FEB. 20SIU EDWARDSVILLE*6 PMSATURDAY, FEB. 21SIU EDWARDSVILLE*6 PMSATURDAY, FEB. 22TENNESSEE STATE*6 PMSATURDAY, FEB. 23TENNESSEE STATE*6 PMSATURDAY, FEB. 24AT MURRAY STATE*7 PM	<b>FRIDAY, DEC. 18</b>	ARKANSAS STATE	6 PM
SRTURDAY, JAN. 2.BOYCE COLLEGE6 PMTHURSDAY, JAN. 7.AT EASTERN KENTUCKY*7 PMSATURDAY, JAN. 9.AT MOREHEAD STATE*5 PMWEDNESDAY, JAN. 13.TENNESSEE TECH*6 PMSATURDAY, JAN. 13.TENNESSEE TECH*12 PMTHURSDAY, JAN. 21.BELMONT*8 PMSATURDAY, JAN. 23.AT SOUTHEAST MISSOURI*4.15 PMTHURSDAY, JAN. 23.AT SOUTHEAST MISSOURI*7 PMSATURDAY, JAN. 28.AT EASTERN ILLINOIS*7 PMSATURDAY, JAN. 30.MURRAY STATE*3 PMTHURSDAY, FEB. 41.AUSTIN PERY*6 PMSATURDAY, FEB. 13.AT AUSTIN PERY*5 PMTHURSDAY, FEB. 13.AT AUSTIN PERY*5 PMSATURDAY, FEB. 13.AT AUSTIN PERY*7:30 PMTHURSDAY, FEB. 13.AT AUSTIN PERY*6 PMSATURDAY, FEB. 20.SIU EDWARDSVILLE*6 PMSATURDAY, FEB. 21.SIU EDWARDSVILLE*6 PMSATURDAY, FEB. 22.SIU EDWARDSVILLE*6 PMSATURDAY, FEB. 23.TENNESSEE STATE*6 PMSATURDAY, FEB. 27.AT MURRAY STATE*7 PM			
THURSDAY, JAN. 7AT EASTERN KENTUCKY*7 PmSATURDAY, JAN. 9AT MOREHEAD STATE*5 PMWEDNESDAY, JAN. 13TENNESSEE TECH*6 PMSATURDAY, JAN. 16AT JACKSONVILLE STATE*12 PmTHURSDAY, JAN. 21BELMONT*8 PMSATURDAY, JAN. 23AT SOUTHEAST MISSOURI*4:15 PMTHURSDAY, JAN. 23AT SOUTHEAST MISSOURI*4:15 PMTHURSDAY, JAN. 28AT EASTERN ILLINOIS*7 PMSHTURDAY, JAN. 30MURRAY STATE*3 PMTHURSDAY, JAN. 30MURRAY STATE*8 PMSATURDAY, FEB. 4AUSTIN PEAY*6 PMSATURDAY, FEB. 5AT SIU EDWARDSVILLE*5 PMTHURSDAY, FEB. 13AT AUSTIN PEAY*6 PMSATURDAY, FEB. 13AT AUSTIN PEAY*7:30 PMTHURSDAY, FEB. 20SIU EDWARDSVILLE*6 PMSATURDAY, FEB. 20SIU EDWARDSVILLE*6 PMSATURDAY, FEB. 21SIU EDWARDSVILLE*6 PMSATURDAY, FEB. 22SIU EDWARDSVILLE*6 PMSATURDAY, FEB. 23TENNESSEE STATE*6 PMSATURDAY, FEB. 24AT MURRAY STATE*7 PM			
SATURDAY, JAN. 9.AT MOREHEAD STATE*5 PMUEDNESDAY, JAN. 13TENNESSEE TECH*6 PMSATURDAY, JAN. 16AT JACKSONVILLE STATE*12 PMTHURSDAY, JAN. 21BELMONT*8 PMSATURDAY, JAN. 23AT SOUTHEAST MISSOURI*4:15 PMTHURSDAY, JAN. 23AT SOUTHEAST MISSOURI*4:15 PMTHURSDAY, JAN. 23AT EASTERN ILLINOIS*7 PMSATURDAY, JAN. 30MURRAY STATE*3 PMTHURSDAY, FEB. 4AUSTIN PEAY*6 PMSATURDAY, FEB. 6AT SIU EDWARDSVILLE*5 PMTHURSDAY, FEB. 11SOUTHEAST MISSOURI*6 PMSATURDAY, FEB. 13AT AUSTIN PEAY*7:30 PMTHURSDAY, FEB. 13AT AUSTIN PEAY*6 PMSATURDAY, FEB. 14EASTERN ILLINOIS*6 PMSATURDAY, FEB. 15EASTERN ILLINOIS*6 PMSATURDAY, FEB. 16EASTERN ILLINOIS*6 PMSATURDAY, FEB. 20SIU EDWARDSVILLE*6 PMSATURDAY, FEB. 21AT MURRAY STATE*6 PMSATURDAY, FEB. 21AT MURRAY STATE*7 PM			
UEDNESDAY, JAN. 13TENNESSEE TECH*6 PmSATURDAY, JAN. 16AT JACKSONVILLE STATE*12 PmTHURSDAY, JAN. 21BELMONT*8 PmSATURDAY, JAN. 23AT SOUTHEAST MISSOURI*4:15 PmTHURSDAY, JAN. 23AT SOUTHEAST MISSOURI*7 PmSATURDAY, JAN. 28AT EASTERN ILLINOIS*7 PmSATURDAY, JAN. 30MURRAY STATE*3 PmTHURSDAY, FEB. 4AUSTIN PEAY*6 PmSATURDAY, FEB. 6AT SIU EDWARDSVILLE*5 PmTHURSDAY, FEB. 11SOUTHERST MISSOURI*6 PmSATURDAY, FEB. 13AT AUSTIN PEAY*7:30 PmTHURSDAY, FEB. 13AT AUSTIN PEAY*6 PmSATURDAY, FEB. 20SIU EDWARDSVILLE*6 PmSATURDAY, FEB. 20SIU EDWARDSVILLE*6 PmSATURDAY, FEB. 20SIU EDWARDSVILLE*6 PmSATURDAY, FEB. 21AT AUSTIN PEAY*7:30 PmTHURSDAY, FEB. 20SIU EDWARDSVILLE*6 PmSATURDAY, FEB. 21SIU EDWARDSVILLE*6 PmSATURDAY, FEB. 21AT AUSTIN PEAY*7:30 PmTHURSDAY, FEB. 22AT AUSTIN PEAY*7:30 PmTHURSDAY, FEB. 23AT AUSTIN PEAY*6 PmSATURDAY, FEB. 24AT AUSTIN PEAY*7:0 Pm			
SATURDAY, JAN. 16AT JACKSONVILLE STATE*12 PMTHURSDAY, JAN. 21BELMONT*8 PMSATURDAY, JAN. 23AT SOUTHEAST MISSOURI*4:15 PMTHURSDAY, JAN. 28AT EASTERN ILLINOIS*7 PMSATURDAY, JAN. 30MURRAY STATE*3 PMTHURSDAY, FEB. 4AUSTIN PERY*6 PMSATURDAY, FEB. 6AT SIU EDWARDSVILLE*5 PMTHURSDAY, FEB. 13AT AUSTIN PERY*6 PMSATURDAY, FEB. 13AT AUSTIN PEAY*7:30 PMTHURSDAY, FEB. 13AT AUSTIN PEAY*6 PMSATURDAY, FEB. 13AT AUSTIN PEAY*6 PMSATURDAY, FEB. 13AT AUSTIN PEAY*6 PMSATURDAY, FEB. 20SIU EDWARDSVILLE*6 PMSATURDAY, FEB. 20SIU EDWARDSVILLE*6 PMSATURDAY, FEB. 20SIU EDWARDSVILLE*6 PMSATURDAY, FEB. 21AT AUSTIN PEAY*7:30 PMTHURSDAY, FEB. 22AT MURRAY STATE*6 PMSATURDAY, FEB. 23TENNESSEE STATE*6 PMSATURDAY, FEB. 27AT MURRAY STATE*7 PM	SATURDAY, JAN. 9	AT MOREHEAD STATE*	
SATURDAY, JAN. 16AT JACKSONVILLE STATE*12 PMTHURSDAY, JAN. 21BELMONT*8 PMSATURDAY, JAN. 23AT SOUTHEAST MISSOURI*4:15 PMTHURSDAY, JAN. 28AT EASTERN ILLINOIS*7 PMSATURDAY, JAN. 30MURRAY STATE*3 PMTHURSDAY, FEB. 4AUSTIN PERY*6 PMSATURDAY, FEB. 6AT SIU EDWARDSVILLE*5 PMTHURSDAY, FEB. 13AT AUSTIN PERY*6 PMSATURDAY, FEB. 13AT AUSTIN PEAY*7:30 PMTHURSDAY, FEB. 13AT AUSTIN PEAY*6 PMSATURDAY, FEB. 13AT AUSTIN PEAY*6 PMSATURDAY, FEB. 13AT AUSTIN PEAY*6 PMSATURDAY, FEB. 20SIU EDWARDSVILLE*6 PMSATURDAY, FEB. 20SIU EDWARDSVILLE*6 PMSATURDAY, FEB. 20SIU EDWARDSVILLE*6 PMSATURDAY, FEB. 21AT AUSTIN PEAY*7:30 PMTHURSDAY, FEB. 22AT MURRAY STATE*6 PMSATURDAY, FEB. 23TENNESSEE STATE*6 PMSATURDAY, FEB. 27AT MURRAY STATE*7 PM	WEDNESDAY, JAN. 18	TENNESSEE TECH*	<u> </u>
Indisidial, 24	SATURDAY, JAN. 16	AT JACKSONVILLE STATE*	
THURSDAY, JAN. 28AT EASTERN ILLINOIS*7 PMSATURDAY, JAN. 30MURRAY STATE*3 PMTHURSDAY, FEB. 4AUSTIN PERY*6 PMSATURDAY, FEB. 6AT SIU EDWARDSVILLE*5 PMTHURSDAY, FEB. 13SOUTHEAST MISSOURI*6 PMSATURDAY, FEB. 13AT AUSTIN PERY*7:30 PMTHURSDAY, FEB. 18EASTERN ILLINOIS*6 PMSATURDAY, FEB. 20SIU EDWARDSVILLE*6 PMSATURDAY, FEB. 20SIU EDWARDSVILLE*6 PMSATURDAY, FEB. 21AT AUSTIN PERY*6 PMSATURDAY, FEB. 22AT MURRAY STATE*6 PMSATURDAY, FEB. 27AT MURRAY STATE*7 PM		ULLIIIUIII	
SATURDAY, JAD. 30MURRAY STATE*3 PMTHURSDAY, FE8. 4AUSTID PEAY*6 PMSATURDAY, FE8. 6AT SIU EDWARDSVILLE*5 PMTHURSDAY, FE8. 11SOUTHEAST MISSOURI*6 PMSATURDAY, FE8. 13AT AUSTID PEAY*7:30 PMTHURSDAY, FE8. 13EASTERN ILLINOIS*6 PMSATURDAY, FE8. 18EASTERN ILLINOIS*6 PMSATURDAY, FE8. 20SIU EDWARDSVILLE*6 PMTHURSDAY, FE8. 20AT MURRAY STATE*6 PMTHURSDAY, FE8. 21AT MURRAY STATE*7 PM			
THURSDAY, FE8. 4AUSTIN PEAY*6 PMSATURDAY, FE8. 6AT SIU EDWARDSVILLE*5 PMTHURSDAY, FE8. 11SOUTHEAST MISSOURI*6 PMSATURDAY, FE8. 13AT AUSTIN PEAY*7:30 PMTHURSDAY, FE8. 18EASTERN ILLINOIS*6 PMSATURDAY, FE8. 20SIU EDWARDSVILLE*6 PMTHURSDAY, FE8. 20SIU EDWARDSVILLE*6 PMTHURSDAY, FE8. 20SIU EDWARDSVILLE*6 PMSATURDAY, FE8. 21AT MURRAY STATE*7 PM			
SATURDAY, FE8. 6AT SIU EDWARDSVILLE*5 PMTHURSDAY, FE8. 11SOUTHEAST MISSOURI*6 PMSATURDAY, FE8. 13AT AUSTIN PEAY*7:30 PMTHURSDAY, FE8. 18EASTERN ILLINOIS*6 PMSATURDAY, FE8. 20SIU EDWARDSVILLE*6 PMTHURSDAY, FE8. 25TENNESSEE STATE*6 PMSATURDAY, FE8. 27AT MURRAY STATE*7 PM			
THURSDAY, FEB. 11			
SATURDAY, FEB. 13AT AUSTIN PEAY*7:30 PMTHURSDAY, FEB. 18ERSTERN ILLINOIS*6 PMSATURDAY, FEB. 20SIU EDWARDSVILLE*6 PMTHURSDAY, FEB. 25TENNESSEE STATE*6 PMSATURDAY, FEB. 27AT MURRAY STATE*7 PM			
THURSDAY, FEB. 18       EASTERN ILLINOIS*       6 PM         SATURDAY, FEB. 20       SIU EDWARDSVILLE*       6 PM         THURSDAY, FEB. 25       TENNESSEE STATE*       6 PM         SATURDAY, FEB. 27       AT MURRAY STATE*       7 PM			
SATURDAY, FEB. 20	SATURDAY, FEB. 13	AT AUSTIN PEAY*	7:30 PM
<b>THURSDAY, FEB. 25</b>			
SATURDAY, FEB. 277 PM			
MARCH 2-5 TBA			
	MARCH 2-5	OVC TOURNAMENT\$	TBA

ALL TIMES CST AND SUBJECT TO CHANGE HOME GAMES IN ORANGE ^ EXHIBITION % MEN AGAINST BREAST CANCER CLASSIC \* OHIO VALLEY CONFERENCE GAME \$ MUNICIPAL AUDITORIUM - NASHVILLE, TENN.