

10-TIME NATIONAL GHAMPIONS

NINE-STRAIGHT FINAL FOUR TRIPS • 17 FINAL FOURS • 43 CONFERENCE CHAMPIONSHIPS 1995, 2000, 2002, 2003, 2004, 2009, 2010, 2013, 2014, 2015 NATIONAL CHAMPIONS

2015-16 SCHEDULE

Record: 37-0 Overall: 18-0 The American

NOVEMI	BER		
Mon. 16	at #7/10 Ohio State	ESPN2	W, 100-56
Mon. 23	KANSAS STATE-XL	SNY	W, 97-57
Sat. 28	RV/RV NEBRASKA-XL	SNY	W, 88-46
Mon. 30	at NR/RV Chattanooga	SNY	W, 79-31

DEK		
at #23/20 DePaul	FS1	W, 86-70
1 #3/3 NOTRE DAME-GP	ESPN	W, 91-81
at Colgate	SNY	W, 94-50
2 vs. #11/9 Florida State	ESPN2	W, 73-49
LSU-XL	SNY	W, 80-46
3 vs. #6/5 Maryland	ESPN2	W, 83-73
at Cincinnati*	SNY	W, 107-45
	at #23/20 DePaul 1 #3/3 NOTRE DAME-GP at Colgate	at #23/20 DePaul FS1 1 #3/3 NOTRE DAME-GP ESPN at Colgate SNY 2 vs. #11/9 Florida State ESPN2 LSU-XL SNY 3 vs. #6/5 Maryland ESPN2

JANUAR	2Y		
Wed. 6	TULSA*-XL	SNY	W, 95-35
Fri. 8	at Houston*	ESPN2	W, 76-37
Sun. 10	at #22/18 USF*	ESPN	W, 75-59
Wed. 13	at Memphis*	SNY	W, 86-46
Sat. 16	TEMPLE*-GP	CBS SN	W, 104-49
Wed. 20	UCF*-XL	SNY	W, 106-51
Sat. 23	at SMU*	SNY	W, 90-37
Wed. 27	at Tulsa*	SNY	W, 94-30
Sat. 30	MEMPHIS*-XL	SNY	W, 83-40

FEBRUA	RY		
Wed. 3	at Tulane*	SNY	W, 96-38
Sat. 6	EAST CAROLINA*-G	SP SNY	W, 92-46
Mon. 8	at #2/2 South Carolina	ESPN2	W, 66-54
Sun. 14	at Temple*	ESPN2	W, 85-60
Wed. 17	CINCINNATI*-GP	SNY	W, 88-34
Sat. 20	at East Carolina*	CBS SN	W, 84-41
Wed. 24	SMU*-GP	SNY	W, 88-41
Sat. 27	TULANE*-GP	SNY	W, 80-40
Mon. 29	#20/20 USF*-GP	ESPN2	W, 79-59

MARCH			
Sat. 5	4 vs. East Carolina	ESPN3	W, 92-51
Sun. 6	4 vs. Tulane	ESPNU	W, 82-35
Mon. 7	4 vs. #20/20 USF	ESPN2	W, 77-51
Sat. 19	5 ROBERT MORRIS	ESPN2	W, 101-49
Mon. 21	5 DUQUESNE	ESPN2	W, 97-51
Sat. 26	6 #16/15 Mississippi State	ESPN	W, 98-38
Mon. 28	6 #7/7 Texas	ESPN	W, 86-65
Sun. 3	7 #6/6 Oregon State	ESPN	W, 80-51
Tue. 5	7 #17/15 Syracuse	ESPN	8:30 p.m.

1 - Jimmy V Classic - Storrs, Conn. | 2 - Hall of Fame Women's Challenge - Uncasville, Conn. | 3 - Maggie Dixon Classic - New York, N.Y. | 4 - American Athletic Conference Champion-ship Mohegan Sun Arena, Uncasville, Conn. | 5- NCAA First and Second Rounds - Storrs, Conn. | 6 - NCAA Bridgeport Regional | 7 - Final Four | All Times Eastern | Home Game Denoted in BOLD CAPS

- American Regular Season Contest
- ^ If Necessary
 GP Gampel Pavilion, Storrs, Conn. | XL XL Center, Hartford, Conn.

UCONN ATHLETIC COMMUNICATIONS

WBB SID - Pat McKenna email - patrick.mckenna@uconn.edu Cell - 860-420-7311 Office - 860-486-2394

MEDIA INTERVIEWS: All interviews with players or members of the coaching staff must be arranged through Pat McKenna and the UConn Athletic Communications Office. No interviews will be granted on gameday until competition is over.

#1/#1 UCONN HUSKIES (37-0, 18-0 AMERICAN ATHLETIC CONFERENCE)

vs. #4 seed #17/15 Syracuse (30-7, 13-3 ACC)

Date: Sunday, April 3 | Tipoff: 8:30 p.m. (ET)

Site: Bankers Life Fieldhouse (18,165) • Indianapolis, Ind.

TV: Today's game will be televised nationally on ESPN with Beth Mowins (play-by-play), Doris Burke (color analyst) and Holly Rowe (sideline) on the call.

Radio/Web: Today's game will be broadcast live on the UConn/IMG Radio Network with Bob Joyce and Deb Fiske on the call. The game also be available on more than 210 terrestrial radio stations across the country via Westwood One Sports. An affiliate search tool is available at: Westwoodonesports.com/stations/. John Sadak, Debbie Antonelli and Krista Blunk will be on the call.

2015-16 IMG UCONN RADIO NETWORK

1080-AM WTIC (Hartford), 1400-AM WILI (Willimantic) 960-AM WELI (New Haven) WGCH-AM 1490 (Greenwich)

_										
UC	ONN PROBABLE STA	ARTER	2S			2	015-	16 STA	TS	
#	Player	Pos.	CI.	Ht.	Hometown	PPG	RPG	FG%	FT%	Min.
4	Moriah Jefferson	G	Sr.	5-7	Glenn Heights, Texas	12.6	2.5	.557	.911	30.8
* -	Winner of the 2015 an	nd 201	6 Nar	ncy Lieb	erman Award, honoring t	he nati	on's to	p poin	t guard	
* -	2015-16 Associated	Press	Fire	t Team	All-American UConr	n All-Ti	ime A	ssist L	.eader	
* -	- 2015-16 John R. Wooden Award All-American and finalist for the Naismith Trophy									
* -	Second on UConn's all	-time \$	STEA	LS and	ONE ASSIST shy the so	hool re	cord			
* _	2015-16 American A	Athlet	ic Co	nferen	ce First Team and Def	ensive	Play	er of t	he Yea	r

2015-16 AP Preseason All-American | 2016 All-Bridgeport Regional selection

- Second Husky with 600+ assts and 300+ stls, joining former national POY Jennifer Rizzotti

2014-15 and 2015-16 WBCA, USBWA All-American 11 Kia Nurse G So. 6-0 Hamilton, Ontario

*	- 2015-16 American Athletic Conference Third Team
*	- Member of the Canadian Senior National Team 2014-15 American Athletic Conference FOY

9.3

.441

.756

28.0

18.5 15 Gabby Williams G So. 5-11 Sparks, Nev. 8.8 5.5 .636 .759

* - Tied her career high with 19 points and was 9-9 from the floor at Temple on 2/14

* - 2014-15 American Athletic Conference Sixth Player of the Year

* - American Athletic Conference All-Freshman Team

3 Morgan Tuck F Sr. 6-2 Bolingbrook, III. 13.5 .516 .778 26.5 - 2015-16 WBCA All-American

* - 2015-16 Associated Press Second Team All-American

* - 2015-16 John R. Wooden Award All-American and Naismith Trophy Semifinalist

2015-16 American Athletic Conference First Team

* - Became 41st member of UConn's 1K point club on 12/28 against Maryland

- 2016 American Conference All-Tournament Team | 2015 All-NCAA Tournament Team 30 Breanna Stewart F Sr. 6-4 North Syracuse, N.Y. 19.2 8.7 .586

* - 2015-16 American Athletic Conference Player of the Year

* - Winner of the 2015-16 Wade and Naismith Trophies | First Team Wooden All-American

- 2015-16 Associated Press First Team All-American

- Grabbed career rebound No. 1,000 on January 27 at Tulsa. Sixth member of UConn's 1K reb. club * - Scored her 2,000th career point on November 23 against Kansas State

* - Has been selected as the American Athletic Conf. Player of the Week **FIVE Times** this year

2015-16 AP Preseason All-American | First Player in NCAA history to win three Final Four MOP Awards

* - Earned National Player of the Year Honors from the Associated Press, WBCA (Wade Trophy),

USBWA (Ann Meyers Drysdale Award) and won the Honda Award for women's basketball

UC	ONN RESERVES					2	015-1	6 STA	TS	
#	Player	Pos.	CI.	Ht.	Hometown	PPG	RPG	FG%	FT%	Min.
2	Briana Pulido	G	Sr.	5-7	Miami, Fla.	0.3	0.2	3-17		2.6
12	Saniya Chong	G	Jr.	5-8	Ossining, N.Y.	3.8	1.3	.424	.857	12.7
* -	Returned to action on	12/28	afte	r missi	ng previous three gam	es with an	IT ba	nd inju	ry	
20	Tierney Lawlor	G	Jr.	5-7	Ansonia, Conn.	0.3	0.1	3-7	1-2	3.1
22	Courtney Ekmark	G	So.	6-0	Phoenix, Ariz.	2.1	1.1	.446	3-6	9.2
24	Napheesa Collier	G/F	Fr.	6-1	O'Fallon, Mo.	6.8	5.2	.531	.913	17.2

* - 2015-16 American Athletic Conference All-Freshman Team

* - Earned starts in each of the last two games | Two-time American Freshman of the Week 33 Katie Lou Samuelson G/F Fr. 6-3 Huntington Beach, Calif. 11.0 3.4 .493 .837

* - Four-time American Freshman of the Week | Out with a broken bone in her left foot

* - 2015-16 American Athletic Conference All-Freshman Team

*51 Natalie Butler C Jr. 6-5 4.2 .559 5.8 .605 12.4 Fairfax Station, Va.

* - 2013-14 Big East Rookie of the Year at Georgetown

* - Redshirted the 2014-15 season | Had surgery performed on her thumb on October 19; saw first game action on December 30 at Cincinnati when she scored 11 points and hauled in eight rebounds







10-TIME NATIONAL CHAMPIONS

NINE-STRAIGHT FINAL FOUR TRIPS • 17 FINAL FOURS • 43 CONFERENCE CHAMPIONSHIPS 1995, 2000, 2002, 2003, 2004, 2009, 2010, 2013, 2014, 2015 NATIONAL CHAMPIONS



Back Row (L-R): Associate Head Coach Chris Dailey, Morgan Tuck, Katie Lou Samuelson, Natalie Butler, Breanna Stewart, Napheesa Collier, Courtney Ekmark, Assistant Coach Marisa Moseley, Assistant Coach Shea Ralph

Front Row (L-R): Kia Nurse, Briana Pulido, Moriah Jefferson, Head Coach Geno Auriemma, Tierney Lawlor, Saniya Chong, Gabby Williams

2015-16 NUMERICAL ROSTER

NO	NAME	HEIGHT	POSITION	CLASS/ELG.	HOMETOWN (HIGH SCHOOL)
2	Briana Pulido	5-7	Guard	Senior/Senior	Miami, Fla. (Gulliver Prep)
3	Morgan Tuck	6-2	Forward	Senior/Junior	Bolingbrook, Ill. (Bolingbrook)
4	Moriah Jefferson	5-7	Guard	Senior/Senior	Glenn Heights, Texas
11	Kia Nurse	6-0	Guard	Sophomore/Sophomore	Hamilton, Ontario (St. Thomas Moore)
12	Saniya Chong	5-8	Guard	Junior/Junior	Ossining, N.Y. (Ossining)
15	Gabby Williams	5-11	Guard	Sophomore/Sophomore	Sparks, Nev. (Reed)
20	Tierney Lawlor	5-7	Guard	Junior/Junior	Ansonia, Conn. (Ansonia)
22	Courtney Ekmark	6-0	Guard	Sophomore/Sophomore	Phoenix, Ariz. (St. Mary's)
24	Napheesa Collier	6-1	Guard/Forward	Freshman/Freshman	O'Fallon, Missouri (Incarnate Word Academy)
30	Breanna Stewart	6-4	Forward	Senior/Senior	North Syracuse, N.Y. (Cicero North)
33	Katie Lou Samuelson	6-3	Guard/Forward	Freshman/Freshman	Huntington Beach, Calif. (Mater Dei)
51	Natalie Butler	6-5	Center	Junior/Sophomore	Fairfax Station, Va. (Lake Braddock)

2015-16 ALPHABETICAL ROSTER

NO	NAME	HEIGHT	POSITION	CLASS/ELG.	HOMETOWN (HIGH SCHOOL)
51	Natalie Butler	6-5	Center	Junior/Sophomore	Fairfax Station, Va. (Lake Braddock)
12	Saniya Chong	5-8	Guard	Junior/Junior	Ossining, N.Y. (Ossining)
24	Napheesa Collier	6-1	Guard/Forward	Freshman/Freshman	O'Fallon, Missouri (Incarnate Word Academy)
22	Courtney Ekmark	6-0	Guard	Sophomore/Sophomore	Phoenix, Ariz. (St. Mary's)
4	Moriah Jefferson	5-7	Guard	Senior/Senior	Glenn Heights, Texas
20	Tierney Lawlor	5-7	Guard	Junior/Junior	Ansonia, Conn. (Ansonia)
11	Kia Nurse	6-0	Guard	Sophomore/Sophomore	Hamilton, Ontario (St. Thomas Moore)
2	Briana Pulido	5-7	Guard	Senior/Senior	Miami, Fla. (Gulliver Prep)
33	Katie Lou Samuelson	6-3	Guard/Forward	Freshman/Freshman	Huntington Beach, Calif. (Mater Dei)
30	Breanna Stewart	6-4	Forward	Senior/Senior	North Syracuse, N.Y. (Cicero North)
3	Morgan Tuck	6-2	Forward	Senior/Junior	Bolingbrook, Ill. (Bolingbrook)
15	Gabby Williams	5-11	Guard	Sophomore/Sophomore	Sparks, Nev. (Reed)

Head Coach: Geno Auriemma (31st season, West Chester '81) Associate Head Coach: Chris Dailey (31st season, Rutgers '82)

Assistant Coaches: Shea Ralph (eighth season, Connecticut '01), Marisa Moseley (seventh season, Boston University '04)

pro-nuhn-see-A-shuhns

Napheesa Collier (nuh-FEE-suh) Saniya Chong (suh-NIE-uh) Moriah Jefferson (moe-RIE-uh) Briana Pulido - (bree-ON-uh puh-LEE-doh) Breanna Stewart (bree-ANN-uh) Geno Auriemma (or-ee-EHM-uh) Marisa Moseley (muh-RISS-uh MOSE-lee)







10-TIME NATIONAL CHAMPIONS

NINE-STRAIGHT FINAL FOUR TRIPS • 17 FINAL FOURS • 43 CONFERENCE CHAMPIONSHIPS 1995, 2000, 2002, 2003, 2004, 2009, 2010, 2013, 2014, 2015 NATIONAL CHAMPIONS



BRIANA
PULIDO
Sr. · 5-7 · G · #2



MORGAN TUCK Sr. • 6-2 • F • #3



MORIAH JEFFERSON Sr. • 5-7 • G • #4



KIA NURSE So. • 6-0 • G • #11



SANIYA **CHONG** Jr. • 5-8 • G • #12



GABBY WILLIAMSSo. • 5-11 • G • #15



TIERNEY LAWLORJr. • 5-7 • G • #20



COURTNEY EKMARK So. • 6-0 • G • #22



NAPHEESA COLLIER Fr. • 6-1 • G/F • #24



BREANNA STEWART Sr. · 6-4 · F · #30



KATIE LOU SAMUELSON Fr. • 6-3 • G/F • #33



NATALIE BUTLER Jr. • 6-5 • C • #51



GENO AURIEMMA 31st Season







2015-16 UCONN WOMEN'S BASKETBALL 10-TIME NATIONAL CHAMPIONS

NINE-STRAIGHT FINAL FOUR TRIPS • 17 FINAL FOURS • 43 CONFERENCE CHAMPIONSHIPS 1995, 2000, 2002, 2003, 2004, 2009, 2010, 2013, 2014, 2015 NATIONAL CHAMPIONS

INDIVIDUAL PERFORMANCES - UCONN POINTS	INDIVIDUAL PERFORMANCES - OPPONENT POINTS
39 Kerry Bascom (vs. Toledo, 3/16/91)	30Tonya Sampson (North Carolina, 3/26/94)
36 Maya Moore (vs. Notre Dame, 4/3/11)	28Skylar Diggins (Notre Dame, 4/3/11)
35Diana Taurasi (vs. TCU, 3/26/03)	28Natalie Berglin (UW-Green Bay, 3/20/07)
34 Maya Moore (vs. Baylor, 4/4/10)	28 Roneeka Hodges (Florida State, 3/22/05)
32Tina Charles (vs. Vermont, 3/22/09)	27 Tasha Humphrey (Georgia, 3/26/06)
FIELD GOALS MADE	FIELD GOALS MADE
14 (14-30) Maya Moore (vs. Notre Dame, 4/3/11)	11 (11-16) Natalie Berglin (UW-Green Bay, 3/20/07)
14 (14-26) Maya Moore (vs. Baylor, 4/4/10)	11 (11-21) Tonya Sampson (No. Carolina, 3/26/94)
13 (13-20) Kerry Bascom (vs. Toledo, 3/16/91)	11 (11-22) Roneeka Hodges (Florida State, 3/22/05)
13 (13-14)Tina Charles (vs. Vermont, 3/22/09)	
	FIELD GOALS ATTEMPTED
FIELD GOALS ATTEMPTED	25 (6-25)Kim MacMillan (Long Island, 3/17/01)
30 (14-30) Maya Moore (vs. Notre Dame, 4/3/11)	24 (9-24)Angel McCoughtry (Louisville, 4/7/09)
26 (14-26) Maya Moore (vs. Baylor, 4/4/10)	
23 (11-23)Nykesha Sales (vs. Tennessee, 3/29/96)	3-POINT FIELD GOALS MADE
	6 (6-9) Natalie Berglin (UW-Green Bay, 3/20/07)
3-POINT FIELD GOALS MADE	5 (5-12)April Robinson (Duquesne, 3/21/16)
7 Kaleena Mosqueda-Lewis (vs. Dayton, 3/30/15)	5 (5-8)April Brown (Louisiana State, 3/27/00)
6 (6-8) Diana Taurasi (vs. N.C. State, 3/24/01)	
6 (6-13) Ann Strother (vs. Va. Tech, 3/21/06)	3-POINT FIELD GOALS ATTEMPTED
	12 (5-12)April Robinson (Duquesne, 3/21/16)
3-POINT FIELD GOALS ATTEMPTED	12 (3-12) Brittany Chambers (Kansas State, 3/19/12)
13 Maya Moore (vs. Notre Dame, 4/3/11)	
13 Ann Strother (vs. Va. Tech, 3/21/06)	FREE THROWS MADE
12Mel Thomas (vs. UW-Green Bay, 3/20/07)	11 (11-14)LaNeishea Caufield (Oklahoma, 3/25/00)
11 Maya Moore (vs. Florida, 3/24/09)	11 (11-12)Sandora Irvin (TCU, 3/23/03)
11Renee Montgomery (vs. LSU, 3/26/07)	11 (11-12)Candice Wiggins (Stanford, 3/27/05)
11Rita Williams (vs. NC State, 3/23/98)	11 (11-12)Sherill Baker (Georgia, 3/26/06)
11Sue Bird (vs. Notre Dame, 3/30/01)	EDEE TUDOUIC ATTEMPTED
11Diana Taurasi (vs. Notre Dame, 3/30/01)	FREE THROWS ATTEMPTED
11 Diana Taurasi (vs. Texas, 4/6/03)	14 (11-14) LaNeishea Caufield (Oklahoma, 3/25/00)
FREE THROWS MADE	REBOUNDS
12 (12-14)Paige Sauer (vs. George Washington, 3/15/98)	17 Kayla Pedersen (Stanford, 4/6/10)
11 (11-12)Kalana Greene (vs. North Carolina St., 3/24/07)	14 Rhonda Mapp (N.C. State, 3/21/91)
11 (11-13) Barbara Turner (vs. Coppin State, 3/19/06)	
EDEE TUDOWS ATTEMPTED	ASSISTS 10Kelly Greenberg (La Salle, 3/15/89)
FREE THROWS ATTEMPTED 14 Pairs Squar (vs. Searce Weekington, 3/15/00)	10kelly Greetiberg (La Salle, 3/15/69)
14Paige Sauer (vs. George Washington, 3/15/98)	CTEALC
13Barbara Turner (vs. Coppin State, 3/19/06)	STEALS 6Tonya Sampson (North Carolina, 3/26/94)
REBOUNDS	0 (North Carolina, 3/20/74)
19 Tina Charles (vs. Louisville, 4/7/09)	BLOCKS
17Kelly Schumacher (vs. Notre Dame, 3/30/01)	8Allison Bales (Duke, 3/28/06)
16Breanna Stewart (vs. Duguesne, 3/21/16)	6 Sylvia Fowles (LSU, 3/36/07)
16Stefanie Dolson (vs. Notre Dame, 4/8/14)	5Brittney Griner (Baylor, 4/4/10)
16 Barbara Turner (vs. Va. Tech, 3/21/06)	5 Ruth Riley (Notre Dame, 3/30/01)
16 Swin Cash (vs. Long Island, 3/17/01)	3 Ratif Kiley (Notice Dame, 3/30/01)
10 Swift Casif (vs. Long Island, 3/17/01)	UConn Opponents
ASSISTS	116 vs. Hampton, 2000 Points 91 vs. Tennessee, 1997
11 Sue Bird (vs. Old Dominion, 3/23/02)	•
10 Kaleena Mosqueda-Lewis (3/25/14)	58 vs. Lehigh, 1997Rebounds 57 vs. Duke, 2006
Nariah laffaran (2/20/14)	48 vs. Tennessee, 2002
9Moriah Jefferson (3/28/16)	32 vs. Dartmouth, 2005Assists22 vs. Stanford, 1995
9 Diana Taurasi (vs. Pennsylvania, 3/21/04)	21 vs. Oklahoma, 2000 Steals 13 vs. North Carolina, 1994
9Sue Bird (vs. Hampton, 3/17/00)	21 vs. RMU, 2016
9 Jennifer Rizzotti (vs. Tennessee, 3/29/96)	71.0% (44-62) vs. Hampton, 2000 FG% 51.9% (27-52) vs. Notre Dame, 2011
	91.7% (22-24) vs. Prairie View, 2012 FT%94.4% (17-18) vs. Toledo, 1991
STEALS	14 vs. Auburn, 20043FG Made10 vs. UW Green Bay, 2007
9 Nykesha Sales (vs. Lehigh, 3/15/97)	vs. Dayton, 2015
	100% (3-3) vs. Illinois, 1997 3FG% 72.3% (8-11) vs. Notre Dame, 2001
BLOCKS	70.0% (7-10) vs. LSU, 2007
9 Kelly Schumacher (vs. Tennessee, 4/2/00)	72 (101-29) vs. LIU, 2001Margin of Victory 28 (75-47) vs. Vanderbilt, 1992
, , , , , , , , , , , , , , , , , , , ,	UConn's Overall NCAA Tournament Record: 107-17 (.863)







10-TIME NATIONAL CHAMPIONS

NINE-STRAIGHT FINAL FOUR TRIPS • 17 FINAL FOURS • 43 CONFERENCE CHAMPIONSHIPS 1995, 2000, 2002, 2003, 2004, 2009, 2010, 2013, 2014, 2015 NATIONAL CHAMPIONS

1 Vander 1993 2 Louisvi 1994 1 Brown 1 Auburr 1 Southe 1 North (1995 1 Maine 1 Virginia 1 Alaban 1 Virginia Stanford Tennesse 1996 2 Howarr 2 Michiga 2 San Fr 2 Vander Tennesse 1997 3 Lehigh 3 Iowa 3 Illinois 3 Tennes 1998 1 Fairfiel 1 George 1 Arizona 1 N.C. Si 1999 2 St. Fra 2 Xavier	on Solution on Solution on Solution on Figure 1 Solution on Figure 1 Solution on Figure 1 Solution on Solution of Figure 1 Solution on	rst econd econd nal 16 nal Eight nal Four rst econd nal 16 nal Eight nal 16 nal Eight nal 16 nal Eight rst econd nal 16 nal Eight nal Four nampionship rst econd nal 16 nal Eight nal Four nampionship rst econd nal 16 nal Eight nal Four nampionship	Hugh S. Greer, Field House, Storrs, Conn. (March 15) Harry A. Gampel Pavilion, Storrs, Conn. (March 17) Harry A. Gampel Pavilion, Storrs, Conn. (March 16) The Palestra, Philadelphia, Pa. (March 21) The Palestra, Philadelphia, Pa. (March 23) Lakefront Arena, New Orleans, La. (March 30) Harry A. Gampel Pavilion, Storrs, Conn. (March 18) Memorial Coliseum, Nashville, Tenn. (March 21) Harry A. Gampel Pavilion, Storrs, Conn. (March 18) Harry A. Gampel Pavilion, Storrs, Conn. (March 16) Harry A. Gampel Pavilion, Storrs, Conn (March 20) Louis Brown Arena, Piscataway, N.J. (March 24) Louis Brown Arena, Piscataway, N.J. (March 26) Harry A. Gampel Pavilion, Storrs, Conn. (March 16) Harry A. Gampel Pavilion, Storrs, Conn. (March 18) Harry A. Gampel Pavilion, Storrs, Conn. (March 23) Harry A. Gampel Pavilion, Storrs, Conn. (March 25) Target Center, Minneapolis, Minn. (April 1) Target Center, Minneapolis, Minn. (April 2) Harry A. Gampel Pavilion, Storrs, Conn. (March 16) Harry A. Gampel Pavilion, Storrs, Conn. (March 18) Rosemont Horizon, Rosemont, Ill. (March 23) Rosemont Horizon, Rosemont, Ill. (March 25) Charlotte Coliseum, Charlotte, N.C. (March 29)	63-72 L 59-61 L 81-80 W 82-71 W 60-57 W 55-61 L 83-66 W 47-75 L 71-74 L 79-60 W 81-59 W 78-64 W 69-81 L 105-75 W 91-45 W 87-56 W 67-63 W 87-60 W 70-64 W 94-63 W 88-68 W 72-44 W 67-57 W 83-88 (ot) L
1991 1 Toledo 1 NC Sta 1 Clemsco Virginia 1992 1 St. Pet 1 Vander 1993 2 Louisvi 1994 1 Brown 1 Auburr 1 Southe 1 North of 1 Virginia 1 Alaban 1 Virginia Stanford Tennesse 1996 2 Howard 2 Michiga 2 San Fra 2 Vander Tennesse 1997 3 Lehigh 3 Iowa 3 Illinois 3 Tennes 1998 1 Fairfiel 1 George 1 Arizona 1 N.C. St 1999 2 St. Fra 2 Xavier	ter's (N.J.) fiter's (N.J.) fiter's (N.J.) fille fille	econd nal 16 nal Eight nal Four rst econd rst rst econd nal 16 nal Eight nal Eight nal Four nal Four nampionship rst econd nal 16 nal Eight nal Four nampionship	Harry A. Gampel Pavilion, Storrs, Conn. (March 16) The Palestra, Philadelphia, Pa. (March 21) The Palestra, Philadelphia, Pa. (March 23) Lakefront Arena, New Orleans, La. (March 30) Harry A. Gampel Pavilion, Storrs, Conn. (March 18) Memorial Coliseum, Nashville, Tenn. (March 21) Harry A. Gampel Pavilion, Storrs, Conn. (March 18) Harry A. Gampel Pavilion, Storrs, Conn. (March 16) Harry A. Gampel Pavilion, Storrs, Conn. (March 20) Louis Brown Arena, Piscataway, N.J. (March 24) Louis Brown Arena, Piscataway, N.J. (March 26) Harry A. Gampel Pavilion, Storrs, Conn. (March 16) Harry A. Gampel Pavilion, Storrs, Conn. (March 18) Harry A. Gampel Pavilion, Storrs, Conn. (March 23) Harry A. Gampel Pavilion, Storrs, Conn. (March 25) Target Center, Minneapolis, Minn. (April 1) Target Center, Minneapolis, Minn. (April 2) Harry A. Gampel Pavilion, Storrs, Conn. (March 16) Harry A. Gampel Pavilion, Storrs, Conn. (March 18) Rosemont Horizon, Rosemont, Ill. (March 23) Rosemont Horizon, Rosemont, Ill. (March 25)	81-80 W 82-71 W 60-57 W 55-61 L 83-66 W 47-75 L 71-74 L 79-60 W 81-59 W 78-64 W 69-81 L 105-75 W 91-45 W 87-56 W 67-63 W 87-60 W 70-64 W
1 NC Sta 1 Clemsor Virginia 1992	ate on Fi on Fi fon Fi ter's (N.J.) Fi rrbilt So rrbilt Fi n Si ern Miss Fi Carolina Fi ia Tech Si ia Tech Si ia Fi dee Cl rd Fi gan State So rancisc Fi rrbilt Fi ee Fi n Fi So	nal 16 nal Eight nal Four rst econd rst rst econd nal 16 nal Eight rst econd nal 16 nal Eight nal Four nampionship rst econd nal 16 nal Four nampionship rst econd nal 16 nal Four nampionship	The Palestra, Philadelphia, Pa. (March 21) The Palestra, Philadelphia, Pa. (March 23) Lakefront Arena, New Orleans, La. (March 30) Harry A. Gampel Pavilion, Storrs, Conn. (March 18) Memorial Coliseum, Nashville, Tenn. (March 21) Harry A. Gampel Pavilion, Storrs, Conn. (March 18) Harry A. Gampel Pavilion, Storrs, Conn. (March 16) Harry A. Gampel Pavilion, Storrs, Conn (March 20) Louis Brown Arena, Piscataway, N.J. (March 24) Louis Brown Arena, Piscataway, N.J. (March 26) Harry A. Gampel Pavilion, Storrs, Conn. (March 16) Harry A. Gampel Pavilion, Storrs, Conn. (March 18) Harry A. Gampel Pavilion, Storrs, Conn. (March 23) Harry A. Gampel Pavilion, Storrs, Conn. (March 25) Target Center, Minneapolis, Minn. (April 1) Target Center, Minneapolis, Minn. (April 2) Harry A. Gampel Pavilion, Storrs, Conn. (March 16) Harry A. Gampel Pavilion, Storrs, Conn. (March 18) Rosemont Horizon, Rosemont, Ill. (March 23) Rosemont Horizon, Rosemont, Ill. (March 25)	82-71 W 60-57 W 55-61 L 83-66 W 47-75 L 71-74 L 79-60 W 81-59 W 78-64 W 69-81 L 105-75 W 91-45 W 87-56 W 67-63 W 87-60 W 70-64 W 94-63 W 88-68 W 72-44 W 67-57 W
1 Clemsor Virginia 1992	ter's (N.J.) fi fi fi ter's (N.J.) fi rbilt So fi	nal Eight nal Four rst econd rst rst rst econd nal 16 nal Eight nal Eight nal Four nampionship rst econd nal 16 nal Four nample Eight nal Four nampionship	The Palestra, Philadelphia, Pa. (March 23) Lakefront Arena, New Orleans, La. (March 30) Harry A. Gampel Pavilion, Storrs, Conn. (March 18) Memorial Coliseum, Nashville, Tenn. (March 21) Harry A. Gampel Pavilion, Storrs, Conn. (March 18) Harry A. Gampel Pavilion, Storrs, Conn. (March 16) Harry A. Gampel Pavilion, Storrs, Conn (March 20) Louis Brown Arena, Piscataway, N.J. (March 24) Louis Brown Arena, Piscataway, N.J. (March 26) Harry A. Gampel Pavilion, Storrs, Conn. (March 16) Harry A. Gampel Pavilion, Storrs, Conn. (March 18) Harry A. Gampel Pavilion, Storrs, Conn. (March 23) Harry A. Gampel Pavilion, Storrs, Conn. (March 25) Target Center, Minneapolis, Minn. (April 1) Target Center, Minneapolis, Minn. (April 2) Harry A. Gampel Pavilion, Storrs, Conn. (March 16) Harry A. Gampel Pavilion, Storrs, Conn. (March 18) Rosemont Horizon, Rosemont, Ill. (March 23) Rosemont Horizon, Rosemont, Ill. (March 25)	60-57 W 55-61 L 83-66 W 47-75 L 71-74 L 79-60 W 81-59 W 78-64 W 69-81 L 105-75 W 91-45 W 87-56 W 67-63 W 87-60 W 70-64 W 94-63 W 88-68 W 72-44 W 67-57 W
Virginia	ter's (N.J.) ter's (N.J.) ribilt fin ribilt fin Fin Sin Fin Sort Carolina Fin Fin Fin Fin Fin Fin Fin	nal Four rst econd rst rst econd nal 16 nal Eight nal Four nampionship rst econd nal 16 nal Four nampionship	Lakefront Arena, New Orleans, La. (March 30) Harry A. Gampel Pavilion, Storrs, Conn. (March 18) Memorial Coliseum, Nashville, Tenn. (March 21) Harry A. Gampel Pavilion, Storrs, Conn. (March 18) Harry A. Gampel Pavilion, Storrs, Conn. (March 16) Harry A. Gampel Pavilion, Storrs, Conn (March 20) Louis Brown Arena, Piscataway, N.J. (March 24) Louis Brown Arena, Piscataway, N.J. (March 26) Harry A. Gampel Pavilion, Storrs, Conn. (March 16) Harry A. Gampel Pavilion, Storrs, Conn. (March 18) Harry A. Gampel Pavilion, Storrs, Conn. (March 23) Harry A. Gampel Pavilion, Storrs, Conn. (March 25) Target Center, Minneapolis, Minn. (April 1) Target Center, Minneapolis, Minn. (April 2) Harry A. Gampel Pavilion, Storrs, Conn. (March 16) Harry A. Gampel Pavilion, Storrs, Conn. (March 18) Rosemont Horizon, Rosemont, Ill. (March 23) Rosemont Horizon, Rosemont, Ill. (March 25)	55-61 L 83-66 W 47-75 L 71-74 L 79-60 W 81-59 W 78-64 W 69-81 L 105-75 W 91-45 W 87-56 W 67-63 W 87-60 W 70-64 W 94-63 W 88-68 W 72-44 W 67-57 W
1992	ter's (N.J.) Firbilt Sirbilt Sirbilt Fille Fill Fille Fill Fille Fill Fill F	rst econd rst rst econd nal 16 nal Eight rst econd nal 16 nal Eight nal Four nampionship rst econd nal 16 nal Eight nal Four nampionship	Harry A. Gampel Pavilion, Storrs, Conn. (March 18) Memorial Coliseum, Nashville, Tenn. (March 21) Harry A. Gampel Pavilion, Storrs, Conn. (March 18) Harry A. Gampel Pavilion, Storrs, Conn. (March 16) Harry A. Gampel Pavilion, Storrs, Conn. (March 20) Louis Brown Arena, Piscataway, N.J. (March 24) Louis Brown Arena, Piscataway, N.J. (March 26) Harry A. Gampel Pavilion, Storrs, Conn. (March 16) Harry A. Gampel Pavilion, Storrs, Conn. (March 18) Harry A. Gampel Pavilion, Storrs, Conn. (March 23) Harry A. Gampel Pavilion, Storrs, Conn. (March 25) Target Center, Minneapolis, Minn. (April 1) Target Center, Minneapolis, Minn. (April 2) Harry A. Gampel Pavilion, Storrs, Conn. (March 16) Harry A. Gampel Pavilion, Storrs, Conn. (March 18) Rosemont Horizon, Rosemont, Ill. (March 23) Rosemont Horizon, Rosemont, Ill. (March 25)	83-66 W 47-75 L 71-74 L 79-60 W 81-59 W 78-64 W 69-81 L 105-75 W 91-45 W 87-56 W 67-63 W 87-60 W 70-64 W 94-63 W 88-68 W 72-44 W 67-57 W
1 Vander 1993 2 Louisvi 1994 1 Brown 1 Auburr 1 Souther 1 North (1) 1995 1 Maine 1 Virginia 1 Alaban 1 Virginia Stanford Tennesse 1996 2 Howarr 2 Michiga 2 San Fr 2 Vander Tennesse 1997 3 Lehigh 3 Iowa 3 Illinois 3 Tennes 1998 1 Fairfiel 1 George 1 Arizona 1 N.C. Si 1999 2 St. Fra 2 Xavier	rille Fi rille Fi n Fi n Sc ern Miss Fi Carolina Fi ia Tech Sc ma Fi ia Fi d Fi gan State Sc rancisc Fi rancisc Fi ribilt Fi ee Fi Sc Sc Sc Sc Sc Sc Sc Sc Sc S	rst rst econd nal 16 nal Eight rst econd nal 16 nal Eight rst econd nal 16 nal Eight nampionship rst econd nal 16 nampionship rst econd nal 16 nal Eight nampionship	Memorial Coliseum, Nashville, Tenn. (March 21) Harry A. Gampel Pavilion, Storrs, Conn. (March 18) Harry A. Gampel Pavilion, Storrs, Conn. (March 16) Harry A. Gampel Pavilion, Storrs, Conn (March 20) Louis Brown Arena, Piscataway, N.J. (March 24) Louis Brown Arena, Piscataway, N.J. (March 26) Harry A. Gampel Pavilion, Storrs, Conn. (March 16) Harry A. Gampel Pavilion, Storrs, Conn. (March 18) Harry A. Gampel Pavilion, Storrs, Conn. (March 23) Harry A. Gampel Pavilion, Storrs, Conn. (March 25) Target Center, Minneapolis, Minn. (April 1) Target Center, Minneapolis, Minn. (April 2) Harry A. Gampel Pavilion, Storrs, Conn. (March 16) Harry A. Gampel Pavilion, Storrs, Conn. (March 18) Rosemont Horizon, Rosemont, Ill. (March 23) Rosemont Horizon, Rosemont, Ill. (March 25)	47-75 L 71-74 L 79-60 W 81-59 W 78-64 W 69-81 L 105-75 W 91-45 W 87-56 W 67-63 W 87-60 W 70-64 W 94-63 W 88-68 W 72-44 W 67-57 W
1993 2 Louisvi 1994 1 Brown 1 Auburr 1 Southe 1 North (1995 1 Maine 1 Virginia 1 Alaban 1 Virginia Stanford Tennesse 1996 2 Howard 2 Michiga 2 San Fra 2 Vander Tennesse 1997 3 Lehigh 3 Iowa 3 Illinois 3 Tennes 1998 1 Fairfiel 1 George 1 Arizona 1 N.C. Si 1999 2 St. Fra 2 Xavier	rille Fi n Si n Si ern Miss Fi Carolina Fi ia Tech Si ia Tech Si ia Fi dee Cl rd Fi gan State Si rancisc Fi ribilt Fi ee Fi n Fi Si	rst rst econd nal 16 nal Eight rst econd nal 16 nal Eight nal Four nampionship rst econd nal 16 nal Four nampionship	Harry A. Gampel Pavilion, Storrs, Conn. (March 18) Harry A. Gampel Pavilion, Storrs, Conn. (March 16) Harry A. Gampel Pavilion, Storrs, Conn (March 20) Louis Brown Arena, Piscataway, N.J. (March 24) Louis Brown Arena, Piscataway, N.J. (March 26) Harry A. Gampel Pavilion, Storrs, Conn. (March 16) Harry A. Gampel Pavilion, Storrs, Conn. (March 18) Harry A. Gampel Pavilion, Storrs, Conn. (March 23) Harry A. Gampel Pavilion, Storrs, Conn. (March 25) Target Center, Minneapolis, Minn. (April 1) Target Center, Minneapolis, Minn. (April 2) Harry A. Gampel Pavilion, Storrs, Conn. (March 16) Harry A. Gampel Pavilion, Storrs, Conn. (March 18) Rosemont Horizon, Rosemont, Ill. (March 23) Rosemont Horizon, Rosemont, Ill. (March 25)	71-74 L 79-60 W 81-59 W 78-64 W 69-81 L 105-75 W 91-45 W 87-56 W 67-63 W 87-60 W 70-64 W 94-63 W 88-68 W 72-44 W 67-57 W
1994	n Fin Screen Miss Fin Scarolina Fin Fin Scarolina Fin Fin Scarolina Fin	rst econd nal 16 nal Eight rst econd nal 16 nal Eight nal Four nampionship rst econd nal 16 nal Eight nal Four	Harry A. Gampel Pavilion, Storrs, Conn. (March 16) Harry A. Gampel Pavilion, Storrs, Conn (March 20) Louis Brown Arena, Piscataway, N.J. (March 24) Louis Brown Arena, Piscataway, N.J. (March 26) Harry A. Gampel Pavilion, Storrs, Conn. (March 16) Harry A. Gampel Pavilion, Storrs, Conn. (March 18) Harry A. Gampel Pavilion, Storrs, Conn. (March 23) Harry A. Gampel Pavilion, Storrs, Conn. (March 25) Target Center, Minneapolis, Minn. (April 1) Target Center, Minneapolis, Minn. (April 2) Harry A. Gampel Pavilion, Storrs, Conn. (March 16) Harry A. Gampel Pavilion, Storrs, Conn. (March 18) Rosemont Horizon, Rosemont, Ill. (March 23) Rosemont Horizon, Rosemont, Ill (March 25)	79-60 W 81-59 W 78-64 W 69-81 L 105-75 W 91-45 W 87-56 W 67-63 W 87-60 W 70-64 W 94-63 W 88-68 W 72-44 W 67-57 W
1 Auburr 1 Southe 1 North (1 1995	n Sign State Sign Sign Sign Sign Sign Sign Sign Sign	econd nal 16 nal Eight rst econd nal 16 nal Eight nal Four nampionship rst econd nal 16 nal Eight nal Four nampionship	Harry A. Gampel Pavilion, Storrs, Conn (March 20) Louis Brown Arena, Piscataway, N.J. (March 24) Louis Brown Arena, Piscataway, N.J. (March 26) Harry A. Gampel Pavilion, Storrs, Conn. (March 16) Harry A. Gampel Pavilion, Storrs, Conn. (March 18) Harry A. Gampel Pavilion, Storrs, Conn. (March 23) Harry A. Gampel Pavilion, Storrs, Conn. (March 25) Target Center, Minneapolis, Minn. (April 1) Target Center, Minneapolis, Minn. (April 2) Harry A. Gampel Pavilion, Storrs, Conn. (March 16) Harry A. Gampel Pavilion, Storrs, Conn. (March 18) Rosemont Horizon, Rosemont, Ill. (March 23) Rosemont Horizon, Rosemont, Ill. (March 25)	81-59 W 78-64 W 69-81 L 105-75 W 91-45 W 87-56 W 67-63 W 87-60 W 70-64 W 94-63 W 88-68 W 72-44 W 67-57 W
1 Souther 1 North of 1 North of 1 North of 1 North of 1 Virginia 1 Alaban 1 Virginia Stanford Tennesse 1996 2 Howard 2 Michiga 2 San Fra 2 Vander Tennesse 1997 3 Lehigh 3 Iowa 3 Illinois 3 Tennes 1998 1 Fairfiel 1 George 1 Arizona 1 N.C. St	ern Miss Fi Carolina Fi ia Tech Si ma Fi ia Fi dee Cl rd Fi gan State Si rancisc Fi ribilt Fi ee Fi Si Si	nal 16 nal Eight rst eccond nal 16 nal Eight nal Four nampionship rst eccond nal 16 nal 16 nal Eight nal Four	Louis Brown Arena, Piscataway, N.J. (March 24) Louis Brown Arena, Piscataway, N.J. (March 26) Harry A. Gampel Pavilion, Storrs, Conn. (March 16) Harry A. Gampel Pavilion, Storrs, Conn. (March 18) Harry A. Gampel Pavilion, Storrs, Conn. (March 23) Harry A. Gampel Pavilion, Storrs, Conn. (March 25) Target Center, Minneapolis, Minn. (April 1) Target Center, Minneapolis, Minn. (April 2) Harry A. Gampel Pavilion, Storrs, Conn. (March 16) Harry A. Gampel Pavilion, Storrs, Conn. (March 18) Rosemont Horizon, Rosemont, Ill. (March 23) Rosemont Horizon, Rosemont, Ill (March 25)	78-64 W 69-81 L 105-75 W 91-45 W 87-56 W 67-63 W 87-60 W 70-64 W 94-63 W 88-68 W 72-44 W 67-57 W
1 North of 1995 1 Maine 1 Virginia 1 Alaban 1 Virginia Stanford Tennesse 1996 2 Howard 2 Michiga 2 San Fra 2 Vander Tennesse 1997 3 Lehigh 3 Iowa 3 Illinois 3 Tennes 1998 1 Fairfiel 1 George 1 Arizona 1 N.C. St	Carolina Fi ia Tech Si ia Tech Si ia Fi ia Fi ee Ci rd Fi jan State Si rancisc Fi rbilt Fi ee Fi Si	nal Eight rst econd nal 16 nal Eight nal Four nampionship rst econd nal 16 nal 16 nal Eight nal Four	Louis Brown Arena, Piscataway, N.J. (March 26) Harry A. Gampel Pavilion, Storrs, Conn. (March 16) Harry A. Gampel Pavilion, Storrs, Conn. (March 18) Harry A. Gampel Pavilion, Storrs, Conn. (March 23) Harry A. Gampel Pavilion, Storrs, Conn. (March 25) Target Center, Minneapolis, Minn. (April 1) Target Center, Minneapolis, Minn. (April 2) Harry A. Gampel Pavilion, Storrs, Conn. (March 16) Harry A. Gampel Pavilion, Storrs, Conn. (March 18) Rosemont Horizon, Rosemont, Ill. (March 23) Rosemont Horizon, Rosemont, Ill (March 25)	69-81 L 105-75 W 91-45 W 87-56 W 67-63 W 87-60 W 70-64 W 94-63 W 88-68 W 72-44 W 67-57 W
1995 1 Maine 1 Virginia 1 Alaban 1 Virginia 1 Alaban 1 Virginia Stanford Tennesse 1996 2 Howarn 2 Michiga 2 San Fra 2 Vander Tennesse 1997 3 Lehigh 3 Iowa 3 Illinois 3 Tennes 1998 1 Fairfiel 1 George 1 Arizona 1 N.C. St 1999 2 St. Fra 2 Xavier	ia Tech Sima Fila Fila Fila Fila Fila Fila Fila Fil	rst econd nal 16 nal Eight nal Four nampionship rst econd nal 16 nal Eight nal Four	Harry A. Gampel Pavilion, Storrs, Conn. (March 16) Harry A. Gampel Pavilion, Storrs, Conn. (March 18) Harry A. Gampel Pavilion, Storrs, Conn. (March 23) Harry A. Gampel Pavilion, Storrs, Conn. (March 25) Target Center, Minneapolis, Minn. (April 1) Target Center, Minneapolis, Minn. (April 2) Harry A. Gampel Pavilion, Storrs, Conn. (March 16) Harry A. Gampel Pavilion, Storrs, Conn. (March 18) Rosemont Horizon, Rosemont, Ill. (March 23) Rosemont Horizon, Rosemont, Ill (March 25)	105-75 W 91-45 W 87-56 W 67-63 W 87-60 W 70-64 W 94-63 W 88-68 W 72-44 W 67-57 W
1 Virginia 1 Alabam 1 Virginia Stanford Tennesse 1996 2 Howard 2 Michiga 2 San Fra 2 Vander Tennesse 1997 3 Lehigh 3 Iowa 3 Illinois 3 Tennes 1998 1 Fairfiel 1 George 1 Arizona 1 N.C. St 1999 2 St. Fra 2 Xavier	ia Tech Si Si Tech Si Ma Fi Ma	econd nal 16 nal Eight nal Four nampionship rst econd nal 16 nal Eight nal Four	Harry A. Gampel Pavilion, Storrs, Conn. (March 18) Harry A. Gampel Pavilion, Storrs, Conn. (March 23) Harry A. Gampel Pavilion, Storrs, Conn. (March 25) Target Center, Minneapolis, Minn. (April 1) Target Center, Minneapolis, Minn. (April 2) Harry A. Gampel Pavilion, Storrs, Conn. (March 16) Harry A. Gampel Pavilion, Storrs, Conn. (March 18) Rosemont Horizon, Rosemont, Ill. (March 23) Rosemont Horizon, Rosemont, Ill (March 25)	91-45 W 87-56 W 67-63 W 87-60 W 70-64 W 94-63 W 88-68 W 72-44 W 67-57 W
1 Alaban 1 Virginia Stanford Tennesse 1996 2 Howarn 2 Michiga 2 San Fr. 2 Vander Tennesse 1997 3 Lehigh 3 Iowa 3 Illinois 3 Tenness 1998 1 Fairfiel 1 George 1 Arizona 1 N.C. St 1999 2 St. Fra 2 Xavier	ma Fi ia Fi d Fi eee Cl rd Fi gan State Si rancisc Fi ribilt Fi ee Fi Si	nal 16 nal Eight nal Four nampionship rst econd nal 16 nal Eight nal Four	Harry A. Gampel Pavilion, Storrs, Conn. (March 23) Harry A. Gampel Pavilion, Storrs, Conn. (March 25) Target Center, Minneapolis, Minn. (April 1) Target Center, Minneapolis, Minn. (April 2) Harry A. Gampel Pavilion, Storrs, Conn. (March 16) Harry A. Gampel Pavilion, Storrs, Conn. (March 18) Rosemont Horizon, Rosemont, Ill. (March 23) Rosemont Horizon, Rosemont, Ill (March 25)	87-56 W 67-63 W 87-60 W 70-64 W 94-63 W 88-68 W 72-44 W 67-57 W
1 Virginia Stanford Tennesse 1996 2 Howard 2 Michiga 2 San Fra 2 Vander Tennesse 1997 3 Lehigh 3 Iowa 3 Illinois 3 Tenness 1998 1 Fairfiel 1 George 1 Arizona 1 N.C. St 1999 2 St. Fra 2 Xavier	ia Fi I Fi ee Cl rd Fi Jan State Si rancisc Fi ribilt Fi ee Fi Si	nal Eight nal Four nampionship rst econd nal 16 nal Eight nal Four	Harry A. Gampel Pavilion, Storrs, Conn. (March 25) Target Center, Minneapolis, Minn. (April 1) Target Center, Minneapolis, Minn. (April 2) Harry A. Gampel Pavilion, Storrs, Conn. (March 16) Harry A. Gampel Pavilion, Storrs, Conn. (March 18) Rosemont Horizon, Rosemont, Ill. (March 23) Rosemont Horizon, Rosemont, Ill (March 25)	67-63 W 87-60 W 70-64 W 94-63 W 88-68 W 72-44 W 67-57 W
Stanford Tennesse 1996 2 Howard 2 Michige 2 San Fra 2 Vander Tennesse 1997 3 Lehigh 3 Iowa 3 Illinois 3 Tennes 1998 1 Fairfiel 1 George 1 Arizona 1 N.C. St 1999 2 St. Fra 2 Xavier	ee Cl rd Fi pan State Sc rancisc Fi rbilt Fi ee Fi Sc Sc	nal Four nampionship rst econd nal 16 nal Eight nal Four	Target Center, Minneapolis, Minn. (April 1) Target Center, Minneapolis, Minn. (April 2) Harry A. Gampel Pavilion, Storrs, Conn. (March 16) Harry A. Gampel Pavilion, Storrs, Conn. (March 18) Rosemont Horizon, Rosemont, Ill. (March 23) Rosemont Horizon, Rosemont, Ill (March 25)	87-60 W 70-64 W 94-63 W 88-68 W 72-44 W 67-57 W
Tennesse 1996 2 Howard 2 Michiga 2 San Fra 2 Vander Tennesse 1997 3 Lehigh 3 Iowa 3 Illinois 3 Tennes 1998 1 Fairfiel 1 George 1 Arizona 1 N.C. St 1999 2 St. Fra 2 Xavier	rd Fi pan State Sc rancisc Fi rbilt Fi ee Fi	nampionship rst econd nal 16 nal Eight nal Four	Target Center, Minneapolis, Minn. (April 2) Harry A. Gampel Pavilion, Storrs, Conn. (March 16) Harry A. Gampel Pavilion, Storrs, Conn. (March 18) Rosemont Horizon, Rosemont, Ill. (March 23) Rosemont Horizon, Rosemont, Ill (March 25)	70-64 W 94-63 W 88-68 W 72-44 W 67-57 W
1996 2 Howard 2 Michigs 2 San Fri 2 Vander Tennesse 1997 3 Lehigh 3 lowa 3 Illinois 3 Tennes 1998 1 Fairfiel 1 George 1 Arizona 1 N.C. St 1999 2 St. Fra 2 Xavier	rd Fi yan State Sc rancisc Fi rbilt Fi ee Fi	rst econd nal 16 nal Eight nal Four	Harry A. Gampel Pavilion, Storrs, Conn. (March 16) Harry A. Gampel Pavilion, Storrs, Conn. (March 18) Rosemont Horizon, Rosemont, Ill. (March 23) Rosemont Horizon, Rosemont, Ill (March 25)	94-63 W 88-68 W 72-44 W 67-57 W
2 Michiga 2 San Fra 2 Vander Tennesse 1997 3 Lehigh 3 Iowa 3 Illinois 3 Tennes 1998 1 Fairfiel 1 George 1 Arizona 1 N.C. St 1999 2 St. Fra 2 Xavier	yan State Si rancisc Fi rrbilt Fi ee Fi n Fi	econd nal 16 nal Eight nal Four	Harry A. Gampel Pavilion, Storrs, Conn. (March 18) Rosemont Horizon, Rosemont, III. (March 23) Rosemont Horizon, Rosemont, III (March 25)	88-68 W 72-44 W 67-57 W
2 San Fra 2 Vander Tennesse 1997 3 Lehigh 3 Iowa 3 Illinois 3 Tennes 1998 1 Fairfiel 1 George 1 Arizona 1 N.C. St 1999 2 St. Fra 2 Xavier	rancisc Fi rbilt Fi ee Fi	nal 16 nal Eight nal Four	Rosemont Horizon, Rosemont, III. (March 23) Rosemont Horizon, Rosemont, III (March 25)	72-44 W 67-57 W
2 Vander Tennesse 1997 3 Lehigh 3 Iowa 3 Illinois 3 Tennes 1998 1 Fairfiel 1 George 1 Arizona 1 N.C. St 1999 2 St. Fra 2 Xavier	rbilt Fi ee Fi T Fi Si	nal Eight nal Four	Rosemont Horizon, Rosemont, III (March 25)	67-57 W
Tennesse 1997 3 Lehigh 3 Iowa 3 Illinois 3 Tennes 1998 1 Fairfiel 1 George 1 Arizona 1 N.C. St 1999 2 St. Fra 2 Xavier	ee Fi	nal Four		
1997 3 Lehigh 3 lowa 3 Illinois 3 Tennes 1998 1 Fairfiel 1 George 1 Arizona 1 N.C. St 1999 2 St. Fra 2 Xavier	n Fi Si		Charlotte Coliseum, Charlotte, N.C. (March 29)	83-88 (ot) L
3 Iowa 3 Illinois 3 Tennes 1998 1 Fairfiel 1 George 1 Arizona 1 N.C. St 1999 2 St. Fra 2 Xavier	Se	rst		
3 Illinois 3 Tennes 1998 1 Fairfiel 1 George 1 Arizona 1 N.C. St 1999 2 St. Fra 2 Xavier			Harry A. Gampel Pavilion, Storrs, Conn. (March 15)	103-35 W
3 Tennes 1998		econd	Harry A. Gampel Pavilion, Storrs, Conn. (March 17)	72-53 W
1998	s Fi	nal 16	Carver-Hawkeye Arena, Iowa City, Iowa (March 22)	78-73 W
1 George 1 Arizona 1 N.C. St 1999 2 St. Fra 2 Xavier	ssee Fi	nal Eight	Carver-Hawkeye Arena, Iowa City, Iowa (March 24)	81-91 L
1 Arizona 1 N.C. St 1999 2 St. Fra 2 Xavier	ld Fi	rst	Harry A. Gampel Pavilion, Storrs, Conn. (March 13)	93-52 W
1 N.C. St 1999 2 St. Fra 2 Xavier	e Washington Se	econd	Harry A. Gampel Pavilion, Storrs, Conn (March 15)	75-67 W
1999 2 St. Fra 2 Xavier	a Fi	nal 16	University of Dayton Arena, Dayton, Ohio (March 21)	74-57 W
2 Xavier	itate Fi	nal Eight	University of Dayton Arena, Dayton, Ohio (March 23)	52-60 L
	ancis (Pa.) Fi	rst	Harry A. Gampel Pavilion, Storrs, Conn. (March 12)	97-46 W
2 loves C		econd	Harry A. Gampel Pavilion, Storrs, Conn. (March 14)	86-84 W
2 10Wa 3	State Fi	nal 16	Shoemaker Center, Cincinnati, Ohio (March 20)	58-64 L
2000 1 Hampt	ton Fi	rst	Harry A. Gampel Pavilion, Storrs, Conn. (March 17)	116-45 W
1 Clemso	on Se	econd	Harry A. Gampel Pavilion, Storrs, Conn. (March 19)	83-45 W
1 Oklaho	oma Fi	nal 16	ALLTEL Pavilion, Richmond, Va. (March 25)	102-80 W
1 LSU		nal Eight	ALLTEL Pavilion, Richmond, Va. (March 27)	86-71 W
Penn Sta		nal Four	First Union Center, Philadelphia, Pa. (March 31)	89-67 W
Tennesse	ee Cl	nampionship	First Union Center, Philadelphia, Pa. (April 2)	71-52 W
2001 1 Long Is		rst	Harry A. Gampel Pavilion, Storrs, Conn. (March 17)	101-29 W
1 Colorad		econd	Harry A. Gampel Pavilion, Storrs, Conn. (March 19)	89-44 W
1 NC Sta		nal 16	Mellon Arena, Pittsburgh, Pa. (March 24)	72-58 W
1 LaTech		nal Eight	Mellon Arena, Pittsburgh, Pa. (March 26)	67-48 W
Notre Da	ame Fi	nal Four	Savvis Center, St. Louis, Mo. (March 30)	75-90 L
		rst	Harry A. Gampel Pavilion, Storrs, Conn. (March 16)	86-37 W
2 Iowa		econd	Harry A. Gampel Pavilion, Storrs, Conn. (March 18)	86-48 W
2 Penn S		nal 16	U.S. Cellular Arena, Milwaukee, Wis. (March 23)	82-64 W
2 Old Do		nal Eight	U.S. Cellular Arena, Milwaukee, Wis. (March 25)	85-64 W
Tennesse Oklahom		nal Four nampionship	Alamodome, San Antonio, Texas (March 29) Alamodome, San Antonio, Texas (March 31)	79-56 W 82-70 W
		· · ·		
2003 1 Boston 1 TCU		rst econd	Harry A. Gampel Pavilion, Storrs, Conn. (March 23) Harry A. Gampel Pavilion, Storrs, Conn. (March 25)	91-44 W 81-66 W
	,	nal 16	University of Dayton Arena, Dayton, Ohio (March 30)	70-49 W
1 Purdue	So	riui IU	University of Dayton Arena, Dayton, Ohio (March 30)	70-49 W 73-64 W
Texas	Son College Fi	nal Fight		71-69 W
Tennesse	Son College Fi e Fi	nal Eight nal Four	Georgia Dome, Atlanta, Ga. (April 6)	73-68 W







2015-16 UCONN WOMEN'S BASKETBALL 10-TIME NATIONAL CHAMPIONS

NINE-STRAIGHT FINAL FOUR TRIPS • 17 FINAL FOURS • 43 CONFERENCE CHAMPIONSHIPS 1995, 2000, 2002, 2003, 2004, 2009, 2010, 2013, 2014, 2015 NATIONAL CHAMPIONS

The Arena at Harbor Yard, Bridgeport, Conn. (March 21) The Arena at Harbor Yard, Bridgeport, Conn. (March 23) Hartford Civic Center, Hartford, Conn. (March 27) Hartford Civic Center, Hartford Conn. (March 29) New Orleans Sports Arena, New Orleans, La. (April 4) New Orleans Sports Arena, New Orleans, La. (April 6) Harry A. Gampel Pavilion, Storrs, Conn. (March 20) Harry A. Gampel Pavilion, Storrs, Conn. (March 22) Municipal Auditorium, Kansas City. Mo. (March 27) Bryce Jordan Center, State College, Pa. (March 19) Bryce Jordan Center, State College, Pa. (March 21) The Arena at Harbor Yard, Bridgeport, Conn. (March 26) The Arena at Harbor Yard, Bridgeport, Conn. (March 28) Hartford Civic Center (Hartford, Conn.) (March 18) Hartford Civic Center (Hartford, Conn.) (March 20) Save Mart Center (Fresno, Calif.) (March 24) Save Mart Center (Fresno, Calif.) (March 26) The Arena at Harbor Yard (Bridgeport, Conn.) (March 23) The Arena at Harbor Yard (Bridgeport, Conn.) (March 24) Greensboro Coliseum (Greensboro, N.C.) (March 30) Greensboro Coliseum (Greensboro, N.C.) (March 30) Greensboro Coliseum (Greensboro, N.C.) (March 22) Harry A. Gampel Pavilion, Storrs, Conn. (March 22) Harry A. Gampel Pavilion, Storrs, Conn. (March 24) Sovereign Bank Arena, Trenton, N.J. (March 29) Sovereign Bank Arena, Trenton, N.J. (March 31) Scottrade Center, St. Louis, Mo. (April 5) Scottrade Center, St. Louis, Mo. (April 7) Ted Constant Convocation Center, Norfolk, Va. (March 23) University of Dayton Arena, Dayton, Ohio (March 28) University of Dayton Arena, Dayton, Ohio (March 28) University of Dayton Arena, Dayton, Ohio (March 28) University of Dayton Arena, Dayton, Ohio (March 30) Alamodome, San Antonio, Texas (April 4) Alamodome, San Antonio, Texas (April 6)	91-55 W 79-53 W 63-55 W 66-49 W 67-58 W 70-61 W 95-47 W 70-52 W 59-76 L 77-54 W 79-56 W 77-75 W 61-63 (ot) L 82-33 W 94-70 W 78-71 W 50-73 L 89-47 W 89-55 W 78-63 W 66-56 W 73-82 L 104-65 W 87-59 W 77-53 W 83-64 W 83-64 W 95-39 W 90-36 W 74-36 W 90-50 W 70-50 W
Hartford Civic Center, Hartford, Conn. (March 27) Hartford Civic Center, Hartford Conn. (March 29) New Orleans Sports Arena, New Orleans, La. (April 4) New Orleans Sports Arena, New Orleans, La. (April 4) New Orleans Sports Arena, New Orleans, La. (April 6) Harry A. Gampel Pavilion, Storrs, Conn. (March 20) Harry A. Gampel Pavilion, Storrs, Conn. (March 22) Municipal Auditorium, Kansas City. Mo. (March 27) Bryce Jordan Center, State College, Pa. (March 19) Bryce Jordan Center, State College, Pa. (March 21) The Arena at Harbor Yard, Bridgeport, Conn. (March 26) The Arena at Harbor Yard, Bridgeport, Conn. (March 28) Hartford Civic Center (Hartford, Conn.) (March 20) Save Mart Center (Fresno, Calif.) (March 24) Save Mart Center (Fresno, Calif.) (March 26) The Arena at Harbor Yard (Bridgeport, Conn.) (March 23) The Arena at Harbor Yard (Bridgeport, Conn.) (March 24) Greensboro Coliseum (Greensboro, N.C.) (March 30) Greensboro Coliseum (Greensboro, N.C.) (April 1) St. Pete Times Forum (Tampa, Fla.) (April 6) Harry A. Gampel Pavilion, Storrs, Conn. (March 24) Sovereign Bank Arena, Trenton, N.J. (March 29) Sovereign Bank Arena, Trenton, N.J. (March 31) Scottrade Center, St. Louis, Mo. (April 5) Scottrade Center, St. Louis, Mo. (April 7) Ted Constant Convocation Center, Norfolk, Va. (March 23) University of Dayton Arena, Dayton, Ohio (March 28) University of Dayton Arena, Dayton, Ohio (March 30) Alamodome, San Antonio, Texas (April 4)	63-55 W 66-49 W 67-58 W 70-61 W 95-47 W 70-52 W 59-76 L 77-54 W 79-56 W 77-75 W 61-63 (ot) L 82-33 W 94-70 W 78-71 W 50-73 L 89-47 W 89-55 W 78-63 W 66-56 W 73-82 L 104-65 W 87-59 W 77-53 W 83-64 W 83-64 W 83-64 W 95-39 W 90-36 W 74-36 W 90-50 W
Hartford Civic Center, Hartford Conn. (March 29) New Orleans Sports Arena, New Orleans, La. (April 4) New Orleans Sports Arena, New Orleans, La. (April 4) New Orleans Sports Arena, New Orleans, La. (April 6) Harry A. Gampel Pavilion, Storrs, Conn. (March 20) Harry A. Gampel Pavilion, Storrs, Conn. (March 22) Municipal Auditorium, Kansas City. Mo. (March 27) Bryce Jordan Center, State College, Pa. (March 19) Bryce Jordan Center, State College, Pa. (March 21) The Arena at Harbor Yard, Bridgeport, Conn. (March 26) The Arena at Harbor Yard, Bridgeport, Conn. (March 28) Hartford Civic Center (Hartford, Conn.) (March 20) Save Mart Center (Fresno, Calif.) (March 24) Save Mart Center (Fresno, Calif.) (March 26) The Arena at Harbor Yard (Bridgeport, Conn.) (March 23) The Arena at Harbor Yard (Bridgeport, Conn.) (March 24) Greensboro Coliseum (Greensboro, N.C.) (March 30) Greensboro Coliseum (Greensboro, N.C.) (April 1) St. Pete Times Forum (Tampa, Fla.) (April 6) Harry A. Gampel Pavilion, Storrs, Conn. (March 22) Harry A. Gampel Pavilion, Storrs, Conn. (March 24) Sovereign Bank Arena, Trenton, N.J. (March 29) Sovereign Bank Arena, Trenton, N.J. (March 31) Scottrade Center, St. Louis, Mo. (April 5) Scottrade Center, St. Louis, Mo. (April 7) Ted Constant Convocation Center, Norfolk, Va. (March 23) University of Dayton Arena, Dayton, Ohio (March 28) University of Dayton Arena, Dayton, Ohio (March 30) Alamodome, San Antonio, Texas (April 4)	66-49 W 67-58 W 70-61 W 95-47 W 70-52 W 59-76 L 77-54 W 79-56 W 77-75 W 61-63 (ot) L 82-33 W 94-70 W 78-71 W 50-73 L 89-47 W 89-55 W 78-63 W 66-56 W 73-82 L 104-65 W 87-59 W 77-53 W 83-64 W 83-64 W 90-50 W
New Orleans Sports Arena, New Orleans, La. (April 4) New Orleans Sports Arena, New Orleans, La. (April 6) Harry A. Gampel Pavilion, Storrs, Conn. (March 20) Harry A. Gampel Pavilion, Storrs, Conn. (March 22) Municipal Auditorium, Kansas City. Mo. (March 27) Bryce Jordan Center, State College, Pa. (March 19) Bryce Jordan Center, State College, Pa. (March 21) The Arena at Harbor Yard, Bridgeport, Conn. (March 26) The Arena at Harbor Yard, Bridgeport, Conn. (March 28) Hartford Civic Center (Hartford, Conn.) (March 18) Hartford Civic Center (Hartford, Conn.) (March 20) Save Mart Center (Fresno, Calif.) (March 24) Save Mart Center (Fresno, Calif.) (March 26) The Arena at Harbor Yard (Bridgeport, Conn.) (March 23) The Arena at Harbor Yard (Bridgeport, Conn.) (March 24) Greensboro Coliseum (Greensboro, N.C.) (March 30) Greensboro Coliseum (Greensboro, N.C.) (April 1) St. Pete Times Forum (Tampa, Fla.) (April 6) Harry A. Gampel Pavilion, Storrs, Conn. (March 24) Sovereign Bank Arena, Trenton, N.J. (March 29) Sovereign Bank Arena, Trenton, N.J. (March 31) Scottrade Center, St. Louis, Mo. (April 5) Scottrade Center, St. Louis, Mo. (April 7) Ted Constant Convocation Center, Norfolk, Va. (March 23) University of Dayton Arena, Dayton, Ohio (March 28)	67-58 W 70-61 W 95-47 W 70-52 W 59-76 L 77-54 W 79-56 W 77-75 W 61-63 (ot) L 82-33 W 94-70 W 78-71 W 50-73 L 89-47 W 89-55 W 78-63 W 66-56 W 73-82 L 104-65 W 87-59 W 77-53 W 83-64 W 83-64 W 83-64 W 95-39 W 90-36 W 74-36 W 90-50 W
New Orleans Sports Arena, New Orleans, La. (April 6) Harry A. Gampel Pavilion, Storrs, Conn. (March 20) Harry A. Gampel Pavilion, Storrs, Conn. (March 22) Municipal Auditorium, Kansas City. Mo. (March 27) Bryce Jordan Center, State College, Pa. (March 19) Bryce Jordan Center, State College, Pa. (March 21) The Arena at Harbor Yard, Bridgeport, Conn. (March 26) The Arena at Harbor Yard, Bridgeport, Conn. (March 28) Hartford Civic Center (Hartford, Conn.) (March 18) Hartford Civic Center (Hartford, Conn.) (March 20) Save Mart Center (Fresno, Calif.) (March 24) Save Mart Center (Fresno, Calif.) (March 26) The Arena at Harbor Yard (Bridgeport, Conn.) (March 23) The Arena at Harbor Yard (Bridgeport, Conn.) (March 24) Greensboro Coliseum (Greensboro, N.C.) (March 30) Greensboro Coliseum (Greensboro, N.C.) (April 1) St. Pete Times Forum (Tampa, Fla.) (April 6) Harry A. Gampel Pavilion, Storrs, Conn. (March 22) Harry A. Gampel Pavilion, Storrs, Conn. (March 24) Sovereign Bank Arena, Trenton, N.J. (March 31) Scottrade Center, St. Louis, Mo. (April 5) Scottrade Center, St. Louis, Mo. (April 7) Ted Constant Convocation Center, Norfolk, Va. (March 23) University of Dayton Arena, Dayton, Ohio (March 28) University of Dayton Arena, Dayton, Ohio (March 28) University of Dayton Arena, Dayton, Ohio (March 30) Alamodome, San Antonio, Texas (April 4)	70-61 W 95-47 W 70-52 W 59-76 L 77-54 W 79-56 W 77-75 W 61-63 (ot) L 82-33 W 94-70 W 78-71 W 50-73 L 89-47 W 89-55 W 78-63 W 66-56 W 73-82 L 104-65 W 87-59 W 77-53 W 83-64 W 83-64 W 95-39 W 90-36 W 74-36 W 90-50 W
Harry A. Gampel Pavilion, Storrs, Conn. (March 20) Harry A. Gampel Pavilion, Storrs, Conn. (March 22) Municipal Auditorium, Kansas City. Mo. (March 27) Bryce Jordan Center, State College, Pa. (March 19) Bryce Jordan Center, State College, Pa. (March 21) The Arena at Harbor Yard, Bridgeport, Conn. (March 26) The Arena at Harbor Yard, Bridgeport, Conn. (March 28) Hartford Civic Center (Hartford, Conn.) (March 18) Hartford Civic Center (Hartford, Conn.) (March 20) Save Mart Center (Fresno, Calif.) (March 24) Save Mart Center (Fresno, Calif.) (March 24) The Arena at Harbor Yard (Bridgeport, Conn.) (March 23) The Arena at Harbor Yard (Bridgeport, Conn.) (March 24) Greensboro Coliseum (Greensboro, N.C.) (March 30) Greensboro Coliseum (Greensboro, N.C.) (April 1) St. Pete Times Forum (Tampa, Fla.) (April 6) Harry A. Gampel Pavilion, Storrs, Conn. (March 22) Harry A. Gampel Pavilion, Storrs, Conn. (March 24) Sovereign Bank Arena, Trenton, N.J. (March 31) Scottrade Center, St. Louis, Mo. (April 5) Scottrade Center, St. Louis, Mo. (April 7) Ted Constant Convocation Center, Norfolk, Va. (March 23) University of Dayton Arena, Dayton, Ohio (March 28) University of Dayton Arena, Dayton, Ohio (March 28) University of Dayton Arena, Dayton, Ohio (March 30) Alamodome, San Antonio, Texas (April 4)	95-47 W 70-52 W 59-76 L 77-54 W 79-56 W 77-75 W 61-63 (ot) L 82-33 W 94-70 W 78-71 W 50-73 L 89-47 W 89-55 W 78-63 W 66-56 W 73-82 L 104-65 W 87-59 W 77-53 W 83-64 W 83-64 W 83-64 W 95-39 W 90-36 W 74-36 W 90-50 W
Harry A. Gampel Pavilion, Storrs, Conn. (March 22) Municipal Auditorium, Kansas City. Mo. (March 27) Bryce Jordan Center, State College, Pa. (March 19) Bryce Jordan Center, State College, Pa. (March 21) The Arena at Harbor Yard, Bridgeport, Conn. (March 26) The Arena at Harbor Yard, Bridgeport, Conn. (March 28) Hartford Civic Center (Hartford, Conn.) (March 18) Hartford Civic Center (Hartford, Conn.) (March 20) Save Mart Center (Fresno, Calif.) (March 24) Save Mart Center (Fresno, Calif.) (March 26) The Arena at Harbor Yard (Bridgeport, Conn.) (March 23) The Arena at Harbor Yard (Bridgeport, Conn.) (March 24) Greensboro Coliseum (Greensboro, N.C.) (March 30) Greensboro Coliseum (Greensboro, N.C.) (April 1) St. Pete Times Forum (Tampa, Fla.) (April 6) Harry A. Gampel Pavilion, Storrs, Conn. (March 22) Harry A. Gampel Pavilion, Storrs, Conn. (March 24) Sovereign Bank Arena, Trenton, N.J. (March 29) Sovereign Bank Arena, Trenton, N.J. (March 31) Scottrade Center, St. Louis, Mo. (April 5) Scottrade Center, St. Louis, Mo. (April 7) Ted Constant Convocation Center, Norfolk, Va. (March 23) University of Dayton Arena, Dayton, Ohio (March 28) University of Dayton Arena, Dayton, Ohio (March 28) University of Dayton Arena, Dayton, Ohio (March 30) Alamodome, San Antonio, Texas (April 4)	70-52 W 59-76 L 77-54 W 79-56 W 77-75 W 61-63 (ot) L 82-33 W 94-70 W 78-71 W 50-73 L 89-47 W 89-55 W 78-63 W 66-56 W 73-82 L 104-65 W 87-59 W 77-53 W 83-64 W 83-64 W 83-64 W 95-39 W 90-36 W 74-36 W 90-50 W
Municipal Auditorium, Kansas City. Mo. (March 27) Bryce Jordan Center, State College, Pa. (March 19) Bryce Jordan Center, State College, Pa. (March 21) The Arena at Harbor Yard, Bridgeport, Conn. (March 26) The Arena at Harbor Yard, Bridgeport, Conn. (March 28) Hartford Civic Center (Hartford, Conn.) (March 18) Hartford Civic Center (Hartford, Conn.) (March 20) Save Mart Center (Fresno, Calif.) (March 24) Save Mart Center (Fresno, Calif.) (March 26) The Arena at Harbor Yard (Bridgeport, Conn.) (March 23) The Arena at Harbor Yard (Bridgeport, Conn.) (March 24) Greensboro Coliseum (Greensboro, N.C.) (March 30) Greensboro Coliseum (Greensboro, N.C.) (March 30) Greensboro Coliseum (Greensboro, N.C.) (March 22) Harry A. Gampel Pavilion, Storrs, Conn. (March 22) Harry A. Gampel Pavilion, Storrs, Conn. (March 29) Sovereign Bank Arena, Trenton, N.J. (March 29) Sovereign Bank Arena, Trenton, N.J. (March 31) Scottrade Center, St. Louis, Mo. (April 5) Scottrade Center, St. Louis, Mo. (April 7) Ted Constant Convocation Center, Norfolk, Va. (March 23) University of Dayton Arena, Dayton, Ohio (March 28) University of Dayton Arena, Dayton, Ohio (March 28) University of Dayton Arena, Dayton, Ohio (March 30) Alamodome, San Antonio, Texas (April 4)	59-76 L 77-54 W 79-56 W 77-75 W 61-63 (ot) L 82-33 W 94-70 W 78-71 W 50-73 L 89-47 W 89-55 W 78-63 W 66-56 W 73-82 L 104-65 W 87-59 W 77-53 W 83-64 W 83-64 W 95-39 W 90-36 W 74-36 W 90-50 W
Bryce Jordan Center, State College, Pa. (March 19) Bryce Jordan Center, State College, Pa. (March 21) The Arena at Harbor Yard, Bridgeport, Conn. (March 26) The Arena at Harbor Yard, Bridgeport, Conn. (March 28) Hartford Civic Center (Hartford, Conn.) (March 18) Hartford Civic Center (Hartford, Conn.) (March 20) Save Mart Center (Fresno, Calif.) (March 24) Save Mart Center (Fresno, Calif.) (March 26) The Arena at Harbor Yard (Bridgeport, Conn.) (March 23) The Arena at Harbor Yard (Bridgeport, Conn.) (March 24) Greensboro Coliseum (Greensboro, N.C.) (March 30) Greensboro Coliseum (Greensboro, N.C.) (April 1) St. Pete Times Forum (Tampa, Fla.) (April 6) Harry A. Gampel Pavilion, Storrs, Conn. (March 22) Harry A. Gampel Pavilion, Storrs, Conn. (March 24) Sovereign Bank Arena, Trenton, N.J. (March 29) Sovereign Bank Arena, Trenton, N.J. (March 31) Scottrade Center, St. Louis, Mo. (April 5) Scottrade Center, St. Louis, Mo. (April 7) Ted Constant Convocation Center, Norfolk, Va. (March 23) University of Dayton Arena, Dayton, Ohio (March 28) University of Dayton Arena, Dayton, Ohio (March 20) Alamodome, San Antonio, Texas (April 4)	77-54 W 79-56 W 77-75 W 61-63 (ot) L 82-33 W 94-70 W 78-71 W 50-73 L 89-47 W 89-55 W 78-63 W 66-56 W 73-82 L 104-65 W 87-59 W 77-53 W 83-64 W 83-64 W 83-64 W 95-39 W 90-36 W 74-36 W 90-50 W
Bryce Jordan Center, State College, Pa. (March 21) The Arena at Harbor Yard, Bridgeport, Conn. (March 26) The Arena at Harbor Yard, Bridgeport, Conn. (March 28) Hartford Civic Center (Hartford, Conn.) (March 18) Hartford Civic Center (Hartford, Conn.) (March 20) Save Mart Center (Fresno, Calif.) (March 24) Save Mart Center (Fresno, Calif.) (March 26) The Arena at Harbor Yard (Bridgeport, Conn.) (March 23) The Arena at Harbor Yard (Bridgeport, Conn.) (March 24) Greensboro Coliseum (Greensboro, N.C.) (March 30) Greensboro Coliseum (Greensboro, N.C.) (April 1) St. Pete Times Forum (Tampa, Fla.) (April 6) Harry A. Gampel Pavilion, Storrs, Conn. (March 22) Harry A. Gampel Pavilion, Storrs, Conn. (March 24) Sovereign Bank Arena, Trenton, N.J. (March 29) Sovereign Bank Arena, Trenton, N.J. (March 31) Scottrade Center, St. Louis, Mo. (April 5) Scottrade Center, St. Louis, Mo. (April 7) Ted Constant Convocation Center, Norfolk, Va. (March 23) University of Dayton Arena, Dayton, Ohio (March 28) University of Dayton Arena, Dayton, Ohio (March 20) Alamodome, San Antonio, Texas (April 4)	79-56 W 77-75 W 61-63 (ot) L 82-33 W 94-70 W 78-71 W 50-73 L 89-47 W 89-55 W 78-63 W 66-56 W 73-82 L 104-65 W 87-59 W 77-53 W 83-64 W 76-54 W 95-39 W 90-36 W 74-36 W 90-50 W
The Arena at Harbor Yard, Bridgeport, Conn. (March 26) The Arena at Harbor Yard, Bridgeport, Conn. (March 28) Hartford Civic Center (Hartford, Conn.) (March 18) Hartford Civic Center (Hartford, Conn.) (March 20) Save Mart Center (Fresno, Calif.) (March 24) Save Mart Center (Fresno, Calif.) (March 26) The Arena at Harbor Yard (Bridgeport, Conn.) (March 23) The Arena at Harbor Yard (Bridgeport, Conn.) (March 24) Greensboro Coliseum (Greensboro, N.C.) (March 30) Greensboro Coliseum (Greensboro, N.C.) (April 1) St. Pete Times Forum (Tampa, Fla.) (April 6) Harry A. Gampel Pavilion, Storrs, Conn. (March 22) Harry A. Gampel Pavilion, Storrs, Conn. (March 24) Sovereign Bank Arena, Trenton, N.J. (March 29) Sovereign Bank Arena, Trenton, N.J. (March 31) Scottrade Center, St. Louis, Mo. (April 5) Scottrade Center, St. Louis, Mo. (April 7) Ted Constant Convocation Center, Norfolk, Va. (March 23) University of Dayton Arena, Dayton, Ohio (March 28) University of Dayton Arena, Dayton, Ohio (March 30) Alamodome, San Antonio, Texas (April 4)	77-75 W 61-63 (ot) L 82-33 W 94-70 W 78-71 W 50-73 L 89-47 W 89-55 W 78-63 W 66-56 W 73-82 L 104-65 W 87-59 W 77-53 W 83-64 W 83-64 W 95-39 W 90-36 W 74-36 W 90-50 W
The Arena at Harbor Yard, Bridgeport, Conn. (March 28) Hartford Civic Center (Hartford, Conn.) (March 18) Hartford Civic Center (Hartford, Conn.) (March 20) Save Mart Center (Fresno, Calif.) (March 24) Save Mart Center (Fresno, Calif.) (March 26) The Arena at Harbor Yard (Bridgeport, Conn.) (March 23) The Arena at Harbor Yard (Bridgeport, Conn.) (March 24) Greensboro Coliseum (Greensboro, N.C.) (March 30) Greensboro Coliseum (Greensboro, N.C.) (April 1) St. Pete Times Forum (Tampa, Fla.) (April 6) Harry A. Gampel Pavilion, Storrs, Conn. (March 22) Harry A. Gampel Pavilion, Storrs, Conn. (March 24) Sovereign Bank Arena, Trenton, N.J. (March 29) Sovereign Bank Arena, Trenton, N.J. (March 31) Scottrade Center, St. Louis, Mo. (April 5) Scottrade Center, St. Louis, Mo. (April 7) Ted Constant Convocation Center, Norfolk, Va. (March 23) University of Dayton Arena, Dayton, Ohio (March 28) University of Dayton Arena, Dayton, Ohio (March 30) Alamodome, San Antonio, Texas (April 4)	61-63 (ot) L 82-33 W 94-70 W 78-71 W 50-73 L 89-47 W 89-55 W 78-63 W 66-56 W 73-82 L 104-65 W 87-59 W 77-53 W 83-64 W 83-64 W 95-39 W 90-36 W 74-36 W 90-50 W
Hartford Civic Center (Hartford, Conn.) (March 18) Hartford Civic Center (Hartford, Conn.) (March 20) Save Mart Center (Fresno, Calif.) (March 24) Save Mart Center (Fresno, Calif.) (March 24) The Arena at Harbor Yard (Bridgeport, Conn.) (March 23) The Arena at Harbor Yard (Bridgeport, Conn.) (March 24) Greensboro Coliseum (Greensboro, N.C.) (March 30) Greensboro Coliseum (Greensboro, N.C.) (April 1) St. Pete Times Forum (Tampa, Fla.) (April 6) Harry A. Gampel Pavilion, Storrs, Conn. (March 22) Harry A. Gampel Pavilion, Storrs, Conn. (March 24) Sovereign Bank Arena, Trenton, N.J. (March 29) Sovereign Bank Arena, Trenton, N.J. (March 31) Scottrade Center, St. Louis, Mo. (April 5) Scottrade Center, St. Louis, Mo. (April 7) Ted Constant Convocation Center, Norfolk, Va. (March 23) University of Dayton Arena, Dayton, Ohio (March 28) University of Dayton Arena, Dayton, Ohio (March 30) Alamodome, San Antonio, Texas (April 4)	82-33 W 94-70 W 78-71 W 50-73 L 89-47 W 89-55 W 78-63 W 66-56 W 73-82 L 104-65 W 87-59 W 77-53 W 83-64 W 83-64 W 95-39 W 90-36 W 74-36 W 90-50 W
Hartford Civic Center (Hartford, Conn.) (March 20) Save Mart Center (Fresno, Calif.) (March 24) Save Mart Center (Fresno, Calif.) (March 24) The Arena at Harbor Yard (Bridgeport, Conn.) (March 23) The Arena at Harbor Yard (Bridgeport, Conn.) (March 24) Greensboro Coliseum (Greensboro, N.C.) (March 30) Greensboro Coliseum (Greensboro, N.C.) (April 1) St. Pete Times Forum (Tampa, Fla.) (April 6) Harry A. Gampel Pavilion, Storrs, Conn. (March 22) Harry A. Gampel Pavilion, Storrs, Conn. (March 24) Sovereign Bank Arena, Trenton, N.J. (March 29) Sovereign Bank Arena, Trenton, N.J. (March 31) Scottrade Center, St. Louis, Mo. (April 5) Scottrade Center, St. Louis, Mo. (April 7) Ted Constant Convocation Center, Norfolk, Va. (March 23) University of Dayton Arena, Dayton, Ohio (March 28) University of Dayton Arena, Dayton, Ohio (March 30) Alamodome, San Antonio, Texas (April 4)	94-70 W 78-71 W 50-73 L 89-47 W 89-55 W 78-63 W 66-56 W 73-82 L 104-65 W 87-59 W 77-53 W 83-64 W 76-54 W 95-39 W 90-36 W 74-36 W 90-50 W
Save Mart Center (Fresno, Calif.) (March 24) Save Mart Center (Fresno, Calif.) (March 26) The Arena at Harbor Yard (Bridgeport, Conn.) (March 23) The Arena at Harbor Yard (Bridgeport, Conn.) (March 24) Greensboro Coliseum (Greensboro, N.C.) (March 30) Greensboro Coliseum (Greensboro, N.C.) (April 1) St. Pete Times Forum (Tampa, Fla.) (April 6) Harry A. Gampel Pavilion, Storrs, Conn. (March 22) Harry A. Gampel Pavilion, Storrs, Conn. (March 24) Sovereign Bank Arena, Trenton, N.J. (March 29) Sovereign Bank Arena, Trenton, N.J. (March 31) Scottrade Center, St. Louis, Mo. (April 5) Scottrade Center, St. Louis, Mo. (April 7) Ted Constant Convocation Center, Norfolk, Va. (March 23) University of Dayton Arena, Dayton, Ohio (March 28) University of Dayton Arena, Dayton, Ohio (March 30) Alamodome, San Antonio, Texas (April 4)	78-71 W 50-73 L 89-47 W 89-55 W 78-63 W 66-56 W 73-82 L 104-65 W 87-59 W 77-53 W 83-64 W 83-64 W 95-39 W 90-36 W 74-36 W 90-50 W
Save Mart Center (Fresno, Calif.) (March 26) The Arena at Harbor Yard (Bridgeport, Conn.) (March 23) The Arena at Harbor Yard (Bridgeport, Conn.) (March 24) Greensboro Coliseum (Greensboro, N.C.) (March 30) Greensboro Coliseum (Greensboro, N.C.) (April 1) St. Pete Times Forum (Tampa, Fla.) (April 6) Harry A. Gampel Pavilion, Storrs, Conn. (March 22) Harry A. Gampel Pavilion, Storrs, Conn. (March 24) Sovereign Bank Arena, Trenton, N.J. (March 29) Sovereign Bank Arena, Trenton, N.J. (March 31) Scottrade Center, St. Louis, Mo. (April 5) Scottrade Center, St. Louis, Mo. (April 7) Ted Constant Convocation Center, Norfolk, Va. (March 23) University of Dayton Arena, Dayton, Ohio (March 28) University of Dayton Arena, Dayton, Ohio (March 30) Alamodome, San Antonio, Texas (April 4)	50-73 L 89-47 W 89-55 W 78-63 W 66-56 W 73-82 L 104-65 W 87-59 W 77-53 W 83-64 W 83-64 W 95-39 W 90-36 W 74-36 W 90-50 W
The Arena at Harbor Yard (Bridgeport, Conn.) (March 24) Greensboro Coliseum (Greensboro, N.C.) (March 30) Greensboro Coliseum (Greensboro, N.C.) (March 30) Greensboro Coliseum (Greensboro, N.C.) (April 1) St. Pete Times Forum (Tampa, Fla.) (April 6) Harry A. Gampel Pavilion, Storrs, Conn. (March 22) Harry A. Gampel Pavilion, Storrs, Conn. (March 24) Sovereign Bank Arena, Trenton, N.J. (March 29) Sovereign Bank Arena, Trenton, N.J. (March 31) Scottrade Center, St. Louis, Mo. (April 5) Scottrade Center, St. Louis, Mo. (April 7) Ted Constant Convocation Center, Norfolk, Va. (March 21) Ted Constant Convocation Center, Norfolk, Va. (March 23) University of Dayton Arena, Dayton, Ohio (March 28) University of Dayton Arena, Dayton, Ohio (March 30) Alamodome, San Antonio, Texas (April 4)	89-55 W 78-63 W 66-56 W 73-82 L 104-65 W 87-59 W 77-53 W 83-64 W 83-64 W 76-54 W 95-39 W 90-36 W 74-36 W 90-50 W
The Arena at Harbor Yard (Bridgeport, Conn.) (March 24) Greensboro Coliseum (Greensboro, N.C.) (March 30) Greensboro Coliseum (Greensboro, N.C.) (March 30) Greensboro Coliseum (Greensboro, N.C.) (April 1) St. Pete Times Forum (Tampa, Fla.) (April 6) Harry A. Gampel Pavilion, Storrs, Conn. (March 22) Harry A. Gampel Pavilion, Storrs, Conn. (March 24) Sovereign Bank Arena, Trenton, N.J. (March 29) Sovereign Bank Arena, Trenton, N.J. (March 31) Scottrade Center, St. Louis, Mo. (April 5) Scottrade Center, St. Louis, Mo. (April 7) Ted Constant Convocation Center, Norfolk, Va. (March 21) Ted Constant Convocation Center, Norfolk, Va. (March 23) University of Dayton Arena, Dayton, Ohio (March 28) University of Dayton Arena, Dayton, Ohio (March 30) Alamodome, San Antonio, Texas (April 4)	89-55 W 78-63 W 66-56 W 73-82 L 104-65 W 87-59 W 77-53 W 83-64 W 83-64 W 76-54 W 95-39 W 90-36 W 74-36 W 90-50 W
Greensboro Coliseum (Greensboro, N.C.) (March 30) Greensboro Coliseum (Greensboro, N.C.) (April 1) St. Pete Times Forum (Tampa, Fla.) (April 6) Harry A. Gampel Pavilion, Storrs, Conn. (March 22) Harry A. Gampel Pavilion, Storrs, Conn. (March 24) Sovereign Bank Arena, Trenton, N.J. (March 29) Sovereign Bank Arena, Trenton, N.J. (March 31) Scottrade Center, St. Louis, Mo. (April 5) Scottrade Center, St. Louis, Mo. (April 7) Ted Constant Convocation Center, Norfolk, Va. (March 21) Ted Constant Convocation Center, Norfolk, Va. (March 23) University of Dayton Arena, Dayton, Ohio (March 28) University of Dayton Arena, Dayton, Ohio (March 30) Alamodome, San Antonio, Texas (April 4)	78-63 W 66-56 W 73-82 L 104-65 W 87-59 W 77-53 W 83-64 W 83-64 W 76-54 W 95-39 W 90-36 W 74-36 W
St. Pete Times Forum (Tampa, Fla.) (April 6) Harry A. Gampel Pavilion, Storrs, Conn. (March 22) Harry A. Gampel Pavilion, Storrs, Conn. (March 24) Sovereign Bank Arena, Trenton, N.J. (March 29) Sovereign Bank Arena, Trenton, N.J. (March 31) Scottrade Center, St. Louis, Mo. (April 5) Scottrade Center, St. Louis, Mo. (April 7) Ted Constant Convocation Center, Norfolk, Va. (March 21) Ted Constant Convocation Center, Norfolk, Va. (March 23) University of Dayton Arena, Dayton, Ohio (March 28) University of Dayton Arena, Dayton, Ohio (March 30) Alamodome, San Antonio, Texas (April 4)	73-82 L 104-65 W 87-59 W 77-53 W 83-64 W 83-64 W 76-54 W 95-39 W 90-36 W 74-36 W 90-50 W
Harry A. Gampel Pavilion, Storrs, Conn. (March 22) Harry A. Gampel Pavilion, Storrs, Conn. (March 24) Sovereign Bank Arena, Trenton, N.J. (March 29) Sovereign Bank Arena, Trenton, N.J. (March 31) Scottrade Center, St. Louis, Mo. (April 5) Scottrade Center, St. Louis, Mo. (April 7) Ted Constant Convocation Center, Norfolk, Va. (March 21) Ted Constant Convocation Center, Norfolk, Va. (March 23) University of Dayton Arena, Dayton, Ohio (March 28) University of Dayton Arena, Dayton, Ohio (March 30) Alamodome, San Antonio, Texas (April 4)	104-65 W 87-59 W 77-53 W 83-64 W 83-64 W 76-54 W 95-39 W 90-36 W 74-36 W 90-50 W
Harry A. Gampel Pavilion, Storrs, Conn. (March 24) Sovereign Bank Arena, Trenton, N.J. (March 29) Sovereign Bank Arena, Trenton, N.J. (March 31) Scottrade Center, St. Louis, Mo. (April 5) Scottrade Center, St. Louis, Mo. (April 7) Ted Constant Convocation Center, Norfolk, Va. (March 21) Ted Constant Convocation Center, Norfolk, Va. (March 23) University of Dayton Arena, Dayton, Ohio (March 28) University of Dayton Arena, Dayton, Ohio (March 30) Alamodome, San Antonio, Texas (April 4)	87-59 W 77-53 W 83-64 W 83-64 W 76-54 W 95-39 W 90-36 W 74-36 W 90-50 W
Sovereign Bank Arena, Trenton, N.J. (March 29) Sovereign Bank Arena, Trenton, N.J. (March 31) Scottrade Center, St. Louis, Mo. (April 5) Scottrade Center, St. Louis, Mo. (April 7) Ted Constant Convocation Center, Norfolk, Va. (March 21) Ted Constant Convocation Center, Norfolk, Va. (March 23) University of Dayton Arena, Dayton, Ohio (March 28) University of Dayton Arena, Dayton, Ohio (March 30) Alamodome, San Antonio, Texas (April 4)	77-53 W 83-64 W 83-64 W 76-54 W 95-39 W 90-36 W 74-36 W 90-50 W
Sovereign Bank Arena, Trenton, N.J. (March 31) Scottrade Center, St. Louis, Mo. (April 5) Scottrade Center, St. Louis, Mo. (April 7) Ted Constant Convocation Center, Norfolk, Va. (March 21) Ted Constant Convocation Center, Norfolk, Va. (March 23) University of Dayton Arena, Dayton, Ohio (March 28) University of Dayton Arena, Dayton, Ohio (March 30) Alamodome, San Antonio, Texas (April 4)	83-64 W 83-64 W 76-54 W 95-39 W 90-36 W 74-36 W 90-50 W
Scottrade Center, St. Louis, Mo. (April 5) Scottrade Center, St. Louis, Mo. (April 7) Ted Constant Convocation Center, Norfolk, Va. (March 21) Ted Constant Convocation Center, Norfolk, Va. (March 23) University of Dayton Arena, Dayton, Ohio (March 28) University of Dayton Arena, Dayton, Ohio (March 30) Alamodome, San Antonio, Texas (April 4)	83-64 W 76-54 W 95-39 W 90-36 W 74-36 W 90-50 W
Scottrade Center, St. Louis, Mo. (April 7) Ted Constant Convocation Center, Norfolk, Va. (March 21) Ted Constant Convocation Center, Norfolk, Va. (March 23) University of Dayton Arena, Dayton, Ohio (March 28) University of Dayton Arena, Dayton, Ohio (March 30) Alamodome, San Antonio, Texas (April 4)	76-54 W 95-39 W 90-36 W 74-36 W 90-50 W
Ted Constant Convocation Center, Norfolk, Va. (March 21) Ted Constant Convocation Center, Norfolk, Va. (March 23) University of Dayton Arena, Dayton, Ohio (March 28) University of Dayton Arena, Dayton, Ohio (March 30) Alamodome, San Antonio, Texas (April 4)	95-39 W 90-36 W 74-36 W 90-50 W
Ted Constant Convocation Center, Norfolk, Va. (March 23) University of Dayton Arena, Dayton, Ohio (March 28) University of Dayton Arena, Dayton, Ohio (March 30) Alamodome, San Antonio, Texas (April 4)	90-36 W 74-36 W 90-50 W
University of Dayton Arena, Dayton, Ohio (March 28) University of Dayton Arena, Dayton, Ohio (March 30) Alamodome, San Antonio, Texas (April 4)	74-36 W 90-50 W
University of Dayton Arena, Dayton, Ohio (March 30) Alamodome, San Antonio, Texas (April 4)	90-50 W
Alamodome, San Antonio, Texas (April 4)	
Alamodome, San Antonio, Texas (April 0)	53-47 W
Harry A. Gampel Pavilion, Storrs, Conn. (March 20)	75-39 W
Harry A. Gampel Pavilion, Storrs, Conn. (March 22)	64-40 W
Liacouras Center, Philadelphia, Pa. (March 27)	68-63 W
Liacouras Center, Philadelphia, Pa. (March 29)	75-40 W
Conseco Fieldhouse, Indianapolis, Ind. (April 3)	72-63 L
Webster Bank Arena, Bridgeport, Conn. (March 17)	83-47 W
Webster Bank Arena, Bridgeport, Conn. (March 17)	72-26 W
	77-59 W
	80-65 W
Pepsi Center, Deriver, Colo. (April 1)	83-75 (ot) L
Harry A. Gampel Pavilion, Storrs, Conn. (March 23)	105-37 W
	77-44 W
	76-50 W 83-53 W
	83-65 W
New Orleans Arena, New Orleans, La. (April 9)	93-60 W
Harry A. Gampel Pavilion, Storrs. Conn. (March 23)	87-44 W
Harry A. Gampel Pavilion, Storrs, Conn. (March 25)	91-52 W
Pinnacle Bank Arena, Lincoln, Neb. (March 29)	70-51 W
Pinnacle Bank Arena, Lincoln, Neb. (March 31)	69-54 W
Bridgestone Arena, Nashville, Tenn. (April 6)	75-56 W
Bridgestone Arena, Nashville, Tenn. (April 6)	79-58 W
H. A.O. ID. W. O	00.00.14/
	89-33 W 91-55 W
Harry A. Gamnel Pavilion, Storrs, Conn. (March 23)	105-54 W
Times Union Center, Albany, N.Y. (March 28)	91-70 W
	91-70 W 81-58 W
_	Ryan Center, Kingston, R.I. (March 25) Ryan Center, Kingston, R.I. (March 27) Pepsi Center, Denver, Colo. (April 1) Harry A. Gampel Pavilion, Storrs, Conn. (March 23) Harry A. Gampel Pavilion, Storrs, Conn. (March 25) Webster Bank Arena, Bridgeport, Conn. (March 30) Webster Bank Arena, Bridgeport, Conn. (April 1) New Orleans Arena, New Orleans, La. (April 7) New Orleans Arena, New Orleans, La. (April 9) Harry A. Gampel Pavilion, Storrs, Conn. (March 23) Harry A. Gampel Pavilion, Storrs, Conn. (March 25) Pinnacle Bank Arena, Lincoln, Neb. (March 29) Pinnacle Bank Arena, Lincoln, Neb. (March 31) Bridgestone Arena, Nashville, Tenn. (April 6) Bridgestone Arena, Nashville, Tenn. (April 6) Harry A. Gampel Pavilion, Storrs, Conn. (March 21) Harry A. Gampel Pavilion, Storrs, Conn. (March 23) Times Union Center, Albany, N.Y. (March 28)







10-TIME NATIONAL CHAMPIONS

NINE-STRAIGHT FINAL FOUR TRIPS • 17 FINAL FOURS • 43 CONFERENCE CHAMPIONSHIPS 1995, 2000, 2002, 2003, 2004, 2009, 2010, 2013, 2014, 2015 NATIONAL CHAMPIONS

101-49 W
91-57 W
98-38 W
36-65 W
80-51 W
8:30 p.m. EDT






^{1 -} East Regional; 2 - Mideast Regional; 3 - Midwest Regional; 4 - Kansas City Regional; 5 - Bridgeport Regional; 6 - Fresno Regional; 7 - Greensboro Regional; 8 - Trenton Regional; 9 - Dayton Regional; 10 - Philadelphia Regional; 11 - Kingston Regional; 12 - Bridgeport Regional; 13 - Lincoln Regional; 14 -Albany Regional



10-TIME NATIONAL CHAMPIONS

NINE-STRAIGHT FINAL FOUR TRIPS • 17 FINAL FOURS • 43 CONFERENCE CHAMPIONSHIPS 1995, 2000, 2002, 2003, 2004, 2009, 2010, 2013, 2014, 2015 NATIONAL CHAMPIONS





2016 NCAA Division I Women's



10-TIME NATIONAL CHAMPIONS

NINE-STRAIGHT FINAL FOUR TRIPS • 17 FINAL FOURS • 43 CONFERENCE CHAMPIONSHIPS 1995, 2000, 2002, 2003, 2004, 2009, 2010, 2013, 2014, 2015 NATIONAL CHAMPIONS

CONFERENC	E PLAYER	OF	THE	YEAR
2016			В	reann

2016	Breanna Stewart
2015	Breanna Stewart
2014	Breanna Stewart
2011	Maya Moore
2010	Tina Charles
2009	Maya Moore
2008	Maya Moore
2004	Diana Taurasi
2003	Diana Taurasi
2002	Sue Bird
2000	Shea Ralph
1999	Svetlana Abrosimova
1998	Nykehsa Sales
1997	Kara Wolters
1996	Jennifer Rizzotti
1995	Rebecca Lobo
1994	Rebecca Lobo
1991	Kerry Bascom
1990	Kerry Bascom
1989	Kerry Bascom

CONFERENCE FRESHMAN OF THE YEAR

CONTRICTOR I RESID	WAN OF THE TEAK
2015	Kia Nurse
2012	Kaleena Mosqueda-Lewis
2011	Bria Hartley
2008	Maya Moore
2007	Tina Charles
2006	Renee Montgomery
1999	Tamika Williams
1997	Shea Ralph
1995	Nykesha Sales
1993	Jennifer Rizzotti
	Holly Rilinger (Miami)
1992	Rececca Lobo
1988	Laura Lishness
1987	Kris Lamb

CONFERENCE COACH OF THE YEAR

COMPERE	NCE COACH OF THE TEAK
2016	Geno Auriemma
2015	Geno Auriemma
2014	Geno Auriemma
2011	Geno Auriemma
2010	Geno Auriemma
	Mike Carey (West Virginia)
2009	Geno Auriemma
	Harry Perretta (Villanova)
2008	Geno Auriemma
	Quentin Hillsman (Syracuse)
2003	Geno Auriemma
2002	Geno Auriemma
2000	Geno Auriemma
	Traci Waites (Pittsburgh)
1997	Geno Auriemma
1995	Geno Auriemma
1989	Geno Auriemma

The Huskies have won 43 conference titles, 22 regular season and 21 tournament championships.

In those tournaments, UConn has earned 73 All-Tournament selections and garnered the Most Outstanding Player award 21 times.

MOST OUTSTANDING PLAYER

In The Conference	e Championship
2016	Breanna Stewart
2015	Kaleena Mosqueda-Lewis
2014	Breanna Stewart
2012	Kaleena Mosqueda-Lewis
2011	Maya Moore
2010	Kalana Greene
2009	Maya Moore
2008	Charde Houston
2006	Ann Strother
2005	Barbara Turner
2002	Asjha Jones
2001	Diana Taurasi
2000	Tamika Williams
1999	Shea Ralph
1998	Rita Williams
1997	Nykesha Sales
1996	Kara Wolters
1995	Kara Wolters
1994	Rebecca Lobo
1991	Meghan Pattyson
1989	Kerry Bascom

· · · · · · · · · · · · · · · · · · ·
ALL-TOURNAMENT TEAM
2016 - Moriah Jefferson, Katie Lou Samuel-
son, Breanna Stewart, Morgan Tuck
2015 - Moriah Jefferson, Kaleena Mosqueda-
Lewis, Breanna Stewart, Morgan Tuck
2014 - Stefanie Dolson, Bria Hartley, Kaleena
Mosqueda-Lewis, Breanna Stewart
2013 - Stefanie Dolson, Breanna Stewart
2012 - Kaleena Mosqueda-Lewis, Stefanie Dolson,
Bria Hartley
2011 - Maya Moore, Stefanie Dolson, Bria Hartley
2010 - Tina Charles, Kalana Greene, Maya Moore
2009 - Kalana Greene, Maya Moore, Tina Charles
2008 - Renee Montgomery, Charde Houston,
Tina Charles
2007 - Renee Montgomery, Charde Houston,
Kalana Greene
2006 - Renee Montgomery, Ann Strother,
Barbara Turner
2005 - Jessica Moore, Ann Strother, Barbara Turner
2004 - None 2003 - Diana Taurasi, Jessica Moore
2002 - Sue Bird, Swin Cash, Diana Taurasi,
Tamika Williams
2001- Shea Ralph, Asjha Jones
2000 - Svetlana Abrosimova, Swin Cash
1999 - Svetlana Abrosimova, Asjha Jones
1998 - Svetlana Abrosimova, Amy Duran
1997 - Carla Berube, Kara Wolters
1996 - Jen Rizzotti, Nykesha Sales
1995 - Rebecca Lobo, Nykesha Sales
1994 - Jamelle Elliott, Kara Wolters
1993 - Rebecca Lobo
1992 - Kathy Ferrier, Pam Webber
1991 - Kerry Bascom
1990 - Kerry Bascom, Laura Lishness
1989 - Kris Lamb

ALL-CONFERENCE	FIRST TEAM
Moriah Jefferson	

2015-16

Morian Jerrerson	2015-10
Breanna Stewart	2015-16
Morgan Tuck	2015-16
Moriah Jefferson	2014-15
Kaleena Mosqueda-Lewis	2014-15
Breanna Stewart	2014-15
Morgan Tuck	2014-15
Stefanie Dolson	2013-14
Bria Hartley	2013-14
Moriah Jefferson	2013-14
Breanna Stewart	2013-14
Stefanie Dolson	2012-13
Kaleena Mosqueda-Lewis	2012-13
Bria Hartley	2011-12
Tiffany Hayes	2011-12
Tiffany Hayes	2010-11
Maya Moore	2010-11
Tina Charles	2009-10
Maya Moore	2007-10
Tina Charles	2009-10
	2008-09
Renee Montgomery	2008-09
Maya Moore	
Renee Montgomery	2007-08
Maya Moore	2007-08
Renee Montgomery	2006-07
Ann Strother	2005-06
Ann Strother	2004-05
Diana Taurasi	2003-04
Diana Taurasi	2002-03
Sue Bird	2001-02
Swin Cash	2001-02
Asjha Jones	2001-02
Diana Taurasi	2001-02
Svetlana Abrosimova	2000-01
Sue Bird	2000-01
Svetlana Abrosimova	1999-00
Shea Ralph	1999-00
Svetlana Abrosimova	1998-99
Nykesha Sales	1997-98
Nykesha Sales	1996-97
Kara Wolters	1996-97
Jennifer Rizzotti	1995-96
Kara Wolters	1995-96
Rebecca Lobo	1994-95
Jennifer Rizzotti	1994-95
Rebecca Lobo	1993-94
Rebecca Lobo	1992-93
Wendy Davis	1991-92
Kerry Bascom	1990-91
Laura Lishness	1990-91
Kerry Bascom	1989-90
Kerry Bascom	1988-89
Renee Najarian	1987-88
Renee Najarian	1987-88
Peggy Walsh	1985-87
	1700-80

DEFENSIVE PLAYER OF THE YEAR

Moriah Jefferson	2015-16
Kiah Stokes	2014-15
Stefanie Dolson	2013-14
Kelly Faris	2012-13
Ashley Battle	2002-03
Nykesha Sales	1997-98
Nykesha Sales	1996-97







2015-16 UCONN WOMEN'S BASKETBALL 10-TIME NATIONAL CHAMPIONS

NINE-STRAIGHT FINAL FOUR TRIPS • 17 FINAL FOURS • 43 CONFERENCE CHAMPIONSHIPS 1995, 2000, 2002, 2003, 2004, 2009, 2010, 2013, 2014, 2015 NATIONAL CHAMPIONS

Individual Career History During NCAA Tournament

#12 CHONG, Saniya

				Tota	al	3-Poin	ters	Free th	rows		Rebou	nds								
Opponent	Date	gs	min	fg-fga	pct	3fg-fga	pct	ft-fta	pct	off	def	tot	avg	pf	a	t/o	blk	stl	pts	avg
#16 PRAIRIE VIEW A&M	03/23/14		18	3-7	.429	3-5	.600	0-0	.000	0	4	4	4.0	2	2	1	0	0	9	9.0
#9 SAINT JOSEPH'S	3/25/14		11	0-2	.000	0-2	.000	0-0	.000	0	1	1	2.5	1	1	0	0	0	0	4.5
vs #12 BYU	03/29/14		1	0-0	.000	0-0	.000	0-0	.000	0	0	0	1.7	0	0	0	0	0	0	3.0
vs #3 Texas A&M	03/31/14		1	0-0	.000	0-0	.000	0-0	.000	0	0	0	1.3	0	0	0	0	0	0	2.3
vs #2 Stanford	4-6-14		1	0-0	.000	0-0	.000	0-0	.000	0	0	0	1.0	0	0	0	0	0	0	1.8
vs #2/2 Notre Dame	4-8-14		1	0-0	.000	0-0	.000	0-0	.000	0	0	0	8.0	0	0	0	0	0	0	1.5
#16 ST. FRANCIS (BK)	03/21/15		27	4-6	.667	0-1	.000	0-0	.000	0	3	3	1.1	2	2	2	0	3	8	2.4
vs #8 Rutgers	3/23/15		18	0-2	.000	0-1	.000	2-2	1.000	1	3	4	1.5	0	0	1	0	0	2	2.4
vs #5 Texas	3/28/15		10	1-4	.250	0-2	.000	1-1	1.000	1	0	1	1.4	0	1	0	0	2	3	2.4
vs #7 Dayton	3/30/15		5	0-0	.000	0-0	.000	0-0	.000	0	0	0	1.3	0	0	0	0	0	0	2.2
vs #1 Maryland	04/05/15		2	0-0	.000	0-0	.000	0-0	.000	0	0	0	1.2	0	0	0	0	0	0	2.0
#16 ROBERT MORRIS	03-19-1		12	1-3	.333	0-1	.000	0-0	.000	0	1	1	1.2	1	0	4	0	0	2	2.0
#9 DUQUESNE	03-21-1		6	3-4	.750	1-1	1.000	1-1	1.000	0	0	0	1.1	0	0	0	0	1	8	2.5
vs #5 Mississippi State	03/26/16		10	1-1	1.000	0-0	.000	1-2	.500	0	1	1	1.1	0	1	2	0	1	3	2.5
vs #2 Texas	03/28/16		2	0-0	.000	0-0	.000	0-0	.000	0	0	0	1.0	0	0	0	0	0	0	2.3
vs #2 Oregon State	04/03/16		4	0-0	.000	0-0	.000	0-0	.000	0	0	0	0.9	0	0	0	0	0	0	2.2
Totals		0	129	13-29	.448	4-13	.308	5-6	.833	2	13	15	0.9	6	7	10	0	7	35	2.2

#04 JEFFERSON, Moriah

				Total		3-Poin	ters	Free th	rows		Rebou	nds								
Opponent	Date	gs	min	fg-fga	pct	3fg-fga	pct	ft-fta	pct	off	def	tot	avg	pf	a	t/o	blk	stl	pts	avg
#16 IDAHO	03-23-1		27	7-14	.500	2-4	.500	0-0	.000	0	1	1	1.0	1	3	1	0	3	16	16.0
#8 VANDERBILT	03-25-1		15	1-2	.500	0-0	.000	0-0	.000	0	0	0	0.5	0	2	0	0	1	2	9.0
vs #4 Maryland	03-30-1		26	5-8	.625	0-1	.000	0-1	.000	0	1	1	0.7	0	3	0	0	2	10	9.3
vs #2 Kentucky	04-01-1		26	5-7	.714	0-0	.000	0-0	.000	0	2	2	1.0	3	1	3	1	4	10	9.5
vs #2 Notre Dame	04-07-1		11	0-3	.000	0-0	.000	0-0	.000	0	0	0	8.0	2	0	2	0	1	0	7.6
vs #5 Louisville	04-09-1		14	1-2	.500	0-1	.000	1-2	.500	0	0	0	0.7	2	3	2	0	0	3	6.8
#16 PRAIRIE VIEW A&M	03/23/14	*	26	6-10	.600	2-3	.667	0-0	.000	2	3	5	1.3	2	4	2	0	5	14	7.9
#9 SAINT JOSEPH'S	3/25/14	*	30	4-5	.800	2-2	1.000	1-1	1.000	0	5	5	1.8	1	2	1	0	1	11	8.3
vs #12 BYU	03/29/14	*	39	4-7	.571	1-2	.500	2-2	1.000	1	3	4	2.0	1	1	0	0	3	11	8.6
vs #3 Texas A&M	03/31/14	*	39	5-6	.833	1-1	1.000	0-0	.000	1	5	6	2.4	2	7	2	0	2	11	8.8
vs #2 Stanford	4-6-14	*	27	5-10	.500	0-3	.000	0-0	.000	1	1	2	2.4	2	4	1	1	5	10	8.9
vs #2/2 Notre Dame	4-8-14	*	38	2-8	.250	0-1	.000	0-0	.000	1	4	5	2.6	2	7	1	0	2	4	8.5
#16 ST. FRANCIS (BK)	03/21/15	*	22	2-4	.500	1-2	.500	0-0	.000	2	1	3	2.6	1	5	2	0	0	5	8.2
vs #8 Rutgers	3/23/15	*	34	8-11	.727	3-4	.750	0-0	.000	0	4	4	2.7	0	5	2	0	1	19	9.0
vs #5 Texas	3/28/15	*	34	10-12	.833	3-4	.750	2-2	1.000	3	1	4	2.8	1	6	2	0	3	25	10.1
vs #7 Dayton	3/30/15	*	39	5-9	.556	0-3	.000	0-0	.000	1	2	3	2.8	1	6	0	0	2	10	10.1
vs #1 Maryland	04/05/15	*	38	5-8	.625	2-4	.500	2-2	1.000	1	1	2	2.8	1	5	1	0	2	14	10.3
vs #1 Notre Dame	04/07/15	*	40	6-15	.400	3-8	.375	0-0	.000	0	3	3	2.8	2	5	3	0	4	15	10.6
#16 ROBERT MORRIS	03-19-1	*	23	6-9	.667	2-3	.667	0-0	.000	0	0	0	2.6	0	5	1	0	2	14	10.7
#9 DUQUESNE	03-21-1	*	34	7-10	.700	6-8	.750	0-0	.000	1	3	4	2.7	0	7	0	0	3	20	11.2
vs #5 Mississippi State	03/26/16	*	23	2-5	.400	1-1	1.000	2-2	1.000	0	1	1	2.6	2	4	2	0	4	7	11.0
vs #2 Texas	03/28/16	*	38	4-10	.400	3-5	.600	0-0	.000	0	1	1	2.5	2	9	2	1	1	11	11.0
vs #2 Oregon State	04/03/16	*	38	5-6	.833	0-1	.000	0-0	.000	1	2	3	2.6	1	7	5	1	1	10	11.0
Totals		17	681	105-181	.580	32-61	.525	10-12	.833	15	44	59	2.6	29	101	35	4	52	252	11.0







10-TIME NATIONAL CHAMPIONS

NINE-STRAIGHT FINAL FOUR TRIPS • 17 FINAL FOURS • 43 CONFERENCE CHAMPIONSHIPS 1995, 2000, 2002, 2003, 2004, 2009, 2010, 2013, 2014, 2015 NATIONAL CHAMPIONS

#11 NURSE, Kia

				Tota	ı	3-Poin	ters	Free th	rows		Rebou	nds								
Opponent	Date	gs	min	fg-fga	pct	3fg-fga	pct	ft-fta	pct	off	def	tot	avg	pf	а	t/o	blk	stl	pts	avg
#16 ST. FRANCIS (BK)	03/21/15	*	26	4-6	.667	4-6	.667	0-0	.000	0	3	3	3.0	1	2	2	1	0	12	12.0
vs #8 Rutgers	3/23/15	*	27	3-6	.500	2-4	.500	0-0	.000	0	3	3	3.0	0	1	1	0	3	8	10.0
vs #5 Texas	3/28/15	*	28	4-9	.444	3-8	.375	2-2	1.000	0	0	0	2.0	3	1	0	0	2	13	11.0
vs #7 Dayton	3/30/15	*	29	2-8	.250	1-1	1.000	1-2	.500	3	2	5	2.8	2	0	0	0	0	6	9.8
vs #1 Maryland	04/05/15	*	26	2-5	.400	1-3	.333	0-0	.000	0	2	2	2.6	2	0	2	0	0	5	8.8
vs #1 Notre Dame	04/07/15	*	28	3-10	.300	1-4	.250	2-2	1.000	1	2	3	2.7	2	0	1	0	1	9	8.8
#16 ROBERT MORRIS	03-19-1	*	27	5-7	.714	2-2	1.000	2-2	1.000	0	0	0	2.3	0	6	0	0	4	14	9.6
#9 DUQUESNE	03-21-1	*	28	2-5	.400	0-1	.000	3-5	.600	0	3	3	2.4	2	0	1	0	0	7	9.3
vs #5 Mississippi State	03/26/16	*	26	3-5	.600	0-1	.000	0-0	.000	0	3	3	2.4	2	5	1	0	0	6	8.9
vs #2 Texas	03/28/16	*	38	2-5	.400	1-1	1.000	6-6	1.000	0	0	0	2.2	0	2	0	0	0	11	9.1
vs #2 Oregon State	04/03/16	*	31	3-6	.500	2-2	1.000	1-2	.500	1	1	2	2.2	1	5	1	0	0	9	9.1
Totals		11	314	33-72	.458	17-33	.515	17-21	.810	5	19	24	2.2	15	22	9	1	10	100	9.1

#30 STEWART, Breanna

				Total		3-Poin	ters	Free th	rows		Rebou	nds								
Opponent	Date	gs	min	fg-fga	pct	3fg-fga	pct	ft-fta	pct	off	def	tot	avg	pf	а	t/o	blk	stl	pts	avg
#8 VANDERBILT	03-25-1	*	27	6-11	.545	1-3	.333	1-2	.500	1	4	5	5.0	3	0	0	3	3	14	14.0
vs #4 Maryland	03-30-1	*	34	7-15	.467	1-3	.333	2-2	1.000	4	4	8	6.5	2	1	1	4	3	17	15.5
vs #2 Kentucky	04-01-1	*	30	8-14	.571	0-1	.000	5-6	.833	1	3	4	5.7	3	2	3	3	0	21	17.3
vs #2 Notre Dame	04-07-1	*	35	10-16	.625	4-5	.800	5-5	1.000	2	3	5	5.5	2	1	1	4	1	29	20.3
vs #5 Louisville	04-09-1	*	30	9-15	.600	3-3	1.000	2-5	.400	3	6	9	6.2	0	3	1	3	3	23	20.8
#16 PRAIRIE VIEW A&M	03/23/14	*	28	8-17	.471	1-4	.250	2-4	.500	0	10	10	6.8	1	4	2	2	1	19	20.5
#9 SAINT JOSEPH'S	3/25/14	*	33	8-14	.571	1-4	.250	4-4	1.000	3	8	11	7.4	1	0	2	5	3	21	20.6
vs #12 BYU	03/29/14	*	36	6-19	.316	0-6	.000	4-5	.800	4	3	7	7.4	0	1	0	4	3	16	20.0
vs #3 Texas A&M	03/31/14	*	29	3-5	.600	1-2	.500	6-6	1.000	1	2	3	6.9	2	4	0	1	0	13	19.2
vs #2 Stanford	4-6-14	*	39	4-10	.400	1-3	.333	9-11	.818	2	5	7	6.9	1	2	1	2	1	18	19.1
vs #2/2 Notre Dame	4-8-14	*	39	10-15	.667	0-2	.000	1-3	.333	5	4	9	7.1	1	4	2	2	0	21	19.3
#16 ST. FRANCIS (BK)	03/21/15	*	30	8-10	.800	0-0	.000	1-2	.500	1	9	10	7.3	0	5	3	2	1	17	19.1
vs #8 Rutgers	3/23/15	*	20	2-5	.400	1-1	1.000	3-6	.500	0	2	2	6.9	2	4	2	2	1	8	18.2
vs #5 Texas	3/28/15	*	31	11-16	.688	2-3	.667	7-8	.875	3	9	12	7.3	2	7	1	3	2	31	19.1
vs #7 Dayton	3/30/15	*	38	8-18	.444	1-4	.250	6-8	.750	4	12	16	7.9	2	1	2	4	1	23	19.4
vs #1 Maryland	04/05/15	*	39	7-13	.538	2-6	.333	9-10	.900	3	5	8	7.9	2	3	2	4	2	25	19.8
vs #1 Notre Dame	04/07/15	*	39	4-8	.500	0-1	.000	0-0	.000	3	12	15	8.3	1	0	1	4	2	8	19.1
#16 ROBERT MORRIS	03-19-1	*	20	5-7	.714	1-3	.333	7-8	.875	2	3	5	8.1	2	4	0	3	8	18	19.0
#9 DUQUESNE	03-21-1	*	34	8-17	.471	1-3	.333	4-5	.800	5	11	16	8.5	2	2	4	5	0	21	19.1
vs #5 Mississippi State	03/26/16	*	25	8-10	.800	2-2	1.000	4-4	1.000	3	11	14	8.8	0	3	1	5	1	22	19.3
vs #2 Texas	03/28/16	*	38	8-15	.533	2-5	.400	3-4	.750	4	9	13	9.0	0	5	5	3	3	21	19.3
vs #2 Oregon State	04/03/16	*	35	7-10	.700	2-2	1.000	0-0	.000	1	7	8	9.0	3	2	0	1	2	16	19.2
Totals		22	709	155-280	.554	27-66	.409	85-108	.787	55	142	197	9.0	32	58	34	69	41	422	19.2







2015-16 UCONN WOMEN'S BASKETBALL 10-TIME NATIONAL CHAMPIONS

NINE-STRAIGHT FINAL FOUR TRIPS • 17 FINAL FOURS • 43 CONFERENCE CHAMPIONSHIPS 1995, 2000, 2002, 2003, 2004, 2009, 2010, 2013, 2014, 2015 NATIONAL CHAMPIONS

#03 TUCK, Morgan

				Total		3-Point	ers	Free th	rows		Rebou	nds								
Opponent	Date	gs	min	fg-fga	pct	3fg-fga	pct	ft-fta	pct	off	def	tot	avg	pf	a	t/o	blk	stl	pts	avg
#16 IDAHO	03-23-1		26	6-11	.545	3-5	.600	3-4	.750	2	1	3	3.0	2	3	1	0	1	18	18.0
#8 VANDERBILT	03-25-1		16	5-10	.500	0-2	.000	1-2	.500	0	0	0	1.5	1	0	0	0	0	11	14.5
vs #4 Maryland	03-30-1		16	4-5	.800	0-0	.000	0-0	.000	0	1	1	1.3	1	1	0	0	0	8	12.3
vs #2 Kentucky	04-01-1		16	1-3	.333	0-1	.000	4-4	1.000	0	3	3	1.8	2	2	1	1	1	6	10.8
vs #2 Notre Dame	04-07-1		26	2-7	.286	0-1	.000	0-0	.000	2	5	7	2.8	2	2	1	1	0	4	9.4
vs #5 Louisville	04-09-1		18	3-8	.375	0-3	.000	0-0	.000	3	4	7	3.5	0	0	4	0	0	6	8.8
#16 ST. FRANCIS (BK)	03/21/15	*	29	12-13	.923	0-0	.000	2-2	1.000	1	2	3	3.4	0	8	2	0	1	26	11.3
vs #8 Rutgers	3/23/15	*	29	7-11	.636	0-1	.000	2-2	1.000	1	6	7	3.9	2	7	3	0	1	16	11.9
vs #5 Texas	3/28/15	*	27	6-11	.545	2-4	.500	0-0	.000	0	5	5	4.0	1	2	1	0	1	14	12.1
vs #7 Dayton	3/30/15	*	38	9-15	.600	0-2	.000	5-7	.714	6	2	8	4.4	3	3	2	0	1	23	13.2
vs #1 Maryland	04/05/15	*	38	10-16	.625	2-4	.500	2-2	1.000	3	6	9	4.8	2	0	2	1	0	24	14.2
vs #1 Notre Dame	04/07/15	*	40	4-13	.308	2-3	.667	2-3	.667	2	3	5	4.8	0	7	3	0	1	12	14.0
#16 ROBERT MORRIS	03-19-1	*	20	3-8	.375	1-3	.333	6-7	.857	2	6	8	5.1	0	2	1	0	2	13	13.9
#9 DUQUESNE	03-21-1	*	35	9-17	.529	1-4	.250	1-1	1.000	5	4	9	5.4	2	7	1	1	1	20	14.4
vs #5 Mississippi State	03/26/16	*	28	7-10	.700	1-3	.333	4-4	1.000	2	4	6	5.4	1	4	2	0	3	19	14.7
vs #2 Texas	03/28/16	*	32	9-14	.643	3-4	.750	1-1	1.000	0	3	3	5.3	2	6	3	0	0	22	15.1
vs #2 Oregon State	04/03/16	*	34	8-13	.615	4-8	.500	1-1	1.000	0	3	3	5.1	0	3	2	0	0	21	15.5
Totals		11	468	105-185	.568	19-48	.396	34-40	.850	29	58	87	5.1	21	57	29	4	13	263	15.5

#15 WILLIAMS, Gabby

				Tota	al	3-Point	ers	Free th	rows		Rebou	nds								
Opponent	Date	gs	min	fg-fga	pct	3fg-fga	pct	ft-fta	pct	off	def	tot	avg	pf	a	t/o	blk	stl	pts	avg
#16 ST. FRANCIS (BK)	03/21/15		14	7-7	1.000	0-0	.000	1-4	.250	1	5	6	6.0	2	0	1	0	1	15	15.0
vs #8 Rutgers	3/23/15		19	3-8	.375	0-0	.000	5-7	.714	4	6	10	8.0	2	1	1	0	2	11	13.0
vs #5 Texas	3/28/15		13	1-4	.250	0-0	.000	0-0	.000	4	2	6	7.3	2	2	2	1	0	2	9.3
vs #7 Dayton	3/30/15		5	0-0	.000	0-0	.000	0-0	.000	0	0	0	5.5	1	1	1	0	0	0	7.0
vs #1 Maryland	04/05/15		6	1-1	1.000	0-0	.000	1-2	.500	0	1	1	4.6	2	1	0	0	0	3	6.2
vs #1 Notre Dame	04/07/15		3	0-1	.000	0-0	.000	0-0	.000	0	0	0	3.8	1	0	0	0	0	0	5.2
#16 ROBERT MORRIS	03-19-1		22	0-1	.000	0-0	.000	2-2	1.000	0	5	5	4.0	0	0	0	0	1	2	4.7
#9 DUQUESNE	03-21-1		14	3-5	.600	0-0	.000	0-0	.000	4	1	5	4.1	1	0	1	0	1	6	4.9
vs #5 Mississippi State	03/26/16		17	3-5	.600	0-0	.000	1-2	.500	1	1	2	3.9	1	2	1	0	3	7	5.1
vs #2 Texas	03/28/16		6	1-1	1.000	0-0	.000	1-2	.500	0	0	0	3.5	3	1	0	0	0	3	4.9
vs #2 Oregon State	04/03/16		15	4-8	.500	0-0	.000	0-0	.000	2	3	5	3.6	2	0	0	0	2	8	5.2
Totals		0	134	23-41	.561	0-0	.000	11-19	.579	16	24	40	3.6	17	8	7	1	10	57	5.2







10-TIME NATIONAL CHAMPIONS

NINE-STRAIGHT FINAL FOUR TRIPS • 17 FINAL FOURS • 43 CONFERENCE CHAMPIONSHIPS 1995, 2000, 2002, 2003, 2004, 2009, 2010, 2013, 2014, 2015 NATIONAL CHAMPIONS

QUICK FACTS

Location:	Storrs, Conn.
Founded:	1881
Enrollment:	30,474
Colors:Nation	nal Flag Blue (Navy) & White
Nickname:	Huskies
Conference:	American Athletic Conference
President:	Susan Herbst, Ph.D
Interim Director of Athle	tics:Rachel Rubin
SWA:	Debbie Corum
Home Courts (capacity):	
	Gampel Pavilion (10,167)
	XI Center (15.558)

WOMEN'S BASKETBALL STAFF

Head Coach: Geno Au	riemma (West Chester '81)
Overall Record:	954-134 (.876) 31st yr.
School Record:	954-134 (.876) 31st yr.
Associate Head Coach:	. Chris Dailey (Rutgers '82)
Assistant Coaches: Sh	ea Ralph (Connecticut '01)
Marisa	Moseley (Boston Univ. '04)
WBB Office Phone:	(860) 486-4756
WBB Office Fax:	(860) 486-5487

2014-15 SEASON REVIEW

Overali Record:	38-1
Home: 14-0; Away: 11-1; Neutra	al: 13-0
American Record (finish):	18-0 (1st)
Final Ranking: No. 1	(ESPN Coaches Poll)
No.	1 (Associated Press)

HISTORY

All-time record:1,046-296 (.775/42nd yr.)
Gampel Pavilion record: 314-19 (.940)
XL Center record: 155-13 (.920)
All-time conference record: 460-89 (.833/33rd yr.)
Conference Regular Season Titles:22
(1989, 1990, 1991, 1994, 1995, 1996, 1997, 1998,
1999, 2000, 2001, 2002, 2003, 2004, 2007, 2008,
2009, 2010, 2011, 2014, 2015, 2016)
Conference Tournament record: 76-13 (.845)
Conference Tournament Titles:21
(1989, 1991, 1994, 1995, 1996, 1997, 1998, 1999,
2000, 2001, 2002, 2005, 2006, 2008, 2009, 2010,
2011, 2012, 2014, 2015, 2016)
NCAA Tournament appearances:
NCAA Tournament record: 108-17 (.864)
National Titles: 10
(1995, 2000, 2002, 2003, 2004, 2009, 2010, 2013,
2014, 2015)

ATHLETIC COMMUNICATIONS

TITTLE TTO CONT	110111011110110
Assoc. Dir./WBB Contact:	Pat McKenna
Cell:	(860) 420-7311
E-mail: pa	atrick.mckenna@uconn.edu
Phone:	(860) 486-2394
Fax:	(860) 486-5085
Gampel Press Row Phone	:(860) 486-1888
XL Press Row Phone:	TBA
Internet Address:	UConnHuskies.com
Twitter Handle	@UConnWBB
Facebook Page	. Facebook.com/UConnWBB
Instagram Account	UConnWBB

Huskies Make Record Ninth-Straight Final Four Trip

With the win over Texas on March 28, UConn advanced to its ninth-straight Final Four and the 17th Final Four overall, which is only one appearance shy of Tennessee's record total. The nine-consecutive Final Fours extends UConn's record as no other team has more than five consecutive Final Four Trips.

UConn	9	2008-16
UConn	5	2000-04
LSU	5	2004-08
Notre Dame	5	2011-15
Stanford	5	2008-12

UConn Has Best NCAA Tournament Winning Percentage All-Time

UConn is making its **28th** consecutive NCAA Tournament appearance - the third-longest such streak nationally. Only Tennessee **(35)** and Stanford **(29)** have longer active streaks of consecutive NCAA Tourney bids. UConn is ranked second overall in NCAA Tournament games played **(125)** and wins **(108)** and is the all-time leader in winning percentage **(.864)**. The Huskies earned a No. 1 seed in the tournament for the 10th-straight year.

TOURNAMENT WINNING PERCENTAGE

(Min. 20 games)

Pct.	Record	Team	Years							
.864	(108-17)	UCONN	1989-2016							
.819	(122-27)	Tennessee	1982-2016							
.741	(80-28)	Stanford	1982-2016							
.724	(55-21)	Duke	1987-2015							
.722 (65-25) Louisiana Tech 1982-2011										
Through 2016 NCAA Tournament Nat. Semi.										

23-Straight Sweet 16's

UConn has advanced to the NCAA Regional Semifinals in each of the past **23** seasons. The last time Connecticut failed to reach the regional semifinals came during the 1993 season when it was defeated by Louisville in the first round at Gampel Pavilion by a 74-71 count. The second-longest active streak of **NINE** belongs to Stanford.

Huskies Round-by-Round in NCAA Tourn.

Below is a quick glance at UConn's roundby-round record in NCAA Tournament games through the 2016 National Semifinal. Geno Auriemma's 21 Final Four wins is tied with Pat Summitt for the most all-time. Tara Vanderveer and Leon Barmore are tied for third with six.

ROUND-BY-ROUND IN NCAA PLAY

First Round 24-2
Second Round 24-2
Sweet Sixteen 23-2
Elite Eight 17-5
National Semifinals 11-6
National Championship 10-0

10 Consecutive Regional Final Trips

UConn earned its 28th consecutive NCAA
Tournament berth this season - all coming since
Geno Auriemma has been head coach. The
Huskies have qualified for the NCAA Tournament
every year dating back to 1989 and have posted
an all-time mark of 108-17, en route to 10
national championships. Saturday's regional
semifinal win over Mississippi State, which
featured the largest margin of victory in a
regional semifinal game all-time, delivered
the Huskies to their 11th-straight appearance in the regional final.

Auriemma Second on NCAA Wins List

Geno Auriemma moved past former Louisiana Tech head coach Leon Barmore into second place for all-time NCAA Tournament victories in 2006, among women's basketball coaches. Auriemma, who has tallied **108** NCAA wins, ranks behind only former Tennessee coach Pat Summitt, who is the all-time leader with **112**.

ALL-TIME NCAA TOURNEY LEADERS

- 1. Pat Summitt (Tennessee) 112
- 2. Geno Auriemma (UConn) 108
- 3. Tara VanDerveer (Stanford) 78 Through 2016 NCAA Tournament Nat. Semi.

UConn as a No. 1 Seed

2016 marks the **19th** time Connecticut has been slotted as a No. 1 seed in the NCAA Tournament and the **10th** season in a row. The Huskies are **90-9** all-time as a No. 1 seed, including **nine** national championships and **15** Final Four appearances. UConn has won **72** of its last **77** NCAA Tournament games it has played when it is a No. 1 seed. UConn advanced to the Fresno Regional Final after receiving a No. 1 seed in 2007 before falling to LSU, 73-50. The 23-point loss to the Tigers marked the largest margin of defeat for the Huskies in an NCAA Tourney game since 1992.

UCONN AS A NO. 1 SEED

1994	Elite Eight
1995	National Champions
1996	Final Four
1997	Elite Eight
1999	
2000	National Champions
2001	Final Four
	National Champions
	National Champions
2007	Elite Eight
2008	
2009	National Champions
	National Champions
2011	Final Four
2012	
	National Champions
2014	National Champions
2015	National Champions
2016	2







10-TIME NATIONAL CHAMPIONS

NINE-STRAIGHT FINAL FOUR TRIPS • 17 FINAL FOURS • 43 CONFERENCE CHAMPIONSHIPS 1995, 2000, 2002, 2003, 2004, 2009, 2010, 2013, 2014, 2015 NATIONAL CHAMPIONS

2015-16 AMERICAN STANDINGS

	Conference		ce	Overall
	W-L	GB	WP	W-L Pct. STK
#1/1 UConn	18-0		1.000	37-0 1.000 W37
#20/20 USF	14-4	4	.778	24-10 .719 L1
Temple	13-5	5	.722	23-11 .645 W3
Memphis	12-6	6	.667	18-13 .600 L2
Tulane	11-7	7	.611	23-12 .656 L1
Tulsa	8-10	10	.444	12-19 .387 L1
SMU	7-11	11	.389	13-18 .419 L1
East Carolina	6-12	12	.333	13-19 .406 L1
Cincinnati	4-14	14	.222	8-22 .267 L4
UCF	4-14	14	.222	7-23 .233 L2
Houston	2-16	16	.111	6-24 .200 L2

Final Regular Season Standings

FOW: ----- Serithia Hawkins, Houston

POW: ----- Courtnie Latham, Tulane

FOW: ----- Napheesa Collier, UConn

POW: ----- Breanna Stewart, UConn

FOW: -----Taylor Emery, Tulane

AMERICAN PLAYER AND FRESHMAN OF THE WEEK

November 16	January 11
POW: Courtney Williams, USF	POW: Kitija Laks, USF
FOW: Dai'ja Thomas, SMU	FOW:Meredith Schulte, Tulane
,	
November 23	January 18
POW: Breanna Stewart, UConn	POW: Courtney Williams, USF
FOW:Taylor Emery, Tulane	FOW: Katie Lou Samuelson, UConn
3	,
November 30	January 25
POW: Breanna Stewart, UConn	POW: Ariel Hearn, Memphis
FOW: Kayla Thigpen, UCF	FOW: Kitija Laks, USF
inayin iingpiii, e ii	, ,
December 7	February 1
POW: Alisia Jenkins, USF	POW: Alliya Butts, Temple
FOW: Katie Lou Samuelson, UConn	FOW:Kitija Laksa, USF
, , , , , , , , , , , , , , , , , , , ,	3
December 14	February 8
POW: Alliya Butts, Temple	POW: Ariel Hearn, Memphis
FOW: Napheesa Collier, UConn	FOW: Kitija Laks, USF
itaphicosa comer, cocim	i Ciri
December 21	February 15
POW: Ariel Hearn, Memphis	POW: Breanna Stewart, UConn
I OW And Hearn, Memphis	i Ovv Di caillia Stevvait, Occilii

014	4, 2015 NATION	AL CHAIVIPI	ONS
AS	SOCIATED PRESS TOP	25 (2/29/16)	
#	School Record	Record	Pts
1	UConn (32)	28-0	800
2	Notre Dame	28-1	756
2 3 4 5 6	South Carolina	28-1	747
4	Baylor	29-1	704
5	Maryland	27-3	662
6	Texas	26-2	642
7	Louisville	24-6	578
8	Oregon State	25-4	550
9	Ohio State	23-6	549
10	Arizona State	25-5	499
11	Stanford	24-6	469
12	UCLA	22-7	437
13	Kentucky	21-6	415
14	Florida State	23-6	414
15	Texas A&M	21-8	356
16	Mississippi State	24-6	326
17	Syracuse	23-6	272
18	DePaul	24-7	236
19	Michigan State	22-7	233
20	South Florida	21-7	157
21	Miami (FL)	22-7	150
22	West Virginia	22-8	96
22	Colorado State	26-1	96
24	Oklahoma	19-9	81
25	Florida	22-7	76
	A TODAY COACHES POLL		
#	School Record	Record	Pts
1 2 3 4	UConn (32)	32-0	800
2	South Carolina	31-1	756
3	Notre Dame	31-1	746
4	Baylor	33-1	706
5	Maryland	30-3	670
6 7	Oregon State	28-4	637
7	Texas	28-4	602
8	Louisville	25-7	560
9	Ohio State	24-7	502
10	Florida State	23-7	468
11	Arizona State	25-6	465
10	LICLA	24.0	4.40

1	UConn (32)	32-0	800
2	South Carolina	31-1	756
3	Notre Dame	31-1	746
4 5	Baylor	33-1	706
5	Maryland	30-3	670
<u>6</u>	Oregon State	28-4	637
7	Texas	28-4	602
8	Louisville	25-7	560
	Ohio State	24-7	502
10	Florida State	23-7	468
11	Arizona State	25-6	465
12	UCLA	24-8	448
13	Kentucky	23-7	409
14	Mississippi State	26-7	378
15	Syracuse	25-7	355
16	Stanford	24-7	328
17	Michigan State	24-8	310
18	Texas A&M	21-9	273
19	Miami	24-8	230
20	South Florida	23-9	206
21	DePaul	25-8	161
22	Colorado State	31-1	127
23	Oklahoma	21-10	94
24	Florida	22-8	59
25	St John's	23-9	24
25	West Virginia	24-9	24
	·		

	AP	Coaches
Preseason	1	1
Week 1	1	1
Week 2	1	1
Week 3	1	1
Week 4	1	1
Week 5	1	1
Week 6	1	1
Week 7	1	1
Week 8	1	1
Week 9	1	1
Week 10	1	1
Week 11	1	1
Week 12	1	1
Week 13	1	1
Week 14	1	1
Week 15	1	1
Week 17	1	1
Final	1	1



January 4

December 28



FOW: ----- Tolulope Omokore, UCF

POW: ----- Courtney Williams, USF

FOW: --- Katie Lou Samuelson, UConn

POW: ----- Breanna Stewart, UConn

FOW: --- Katie Lou Samuelson, UConn

February 22



10-TIME NATIONAL GHAMPIONS

NINE-STRAIGHT FINAL FOUR TRIPS • 17 FINAL FOURS • 43 CONFERENCE CHAMPIONSHIPS 1995, 2000, 2002, 2003, 2004, 2009, 2010, 2013, 2014, 2015 NATIONAL CHAMPIONS

UConn Among All-Time NCAA Win Leaders

UConn currently ranks second among Division I schools in all-time wins in the NCAA Tournament:

MOST WINS IN NCAA TOURNEY PLAY

Tennessee	123 (35)
UConn	108 (28)
Stanford	78 (30)
Louisiana Tech	65 (27)
Georgia	55 (31)
Duke	56 (22)
Notre Dame	54 (22)
Purdue	46 (25)
North Carolina	47 (26)
LSU	42 (23)
Vanderbilt	39 (27)
Rutgers	36 (24)
Old Dominion	34 (25)
Thursday 2011	10444111 10 10

Through 2016 NCAA National Semifinal

Since 2000

UConn boasts a record of **83-7** in NCAA Tournament games since 2000. During that span the Huskies have advanced to **14** Final Fours and captured a total of **nine** NCAA National Championships. **UConn has won 23-straight NCAA Tournament Games**, which surpassed **Tennessee's previous record of 21-straight NCAA Tournament** victories.

Huskies Wrap Up 43rd Conference Title

With their 88-41 win over SMU on February 24, UConn clinched the outright American Athletic Conference Regular-Season title. The championship marks UConn's **22nd** conference regular-season title and the team recently polished off its **21st** conference tournament title with a win over #20/20 USF on March 7. UConn finished the conference regular season with an undefeated record for the **12th** time in program history and has won **63-straight** AAC games (regular season and tournament) since the league's inception prior to the 2013-14 season.

Senior Trio Oversees One of Best Four-Year Stretches of All-Time

The senior trio of Moriah Jefferson, Breanna Stewart and Morgan Tuck have been a part of one of the most successful four-year spans in women's basketball history. The tandem has combined to win 150 games since the begining of the 2012-13 season which is TIED FOR THE MOST in NCAA history. UConn owns the TOP-EIGHT four-year stretches in the history of the sport. See chart below (leg work done by Jim Fuller of the New Haven Register)

Wins	Team, Span	Record
150	UConn 2007-11	150-4
(Moore, Dixo	n)	
150	UConn 2012-16	150-5
(Jefferson, S	tewart, Tuck)	
147	UConn 2008-12	147-7
(Hayes)		
146	UConn 2006-10	146-6

(Charles, Ferna	andes, Gardler, Greene,	McLarren)
146	UConn 2011-15	146-10
(Mosqueda-Lev	vis, Stokes)	
144	UConn 1999-03	144-5
(No seniors)		
144	UConn 2010-14	144-11
(Dolson, Hartle	ey)	
143	UConn 2009-13	143-11
(Buck, Doty, Fa	ıris)	
143	Notre Dame 2010-14	143-10
(McBride, Brak	er, Achonwa)	
141	Notre Dame 2011-16	141-8
(Mabrey, Huffn	nan, Cable)	

10 for 10!

With the 63-53 win over No. 2/2 Notre Dame on April 7, UConn claimed its 10th national championship in its 10th appearance in a national championship game. Below is a list of teams to win multiple national championships and how many appearances they have made in a national title game.

School	NC's	NC Games
UConn	10	10
Tennessee	8	13
Baylor	2	2
La. Tech	2	4
Stanford	2	4
USC	2	3

Breanna Stewart is First Three-Time Final Four MOP

After averaging 16.5 points 11.0 rebounds per game in UConn's wins over Maryland and Notre Dame en route to national title number 10, Breanna Stewart earned her third-straight Final Four Most Outstanding Player honor and became the only player to be named MOP three times. Four other players, Cheryl Miller (84 and 85), Chamique Holdsclaw (97 and 98), Diana Taurasi (03 and 04) and Candace Parker (07 and 08) were selected as the Final Four MOP twice. Stewart was joined on the All-NCAA Tournament Team by Moriah Jefferson and Morgan Tuck.

NCAA Tournament Games in Connecticut

UConn is **53-4** all-time in NCAA Tournament games played in the state of Connecticut. UConn is **11-1** at Bridgeport's Webster Bank Arena, 4-0 at the XL Center, **38-2** at Gampel Pavilion and 0-1 at the Greer Fieldhouse. UConn's last NCAA Tournament loss in Connecticut was a 63-61 overtime setback to No. 4 Duke in the Elite Eight on March 28, 2006. The Huskies have won **50** of their last **51** NCAA Tournament games played in the Nutmeg State.

Another 30-Win Campaign

With its win over East Carolina on March 5, 2016 UConn secured its 11TH-STRAIGHT 30-win season, which extended the Huskies' NCAA record streak. Duke was the previous record holder with seven-consecutive 30-win seasons from 2001-07. UConn has won at least

30 games in a season 19 times, all since 1993-94. UConn has won 30-plus games in **21** of the past **23** seasons overall with the only exceptions coming in 1998-99 (29 wins) and 2004-05 (25).

Three Huskies Earn AP All-America Honors

The senior triumvirate of Moriah Jefferson, Breanna Stewart and Morgan Tuck each earned All-America honors from the Associated Press. Jefferson and Stewart were each named to the First Team while Morgan Tuck earned second team status. Stewart is one of only six players all-time to be selected as an AP First Team All-American at least three times.

Williams Steps in for Tuck

Gabby Williams started in place of the injured Morgan Tuck on January 20 against UCF and the Huskies did not miss a beat. Williams scored a career-high 19 points on a career-best 9-11 from the floor in the win over the Knights. She also pulled down seven boards and recorded three steals. Williams matched her career high of 19 points on 9-9 shooting and also pulled down 11 boards in UConn's win at Temple on February 14.

Kia Nurse Breaks Out Against ECU

Sophomore guard Kia Nurse scored a seasonhigh 20 points on 8-11 shooting in UConn's victory over ECU on February 6. Nurse had not scored in double-figures over the previous eight games.

All-Time vs. Ranked Foes

Connecticut has an all-time record of **229-61** (.790) versus Top-25 AP ranked teams. UConn is **57-24** all-time on the road against ranked opponents and **33-11** in road games against ranked teams since 2004-05.

Huskies Avoid Back-To-Back Losses

The Huskies have not lost back-to-back games since the 1992-93 season. The last time UConn dropped consecutive games was during the 1992-93 season when they lost against Providence (3/7/93) and Louisville (3/17/93). Connecticut has gone **848** games without back-to-back defeats. The Huskies are **57-0** following a loss during the streak.

Auriemma Overtakes Barmore as All-Time Winning Percentage Leader

With the win over SMU on 12/27/14, Geno Auriemma's winning percentage moved from .86876 to .86888 to overtake former Louisiana Tech coach Leon Barmore's all-time mark.

Name, Team	Record	Pct.
1. Geno Auriemma, UConn	954-134	.8768
2. Leon Barmore, La. Tech.	576-87	.8688
3. Pat Summitt, Tennessee	1,098-208	.8407







10-TIME NATIONAL GHAMPIONS

NINE-STRAIGHT FINAL FOUR TRIPS • 17 FINAL FOURS • 43 CONFERENCE CHAMPIONSHIPS 1995, 2000, 2002, 2003, 2004, 2009, 2010, 2013, 2014, 2015 NATIONAL CHAMPIONS

ALL-TIME WINNINGEST COACHES			
By Percentage			
Name, Team (next game)	Yrs.	Record	Pct.
1. *Geno Auriemma, UConn (vs. NCAA National Final)	31st	954-134	.8768
2. Leon Barmore, Louisiana Tech	20	576-87	.8687
3. Pat Summitt, Tennessee	38	1,098-208	.8407
4. *Kim Mulkey, Baylor	16	472-92	.8369
5. *Tara VanDerveer, Stanford	35	980-225	.8132
By Victories Name, Team (next game)	Yrs.	Victories	
By Victories	Yrs. 38	Victories 1,098	
By Victories Name, Team (next game)			
By Victories Name, Team (next game) 1. Pat Summitt, Tennessee	38	1,098	
By Victories Name, Team (next game) 1. Pat Summitt, Tennessee 2. *Tara VanDerveer, Stanford	38 35	1,098 980	
By Victories Name, Team (next game) 1. Pat Summitt, Tennessee 2. *Tara VanDerveer, Stanford 3. *Sylvia Hatchell, North Carolina	38 35 41	1,098 980 975	
By Victories Name, Team (next game) 1. Pat Summitt, Tennessee 2. *Tara VanDerveer, Stanford 3. *Sylvia Hatchell, North Carolina 4. *C. Vivian Stringer, Rutgers	38 35 41 45	1,098 980 975 970	

DOUBLE-DOUBLES	5	
Player	2015-16	Career
Breanna Stewart	16	41
Saniya Chong	0	1
Napheesa Collier	1	1
Moriah Jefferson	0	1
Gabby Williams	4	9
Morgan Tuck	2	3
Natalie Butler	1	25
Chart is in honor of	Rich Elliott	

November Reign

The loss vs. Stanford on November 30, 2014 broke UConn's 55-game winning streak in the month of November. Prior to November 17, UConn's most recent loss prior to the Stanford defeat in November came on 11/21/2004, a 71-65 setback to North Carolina. UConn has now been perfect in 18 of its last 20 Novembers and has won 63 of it's last 64 games in November.

Huskies Against the Top-10

Connecticut is **53-10** against teams ranked in the top-10 since the start of the 2008-09 season. The Huskies had won 16 games in-a-row against teams ranked in the AP top-10 until the 71-59 loss at Stanford on December 30, 2010. **UConn is 109-46 all-time vs. the AP top-10, including 93-28 since the beginning of the 1999-00 season.**

Huskies vs. Unranked Opponents

UConn has won its last **108** games vs. unranked opponents, dating back to a 57-56 loss vs. St. John's on Feb. 18, 2012. Since the 1993-94 season, the Huskies boast an incredible **562-9** (.984) record against unranked foes, including a current stretch of **285** wins in **286** such contests.

UConn and Home Winning Streaks

The Huskies have been on either the giving or receiving end of snapping the five most prominent home winning streaks in the history of the sport. UConn snapped Baylor's 69-game home winning streak with a 66-55 victory in Waco on January 13, 2014.

1. 99	UConn	St. John's (2/18/12)
2. 82	Stanford	UConn (12/29/12)
T3. 69	Tennessee	UConn (1/2/96)
T3. 69	UConn	Duke (1/3/04)
T3. 69	Baylor	UConn (1/13/14)
UConn's	current home	e winning streak is 49. The
Huskies	snapped No	otre Dame's 33-game
home w	inning strea	k on 12/6/14 and South
Carolina	a's 45 game	streak on 2/8/16.

Team That Broke Streak

Marching Orders

UConn has won **70** of its last **72** games played in March. March 2013 was the first time UConn had lost multiple games in the calendar's third month, since March of 1993.

Stewie Reaches 1,000 Career Rebounds

Senior forward Breanna Stewart snared her 1,000th career rebound on January 28 at Tulsa to become the sixth member of UConn's 1,000-rebound club.

REBOUNDS

1.	1367 Tina Charles, 152 games, 2006-10
2.	1276 Maya Moore, 154 games, 2007-11
3.	1268 Rebecca Lobo, 126 games, 1992-95
4.	1169 B. Stewart, 151 games, 2012-pres.
5.	1101 - Stefanie Dolson, 154 games, 2010-14
6.	1054 Jamelle Elliott, 135 games, 1993-96

RECORDS BREAKDOWN

RECORDS BREAKD			
	14-15	15-16	
Leading at the half:	37-1	36-0	17-0
Trailing at half:	1-0	1-0	1-0
Tied at the half:	0-0		0-0
Playing overtime:	0-1		0-0
Ch ti	21.0	27.0	11.0
Shooting 50% or better:	31-0 7-1	27-0 9-0	11-0
Shooting between 40-49.9%:			6-0
Shooting less than 40%:	0-0	1-0	1-0
Opponent shoots 50% or better:	0-0		1.0
Opponent shoots between 40-49.9%:	3-1	6-0	1-0
Opponent shoots between 30-39.9%:	20-0	17-0	7-0
Opponent shoots between 20-29.9%:	12-0	13-0	9-0
Opponent shoots less than 20%:	3-0	1-0	1-0
IICann autrahaunda ita annanant.	34-0	22.0	18-0
UConn outrebounds its opponent: Opponent outrebounds UConn:	4-1	33-0 3-0	0-0
Teams are tied in rebounds:	0-0	1-0	0-0
UConn has 10 or more steals:	19-0	28-0	14-0
UConn shoots 70%+ FT's:	22-0	29-0	16-0
Bench outscores opponent bench:	25-0	29-0	18-0
bench outscores opponent bench.	23-0	27-0	10-0
Scoring less than 50 points:	0-0		
Scoring 50-59 points:	0-0		
Scoring 60-69 points:	1-0	1-0	0-0
Scoring 70-79 points:	2-0	6-0	3-0
Scoring 80-89 points:	17-1	14-0	7-0
Scoring 90-99 points:	14-0	11-0	5-0
Scoring 100 points or more:	4-0	5-0	3-0
	12-0	11-0	8-0
Allowing 40 points or less: Allowing 41-49 points:	8-0		6-0
		10-0	
Allowing 50-59 points:	10-0	10-0	3-0
Allowing 60-69 points:	6-0	2-0	1-0
Allowing 70-79 points:	2-0	2-0	
Allowing 80-89 points:	0-1	1-0	
Allowing 90 points or more:	0-0		
Playing in Gampel Pavilion:	8-0	9-0	6-0
	6-0	6-0	3-0
Playing in XL Center: Playing on the road:	11-1	14-0	9-0
	12-0	8-0	9-0
Playing on a neutral floor:	12-0	0-0	
Game is decided by 1-4 points:	0-1		0-0
Game is decided by 5-9 points:	0-0		0-0
Game is decided by 10-19 points:	4-0	5-0	1-0
Game is decided by 20+ points:	34-0	32-0	17-0
dame is decided by 201 points.	37 0	32 0	17 0
Playing at night:	22-1	28-0	12-0
Playing in the afternoon:	13-0	9-0	5-0
Playing on SNY	17-0	17-0	11-0
Playing on National Television:	19-1	19-0	5-0
- taying on Mational Tolovision	.,	., 0	
One Player in double-figures:	0-0		0-0
Two Players in double-figures:	0-0	1-0	1-0
Three Players in double-figures:	4-0	8-0	3-0
Four Players in double-figures:	14-1	14-0	5-0
Five Players in double-figures:	16-0	9-0	5-0
Six Players in double-figures:	4-0	4-0	3-0
Eight Players in double-figures:	0-0	1-0	1-0
No Players with double figures:	0-0	10	0-0
In November	5-1	4-0	0-0
In December	6-0	7-0	1-0
In January	8-0	9-0	9-0
In February	9-0	9-0	8-0
In March	0.0	7-0	0-0
	8-0		
In April	2-0	1-0	
	2-0	1-0	
On Monday	2-0 7-1		1-0
On Monday On Tuesday	7-1 3-0	1-0 10-0	0-0
On Monday	2-0 7-1	1-0	
On Monday On Tuesday On Wednesday On Thursday	7-1 3-0 5-0	1-0 10-0 10-0	0-0 8-0 0-0
On Monday On Tuesday On Wednesday On Thursday On Friday	7-1 3-0	1-0 10-0	0-0 8-0
On Monday On Tuesday On Wednesday On Thursday	7-1 3-0 5-0	1-0 10-0 10-0	0-0 8-0 0-0
On Monday On Tuesday On Wednesday On Thursday On Friday	7-1 3-0 5-0	1-0 10-0 10-0 2-0	0-0 8-0 0-0 1-0







10-TIME NATIONAL CHAMPIONS

NINE-STRAIGHT FINAL FOUR TRIPS • 17 FINAL FOURS • 43 CONFERENCE CHAMPIONSHIPS 1995, 2000, 2002, 2003, 2004, 2009, 2010, 2013, 2014, 2015 NATIONAL CHAMPIONS

<u>UConn on Third-Longest Winning Streak in</u> NCAA History

UConn's current winning streak is the secondlongest in NCAA-history. UConn has won **121** of its last **122** games.

90	11/16/08-12/30/10
74	11/23/14-PRESENT
70	11/9/01-3/11/03
47	3/23/13-11/17/14
35	11/26/94- 4/2/95
33	11/17/96-3/22/97
30	2/5/00-1/13/01
24	1/5/11-3/29/11
21	1/9/94 – 3/24/94
21	11/11/07-2/5/08
20	1/18/95-3/25/95

Huskies in February

UConn enters today's game with an all-time record of **242-100** in games played during the month of February. The Huskies have won **72** of their last **78** games played during the month.

Huskies in January

UConn boasts an all-time mark of **266-85** in games played in the month of January. **UConn has now won 82 of its last 84 contests in the calendar's first month.**

Huskies in December

The Huskies sport a **198-56 (.774)** record during calendar's last month. UConn has won **123** of its last **128** games played in December, dating back to 12/30/93.

The Big 50

During the April 3, 2011 Final Four showdown with Notre Dame, the Irish snapped UConn's string of **263** consecutive games without allowing an opponent to shoot over .500 from the field. The Irish shot 51.9 percent in the national semifinal victory over the Huskies. Notre Dame is the only opponent in the last **442** games to shoot over 50 percent from the floor against UConn.

Excellent at the XL

UConn boasts an all-time mark of **155-13 (.920)** in games played at the XL Center. UConn has won **80 of its last 83** games played at the XL Center.

Good Luck Mohegan Sun Arena

With its win over USF on March 7, UConn improved to **11-0** all-time at Mohegan Sun Arena. The Huskies are also a spotless **9-0** in the Arena over the last three years in American Athletic Conference Tournament action.

THE LAST TIME	
UConn Scored 100+ Points	101-49, vs. RMU (Mar. 19, 2016)
UConn Scored 90-99 Points	98-38, Mississippi State (Mar. 26, 2016)
UConn Scored 39 or Fewer Points	88-39, at Vanderbilt (Dec. 29, 1992)
Opponent Scored 100+ Points	113-102 (W) at UCLA (Nov. 17, 1998)
Opponent Scored 90-99 Points	75-90, vs. Notre Dame (N) (Mar. 30, 2001)
Opponent Scored 80-89 Points in Regulation	81 vs. Notre Dame (December 5, 2015)
Opponent Scored 30-39 Points	98-38, Mississippi State (Mar. 26, 2016)
Opponent Scored 29 or Fewer Points	87-28, at SMU (Jan. 11, 2015)
UConn Won in Overtime	75-65, vs. South Florida (Dec. 1, 2004)
Opponent Won in Overtime	88-86, at Stanford (November 17, 2014)
UConn Won by 50+ Points	98-38, (+60), Mississippi State (Mar. 26, 2016)
UConn Won by 40-49 Points	97-51, (+46) vs. Duquesne (March 21, 2016)
UConn Lost by 25+ Points	(-25), at Providence (Feb. 2, 1992)
UConn Shot 60.0 - 64.9 % FG%	.627 (37-59), Mississippi State (Mar. 26, 2016)
	2 (40-57), vs. St. Francis Brooklyn (March 21, 2015)
UConn Shot Less Than 30 % FG%	.298 (17-57), vs. Seton Hall (Jan. 15, 2003)
UConn Shot Less Than 25 % FG%	.241 (14-58), at Vanderbilt (Dec. 29, 1992)
UConn Shot Less Than 20 % FG % in a Half	.172 (5-29 in 1st half), vs. Stanford (April 6, 2010)
Opponent Shot 29.9% - 20% FG%	.286 (18-63) Mississippi State (Mar. 26, 2016)
Opponent Shot Less Than 20% FG%	.179 (10-56), at Tulsa (Jan. 27, 2016)
UConn Shot 90% or Better FT%	.933 (14-15) vs. Texas (March 28, 2015)
UConn Had 60+ Rebounds	63, vs. Fairleigh Dickinson (Nov. 25, 2011)
UConn Had 50+ Rebounds	51 vs. Duquesne (Mar. 21, 2016)
UConn Had 25+ Turnovers	35 at Notre Dame (March 4, 2013)
	26 at Notre Dame (Jan. 7, 2012)
	26, at Georgetown (Feb. 26, 2011)
UConn Had Less Than SEVEN Turnovers	6, vs. Texas (March 28, 2015)
	6, vs. Cincinnati (February 3, 2015)
UConn Had Four or Fewer Turnovers	3, vs. Pittsburgh (Feb. 22, 2005)
UConn Forced 30+ Turnovers	34, vs. Memphis (January 30, 2016)
UConn Had 20+ Steals	21, vs. RMU (Mar. 19, 2016)
	23, vs. Hofstra (December 22, 2005)
UConn Had 30+ Assists	31, vs. SMU (February 4, 2014)
UConn Had 15+ Blocked Shots	15, vs. SMU (January 23, 2016)
Opponent had 20+ Steals	21, vs. Miami, (Feb. 8, 2004)
Opponent Had 20-24 Assists	20, vs. Robert Morris (March 19, 2016)
	20, vs. Maryland (N) (Dec. 28, 2015)
	20, vs. Stanford (N), (Apr. 6, 2008)
Opponent Had 10+ Blocked Shots	11, at Baylor (Dec. 18, 2011)
UConn Trailed at the Half	25-24, vs. USF (Feb. 29, 2016)

SIX PLAYERS IN DOUBLE FIGURES

Samuelson (22), Stewart (18), Jefferson (14), Nurse (14), Collier (14), Tuck (13) vs. Robert Morris (Mar. 19, 2016)

EIGHT PLAYERS IN DOUBLE FIGURES

Stewart (16), Tuck (14), Chong (13), Williams (13), Butler (11), Collier (11), Jefferson (10), Nurse (10) vs. Cincinnati (December 30, 2015)

THREE UCONN PLAYERS SCORED 20 OR MORE POINTS

Moriah Jefferson (20), Morgan Tuck (20), Breanna Stewart (21) vs. Duquesne (March 21, 2016)

UCONN PLAYER WITH 15 OR MORE REBOUNDS

Breanna Stewart (16) | vs. Dayton (March 30, 2015)

UCONN PLAYER WITH 10 OR MORE ASSISTS

Breanna Stewart (10) | vs. Colgate (December 10, 2015)

UCONN PLAYER WITH SIX OR MORE STEALS

Breanna Stewart (8) | vs. Robert Morris (Mar. 19, 2016)

OPPONENT PLAYER SCORED 20+ POINTS IN A HALF

Marian Mabrey (21 in First Half) | vs. Notre Dame (December 5, 2015)

UConn Player Scored 40+ points: Maya Moore (41), vs. Florida State (Dec

UConn Player with **SEVEN** or More Blocks: Breanna Stewart (9) vs. SMU (January 23, 2016) UConn Player Scored 30-39 points: Breanna Stewart (31) vs. Texas (March 28, 2015)







10-TIME NATIONAL GHAMPIONS

NINE-STRAIGHT FINAL FOUR TRIPS • 17 FINAL FOURS • 43 CONFERENCE CHAMPIONSHIPS 1995, 2000, 2002, 2003, 2004, 2009, 2010, 2013, 2014, 2015 NATIONAL CHAMPIONS

Huskies Have Not Lost Many Halves

During UConn's last 380 halves, the Huskies have been outscored 19 times. UConn lost the second half of the Baylor game on 12/18, the second half at Louisville on 2/7, the first half against St. John's on 2/18, both halves against Notre Dame on 2/27, the second half against ND on 4/1, the first half against ND on 1/5/13, the second half of the Marquette game (1/12/13), the second half of the Baylor game on (2/18), the second half of the Notre Dame game on 3/4/13, the first half of the Notre Dame game (3/12), the second half vs. Rutgers on 3/9/14, the second half at Stanford on 11/17/14, the second half at USF on 3/2/15, the second half of the American Championship Game vs. USF on 3/9/15, the first half of the regional final win over Dayton on 3/30/15 and the first half of the USF game on 2/29/16.

Huskies Against the Top-Five

Connecticut has won 27 of the last 35 games it has played against opponents ranked in the AP top-five, including the last 13 in-a-row. In fact, UConn has posted a margin of victory of +15.0 points per game over those 35 games. UConn is 58-28 all-time vs. the AP top-five, including 50-18 since the beginning of the 1999-00 season.

Date	Opponent	Score
2-8-16	#2 South Carolina	W, 66-54
12-5-15	#3 Notre Dame	W, 91-81
4-7-15	#2 Notre Dame	W, 63-53
4-5-15	#3 Maryland	W, 81-58
2-9-15	#1 South Carolina	W, 87-62
12-6-14	#2 Notre Dame	W, 76-58
4-8-14	#2 Notre Dame	W, 79-58
3-10-14	#3 Louisville	W, 72-52
3-3-14 2-9-14	#3 Louisville	W, 68-48
2-9-14	#4 Louisville	W, 81-64
12-17-13	#2 Duke	W, 83-61
11-11-13	#3 Stanford	W, 76-57
4-7-13	#2 Notre Dame	W, 83-65
3-12-13	#2 Notre Dame	L, 61-59
3-4-13	#2 Notre Dame	L, 96-87 (30T)
2-18-13	#1 Baylor	L, 76-70
1-21-13	#4 Duke	W, 79-49
1-5-13	#5 Notre Dame	L, 73-72
12-29-12	#1 Stanford	W, 61-35
4-1-12	#4 Notre Dame	L, 83-75
3-6-12	#3 Notre Dame	W, 63-54
2-27-12	#3 Notre Dame	L, 72-59
1-30-12	#5 Duke	W, 61-45
1-7-12	#3 Notre Dame	L, 74-67 ^{от}
12-18-11	#1 Baylor	L, 66-61
11-21-11	#3 Stanford	W, 68-58
1-31-11	#3 Duke	W, 87-51
11-16-10	#2 Baylor	W, 65-64
4-6-10	#2 vs. Stanford	W, 53-47
1-16-10	#3 Notre Dame	W, 70-46
12-23-09	#2 Stanford	W, 80-68
4-5-09	#2 vs. Stanford	W, 83-64
3-10-09	#5 Louisville	W, 75-36
1-19-09	#2 at North Carolina	W, 88-58
11-30-08	#4 Oklahoma	W, 106-78

<u>Different Jefferson Added to a Rushmore of Sorts</u>

Senior point guard Moriah Jefferson enters today's game with 654 career assists and 352 career steals. She became only the second Husky all-time (along with former national player of the year Jennifer Rizzotti) to accumulate at least 600 assists and at least 300 steals and is second in school history in both categories. JEFFER-SON BECAME UCONN'S ALL-TIME ASSISTS LEADER IN THE NATIONAL SEMIFNAL WIN OVER OREGON STATE, SURPASSING DIANA TAURASI'S PREVIOUS MARK.

Chona Steps Up for Injured Jefferson

Junior guard Saniya Chong earned her first start in over a year when she stepped into the starting lineup for the injured Moriah Jefferson on January 6 vs. Tulsa. Chong was outstanding, scoring 18 points and dishing-out four assists against only one turnover in 29-minutes of action.

Regular Season Non-Conference

Below is a look at how UConn has done in regular-season non-conference games since 1993-94. Connecticut has won **114** of its last **118** regular-season non-conference games and had won 53 in-a-row prior to the streak-snapping loss at Stanford during the 2010-11 season.

Huskies vs. Non-Conference Opponents in

Year	W	L	Pct.
1993-94	7	1	.875
1994-95	8	0	1.000
1995-96	10	2	.833
1996-97	9	0	1.000
1997-98	11	1	.917
1998-99	7	3	.700
1999-00	11	1	.917
2000-01	10	1	.909
2001-02	14	0	1.000
2002-03	13	0	1.000
2003-04	10	1	.909
2004-05	7	4	.636
2005-06	12	2	.857
2006-07	11	2	.846
2007-08	14	0	1.000
2008-09	14	0	1.000
2009-10	14	0	1.000
2010-11	13	1	.929
2011-12	13	1	.929
2012-13	13	1	.929
2013-14	13	0	1.000
2014-15	10	1	.909
2015-16	11	0	1.000

UConn And the AP Poll

UConn is **379-15** (.960) all-time when playing as the nation's No. 1 ranked team in the Associated Press Top 25. The Huskies' most recent loss when ranked No. 1 came on November 17, 2014 vs. Stanford. **UConn is 95-7 all-time when playing as the No. 2 ranked team.** The Huskies have been ranked in the AP Poll for **429** consecutive weeks. (2/29) **Prior to the 1/9/12 poll, the Huskies had**

been ranked either No. 1 or No. 2 every week since the final poll of the 2006-07 season, a span of voting 65 weeks.

The Huskies have been ranked No. 1 (AP) for a record-total of **201** weeks in the program's history - the most of any program.

UConn's run as the nation's top-ranked squad (2008-11) was the longest in program history and spanned **51** weeks - the longest in the history of the AP Poll.

Its shortest stretch at the top spot are a pair of one-week stays ...

(Feb. 24-March 1, 2004 and Dec. 31, 2012 - Jan. 6, 2013)

UConn has been ranked in the top-10 of the AP Poll for **207**-straight weeks.

UConn has been ranked No. 1 in the final AP Poll **10** times in its history (2010-11, 2009-10, 2008-09, 2007-08, 2002-03, 2001-02, 2000-01, 1999-00, 1996-97, 1994-95)

UConn has begun the season as the top-ranked team in the AP Poll in 1995-96, 1999-00, 2000-01, 2001-02, 2003-04, 2008-09, 2009-10, 2010-11 and 2013-14, 2014-15, 2015-16

UConn has gone on to capture the NCAA
National Championship in six of the previous 10
seasons in which it opened the season ranked
No. 1, most recently in 2009, 2010, 2014, 2015
The Huskies have gone on to qualify for the
NCAA Final Four in each of the 10 seasons they
have begun as the nation's top-ranked squad.
This year marks the 16th time UConn has been
included in the top-five of the Preseason Poll.
UConn has gone wire-to-wire ranked No. 1 five
times in its history.

Stewie Reaches Elite Milestone

Senior forward Breanna Stewart enters today's game with **411** career blocked shots and **418** career assists. On Wednesday, December 9, Stewart became the only player in NCAA history, since blocked shots became an official statistic*, to reach the 300-block, 300-assist plateau. (Hat tip to the New Haven Register's Jim Fuller for finding this gem.

*Blocked shots became an official NCAA statistic in 1988

2015-16 "Hustle Stats"

		Charges		Hit
	Player	Taken	Deflections	Floor
2	Pulido		6	2
<u>2</u> 3	Tuck	1	99	7
4	Jefferson	1	170	26
11	Nurse	8	96	20
12	Chong		38	7
15	Williams	1	171	20
20	Lawlor		6	1
22	Ekmark		8	2
24	Collier		119	22
30	Stewart	7	195	24
33	Samuelson	10	102	16
51	Butler		32	5







10-TIME NATIONAL CHAMPIONS

NINE-STRAIGHT FINAL FOUR TRIPS • 17 FINAL FOURS • 43 CONFERENCE CHAMPIONSHIPS 1995, 2000, 2002, 2003, 2004, 2009, 2010, 2013, 2014, 2015 NATIONAL CHAMPIONS

UCONN					SYR	ACUSE
NCAA	American		STAT		ACC	NCAA_
1st	1st	1.84	Assist/Turnover Ratio	0.94	4th	84th
1st	1st	21.7	Assists	13.1	9th	160th
2nd	1st	6.4	Blocks	4.8	5th	46th
1st	1st	52.9	FG Percentage	37.3	14th	274th
4th	1st	33.1	FG Pct. Defense	39.4	9th	164th
1st	1st	79.9	FT Percentage	67.2	10th	246th
7th	1st	+11.2	Rebound Margin	-0.9	11th	198th
1st	1st	88.4	Points Scored	72.9	3rd	38th
1st	1st	48.2	Points Allowed	59.6	6th	77th
1st	1st	+40.2	Scoring Margin	+13.3	3rd	20th
5th	1st	12.1	Steals	12.8	1st	2nd
10th	1st	37.9	3-FG Percentage	29.6	12th	240th
128th	7th	30.5	3-FG Pct. Defense	28.9	2nd	60th
25th	1st	7.8	3-FG Made	8.9	1st	11th
*NCAA Rankings as of 3/29						

Gampel Dominance

The Huskies boast a record of **270-7** (.973) in Gampel Pavilion since 1993-94. UConn has won **160** of its last **164** games at Gampel Pavilion and is **313-19** (.940) at the facility all-time. UConn has won **95** of its last **97** games in its on-campus facility, dating back to a 60-56 setback to No. 9 Rutgers on February 7, 2006.

SEASON RECORDS AT GAMPEL

SEASON RECORDS AT GAM
1993-94 19-0
1994-95 18-0
1995-96 18-1
1996-97 17-0
1997-98 16-0
1998-99 12-1
1999-00 15-1
2000-01 14-0
2001-02 14-0
2002-038-0
2003-047-0
2004-058-1
2005-067-1
2006-07 10-0
2007-088-0
2008-099-0
2009-10 10-0
2010-11 13-0
2011-12 10-1
2012-138-1
2013-14 10-0
2014-158-0
2015-169-0

Great NCAA Debut for Katie Lou

Freshman forward Katie Lou Samuelson scored 22 points on 7-10 shooting and was 3-4 from long-range in UConn's NCAA First Round win over Robert Morris on March 19. The 22 points marked a career high and were the most scored by a UConn freshman in her NCAA Tournament debut. Kaleena Mosqueda-Lewis and Jamelle Elliott held the previous record of 21 points. With her 21-point effort against Mississippi State on March 26, Samuelson joined Maya Moore and Breanna Stewart as the only UConn freshmen to record multiple 20+ point games in the NCAA Tournament.

Stewie and Moriah Climb The Ranks

Below is a look at where the senior tandem of Moriah Jefferson and Breanna Stewart stand on some of UConn's all-time statistical lists entering tonight's game.

3,036 Maya Moore, 154 games, 2008-11

POINTS

2.	2,652	Breanna Stewart, 151 games
3.	2,346	Tina Charles, 152 games, 2007-10
4.	2,178	K. Mosqueda-Lewis, 142 games, 2011-15
4.	2,178	Nykesha Sales, 137 games, 1995-98
20.	1,540	Jennifer Rizzotti, 135 gms, 1993-96
21.	1,534	Cathy Bochain, 108 games, 1980-83
22.	1,519	Moriah Jefferson, 154 games
23.	1,502	Asjha Jones, 144 games, 1999-02
24.	1,444	Kalana Greene, 157 games, 2006-10
25.	1,413	Peggy Walsh, 108 games, 1983-86

REBOUNDS

- 1. 1367 ---- Tina Charles, 152 games, 2006-10
 2. 1276 ---- Maya Moore, 154 games, 2007-11
- 3. 1268 --- Rebecca Lobo, 126 games, 1992-95
- 4. 1169 --- Breanna Stewart, 151 games, 2012-pres.

- 1101 Stefanie Dolson, 154 games, 2010-14
 1054 --- Jamelle Elliott, 135 games, 1993-96
- 7. 937 -----Peggy Walsh, 108 games, 1983-86
- 7. 937------Peggy Walsh, 108 games, 1983-86 8. 927------Kara Wolters, 137 games, 1993-97
- 9. 915 ---- Kerry Bascom, 120 games, 1988-91

BLOCKS

1.	412 - Breanna Stewart, 151 games, 2012-pres.
2.	396 Rebecca Lobo, 126 games, 1992-95
3.	370 Kara Wolters, 137 games, 1994-97
4.	325Kiah Stokes, 146 games, 2011-15
5.	304 Tina Charles, 152 games, 2006-10

MOST STEALS

IVI	USI SILALS
1.	447 Nykesha Sales, 137 games, 1995-98
2.	352 Moriah Jefferson, 154 games, 2012-pres.
3.	349 Jennifer Rizzotti, 135 games, 1993-96
4.	310 Maya Moore, 154 games, 2007-11
5.	299 S. Abrosimova, 127 games, 1998-01
6.	294 Kelly Faris, 154 games, 2009-2013.
7.	275 Debbie Baer, 125 games, 1989-92
8.	266 R. Montgomery, 150 games, 2006-09

MOST ASSISTS

1.	654 Moriah Jefferson, 154 games, 2013-pres.
2.	648 Diana Taurasi, 144 games, 2001-04
3.	637 Jennifer Rizzotti , 135 games, 1993-96
4.	632 R. Montgomery, 150 games, 2006-09
5.	585 Sue Bird, 118 games, 1999-02
6.	559 Bria Hartley, 153 games, 2010-14
7.	546 Pam Webber, 131 games, 1992-95
8.	544 Maya Moore, 154 games, 2007-11







10-TIME NATIONAL GHAMPIONS

NINE-STRAIGHT FINAL FOUR TRIPS • 17 FINAL FOURS • 43 CONFERENCE CHAMPIONSHIPS 1995, 2000, 2002, 2003, 2004, 2009, 2010, 2013, 2014, 2015 NATIONAL CHAMPIONS

The Series vs. Syracuse

UConn is 37-12 all-time against Syracuse and has won 23-straight vs. the Orange. The Huskies have won 31-straight against ACC teams dating back to an 82- 76 loss at No. 2 UNC on 1/15/07.

SYRACUSE (37-12)

SYRACUSE (37-12)							
H: 19-4; A: 16-							
12/28/80	L	68-73	N				
2/13/82	L	78-86	Н				
2/2/83	L	64-90	Α				
2/25/84	L	56-61	Н				
1/12/85	L	61-82	Α				
2/13/85	L	59-74	Н				
1/4/86	L	60-68	Α				
2/1/86	W	78-72	Н				
1/17/87	L	52-67	Α				
2/18/87	W	52-49	Н				
1/20/88	L	54-68	Α				
2/20/88	W	74-60	Н				
1/21/89	L	60-77	Α				
1/8/90	W	58-42	Α				
2/7/90	W	68-56	Н				
1/16/91	W	65-63	Α				
2/17/91	W	85-49	Н				
1/15/92	Ĺ	51-68	H				
2/15/92	W	83-68	A				
1/2/93	W	78-50	A				
2/7/93	W	85-54	H				
1/3/94	W	64-45	Н				
2/24/94	W	79-50	A				
1/22/95	W	89-58	Н				
2/25/95	W	89-62	A				
1/2/96	L	59-62	A				
1/7/97	W	93-67	Н				
2/26/97	W	86-52	A				
2/1/98	W	100-62	Н				
2/3/99	W						
2/23/99	W	96-50 105-43	H A				
2/18/00	W	100-74					
	W		Н				
1/9/01		76-63	A				
1/27/01	W	84-60	Н				
2/13/02	W	85-55	A				
2/12/03	W	75-51	Н				
2/11/04	W	82-38	A				
2/19/05	W	85-49	Н				
3/6/05	W	82-56	N				
2/22/06	W	65-36	A				
1/13/07	W	76-45	Н				
1/15/08	W	65-59	A				
1/17/09	W	107-53	Н				
2/24/10	W	87-66	Α				
3/7/10	W	77-41	N				
2/28/11	W	82-47	Н				
1/25/12	W	95-54	Α				
1/19/13	W	87-62	Н				
3/11/13	W	64-51	Н				

TUC(1K)

Senior forward Morgan Tuck scored her 1,000th career point on a second-half free throw in UCo-nn's win over #6/5 Maryland on 12/28. Tuck is the 41st member of UConn's 1,000-point club.

Eight Players in Double-Figures

During UConn's 107-45 win over Cincinnati on December 30, eight Huskies scored in double figures, marking the first time in program history eight players had recorded at least 10 points.

Stewie Earns Third Regional MOP Honor

Breanna Stewart was honored as the Bridgeport Regional MOP after averaging 20.5 points on 59.2 percent shooting, to go along with 12.0 rebounds per game during UConn's four-game run through the Bridgeport Regional. Morgan Tuck (18.5 points, 57.1 FG%) and Moriah Jefferson (13.0 points, 25 assists, five turnovers) joined Stewart on the All-Regional Team. Stewart was also the Regional MOP in 2013 (Bridgeport) and 2015 (Albany). Maya Moore and Diana Taurasi are the only other Huskies with three Regional MOP selections and the All-Regional Team selections marked the second for Tuck (2015) and the first for Jefferson.

Best Records Through 20 Games

UConn got off to a 20-0 start for the ninth time in program history. Below are the best 20-game starts in UConn history.

2015-16	20-0	
2013-14	20-0	
2009-10	20-0	
2008-09	20-0	
2007-08	20-0	
2002-03	20-0	
2001-02	20-0	
1996-97	20-0	
1994-95	20-0	
2014-15	19-1	
2012-13	19-1	
2010-11	19-1	
1999-00	19-1	
1997-98	19-1	
2011-12	18-2	
2006-07	18-2	
2005-06	18-2	
2003-04	18-2	
2000-01	18-2	
1995-96	18-2	
1002 04	10.2	

Undefeated Regular Seasons

The Huskies completed their eighth undefeated regular season on 2/29 with a victory over No. 21/20 USF. Below is a list of UConn's undfeated regular seasons and how that team did in post-season play

*1995	26-0 (finished 35-0)
1997	27-0 (finished 33-1, lost in reginal final)
*2002	30-0 (finished 39-0)
*2003	29-0 (finished 37-1, lost in conf. final)
*2009	30-0 (finished 39-0)
*2010	30-0 (finished 39-0)
*2014	31-0 (finished 40-0)
2016	29-0 (finished ?)
-t- 2.0.6	

^{* -} Won national championship

Huskies Improve in #1 vs. #2 Games

With the win at No. 2 South Carolina on February 8, UConn improved to 19-3 all-time in games pitting the top two teams in the Associated Press top-25 poll against one another. UConn is 14-2 all-time when playing as the No. 1 team in such games. The Huskies are 5-1 in No. 1 vs. No. 2 games when playing as the country's second-ranked team.

UCONN IN #1 vs. #2 GAMES

Year	Opponent	Result
1994-95	No. 1 Tennessee	W, 77-66 (H)
1998-99	No. 2 Tennessee	L, 92-81 (H)
1999-00	No. 2 Tennessee	W, 74-67 (A)
1999-00	No. 2 Tennessee	W, 71-52 (N)
2000-01	No. 2 Tennessee	W, 81-76 (H)
2000-01	No. 1 Notre Dame	W, 78-76 (H)
2000-01	No. 2 Notre Dame	L, 90-75 (N)
2001-02	No. 2 Tennessee	W, 86-72 (A)
2001-02	No. 2 Oklahoma	W, 82-70 (N)
2002-03	No. 1 Duke	W, 77-65 (A)
2008-09	No. 2 No. Carolina	W, 88-58 (A)
2008-09	No. 2 Stanford	W, 83-64 (N)
2009-10	No. 2 Stanford	W, 80-68 (H)
2009-10	No. 2 Stanford	W, 53-47 (N)
2010-11	No. 2 Baylor	W, 65-64 (H)
2011-12	No. 1 Baylor	L, 66-61 (A)
2012-13	No. 1 Stanford	W, 61-35 (A)
2013-14	No. 2 Duke	W, 83-61 (A)
2013-14	No. 2 Notre Dame	W, 79-58 (N)
2014-15	No. 1 South Carolina	W, 87-62 (H)
2014-15	No. 2 Notre Dame	W, 63-53 (N)
2015-16	No. 2 South Carolina	W, 66-54 (A)

All-Time #1 vs. #2 Matchups

(1977-2015) - 56 Games

Team	Record
1. UConn	19-3
2. Tennessee	10-12
3. Louisiana Tech	9-4
4. Old Dominion	4-2
5. Baylor	3-1
5. Duke	3-4
7. Texas	2-2
7. Southern Cal	2-2
9. Virginia	1-0
9. North Carolina	1-2
9. Notre Dame	1-4
9. Stanford	1-8
13. South Carolina	0-3

^{*}Hat tip to former UConn SID Tim Tolokan for compiling this list







10-TIME NATIONAL CHAMPIONS

NINE-STRAIGHT FINAL FOUR TRIPS • 17 FINAL FOURS • 43 CONFERENCE CHAMPIONSHIPS 1995, 2000, 2002, 2003, 2004, 2009, 2010, 2013, 2014, 2015 NATIONAL CHAMPIONS



AURIEMMA
HEAD COACH
31ST SEASON
954-134 (.877) OVERALL
456-61 (.881) CONFERENCE

Geno Auriemma has redefined the meaning of success in women's college basketball in his 30 years as head coach of the University of Connecticut.

During his illustrious tenure, Auriemma has transformed the UConn program into the standard that all others are measured, both on and off the court.

Under his guidance, the Huskies have been transformed from a program with only one winning season, to its current state, which includes 10 national titles, 16 Final Fours, five perfect seasons (1995, 2002, 2009, 2010, 2014) and 42 Conference titles, all since Auriemma's arrival in 1985.

On the court, his success includes 10 national championships, including a record 90-game winning streak and a spotless 40-0 mark during the 2013-14 campaign. Off the court, success means a flawless, 100 percent graduation rate among four-year players and one of the most beloved and followed sports teams in the country.

This unmatched success, which is the standard for collegiate programs nationally, was recognized with Auriemma's induction into both the Naismith Memorial Basketball Hall of Fame (Springfield, Mass.) and the Women Basketball Hall of Fame (Knoxville, Tenn.) in 2006.

In addition, Auriemma recently finished a successful four-year term as he was named the head coach of the U.S. National Team, which won the gold medal at the 2012 Olympic Games in London. Auriemma's squad, which included six former Huskies, posted a spotless 8-0 record en route to the gold medal. Auriemma agreed to serve a second term as the National Team coach from 2013-16.

He is the first coach in women's basketball history to guide a team to five consecutive Final Four appearances on two separate occasions and the current run of eight-consecutive Final Four appearances is also a record. Auriemma is a seven-time national coach-of-the-year and has been named the Conference coach-of-the-year 12 times. In all Auriemma has garnered a combined total of 24 National Coach of the Year honors.

His 31-year overall record stands at **954-134** (.877), the best winning percentage in the history of the sport and he became only the fourth coach all-time to eclipse the 900-win mark when the Huskies defeated Cincinnati on February 3, 2015. Auriemma reached win number 900 in fewer games than any coach in the history of the game.

Year	Overall	Pct.	Conf.	Pct.	NCAA Tournament
1985-86	12-15	.444	4-12	.250	
1986-87	14-13	.519	9-7	.563	
1987-88	17-11	.607	9-7	.563	
1988-89	24-6#*	.800	13-2	.867	First Round
1989-90	25-6#	.806	14-2	.875	Second Round
1990-91	29-5#*	.853	14-2	.875	Final Four
1991-92	23-11	.676	13-5	.722	Second Round
1992-93	18-11	.621	12-6	.667	First Round
1993-94	30-3#*	.936	17-1	.994	Final Eight
1994-95	35-0#*	1.000	18-0	1.000	NATIONAL CHAMPIONS
1995-96	34-4#*	.895	17-1	.944	Final Four
1996-97	33-1#*	.971	18-0	1.000	Final Eight
1997-98	34-3#*	.919	17-1	.944	Final Eight
1998-99	29-5#*	.853	17-1	.944	Sweet 16
1999-00	36-1#*	.973	16-0	1.000	NATIONAL CHAMPIONS
2000-01	32-3#*	.914	15-1	.938	Final Four
2001-02	39-0#*	1.000	16-0	1.000	NATIONAL CHAMPIONS
2002-03	37-1#	.973	16-0	1.000	NATIONAL CHAMPIONS
2003-04	31-4#	.886	14-2	.875	NATIONAL CHAMPIONS
2004-05	25-8*	.758	13-3	.867	Sweet 16
2005-06	32-5*	.865	14-2	.875	Final Eight
2006-07	32-4#	.889	16-0	1.000	Final Eight
2007-08	36-2#*	.947	15-1	.944	Final Four
2008-09	39-0#*	1.000	16-0	1.000	NATIONAL CHAMPIONS
2009-10	39-0#*	1.000	16-0	1.000	NATIONAL CHAMPIONS
2010-11	36-2#*	.947	16-0	1.000	Final Four
2011-12	33-5*	.868	13-3	.813	Final Four
2012-13	35-4	.897	14-2	.875	NATIONAL CHAMPIONS
2013-14	40-0#*	1.000	18-0	1.000	NATIONAL CHAMPIONS
2014-15	38-1#*	.974	18-0	1.000	NATIONAL CHAMPIONS
2015-16	37-0#*	1.000	18-0	-	
31st Year	954-134	.877	456-61	.881	10 NATIONAL TITLES
# - Confere	ence Regu	lar Seaso	n Champions	* - Cc	onference Tournament Champions

NAISMITH NATIONAL COACH OF THE YEAR

1994-95, 1996-97, 1999-00, 2001-02, 2007-08, 2008-09

AP NATIONAL COACH OF THE YEAR

1994-95, 1996-97, 1999-00, 2002-03, 2007-08, 2008-09, 2010-11, 2015-16

WBCA NATIONAL COACH OF THE YEAR

1996-97, 1999-00, 2001-02, 2007-08, 2008-09, 2015-16

VICTOR AWARD

1994-95, 1995-96, 1999-00

CONFERENCE COACH OF THE YEAR

1988-89, 1994-95, 1996-97, 1999-00, 2001-02, 2002-03, 2007-08, 2008-09, 2009-10, 2010-11, 2013-14, 2014-15, 2015-16

12 OLYMPIANS

Svetlana Abrosimova (Russian Olympic Team - 2000, 2008), Sue Bird - 2004, 2008, 2012, Swin Cash - 2004, 2012, Tina Charles - 2012, Asjha Jones - 2012, Rebecca Lobo - 1996, Jess McCormack (New Zealand Olympic Team - 2008), Maya Moore - 2012, Rashidat Sadiq (Nigerian Olympic Team - 2004), Nykesha Sales - 2000 (alternate), Diana Taurasi - 2004, 2008, 2012, Kara Wolters - 1996 (alternate), 2000

EIGHT NATIONAL PLAYERS OF THE YEAR

Rebecca Lobo (1995), Jennifer Rizzotti (1996), Kara Wolters (1997), Sue Bird (2002), Diana Taurasi (2003, 2004), Maya Moore (2009, 2010, 2011), Tina Charles (2010), Breanna Stewart (2014, 2015, 2016)

19 FIRST TEAM ALL-AMERICANS

Svetlana Abrosimova (three times), Kerry Bascom, Sue Bird, Swin Cash, Rebecca Lobo (two times), Jennifer Rizzotti (two times), Nykesha Sales (two times), Kara Wolters (two times), Shea Ralph, Diana Taurasi (three times), Renee Montgomery (two times), Maya Moore (four times), Tina Charles (two times), Bria Hartley (two times), Stefanie Dolson (two times), Kaleena Mosqueda-Lewis (twice), Breanna Stewart (three times), Moriah Jefferson (twice), Morgan Tuck

THREE COSIDA ACADEMIC ALL-AMERICANS OF THE YEAR

Rebecca Lobo in 1994+95, Jennifer Rizzotti in 1996, Maya Moore in 2010+11

31 USA BASKETBALL PARTICIPANTS

Rebecca Lobo, Kara Wolters, Jennifer Rizzotti, Carla Berube, Kris Lamb, Nykesha Sales, Kerry Bascom, Paige Sauer, Shea Ralph, Sue Bird, Kelly Schumacher, Diana Taurasi, Ashley Battle, Jessica Moore, Ann Strother, Tina Charles, Renee Montgomery, Maya Moore, Charde Houston, Mel Thomas, Tiffany Hayes, Kelly Faris, Stefanie Dolson, Bria Hartley, Samarie Walker, Kaleena Mosqueda-Lewis, Kiah Stokes, Breanna Stewart, Morgan Tuck, Moriah Jefferson, Napheesa Collier







10-TIME NATIONAL GHAMPIONS

NINE-STRAIGHT FINAL FOUR TRIPS • 17 FINAL FOURS • 43 CONFERENCE CHAMPIONSHIPS 1995, 2000, 2002, 2003, 2004, 2009, 2010, 2013, 2014, 2015 NATIONAL CHAMPIONS

Under Auriemma, UConn has captured both a conference regular season and tournament title in the same season 17 times.

The Huskies have won the conference tournament crown in nine of the past 11 seasons. Connecticut extended its streak of consecutive NCAA Regional appearances to 22 straight and advanced to the NCAA Final Four for the 16th time in the program's history. Auriemma also guided UConn to its 20th 30-win season in 2014-15 and its 20th in the past 22 seasons.

UConn won the American Athletic Conference regular season and tournament titles for the second-straight year in 2014-15 and captured its third-straight national champinship after advancing to its eighth-straight Final Four, which extended its own record for most consecutive Final Four trips.

Three Huskies, Moriah Jefferson, Kaleena Mosqueda-Lewis and Breanna Stewart were selected to the WBCA/State Farm All-America Team. Stewart was selected as the National Player of the Year by the Associated Press, the WBCA (Wade Trophy), The LA Athletic Club (Wooden Award) the United States Basketabll Writers Association, the Atlantia Tip-Off Club (Naismith Trophy), and was selected as the winner of the Honda Sports Award.

The 2013-14 team won a national championship in undefeated fashion for the fifth time in UConn history and tied the NCAA record for most wins with 40. Three Huskies, Stefanie Dolson, Bria Hartley and Stewart, were selected tot he WBCA/State Farm All-America

Team. Stewart won National Player of the Year honors from the AP, USBWA and Atlanta Tip-Off Club.

UConn captured its eighth national title in 2013 as Auriemma led the Huskies to a 35-4 record and a record sixth-straight appearance in the Final Four. Stefanie Dolson and Kaleena Mosqueda-Lewis were both honored as All-Americans while Breanna Stewart became only the fourth freshman ever to be honored as the Most Outstanding Performer of the Final Four.

Auriemma is a 1981 graduate of West Chester with a B.A. in political science. He resides in Manchester, Conn., with his wife Kathy. They have three children and three grand children.

AURIEMMA ALL-TII	ИΕ			Fairleigh Dickinson	1	0	1.000	Massachusetts	3	1	.750	St. John's	40	8	.830
VS. OPPONENTS				Florida	2	0	1.000	Miami	18	5	.783	St. Joseph's (Pa.)	5	1	.833
Opponent	W	L	PCT.	FIU	1	0	1.000	Michigan State	1	1	.500	St. Peter's (N.J.)	1	0	1.000
Alabama	2	0	1.000	Florida State	8	0	1.000	Minnesota	2	0	1.000	Sacred Heart	2	0	1.000
Albany	1	0	1.000	Fordham	1	0	1.000	Mississippi State	1	0	1.000	San Diego State	2	1	.667
Arizona	1	0	1.000	George Mason	2	0	1.000	Memphis	6	0	1.000	San Francisco	2	0	1.000
Arizona State	2	1	.667	Geo. Washington	4	0	1.000	Monmouth	1	0	1.000	Seton Hall	46	2	.958
Arkansas	1	0	1.000	Georgetown	43	3	.934	Morgan State	1	0	1.000	Siena	1	0	.000
Army	2	0	1.000	Georgia	3	1	.750	Nebraska	2	0	1.000	South Florida	20	0	1.000
Auburn	4	0	1.000	Georgia State	1	0	1.000	New Hampshire	1	1	.500	Southern	1	0	1.000
Ball State	1	1	.500	Georgia Tech	2	0	1.000	Niagara '	1	0	1.000	Southern California	2	0	1.000
Baylor	3	2	.600	Green Bay	2	0	1.000	North Carolina	7	4	.636	South Carolina	4	0	1.000
Boston College	34	9	.791	Hampton	1	0	1.000	UNC Charlotte	1	0	1.000	So. Mississippi	1	0	1.000
Boston University	5	0	1.000	Hartford	14	0	1.000	North Carolina St.	6	2	.750	Stanford	10	7	.588
Brown	1	0	1.000	Harvard	1	0	1.000	Northeastern	4	1	.800	Stony Brook	1	0	1.000
Buffalo	2	0	1.000	Hawaii	2	1	.666	Northern Arizona	1	0	1.000	Syracuse	37	6	.860
BYU	3	0	1.000	Hofstra	2	0	1.000	Northern Colorado	1	0	1.000	Temple	8	0	1.000
California	3	1	.750	Holy Cross	19	1	.950	Northwestern	1	0	1.000	Tennessee	13	9	.591
Cal Davis	2	0	1.000	Houston	4	0	1.000	Notre Dame	33	11	.750	Tenn. Christian	1	0	1.000
Cal Northridge	1	0	1.000	Howard	2	0	1.000	Oakland (Mich.)	2	0	1.000	Texas	8	0	1.000
Cal Santa Barbara	2	0	1.000	Idaho	1	0	1.000	Ohio State	3	0	1.000	Texas A&M	3	0	1.000
Central Connecticut	4	0	1.000	Idaho State	1	0	1.000	Oklahoma	10	0	1.000	Toledo	1	0	1.000
Central Florida	3	0	1.000	Illinois	3	0	1.000	Old Dominion	7	1	.875	Towson	1	0	1.000
Chattanooga	1	0	1.000	Indiana State	1	0	1.000	Oregon	2	0	1.000	Tulane	5	0	1.000
Cincinnati	15	0	1.000	Iona	5	0	1.000	Oregon State	2	0	1.000	Tulsa	4	0	1.000
Clemson	3	1	.750	Iowa	4	2	.667	Pacific	2	0	1.000	UCLA	3	0	1.000
Cleveland State	1	0	1.000	Iowa State	2	1	.667	Penn State	9	0	1.000	UMBC	1	0	1.000
Colgate	5	0	1.000	Kansas	2	0	1.000	Pennsylvania	1	0	1.000	UNLV	1	0	1.000
College of Charleston	3	0	1.00	Kansas State	2	0	1.000	Pepperdine	4	0	1.000	U.S. International	0	1	.000
Colorado State	3	0	1.000	Kentucky	4	1	.800	Pittsburgh	41	4	.911	Vanderbilt	4	2	.667
Coppin State	1	0	1.000	Lafayette	2	0	1.000	Prairie View A&M	2	0	1.000	Vermont	4	0	1.000
Cornell	1	0	1.000	La Salle	0	3	.000	Providence	39	10	.796	Villanova	36	11	.766
Creighton	1	0	1.000	Lehigh	4	0	1.000	Purdue	5	1	.833	Virginia	4	2	.667
Dartmouth	2	0	1.000	Long Island	2	0	1.000	Queens	1	0	1.000	Va. Common.	1	0	1.000
Dayton	2	0	1.000	LSU	7	1	.875	Quinnipiac	1	0	1.000	Virginia Tech	10	1	.909
Denver	1	0	1.000	Louisiana Tech	5	2	.714	Rhode Island	8	0	1.000	Wake Forest	3	0	1.000
DePaul	13	0	1.000	Louisville	15	1	.938	Richmond	2	0	1.000	Washington	3	0	1.000
Drexel	2	0	1.000	Loyola (Md.)	1	0	1.000	Robert Morris	1	0	1.000	West Virginia	24	0	1.000
Duke	10	3	.769	Maine	3	0	1.000	Rutgers	34	6	.850	Western Kentucky	1	0	1.000
Duquesne	2	0	1.000	Manhattan	1	0	1.000	SMU	6	0	1.000	Western Michigan	1	0	1.000
East Carolina	6	0	1.000	Marist	4	0	1.000	St. Bonaventure	1	0	1.000	Wright State	2	0	1.000
E. Washington	1 8	0	1.000	Marquette	9 5	0	1.000	St. Francis (BK)	1	0	1.000	Xavier	1	0	1.000
Fairfield	8	U	1.000	Maryland	5	0	1.000	St. Francis (Pa.)	2	U	1.000	Yale		U	1.000







10-TIME NATIONAL CHAMPIONS

NINE-STRAIGHT FINAL FOUR TRIPS • 17 FINAL FOURS • 43 CONFERENCE CHAMPIONSHIPS 1995, 2000, 2002, 2003, 2004, 2009, 2010, 2013, 2014, 2015 NATIONAL CHAMPIONS

2015-16 GAME-BY-GAME HIGHS

Date	Opponent	Points	Rebounds	Assists Steals		Blocks	
11/16	at Ohio State	Stewart (24)	Williams (11)	Three (4)	Three (4) Williams (4)		
11/23	Kansas State	Stewart (25)	Williams (12)	Jefferson (7)	Nurse (5)	Stewart (3)	
11/28	Nebraska	Stewart (25)	Stewart (10)	Two (5)	Four (2)	Stewart (3)	
11/30	at Chattanooga	Jefferson (15)	Williams (12)	Three (4)	Collier (6)	Stewart (4)	
12/2	at DePaul	Stewart (29)	Stewart (12)	Jefferson (9)	Jefferson (4)	Williams (2)	
12/5	Notre Dame	Stewart (28)	Stewart (10)	Tuck (8)	Jefferson (3)	Stewart (3)	
12/9	at Colgate	Stewart (22)	Stewart (7)	Stewart (10)	Two (4)	Stewart (3)	
12/11	vs. Florida State	Tuck (18)	Collier (7)	Stewart (7)	Stewart (5)	Stewart (6)	
12/21	LSU	Jefferson (17)	Collier (12)	Nurse (8)	Nurse (5)	Collier (6)	
12/28	vs. Maryland	Stewart (23)	Tuck (8)	Stewart (7)	Chong (2)	Stewart (2)	
12/30	at Cincinnati	Stewart (16)	Collier (12)	Jefferson (8)	Two (3)	Collier (3)	
1/6	Tulsa	Two (18)	Stewart (9)	Williams (5)	Williams (3)	Two (3)	
1/8	at Houston	Four (13)	Butler (8)	Samuelson (3)	Stewart (4)	Butler (4)	
1/10	at USF	Tuck (22)	Tuck (12)	Jefferson (6)	Jefferson (2)	Stewart (2)	
1/13	at Memphis	Jefferson (21)	Stewart (8)	Samuelson (5)	Williams (3)	Stewart (4)	
1/16	Temple	Stewart (22)	Stewart (10)	Samuelson (6)	Williams (3)	Williams (3)	
1/20	UCF	Stewart (21)	Two (7)	Samuelson (7)	Nurse (5)	Two (3)	
1/23	at SMU	Jefferson (19)	Stewart (12)	Stewart (7)	Jefferson (6)	Stewart (9)	
1/27	at Tulsa	Stewart (24)	Stewart (10)	Stewart (5)	Williams (4)	Stewart (4)	
1/30	Memphis	Stewart (19)	Stewart (7)	Jefferson (7)	Stewart (4)	Three (1)	
2/3	at Tulane	Stewart (20)	Two (6)	Stewart (7)	Two (2)	Jefferson (6)	
2/6	East Carolina	Nurse (20)	Stewart (10)	Jefferson (8)	Two (3)	Two (2)	
2/8	at South Carolina	Stewart (25)	Two (10)	Jefferson (6)	Samuelson (3)	Stewart (5)	
2/14	at Temple	Jefferson (25)	Williams (11)	Jefferson (8)	Jefferson (8)	Stewart (6)	
2/17	Cincinnati	Two (14)	Butler (10)	Stewart (5)	Samuelson (3)	Three (2)	
2/20	at East Carolina	Samuelson (19)	Stewart (11)	Jefferson (5)	Three (3)	Stewart (8)	
2/24	SMU	Samuelson (21)	Tuck (8)	Nurse (4)	Four (2)	Collier (4)	
2/27	Tulane	Samuelson (21)	Stewart (12)	Jefferson (6)	Williams (5)	Collier (2)	
2/29	USF	Stewart (27)	Stewart (13)	Tuck (5)	Three (1)	Stewart (4)	
3/5	vs. ECU	Two (16)	Williams (9)	Jefferson (7)	Two (4)	Two (1)	
3/6	vs. Tulane	Samuelson (17)	Butler (9)	Jefferson (5)	Stewart (2)	Three (3)	
3/7	vs. USF	Stewart (22)	Two (7)	Tuck (5)	Three (2)	Stewart (7)	
3/19	RMU	Samuelson (22)	Collier (9)	Nurse (6)	Stewart (8)	Stewart (3)	
3/21	Duquesne	Stewart (21)	Stewart (16)	Two (7)	Stewart (5)	Jefferson (3)	
3/26	vs. Mississippi State	Stewart (22)	Stewart (14)	Nurse (5)	Jefferson (4)	Stewart (5)	
3/28	vs. Texas	Tuck (22)	Stewart (13)	Jefferson (9)	Stewart (3)	Stewart (3)	
4/3	vs. Oregon State	Tuk (21)	Stewart (8)	Jefferson (7)	Three (2)	Collier (2)	







10-TIME NATIONAL CHAMPIONS

NINE-STRAIGHT FINAL FOUR TRIPS • 17 FINAL FOURS • 43 CONFERENCE CHAMPIONSHIPS 1995, 2000, 2002, 2003, 2004, 2009, 2010, 2013, 2014, 2015 NATIONAL CHAMPIONS

2015-16 GAME-BY-STARTERS

Date	Opponent	Guard	Guard	Forward	Forward	Forward
11/16	at Ohio State	Jefferson	Nurse	Stewart	Williams	Tuck
11/23	Kansas State	Jefferson	Nurse	Stewart	Williams	Tuck
11/28	Nebraska	Jefferson	Nurse	Stewart	Williams	Tuck
11/30	at Chattanooga	Jefferson	Nurse	Stewart	Williams	Tuck
12/2	at DePaul	Jefferson	Nurse	Stewart	Williams	Tuck
12/5	Notre Dame	Jefferson	Nurse	Stewart	Williams	Tuck
12/9	at Colgate	Jefferson	Nurse	Stewart	Williams	Tuck
12/11	vs. Florida State	Jefferson	Nurse	Stewart	Collier	Tuck
12/21	LSU	Jefferson	Nurse	Samuelson	Collier	Tuck
12/28	vs. Maryland	Jefferson	Nurse	Stewart	Collier	Tuck
12/30	at Cincinnati	Jefferson	Nurse	Stewart	Collier	Tuck
1/6	Tulsa	Chong	Nurse	Stewart	Collier	Tuck
1/8	at Houston	Jefferson	Nurse	Chong	Collier	Stewart
1/10	at USF	Jefferson	Nurse	Stewart	Collier	Tuck
1/13	at Memphis	Jefferson	Nurse	Stewart	Collier	Tuck
1/16	Temple	Jefferson	Nurse	Samuelson	Stewart	Tuck
1/20	UCF	Jefferson	Nurse	Samuelson	Williams	Stewart
1/23	at SMU	Jefferson	Nurse	Samuelson	Williams	Stewart
1/27	at Tulsa	Jefferson	Nurse	Samuelson	Williams	Stewart
1/30	Memphis	Jefferson	Nurse	Samuelson	Williams	Stewart
2/3	at Tulane	Jefferson	Nurse	Samuelson	Stewart	Tuck
2/6	East Carolina	Jefferson	Nurse	Samuelson	Stewart	Tuck
2/8	at South Carolina	Jefferson	Nurse	Samuelson	Stewart	Tuck
2/14	at Temple	Jefferson	Nurse	Samuelson	Stewart	Tuck
2/17	Cincinnati	Nurse	Chong	Samuelson	Collier	Butler
2/20	at East Carolina	Jefferson	Nurse	Samuelson	Stewart	Tuck
2/24	SMU	Jefferson	Nurse	Samuelson	Stewart	Tuck
2/27	Tulane	Jefferson	Pulido	Nurse	Stewart	Tuck
2/29	USF	Jefferson	Nurse	Samuelson	Stewart	Tuck
3/5	vs. ECU	Jefferson	Nurse	Samuelson	Stewart	Tuck
3/6	vs. Tulane	Jefferson	Nurse	Samuelson	Stewart	Tuck
3/7	vs. USF	Jefferson	Nurse	Samuelson	Stewart	Tuck
3/19	RMU	Jefferson	Nurse	Samuelson	Stewart	Tuck
3/21	Duquesne	Jefferson	Nurse	Samuelson	Stewart	Tuck
3/26	vs. Miss. State	Jefferson	Nurse	Samuelson	Stewart	Tuck
3/28	vs. Texas	Jefferson	Nurse	Samuelson	Stewart	Tuck
4/3	vs. Oregon State	Jefferson	Nurse	Samuelson	Stewart	Tuck







10-TIME NATIONAL CHAMPIONS

NINE-STRAIGHT FINAL FOUR TRIPS • 17 FINAL FOURS • 43 CONFERENCE CHAMPIONSHIPS 1995, 2000, 2002, 2003, 2004, 2009, 2010, 2013, 2014, 2015 NATIONAL CHAMPIONS

2015-16 SPECIALTY STATS COMPARISON

Date	Opponent	Pts. in the Paint	Pts. off TO's	Second Chance Pts.	Fast Break Pts.	Bench Pts.
11/16	at Ohio State	46-26	23-8	17-6	14-2	14-15
11/23	Kansas State	52-16	28-7	19-11	19-2	18-17
11/28	Nebraska	46-20	25-2	6-6	10-6	40-7
11/30	at Chattanooga	56-10	24-7	13-2	14-0	18-2
12/2	at DePaul	46-20	19-19	17-9	12-0	16-23
12/5	Notre Dame	48-30	21-22	19-12	14-9	13-39
12/9	at Colgate	54-6	29-5	18-5	12-0	24-12
12/11	vs. Florida State	18-16	13-0	2-6	6-2	0-8
12/21	LSU	42-12	35-6	16-8	24-2	23-13
12/28	vs. Maryland	42-38	20-12	7-13	7-11	13-16
12/30	at Cincinnati	42-10	29-2	21-5	15-0	46-18
1/6	Tulsa	42-18	33-4	12-2	10-9	34-15
1/8	at Houston	38-16	30-5	12-4	10-0	31-2
1/10	at USF	22-6	10-15	7-8	2-2	15-9
1/13	at Memphis	44-12	33-8	22-2	8-2	27-16
1/16	Temple	46-22	30-5	24-11	22-2	36-18
1/20	UCF	76-20	40-16	27-10	20-14	39-6
1/23	at SMU	40-16	32-3	13-5	18-3	24-6
1/27	at Tulsa	36-8	31-8	15-2	2-0	25-13
1/30	Memphis	34-14	45-11	12-5	11-2	22-19
2/3	at Tulane	54-8	41-8	16-7	14-2	35-14
2/6	East Carolina	44-18	39-8	23-8	23-2	29-9
2/8	at South Carolina	30-30	6-4	8-6	10-0	5-23
2/14	at Temple	54-26	22-16	10-11	14-13	23-5
2/17	Cincinnati	48-8	34-3	22-4	14-0	46-4
2/20	at East Carolina	38-20	27-8	15-14	7-0	28-6
2/24	SMU	50-12	28-4	14-8	19-11	26-8
2/27	Tulane	28-12	24-4	10-2	20-2	46-8
2/29	USF	34-18	6-7	20-15	7-6	6-0
3/5	vs. ECU	64-14	29-19	13-4	16-4	24-0
3/6	vs. Tulane	40-10	24-6	14-2	9-0	27-12
3/7	vs. USF	40-20	19-12	11-10	7-7	10-5
3/19	RMU	38-8	50-15	14-3	16-0	20-16
3/21	Duquesne	50-18	21-5	28-8	16-0	23-6
3/26	vs. Mississippi State	54-26	24-4	15-11	14-2	23-26
3/28	vs. Texas	32-28	1-14	6-9	2-14	12-20
4/3	vs. Oregon State	32-22	21-8	8-4	4-4	17-11
TOTAL	-	1,500-622	966-310	546-258	462-135	867-427







10-TIME NATIONAL CHAMPIONS

NINE-STRAIGHT FINAL FOUR TRIPS • 17 FINAL FOURS • 43 CONFERENCE CHAMPIONSHIPS 1995, 2000, 2002, 2003, 2004, 2009, 2010, 2013, 2014, 2015 NATIONAL CHAMPIONS

2015-16 TEAM GAME-BY-GAME COMPARISON

GAME	FG	FGA	Pct.	3FG	3FGA	Pct.	FT_	FTA	Pct.	0	D	T	PF	TP	Α	TO	В	S
11/16 at Ohio State UCONN	23 37	69 65	33.3 56.9	3 6	19 16	15.8 37.5	7 20	9 29	77.8 69.0	10 12	18 37	28 49	22 10	56 100	10 16	17 14	3 7	7 10
11/23 Kansas State	21	61	34.4	10	31	32.3	5	10	50.0	11	20	31	20	57	11	20	5	8
UCONN	37	73	50.7	6	20	30.0	17	23	73.9	20	30	50	13	97	23	11	4	<u>15</u>
11/28 Nebraska UCONN	20 36	58 62	34.5 58.1	4 10	16 22	25.0 45.5	2 6	3 8	66.7 75.0	9	19 28	28 34	13 14	46 88	13 25	22 13	1 5	7 12
11/30 at Chattanooga	13	53	24.5	4	20	20.0	1	2	50.0	8	15	23	15	31	4	20	4	4
<u>UCONN</u> 12/2 at DePaul	31 26	<u>56</u> 63	55.4 41.3	2 13	<u>11</u> 29	18.2 44.8	<u>15</u> 5	<u>18</u> 7	83.3 71.4	12 8	33 19	45 27	8 14	79 70	23 17	14 16		9
UCONN	34	68	50.0	8	29	36.4	10	, 14	71.4	18	29	47	12	86	22	17	3 4	10
12/5 Notre Dame	31	63	49.2	13	20	65.0	6	10	60.0	11	18	29	21	81	16	20	2	8
UCONN 12/9 at Colgate	33 19	63 54	52.4 35.2	<u>6</u> 9	<u>18</u> 19	33.3 47.4	<u>19</u> 3	24 4	79.2 75.0	12 14	21 15	33 29	17 13	91 50	19 9	16 25	<u>4</u> 1	13 6
UCONN	39	66	59.1	7	23	30.4	9	12	75.0	14	21	35	14	94	28	10	5	17 <u> </u>
12/11 vs. Florida State	22	58	37.9	3	9	33.3	2	3	66.7	14	23	37	7	49 73	7	26	1	7 17
<u>UCONN</u> 12/21 LSU	33 16	<u>59</u> 54	55.9 29.6	<u>6</u> 1	<u>13</u> 6	46.2 16.7	1 7	<u>2</u> 7	50.0 100.0	12	21 23	24 35	23	40	21 9	13 28	<u>9</u> 2	<u>17</u> 5
UCONN	31	67	46.3	9	28	32.1	15	21	71.4	16	24	40	14	86	23	9	9	15
12/28 vs. Maryland UCONN	31 30	65 64	47.7 46.9	8 6	21 17	38.1 35.3	3 17	8 22	37.5 77.3	13 11	23 24	36 35	19 12	73 83	20 22	22 14	5 2	8 8
12/30 at Cincinnati	14	53	26.4	5	23	21.7	12	16	75.0	11	15	26	18	45	7	20	1	4
UCONN 1// Tules	41	75	54.7	11	25	44.0	14	17	82.4	20	31 20	51 29	18	107	25	7 19	6	10
1/6 Tulsa UCONN	16 38	60 75	26.7 50.7	2 9	17 23	11.8 39.1	1 10	2 10	50.0 100.0	9 17	20 35	29 52	18 9	35 95	7 22	19	1 10	4 8
1/8 at Houston	14	53	26.4	3	12	25.0	6	7	85.7	12	19	31	11	37	10	19	4	3
<u>UCONN</u> 1/10 at USF	28 21	<u>58</u> 65	48.3 32.3	<u>6</u> 12	21 26	28.6 46.2	<u>14</u> 5	<u>14</u> 7	100.0 71.4	11 8	27 27	38 35	8 13	76 59	12 12	<u>9</u> 8	<u>10</u> 1	<u>11</u> 5
UCONN	29	65	44.6	13	29	44.8	4	5	80.0	9	38	47	14	75	17	11	2	3
1/13 at Memphis	19	53	35.8	4	9	44.4	4	4	100.0	11	21	32	16	46	10	26	2	4
UCONN 1/16 Temple	33 20	72 68	45.8 29.4	<u>8</u> 7	24 23	33.3 30.4	12 2	<u>16</u> 6	75.0 33.3	20 16	23 18	43 34	7 11	86 49	21 14	11 20	<u>7</u> 5	10 6
<u>UCONN</u>	41	75	54.7	13	29	44.8	9	12	75.0	16	32	48	11	104	27	10	10	10
1/20 UCF <i>UCONN</i>	22 45	53 75	41.5 60.0	7 3	21 14	33.3 21.4	0 13	2 16	00.0 81.3	8 18	15 24	23 42	19 8	51 106	13 29	31 16	0 6	10 19
1/23 at SMU	14	56	25.0	3	12	25.0	6	7	85.7	12	17	29	9	37	11	25	3	4
UCONN 1/27 of Tuloo	36	68 56	52.9 17.9	9 4	23	39.1 19.0	9	10 8	90.0 75.0	15 9	28 20	43 29	13 17	90 30	24	13 21	15 0	18 7
1/27 at Tulsa UCONN	10 37	65	56.9	6	21 22	27.3	14	0 16	87.5	10	39	49	13	94	6 18	11	6	13
1/30 Memphis	16	45	35.6	5	18	27.8	3	4	75.0	6	16	22	9	40	8	34	1	7
<u>UCONN</u> 2/3 at Tulane	32 15	<u>55</u> 52	58.2 28.8	<u>9</u> 5	21 17	42.9 29.4	10 3	<u>10</u> 5	100.0 60.0	7 10	21 16	28 26	10 15	83 38	25 8	19 26	<u>3</u> 0	<u>12</u> 3
UCONN	37	62	59.7	6	21 10	28.6	16	18	88.9	11	26 15	37	9 15	96	20	9	<u>5</u> 4	17
2/6 East Carolina UCONN	20 38	52 69	38.5 55.1	2 11	27	20.0 40.7	4 5	6 5	66.7 100.0	13 15	20	28 35	11	46 92	12 22	24 11	5	6 10
2/8 at South Carolina	20	53	37.7	3	10	30.0	11	16	68.8	6	29	35	15	54	7	15	5	6
UCONN 2/14 at Temple	24 23	57 74	42.1 31.1	<u>6</u>	<u>16</u> 22	37.5 27.3	12 8	18 9	66.7 88.9	8 18	27 20	35 38	16 14	66	14 10	13 20	<u>6</u> 4	9 14
<u>UCONN</u>	37	63	58.7	3	13	23.1	8	12	66.7	8	33	41	13	85	28	18	9	17
2/17 Cincinnati UCONN	14 37	49 69	28.6 53.6	4 8	17 21	23.5 38.1	2 6	6 9	33.3 66.7	15	18 31	24 46	8	34 88	6 23	22 11	3 7	5 12
2/20 at East Carolina	15	62	24.2	4	20	20.0	7	10	70.0	16	22	38	21	41	8	22	1	6
UCONN 2/24 CMII	28	60	46.7	8	20	40.0	20	24	83.3	12	31	43	19	84	22	12	10	12
2/24 SMU UCONN	17 33	61 70	27.9 47.1	4 7	18 27	22.2 25.9	3 15	6 18	50.0 83.3	12 15	23 30	35 45	17 8	41 88	10 22	23 9	4 7	6 13
2/27 Tulane	18	57	31.6	4	19	21.1	0	0	-	8	32	40	17	40	8	22	1	3
<u>UCONN</u> 2/29 USF	<u>26</u> 22	<u>66</u> 61	39.4 36.1	<u>10</u> 5	<u>26</u> 17	38.5 29.4	18 10	20 15	90.0 66.7	10 10	31 19	41 29	5 12	80 59	18 7	<u>5</u> 7	<u>5</u> 2	<u>17</u> 3
UCONN	31	67	46.3	8	22	36.4	9	10	90.0	15	30	45	17	79	17	7	8	3
3/5 ECU UCONN	19 41	52 69	36.5 59.4	4 6	16 15	25.0 40.0	9 4	9 6	100.0 66.7	6 15	14 27	20 42	12 12	51 92	9 25	23 16	4 2	11 12
3/6 Tulane	14	46	30.4	7	18	38.9	0	0	-	4	13	17	12	35	9	18	1	3
UCONN 2/7 UCF	32	58	55.2	8	18	44.4	10	14	71.4	14	27	41	4	82	22	10	3	15
3/7 USF UCONN	22 34	58 58	37.9 58.6	7 8	15 17	46.7 47.1	0 1	1 2	0.00 50.0	10 7	18 23	28 30	8	51 77	11 17	18 12	3 7	6 8
3/19 RMU	18	47	38.3	9	20	45.0	4	6	66.7	7	16	23	20	49	10	29	2	5
UCONN 3/21 Duguesne	33 19	59 65	55.9 29.2	10 9	<u>18</u> 30	55.6 30.0	25 4	<u>27</u> 6	92.6 66.7	11	23 18	34 31	9 14	101 51	20 8	12 14	<u>5</u> 1	<u>21</u> 4
<u>UCONN</u>	37	72	51.4	10	22	45.5	13	18	72.2	19	32	51	9	97	18	9	7	7
3/26 Mississippi State	18	63	28.6	0	14	00.0	2	7	28.6	14	15	29	19	38	10	18	0	6
<u>UCONN</u> 3/28 Texas	37 26	59 64	62.7 40.6	<u>6</u> 8	<u>14</u> 25	42.9 32.0	<u>18</u> 5	24 8	75.0 62.5	10 16	34 18	44 34	12 19	98 65	26 13	10 14	<u>9</u> 2	12 10
UCONN	31	55	56.4	12	21	57.1	12	14	85.7	6	23	29	8	86	24	13	5	4
4/3 Oregon State UCONN	18 34	54 60	33.3 58.8	6 9	19 17	31.6 60.0	9	9 5	100.0 60.0	12 9	19 24	31 33	15 13	51 80	8 19	18 10	6 5	5 8







10-TIME NATIONAL CHAMPIONS

NINE-STRAIGHT FINAL FOUR TRIPS • 17 FINAL FOURS • 43 CONFERENCE CHAMPIONSHIPS 1995, 2000, 2002, 2003, 2004, 2009, 2010, 2013, 2014, 2015 NATIONAL CHAMPIONS

2015-16 UConn Basketball UConn Combined Team Statistics (as of Apr 03, 2016) All games

Overall record: 37-0 Conf: 18-0 Home: 15-0 Away: 14-0 Neutral: 8-0

					Total		3-Poli	nt	F-Thro	w		Rebou	ınds									
##	Player	gp-gs	min	avg	fg-fga	fg%	3fg-fga	3fg%	ft-fta	ft%	off	def	tot	avg	pf	dq	а	to	blk	stl	pts	avg
30	STEWART, Breanna	36-35	1039	28.9	267-456	.586	43-100	.430	115-139	.827	78	235	313	8.7	47	0	141	57	124	67	692	19.2
03	TUCK, Morgan	32-31	848	26.5	174-337	.516	28-85	.329	56-72	.778	61	121	182	5.7	40	0	109	47	9	26	432	13.5
04	JEFFERSON, Moriah	36-35	1107	30.8	180-323	.557	51-117	.436	41-45	.911	24	67	91	2.5	45	0	199	71	8	94	452	12.6
33	SAMUELSON, Katie L	37-22	870	23.5	147-298	.493	78-198	.394	36-43	.837	19	105	124	3.4	45	0	82	45	6	38	408	11.0
11	NURSE, Kia	37-37	1035	28.0	124-281	.441	50-136	.368	47-63	.746	17	52	69	1.9	54	0	103	52	6	49	345	9.3
15	WILLIAMS, Gabby	37-11	683	18.5	143-225	.636	0-0	.000	41-54	.759	72	133	205	5.5	60	0	48	44	12	71	327	8.8
24	COLLIER, Napheesa	37-9	638	17.2	104-196	.531	2-12	.167	42-46	.913	81	111	192	5.2	62	0	33	37	47	49	252	6.8
51	BUTLER, Natalie	26-1	323	12.4	62-111	.559	0-0	.000	26-43	.605	45	63	108	4.2	34	0	21	30	21	13	150	5.8
12	CHONG, Saniya	32-3	407	12.7	39-92	.424	21-57	.368	24-28	.857	7	35	42	1.3	8	0	33	21	2	20	123	3.8
22	EKMARK, Courtney	32-0	293	9.2	25-56	.446	13-36	.361	3-6	.500	8	28	36	1.1	13	0	23	21	1	12	66	2.1
20	LAWLOR, Tierney	29-0	89	3.1	3-7	.429	2-5	.400	1-2	.500	2	1	3	0.1	1	0	5	6	0	2	9	0.3
02	PULIDO, Briana	26-1	68	2.6	3-17	.176	1-10	.100	1-2	.500	0	4	4	0.2	2	0	2	1	1	1	8	0.3
	Team										53	83	136					3				
	Total	37	7400		1271-2399	.530	289-756	.382	433-543	.797	467	1038	1505	40.7	411	0	799	435	237	442	3264	88.2
	Opponents	37	7400		706-2130	.331	207-679	.305	167-245	.682	393	706	1099	29.7	561	-	368	772	88	225	1786	48.3

Орропона	07 7100	700 2100 .001 207 0	.,, .000 10, 210	.002 070 700 1077 27.7 00	, 500 /	72 00 220	1700 10.0
TEAM STATISTICS	UCONN	OPP	Date	Opponent		Score	Att.
SCORING	3264	1786	11-16-15	at #7/10 Ohio State	W	100-56	11435
Points per game	88.2	48.3	11-23-15	KANSAS STATE	W	97-57	8369
Cooring morgin	. 20 0		44.00.45	1155510111		00 44	

Points per game	88.2	48.3
Scoring margin	+39.9	-
FIELD GOALS-ATT	1271-2399	706-2130
Field goal pct	.530	.331
3 POINT FĠ-ATT	289-756	207-679
3-point FG pct	.382	.305
3-pt FG made per game	7.8	5.6
FREE THROWS-ATT	433-543	167-245
Free throw pct	.797	.682
F-Throws made per game	11.7	4.5
REBOUNDS	1505	1099
Rebounds per game	40.7	29.7
Rebounding margin	+11.0	-
ASSISTS	799	368
Assists per game	21.6	9.9
TURNOVERS	435	772
Turnovers per game	11.8	20.9
Turnover margin	+9.1	-
Assist/turnover ratio	1.8	0.5
STEALS	442	225
Steals per game	11.9	6.1
BLOCKS	237	88
Blocks per game	6.4	2.4
ATTENDANCE	133806	138868
Home games-Avg/Game	15-8920	14-5005
Neutral site-Avg/Game	-	8-8599

Score by Periods	1st	2nd	3rd	4th	Totals
UConn	887	783	871	723	3264
Opponents	430	403	434	519	1786

_	Date	Opponent		Score	Att.
	11-16-15	at #7/10 Ohio State	W	100-56	11435
	11-23-15	KANSAS STATE	W	97-57	8369
	11-28-15	NEBRASKA	W	88-46	10113
	11-30-15	at Chattanooga	W	79-31	6104
	12-02-15	at #18/23 DePaul	W	86-70	4001
1	12-05-15	#3/3 NOTRE DAME	W	91-81	10167
	12-09-15	at Colgate	W	94-50	1782
	12-11-15	vs #11/9 Florida State	W	73-49	8157
	12-21-15	LSU	W	86-40	10183
2	12-28-15	vs #6/5 Maryland	W	83-73	6575
*	12-30-15	at Cincinnati	W	107-45	2246
*	01-06-16	TULSA	W	95-35	8515
*	01-08-16	at Houston	W	76-37	1553
*	01-10-16	at #22/18 USF	W	75-59	6634
*	01-13-16	at Memphis	W	86-46	2342
*	01-16-16	TEMPLE	W	104-49	9846
*	01-20-16	UCF	W	106-51	8523
*	01-23-16	at SMU	W	90-37	3732
*	01-27-16	at Tulsa	W	94-30	2091
*	01-30-16	MEMPHIS	W	83-40	12047
*	02-03-16	at Tulane	W	96-38	2983
*	02-06-16	EAST CAROLINA	W	92-46	9780
	02-08-16	at #2/2 South Carolina	W	66-54	18000
*	02-14-16	at Temple	W	85-60	3392
*	02-17-16	CINCINNATI	W	88-34	8461
*	02-20-16	at East Carolina	W	84-41	3781
*	02-24-16	SMU	W	88-41	7505
*	02-27-16	TULANE	W	80-40	10167
*	02-29-16	#21/20 USF	W	79-59	9030
3	03-05-16	vs East Carolina	W	92-51	7033
3	03-06-16	vs Tulane	W	82-35	6821
3	03-07-16	vs #20/20 USF	W	77-51	7073
4	03-19-16	ROBERT MORRIS	W	101-49	4784
4	03-21-16	DUQUESNE	W	97-51	6316
5	03-26-16	vs #16/15 Mississippi State	W	98-38	8898
5	03/28/16	vs #7/7 Texas	W	86-65	9008
6	04/03/16	vs #6/6 Oregon State	W	80-51	15227

^{* =} Conference game





^{1 -} Jimmy V Classic | 2 - Maggie Dixon Classic

^{3 -} American Athletic Conference Championship

^{4 -} NCAA First and Second Rounds | 5 - NCAA Bridgeport Regional

^{6 -} NCAA Final Four



2015-16 UCONN WOMEN'S BASKETBALL 10-TIME NATIONAL CHAMPIONS

NINE-STRAIGHT FINAL FOUR TRIPS • 17 FINAL FOURS • 43 CONFERENCE CHAMPIONSHIPS 1995, 2000, 2002, 2003, 2004, 2009, 2010, 2013, 2014, 2015 NATIONAL CHAMPIONS

2015-16 UConn Basketball UConn Combined Team Statistics (as of Mar 01, 2016) Conference games

RECORD:	OVERALL	HOME	AWAY	NEUTRAL
ALL GAMES	18-0	9-0	9-0	0-0
CONFERENCE	18-0	9-0	9-0	0-0
NON-CONFERENCE	0-0	0-0	0-0	0-0

					Total		3-Poir	nt	F-Thro	w	Rebounds		Rebounds		Rebounds		Rebounds		Rebounds		Rebounds		Rebounds		Rebounds		Rebounds		Rebounds		Rebounds									
##	Player	gp-gs	min	avg	fg-fga	fg%	3fg-fga	3fg%	ft-fta	ft%	off	def	tot	avg	pf	dq	а	to	blk	stl	pts	avg																		
30	STEWART, Breanna	18-17	480	26.7	124-220	.564	17-47	.362	52-60	.867	39	120	159	8.8	22	0	73	20	63	28	317	17.6																		
04	JEFFERSON, Moriah	17-16	497	29.2	88-157	.561	24-56	.429	21-21	1.000	10	29	39	2.3	15	0	86	25	6	47	221	13.0																		
33	SAMUELSON, Katie L	18-12	455	25.3	82-166	.494	48-116	.414	15-19	.789	9	56	65	3.6	19	0	45	24	5	19	227	12.6																		
15	WILLIAMS, Gabby	18-4	342	19.0	77-115	.670	0-0	.000	26-31	.839	33	62	95	5.3	27	0	30	24	5	37	180	10.0																		
03	TUCK, Morgan	13-12	276	21.2	51-117	.436	6-26	.231	16-17	.941	23	50	73	5.6	18	0	36	13	1	6	124	9.5																		
11	NURSE, Kia	18-18	480	26.7	56-138	.406	28-86	.326	16-21	.762	11	21	32	1.8	28	0	45	24	5	23	156	8.7																		
24	COLLIER, Napheesa	18-6	311	17.3	54-95	.568	1-4	.250	22-23	.957	49	54	103	5.7	31	0	17	17	30	18	131	7.3																		
51	BUTLER, Natalie	18-1	253	14.1	54-91	.593	0-0	.000	19-29	.655	33	52	85	4.7	23	0	18	25	16	12	127	7.1																		
12	CHONG, Saniya	17-3	250	14.7	23-60	.383	14-40	.350	18-19	.947	5	21	26	1.5	6	0	27	11	1	15	78	4.6																		
22	EKMARK, Courtney	18-0	166	9.2	16-35	.457	10-26	.385	1-2	.500	4	18	22	1.2	7	0	14	10	0	7	43	2.4																		
02	PULIDO, Briana	13-1	40	3.1	2-11	.182	0-4	.000	0-0	.000	0	2	2	0.2	2	0	0	1	0	1	4	0.3																		
20	LAWLOR, Tierney	15-0	50	3.3	0-4	.000	0-3	.000	0-0	.000	2	0	2	0.1	1	0	1	4	0	2	0	0.0																		
	Team										26	45	71					1																						
	Total	18	3600		627-1209	.519	148-408	.363	206-242	.851	244	530	774	43.0	199	0	392	199	132	215	1608	89.3																		
	Opponents	18	3600		310-1030	.301	86-322	.267	82-120	.683	195	353	548	30.4	260	-	167	389	37	100	788	43.8																		

TEAM STATISTICS	UCONN	OPP
SCORING	1608	788
Points per game	89.3	43.8
Scoring margin	+45.6	-
FIELD GOALS-ATT	627-1209	310-1030
Field goal pct	.519	.301
3 POINT FG-ATT	148-408	86-322
3-point FG pct	.363	.267
3-pt FG made per game	8.2	4.8
FREE THROWS-ATT	206-242	82-120
Free throw pct	.851	.683
F-Throws made per game	11.4	4.6
REBOUNDS	774	548
Rebounds per game	43.0	30.4
Rebounding margin	+12.6	-
ASSISTS	392	167
Assists per game	21.8	9.3
TURNOVERŠ	199	389
Turnovers per game	11.1	21.6
Turnover margin	+10.6	-
Assist/turnover ratio	2.0	0.4
STEALS	215	100
Steals per game	11.9	5.6
BLOCKS	132	37
Blocks per game	7.3	2.1
ATTENDANČE	83874	28754
Home games-Avg/Game	9-9319	9-3195
Neutral site-Avg/Game	-	0-0

Score by Periods	1st	2nd	3rd	4th	Totals
UConn	428	389	441	350	1608
Opponents	191	180	199	218	788

	Date	Opponent		Score	Att.
*	12-30-15	at Cincinnati	W	107-45	2246
*	01-06-16	TULSA	W	95-35	8515
*	01-08-16	at Houston	W	76-37	1553
*	01-10-16	at #22/18 USF	W	75-59	6634
*	01-13-16	at Memphis	W	86-46	2342
*	01-16-16	TEMPLE	W	104-49	9846
*	01-20-16	UCF	W	106-51	8523
*	01-23-16	at SMU	W	90-37	3732
*	01-27-16	at Tulsa	W	94-30	2091
*	01-30-16	MEMPHIS	W	83-40	12047
*	02-03-16	at Tulane	W	96-38	2983
*	02-06-16	EAST CAROLINA	W	92-46	9780
*	02-14-16	at Temple	W	85-60	3392
*	02-17-16	CINCINNATI	W	88-34	8461
*	02-20-16	at East Carolina	W	84-41	3781
*	02-24-16	SMU	W	88-41	7505
*	02-27-16	TULANE	W	80-40	10167
*	02-29-16	#21/20 USF	W	79-59	9030

^{* =} Conference game





^{1 -} Jimmy V Classic

^{2 -} Maggie Dixon Classic



10-TIME NATIONAL CHAMPIONS

NINE-STRAIGHT FINAL FOUR TRIPS • 17 FINAL FOURS • 43 CONFERENCE CHAMPIONSHIPS 1995, 2000, 2002, 2003, 2004, 2009, 2010, 2013, 2014, 2015 NATIONAL CHAMPIONS

2015-16 UConn Basketball UConn Season Box Score (as of Apr 03, 2016) Last Five Games

RECORD:	OVERALL	HOME	AWAY	NEUTRAL
ALL GAMES	5-0	2-0	0-0	3-0
CONFERENCE	0-0	0-0	0-0	0-0
NON-CONFERENCE	5-0	2-0	0-0	3-0

					Total		3-Poi	nt	F-Thre	ow	I	Rebou	nds									
##	Player	gp-gs	min	avg	fg-fga	fg%	3fg-fga	3fg%	ft-fta	ft%	off	def	tot	avg	pf	dq	а	to	blk	stl	pts	avg
30	STEWART, Breanna	5-5	152	30.4	36-59	.610	8-15	.533	18-21	.857	15	41	56	11.2	7	0	16	10	17	14	98	19.6
03	TUCK, Morgan	5-5	149	29.8	36-62	.581	10-22	.455	13-14	.929	9	20	29	5.8	5	0	22	9	1	6	95	19.0
33	SAMUELSON, Katie L	5-5	124	24.8	23-42	.548	10-22	.455	6-7	.857	3	15	18	3.6	5	0	7	6	1	3	62	12.4
04	JEFFERSON, Moriah	5-5	156	31.2	24-40	.600	12-18	.667	2-2	1.000	2	7	9	1.8	5	0	32	10	2	11	62	12.4
11	NURSE, Kia	5-5	150	30.0	15-28	.536	5-7	.714	12-15	.800	1	7	8	1.6	5	0	18	3	0	4	47	9.4
24	COLLIER, Napheesa	5-0	74	14.8	18-33	.545	1-5	.200	7-8	.875	9	12	21	4.2	8	0	4	1	5	3	44	8.8
15	WILLIAMS, Gabby	5-0	74	14.8	11-20	.550	0-0	.000	4-6	.667	7	10	17	3.4	7	0	3	2	0	7	26	5.2
12	CHONG, Saniya	5-0	34	6.8	5-8	.625	1-2	.500	2-3	.667	0	2	2	0.4	1	0	1	6	0	2	13	2.6
51	BUTLER, Natalie	5-0	39	7.8	3-10	.300	0-0	.000	6-10	.600	3	7	10	2.0	7	0	1	1	4	0	12	2.4
22	EKMARK, Courtney	4-0	28	7.0	1-3	.333	0-1	.000	0-0	.000	0	0	0	0.0	1	0	2	4	0	2	2	0.5
02	PULIDO, Briana	4-0	10	2.5	0-0	.000	0-0	.000	1-2	.500	0	2	2	0.5	0	0	1	0	1	0	1	0.3
20	LAWLOR, Tierney	4-0	10	2.5	0-0	.000	0-0	.000	0-0	.000	0	0	0	0.0	0	0	0	1	0	0	0	0.0
	Team										6	13	19					1				
	Total	5	1000		172-305	.564	47-92	.511	71-88	.807	55	136	191	38.2	51	0	107	54	31	52	462	92.4
	Opponents	5	1000		99-293	.338	32-108	.296	24-36	.667	62	86	148	29.6	87	-	49	93	11	30	254	50.8

2015-16 UConn Basketball UConn Season Box Score (as of Apr 03, 2016) Last Three Games

RECORD:	OVERALL	HOME	AWAY	NEUTRAL
ALL GAMES	3-0	0-0	0-0	3-0
CONFERENCE	0-0	0-0	0-0	0-0
NON-CONFERENCE	3-0	0-0	0-0	3-0

					Total		3-Poi	nt	F-Thr	ow	ı	Rebou	ınds									
##	Player	gp-gs	min	avg	fg-fga	fg%	3fg-fga	3fg%	ft-fta	ft%	off	def	tot	avg	pf	dq	а	to	blk	stl	pts	avg
03	TUCK, Morgan	3-3	94	31.3	24-37	.649	8-15	.533	6-6	1.000	2	10	12	4.0	3	0	13	7	0	3	62	20.7
30	STEWART, Breanna	3-3	98	32.7	23-35	.657	6-9	.667	7-8	.875	8	27	35	11.7	3	0	10	6	9	6	59	19.7
33	SAMUELSON, Katie L	3-3	77	25.7	15-27	.556	6-14	.429	1-2	.500	1	11	12	4.0	4	0	5	2	1	1	37	12.3
04	JEFFERSON, Moriah	3-3	99	33.0	11-21	.524	4-7	.571	2-2	1.000	1	4	5	1.7	5	0	20	9	2	6	28	9.3
11	NURSE, Kia	3-3	95	31.7	8-16	.500	3-4	.750	7-8	.875	1	4	5	1.7	3	0	12	2	0	0	26	8.7
24	COLLIER, Napheesa	3-0	40	13.3	8-14	.571	0-3	.000	3-3	1.000	2	5	7	2.3	4	0	2	1	3	2	19	6.3
15	WILLIAMS, Gabby	3-0	38	12.7	8-14	.571	0-0	.000	2-4	.500	3	4	7	2.3	6	0	3	1	0	5	18	6.0
51	BUTLER, Natalie	3-0	24	8.0	3-8	.375	0-0	.000	3-6	.500	3	7	10	3.3	5	0	1	0	3	0	9	3.0
12	CHONG, Saniya	3-0	16	5.3	1-1	1.000	0-0	.000	1-2	.500	0	1	1	0.3	0	0	1	2	0	1	3	1.0
22	EKMARK, Courtney	2-0	11	5.5	1-1	1.000	0-0	.000	0-0	.000	0	0	0	0.0	0	0	1	2	0	0	2	1.0
02	PULIDO, Briana	2-0	4	2.0	0-0	.000	0-0	.000	1-2	.500	0	0	0	0.0	0	0	1	0	1	0	1	0.5
20	LAWLOR, Tierney	2-0	4	2.0	0-0	.000	0-0	.000	0-0	.000	0	0	0	0.0	0	0	0	0	0	0	0	0.0
	Team										4	8	12					1				
	Total	3	600		102-174	.586	27-52	.519	33-43	.767	25	81	106	35.3	33	0	69	33	19	24	264	88.0
	Opponents	3	600		62-181	.343	14-58	.241	16-24	.667	42	52	94	31.3	53	-	31	50	8	21	154	51.3







10-TIME NATIONAL CHAMPIONS

NINE-STRAIGHT FINAL FOUR TRIPS • 17 FINAL FOURS • 43 CONFERENCE CHAMPIONSHIPS 1995, 2000, 2002, 2003, 2004, 2009, 2010, 2013, 2014, 2015 NATIONAL CHAMPIONS

2015-16 UConn Basketball UConn Combined Team Statistics (as of Apr 03, 2016) vs. Ranked Teams

RECORD:	OVERALL	HOME	AWAY	NEUTRAL
ALL GAMES	12-0	2-0	4-0	6-0
CONFERENCE	2-0	1-0	1-0	0-0
NON-CONFERENCE	10-0	1-0	3-0	6-0

					Total		3-Poi	nt	F-Thro	w		Rebou	ınds									
##	Player	gp-gs	min	avg	fg-fga	fg%	3fg-fga	3fg%	ft-fta	ft%	off	def	tot	avg	pf	dq	а	to	blk	stl	pts	avg
30	STEWART, Breanna	12-12	421	35.1	107-189	.566	18-39	.462	33-42	.786	27	87	114	9.5	19	0	40	28	43	19	265	22.1
03	TUCK, Morgan	12-12	396	33.0	81-150	.540	18-45	.400	29-42	.690	27	55	82	6.8	17	0	53	20	3	11	209	17.4
04	JEFFERSON, Moriah	12-12	443	36.9	59-119	.496	16-41	.390	13-14	.929	8	22	30	2.5	28	0	67	33	2	27	147	12.3
11	NURSE, Kia	12-12	393	32.8	44-92	.478	22-39	.564	22-29	.759	8	19	27	2.3	18	0	32	21	1	7	132	11.0
33	SAMUELSON, Katie L	12-6	257	21.4	38-79	.481	18-49	.367	4-6	.667	3	34	37	3.1	18	0	16	13	1	11	98	8.2
15	WILLIAMS, Gabby	12-3	197	16.4	29-55	.527	0-0	.000	10-13	.769	16	40	56	4.7	22	0	13	10	6	16	68	5.7
24	COLLIER, Napheesa	12-3	166	13.8	18-36	.500	0-4	.000	9-11	.818	12	32	44	3.7	17	0	5	14	6	10	45	3.8
51	BUTLER, Natalie	6-0	30	5.0	4-9	.444	0-0	.000	3-6	.500	4	8	12	2.0	7	0	1	2	4	0	11	1.8
12	CHONG, Saniya	9-0	51	5.7	4-8	.500	2-5	.400	2-4	.500	2	4	6	0.7	0	0	3	3	0	3	12	1.3
22	EKMARK, Courtney	7-0	29	4.1	2-2	1.000	0-0	.000	0-0	.000	1	2	3	0.4	0	0	3	3	1	1	4	0.6
20	LAWLOR, Tierney	5-0	8	1.6	1-1	1.000	0-0	.000	0-0	.000	0	0	0	0.0	0	0	0	1	0	0	2	0.4
02	PULIDO, Briana	5-0	9	1.8	0-0	.000	0-0	.000	1-2	.500	0	0	0	0.0	0	0	1	0	1	0	1	0.2
	Team										12	28	40					2				
	Total	12	2400		387-740	.523	94-222	.423	126-169	.746	120	331	451	37.6	146	0	234	150	68	105	994	82.8
	Opponents	12	2400		280-736	.380	81-224	.362	65-100	.650	132	246	378	31.5	184	-	138	199	33	80	706	58.8

TEAM STATISTICS	UCONN	OPP
SCORING	994	706
Points per game	82.8	58.8
Scoring margin	+24.0	-
FIELD GOALS-ATT	387-740	280-736
Field goal pct	.523	.380
3 POINT FG-ATT	94-222	81-224
3-point FG pct	.423	.362
3-pt FG made per game	7.8	6.8
FREE THROWS-ATT	126-169	65-100
Free throw pct	.746	.650
F-Throws made per game	10.5	5.4
REBOUNDS	451	378
Rebounds per game	37.6	31.5
Rebounding margin	+6.1	-
ASSISTS	234	138
Assists per game	19.5	11.5
TURNOVERS	150	199
Turnovers per game	12.5	16.6
Turnover margin	+4.1	-
Assist/turnover ratio	1.6	0.7
STEALS	105	80
Steals per game	8.8	6.7
BLOCKS	68	33
Blocks per game	5.7	2.8
ATTENDANCE	19197	95008
Home games-Avg/Game	2-9598	4-10018
Neutral site-Avg/Game	-	6-9156

Score by Periods	1st	2nd	3rd	4th	Totals
UConn	262	232	264	236	994
Opponents	177	157	171	201	706

_	Date	Opponent		Score	Att.
	11-16-15	at #7/10 Ohio State	W	100-56	11435
	12-02-15	at #18/23 DePaul	W	86-70	4001
1	12-05-15	#3/3 NOTRE DAME	W	91-81	10167
	12-11-15	vs #11/9 Florida State	W	73-49	8157
2	12-28-15	vs #6/5 Maryland	W	83-73	6575
*	01-10-16	at #22/18 USF	W	75-59	6634
	02-08-16	at #2/2 South Carolina	W	66-54	18000
*	02-29-16	#21/20 USF	W	79-59	9030
3	03-07-16	vs #20/20 USF	W	77-51	7073
5	03-26-16	vs #16/15 Mississippi State	W	98-38	8898
5	03/28/16	vs #7/7 Texas	W	86-65	9008
6	04/03/16	vs #6/6 Oregon State	W	80-51	15227

^{* =} Conference game





 ⁻ Jimmy V Classic | 2 - Maggie Dixon Classic
 - American Athletic Conference Championship
 - NCAA First and Second Rounds | 5 - NCAA Bridgeport Regional

^{6 -} NCAA Final Four



10-TIME NATIONAL CHAMPIONS

NINE-STRAIGHT FINAL FOUR TRIPS • 17 FINAL FOURS • 43 CONFERENCE CHAMPIONSHIPS 1995, 2000, 2002, 2003, 2004, 2009, 2010, 2013, 2014, 2015 NATIONAL CHAMPIONS

2015-16 UConn Basketball UConn Combined Team Statistics (as of Apr 03, 2016) 2016 Postseason

RECORD:	OVERALL	HOME	AWAY	NEUTRAL
ALL GAMES	8-0	2-0	0-0	6-0
CONFERENCE	0-0	0-0	0-0	0-0
NON-CONFERENCE	8-0	2-0	0-0	6-0

					Total		3-Poi	nt	F-Thro	w	Rebounds											
##	Player	gp-gs	min	avg	fg-fga	fg%	3fg-fga	3fg%	ft-fta	ft%	off	def	tot	avg	pf	dq	а	to	blk	stl	pts	avg
30	STEWART, Breanna	8-8	228	28.5	57-93	.613	10-20	.500	20-25	.800	18	55	73	9.1	8	0	26	13	27	18	144	18.0
03	TUCK, Morgan	8-8	225	28.1	53-87	.609	14-31	.452	17-19	.895	14	32	46	5.8	8	0	34	17	1	10	137	17.1
33	SAMUELSON, Katie L	8-8	212	26.5	40-70	.571	19-38	.500	9-10	.900	3	26	29	3.6	11	0	16	10	1	7	108	13.5
04	JEFFERSON, Moriah	8-8	237	29.6	34-61	.557	14-23	.609	2-2	1.000	5	15	20	2.5	7	0	48	14	2	18	84	10.5
11	NURSE, Kia	8-8	230	28.8	28-51	.549	9-15	.600	16-20	.800	1	9	10	1.3	8	0	22	6	0	6	81	10.1
24	COLLIER, Napheesa	8-0	115	14.4	26-48	.542	1-6	.167	8-9	.889	10	16	26	3.3	11	0	6	2	6	7	61	7.6
15	WILLIAMS, Gabby	8-0	131	16.4	25-38	.658	0-0	.000	4-6	.667	15	21	36	4.5	9	0	8	9	0	14	54	6.8
51	BUTLER, Natalie	8-0	70	8.8	8-20	.400	0-0	.000	7-14	.500	12	11	23	2.9	11	0	3	5	5	1	23	2.9
12	CHONG, Saniya	8-0	67	8.4	7-13	.538	2-5	.400	2-3	.667	0	8	8	1.0	1	0	2	7	0	3	18	2.3
22	EKMARK, Courtney	7-0	52	7.4	1-8	.125	0-3	.000	0-0	.000	2	2	4	0.6	1	0	3	7	0	3	2	0.3
02	PULIDO, Briana	7-0	15	2.1	0-1	.000	0-1	.000	1-2	.500	0	2	2	0.3	0	0	1	0	1	0	1	0.1
20	LAWLOR, Tierney	7-0	18	2.6	0-0	.000	0-0	.000	0-0	.000	0	0	0	0.0	0	0	2	1	0	0	0	0.0
	Team										11	16	27					1				
	Total	8	1600		279-490	.569	69-142	.486	86-110	.782	91	213	304	38.0	75	0	171	92	43	87	713	89.1
	Opponents	8	1600		154-449	.343	50-157	.318	33-46	.717	82	131	213	26.6	119	-	78	152	19	50	391	48.9

TEAM STATISTICS	UCONN	OPP
SCORING	713	391
Points per game	89.1	48.9
Scoring margin	+40.2	-
FIELD ĞOALS-ATT	279-490	154-449
Field goal pct	.569	.343
3 POINT FG-ATT	69-142	50-157
3-point FG pct	.486	.318
3-pt FG made per game	8.6	6.3
FREE THROWS-ATT	86-110	33-46
Free throw pct	.782	.717
F-Throws made per game	10.8	4.1
REBOUNDS	304	213
Rebounds per game	38.0	26.6
Rebounding margin	+11.4	-
ASSISTS	171	78
Assists per game	21.4	9.8
TURNOVERŠ	92	152
Turnovers per game	11.5	19.0
Turnover margin	+7.5	-
Assist/turnover ratio	1.9	0.5
STEALS	87	50
Steals per game	10.9	6.3
BLOCKS	43	19
Blocks per game	5.4	2.4
ATTENDANČE	11100	54060
Home games-Avg/Game	2-5550	0-0
Neutral site-Avg/Game	-	6-9010

Score by Periods	1st	2nd	3rd	4th	Totals
UConn	214	184	175	140	713
Opponents	88	77	100	126	391

	Date	Opponent		Score	Att.
3	03-05-16	vs East Carolina	W	92-51	7033
3	03-06-16	vs Tulane	W	82-35	6821
3	03-07-16	vs #20/20 USF	W	77-51	7073
4	03-19-16	ROBERT MORRIS	W	101-49	4784
4	03-21-16	DUQUESNE	W	97-51	6316
5	03-26-16	vs #16/15 Mississippi State	W	98-38	8898
5	03/28/16	vs #7/7 Texas	W	86-65	9008
6	04/03/16	vs #6/6 Oregon State	W	80-51	15227

^{* =} Conference game



^{1 -} Jimmy V Classic | 2 - Maggie Dixon Classic 3 - American Athletic Conference Championship

^{4 -} NCAA First and Second Rounds | 5 - NCAA Bridgeport Regional

^{6 -} NCAA Final Four



10-TIME NATIONAL CHAMPIONS

NINE-STRAIGHT FINAL FOUR TRIPS • 17 FINAL FOURS • 43 CONFERENCE CHAMPIONSHIPS 1995, 2000, 2002, 2003, 2004, 2009, 2010, 2013, 2014, 2015 NATIONAL CHAMPIONS

2015-16 UConn Basketball UConn Combined Team Statistics (as of Apr 03, 2016) NCAA Tournament

RECORD:	OVERALL	HOME	AWAY	NEUTRAL
ALL GAMES	5-0	2-0	0-0	3-0
CONFERENCE	0-0	0-0	0-0	0-0
NON-CONFERENCE	5-0	2-0	0-0	3-0

					Total		3-Poi	nt	F-Thre	ow		Rebou	nds									
##	Player	gp-gs	min	avg	fg-fga	fg%	3fg-fga	3fg%	ft-fta	ft%	off	def	tot	avg	pf	dq	а	to	blk	stl	pts	avg
30	STEWART, Breanna	5-5	152	30.4	36-59	.610	8-15	.533	18-21	.857	15	41	56	11.2	7	0	16	10	17	14	98	19.6
03	TUCK, Morgan	5-5	149	29.8	36-62	.581	10-22	.455	13-14	.929	9	20	29	5.8	5	0	22	9	1	6	95	19.0
33	SAMUELSON, Katie L	5-5	124	24.8	23-42	.548	10-22	.455	6-7	.857	3	15	18	3.6	5	0	7	6	1	3	62	12.4
04	JEFFERSON, Moriah	5-5	156	31.2	24-40	.600	12-18	.667	2-2	1.000	2	7	9	1.8	5	0	32	10	2	11	62	12.4
11	NURSE, Kia	5-5	150	30.0	15-28	.536	5-7	.714	12-15	.800	1	7	8	1.6	5	0	18	3	0	4	47	9.4
24	COLLIER, Napheesa	5-0	74	14.8	18-33	.545	1-5	.200	7-8	.875	9	12	21	4.2	8	0	4	1	5	3	44	8.8
15	WILLIAMS, Gabby	5-0	74	14.8	11-20	.550	0-0	.000	4-6	.667	7	10	17	3.4	7	0	3	2	0	7	26	5.2
12	CHONG, Saniya	5-0	34	6.8	5-8	.625	1-2	.500	2-3	.667	0	2	2	0.4	1	0	1	6	0	2	13	2.6
51	BUTLER, Natalie	5-0	39	7.8	3-10	.300	0-0	.000	6-10	.600	3	7	10	2.0	7	0	1	1	4	0	12	2.4
22	EKMARK, Courtney	4-0	28	7.0	1-3	.333	0-1	.000	0-0	.000	0	0	0	0.0	1	0	2	4	0	2	2	0.5
02	PULIDO, Briana	4-0	10	2.5	0-0	.000	0-0	.000	1-2	.500	0	2	2	0.5	0	0	1	0	1	0	1	0.3
20	LAWLOR, Tierney	4-0	10	2.5	0-0	.000	0-0	.000	0-0	.000	0	0	0	0.0	0	0	0	1	0	0	0	0.0
	Team										6	13	19					1				
	Total	5	1000		172-305	.564	47-92	.511	71-88	.807	55	136	191	38.2	51	0	107	54	31	52	462	92.4
	Opponents	5	1000		99-293	.338	32-108	.296	24-36	.667	62	86	148	29.6	87	-	49	93	11	30	254	50.8

TEAM STATISTICS	UCONN	OPP
SCORING	462	254
Points per game	92.4	50.8
Scoring margin	+41.6	-
FIELD ĞOALS-ATT	172-305	99-293
Field goal pct	.564	.338
3 POINT FG-ATT	47-92	32-108
3-point FG pct	.511	.296
3-pt FG made per game	9.4	6.4
FREE THROWS-ATT	71-88	24-36
Free throw pct	.807	.667
F-Throws made per game	14.2	4.8
REBOUNDS	191	148
Rebounds per game	38.2	29.6
Rebounding margin	+8.6	-
ASSISTS	107	49
Assists per game	21.4	9.8
TURNOVERŠ	54	93
Turnovers per game	10.8	18.6
Turnover margin	+7.8	-
Assist/turnover ratio	2.0	0.5
STEALS	52	30
Steals per game	10.4	6.0
BLOCKS	31	11
Blocks per game	6.2	2.2
ATTENDANČE	11100	33133
Home games-Avg/Game	2-5550	0-0
Neutral site-Avg/Game	-	3-11044
•		

Score by Periods	1st	2nd	3rd	4th	Totals
UConn	141	119	108	94	462
Opponents	56	49	60	89	254

	Date	Opponent		Score	Att.
4	03-19-16	ROBERT MORRIS	W	101-49	4784
4	03-21-16	DUQUESNE	W	97-51	6316
5	03-26-16	vs #16/15 Mississippi State	W	98-38	8898
5	03/28/16	vs #7/7 Texas	W	86-65	9008
6	04/03/16	vs #6/6 Oregon State	W	80-51	15227

^{* =} Conference game



^{1 -} Jimmy V Classic | 2 - Maggie Dixon Classic

^{3 -} American Athletic Conference Championship

^{4 -} NCAA First and Second Rounds | 5 - NCAA Bridgeport Regional

^{6 -} NCAA Final Four



10-TIME NATIONAL CHAMPIONS

NINE-STRAIGHT FINAL FOUR TRIPS • 17 FINAL FOURS • 43 CONFERENCE CHAMPIONSHIPS 1995, 2000, 2002, 2003, 2004, 2009, 2010, 2013, 2014, 2015 NATIONAL CHAMPIONS

2015-16 UConn Basketball UConn Team High/Low Analysis (as of Apr 03, 2016) All games

2015-16 UConn Basketball UConn High/Low Analysis (as of Apr 03, 2016) All games

UConn - TEAM GAME HIGHS

POINTS	107		at Cincinnati (12-30-15)
	106		UCF (01-20-16)
	104		TEMPLE (01-16-16)
	101		ROBERT MORRIS (03-19-16)
	100		at #7/10 Ohio State (11-16-15)
FIELD GOALS MADE	45		UCF (01-20-16)
	41		vs East Carolina (03-05-16)
	41		TEMPLE (01-16-16)
	41		at Cincinnati (12-30-15)
FIELD GOAL ATTEMPTS	75		UCF (01-20-16)
	75		TEMPLE (01-16-16)
	75		TULSA (01-06-16)
	75		at Cincinnati (12-30-15)
FIELD GOAL PERCENTAGE	.627	(37-59)	vs #16/15 Mississippi State (03-26-16)
	.600	(45-75)	UCF (01-20-16)
3 PT FIELD GOALS MADE	13		TEMPLE (01-16-16)
	13		at #22/18 USF (01-10-16)
3 PT FG ATTEMPTS	29		TEMPLE (01-16-16)
	29		at #22/18 USF (01-10-16)
3 PT FG PERCENTAGE	.571	(12-21)	vs #7/7 Texas (03/28/16)
	.556	(10-18)	ROBERT MORRIS (03-19-16)
FREE THROWS MADE	25		ROBERT MORRIS (03-19-16)
	20		at East Carolina (02-20-16)
	20		at #7/10 Ohio State (11-16-15)
FREE THROW ATTEMPTS	29		at #7/10 Ohio State (11-16-15)
	27		ROBERT MORRIS (03-19-16)
FREE THROW PERCENTAGE	1.000	(14-14)	at Houston (01-08-16)
	1.000	(10-10)	MEMPHIS (01-30-16)
	1.000	(10-10)	TULSA (01-06-16)
	1.000	(5-5)	EAST CAROLINA (02-06-16)
REBOUNDS	52		TULSA (01-06-16)
	51		DUQUESNE (03-21-16)
	51		at Cincinnati (12-30-15)
ASSISTS	29		UCF (01-20-16)
	28		at Temple (02-14-16)
	28		at Colgate (12-09-15)
STEALS	21		ROBERT MORRIS (03-19-16)
	19		UCF (01-20-16)
BLOCKED SHOTS	15		at SMU (01-23-16)
	10		at East Carolina (02-20-16)
	10		TEMPLE (01-16-16)
	10		at Houston (01-08-16)
TUDNOVEDO	10		TULSA (01-06-16)
TURNOVERS	19		MEMPHIS (01-30-16)
FOLLIC	18		at Temple (02-14-16)
FOULS	19		at East Carolina (02-20-16)

2015-16 UConn Basketball UConn High/Low Analysis (as of Apr 03, 2016) All games

Opponent - GAME HIGHS

POINTS	81		#3/3 NOTRE DAME (12-05-15)
	73		vs #6/5 Maryland (12-28-15)
	70		at #18/23 DePaul (12-02-15)
	65		vs #7/7 Texas (03/28/16)
	60		at Temple (02-14-16)
FIELD GOALS MADE	31		vs #6/5 Maryland (12-28-15)
	31		#3/3 NOTRE DAME (12-05-15)
FIELD GOAL ATTEMPTS	74		at Temple (02-14-16)
	69		at #7/10 Ohio State (11-16-15)
FIELD GOAL PERCENTAGE	.492	(31-63)	#3/3 NOTRE DAME (12-05-15)
	.477	(31-65)	vs #6/5 Maryland (12-28-15)
3 PT FIELD GOALS MADE	13		#3/3 NOTRE DAME (12-05-15)
	13		at #18/23 DePaul (12-02-15)
3 PT FG ATTEMPTS	31		KANSAS STATE (11-23-15)
	30		DUQUESNE (03-21-16)
3 PT FG PERCENTAGE	.650	(13-20)	#3/3 NOTRE DAME (12-05-15)
	.474	(9-19)	at Colgate (12-09-15)
FREE THROWS MADE	12		at Cincinnati (12-30-15)
	11		at #2/2 South Carolina (02-08-16)
FREE THROW ATTEMPTS	16		at #2/2 South Carolina (02-08-16)
	16		at Cincinnati (12-30-15)
FREE THROW PERCENTAGE	1.000	(9-9)	vs #6/6 Oregon State (04/03/16)
	1.000	(9-9)	vs East Carolina (03-05-16)
	1.000	(7-7)	LSU (12-21-15)
	1.000	(4-4)	at Memphis (01-13-16)
REBOUNDS	40		TULANE (02-27-16)
	38		at East Carolina (02-20-16)
	38		at Temple (02-14-16)
ASSISTS	20		vs #6/5 Maryland (12-28-15)
	17		at #18/23 DePaul (12-02-15)
STEALS	14		at Temple (02-14-16)
	11		vs East Carolina (03-05-16)
BLOCKED SHOTS	6		vs #6/6 Oregon State (04/03/16)
	5		at #2/2 South Carolina (02-08-16)
	5		TEMPLE (01-16-16)
	5		vs #6/5 Maryland (12-28-15)
	5		KANSAS STATE (11-23-15)
TURNOVERS	34		MEMPHIS (01-30-16)
	31		UCF (01-20-16)
FOULS	23		LSU (12-21-15)
	22		at #7/10 Ohio State (11-16-15)

UConn - GAME LOWS

POINTS	66		at #2/2 South Carolina (02-08-16)
	73		vs #11/9 Florida State (12-11-15)
	75		at #22/18 USF (01-10-16)
	76		at Houston (01-08-16)
	77		vs #20/20 USF (03-07-16)
FIELD GOALS MADE	24		at #2/2 South Carolina (02-08-16)
	26		TULANE (02-27-16)
FIELD GOAL ATTEMPTS	55		MEMPHIS (01-30-16)
	55		vs #7/7 Texas (03/28/16)
FIELD GOAL PERCENTAGE	.394	(26-66)	TULANE (02-27-16)
	.421	(24-57)	at #2/2 South Carolina (02-08-16)
3 PT FIELD GOALS MADE	2		at Chattanooga (11-30-15)
	3		UCF (01-20-16)
	3		at Temple (02-14-16)
3 PT FG ATTEMPTS	11		at Chattanooga (11-30-15)
	13		vs #11/9 Florida State (12-11-15)
	13		at Temple (02-14-16)
3 PT FG PERCENTAGE	.182	(2-11)	at Chattanooga (11-30-15)
	.214	(3-14)	UCF (01-20-16)
FREE THROWS MADE	1		vs #11/9 Florida State (12-11-15)
	1		vs #20/20 USF (03-07-16)
FREE THROW ATTEMPTS	2		vs #11/9 Florida State (12-11-15)
	2		vs #20/20 USF (03-07-16)
FREE THROW PERCENTAGE	.500	(1-2)	vs #11/9 Florida State (12-11-15)
	.500	(1-2)	vs #20/20 USF (03-07-16)
REBOUNDS	24		vs #11/9 Florida State (12-11-15)
	28		MEMPHIS (01-30-16)
ASSISTS	12		at Houston (01-08-16)
	14		at #2/2 South Carolina (02-08-16)
STEALS	3		at #22/18 USF (01-10-16)
	3		#21/20 USF (02-29-16)
BLOCKED SHOTS	2		vs #6/5 Maryland (12-28-15)
	2		at #22/18 USF (01-10-16)
	2		vs East Carolina (03-05-16)
TURNOVERS	5		TULANE (02-27-16)
	7		at Cincinnati (12-30-15)
	7		#21/20 USF (02-29-16)
FOULS	4		vs Tulane (03-06-16)
	5		TULANE (02-27-16)

2015-16 UConn Basketball UConn High/Low Analysis (as of Apr 03, 2016) All games

Opponent - GAME LOWS

POINTS	30		at Tulsa (01-27-16)
	31		at Chattanooga (11-30-15)
	34		CINCINNATI (02-17-16)
	35		TULSA (01-06-16)
	35		vs Tulane (03-06-16)
FIELD GOALS MADE	10		at Tulsa (01-27-16)
	13		at Chattanooga (11-30-15)
FIELD GOAL ATTEMPTS	45		MEMPHIS (01-30-16)
	46		vs Tulane (03-06-16)
FIELD GOAL PERCENTAGE	.179	(10-56)	at Tulsa (01-27-16)
	.242	(15-62)	at East Carolina (02-20-16)
3 PT FIELD GOALS MADE	0		vs #16/15 Mississippi State (03-26-16)
	1		LSU (12-21-15)
3 PT FG ATTEMPTS	6		LSU (12-21-15)
	9		vs #11/9 Florida State (12-11-15)
	9		at Memphis (01-13-16)
3 PT FG PERCENTAGE	.000	(0-14)	vs #16/15 Mississippi State (03-26-16)
	.118	(2-17)	TULSA (01-06-16)
FREE THROWS MADE	0		UCF (01-20-16)
	0		TULANE (02-27-16)
	0		vs Tulane (03-06-16)
	0		vs #20/20 USF (03-07-16)
FREE THROW ATTEMPTS	0		TULANE (02-27-16)
	0		vs Tulane (03-06-16)
FREE THROW PERCENTAGE	.000	(0-0)	TULANE (02-27-16)
	.000	(0-0)	vs Tulane (03-06-16)
REBOUNDS	17		vs Tulane (03-06-16)
	20		vs East Carolina (03-05-16)
ASSISTS	4		at Chattanooga (11-30-15)
	6		at Tulsa (01-27-16)
	6		CINCINNATI (02-17-16)
STEALS	3		at Houston (01-08-16)
	3		at Tulane (02-03-16)
	3		TULANE (02-27-16)
	3		#21/20 USF (02-29-16)
	3		vs Tulane (03-06-16)
BLOCKED SHOTS	0		UCF (01-20-16)
	0		at Tulsa (01-27-16)
	0		at Tulane (02-03-16)
	0		vs #16/15 Mississippi State (03-26-16)
TURNOVERS	7		#21/20 USF (02-29-16)
E01110	8		at #22/18 USF (01-10-16)
FOULS	7		vs #11/9 Florida State (12-11-15)
	8		CINCINNATI (02-17-16)
	8		vs #20/20 USF (03-07-16)







10-TIME NATIONAL CHAMPIONS

NINE-STRAIGHT FINAL FOUR TRIPS • 17 FINAL FOURS • 43 CONFERENCE CHAMPIONSHIPS 1995, 2000, 2002, 2003, 2004, 2009, 2010, 2013, 2014, 2015 NATIONAL CHAMPIONS

2015-16 UConn Basketball UConn Player High/Low Analysis (as of Apr 03, 2016) All games 2015-16 UConn Basketball UConn Opponent High/Low Analysis (as of Apr 03, 2016) All games

UConn - INDIVIDUAL GAME HIGHS

STEWART, Breanna vs #3/3 Notre Dame (12-05-15)	Points	20		CTEWART Propper at #10/22 DePaul (12.02.15)
27	POINTS	29		STEWART, Breanna at #18/23 DePaul (12-02-15)
25				
25 STEWART, Breanna at #2/2 South Carolina (02-08-16)				
25				
Field Goals Made				· · · · · · · · · · · · · · · · · · ·
Field Goals Made 13				. ,
Time	Field Coals Made			
Field Goal Att. 25 STEWART, Breanna vs #21/20 USF (02-29-16) 18 STEWART, Breanna at Temple (02-14-16) 18 STEWART, Breanna at #2/2 South Carolina (02-08-16) 18 STEWART, Breanna vs #4/5 Maryland (12-28-15) 18 STEWART, Breanna vs #3/3 Notre Dame (12-05-15) 18 STEWART, Breanna vs #3/3 Notre Dame (12-05-15) 18 STEWART, Breanna at #18/23 DePaul (12-02-15) 19 STEWART, Breanna at #18/23 DePaul (12-02-15) 19 WILLIAMS, Gabby at Temple (02-14-16) 19 (10-11) TUCK, Morgan at Colgate (12-09-15) 19 (10-11) TUCK, Morgan at Colgate (12-09-15) 19 (10-11) STEWART, Breanna vs Nebraska (11-28-15) 19 STEWART, Breanna vs Nebraska (11-28-16) 10 SAMUELSON, Katie Lou vs Tulane (02-27-16) 10 SAMUELSON, Katie Lou vs SMU (02-24-16) 10 SAMUELSON, Katie Lou vs Tulane (02-27-16) 10 SAMUELSON, Katie Lou vs Tulane (02-27-16) 10 SAMUELSON, Katie Lou vs Tulane (02-20-16) 10 STEWART, Breanna at Tulane (12-02-15) 10 STEWART, Breanna at Tulane (12-03-16) 10 STEWART, Breanna at Tulane (02-03-16) 10 STEWART, Breanna at Tulane (02-03-16) 10 STEWART, Breanna at Tulane (02-03-16) 10 STEWART, Breanna at SUD (12-21-16)	rielu duais iviaue			
18	Field Cool Att			
18	FIEIU GUAI ALL.			
18				
18				
Temple				
FG Pct (min 7 made) 1.000 (9-9) WILLIAMS, Gabby at Temple (02-14-16)				
1.000 1.00	CC Dat (min 7 made)		(0, 0)	
3-Point FG Made	ro PCL (Milli / Made)		` '	
3-Point FG Made 6 JEFFERSON, Moriah vs Duquesne (03-21-16) 3-Point FG Att. 10 SAMUELSON, Katie Lou vs Tulane (02-27-16) 3-Point FG Att. 10 SAMUELSON, Katie Lou vs Tulane (02-27-16) 3-Pt FG Pct (min 4 made) .750 (6-8) JEFFERSON, Moriah vs Duquesne (03-21-16) .667 (4-6) SAMUELSON, Katie Lou vs Tulane (02-27-16) .667 (4-6) SAMUELSON, Katie Lou vs Tulane (02-27-16) .667 (4-6) SAMUELSON, Katie Lou vs Tulane (02-20-16) .667 (4-6) SAMUELSON, Katie Lou vs Tulsa (01-06-16) Free Throw Made 9 TUCK, Morgan vs #3/3 Notre Dame (12-05-15) Free Throw Att. 13 TUCK, Morgan vs #3/3 Notre Dame (12-05-15) FT Pct (min 6 made) 1.000 (6-6) NURSE, Kia vs #7/7 Texas (03/28/16) 1.000 (6-6) STEWART, Breanna vs Tulane (02-27-16) 1.000 (6-6) JEFFERSON, Moriah vs SMU (02-24-16) 1.000 (6-6) STEWART, Breanna at Tulane (02-03-16) 1.000 (6-6) JEFFERSON, Moriah vs #6/5 Maryland (12-28-15) STEWART, Breanna vs Duquesne (03-21-16) STEWART, Breanna vs Duquesne (03-21-16) STEWART, Breanna vs Duquesne (03-21-16) STEWART, Breanna vs Robert Morris (03-19-15) JEFFERSON, Moriah vs #7/7 Texas (03/28/16) JEFFERSON, Moriah vs #7/7 Texas (03/28/16) JEFFERSON, Moriah at #18/23 DePaul (12-02-15) Steals 8 STEWART, Breanna vs Robert Morris (03-19-16) STEWART, Breanna vs Robert Morris (03-19-16) STEWART, Breanna vs Robert Morris (03-19-16) JEFFERSON, Moriah at #18/23 DePaul (12-02-15) Steals 8 STEWART, Breanna at SMU (01-23-16) JEFFERSON, Moriah at Temple (02-14-16) JEFFERSON, Moriah at Chattanooga (11-30-15) JEFFERSON, Moriah at Chattanooga (11-30-15) JEFFERSON, Moriah at East Carolina (02-08-16) JEFFERSON, Moriah at East Carolina (02-08-16) JEFFERSON, Moriah at #2/2 South Carolina (02-08-16) JEFFERSON, Moriah at #2/2 South Carolina (02-08-16) JEFFERSON, Moriah at #2/2 South Carolina (02-08-16) JEFFERSON, Moriah at East Carolina (02-08-16) JEFFERSON, Moriah at #2/2 South Carolina (02-08-16) JEFFERSON, Moriah at				
3-Point FG Att. 10 SAMUELSON, Katie Lou vs Tulane (02-27-16) 3-Pt FG Pct (min 4 made) 750 (6-8) JEFFERSON, Moriah vs Duquesne (03-21-16) 667 (6-9) SAMUELSON, Katie Lou vs Tulane (02-27-16) 667 (4-6) SAMUELSON, Katie Lou vs Tulane (02-20-16) 667 (4-6) SAMUELSON, Katie Lou vs Tulsa (01-06-16) Free Throw Made 9 TUCK, Morgan vs #3/3 Notre Dame (12-05-15) FT Pct (min 6 made) 1.000 (6-6) NURSE, Kia vs #7/7 Texas (03/28/16) 1.000 (6-6) STEWART, Breanna vs Tulane (02-02-16) 1.000 (6-6) JEFFERSON, Moriah vs SMU (02-24-16) 1.000 (6-6) STEWART, Breanna at Tulane (02-03-16) 1.000 (6-6) STEWART, Breanna at Tulane (02-03-16) 1.000 (6-6) STEWART, Breanna at Tulas (01-27-16) 1.000 (6-6) JEFFERSON, Moriah vs #6/5 Maryland (12-28-15) Rebounds 16 STEWART, Breanna at Colgate (12-09-15) 9 JEFFERSON, Moriah vs #7/7 Texas (03/28/16) 9 JEFFERSON, Moriah vs #7/7 Texas (03/28/16) 9 JEFFERSON, Moriah at #18/23 DePau (12-02-15) Steals 8 STEWART, Breanna at SMU (01-23-16) NURSE, Kia at Temple (02-14-16) Blocked Shots 9 STEWART, Breanna vs Robert Morris (03-19-16) 1 Uniovers 6 JEFFERSON, Moriah at Temple (02-14-16) 1 JEFFERSON, Moriah at #2/2 South Carolina (02-08-16) 4 SAMUELSON, Katie Lou vs #2/1/20 USF (02-29-16) 4 JEFFERSON, Moriah at #2/2 South Carolina (02-08-16) 4 SAMUELSON, Katie Lou vs #2/1/20 USF (02-29-16) 4 UNILLAMS, Gabby at Cincinnati (12-30-15) 4 UNILLAMS, Gabby at Cincinnati (12-30-15) 4 UNILLAMS, Gabby at Cincinnati (12-30-15)	A Delet FO Mede		(10-11)	
3-Point FG Att. 10 SAMUELSON, Katie Lou vs SMU (02-24-16) 3-Pt FG Pct (min 4 made) .750 (6-8) JEFFERSON, Moriah vs Duquesne (03-21-16) 667 (4-6) SAMUELSON, Katie Lou vs Tulane (02-27-16) 667 (4-6) SAMUELSON, Katie Lou vs Tulane (02-20-16) 667 (4-6) SAMUELSON, Katie Lou vs Tulsa (01-06-16) Free Throws Made 9 TUCK, Morgan vs #3/3 Notre Dame (12-05-15) Free Throw Att. 13 TUCK, Morgan vs #3/3 Notre Dame (12-05-15) FT Pct (min 6 made) 1.000 (6-6) NURSE, Kia vs #7/7 Texas (03/28/16) 1.000 (6-6) STEWART, Breanna vs Tulane (02-27-16) 1.000 (6-6) STEWART, Breanna vs Tulane (02-03-16) 1.000 (6-6) STEWART, Breanna at Tulane (02-03-16) 1.000 (6-6) WILLIAMS, Gabby vs Memphis (01-30-16) 1.000 (6-6) WILLIAMS, Gabby vs Memphis (01-30-16) 1.000 (6-6) JEFFERSON, Moriah vs #6/5 Maryland (12-28-15) Rebounds 16 STEWART, Breanna at Colgate (12-09-15) 9 JEFFERSON, Moriah vs #7/7 Texas (03/28/16) 9 JEFFERSON, Moriah at #18/23 DePaul (12-02-15) Steals 8 STEWART, Breanna at Sobert Morris (03-19-16) Blocked Shots 9 STEWART, Breanna at SMU (01-23-16) 10 WIRSE, Kia at Temple (02-14-16) 10 JEFFERSON, Moriah at #18/23 DePaul (12-02-15) 10 STEWART, Breanna at SMU (01-23-16) 11 JEFFERSON, Moriah at Temple (02-14-16) 12 JEFFERSON, Moriah at Temple (02-14-16) 13 JEFFERSON, Moriah at Temple (02-14-16) 14 SAMUELSON, Katie Lou vs #21/20 USF (02-29-16) 14 COLLIER, Napheesa at East Carolina (02-08-16) 15 JEFFERSON, Moriah at #2/2 South Carolina (02-08-16) 16 JEFFERSON, Moriah at #2/2 South Carolina (02-08-16) 17 JEFFERSON, Moriah at #2/2 South Carolina (02-08-16) 18 JEFFERSON, Moriah at #2/2 South Carolina (02-08-16) 19 JEFFERSON, Moriah at #2/2 South Carolina (02-08-16) 20 JEFFERSON, Moriah at #2/2 South Carolina (02-08-16) 21 JEFFERSON, Moriah at #2/2 South Carolina (02-08-16) 22 JEFFERSON, Moriah at #2/2 South Carolina (02-08-16) 23 JEFFERSON, Moriah at #2/2 South Carolina (02-08-16) 24 SAMUELSON, Katie Lou at #2/2 South Carolina (02-08-16) 25 JEFFERSON, Moriah at #2/2 South Carolina (02-08-16) 26 JEFFERSON, Moriah at #2/2 South Carolina (02-08-16	3-Point FG Made			
3-Pt FG Pct (min 4 made)	0.0.1.50.411			
			((0)	· · · · · · · · · · · · · · · · · · ·
	3-Pt FG Pct (min 4 made)			
SAMUELSON, Katie Lou vs Tulsa (01-06-16)				
Free Throws Made 9 TUCK, Morgan vs #3/3 Notre Dame (12-05-15) Free Throw Att. 13 TUCK, Morgan vs #3/3 Notre Dame (12-05-15) FT Pct (min 6 made) 1.000 (6-6) NURSE, Kia vs #7/7 Texas (03/28/16) 1.000 (6-6) STEWART, Breanna vs Tulane (02-27-16) 1.000 (6-6) JEFFERSON, Moriah vs SMU (02-24-16) 1.000 (6-6) STEWART, Breanna vs Tulane (02-03-16) 1.000 (6-6) WILLIAMS, Gabby vs Memphis (01-30-16) 1.000 (6-6) STEWART, Breanna at Tulsa (01-27-16) 1.000 (6-6) JEFFERSON, Moriah vs #6/5 Maryland (12-28-15) Rebounds 16 STEWART, Breanna vs Duquesne (03-21-16) Assists 10 STEWART, Breanna at Colgate (12-09-15) 9 JEFFERSON, Moriah vs #7/7 Texas (03/28/16) 9 JEFFERSON, Moriah at #18/23 DePaul (12-02-15) Steals 8 STEWART, Breanna vs Robert Morris (03-19-16) Biocked Shots 9 STEWART, Breanna at SMU (01-23-16) Turnovers 6 NURSE, Kia at Temple (02-14-16) BUSE, Kia at Temple (02-14-16) STEWART, Breanna at SMU (01-23-16) 4 SAMUELSON, Katie Lou vs #21/20 USF (02-29-16)				,
Free Throw Att. 13 TUCK, Morgan vs #3/3 Notre Dame (12-05-15) FT Pct (min 6 made) 1.000 (6-6) NURSE, Kia vs #7/7 Texas (03/28/16) 1.000 (6-6) STEWART, Breanna vs Tulane (02-27-16) 1.000 (6-6) JEFFERSON, Moriah vs SMU (02-24-16) 1.000 (6-6) STEWART, Breanna at Tulane (02-03-16) 1.000 (6-6) WILLIAMS, Gabby vs Memphis (01-30-16) 1.000 (6-6) STEWART, Breanna at Tulsa (01-27-16) 1.000 (6-6) JEFFERSON, Moriah vs #6/5 Maryland (12-28-15) Rebounds 16 STEWART, Breanna vs Duquesne (03-21-16) Assists 10 STEWART, Breanna at Colgate (12-09-15) 9 JEFFERSON, Moriah vs #7/7 Texas (03/28/16) 9 JEFFERSON, Moriah at #18/23 DePaul (12-02-15) Steals 8 STEWART, Breanna vs Robert Morris (03-19-16) 8 JEFFERSON, Moriah at Temple (02-14-16) 9 STEWART, Breanna at SMU (01-23-16) 10 STEWART, Breanna at SMU (01-23-16) 10 STEWART, Breanna at SMU (01-23-16) 10 STEWART, Breanna at East Carolina (02-14-16) 10 JEFFERSON, Moriah at Chattanooga (11-30-15) <t< td=""><td></td><td></td><td>(4-6)</td><td></td></t<>			(4-6)	
FT Pct (min 6 made) 1.000 (6-6) NURSE, Kia vs #7/7 Texas (03/28/16) 1.000 (6-6) STEWART, Breanna vs Tulane (02-27-16) 1.000 (6-6) JEFFERSON, Moriah vs SMU (02-24-16) 1.000 (6-6) STEWART, Breanna at Tulane (02-03-16) 1.000 (6-6) WILLIAMS, Gabby vs Memphis (01-30-16) 1.000 (6-6) STEWART, Breanna at Tulsa (01-27-16) 1.000 (6-6) JEFFERSON, Moriah vs #6/5 Maryland (12-28-15) Rebounds 16 STEWART, Breanna at Colgate (12-09-15) 9 JEFFERSON, Moriah vs #7/7 Texas (03/28/16) 9 JEFFERSON, Moriah at #18/23 DePaul (12-02-15) Steals 8 STEWART, Breanna vs Robert Morris (03-19-16) 8 JEFFERSON, Moriah at Temple (02-14-16) Blocked Shots 9 STEWART, Breanna at SMU (01-23-16) Turnovers 6 NURSE, Kia at Temple (02-14-16) JEFFERSON, Moriah at Chattanooga (11-30-15) Fouls 4 SAMUELSON, Katie Lou vs #21/20 USF (02-29-16) 4 COLLIER, Napheesa at East Carolina (02-20-16) 4 SAMUELSON, Katie Lou at #2/2 South Carolina (02-08-16) 4 SAMUELSON, Katie Lou at #2/2 South Carolina (02-08-16) 4 STEWART, Breanna at #22/18 USF (01-10-16) 4 STEWART, Breanna at #22/18 USF (01-10-16) 4 WILLIAMS, Gabby at Cincinnati (12-30-15) 4 COLLIER, Napheesa at Tulsa (01-27-15)				•
1.000 (6-6) STEWART, Breanna vs Tulane (02-27-16) 1.000 (6-6) JEFFERSON, Moriah vs SMU (02-24-16) 1.000 (6-6) STEWART, Breanna at Tulane (02-03-16) 1.000 (6-6) WILLIAMS, Gabby vs Memphis (01-30-16) 1.000 (6-6) STEWART, Breanna at Tulsa (01-27-16) 1.000 (6-6) STEWART, Breanna at Tulsa (01-27-16) 1.000 (6-6) JEFFERSON, Moriah vs #6/5 Maryland (12-28-15) Rebounds 16				-
1.000 (6-6)	FT Pct (min 6 made)			
1.000 (6-6) STEWART, Breanna at Tulane (02-03-16)				
1.000 (6-6) WILLIAMS, Gabby vs Memphis (01-30-16) 1.000 (6-6) STEWART, Breanna at Tulsa (01-27-16) 1.000 (6-6) JEFFERSON, Moriah vs #6/5 Maryland (12-28-15) Rebounds 16				
1.000 (6-6) STEWART, Breanna at Tulsa (01-27-16) 1.000 (6-6) JEFFERSON, Moriah vs #6/5 Maryland (12-28-15) Rebounds 16				
1.000 (6-6) JEFFERSON, Moriah vs #6/5 Maryland (12-28-15) Rebounds 16 STEWART, Breanna vs Duquesne (03-21-16) Assists 10 STEWART, Breanna at Colgate (12-09-15) 9			` '	, ,
Rebounds 16 STEWART, Breanna vs Duquesne (03-21-16) Assists 10 STEWART, Breanna at Colgate (12-09-15) 9 JEFFERSON, Moriah vs #7/7 Texas (03/28/16) 9 JEFFERSON, Moriah at #18/23 DePaul (12-02-15) Steals 8 STEWART, Breanna vs Robert Morris (03-19-16) Blocked Shots 9 STEWART, Breanna at SMU (01-23-16) Turnovers 6 NURSE, Kia at Temple (02-14-16) Fouls 4 SAMUELSON, Moriah at Chattanooga (11-30-15) Fouls 4 SAMUELSON, Katie Lou vs #21/20 USF (02-29-16) 4 COLLIER, Napheesa at East Carolina (02-20-16) 4 SAMUELSON, Katie Lou at #2/2 South Carolina (02-08-16) 4 SAMUELSON, Katie Lou at #2/2 South Carolina (02-08-16) 4 COLLIER, Napheesa at Tulsa (01-27-16) 4 BUTLER, Natalie vs Temple (01-16-16) 4 STEWART, Breanna at #22/18 USF (01-10-16) 4 WILLIAMS, Gabby at Cincinnati (12-30-15) 4 COLLIER, Napheesa vs LSU (12-21-15)				· · · · · · · · · · · · · · · · · · ·
Assists 10 STEWART, Breanna at Colgate (12-09-15) 9 JEFFERSON, Moriah vs #7/7 Texas (03/28/16) 9 JEFFERSON, Moriah at #18/23 DePaul (12-02-15) Steals 8 STEWART, Breanna vs Robert Morris (03-19-16) 8 JEFFERSON, Moriah at Temple (02-14-16) Blocked Shots 9 STEWART, Breanna at SMU (01-23-16) Turnovers 6 NURSE, Kia at Temple (02-14-16) 6 JEFFERSON, Moriah at Chattanooga (11-30-15) Fouls 4 SAMUELSON, Katie Lou vs #21/20 USF (02-29-16) 4 COLLIER, Napheesa at East Carolina (02-08-16) 4 SAMUELSON, Katie Lou at #2/2 South Carolina (02-08-16) 4 SAMUELSON, Katie Lou at #2/2 South Carolina (02-08-16) 4 COLLIER, Napheesa at Tulsa (01-27-16) 4 BUTLER, Natalie vs Temple (01-16-16) 4 STEWART, Breanna at #22/18 USF (01-10-16) 4 WILLIAMS, Gabby at Cincinnati (12-30-15) 4 COLLIER, Napheesa vs LSU (12-21-15)			(6-6)	• • • • • • • • • • • • • • • • • • • •
9 JEFFERSON, Moriah vs #7/7 Texas (03/28/16) 9 JEFFERSON, Moriah at #18/23 DePaul (12-02-15) Steals 8 STEWART, Breanna vs Robert Morris (03-19-16) 8 JEFFERSON, Moriah at Temple (02-14-16) Blocked Shots 9 STEWART, Breanna at SMU (01-23-16) Turnovers 6 NURSE, Kia at Temple (02-14-16) 6 JEFFERSON, Moriah at Chattanooga (11-30-15) Fouls 4 SAMUELSON, Katie Lou vs #21/20 USF (02-29-16) 4 COLLIER, Napheesa at East Carolina (02-20-16) 4 JEFFERSON, Moriah at #2/2 South Carolina (02-08-16) 4 SAMUELSON, Katie Lou at #2/2 South Carolina (02-08-16) 4 SAMUELSON, Katie Lou at #2/2 South Carolina (02-08-16) 4 COLLIER, Napheesa at Tulsa (01-27-16) 4 BUTLER, Natalie vs Temple (01-16-16) 4 STEWART, Breanna at #22/18 USF (01-10-16) 4 WILLIAMS, Gabby at Cincinnati (12-30-15) 4 COLLIER, Napheesa vs LSU (12-21-15)				The state of the s
9 JEFFERSON, Moriah at #18/23 DePaul (12-02-15) Steals 8 STEWART, Breanna vs Robert Morris (03-19-16) 8 JEFFERSON, Moriah at Temple (02-14-16) Blocked Shots 9 STEWART, Breanna at SMU (01-23-16) Turnovers 6 NURSE, Kia at Temple (02-14-16) 6 JEFFERSON, Moriah at Chattanooga (11-30-15) Fouls 4 SAMUELSON, Katie Lou vs #21/20 USF (02-29-16) 4 COLLIER, Napheesa at East Carolina (02-20-16) 4 JEFFERSON, Moriah at #2/2 South Carolina (02-08-16) 5 AMUELSON, Katie Lou at #2/2 South Carolina (02-08-16) 4 COLLIER, Napheesa at Tulsa (01-27-16) 8 UTLER, Natalie vs Temple (01-16-16) 4 STEWART, Breanna at #22/18 USF (01-10-16) 4 WILLIAMS, Gabby at Cincinnati (12-30-15) 5 COLLIER, Napheesa vs LSU (12-21-15)	Assists			
Steals 8 STEWART, Breanna vs Robert Morris (03-19-16) 8 JEFFERSON, Moriah at Temple (02-14-16) Blocked Shots 9 STEWART, Breanna at SMU (01-23-16) Turnovers 6 NURSE, Kia at Temple (02-14-16) 6 JEFFERSON, Moriah at Chattanooga (11-30-15) Fouls 4 SAMUELSON, Katie Lou vs #21/20 USF (02-29-16) 4 COLLIER, Napheesa at East Carolina (02-20-16) 4 JEFFERSON, Moriah at #2/2 South Carolina (02-08-16) 4 SAMUELSON, Katie Lou at #2/2 South Carolina (02-08-16) 4 SAMUELSON, Katie Lou at #2/2 South Carolina (02-08-16) 4 COLLIER, Napheesa at Tulsa (01-27-16) 4 BUTLER, Natalie vs Temple (01-16-16) 4 STEWART, Breanna at #22/18 USF (01-10-16) 4 WILLIAMS, Gabby at Cincinnati (12-30-15) 4 COLLIER, Napheesa vs LSU (12-21-15)		-		
8 JEFFERSON, Moriah at Temple (02-14-16) Blocked Shots 9 STEWART, Breanna at SMU (01-23-16) Turnovers 6 NURSE, Kia at Temple (02-14-16) 6 JEFFERSON, Moriah at Chattanooga (11-30-15) Fouls 4 SAMUELSON, Katie Lou vs #21/20 USF (02-29-16) 4 COLLIER, Napheesa at East Carolina (02-20-16) 4 JEFFERSON, Moriah at #2/2 South Carolina (02-08-16) 5 AMUELSON, Katie Lou at #2/2 South Carolina (02-08-16) 6 COLLIER, Napheesa at Tulsa (01-27-16) 7 A URLIER, Napheesa at Tulsa (01-27-16) 8 USTEURART, Breanna at #22/18 USF (01-10-16) 9 WILLIAMS, Gabby at Cincinnati (12-30-15) 9 COLLIER, Napheesa vs LSU (12-21-15)				
Blocked Shots 9 STEWART, Breanna at SMU (01-23-16) Turnovers 6 NURSE, Kia at Temple (02-14-16) 6 JEFFERSON, Moriah at Chattanooga (11-30-15) Fouls 4 SAMUELSON, Katie Lou vs #21/20 USF (02-29-16) 4 COLLIER, Napheesa at East Carolina (02-20-16) 4 JEFFERSON, Moriah at #2/2 South Carolina (02-08-16) 4 SAMUELSON, Katie Lou at #2/2 South Carolina (02-08-16) 4 SAMUELSON, Katie Lou at #2/2 South Carolina (02-08-16) 4 COLLIER, Napheesa at Tulsa (01-27-16) 4 BUTLER, Natalie vs Temple (01-16-16) 4 STEWART, Breanna at #22/18 USF (01-10-16) 4 WILLIAMS, Gabby at Cincinnati (12-30-15) 4 COLLIER, Napheesa vs LSU (12-21-15)	Steals			STEWART, Breanna vs Robert Morris (03-19-16)
Turnovers 6 NURSE, Kia at Temple (02-14-16) 6 JEFFERSON, Moriah at Chattanooga (11-30-15) Fouls 4 SAMUELSON, Katie Lou vs #21/20 USF (02-29-16) 4 COLLIER, Napheesa at East Carolina (02-20-16) 4 JEFFERSON, Moriah at #2/2 South Carolina (02-08-16) 4 SAMUELSON, Katie Lou at #2/2 South Carolina (02-08-16) 4 COLLIER, Napheesa at Tulsa (01-27-16) 4 BUTLER, Natalie vs Temple (01-16-16) 4 STEWART, Breanna at #22/18 USF (01-10-16) 4 WILLIAMS, Gabby at Cincinnati (12-30-15) 4 COLLIER, Napheesa vs LSU (12-21-15)				JEFFERSON, Moriah at Temple (02-14-16)
6 JEFFERSON, Moriah at Chattanooga (11-30-15) Fouls 4 SAMUELSON, Katie Lou vs #21/20 USF (02-29-16) 4 COLLIER, Napheesa at East Carolina (02-20-16) 4 JEFFERSON, Moriah at #2/2 South Carolina (02-08-16) 4 SAMUELSON, Katie Lou at #2/2 South Carolina (02-08-16) 4 COLLIER, Napheesa at Tulsa (01-27-16) 4 BUTLER, Natalie vs Temple (01-16-16) 4 STEWART, Breanna at #22/18 USF (01-10-16) 4 WILLIAMS, Gabby at Cincinnati (12-30-15) 4 COLLIER, Napheesa vs LSU (12-21-15)				· · · · · · · · · · · · · · · · · · ·
Fouls 4 SAMUELSON, Katie Lou vs #21/20 USF (02-29-16) 4 COLLIER, Napheesa at East Carolina (02-20-16) 4 JEFFERSON, Moriah at #2/2 South Carolina (02-08-16) 4 SAMUELSON, Katie Lou at #2/2 South Carolina (02-08-16) 4 COLLIER, Napheesa at Tulsa (01-27-16) 4 BUTLER, Natalie vs Temple (01-16-16) 4 STEWART, Breanna at #22/18 USF (01-10-16) 4 WILLIAMS, Gabby at Cincinnati (12-30-15) 4 COLLIER, Napheesa vs LSU (12-21-15)	Turnovers			
4 COLLIER, Napheesa at East Carolina (02-20-16) 4 JEFFERSON, Moriah at #2/2 South Carolina (02-08-16) 4 SAMUELSON, Katie Lou at #2/2 South Carolina (02-08-16) 4 COLLIER, Napheesa at Tulsa (01-27-16) 4 BUTLER, Natalie vs Temple (01-16-16) 4 STEWART, Breanna at #22/18 USF (01-10-16) 4 WILLIAMS, Gabby at Cincinnati (12-30-15) 4 COLLIER, Napheesa vs LSU (12-21-15)		6		JEFFERSON, Moriah at Chattanooga (11-30-15)
4 JEFFERSON, Moriah at #2/2 South Carolina (02-08-16) 4 SAMUELSON, Katie Lou at #2/2 South Carolina (02-08-16) 4 COLLIER, Napheesa at Tulsa (01-27-16) 4 BUTLER, Natalie vs Temple (01-16-16) 4 STEWART, Breanna at #22/18 USF (01-10-16) 4 WILLIAMS, Gabby at Cincinnati (12-30-15) 4 COLLIER, Napheesa vs LSU (12-21-15)	Fouls			SAMUELSON, Katie Lou vs #21/20 USF (02-29-16)
4 SAMUELSON, Katie Lou at #2/2 South Carolina (02-08-16) 4 COLLIER, Napheesa at Tulsa (01-27-16) 4 BUTLER, Natalie vs Temple (01-16-16) 4 STEWART, Breanna at #22/18 USF (01-10-16) 4 WILLIAMS, Gabby at Cincinnati (12-30-15) 4 COLLIER, Napheesa vs LSU (12-21-15)				
4 COLLIER, Napheesa at Tulsa (01-27-16) 4 BUTLER, Natalie vs Temple (01-16-16) 4 STEWART, Breanna at #22/18 USF (01-10-16) 4 WILLIAMS, Gabby at Cincinnati (12-30-15) 4 COLLIER, Napheesa vs LSU (12-21-15)				
4 BUTLER, Natalie vs Temple (01-16-16) 4 STEWART, Breanna at #22/18 USF (01-10-16) 4 WILLIAMS, Gabby at Cincinnati (12-30-15) 4 COLLIER, Napheesa vs LSU (12-21-15)				
4 STEWART, Breanna at #22/18 USF (01-10-16) 4 WILLIAMS, Gabby at Cincinnati (12-30-15) 4 COLLIER, Napheesa vs LSU (12-21-15)				COLLIER, Napheesa at Tulsa (01-27-16)
4 WILLIAMS, Gabby at Cincinnati (12-30-15) 4 COLLIER, Napheesa vs LSU (12-21-15)				BUTLER, Natalie vs Temple (01-16-16)
4 COLLIER, Napheesa vs LSU (12-21-15)		4		STEWART, Breanna at #22/18 USF (01-10-16)
		4		WILLIAMS, Gabby at Cincinnati (12-30-15)
4 JEFFERSON, Moriah at Colgate (12-09-15)		4		COLLIER, Napheesa vs LSU (12-21-15)
		4		JEFFERSON, Moriah at Colgate (12-09-15)

OPPONENT INDIVIDUAL GAME HIGHS

Points	26		WILLIAMS, Courtney at #22/18 USF (01-10-16)
	24		JONES, BRIONNA vs #6/5 Maryland (12-28-15)
	23		MABREY, Marina vs #3/3 Notre Dame (12-05-15)
	21		WILLIAMS, Courtney vs #21/20 USF (02-29-16)
	21		Kriftcher, Paige at Colgate (12-09-15)
Field Goals Made	12		JONES, BRIONNA vs #6/5 Maryland (12-28-15)
	10		WILLIAMS, Courtney at #22/18 USF (01-10-16)
	10		MABREY, Marina vs #3/3 Notre Dame (12-05-15)
Field Goal Att.	25		WILLIAMS, Courtney at #22/18 USF (01-10-16)
	22		WORKMAN, Deva'Nyar vs Duquesne (03-21-16)
	22		WILLIAMS, Courtney vs #21/20 USF (02-29-16)
FG Pct (min 7 made)	.857	(12-14)	JONES, BRIONNA vs #6/5 Maryland (12-28-15)
	.769	(10-13)	MABREY, Marina vs #3/3 Notre Dame (12-05-15)
3-Point FG Made	7		Kriftcher, Paige at Colgate (12-09-15)
	5		ROBINSON, April vs Duquesne (03-21-16)
	5		LAKSA, Kitija at #22/18 USF (01-10-16)
3-Point FG Att.	12		ROBINSON, April vs Duquesne (03-21-16)
3-Pt FG Pct (min 4 made)	.875	(7-8)	Kriftcher, Paige at Colgate (12-09-15)
	.714	(5-7)	LAKSA, Kitija at #22/18 USF (01-10-16)
Free Throws Made	8		OWENS, Ana at Cincinnati (12-30-15)
Free Throw Att.	8		OWENS, Ana at Cincinnati (12-30-15)
FT Pct (min 6 made)	1.000	(8-8)	OWENS, Ana at Cincinnati (12-30-15)
	1.000	(6-6)	Wiese, Sydney vs #6/6 Oregon State (04/03/16)
	1.000	(6-6)	FOUNTAIN, Donnaizha at Temple (02-14-16)
Rebounds	13		WILLIAMS, Courtney at #22/18 USF (01-10-16)
Assists	9		PAVLECH,CHLOE vs #6/5 Maryland (12-28-15)
	7		Rodrigo, Celina vs #7/7 Texas (03/28/16)
Steals	5		LARAMIE, Marina vs East Carolina (03-05-16)
Blocked Shots	6		Hamblin, Ruth vs #6/6 Oregon State (04/03/16)
Turnovers	9		STAMOLAMPROU, A Niki vs Robert Morris (03-19-16)
	9		TOURE, Khadidja at East Carolina (02-20-16)
Fouls	5		TAYLOR, I'Tiana at East Carolina (02-20-16)
	5		REASOR, Makenzi vs UCF (01-20-16)
	5		LOVETT, Alyesha at Cincinnati (12-30-15)
	5		WHITFIELD, Jasmine at Cincinnati (12-30-15)
	5		Alexa Hart at #7/10 Ohio State (11-16-15)







10-TIME NATIONAL CHAMPIONS

NINE-STRAIGHT FINAL FOUR TRIPS • 17 FINAL FOURS • 43 CONFERENCE CHAMPIONSHIPS 1995, 2000, 2002, 2003, 2004, 2009, 2010, 2013, 2014, 2015 NATIONAL CHAMPIONS

Official Basketball Box Score -- Game Totals -- Final Statistics UConn vs #7/10 Ohio State 11/16/15 5:30 p.m. at Columbus, Ohio (Value City Arena)

Total 3-Ptr



Official Basketball Box Score -- Game Totals -- Final Statistics Kansas State vs UConn 11-23-15 7 p.m. at XL Center (Hartford, Conn.)



UConn	100	•	1-0
-------	-----	---	-----

			iotai	. 3-1 11			oouii	us.							
##	Player		FG-FGA	FG-FGA	FT-FTA	Off	Def	Tot	PF	TP	Α	TO	Blk	Stl	Min
03	TUCK, Morgan	f	5-12	2-3	3-6	3	6	9	1	15	2	1	1	1	34
30	STEWART, Breanna	f	8-15	1-3	7-8	3	6	9	4	24	4	1	4	0	25
04	JEFFERSON, Moriah	g	10-15	1-3	0-0	1	2	3	2	21	4	4	0	2	37
11	NURSE, Kia	g	4-6	2-4	6-9	0	3	3	0	16	1	4	0	0	32
15	WILLIAMS, Gabby	g	5-9	0-0	0-0	2	9	11	2	10	4	1	1	4	22
02	PULIDO, Briana		0-0	0-0	0-0	0	0	0	0	0	0	0	0	0	3
12	CHONG, Saniya		0-1	0-1	0-0	0	0	0	0	0	1	0	0	0	3
20	LAWLOR, Tierney		1-1	0-0	0-0	0	0	0	0	2	0	0	0	0	2
22	EKMARK, Courtney		1-1	0-0	0-0	1	1	2	0	2	0	1	1	0	9
24	COLLIER, Napheesa		2-2	0-0	4-6	1	4	5	1	8	0	0	0	3	16
33	SAMUELSON, Katie Lou		1-3	0-2	0-0	0	5	5	0	2	0	2	0	0	17
	Team					1	1	2							
	Totals	Ī	37-65	6-16	20-29	12	37	49	10	100	16	14	7	10	200

Rehounds

Kansas State 57 • 3-1

UConn 97 • 2-0

		Total	3-Ptr		ds									
##	Player	FG-FGA	FG-FGA	FT-FTA	Off	Def	Tot	PF	TP	Α	TO	Blk	StI	Min
01	Page, Kaylee f	4-10	3-8	0-0	2	1	3	1	11	1	1	0	0	24
22	Lewis, Breanna c	4-9	0-0	2-2	4	2	6	4	10	0	4	1	1	20
15	Deines, Megan g	1-4	1-2	0-0	0	0	0	0	3	1	1	0	2	18
24	Wesemann, Kindred g	4-9	2-6	1-2	0	2	2	2	11	3	6	0	1	30
50	Martin, Shaelyn g	2-5	1-2	0-0	1	5	6	3	5	3	6	1	3	27
00	Sheble, Jessica	2-3	0-0	0-0	0	2	2	2	4	0	1	3	0	7
02	Young, Erica	1-2	0-0	1-4	1	2	3	4	3	0	0	0	0	13
10	Goth, Kayla	0-2	0-2	0-0	0	1	1	1	0	3	0	0	1	19
11	Taylor, Antoinette	0-3	0-0	0-0	0	0	0	2	0	0	0	0	0	6
12	Thomson, Kelly	1-3	1-2	1-2	0	0	0	1	4	0	0	0	0	5
20	Craig, Brianna	2-10	2-8	0-0	2	2	4	0	6	0	1	0	0	27
23	Hammaker, Anna	0-1	0-1	0-0	0	1	1	0	0	0	0	0	0	4
	Team				1	2	3							
	Totals	21-61	10-31	5-10	11	20	31	20	57	11	20	5	8	200
-	G % 1st Half: 11-34 32.4% 2	nd half: 10)-27 37.0		me:	21-61	3-	4.4%						Deadbal

#7/10 Ohio State 56 • 0-2

			Total	3-Ptr	1 1 1 1 1 1 1 1 1 1 1 1 1 1 1 1 1 1 1 1										
##	Player		FG-FGA	FG-FGA	FT-FTA	Off	Def	Tot	PF	TP	Α	TO	Blk	Stl	Min
22	Alexa Hart	f	3-7	0-1	0-0	0	2	2	5	6	0	0	1	1	20
32	Shayla Cooper	f	8-13	1-2	0-0	3	5	8	3	17	0	1	1	1	27
03	Kelsey Mitchell	g	2-14	0-3	4-5	1	0	1	3	8	2	5	0	1	24
13	Cait Craft	g	1-2	1-2	0-0	0	0	0	1	3	0	1	0	3	31
14	Ameryst Alston	g	3-13	0-3	1-2	1	7	8	2	7	5	4	0	0	34
00	Kaylan Pugh		1-1	0-0	0-0	0	1	1	1	2	0	1	0	1	6
01	Kalpana Beach		0-0	0-0	0-0	1	0	1	1	0	0	1	0	0	5
05	Chelsea Mitchell		0-1	0-1	0-0	0	0	0	1	0	0	0	0	0	2
12	Kianna Holland		3-8	1-6	2-2	0	1	1	0	9	2	2	0	0	22
20	Asia Doss		1-3	0-1	0-0	0	0	0	1	2	0	2	0	0	11
21	Lisa Blair		1-4	0-0	0-0	2	1	3	0	2	0	0	0	0	4
24	Makayla Waterman		0-3	0-0	0-0	1	1	2	4	0	1	0	1	0	14
	Team					1	0	1							
	Totals		23-69	3-19	7-9	10	18	28	22	56	10	17	3	7	200
3	FG % 1st Half: 10-38 26.3% FG % 1st Half: 1-10 10.0% FT % 1st Half: 3-4 75.0%	2n	d half: 2	-31 41.9 -9 22.2 -5 80.0	2% Gai	me:	23-69 3-19 7-9	15	3.3% 5.8% 7.8%						Deadball Rebounds 1

Officials: Tina Napier, Sue Blauch, Tim Daley Technical fouls: UConn-None. #7/10 Ohio State-None. Attendance: 11435

Score by periods	1st	2nd	3rd	4th	Total
UConn	24	26	24	26	100
#7/10 Ohio State	15	9	21	11	56

			Total	3-Ptr		Re	boun	ds							
##	Player		FG-FGA	FG-FGA	FT-FTA	Off	Def	Tot	PF	TP	Α	TO	Blk	StI	Min
03	TUCK, Morgan	f	6-12	0-1	3-4	2	4	6	1	15	1	2	0	1	29
30	STEWART, Breanna	f	8-15	2-4	7-10	3	5	8	2	25	5	2	3	3	31
04	JEFFERSON, Moriah	g	7-9	0-2	0-1	2	2	4	0	14	7	1	0	2	26
11	NURSE, Kia	g	4-10	1-2	0-0	0	4	4	2	9	4	1	0	5	26
15	WILLIAMS, Gabby	g	7-8	0-0	2-3	4	8	12	4	16	0	2	0	3	23
02	PULIDO, Briana		0-1	0-1	0-0	0	0	0	0	0	0	0	0	0	2
12	CHONG, Saniya		1-3	1-2	0-0	0	2	2	0	3	1	1	0	0	18
20	LAWLOR, Tierney		1-1	1-1	0-0	0	0	0	0	3	0	0	0	0	2
22	EKMARK, Courtney		0-0	0-0	0-0	0	0	0	0	0	2	0	0	0	9
24	COLLIER, Napheesa		1-6	0-0	5-5	6	4	10		7	1	1	1	0	17
33	SAMUELSON, Katie Lou		2-8	1-7	0-0	0	1	1	3	5	2	1	0	1	17
	Team					3	0	3							
	Totals		37-73	6-20	17-23	20	30	50	13	97	23	11	4	15	200

3FG % 1st Half: 0-6 0.0% 2nd half: 6-14 42.9% FT % 1st Half: 8-11 72.7% 2nd half: 9-12 75.0%

Officials: Wesley Dean, Carla Fountain, Mark Resch Technical fouls: Kansas State-None. UConn-None. Attendance: 8369

Score by periods
 1st
 2nd
 3rd
 4th
 Total

 13
 14
 19
 11
 57

 26
 18
 30
 23
 97
 Kansas State UConn

Points K-STATE Score tied - 1 time. Lead changed - 0 times

Last FG - UCONN 4th-00:11, OSU 4th-01:24. Largest lead - UCONN by 44 4th-00:11, OSU None.

Score tied - 0 times. Lead changed - 0 times

Official Basketball Box Score -- Game Totals -- Final Statistics

UConn vs Chattanooga 11-30-15 6:30 p.m. at Chattanooga, Tenn. (The McKenzie Arena)

UConn 79 • 4-0

			lotai	3-Ptr Rebounds											
##	Player		FG-FGA	FG-FGA	FT-FTA	Off	Def	Tot	PF	TP	Α	TO	Blk	StI	Min
03	TUCK, Morgan	f	5-10	0-2	0-0	0	4	4	1	10	2	1	0	0	27
30	STEWART, Breanna	f	5-8	0-1	4-5	1	3	4	2	14	3	1	4	2	27
04	JEFFERSON, Moriah	g	5-5	1-1	4-4	0	1	1	0	15	4	6	0	4	25
11	NURSE, Kia	g	3-5	0-1	2-2	0	1	1	1	8	3	2	0	1	21
15	WILLIAMS, Gabby	g	6-9	0-0	2-3	4	8	12	2	14	4	1	1	1	23
12	CHONG, Saniya		1-2	0-1	3-4	0	0	0	0	5	1	0	1	0	21
20	LAWLOR, Tierney		0-0	0-0	0-0	0	1	1	0	0	0	0	0	0	4
22	EKMARK, Courtney		0-0	0-0	0-0	0	0	0	1	0	1	0	0	0	11
24	COLLIER, Napheesa		4-8	0-0	0-0	3	9	12	1	8	1	2	1	6	21
33	SAMUELSON, Katie Lou		2-9	1-5	0-0	1	3	4	0	5	4	1	0	0	20
	Team					3	3	6							
	Totals		31-56	2-11	15-18	12	33	45	8	79	23	14	7	14	200
:	FG % 1st Half: 15-28 53.6% 8FG % 1st Half: 2-5 40.0% FT % 1st Half: 5-6 83.3%	2n	d half: 0	-28 57.1 -6 0.0)% Gar	ne:	31-56 2-11 15-18	18	5.4% 3.2% 3.3%						Deadball ebounds 1

Chattanooga 31 • 5-3

Last FG - K-STATE 4th-01:34, UCONN 4th-00:20. Largest lead - K-STATE None, UCONN by 40 4th-00:20.

			Total	3-Ptr											
##	Player		FG-FGA	FG-FGA	FT-FTA	Off	Def	Tot	PF	TP	Α	TO	Blk	StI	Min
03	Jasmine Joyner	f	3-13	2-7	0-0	4	3	7	3	8	1	2	4	2	36
35	Aryanna Gilbert	f	2-4	0-0	0-0	1	2	3	2	4	0	3	0	1	20
01	Alicia Payne	g	2-10	0-1	0-0	1	2	3	4	4	1	2	0	0	38
10	Queen Alford	g	2-8	1-2	0-0	0	2	2	2	5	0	3	0	1	25
20	Keiana Gilbert	g	3-6	1-1	1-2	0	1	1	1	8	1	5	0	0	35
05	Anna Claire Noblit		0-6	0-6	0-0	0	0	0	0	0	0	0	0	0	8
14	Molly Melton		0-0	0-0	0-0	0	0	0	0	0	0	0	0	0	2
21	Sydney Vanlandingham		1-1	0-0	0-0	0	1	1	1	2	0	3	0	0	14
23	Moses Johnson		0-3	0-2	0-0	1	2	3	2	0	1	0	0	0	13
30	Ansley Chilton		0-2	0-1	0-0	0	2	2	0	0	0	0	0	0	9
	Team					1	0	1				2			
	Totals		13-53	4-20	1-2	8	15	23	15	31	4	20	4	4	200
		_						_							

Tonight's attendance is the 7th Largest crowd in UTC Women's Basketball Jasmine Joyner breaks womens career block record and sets new at (225)

Score by periods	1st	2nd	3rd	4th	Total		In	0
UConn	19	18	23	19	79	Points	Paint	T
Chattanooga	11	12	5	3	31	UCONN UTC	56 10	

Official Basketball Box Score -- Game Totals -- Final Statistics

Nebraska vs UConn 11-28-15 1 p.m. at XL Center (Hartford, Conn.)

Nebraska 46 • 4-1

			Total 3-Ptr Rebounds												
##	Player		FG-FGA	FG-FGA	FT-FTA	Off	Def	Tot	PF	TP	Α	TO	Blk	StI	Min
32	Shepard, Jessica	f	5-9	0-0	0-0	1	4	5	2	10	1	5	0	0	26
43	Blackburn, Rachel	f	1-5	0-0	1-1	2	3	5	3	3	1	3	1	0	29
04	Clark, Kyndal	g	1-6	1-5	0-0	0	1	1	0	3	0	0	0	2	22
05	Romeo, Natalie	g	4-13	3-10	0-0	1	2	3	3	11	5	5	0	4	35
33	Theriot, Rachel	g	6-14	0-0	0-0	0	1	1	0	12	6	3	0	1	36
11	Ramacieri, Esther		0-0	0-0	0-0	0	0	0	0	0	0	0	0	0	2
12	Wood, Emily		0-0	0-0	0-0	0	2	2	0	0	0	1	0	0	5
22	Havers, Allie		1-4	0-0	0-0	0	2	2	3	2	0	2	0	0	16
24	Simon, Maddie		0-1	0-1	0-0	0	0	0	1	0	0	1	0	0	9
31	Kalenta, Anya		2-3	0-0	1-2	2	0	2	1	5	0	1	0	0	10
34	Cincore, Jasmine		0-3	0-0	0-0	0	2	2	0	0	0	1	0	0	10
	Team					3	2	5							
	Totals		20-58	4-16	2-3	9	19	28	13	46	13	22	1	7	200
	FG % 1st Half: 10-30			-28 35.7		me:	20-58		4.5%						Deadball
	3FG % 1st Half: 2-10			-6 33.3			4-16		5.0%					R	ebounds
	FT % 1st Half: 2-3	66.7% 2r	d half: 0	1-0 0.0	0% Gai	me:	2-3	6	6.7%						2

			lotai	. 3-Ptr		. ĸe	boun	as .							
##	Player		FG-FGA	FG-FGA	FT-FTA	Off	Def	Tot	PF	TP	Α	TO	Blk	Stl	Min
03	TUCK, Morgan	f	4-10	1-3	0-0	1	3	4	1	9	5	1	0	1	29
30	STEWART, Breanna	f	10-11	3-4	2-2	2	8	10	0	25	3	2	3	1	29
04	JEFFERSON, Moriah	g	3-5	1-2	0-0	0	2	2	1	7	5	2	0	2	26
11	NURSE, Kia	g	1-6	0-3	1-2	0	2	2	3	3	2	1	0	1	20
15	WILLIAMS, Gabby	g	2-6	0-0	0-0	2	3	5	3	4	1	1	1	2	16
02	PULIDO, Briana		0-0	0-0	0-0	0	0	0	0	0	1	0	0	0	2
12	CHONG, Saniya		4-7	2-4	0-0	0	3	3	1	10	0	1	0	0	20
20	LAWLOR, Tierney		0-0	0-0	0-0	0	0	0	0	0	1	0	0	0	3
22	EKMARK, Courtney		2-4	1-2	1-2	0	2	2	0	6	2	0	0	1	11
24	COLLIER, Napheesa		5-5	0-0	0-0	0	2	2	3	10	2	5	1	2	22
33	SAMUELSON, Katie Lou		5-8	2-4	2-2	1	2	3	2	14	3	0	0	2	22
	Team					0	1	1							
	Totals		36-62	10-22	6-8	6	28	34	14	88	25	13	5	12	200

FG % 1st Half: 17-32 3FG % 1st Half: 3-10 FT % 1st Half: 3-4 53.1% 2nd half: 19-30 30.0% 2nd half: 7-12 75.0% 2nd half: 3-4

Officials: Cameron Inouye, Bruce Morris, Tiara Cruse Technical fouls: Nebraska-None. UConn-None. Attendance: 10113

Score by periods	1st	2nd	3rd	4th	Total
Nebraska	14	10	6	16	46
UConn	19	21	23	25	88

Last FG - NEB 4th-00:49, UCONN 4th-00:49. Largest lead - NEB by 4 1st-07:50, UCONN by 44 4th-00:49. NEB led for 03:59. UCONN led for 33:30. Game was tied for 02:31

Score tied - 2 times. Lead changed - 6 times

Last FG - UCONN 4th-03:16, UTC 4th-01:47. Largest lead - UCONN by 50 4th-03:16, UTC by 2 1st-07:17. UCONN led for 36:57. UTC led for 00:23. Game was tied for 02:25.

Score tied - 3 times. Lead changed - 2 times







10-TIME NATIONAL CHAMPIONS

NINE-STRAIGHT FINAL FOUR TRIPS • 17 FINAL FOURS • 43 CONFERENCE CHAMPIONSHIPS 1995, 2000, 2002, 2003, 2004, 2009, 2010, 2013, 2014, 2015 NATIONAL CHAMPIONS

Official Basketball Box Score -- Game Totals -- Final Statistics UConn vs #23/18 DePaul 12-02-15 6:30 PM at Chicago, IL



UConn 86 • 5-0

			TULAI	3*F II		Ne	Douil	us .							
##	Player		FG-FGA	FG-FGA	FT-FTA	Off	Def	Tot	PF	TP	Α	TO	Blk	StI	Min
03	TUCK, Morgan	*	7-17	1-4	1-2	7	4	11	3	16	5	2	0	1	32
04	JEFFERSON, Moriah	*	4-8	1-4	0-0	0	2	2	3	9	9	3	0	4	38
11	NURSE, Kia	*	4-9	1-2	1-2	2	2	4	0	10	5	3	1	1	32
15	WILLIAMS, Gabby	*	3-5	0-0	0-0	2	6	8	1	6	0	3	2	1	18
30	STEWART, Breanna	*	10-18	2-6	7-8	4	8	12	2	29	2	4	1	2	40-
12	CHONG, Saniya		1-3	1-2	1-2	2	1	3	0	4	0	1	0	0	11
24	COLLIER, Napheesa		1-2	0-0	0-0	0	2	2	3	2	0	1	0	0	17
33	SAMUELSON, Katie Lou		4-6	2-4	0-0	0	1	1	0	10	1	0	0	1	12
	Team					1	3	4							
	Totals		34-68	8-22	10-14	18	29	47	12	86	22	17	4	10	200
3	FG % 1st Half: 18-34 52.9% FG % 1st Half: 6-12 50.0% FT % 1st Half: 2-2 100.0%	2n	d half: 2-	-34 47.1 -10 20.0 -12 66.7	0% Gar	ne:	34-68 8-22 10-14	36	0.0% 5.4% 1.4%						Deadball tebounds 1

#23/18 DePaul 70 • 5-2

			Total	3-Ptr		Rebounds									
##	Player		FG-FGA	FG-FGA	FT-FTA	Off	Def	Tot	PF	TP	Α	TO	Blk	StI	Min
30	Podkowa, Megan	f	2-4	0-1	0-0	1	2	3	3	4	2	2	1	1	25
34	Grant, Jacqui	f	1-3	1-1	0-0	0	3	3	3	3	1	1	1	0	17
13	Jenkins, Chanise	g	3-9	3-6	1-2	1	3	4	1	10	3	4	0	0	28
14	January, Jessica	g	7-14	4-6	0-0	0	3	3	2	18	6	3	0	1	28
22	Schulte, Brooke	g	4-8	2-4	2-3	1	1	2	1	12	2	0	1	3	25
01	Millender, Ashton		3-7	1-3	0-0	1	0	1	1	7	0	0	0	0	16
05	Prochaska,Lauren		1-2	0-0	2-2	0	0	0	1	4	0	2	0	2	13
10	Coleman,Amarah		0-2	0-1	0-0	1	1	2	1	0	2	2	0	1	12
24	Allen,Tanita		2-3	1-1	0-0	0	0	0	1	5	0	0	0	1	10
35	Grays,Mart'e		2-10	1-6	0-0	0	2	2	0	5	1	1	0	0	18
44	Harvey-Carr, Brandi		1-1	0-0	0-0	1	1	2	0	2	0	0	0	0	8
	Team					2	3	5				1			
	Totals		26-63	13-29	5-7	8	19	27	14	70	17	16	3	9	200

Officials: Dennis DeMayo, Barbara Jo Smith, Ed Sidlasky Technical fouls: UConn-None. #23/18 DePaul-None. Attendance: 4001

Score by periods	1st	2nd	3rd	4th	Total
UConn	26	18	21	21	86
#23/18 DePaul	22	19	15	14	70

Last FG - UCONN 4th-01:20, DPU 4th-02:36. Largest lead - UCONN by 16 4th-01:20, DPU by 2 1st-06:39.

Official Basketball Box Score -- Game Totals -- Final Statistics UConn vs Colgate 12-09-15 7 p.m. at Hamilton, N.Y. (Cotterell Court)

UConn 94 • 7-0

			Lotal	3-Ptr	Rebounds										
##	Player		FG-FGA	FG-FGA	FT-FTA	Off	Def	Tot	PF	TP	Α	TO	Blk	StI	Min
03	TUCK, Morgan	f	10-11	0-0	0-0	1	1	2	0	20	3	1	2	1	29
30	STEWART, Breanna	f	7-9	3-4	5-5	2	5	7	2	22	10	3	3	4	29
04	JEFFERSON, Moriah	g	2-5	1-4	1-2	1	3	4	4	6	7	2	0	1	30
11	NURSE, Kia	g	5-9	1-5	0-0	0	1	1	2	11	1	2	0	2	22
15	WILLIAMS, Gabby	g	5-8	0-0	1-3	3	0	3	1	11	1	- 1	0	3	16
02	PULIDO, Briana		0-2	0-2	0-0	0	0	0	0	0	0	0	0	0	2
20	LAWLOR, Tierney		1-1	1-1	0-0	0	0	0	0	3	0	0	0	0	6
22	EKMARK, Courtney		3-5	1-3	0-0	1	3	4	2	7	0	- 1	0	1	19
24	COLLIER, Napheesa		4-10	0-0	2-2	2	3	5	3	10	4	0	0	4	28
33	SAMUELSON, Katie Lou		2-6	0-4	0-0	2	2	4	0	4	2	0	0	1	19
	Team					2	3	5							
	Totals		39-66	7-23	9-12	14	21	35	14	94	28	10	5	17	200
	FG % 1st Half: 19-31 61.3% 2nd half: 20-35 57.1% Game: 39-66 59.1% Deadball														

Colgate 50 • 1-6

		Total	3-Ptr											
##	Player	FG-FGA	FG-FGA	FT-FTA	Off	Def	Tot	PF	TP	Α	TO	Blk	StI	Min
23	Pozsonyi,Tori f	0-0	0-0	0-0	1	- 1	2	0	0	2	3	0	0	17
25	Stockill, Josie 1	2-10	0-0	2-2	2	3	5	3	6	0	- 1	1	1	32
03	Butler,Randyll g	4-7	0-0	0-0	1	2	3	3	8	4	6	0	1	26
13	Curtis, Katie	1-3	1-2	0-0	2	- 1	3	0	3	1	4	0	1	21
14	Kriftcher,Paige g	7-10	7-8	0-0	0	0	0	1	21	0	- 1	0	0	31
00	Chandler, Mylah	3-6	0-0	0-0	1	4	5	4	6	1	- 1	0	2	21
04	Carroll, Mackenzie	0-0	0-0	0-0	1	0	1	0	0	0	- 1	0	0	4
05	Koren, Chelsey	0-1	0-1	0-0	0	0	0	0	0	1	0	0	0	4
11	Stone,Kateri	0-2	0-1	0-0	0	0	0	1	0	0	2	0	1	13
12	Etheridge, Ariel	2-13	1-6	1-2	1	0	1	0	6	0	3	0	0	22
40	King,Summer	0-2	0-1	0-0	1	1	2	1	0	0	0	0	0	9
	Team				4	3	7				3			
	Totals	19-54	9-19	3-4	14	15	29	13	50	9	25	1	6	200

Officials: Joseph Vaszily, Natasha Camy, Stephanie Barksdale Technical fouls: UConn-None. Colgate-None. Attendance: 1782 Cotterell Court - Sell Out

Score by periods	1st	2nd	3rd	4th	Total
UConn	26	22	26	20	94
Colgate	16	5	7	22	50

3FG % 1st Half: 4-6 66.7% 2nd half: 5-13 38.5% FT % 1st Half: 1-2 50.0% 2nd half: 2-2 100.0%

Last FG - UCONN 4th-01:28, COLGATE 4th-02:25. Largest lead - UCONN by 46 3rd-01:18, COLGATE None.

Official Basketball Box Score -- Game Totals -- Final Statistics #3/3 Notre Dame vs UConn 12-05-15 5:15 p.m. at Gampel Pavilion (Storrs, Conn.)

#3/3 Notre Dame 81 • 7-1

		Total	3-Ptr		Rebounds									
##	Player	FG-FGA	FG-FGA	FT-FTA	Off	Def	Tot	PF	TP	Α	TO	Blk	Stl	Min
33	WESTBELD, Kathryn f	1-5	0-1	1-2	2	6	8	1	3	4	4	0	1	29
15	ALLEN, Lindsay g	5-12	1-2	0-0	1	3	4	2	11	6	2	0	2	40
22	CABLE, Madison g	5-13	3-6	4-4	1	2	3	4	17	0	0	1	3	37
23	MABREY, Michaela g	4-5	3-4	0-0	0	2	2	3	11	4	3	0	2	26
24	HUFFMAN, Hannah g	0-2	0-0	0-0	0	0	0	1	0	0	0	0	0	6
02	OGUNBOWALE, Arike	4-9	3-4	1-4	1	0	1	3	12	0	3	0	0	16
03	MABREY, Marina	10-13	3-3	0-0	1	2	3	3	23	1	5	0	0	33
21	NELSON, Kristina	2-4	0-0	0-0	3	1	4	4	4	1	3	1	0	13
	Team				2	2	4							
	Totals	31-63	13-20	6-10	11	18	29	21	81	16	20	2	8	200

FG % 1st Half: 16-34 47.1% 2nd half: 15-29 51.7% 3FG % 1st Half: 7-10 FT % 1st Half: 4-4 2nd half: 6-10 2nd half: 2-6 60.0% 33.3% 6-10

UConn 91 • 6-0

			Total	3-Ptr	Rebounds										
##	Player		FG-FGA	FG-FGA	FT-FTA	Off	Def	Tot	PF	TP	Α	TO	Blk	Stl	Min
03	TUCK, Morgan	f	6-14	0-1	9-13	4	3	7	1	21	8	1	1	1	36
30	STEWART, Breanna	f	12-18	0-2	4-5	4	6	10	2	28	1	3	3	2	37
04	JEFFERSON, Moriah	g	6-12	2-5	0-0	1	3	4	3	14	6	4	0	3	40
11	NURSE, Kia	g	3-5	1-2	2-2	1	2	3	4	9	2	2	0	2	31
15	WILLIAMS, Gabby	g	2-4	0-0	2-2	1	1	2	2	6	0	0	0	2	16
12	CHONG, Saniya		0-1	0-1	0-0	0	0	0	0	0	0	0	0	0	7
24	COLLIER, Napheesa		0-2	0-1	0-0	0	1	1	2	0	0	2	0	1	10
33	SAMUELSON, Katie Lou		4-7	3-6	2-2	1	2	3	3	13	2	3	0	2	23
	Team					0	3	3				1			
	Totals		33-63	6-18	19-24	12	21	33	17	91	19	16	4	13	200
	FG % 1st Half: 19-37 51.4% 2nd half: 14-26 53.8% Game: 33-63 52.4% Deadball														
3	BFG % 1st Half: 4-10 40.0%	2n	d half: 2	!-8 25.0)% Gar	ne:	6-18	33	3.3%					F	tebounds

3FG % 1st Half: 4-10 40.0% 2nd half: 2-8 25.0% FT % 1st Half: 3-4 75.0% 2nd half: 16-20 80.0% Officials: Joseph Vaszily, Denise Brooks, Pualani Spurlock Technical fouls: #3/3 Notre Dame-None. UConn-None. Attendance: 10167

Score by periods	1st	2nd	3rd	4th	Total
#3/3 Notre Dame	18	25	13	25	81
LIConn	27	18	27	19	91

Points ND UCONN Last FG - ND 4th-00:21, UCONN 4th-01:13. Largest lead - ND by 1 2nd-05:14, UCONN by 22 4th-09:04.

Official Basketball Box Score -- Game Totals -- Final Statistics

#11/9 Florida State vs UConn 12-11-15 6:00 p.m. at Mohegan Sun Arena

#11/9 Florida State 49 • 7-2

			Total	3-Ptr		Re	boun	ds							
##	Player		FG-FGA	FG-FGA	FT-FTA	Off	Def	Tot	PF	TP	Α	TO	Blk	StI	Min
23	Ivey Slaughter	f	2-3	0-0	0-0	3	4	7	1	4	0	2	0	0	30
02	Adut Bulgak	С	2-11	0-2	1-1	4	7	11	4	5	1	4	0	1	30
03	Emiah Bingley	g	3-5	2-3	1-2	0	2	2	0	9	2	6	0	1	36
10	Leticia Romero	g	4-12	1-1	0-0	0	4	4	1	9	2	7	0	1	33
12	Brittany Brown	g	3-11	0-2	0-0	0	3	3	0	6	2	5	0	3	34
11	Maria Conde		0-0	0-0	0-0	1	- 1	2	0	0	0	0	0	0	6
20	Shakayla Thomas		8-16	0-1	0-0	3	- 1	4	1	16	0	1	1	1	28
25	Ama Degbeon		0-0	0-0	0-0	0	0	0	0	0	0	0	0	0	3
	Team					3	1	4				1			
	Totals		22-58	3-9	2-3	14	23	37	7	49	7	26	1	7	200
;	FG % 1st Half: 11-33 BFG % 1st Half: 1-6 FT % 1st Half: 0-0	16.7% 2r	d half: 2	-25 44.0 !-3 66.1 !-3 66.1	7% Gar	ne:	22-58 3-9 2-3	33	7.9% 3.3% 5.7%						Deadball Rebounds 2

UConn 73 • 8-0

			Total	3-Ptr	Rebounds										
##	Player		FG-FGA	FG-FGA	FT-FTA	Off	Def	Tot	PF	TP	Α	TO	Blk	StI	Min
03	TUCK, Morgan	f	8-12	2-3	0-0	0	3	3	0	18	3	2	0	1	37
30	STEWART, Breanna	f	7-13	1-3	1-2	0	5	5	2	16	7	2	6	5	34
04	JEFFERSON, Moriah	g	7-12	1-2	0-0	0	2	2	2	15	4	3	0	4	38
11	NURSE, Kia	g	6-11	2-4	0-0	0	1	1	2	14	4	2	0	1	33
24	COLLIER, Napheesa	g	3-5	0-0	0-0	2	5	7	0	6	2	2	2	4	32
02	02 PULIDO, Briana		0-0	0-0	0-0	0	0	0	0	0	0	0	0	0	1
15	15 WILLIAMS, Gabby		2-5	0-0	0-0	1	3	4	1	4	0	1	1	2	18
20	20 LAWLOR, Tierney		0-0	0-0	0-0	0	0	0	0	0	0	- 1	0	0	1
22	22 EKMARK, Courtney		0-0	0-0	0-0	0	1	1	0	0	1	0	0	0	3
33 SAMUELSON, Katie Lou			0-1	0-1	0-0	0	0	0	0	0	0	0	0	0	3
	Team					0	1	1							
	Totals		33-59	6-13	1-2	3	21	24	7	73	21	13	9	17	200
3	FG % 1st Half: 17-30 56.7% FG % 1st Half: 3-5 60.0% FT % 1st Half: 0-0 0.0%	d half: 3	-29 55.2 1-8 37.5 -2 50.0	5% Gar	ne:	33-59 6-13 1-2	46	5.9% 5.2% 0.0%						Deadball tebounds 1	

Officials: Dee Kantner, Bryan Brunette, Karen Preato Technical fouls: #11/9 Florida State-None. UConn-None Attendance: 8157

Score by periods	1st	2nd	3rd	4th	Total]	
#11/9 Florida State	14	9	14	12	49	Points	F
HConn	22	15	18	18	73	FS	

Last FG - FS 4th-00:11, UCONN 4th-00:28. Largest lead - FS None, UCONN by 26 4th-01:31.

In Paint 24 38 Off T/O 4 30

Score tied - 0 times. Lead changed - 0 time







10-TIME NATIONAL CHAMPIONS

NINE-STRAIGHT FINAL FOUR TRIPS • 17 FINAL FOURS • 43 CONFERENCE CHAMPIONSHIPS 1995, 2000, 2002, 2003, 2004, 2009, 2010, 2013, 2014, 2015 NATIONAL CHAMPIONS

Official Basketball Box Score -- Game Totals -- Final Statistics LSU vs UConn 12-21-15 7 P.M. at XL Center (Hartford, Conn.)

Total 3-Ptr



Official Basketball Box Score -- Game Totals -- Final Statistics #6/5 Maryland vs UConn 12-28-15 8:30pm at Madison Square Garden, New York, NY



LSU 40 • 6-6

							DOG:								
##	Player		FG-FGA	FG-FGA	FT-FTA	Off	Def	Tot	PF	TP	Α	TO	Blk	Stl	Min
03	BETHEL, Akilah	f	3-9	0-0	0-0	1	5	6	4	6	2	4	0	0	24
04	PEDERSEN, Anne	f	0-5	0-1	0-0	0	0	0	4	0	0	1	0	1	23
20	HYDER, Alexis	f	3-8	1-1	2-2	4	8	12	4	9	3	6	1	1	27
01	DEEMER, Jenna	g	0-6	0-1	2-2	1	0	1	3	2	1	3	1	2	25
13	HILL, Rina	g	5-9	0-1	0-0	1	1	2	3	10	2	6	0	1	31
02	NORTON, Shanice		2-4	0-0	2-2	1	2	3	0	6	0	2	0	0	19
10	RHODES, Jasmine		1-7	0-2	0-0	2	4	6	0	2	1	0	0	0	22
31	JONES, Ann		2-5	0-0	1-1	0	1	1	3	5	0	2	0	0	14
32	QUINN, Constance		0-1	0-0	0-0	0	1	1	0	0	0	1	0	0	9
35	FAREO, Alliyah		0-0	0-0	0-0	1	0	1	2	0	0	0	0	0	6
	Team					1	1	2				3			
	Totals		16-54	1-6	7-7	12	23	35	23	40	9	28	2	5	200
3	FG % 1st Half: 7-27 25.9% FG % 1st Half: 0-4 0.0%	2n	d half: 1	-27 33.: -2 50.0	0% Gai	ne: ne:	16-54 1-6	16	9.6%						Deadball ebounds

Rehounds

UConn 86 • 9-0

			Total	3-Ptr		Re	boun	ds .							
##	Player		FG-FGA	FG-FGA	FT-FTA	Off	Def	Tot	PF	TP	Α	TO	Blk	Stl	Min
03	TUCK, Morgan	f	6-10	2-4	0-0	0	4	4	1	14	2	2	2	1	29
33	SAMUELSON, Katie Lou	f	3-9	1-7	7-8	2	3	5	2	14	5	1	0	1	32
04	JEFFERSON, Moriah	g	5-14	3-7	4-5	2	2	4	1	17	7	2	0	4	33
11	NURSE, Kia	g	5-12	1-5	0-1	1	2	3	2	11	8	1	0	5	33
24	COLLIER, Napheesa	g	3-8	0-1	1-1	5	7	12	4	7	0	1	6	4	32
02	PULIDO, Briana		1-2	1-2	0-0	0	0	0	0	3	0	0	0	0	3
15	WILLIAMS, Gabby		6-9	0-0	1-2	2	3	5	2	13	0	0	1	0	22
20	LAWLOR, Tierney		0-0	0-0	1-2	0	0	0	0	1	1	0	0	0	3
22	EKMARK, Courtney		2-3	1-2	1-2	0	1	1	2	6	0	2	0	0	13
	Team					4	2	6							
	Totals		31-67	9-28	15-21	16	24	40	14	86	23	9	9	15	200

FG % 1st Half: 14-33 42.4% 2nd half: 17-34 50.0% 3FG % 1st Half: 3-12 25.0% 2nd half: 6-16 37.5% FT % 1st Half: 8-11 72.7% 2nd half: 7-10 70.0%

Officials: Eric Brewton, Kathleen Lynch, Kevin Pethtel Technical fouls: LSU-None. UConn-None. Attendance: 10183

Score by periods	1st	2nd	3rd	4th	Total
LSU	6	8	12	14	40
UConn	18	21	24	23	86

Last FG - LSU 4th-03:17, UCONN 4th-02:15. Largest lead - LSU None, UCONN by 47 4th-06:32. Score tied - 0 times. Lead changed - 0 times



#6/5 Maryland 73

			Total	3-Ptr		Re	boun	ds .							
##	Player		FG-FGA	FG-FGA	FT-FTA	Off	Def	Tot	PF	TP	Α	TO	Blk	Stl	Min
42	JONES, BRIONNA	f	12-14	0-0	0-1	3	4	7	4	24	0	5	0	3	31
05	HOWARD, MALINA	С	1-4	0-1	0-0	1	1	2	2	2	1	0	0	1	20
12	CONFROY, KRISTEN	g	4-10	4-8	0-0	2	5	7	0	12	2	4	1	0	38
15	PAVLECH,CHLOE	g	2-8	1-5	0-0	0	1	1	1	5	9	2	0	2	27
32	WALKER-KIMBROUGH,S	g	6-11	2-2	0-2	3	2	5	3	14	3	3	3	2	33
01	GILLESPIE,KIAH		1-6	0-3	0-0	0	1	1	0	2	0	0	0	0	11
02	LESLIE,KIARA		0-1	0-0	0-0	1	0	1	0	0	0	2	0	0	3
03	MOSELEY, BRENE		1-5	0-1	2-4	0	3	3	4	4	5	3	0	0	17
22	PFIRMAN, TIERNEY		3-5	1-1	0-0	1	2	3	1	7	0	0	0	0	9
34	FRASER, BRIANNA		1-1	0-0	1-1	1	1	2	4	3	0	3	1	0	11
	Team					1	3	4							
	Totals		31-65	8-21	3-8	13	23	36	19	73	20	22	5	8	200
	FG % 1st Half: 15-31 48.4%	2n	d half: 16	-34 47.1	I% Gar	ne:	31-65	4	7.7%						Deadball
	FG % 1st Half: 2-10 20.0%	2n	d half: 6	11 54.5		ne:	8-21		3.1%					R	ebound:

FT % 1st Half: 0-2 0.0% 2nd half: 3-6 50.0% Game: 3-8 37.5%

UConn 83

			Total	3-Ptr		Re	boun	ds .							
##	Player		FG-FGA	FG-FGA	FT-FTA	Off	Def	Tot	PF	TP	Α	TO	Blk	Stl	Min
03	TUCK, Morgan	f	7-12	0-2	3-4	4	4	8	3	17	6	2	0	1	32
24	COLLIER, Napheesa	f	1-4	0-0	0-0	3	3	6	1	2	0	4	0	0	13
30	STEWART, Breanna	f	10-18	1-2	2-4	0	6	6	0	23	7	2	2	1	39
04	JEFFERSON, Moriah	g	5-11	1-5	6-6	1	2	3	3	17	6	3	0	1	40
11	NURSE, Kia	g	3-10	2-3	3-4	1	2	3	1	11	2	1	0	1	36
12	CHONG, Saniya		2-2	1-1	0-0	0	0	0	0	5	1	0	0	2	10
15	WILLIAMS, Gabby		1-3	0-0	2-2	0	2	2	3	4	0	0	0	1	14
33	SAMUELSON, Katie Lou		1-4	1-4	1-2	0	1	1	1	4	0	2	0	1	16
	Team					2	4	6							
	Totals		30-64	6-17	17-22	11	24	35	12	83	22	14	2	8	200
3	FG % 1st Half: 14-32 43.8% FG % 1st Half: 4-9 44.4% FT % 1st Half: 4-4 100.0%	2n	d half: 2	-32 50.0 -8 25.0 -18 72.2)% Gar	ne:	30-64 6-17 17-22	35	5.9% 5.3% 7.3%						Deadball ebounds 5

Officials: Dee Kantner, Joseph Vaszily, Rachelle Jones Technical fouls: #6/5 Maryland-None. UConn-None. Attendance: 6575 2015 MAGGIE DIXON CLASSIC

Score by periods	1st	2nd	3rd	4th	Total	Ī	In	Off	2nd	Fast	
#6/5 Maryland	14	18	15	26	73	Points	Paint	T/O	Chance	Break	Bench
UConn	21	15	20	27	83	UMD	38 42	12 20	13 7	11 7	16 13
	•										

Last FG - UMD 4th-00:04, UCONN 4th-00:40. Largest lead - UMD by 3 2nd-02:49, UCONN by 12 4th-09:31.

Official Basketball Box Score -- Game Totals -- Final Statistics UConn vs Cincinnati

12-30-15 7 p.m. at Fifth Third Arena (Cincinnati, Ohio)



UConn 107 • 11-0

			Total	3-Ptr		Re	boun	ds .							
##	Player		FG-FGA	FG-FGA	FT-FTA	Off	Def	Tot	PF	TP	Α	TO	Blk	StI	Min
03	TUCK, Morgan	f	5-8	0-2	4-4	2	2	4	2	14	4	0	0	0	18
30	STEWART, Breanna	f	7-11	2-3	0-0	1	8	9	3	16	5	0	0	0	22
04	JEFFERSON, Moriah	g	4-10	2-5	0-0	0	1	1	0	10	8	1	0	3	26
11	NURSE, Kia	g	4-8	2-4	0-1	2	0	2	2	10	3	2	0	1	25
24	COLLIER, Napheesa	g	4-11	0-0	3-3	7	5	12	2	11	1	2	3	3	29
02	PULIDO, Briana		0-1	0-1	0-0	0	0	0	0	0	0	0	0	0	3
12	CHONG, Saniya		4-6	3-5	2-2	1	3	4	1	13	3	0	1	1	22
15	WILLIAMS, Gabby		5-5	0-0	3-3	2	2	4	4	13	0	0	0	0	16
20	LAWLOR, Tierney		0-0	0-0	0-0	0	0	0	0	0	1	0	0	0	3
22	EKMARK, Courtney		1-2	1-2	0-0	0	1	1	2	3	0	0	0	0	9
33	SAMUELSON, Katie Lou		2-6	1-3	1-2	0	2	2	2	6	0	1	0	0	12
51	BUTLER, Natalie		5-7	0-0	1-2	3	5	8	0	11	0	1	2	2	15
	Team					2	2	4							
	Totals		41-75	11-25	14-17	20	31	51	18	107	25	7	6	10	200

Cincinnati 45 • 4-8

			Total	3-Ptr		Re	boun	ds							
##	Player		FG-FGA	FG-FGA	FT-FTA	Off	Def	Tot	PF	TP	Α	TO	Blk	StI	Min
32	CHANDLER, Shelbi	f	1-5	0-0	0-0	2	0	2	3	2	1	0	0	0	21
03	OWENS, Ana	g	1-12	0-7	8-8	0	1	1	1	10	3	5	0	0	34
12	LOVETT, Alyesha	g	2-9	1-7	1-2	3	5	8	5	6	2	3	0	3	32
13	TARVER, Brandey	g	0-5	0-0	0-0	2	0	2	0	0	0	2	0	0	30
23	WHITFIELD, Jasmine	g	3-7	1-3	2-4	1	1	2	5	9	0	3	0	0	22
02	GOINGS, Nikira		2-4	2-3	1-2	1	1	2	3	7	0	1	0	0	15
14	HUNTER, Trinity		0-0	0-0	0-0	0	0	0	0	0	0	1	0	0	8
20	BENHAM, Maya		3-5	1-2	0-0	0	0	0	0	7	0	4	0	1	16
25	WARREN, Chelsea		2-6	0-1	0-0	1	5	6	1	4	1	0	1	0	22
	Team					1	2	3				1			
	Totals		14-53	5-23	12-16	11	15	26	18	45	7	20	1	4	200

FG % 1st Half: 6-24 25.0% 2nd half: 8-29 3FG % 1st Half: 2-10 20.0% 2nd half: 3-13 FT % 1st Half: 8-12 66.7% 2nd half: 4-4

Officials: Bob Enterline, Frank Steratore, Tiara Cruse Technical fouls: UConn-None. Cincinnati-None. Technical fouls: UK Attendance: 2246

Score by periods	1st	2nd	3rd	4th	Total
UConn	31	23	28	25	107
Cincinnati	11	11	14	9	45

Official Basketball Box Score -- Game Totals -- Final Statistics Tulsa vs UConn 01-06-16 7 p.m. at XL Center (Hartford, Conn.)

Tulsa 35 • 5-9, 2-1

			Total	3-Ptr		Re	boun	ds .							
##	Player		FG-FGA	FG-FGA	FT-FTA	Off	Def	Tot	PF	TP	Α	TO	Blk	StI	Min
21	WILLIAMS, Te'era	f	0-2	0-0	1-2	2	5	7	1	1	0	0	1	0	19
33	POLK, Crystal	f	0-6	0-0	0-0	1	2	3	0	0	0	0	0	0	19
00	GROVEY, Kelsee	g	2-3	1-1	0-0	0	1	1	4	5	1	2	0	0	20
03	WAKEFIELD, Erika	g	2-9	0-0	0-0	0	1	1	0	4	5	3	0	1	21
23	CLARK, Ashley	g	5-13	0-3	0-0	0	1	1	2	10	0	1	0	0	18
01	HOLMES, Jordyn		1-9	0-5	0-0	1	4	5	1	2	0	4	0	0	12
04	REID, Teanna		0-4	0-3	0-0	0	1	1	2	0	1	1	0	1	19
13	HUGHES, Ashley		2-5	1-3	0-0	1	0	1	2	5	0	1	0	0	20
22	PONGONIS, Jessica		0-1	0-1	0-0	0	1	1	1	0	0	2	0	0	17
25	SCALES, Tyjae'		1-1	0-0	0-0	1	1	2	4	2	0	3	0	0	19
35	SPOERL, Liesl		3-7	0-1	0-0	0	1	1	1	6	0	1	0	2	16
	Team					3	2	5				1			
	Totals	T	16-60	2-17	1-2	9	20	29	18	35	7	19	1	4	200
	C 0/ 1-4 11-15 0 20 20 /0/	٠.	. L. IE. O	22 25/			1/ /0	2	70/						

UConn 95 • 12-0, 2-0

			Total	3-Ptr		Re	boun	ds							
##	Player		FG-FGA	FG-FGA	FT-FTA	Off	Def	Tot	PF	TP	Α	TO	Blk	Stl	Min
03	TUCK, Morgan	f	7-11	0-1	4-4	3	2	5	2	18	2	3	1	0	24
24	COLLIER, Napheesa	f	5-7	0-0	1-1	3	5	8	3	11	0	0	3	1	19
30	STEWART, Breanna	f	5-12	0-2	2-2	3	6	9	1	12	2	1	3	0	24
11	NURSE, Kia	g	1-8	0-5	0-0	0	0	0	1	2	1	0	1	0	24
12	CHONG, Saniya	g	6-11	4-8	2-2	0	4	4	0	18	4	1	0	2	29
02	PULIDO, Briana		0-0	0-0	0-0	0	0	0	0	0	0	0	0	0	3
15	WILLIAMS, Gabby		4-10	0-0	1-1	2	6	8	1	9	5	3	0	3	22
20	LAWLOR, Tierney		0-0	0-0	0-0	0	0	0	0	0	0	0	0	0	3
22	EKMARK, Courtney		2-2	1-1	0-0	1	0	1	0	5	3	0	0	0	15
33	SAMUELSON, Katie Lou		5-8	4-6	0-0	0	4	4	1	14	5	1	0	0	23
51	BUTLER, Natalie		3-6	0-0	0-0	3	3	6	0	6	0	1	2	2	14
	Team					2	5	7							
	Totals		38-75	9-23	10-10	17	35	52	9	95	22	10	10	8	200

FG % 1st Half: 20-39 51.3% 2nd half: 18-36 50.0% 3FG % 1st Half: 3-12 25.0% 2nd half: 6-11 54.5% FT % 1st Half: 6-6 100.0% 2nd half: 4-4 100.0%

Officials: Cameron Inouye, Dennis DeMayo, Sue Blauch Technical fouls: Tulsa-None. UConn-None. Attendance: 8515

Last FG - TLS 4th-00:18, UCONN 4th-01:42. Largest lead - TLS None, UCONN by 62 4th-01:42. TLS led for 00:00. UCONN led for 39:20. Game was tied for 00:21.

Score by periods	1st	2nd	3rd	4th	Total
Tulsa	6	12	7	10	35
UConn	24	25	24	22	95







10-TIME NATIONAL CHAMPIONS

NINE-STRAIGHT FINAL FOUR TRIPS • 17 FINAL FOURS • 43 CONFERENCE CHAMPIONSHIPS 1995, 2000, 2002, 2003, 2004, 2009, 2010, 2013, 2014, 2015 NATIONAL CHAMPIONS

Official Basketball Box Score -- Game Totals -- Final Statistics UConn vs Houston 01-08-16 8:05 p.m. at Hofheinz Pavilion

UConn 76 • 13-0 (3-0)

			Total	3-Ptr		Re	boun	ds .							
##	Player		FG-FGA	FG-FGA	FT-FTA	Off	Def	Tot	PF	TP	Α	TO	Blk	Stl	Min
24	COLLIER, Napheesa	f	1-2	0-0	0-0	3	0	3	1	2	0	0	3	1	13
30	STEWART, Breanna	f	4-9	1-3	4-4	2	4	6	1	13	1	1	4	0	24
04	JEFFERSON, Moriah	g	5-11	2-6	1-1	0	1	1	1	13	2	2	1	2	30
11	NURSE, Kia	g	4-8	1-4	4-4	1	2	3	2	13	2	2	1	1	30
12	CHONG, Saniya	g	1-4	0-2	2-2	0	0	0	0	4	2	0	0	0	14
02	PULIDO, Briana		1-2	0-0	0-0	0	0	0	0	2	0	0	0	0	2
15	WILLIAMS, Gabby		6-8	0-0	1-1	1	6	7	0	13	0	0	1	2	31
20	LAWLOR, Tierney		0-0	0-0	0-0	0	0	0	0	0	0	0	0	0	2
22	EKMARK, Courtney		0-1	0-0	0-0	0	1	1	0	0	0	1	0	0	7
33	SAMUELSON, Katie Lou		4-10	2-6	2-2	2	4	6	1	12	3	1	0	1	27
51	BUTLER, Natalie		2-3	0-0	0-0	1	7	8	2	4	2	2	0	4	20
	Team					1	2	3							
	Totals		28-58	6-21	14-14	11	27	38	8	76	12	9	10	11	200
	G % 1st Half: 12-30 40.0%	2n	d half: 16	-28 57.	1% Gai	me:	28-58	48	3.3%						Deadball

Houston 37 • 4-11 (0-4)

		Total	. 3-Ptr		. Re	boun	ds .							
##	Player	FG-FGA	FG-FGA	FT-FTA	Off	Def	Tot	PF	TP	Α	TO	Blk	Stl	Min
22	AMERSON, Marche' f	1-10	1-4	1-2	1	4	5	1	4	0	3	1	0	36
33	GILBERT, Tyler f	8-13	0-0	0-0	4	4	8	1	16	0	0	2	2	36
01	BUTLER, Chyanne g	2-7	0-1	0-0	0	1	1	3	4	2	4	0	0	14
23	HAWKINS, Serithia g	2-7	1-1	1-1	2	2	4	4	6	0	0	0	0	32
25	GRAVES, Kierra g	1-7	1-3	2-2	0	5	5	0	5	2	2	0	0	32
02	BLAKE, Jacqueline	0-0	0-0	0-0	0	0	0	1	0	0	1	0	0	3
03	WINSLOW, Bianca	0-4	0-1	2-2	0	0	0	0	2	6	4	0	1	26
21	PALMER, Jessieka	0-3	0-0	0-0	0	0	0	0	0	0	0	0	0	9
24	MITCHELL, Mariah	0-2	0-2	0-0	1	2	3	1	0	0	2	1	0	12
	Team				4	1	5				3			
	Totals	14-53	3-12	6-7	12	19	31	11	37	10	19	4	3	200

FG % 1st Half: 8-28 28.6% 2nd half: 6-25 24.0% 3FG % 1st Half: 2-6 33.3% 2nd half: 1-6 16.7% FT % 1st Half: 2-2 100.0% 2nd half: 4-5 80.0% Game: 14-53 26.4% Game: 3-12 25.0% Game: 6-7 85.7%

Officials: Maj Forsberg, Brian Hall, Brian Garland Technical fouls: UConn-None. Houston-None. Attendance: 1553

Score by periods	1st	2nd	3rd	4th	Total
UConn	14	17	23	22	76
Houston	15	5	10	7	37

Last FG - UCONN 4th-02:04, HOU 4th-01:50. Largest lead - UCONN by 42 4th-02:48, HOU by 7 1st-02:47. Score tied - 2 times. Lead changed - 1 time

Official Basketball Box Score -- Game Totals -- Final Statistics UConn vs Memphis 01-13-16 5:07 PM at Memphis, TN

UConn 86 • 15-0, 5-0 AAC

			lotai	3-Ptr		Re	boun	oos .							
##	Player		FG-FGA	FG-FGA	FT-FTA	Off	Def	Tot	PF	TP	Α	TO	Blk	Stl	Min
03	TUCK, Morgan	*	4-9	0-0	1-1	2	2	4	0	9	3	2	0	0	22
04	JEFFERSON, Moriah	*	7-8	3-4	4-4	3	1	4	2	21	3	0	0	2	26
11	NURSE, Kia	*	3-9	2-7	0-0	0	3	3	1	8	4	1	0	1	23
24	COLLIER, Napheesa	*	3-6	0-0	4-4	2	2	4	1	10	0	1	3	2	17
30	STEWART, Breanna	*	5-12	0-2	1-2	1	7	8	1	11	4	0	4	0	24
02	PULIDO, Briana		0-0	0-0	0-0	0	0	0	0	0	0	0	0	0	3
12	CHONG, Saniya		1-3	1-2	0-0	0	0	0	0	3	0	0	0	0	9
15	WILLIAMS, Gabby		4-7	0-0	1-2	6	1	7	1	9	0	3	0	3	20
20	LAWLOR, Tierney		0-0	0-0	0-0	0	0	0	1	0	0	0	0	0	3
22	EKMARK, Courtney		0-4	0-4	0-0	0	1	1	0	0	1	1	0	0	12
33	SAMUELSON, Katie Lou		4-7	2-5	1-1	1	2	3	0	11	5	2	0	2	23
51	BUTLER, Natalie		2-7	0-0	0-2	3	3	6	0	4	1	1	0	0	18
	Team					2	1	3							
	Totals		33-72	8-24	12-16	20	23	43	7	86	21	11	7	10	200
3	FG % 1st Half: 19-38 50.0% FG % 1st Half: 5-11 45.5% FT % 1st Half: 3-4 75.0%	2n	d half: 3	-34 41.2 -13 23.1 -12 75.0	I% Gar	ne:	33-72 8-24 12-16	33	5.8% 3.3% 5.0%						Deadball ebounds 2

Memphis 46 • 9-8, 3-3 AAC

			lotai	3-Ptr		. Re	boun	as .								
##	Player		FG-FGA	FG-FGA	FT-FTA	Off	Def	Tot	PF	TP	Α	TO	Blk	StI	Min	
21	Fuqua-Bey, Asianna	f	0-1	0-0	2-2	2	3	5	3	2	1	0	0	0	17	
33	Wright,Brianna	f	2-8	0-0	0-0	2	1	3	1	4	1	1	0	0	18	
02	Morris,Loysha	g	0-6	0-1	0-0	1	4	5	2	0	0	5	1	1	26	
04	Hearn, Ariel	g	4-5	2-2	2-2	0	4	4	3	12	4	6	1	1	17	
24	Rowser, Mooriah	g	5-11	2-3	0-0	0	0	0	0	12	3	1	0	0	22	
03	Williams, Taylor		0-1	0-1	0-0	0	2	2	0	0	0	2	0	0	12	
05	Elmore,Brea		6-9	0-0	0-0	0	3	3	1	12	1	4	0	0	22	
10	Creighton, Cheyenne		0-1	0-0	0-0	0	2	2	0	0	0	2	0	1	21	
11	Holmes, Amber		0-1	0-0	0-0	0	0	0	1	0	0	4	0	0	6	
22	Robinson, Alexis		1-2	0-1	0-0	0	0	0	1	2	0	0	0	0	8	
25	Porter, Brianna		1-5	0-0	0-0	1	0	1	3	2	0	1	0	1	15	
40	Miller, Damonique		0-1	0-0	0-0	3	0	3	0	0	0	0	0	0	10	
44	Bajic,Milena		0-2	0-1	0-0	0	0	0	1	0	0	0	0	0	6	
	Team					2	2	4								
	Totals		19-53	4-9	4-4	11	21	32	16	46	10	26	2	4	200	
3	FG % 1st Half: 7-29 24.1% FG % 1st Half: 2-4 50.0% FT % 1st Half: 2-2 100.0%	2n	d half: 2	2-24 50.0 2-5 40.0 3-2 100.0)% Gai	me: me: me:	19-53 4-9 4-4	4	5.8% 4.4% 0.0%						Deadball ebounds 0	

Officials: Bryan Enterline, Angela Lewis, Ed Sidlasky Technical fouls: UConn-None. Memphis-None. Attendance: 2342

Score by periods	1st	2nd	3rd	4th	Total
UConn	31	15	22	18	86
Memphis	8	10	16	12	46

Official Basketball Box Score -- Game Totals -- Final Statistics UConn vs #22/18 USF 01-10-16 5:00 p.m. at Tampa, Fla. (Sun Dome)

UConn 75 • 14-0, 4-0 AAC

			Total	3-Ptr		Re	boun	ds							
##	Player		FG-FGA	FG-FGA	FT-FTA	Off	Def	Tot	PF	TP	Α	TO	Blk	Stl	Min
03	TUCK, Morgan	f	9-15	3-6	1-2	3	9	12	1	22	4	0	0	0	37
24	COLLIER, Napheesa	f	1-2	0-0	0-0	1	5	6	2	2	0	2	0	0	14
30	STEWART, Breanna	f	5-13	2-3	0-0	1	10	11	4	12	3	3	2	0	36
04	JEFFERSON, Moriah	g	3-10	2-6	0-0	0	2	2	2	8	6	2	0	2	39
11	NURSE, Kia	g	5-11	4-8	2-2	1	1	2	3	16	1	2	0	0	33
15	WILLIAMS, Gabby		3-5	0-0	1-1	1	3	4	2	7	2	2	0	0	17
22	EKMARK, Courtney		0-0	0-0	0-0	0	0	0	0	0	0	0	0	0	1
33	SAMUELSON, Katie Lou		3-9	2-6	0-0	1	3	4	0	8	1	0	0	1	22
51	BUTLER, Natalie		0-0	0-0	0-0	0	0	0	0	0	0	0	0	0	1
	Team					1	5	6							
	Totals		29-65	13-29	4-5	9	38	47	14	75	17	11	2	3	200
	FG % 1st Half: 14-37 37.8%			-28 53.6			29-65		1.6%						Deadball Sebounds

3FG % 1st Half: 4-14 28.6% 2nd half: 9-15 60.0% Game: 13-29 44.8% FT % 1st Half: 1-1 100.0% 2nd half: 3-4 75.0% Game: 4-5 80.0%

#22/18 USF 59 • 10-4, 3-1 AAC

				Total	3-Ptr		Re	boun	ds .							
	##	Player		FG-FGA	FG-FGA	FT-FTA	Off	Def	Tot	PF	TP	Α	TO	Blk	StI	Min
-	20	FERREIRA, Laura	f	2-10	2-5	1-2	0	3	3	4	7	1	1	0	1	38
	33	LAKSA, Kitija	f	6-14	5-7	0-0	3	3	6	0	17	1	1	0	0	39
	45	WEBER, Katelyn	С	0-0	0-0	0-0	0	3	3	1	0	0	0	0	0	20
	10	WILLIAMS, Courtney	g	10-25	4-8	2-3	3	10	13	2	26	2	2	1	2	40
	22	FLORES, Laia	g	0-5	0-2	0-0	0	1	1	1	0	1	1	0	0	11
	12	JESPERSEN, Maria		0-2	0-0	0-0	1	2	3	0	0	1	1	0	0	14
	14	CASHIN, Paige		1-1	0-0	0-0	0	1	1	3	2	0	1	0	0	9
	23	STRINGFIELD, Shaleth		2-8	1-4	2-2	0	3	3	2	7	6	1	0	2	29
		Team					1	1	2							
		Totals		21-65	12-26	5-7	8	27	35	13	59	12	8	1	5	200
	3	FG % 1st Half: 10-30 33.3% FG % 1st Half: 5-12 41.7% FT % 1st Half: 3-4 75.0%	2n	d half: 7	-35 31.4 -14 50.0 !-3 66.1)% Gar	ne:	21-65 12-26 5-7	46	2.3% 5.2% 1.4%						Deadball Sebounds 0

Officials: Joseph Vaszily, Tom Danaher, Karen Preato Technical fouls: UConn-None. #22/18 USF-None. Attendance: 6634

Score by periods	1st	2nd	3rd	4th	Total	
UConn	17	16	20	22	75	Points UCON
#22/18 USF	15	13	16	15	59	USFW

Last FG - UCONN 4th-01:09, USFWB 4th-00:26. Largest lead - UCONN by 21 4th-04:46, USFWB by 8 1st-03:56. UCONN led for 30:25. USFWB led for 07:12. Game was tied for 02:23.

Official Baskethall Box Score -- Game Totals -- Final Statistics Temple vs UConn
01-16-16 6 p.m. at Gampel Pavilion (Storrs, Conn.)

Temple 49 • 11-6, 5-2 AAC

			Total	3-Ptr		Re	boun	ds .							
##	Player		FG-FGA	FG-FGA	FT-FTA	Off	Def	Tot	PF	TP	Α	TO	Blk	StI	Min
00	BUTTS, Alliya	g	5-19	2-11	0-0	1	1	2	3	12	6	6	1	3	38
01	COVILE, Erica	g	2-7	1-2	0-0	2	3	5	0	5	0	2	0	0	17
02	FITZGERALD, Feyonda	g	3-11	1-2	1-2	1	0	1	2	8	5	6	0	2	34
22	ATKINSON, Tanaya	g	2-8	0-2	0-0	2	1	3	1	4	1	2	0	0	24
32	FOUNTAIN, Donnaizha	g	1-5	0-2	0-2	1	1	2	2	2	0	1	0	0	16
05	NWAIGWE, Ugo		2-6	0-0	1-2	1	1	2	0	5	0	1	3	0	15
12	SHERRILL, Ruth		0-4	0-0	0-0	0	0	0	0	0	0	1	0	0	16
21	BERGER, Khadijah		4-5	3-4	0-0	1	3	4	0	11	1	0	0	0	20
34	BOLDUC, Monasia		1-2	0-0	0-0	2	1	3	1	2	1	0	0	0	9
35	MARTIN, Safiya		0-1	0-0	0-0	0	1	1	2	0	0	0	1	1	11
	Team					5	6	11				1			
	Totals		20-68	7-23	2-6	16	18	34	11	49	14	20	5	6	200
	FG % 1st Half: 9-33 27.3% FG % 1st Half: 3-10 30.0% FT % 1st Half: 0-0 0.0%	2n	d half: 4	-35 31.4 -13 30.4 -6 33.3	3% Gai	ne:	20-68 7-23 2-6	30	9.4% 0.4% 3.3%						Deadball ebounds 4

UConn 104 • 16-0, 6-0 AAC

			Total	3-Ptr		Re	boun	ds .							
##	Player		FG-FGA	FG-FGA	FT-FTA	Off	Def	Tot	PF	TP	Α	TO	Blk	StI	Min
03	TUCK, Morgan	f	2-6	1-4	1-1	3	2	5	2	6	3	0	0	1	14
30	STEWART, Breanna	f	9-11	3-4	1-2	3	7	10	0	22	1	0	5	1	21
04	JEFFERSON, Moriah	g	5-8	1-2	0-0	0	1	1	0	11	5	1	0	2	23
11	NURSE, Kia	g	3-9	2-6	0-0	1	1	2	1	8	4	2	1	1	24
33	SAMUELSON, Katie Lou	g	8-12	5-8	0-0	0	3	3	1	21	6	2	0	0	24
02	PULIDO, Briana		0-1	0-0	0-0	0	0	0	0	0	0	0	0	0	3
12	CHONG, Saniya		0-2	0-2	2-2	1	3	4	3	2	3	2	0	1	15
15	WILLIAMS, Gabby		5-10	0-0	0-2	1	3	4	0	10	2	1	0	3	21
20	LAWLOR, Tierney		0-0	0-0	0-0	0	0	0	0	0	0	0	0	0	3
22	EKMARK, Courtney		1-2	1-2	0-0	0	2	2	0	3	0	0	0	0	13
24	COLLIER, Napheesa		4-8	0-1	2-2	3	1	4	0	10	2	1	2	1	22
51	BUTLER, Natalie		4-6	0-0	3-3	3	5	8	4	11	1	1	2	0	17
	Team					1	4	5							
	Totals		41-75	13-29	9-12	16	32	48	11	104	27	10	10	10	200
-	G % 1st Half: 24-42 57.1%	2n	d half: 17	/-33 51. <u>!</u>	5% Gai	me:	41-75	54	1.7%					1	Deadball

3FG % 1st Half: 8-17 47.1% 2nd half: 5-12 41.7% FT % 1st Half: 1-2 50.0% 2nd half: 8-10 80.0%

Officials: Wesley Dean, Norma Jones, Mark Resch Technical fouls: Temple-None. UConn-None. Attendance: 9846

Score by periods	1st	2nd	3rd	4th	Total
Temple	10	11	14	14	49
UConn	32	25	25	22	104

Last FG - TEMPLE 4th-00:34, UCONN 4th-01:37. Largest lead - TEMPLE None, UCONN by 58 4th-01:37. TEMPLE led for 00:00. UCONN led for 38:26. Game was tied for 01:31. Score tied - 2 times. Lead changed - 0 times







10-TIME NATIONAL CHAMPIONS

NINE-STRAIGHT FINAL FOUR TRIPS • 17 FINAL FOURS • 43 CONFERENCE CHAMPIONSHIPS 1995, 2000, 2002, 2003, 2004, 2009, 2010, 2013, 2014, 2015 NATIONAL CHAMPIONS

Official Basketball Box Score -- Game Totals -- Final Statistics 01-20-16 7 p.m. at XL Center (Hartford, Conn.)

UCF 51 • 4-14, 1-6

			Total	3-Ptr		Rel	boun	ds							
##	Player		FG-FGA	FG-FGA	FT-FTA	Off	Def	Tot	PF	TP	Α	TO	Blk	Stl	Min
12	SHULER, Nyala	f	0-4	0-3	0-0	1	1	2	1	0	2	1	0	1	27
32	MASSEY, Joslyn	f	1-2	0-0	0-0	0	1	1	4	2	1	1	0	0	13
04	POLACEK, Ashley	g	4-7	2-3	0-0	0	1	1	2	10	2	7	0	1	25
22	GREGORY, Aliyah	g	6-8	1-2	0-0	0	1	1	4	13	4	5	0	3	34
23	LEWIS, Zykira	g	8-18	4-9	0-0	1	5	6	0	20	3	6	0	2	40
11	THIGPEN, Kayla		1-4	0-3	0-0	0	1	1	0	2	0	4	0	1	16
14	JUARBE, Erica		1-2	0-0	0-2	2	2	4	1	2	1	1	0	1	8
21	REASOR, Makenzi		0-3	0-0	0-0	0	2	2	5	0	0	0	0	0	13
24	NDOUR, Fifi		0-2	0-1	0-0	0	0	0	1	0	0	0	0	0	5
25	OMOKORE, Tolulope		1-1	0-0	0-0	1	1	2	1	2	0	0	0	0	13
33	PAUL, Jamesha		0-2	0-0	0-0	1	0	1	0	0	0	6	0	1	6
	Team					2	0	2							
	Totals		22-53	7-21	0-2	8	15	23	19	51	13	31	0	10	200
	FG % 1st Half: 7-26 26.9% FG % 1st Half: 1-6 16.7% FT % 1st Half: 0-0 0.0%	2n	d half: 6	-27 55.6 -15 40.0 -2 0.0		ne:	22-53 7-21 0-2	33	1.5% 3.3% 0.0%						Deadball ebounds 1

UConn 106 • 17-0, 7-0

			Total	3-Ptr		Rel	boun	ds .							
##	Player		FG-FGA	FG-FGA	FT-FTA	Off	Def	Tot	PF	TP	Α	TO	Blk	StI	Min
30	STEWART, Breanna	f	8-11	0-1	5-5	3	2	5	1	21	4	2	2	3	21
33	SAMUELSON, Katie Lou	f	3-11	2-9	2-2	0	5	5	0	10	7	3	2	2	28
04	JEFFERSON, Moriah	g	5-6	0-0	0-0	2	1	3	0	10	5	0	0	2	21
11	NURSE, Kia	g	2-9	1-3	2-3	0	1	1	1	7	3	1	0	5	24
15	WILLIAMS, Gabby	g	9-11	0-0	1-1	4	3	7	0	19	2	0	0	3	21
02	PULIDO, Briana		0-1	0-0	0-0	0	0	0	1	0	0	0	0	0	3
12	CHONG, Saniya		1-4	0-1	0-0	0	2	2	0	2	3	2	0	2	20
20	LAWLOR, Tierney		0-0	0-0	0-0	0	0	0	0	0	0	2	0	0	5
22	EKMARK, Courtney		1-1	0-0	1-2	0	1	1	1	3	1	2	0	2	19
24	COLLIER, Napheesa		7-10	0-0	0-0	4	3	7	2	14	1	1	2	0	19
51	BUTLER, Natalie		9-11	0-0	2-3	4	2	6	2	20	3	3	0	0	19
	Team					1	4	5							
	Totals		45-75	3-14	13-16	18	24	42	8	106	29	16	6	19	200

Officials: Tom Danaher, Geraldine Smith, Bob Enterline Technical fouls: UCF-None. UConn-None. Attendance: 8523

FG % 1st Half: 22-40 55.0% 2nd half: 23-35 65.7% 3FG % 1st Half: 1-8 12.5% 2nd half: 2-6 33.3% FT % 1st Half: 7-7 100.0% 2nd half: 6-9 66.7%

Score by periods	1st	2nd	3rd	4th	Total		In	Off	2nd	Fast	
UCF	9	6	12	24	51	Points	Paint	T/O	Chance	Break	Bench
UConn	32	20	31	23	106	UCF UCONN	20 76	16 40	27	20	39

Game: 45-75 60.0% Game: 3-14 21.4% Game: 13-16 81.3%

Official Basketball Box Score -- Game Totals -- Final Statistics UConn vs Tulsa
01-27-16 7:07 pm at Donald W. Reynolds Center (Tulsa, Okla.)

UConn 94 • 19-0, 9-0 AAC

			Total	3-Ptr		Rel	boun	ds .							
##	Player		FG-FGA	FG-FGA	FT-FTA	Off	Def	Tot	PF	TP	Α	TO	Blk	StI	Min
30	STEWART, Breanna	f	9-13	0-1	6-6	2	8	10	0	24	5	2	4	1	27
33	SAMUELSON, Katie Lou	f	5-11	3-9	1-1	0	6	6	1	14	0	1	0	1	32
04	JEFFERSON, Moriah	g	6-9	2-3	0-0	0	3	3	1	14	3	2	0	3	29
11	NURSE, Kia	g	3-6	1-4	2-2	0	0	0	2	9	3	2	1	0	24
15	WILLIAMS, Gabby	g	3-4	0-0	2-2	2	6	8	2	8	1	0	0	4	15
12	CHONG, Saniya		2-3	0-1	0-1	0	1	1	0	4	1	0	0	2	20
20	LAWLOR, Tierney		0-2	0-2	0-0	2	0	2	0	0	0	1	0	1	4
22	EKMARK, Courtney		0-3	0-2	0-0	0	2	2	0	0	2	0	0	0	12
24	COLLIER, Napheesa		5-7	0-0	2-2	2	6	8	4	12	1	2	1	0	20
51	BUTLER, Natalie		4-7	0-0	1-2	2	3	5	3	9	2	1	0	1	17
	Team					0	4	4							
	Totals		37-65	6-22	14-16	10	39	49	13	94	18	11	6	13	200
	FG % 1st Half: 20-35 57.1% FG % 1st Half: 5-12 41.7%			-30 56.1 -10 10.0			37-65 6-22		5.9% 7.3%						Deadball ebounds

Tulsa 30 • 7-14, 4-6 AAC

		Total	3-Ptr		Re	boun	ds .							
##	Player	FG-FGA	FG-FGA	FT-FTA	Off	Def	Tot	PF	TP	Α	TO	Blk	StI	Min
25	SCALES, Tyjae' f	0-3	0-0	0-0	1	3	4	3	0	0	3	0	0	19
00	GROVEY, Kelsee g	1-3	1-2	0-0	0	1	1	1	3	1	2	0	0	22
03	WAKEFIELD, Erika g	1-7	0-1	2-2	0	0	0	2	4	0	5	0	4	21
13	HUGHES, Ashley g	2-5	1-4	0-0	1	3	4	1	5	1	2	0	1	23
23	CLARK, Ashley g	1-12	0-2	3-4	1	3	4	2	5	1	2	0	1	21
01	HOLMES, Jordyn	0-7	0-4	0-0	1	4	5	3	0	1	0	0	1	17
02	PEREZ, Tatyana	2-5	1-4	1-2	1	2	3	0	6	1	4	0	0	19
04	REID, Teanna	1-4	1-4	0-0	0	1	1	2	3	0	0	0	0	14
21	WILLIAMS, Te'era	0-2	0-0	0-0	2	2	4	1	0	0	2	0	0	14
22	PONGONIS, Jessica	0-1	0-0	0-0	0	0	0	2	0	0	0	0	0	6
33	POLK, Crystal	0-3	0-0	0-0	2	0	2	0	0	1	1	0	0	15
35	SPOERL, Liesl	2-4	0-0	0-0	0	0	0	0	4	0	0	0	0	9
	Team				0	1	1							
	Totals	10-56	4-21	6-8	9	20	29	17	30	6	21	0	7	200
	FG % 1st Half: 4-29 13.8% 2	nd half: 6	-27 22.3	2% Gar	ne:	10-56	10	7.9%						Deadball

3FG % 1st Half: 2-12 16.7% 2nd half: 2-9 FT % 1st Half: 2-2 100.0% 2nd half: 4-6

Officials: Maj Forsberg, Joanne Aldrich, Luis Gonzalez Technical fouls: UConn-None. Tulsa-None. Attendance: 2091

UCONN

Score by periods	1st	2nd	3rd	4th	Total
UConn	27	26	21	20	94
Tulsa	3	9	12	6	30

Last FG - UCONN 4th-01:04, TLS 4th-01:57. Largest lead - UCONN by 64 4th-00:15, TLS None. UCONN led for 39:50. TLS led for 00:00. Game was tied for 00:09.

	In	Off	2nd	Fast	
Points	Paint	T/O	Chance	Break	Bench
UCONN	36	31	15	2	25
TLS	8	8	2	0	13
			0 times. ed - 0 time	s.	

Official Basketball Box Score -- Game Totals -- Final Statistics 01-23-16 2:08 pm at Dallas, Texas (Moody Coliseum)

UConn 90 • 18-0, 8-0 AAC

			Total	3-Ptr		Re	boun	ds							
##	Player		FG-FGA	FG-FGA	FT-FTA	Off	Def	Tot	PF	TP	Α	TO	Blk	Stl	Min
30	STEWART, Breanna	f	6-13	1-2	2-2	3	9	12	1	15	7	0	9	3	26
33	SAMUELSON, Katie Lou	f	5-12	1-7	2-2	1	3	4	2	13	1	3	0	0	28
04	JEFFERSON, Moriah	g	8-11	3-4	0-0	0	2	2	2	19	6	4	0	6	32
11	NURSE, Kia	g	3-8	0-4	3-4	2	1	3	1	9	3	0	1	2	24
15	WILLIAMS, Gabby	g	5-8	0-0	0-0	4	3	7	3	10	1	3	1	4	17
02	PULIDO, Briana		0-0	0-0	0-0	0	1	1	0	0	0	0	0	0	1
12	CHONG, Saniya		3-5	2-3	2-2	0	1	1	1	10	1	0	0	1	23
20	LAWLOR, Tierney		0-0	0-0	0-0	0	0	0	0	0	0	0	0	0	4
22	EKMARK, Courtney		2-3	2-3	0-0	1	1	2	1	6	2	1	0	0	9
24	COLLIER, Napheesa		3-4	0-0	0-0	2	4	6	2	6	1	0	2	2	19
51	BUTLER, Natalie		1-4	0-0	0-0	1	2	3	0	2	2	1	2	0	17
	Team					1	1	2				1			
	Totals		36-68	9-23	9-10	15	28	43	13	90	24	13	15	18	200

SMU 37 • 8-10, 3-4 AAC

		Total	3-Ptr		Re	boun	ds							
##	Player	FG-FGA	FG-FGA	FT-FTA	Off	Def	Tot	PF	TP	Α	TO	Blk	StI	Min
10	FROLING, Alicia	6-13	0-1	0-0	2	5	7	2	12	0	4	0	0	32
15	COLLINS, Stephanie	0-3	0-0	1-2	2	3	5	2	1	1	5	1	0	26
02	ADAMS, McKenzie	4-16	2-6	3-3	3	2	5	0	13	1	0	1	0	34
03	WILKINS, Gabrielle	1-10	0-3	0-0	0	2	2	1	2	4	3	0	1	33
12	BOLTON, Morgan	1-4	1-2	0-0	1	2	3	3	3	0	5	0	0	22
04	REESE, Mikayla	0-0	0-0	0-0	0	0	0	0	0	0	1	0	0	2
05	DEGAR, Aurmani	0-0	0-0	0-0	0	0	0	0	0	0	1	0	0	3
11	FROLING, Keely	0-2	0-0	0-0	0	2	2	0	0	0	2	0	0	7
20	THOMAS, Dai'ja	2-6	0-0	2-2	1	1	2	1	6	2	0	1	0	23
24	MICKENS, Kamray	0-2	0-0	0-0	0	0	0	0	0	3	2	0	3	18
	Team				3	0	3				2			
	Totals	14-56	3-12	6-7	12	17	29	9	37	11	25	3	4	200
	EC 0/ 1-+11-16 0 20 27 /0/ 2					14 57	2	- 00/						

FG % 1st Half: 8-29 3FG % 1st Half: 0-3 FT % 1st Half: 4-4 27.6% 2nd half: 6-27 0.0% 2nd half: 3-9 100.0% 2nd half: 2-3

Officials: Brian Garland, Eric Brewton, Michael MacConnell Technical fouls: UConn-None. SMU-None. Attendance: 3732 No. 1 UConn

Score by periods
 1st
 2nd
 3rd
 4th
 Total

 24
 28
 20
 18
 90

 6
 14
 5
 12
 37
 UConn SMU

Official Basketball Box Score -- Game Totals -- Final Statistics Memphis vs UConn 01-30-16 12 p.m. at XL Center (Hartford, Conn.)

Memphis 40 • 12-10, 6-5 AAC

			Total	3-Ptr		Re	boun	ds							
##	Player		FG-FGA	FG-FGA	FT-FTA	Off	Def	Tot	PF	TP	Α	TO	Blk	StI	Min
21	FUQUA-BEY, Asianna	f	2-3	0-0	0-0	1	3	4	1	4	1	2	0	1	25
33	WRIGHT, Brianna	f	0-1	0-0	0-0	0	3	3	2	0	0	3	1	0	22
02	MORRIS, Loysha	g	1-1	0-0	2-2	0	2	2	0	4	2	5	0	2	23
04	HEARN, Ariel	g	2-5	1-2	0-0	1	0	1	1	5	3	3	0	0	29
24	ROWSER, Mooriah	g	4-11	0-5	0-0	0	0	0	0	8	0	4	0	1	21
03	WILLIAMS, Taylor		2-8	2-7	0-0	0	0	0	1	6	1	5	0	0	21
05	ELMORE, Brea		2-8	2-4	0-0	2	4	6	2	6	0	6	0	1	22
10	CREIGHTON, Cheyenne		1-3	0-0	1-2	1	3	4	1	3	0	2	0	0	26
11	HOLMES, Amber		0-1	0-0	0-0	0	0	0	0	0	1	0	0	2	4
25	PORTER, Brianna		2-4	0-0	0-0	1	0	1	1	4	0	0	0	0	7
	Team					0	1	1				4			
	Totals		16-45	5-18	3-4	6	16	22	9	40	8	34	1	7	200

3FG % 1st Half: 1-6 FT % 1st Half: 3-4 4-12 0-0

UConn 83 • 20-0, 10-0 AAC

		. 10	lai	. 3-PII		. Re	Douil	us .							
##	Player	FG-	FGA	FG-FGA	FT-FTA	Off	Def	Tot	PF	TP	Α	TO	Blk	StI	Min
30	STEWART, Breanna	8-	14	1-4	2-2	2	5	7	3	19	5	2	1	4	32
33	SAMUELSON, Katie Lou	5-	10	3-7	0-0	0	3	3	1	13	2	5	0	2	27
04	JEFFERSON, Moriah	5	-8	1-4	0-0	1	1	2	0	11	7	1	0	2	31
11	NURSE, Kia	3.	-4	2-2	0-0	0	1	1	2	8	3	1	0	0	29
15	WILLIAMS, Gabby	2	-5	0-0	6-6	2	2	4	1	10	3	2	0	1	19
02	PULIDO, Briana	0	-0	0-0	0-0	0	0	0	0	0	0	1	0	0	3
12	CHONG, Saniya	1-	-3	1-2	0-0	0	0	0	0	3	0	0	0	1	13
20	LAWLOR, Tierney	0	-0	0-0	0-0	0	0	0	0	0	0	1	0	0	4
22	EKMARK, Courtney	1-	-2	1-2	0-0	0	1	1	1	3	1	2	0	1	8
24	COLLIER, Napheesa	2	-2	0-0	2-2	0	3	3	1	6	2	1	1	1	15
51	BUTLER, Natalie	5	-7	0-0	0-0	2	4	6	1	10	2	3	1	0	19
	Team					0	1	1							
	Totals	32	-55	9-21	10-10	7	21	28	10	83	25	19	3	12	200


FG % 1st Half: 15-31 48.4% 2nd half: 17-24 3FG % 1st Half: 4-11 36.4% 2nd half: 5-10 FT % 1st Half: 4-4 100.0% 2nd half: 6-6

Officials: Bryan Brunette, Bruce Morris, Fatou Cissoko-Stephens Technical fouls: Memphis-None. UConn-None. Attendance: 12047

Score by periods	1st	2nd	3rd	4th	Total
Memphis	8	8	12	12	40
UConn	22	16	28	17	83

Last FG - MEM 4th-00:39, UCONN 4th-00:24. Largest lead - MEM None, UCONN by 46 4th-03:33. MEM led for 00:00. UCONN led for 38:43. Game wa

Score tied - 1 time. Lead changed - 0 times









10-TIME NATIONAL CHAMPIONS

NINE-STRAIGHT FINAL FOUR TRIPS • 17 FINAL FOURS • 43 CONFERENCE CHAMPIONSHIPS 1995, 2000, 2002, 2003, 2004, 2009, 2010, 2013, 2014, 2015 NATIONAL CHAMPIONS

Official Basketball Box Score – Game Totals – Final Statistics UConn vs Tulane 02-03-16 7 pm CT at New Orleans

UConn 96 • 21-0, 11-0

		lotal	3-Ptr		. Re	boun	ds .							
##	Player	FG-FGA	FG-FGA	FT-FTA	Off	Def	Tot	PF	TP	Α	TO	Blk	StI	Min
03	TUCK, Morgan	5-9	0-1	1-1	3	2	5	1	11	0	4	0	1	16
04	JEFFERSON, Moriah	7-11	1-3	1-1	0	5	5	1	16	6	1	0	6	29
11	NURSE, Kia	0-6	0-6	0-0	0	1	1	3	0	1	1	0	2	25
30	STEWART, Breanna	7-8	0-0	6-6	1	3	4	1	20	7	0	2	1	24
33	SAMUELSON, Katie Lou	5-9	4-7	0-0	0	4	4	0	14	3	0	1	3	27
12	CHONG, Saniya	1-2	1-2	2-2	0	0	0	0	5	1	1	0	1	15
15	WILLIAMS, Gabby	7-8	0-0	1-1	2	4	6	0	15	0	0	0	3	19
20	LAWLOR, Tierney	0-1	0-1	0-0	0	0	0	0	0	0	0	0	0	3
22	EKMARK, Courtney	1-2	0-1	0-0	1	1	2	0	2	0	0	0	0	9
24	COLLIER, Napheesa	4-5	0-0	2-3	2	4	6	2	10	1	0	2	0	19
51	BUTLER, Natalie	0-1	0-0	3-4	2	1	3	1	3	1	2	0	0	14
	Team				0	1	1							
	Totals	37-62	6-21	16-18	11	26	37	9	96	20	9	5	17	200

FG % 1st Half: 24-36 66.7% 2nd half: 13-26 50.0% Game: 37-62 59.7% SFG % 1st Half: 4-8 50.0% 2nd half: 2-13 15.4% Game: 6-21 28.6% FT % 1st Half: 11-11 100.0% 2nd half: 5-7 71.4% Game: 16-18 88.9%

Tulane 38 • 15-7, 6-4

			Total	3-Ptr		2-3 0 3 0-0 1 2 1-2 1 1		ds .							
##	Player		FG-FGA	FG-FGA	FT-FTA	Off	Def	Tot	PF	TP	Α	TO	Blk	StI	Min
03	Kolby Morgan	*	4-14	0-6	2-3	0	3	3	3	10	0	1	0	1	30
11	Leslie Vorpahl	*	4-9	3-5	0-0	1	2	3	3	11	3	3	0	1	24
30	Tierra Jones	*	1-3	0-0	1-2	1	1	2	0	3	0	4	0	0	21
33	Courtnie Latham	*	0-3	0-0	0-0	0	2	2	2	0	- 1	7	0	0	28
45	Chinwe Duru	*	0-3	0-0	0-0	0	- 1	1	2	0	0	1	0	0	14
01	Shakira Harding		2-3	2-2	0-0	0	0	0	0	6	0	0	0	0	6
13	Caylah Cruickshank		0-1	0-0	0-0	0	0	0	0	0	1	0	0	0	5
14	Taylor Emery		3-6	0-1	0-0	1	2	3	0	6	0	2	0	0	22
15	Tene Thompson		0-6	0-3	0-0	1	0	1	0	0	2	0	0	1	8
22	Meredith Schulte		0-0	0-0	0-0	0	1	1	1	0	0	2	0	0	16
25	Harlyn Wyatt		1-4	0-0	0-0	0	3	3	3	2	1	2	0	0	17
34	Ksenija Madzarevic		0-0	0-0	0-0	0	0	0	1	0	0	0	0	0	9
	Team					6	1	7				4			
	Totals		15-52	5-17	3-5	10	16	26	15	38	8	26	0	3	200

FT % 1st Half: 3-5 60.0% 2nd half: 0
Officials: Maj Forsberg, Carla Fountain, Kevin Pethtel
Technical fouls: UConn-None. Tulane-None.
Attendance: 2983

Attendance: 2983

Score by periods 1st 2nd 3rd 4th To

Score by periods	1st	2nd	3rd	4th	Total
UConn	30	33	18	15	96
Tulane	8	12	4	14	38
	•				

Last FG - UCONN 4th-01:35, TLN 4th-00:15. Largest lead - UCONN by 64 4th-01:35, TLN None. UCONN led for 39:28. TLN led for 00:00. Game was tied for 00:11.

	In	Off	2nd	Fast	
Points	Paint	T/O	Chance	Break	Bench
UCONN	54	41	16	14	35
TLN	8	8	7	2	14

Score tied - 0 times. Lead changed - 0 times.

Official Basketball Box Score – Game Totals – Final Statistics East Carolina vs UConn 02-06-16 1 p.m. at Gampel Pavilion (Storrs, Conn.)

East Carolina 46 • 9-14, 3-8 AAC

	·		Total	3-Ptr		Re	boun	ds							
##	Player		FG-FGA	FG-FGA	FT-FTA	Off	Def	Tot	PF	TP	Α	TO	Blk	StI	Min
04	GRAY, DeVaughn	f	1-10	0-5	0-0	2	2	4	2	2	4	4	2	2	38
24	TAYLOR, I'Tiana	f	5-10	0-0	2-2	4	3	7	3	12	3	3	2	1	36
55	LARAMIE, Marina	С	4-12	0-2	0-0	1	4	5	2	8	2	2	0	0	33
01	FRAZIER, Alex	g	0-2	0-0	0-0	0	1	1	1	0	2	3	0	1	21
23	PAYNE, Jada	g	7-10	1-2	0-2	1	2	3	3	15	0	0	0	2	35
02	TOURE, Khadidja		1-5	1-1	0-0	3	0	3	2	3	1	4	0	0	19
03	WOMBLE, Manesha		0-0	0-0	0-0	0	1	1	0	0	0	1	0	0	1
40	HOLSTON, Gabrielle		2-3	0-0	2-2	0	0	0	2	6	0	4	0	0	17
	Team					2	2	4				3			
	Totals		20-52	2-10	4-6	13	15	28	15	46	12	24	4	6	200
:	FG % 1st Half: 10-26 38.5% 3FG % 1st Half: 1-6 16.7% FT % 1st Half: 2.4 50.0%	2n	d half: 1)-26 38.5 -4 25.0	0% Gar		20-52 2-10	20	3.5% 0.0%						Deadball Rebounds

UConn 92 • 22-0, 12-0 AAC

			Total	3-Ptr		Re	boun	ds							
##	Player		FG-FGA	FG-FGA	FT-FTA	Off	Def	Tot	PF	TP	Α	TO	Blk	StI	Min
03	TUCK, Morgan	f	3-8	1-2	0-0	2	3	5	3	7	2	2	0	0	17
30	STEWART, Breanna	f	6-10	2-5	3-3	3	7	10	0	17	4	1	2	3	27
04	JEFFERSON, Moriah	g	7-9	2-4	0-0	0	1	1	0	16	8	3	0	3	29
11	NURSE, Kia	g	8-11	4-7	0-0	0	1	1	2	20	4	1	0	2	31
33	SAMUELSON, Katie Lou	g	1-4	1-4	0-0	0	0	0	1	3	0	0	0	0	15
02	PULIDO, Briana		1-1	0-0	0-0	0	0	0	0	2	0	0	0	1	4
12	CHONG, Saniya		1-6	1-4	2-2	3	1	4	0	5	1	1	0	0	20
15	WILLIAMS, Gabby		5-7	0-0	0-0	2	2	4	2	10	2	0	1	1	19
20	LAWLOR, Tierney		0-0	0-0	0-0	0	0	0	0	0	0	0	0	0	4
22	EKMARK, Courtney		1-2	0-1	0-0	0	1	1	0	2	0	0	0	0	8
24	COLLIER, Napheesa		4-6	0-0	0-0	2	1	3	0	8	0	0	0	0	12
51	BUTLER, Natalie		1-5	0-0	0-0	0	3	3	3	2	1	3	2	0	14
	Team					3	0	3							
	Totals		38-69	11-27	5-5	15	20	35	11	92	22	11	5	10	200
3	FG % 1st Half: 21-38 55.3% FG % 1st Half: 7-18 38.9% FT % 1st Half: 3-3 100.0%	2n	d half: 4	-31 54.8 -9 44.4 -2 100.0	4% Gar	ne:	38-69 11-27 5-5	40	5.1% 0.7% 0.0%						Deadball Rebounds 1

Officials: Denise Brooks, Michael McConnell, Jeffrey Smith Technical fouls: East Carolina-None. UConn-None. Attendance: 9780

Score by periods	1st	2nd	3rd	4th	Total
East Carolina	10	13	12	11	46
UConn	27	25	28	12	92

Last FG - ECU 4th-02:04, UCONN 4th-01:22. Largest lead - ECU None, UCONN by 49 4th-08:36. ECU led for 00:00. UCONN led for 39:46. Game was tied for 00:14. Points Paint T/O Chance Break Beni ECU 18 8 8 2 9 UCONN 44 39 23 23 29

> Score tied - 0 times. Lead changed - 0 times.

Official Basketball Box Score – Game Totals – Final Statistics UConn vs #2/2 South Carolina 02-08-16 7 p.m. at Columbia, S.C./Colonial Life Arena

UConn 66 • 23-0 (12-0 AAC)

			Total	3-Ptr		Re	boun	ds							
##	Player		FG-FGA	FG-FGA	FT-FTA	Off	Def	Tot	PF	TP	Α	TO	Blk	StI	Min
03	TUCK, Morgan	f	6-13	0-5	4-7	2	3	5	2	16	2	2	1	1	33
30	STEWART, Breanna	f	9-18	3-4	4-5	2	8	10	1	25	0	4	5	1	40
33	SAMUELSON, Katie Lou	f	1-1	0-0	0-0	0	3	3	4	2	2	1	0	3	22
04	JEFFERSON, Moriah	g	4-9	1-3	3-4	1	2	3	4	12	6	2	0	2	40
11	NURSE, Kia	g	2-9	2-4	0-0	0	2	2	1	6	4	3	0	1	39
15	WILLIAMS, Gabby		2-6	0-0	1-2	3	7	10	3	5	0	1	0	1	22
24	COLLIER, Napheesa		0-1	0-0	0-0	0	- 1	1	1	0	0	0	0	0	4
	Team					0	1	1							
	Totals		24-57	6-16	12-18	8	27	35	16	66	14	13	6	9	200
	FG % 1st Half: 13-30 43.3% 3FG % 1st Half: 3-9 33.3% FT % 1st Half: 6-8 75.0%	2n	d half: 3	-27 40.3 -7 42.9 -10 60.0	9% Gar	ne:	24-57 6-16 12-18	3	2.1% 7.5% 5.7%						Deadball tebounds 1,1

#2/2 South Carolina 54 • 22-1 (10-0 SEC)

		Total	3-Ptr		Re	boun	ds .							
##	Player	FG-FGA	FG-FGA	FT-FTA	Off	Def	Tot	PF	TP	Α	TO	Blk	StI	Min
22	WILSON, A'ja f	5-8	0-0	3-4	1	5	6	3	13	0	2	2	1	23
41	COATES, Alaina c	1-6	0-0	0-2	0	9	9	4	2	0	3	0	2	26
05	SESSIONS, Khadijah g	1-6	0-0	2-3	0	1	1	1	4	2	0	0	1	23
23	ROY, Tina g	0-3	0-2	0-0	1	1	2	0	0	2	2	0	0	19
25	MITCHELL, Tiffany g	4-12	2-5	2-2	0	5	5	1	12	0	2	1	2	39
01	CUEVAS, Bianca	1-7	0-1	0-0	1	1	2	0	2	1	1	2	0	20
04	CLINEY, Doniyah	1-3	1-2	1-2	0	0	0	2	4	1	1	0	0	20
24	IMOVBIOH, Sarah	6-6	0-0	1-1	2	6	8	2	13	0	1	0	0	21
40	WHITE, Jatarie	1-2	0-0	2-2	0	1	1	2	4	1	1	0	0	9
	Team				1	0	1				2			
	Totals	20-53	3-10	11-16	6	29	35	15	54	7	15	5	6	200

Officials: Lisa Mattingly, Bryan Enterline, Sue Blauch Technical fouls: UConn-None. #2/2 South Carolina-None. Attendance: 18000

Last FG - UCONN 4th-01:18, SC 4th-00:47. Largest lead - UCONN by 21 3rd-01:20, SC None. UCONN led for 37:45. SC led for 00:00. Game was tied for 02:15.

 Score by periods
 1st
 2nd
 3rd
 4th
 Total

 UConn
 17
 18
 19
 12
 66

 #2/2 South Carolina
 8
 17
 8
 21
 54

| Points | Paint | T/O | Chance | Break | Benci | UCONN | 30 | 6 | 8 | 10 | 5 | 5 | 5 | C | 30 | 4 | 6 | 0 | 23 |

Score tied - 1 time. Lead changed - 0 times.

Official Basketball Box Score -- Game Totals -- Final Statistics UConn vs Temple 02/14/16 12:00 p.m. at McGonigle Hall - Philadelphia, Pa.

UConn 85 • 24-0, 13-0 AAC

			Total	3-Ptr	Rebounds										
##	Player		FG-FGA	FG-FGA	FT-FTA	Off	Def	Tot	PF	TP	Α	TO	Blk	StI	Min
03	TUCK, Morgan	f	1-9	0-1	0-0	0	3	3	2	2	5	- 1	0	0	24
30	STEWART, Breanna	f	11-18	0-2	2-5	2	6	8	1	24	7	3	6	4	37
33	SAMUELSON, Katie Lou	f	4-8	0-3	0-0	2	3	5	3	8	2	2	1	2	34
04	JEFFERSON, Moriah	g	10-15	2-4	3-3	0	1	1	0	25	8	2	2	8	38
11	NURSE, Kia	g	1-2	1-2	0-0	1	2	3	3	3	2	6	0	1	24
12	CHONG, Saniya		0-1	0-1	0-0	0	1	1	0	0	0	0	0	0	4
15	WILLIAMS, Gabby		9-9	0-0	1-2	2	9	11	2	19	3	1	0	2	23
22	EKMARK, Courtney		0-0	0-0	0-0	0	2	2	0	0	0	0	0	0	1
24	COLLIER, Napheesa		0-0	0-0	2-2	0	1	1	1	2	0	1	0	0	9
51	BUTLER, Natalie		1-1	0-0	0-0	0	1	1	1	2	1	2	0	0	6
	Team					1	4	5							
	Totals		37-63	3-13	8-12	8	33	41	13	85	28	18	9	17	200
	0/ 4-411-16 47 0/ 47 00/	a	1 1-16 00						701						

FG % 1st Half: 17-36 47.2% 2nd half: 20-27 74.1% Game: 37-63 58.7% 3FG % 1st Half: 1-9 11.1% 2nd half: 2-4 50.0% Game: 3-13 23.1% FT % 1st Half: 5-7 71.4% 2nd half: 3-5 60.0% Game: 8-12 66.7%

-63 58.7% Deadball 13 23.1% Rebounds 12 66.7% 2

Temple 60 • 17-8, 11-3 AAC Total 3-Ptr

			Total	3-PII		Rei	Journ	ius .							
##	Player		FG-FGA	FG-FGA	FT-FTA	Off	Def	Tot	PF	TP	Α	TO	Blk	StI	Min
01	COVILE, Erica	f	3-7	1-2	0-0	3	5	8	4	7	1	3	1	4	34
32	FOUNTAIN, Donnaizha	f	4-13	1-4	6-6	3	3	6	2	15	3	3	2	1	34
00	BUTTS, Alliya	g	6-18	2-10	0-0	0	3	3	1	14	2	2	0	2	35
02	FITZGERALD, Feyonda	g	5-13	0-2	0-0	1	2	3	1	10	4	8	0	2	31
22	ATKINSON, Tanaya	g	3-18	1-3	2-3	4	2	6	3	9	0	4	0	4	32
05	NWAIGWE, Ugo		1-2	0-0	0-0	1	1	2	2	2	0	0	1	0	10
12	SHERRILL, Ruth		0-2	0-0	0-0	2	1	3	1	0	0	0	0	0	10
21	BERGER, Khadijah		1-1	1-1	0-0	0	0	0	0	3	0	0	0	1	14
	Team					4	3	7							
	Totals		23-74	6-22	8-9	18	20	38	14	60	10	20	4	14	200

Officials: Bryan Brunette, Tom Danaher, Kristi Vera Technical fouls: UConn-None. Temple-None. Attendance: 3392 sellout

Score by periods	1st	2nd	3rd	4th	Total
UConn	23	17	24	21	85
Temple	16	14	20	10	60

Last FG - UCONN 4th-00:23, TEMPLE 4th-02:02. Largest lead - UCONN by 25 4th-00:23, TEMPLE by 2 1st-07:02. UCONN led for 36:49. TEMPLE led for 01:18. Game was tied for 01:37. Points Paint T/O Chance Break Bench UCONN 54 22 10 14 23 TEMPLE 26 16 11 13 5

Score tied - 3 times.







10-TIME NATIONAL CHAMPIONS

NINE-STRAIGHT FINAL FOUR TRIPS • 17 FINAL FOURS • 43 CONFERENCE CHAMPIONSHIPS 1995, 2000, 2002, 2003, 2004, 2009, 2010, 2013, 2014, 2015 NATIONAL CHAMPIONS

Official Basketball Box Score -- Game Totals -- Final Statistics Cincinnati vs UConn 02-17-16 7 p.m. at Gampel Pavilion (Storrs, Conn.)

Cincinnati 34 • 7-18, 3-11 AAC

			Total	3-Ptr		Re	boun	ds							
##	Player		FG-FGA	FG-FGA	FT-FTA	Off	Def	Tot	PF	TP	Α	TO	Blk	StI	Min
32	CHANDLER, Shelbi	f	0-2	0-0	0-0	0	1	1	0	0	1	2	0	0	14
03	OWENS, Ana	g	3-10	1-7	2-4	0	2	2	0	9	- 1	4	0	0	35
12	LOVETT, Alyesha	g	2-7	0-2	0-0	0	1	1	1	4	0	2	0	1	31
22	QUISENBERRY, Bianca	g	4-6	1-2	0-0	0	1	1	1	9	0	6	0	2	26
23	WHITFIELD, Jasmine	g	3-11	2-6	0-0	0	1	1	1	8	1	3	0	0	34
02	GOINGS, Nikira		1-2	0-0	0-0	1	1	2	0	2	1	1	0	0	8
13	TARVER, Brandey		1-5	0-0	0-0	0	0	0	0	2	1	1	1	1	22
14	HUNTER, Trinity		0-1	0-0	0-0	0	1	1	1	0	0	1	0	0	6
20	BENHAM, Maya		0-1	0-0	0-2	0	2	2	1	0	0	1	0	0	4
21	MOORE, Brianna		0-2	0-0	0-0	1	1	2	1	0	0	1	1	0	8
25	WARREN, Chelsea		0-2	0-0	0-0	0	3	3	2	0	1	0	1	1	12
	Team					4	4	8							
	Totals		14-49	4-17	2-6	6	18	24	8	34	6	22	3	5	200

UConn 88 • 25-0, 14-0 AAC

			Total	3-Ptr		Rel	boun	ds .							
##	Player		FG-FGA	FG-FGA	FT-FTA	Off	Def	Tot	PF	TP	Α	TO	Blk	StI	Min
24	COLLIER, Napheesa	f	5-10	1-2	0-0	6	2	8	2	11	2	2	1	2	22
33	SAMUELSON, Katie Lou	f	4-9	2-5	0-0	0	0	0	0	10	3	1	0	3	25
51	BUTLER, Natalie	С	7-9	0-0	0-1	5	5	10	1	14	0	1	2	1	22
11	NURSE, Kia	g	3-9	1-6	0-0	0	3	3	0	7	3	0	0	1	26
12	CHONG, Saniya	g	0-2	0-1	0-0	0	2	2	0	0	2	2	0	2	14
02	PULIDO, Briana		0-0	0-0	0-0	0	0	0	1	0	0	0	0	0	3
03	TUCK, Morgan		3-6	0-0	2-2	3	3	6	0	8	1	0	0	0	11
04	JEFFERSON, Moriah		4-7	1-2	2-2	0	1	1	0	11	3	1	2	1	23
15	WILLIAMS, Gabby		4-6	0-0	0-0	1	3	4	1	8	2	1	0	1	18
20	LAWLOR, Tierney		0-1	0-0	0-0	0	0	0	0	0	0	0	0	0	3
22	EKMARK, Courtney		2-2	1-1	0-0	0	2	2	0	5	2	1	0	1	12
30	STEWART, Breanna		5-8	2-4	2-4	0	8	8	1	14	5	2	2	0	21
	Team					0	2	2							
	Totals	٦	37-69	8-21	6-9	15	31	46	6	88	23	11	7	12	200

FG % 1st Half: 18-40 45.0% 2nd half: 19-29 65.5% 3FG % 1st Half: 5-15 33.3% 2nd half: 3-6 50.0% FT % 1st Half: 4-6 66.7% 2nd half: 2-3 66.7%

Officials: Dennis DeMayao, Sue Blauch, Billy Smith Technical fouls: Cincinnati-None. UConn-None. Attendance: 8461

Score by periods	1st	2nd	3rd	4th	Total
Cincinnati	19	6	5	4	34
UConn	25	20	28	15	88
		•	•		

Last FG - CIN 4th-07:16, UCONN 4th-00:20. Largest lead - CIN by 3 1st-09:15, UCONN by 54 4th-00:20. CIN led for 00:40. UCONN led for 37:49. Game was tied for 01:31.

	In	Off	2nd	Fast	
Points	Paint	T/O	Chance	Break	Bench
CIN	8	3	4	0	4
UCONN	48	34	22	14	46

Score tied - 1 time. Lead changed - 1 time

Official Basketball Box Score – Game Totals – Final Statistics UConn vs East Carolina 02-20-16 8:00 PM at Greenville, N.C. (Minges Coliseum)

Total 3-Ptr

UConn 84 • 26-0,15-0 AAC

			Iotai	3-111			Douil	us .							
##	Player		FG-FGA	FG-FGA	FT-FTA	Off	Def	Tot	PF	TP	Α	TO	Blk	StI	Min
03	TUCK, Morgan	f	2-9	0-3	0-0	0	2	2	2	4	3	1	0	3	22
30	STEWART, Breanna	f	5-10	0-3	6-7	2	9	11	0	16	4	0	8	3	25
04	JEFFERSON, Moriah	g	3-6	1-1	2-2	0	2	2	3	9	5	2	0	3	26
11	NURSE, Kia	g	3-4	2-2	0-1	0	1	1	1	8	2	1	1	0	26
33	SAMUELSON, Katie Lou	g	5-7	4-6	5-7	0	5	5	2	19	2	1	0	0	27
02	PULIDO, Briana		0-1	0-1	0-0	0	1	1	0	0	0	0	0	0	2
12	CHONG, Saniya		2-5	1-3	2-2	0	2	2	1	7	3	0	0	1	14
15	WILLIAMS, Gabby		0-2	0-0	2-2	0	3	3	3	2	2	5	0	0	18
20	LAWLOR, Tierney		0-0	0-0	0-0	0	0	0	0	0	0	0	0	1	2
22	EKMARK, Courtney		0-1	0-1	0-0	0	0	0	1	0	0	1	0	0	8
24	COLLIER, Napheesa		3-7	0-0	2-2	6	1	7	4	8	0	1	0	1	17
51	BUTLER, Natalie		5-8	0-0	1-1	1	2	3	2	11	1	0	1	0	13
	Team					3	3	6							
	Totals		28-60	8-20	20-24	12	31	43	19	84	22	12	10	12	200
	EC 9/ 10t Holf: 13 39 44 49/	20	d bolf. 15	22 44 6			20 40		70/						\dbII

East Carolina 41 • 10-17,4-11 ACC

			lotal	3-Ptr		Re	boun	ds .							
##	Player		FG-FGA	FG-FGA	FT-FTA	Off	Def	Tot	PF	TP	Α	TO	Blk	StI	Min
04	GRAY, DeVaughn	f	1-8	1-3	1-2	2	0	2	4	4	2	3	0	1	27
24	TAYLOR, I'Tiana	f	5-14	0-0	2-2	5	4	9	5	12	0	4	0	0	28
55	LARAMIE, Marina	С	1-11	1-6	2-2	2	8	10	4	5	0	1	0	1	37
02	TOURE, Khadidja	g	3-8	1-5	0-0	0	5	5	3	7	3	9	0	2	33
23	PAYNE, Jada	g	3-15	0-5	1-2	4	2	6	3	7	2	2	1	0	39
03	WOMBLE, Manesha		0-1	0-0	0-0	1	0	1	0	0	0	0	0	1	4
40	HOLSTON, Gabrielle		2-5	1-1	1-2	0	3	3	2	6	1	2	0	1	32
	Team					2	0	2				1			
	Totals		15-62	4-20	7-10	16	22	38	21	41	8	22	1	6	200
	FG % 1st Half: 8-33 24.2%	2n	d half: 7	-29 24.1	1% Gar	ne:	15-62	2	1.2%						Deadball
3	FG % 1st Half: 3-11 27.3%	2n	d half: 1	-9 11 1	1% Gar	ne:	4-20	20	0%					R	ebounds

3FG % 1st Half: 3-11 27.3% 2nd half: 1-9 11.1% Game: 4-20 20.0% FT % 1st Half: 2-2 100.0% 2nd half: 5-8 62.5% Game: 7-10 70.0%

Officials: Joseph Vaszily, Rachelle Jones, Bruce Morris Technical fouls: UConn-BUTLER, Natalie. East Carolina-None. Attendance: 3781

Score by perioas	1St	2na	3ra	4th	Total
UConn	27	15	24	18	84
East Carolina	7	14	10	10	41
Last FG - UCONN 4th-01:16, ECU 4th-00 Largest lead - UCONN by 45 4th-01:16, UCONN led for 39:51. ECU led for 00:00	ECU No		ed for 0	0:08.	

Score tied - 0 times. Lead changed - 0 times.

Official Basketball Box Score -- Game Totals -- Final Statistics SMU vs UConn 02-24-16 7 p.m. at Gampel Pavilion (Storrs, Conn.)

SMU 41 • 12-15, 7-9 AAC

			Total	3-Ptr		Reb	ound	S .							
##	Player		FG-FGA	FG-FGA	FT-FTA	Off	Def :	Tot	PF	TP	Α	TO	Blk	StI	Min
10	FROLING, Alicia	f	2-13	0-3	2-2	3	5	8	3	6	- 1	2	0	1	37
15	COLLINS, Stephanie	f	2-5	0-0	0-2	0	2	2	2	4	- 1	3	0	0	29
02	ADAMS, McKenzie	g	4-16	2-5	0-0	0	3	3	0	10	- 1	4	1	2	36
03	WILKINS, Gabrielle	g	5-12	0-2	0-0	1	4	5	2	10	0	2	1	2	32
12	BOLTON, Morgan	g	1-4	1-2	0-0	1	1	2	4	3	3	4	0	0	17
05	DEGAR, Aurmani		0-1	0-0	0-0	0	0	0	0	0	0	0	0	0	4
11	FROLING, Keely		1-6	1-6	0-0	1	6	7	2	3	0	3	0	0	20
20	THOMAS, Dai'ja		2-3	0-0	1-2	3	0	3	4	5	1	0	2	1	14
24	MICKENS, Kamray		0-1	0-0	0-0	0	0	0	0	0	3	2	0	0	11
	Team					3	2	5				3			
	Totals		17-61	4-18	3-6	12	23	35	17	41	10	23	4	6	200
				-34 26.			7-61		.9%						Deadball
				1-8 37.5			4-18		.2%					R	ebounds 5
	FT % 1st Half: 0-0 0	.0% 2r	nd half: 3	1-6 50.0	0% Gar	me:	3-6	50	.0%						5

UConn 88 • 27-0, 16-0 AAC

			TULAI	3-FII		. Re	Journ	us .							
##	Player		FG-FGA	FG-FGA	FT-FTA	Off	Def	Tot	PF	TP	Α	TO	Blk	StI	Min
03	TUCK, Morgan	f	5-11	0-2	0-0	2	6	8	1	10	3	0	0	1	22
30	STEWART, Breanna	f	5-6	0-0	4-4	1	5	6	1	14	3	0	3	2	23
33	SAMUELSON, Katie Lou	С	8-13	5-10	0-0	2	3	5	0	21	1	1	0	1	24
04	JEFFERSON, Moriah	g	2-6	0-3	6-6	0	4	4	0	10	3	1	0	1	25
11	NURSE, Kia	g	3-9	1-5	0-0	0	1	1	0	7	4	0	0	1	24
02	PULIDO, Briana		0-1	0-0	0-0	0	0	0	0	0	0	0	0	0	4
12	CHONG, Saniya		0-3	0-3	2-2	0	1	1	0	2	2	2	0	0	13
15	WILLIAMS, Gabby		4-7	0-0	0-1	0	1	1	2	8	1	2	0	2	15
20	LAWLOR, Tierney		0-0	0-0	0-0	0	0	0	0	0	0	0	0	0	4
22	EKMARK, Courtney		2-5	1-3	0-0	1	2	3	1	5	2	0	0	2	13
24	COLLIER, Napheesa		1-3	0-1	0-0	2	3	5	1	2	3	1	4	2	18
51	BUTLER, Natalie		3-6	0-0	3-5	3	2	5	2	9	0	2	0	1	15
	Team					4	2	6							
	Totals		33-70	7-27	15-18	15	30	45	8	88	22	9	7	13	200

 1st
 2nd
 3rd
 4th
 Total

 8
 9
 12
 12
 41

 19
 31
 22
 16
 88
 Score by periods

Off 2nd Fast T/O Chance Break 4 8 11 28 14 19 Last FG - SMU 4th-00:55, UCONN 4th-00:12. Largest lead - SMU by 1 1st-08:03, UCONN by 49 3rd-02:55. SMU led for 01:13. UCONN led for 38:01. Game was tied for 00:46. Score tied - 0 times. Lead changed - 4 times.

Official Basketball Box Score -- Game Totals -- Final Statistics Tulane vs UConn
02-27-16 1 p.m. at Gampel Pavilion (Storrs, Conn.)

Tulane 40 • 19-10, 10-7 AAC

			Total	3-Ptr		Re	boun	ds .							
ř	Player		FG-FGA	FG-FGA	FT-FTA	Off	Def	Tot	PF	TP	Α	TO	Blk	StI	Mi
	JONES, Tierra	f	2-6	0-0	0-0	1	7	8	2	4	1	2	0	1	1
	DURU, Chinwe	С	0-3	0-0	0-0	1	3	4	3	0	0	1	1	0	1
	MORGAN, Kolby	g	8-16	3-8	0-0	1	6	7	3	19	1	2	0	1	3
	VORPAHL, Leslie	g	4-11	1-6	0-0	0	3	3	0	9	5	7	0	0	3
	LATHAM, Courtnie	g	0-3	0-2	0-0	0	0	0	3	0	0	0	0	0	2
	HARDING, Shakira		0-1	0-1	0-0	0	1	1	0	0	0	2	0	0	
	CRUICKSHANK, Caylah		1-2	0-1	0-0	0	0	0	0	2	1	0	0	0	
	EMERY, Taylor		1-4	0-1	0-0	0	2	2	1	2	0	0	0	0	1
	THOMPSON, Tene		0-3	0-0	0-0	1	2	3	2	0	0	0	0	1	
	SCHULTE, Meredith		0-2	0-0	0-0	1	2	3	1	0	0	2	0	0	1
	WYATT, Harlyn		2-5	0-0	0-0	2	5	7	2	4	0	6	0	0	2
	MADZAREVIC, Ksenija		0-1	0-0	0-0	0	0	0	0	0	0	0	0	0	
	Team					- 1	1	2							
	Totals		18-57	4-19	0-0	8	32	40	17	40	8	22	1	3	20

3FG % 1st Half: 2-8 25.0% 2nd half: 2-11 18.2% FT % 1st Half: 0-0 0.0% 2nd half: 0-0 0.0%

Total

UConn 80 • 28-0, 17-0 AAC

			TOTAL	3-111			Doui								
##	Player		FG-FGA	FG-FGA	FT-FTA	Off	Def	Tot	PF	TP	Α	TO	Blk	StI	Min
03	TUCK, Morgan	f	1-6	0-1	0-0	0	6	6	0	2	1	0	0	0	22
30	STEWART, Breanna	f	6-16	2-4	6-6	4	8	12	2	20	3	2	1	2	29
02	PULIDO, Briana	g	0-3	0-2	0-0	0	0	0	0	0	0	0	0	0	6
04	JEFFERSON, Moriah	g	3-11	0-3	0-0	2	2	4	0	6	6	0	0	0	32
11	NURSE, Kia	g	2-9	0-4	2-2	1	0	1	1	6	2	1	0	4	29
12	CHONG, Saniya		0-0	0-0	0-0	0	0	0	0	0	1	0	0	1	4
15	WILLIAMS, Gabby		2-2	0-0	4-4	1	2	3	1	8	1	1	0	5	17
20	LAWLOR, Tierney		0-0	0-0	0-0	0	0	0	0	0	0	0	0	0	3
22	EKMARK, Courtney		2-3	2-3	0-0	0	0	0	0	6	0	1	0	1	8
24	COLLIER, Napheesa		2-4	0-0	0-0	1	3	4	1	4	2	0	2	2	14
33	SAMUELSON, Katie Lou		7-10	6-9	1-2	0	5	5	0	21	1	0	1	1	26
51	BUTLER, Natalie		1-2	0-0	5-6	0	3	3	0	7	1	0	1	1	10
	Team					1	2	3							
	Totals		26-66	10-26	18-20	10	31	41	5	80	18	5	5	17	200


Rebounds

FG % 1st Half: 11-37 3FG % 1st Half: 5-15 FT % 1st Half: 9-10

Officials: Wesley Dean, Jennifer Rezac, Bob Enterline Technical fouls: Tulane-None. UConn-None. Attendance: 10167

Score by periods	1st	2nd	3rd	4th	Total
Tulane	13	7	4	16	40
UConn	8	28	23	21	80

Score tied - 0 times. Lead changed - 1 time









10-TIME NATIONAL CHAMPIONS

NINE-STRAIGHT FINAL FOUR TRIPS • 17 FINAL FOURS • 43 CONFERENCE CHAMPIONSHIPS 1995, 2000, 2002, 2003, 2004, 2009, 2010, 2013, 2014, 2015 NATIONAL CHAMPIONS

Official Basketball Box Score -- Game Totals -- Final Statistics #21/20 USF vs UConn 02-29-16 7 p.m. at Storrs, Conn. (Gampel Pavilion)

#21/20 USF 59 • 21-8, 14-4 AAC

			Total	3-Ptr		Re	boun	ds							
##	Player		FG-FGA	FG-FGA	FT-FTA	Off	Def	Tot	PF	TP	Α	TO	Blk	StI	Min
12	JESPERSEN, Maria	f	2-7	0-1	0-0	1	2	3	2	4	1	2	0	1	38
20	FERREIRA, Laura	f	4-13	1-7	3-3	1	3	4	3	12	- 1	2	0	0	40
24	JENKINS, Alisia	f	2-4	0-0	4-4	2	4	6	4	8	1	2	1	2	37
10	WILLIAMS, Courtney	g	9-22	2-7	1-3	2	4	6	0	21	2	1	1	0	40
23	STRINGFIELD, Shaleth	g	5-15	2-2	2-5	1	2	3	2	14	2	0	0	0	40
45	WEBER, Katelyn		0-0	0-0	0-0	0	0	0	1	0	0	0	0	0	5
	Team					3	4	7							
	Totals		22-61	5-17	10-15	10	19	29	12	59	7	7	2	3	200
	FG % 1st Half: 9-32 28.1%	2n	d half: 13	-29 44.8	3% Gar	ne: :	22-61	36	5.1%						Deadball

3FG % 1st Half: 3-8 37.5% 2nd half: 2-9 22.2% Game: 5-17 29.4% FT % 1st Half: 4-5 80.0% 2nd half: 6-10 60.0% Game: 10-15 66.7%

UConn 79 • 29-0, 18-0

			Total	3-Ptr		Re	boun	ds .							
##	Player		FG-FGA	FG-FGA	FT-FTA	Off	Def	Tot	PF	TP	Α	TO	Blk	StI	Min
03	TUCK, Morgan	f	4-10	1-3	2-2	0	8	8	2	11	5	0	0	0	27
30	STEWART, Breanna	f	13-25	1-4	0-0	5	8	13	1	27	3	1	4	1	37
33	SAMUELSON, Katie Lou	f	4-10	1-6	0-0	0	1	1	4	9	3	0	0	0	31
04	JEFFERSON, Moriah	g	4-11	1-2	2-2	2	0	2	3	11	2	2	0	1	38
11	NURSE, Kia	g	5-8	4-7	1-2	2	2	4	2	15	0	1	0	1	35
12	CHONG, Saniya		0-0	0-0	0-0	0	0	0	0	0	0	0	0	0	1
15	WILLIAMS, Gabby		0-1	0-0	2-2	0	3	3	2	2	3	0	2	0	14
22	EKMARK, Courtney		0-0	0-0	0-0	0	0	0	0	0	0	0	0	0	2
24	COLLIER, Napheesa		0-1	0-0	2-2	3	5	8	2	2	1	2	1	0	13
51	BUTLER, Natalie		1-1	0-0	0-0	0	1	1	1	2	0	1	1	0	2
	Team					3	2	5							
	Totals		31-67	8-22	9-10	15	30	45	17	79	17	7	8	3	200
3	FG % 1st Half: 9-32 28.1% FG % 1st Half: 3-10 30.0% FT % 1st Half: 3-4 75.0%	2n	d half: 5	2-35 62.9 -12 41.1 -6 100.0	7% Gar	ne:	31-67 8-22 9-10	36	5.3% 5.4% 0.0%						Deadball tebounds 3

Officials: Denise Brooks, Cameron Inouye, Ed Sidlasky Technical fouls: #21/20 USF-None. UConn-None. Attendance: 9030

Score by periods	1st	2nd	3rd	4th	Total
#21/20 USF	19	6	14	20	59
UConn	15	9	32	23	79

Last FG - USF2 4th-00:48, UCONN 4th-01:09. Largest lead - USF2 by 6 1st-06:38, UCONN by 22 4th-01:57. USF2 led for 17:12. UCONN led for 19:43. Game was tied for 03:00.

Official Basketball Box Score – Game Totals – Final Statistics East Carolina vs UConn 03-05-16 2 p.m. at Mohegan Sun Arena, Uncasville, Conn.

East Carolina 51 • 13-19

			Total	3-Ptr		Re	boun	ds							
##	Player		FG-FGA	FG-FGA	FT-FTA	Off	Def	Tot	PF	TP	Α	TO	Blk	StI	Min
04	GRAY, DeVaughn	f	1-6	1-5	0-0	0	- 1	1	1	3	2	2	0	2	35
24	TAYLOR, I'Tiana	f	5-12	0-0	4-4	1	4	5	1	14	1	4	1	2	32
55	LARAMIE, Marina	С	4-12	1-5	0-0	1	4	5	3	9	1	2	1	5	38
02	TOURE, Khadidja	g	3-6	1-2	2-2	1	0	1	3	9	4	8	1	0	37
23	PAYNE, Jada	g	6-15	1-3	3-3	3	2	5	1	16	1	3	1	2	38
03	WOMBLE, Manesha		0-0	0-0	0-0	0	0	0	0	0	0	0	0	0	1
40	HOLSTON, Gabrielle		0-1	0-1	0-0	0	1	1	3	0	0	3	0	0	19
	Team					0	2	2				1			
	Totals		19-52	4-16	9-9	6	14	20	12	51	9	23	4	11	200
	FG % 1st Half: 9-28 32.1% 3FG % 1st Half: 2-10 20.0% FT % 1st Half: 2-2 100.0%	2n	d half: 2	-24 41. -6 33. -7 100.0	3% Gar	ne:	19-52 4-16 9-9	2	5.5% 5.0% 0.0%						Deadball Rebounds 0

UConn 92 • 30-0

						recodinas									
##	Player		FG-FGA	FG-FGA	FT-FTA	Off	Def	Tot	PF	TP	Α	TO	Blk	StI	Min
03	TUCK, Morgan	f	7-10	2-4	0-0	1	4	5	2	16	5	3	0	1	22
30	STEWART, Breanna	f	7-10	0-0	1-2	3	5	8	1	15	3	0	1	0	22
04	JEFFERSON, Moriah	g	4-7	0-0	0-0	2	- 1	3	1	8	7	2	0	4	24
11	NURSE, Kia	g	5-10	1-4	2-3	0	- 1	1	0	13	0	1	0	0	29
33	SAMUELSON, Katie Lou	g	6-10	3-6	1-1	0	- 1	1	3	16	4	1	0	1	29
02	PULIDO, Briana		0-1	0-1	0-0	0	0	0	0	0	0	0	0	0	2
12	CHONG, Saniya		0-1	0-0	0-0	0	2	2	0	0	0	1	0	1	12
15	WILLIAMS, Gabby		7-9	0-0	0-0	2	7	9	1	14	2	5	0	4	19
20	LAWLOR, Tierney		0-0	0-0	0-0	0	0	0	0	0	1	0	0	0	3
22	EKMARK, Courtney		0-0	0-0	0-0	0	2	2	0	0	0	0	0	0	9
24	COLLIER, Napheesa		3-5	0-0	0-0	0	1	1	1	6	1	0	0	1	16
51	BUTLER, Natalie		2-6	0-0	0-0	3	0	3	3	4	2	3	1	0	13
	Team					4	3	7							
	Totals		41-69	6-15	4-6	15	27	42	12	92	25	16	2	12	200
	FG % 1st Half: 23-40 57.5%	2n	d half- 18	-29 62	l% Gar	mo-	41-69	50	4%						Neadhall

50.0% 2nd half: 66.7% 2nd half:

Officials:
Technical fouls: East Carolina-None. UConn-None.
Attendance: 7033
American Athletic Conference Championship Quarterfinal No. 2

Score by periods	1st	2nd	3rd	4th	Total
East Carolina	13	9	16	13	51
UConn	32	20	22	18	92

Official Basketball Box Score – Game Totals – Final Statistics Tulane vs UConn 03-06-16 4:30 p.m. at Mohegan Sun Arena; Uncasville, Conn.

Tulane 35 • 21-11

			Total	3-Ptr		Re	boun	ds							
##	Player		FG-FGA	FG-FGA	FT-FTA	Off	Def	Tot	PF	TP	Α	TO	Blk	StI	Min
30	JONES, Tierra	f	1-3	0-0	0-0	0	2	2	1	2	0	1	0	1	23
45	DURU, Chinwe	С	0-2	0-0	0-0	0	1	1	2	0	0	0	0	0	15
03	MORGAN, Kolby	g	1-9	1-4	0-0	0	1	1	1	3	2	5	0	0	20
11	VORPAHL, Leslie	g	3-9	1-4	0-0	0	3	3	1	7	1	3	0	0	26
33	LATHAM, Courtnie	g	4-7	3-4	0-0	0	1	1	1	11	3	1	0	1	32
01	HARDING, Shakira		3-6	2-4	0-0	0	- 1	1	1	8	1	0	0	0	10
13	CRUICKSHANK, Caylah		0-1	0-1	0-0	1	1	2	0	0	1	1	0	0	11
14	EMERY, Taylor		0-1	0-0	0-0	0	0	0	0	0	1	1	0	1	15
15	THOMPSON, Tene		1-4	0-0	0-0	1	0	1	3	2	0	1	0	0	13
22	SCHULTE, Meredith		0-1	0-1	0-0	0	0	0	1	0	0	0	0	0	10
25	WYATT, Harlyn		1-3	0-0	0-0	1	2	3	1	2	0	1	0	0	18
34	MADZAREVIC, Ksenija		0-0	0-0	0-0	0	1	1	0	0	0	2	1	0	7
	Team					1	0	- 1				2			
	Totals		14-46	7-18	0-0	4	13	17	12	35	9	18	1	3	200
	FG % 1st Half: 6-25 24.0% FG % 1st Half: 2-5 40.0% FT % 1st Half: 0-0 0.0%	2n	d half: 5	-21 38. -13 38. -0 0.	5% Ga	me: me: me:	14-46 7-18 0-0	3	0.4% 3.9% 0.0%						Deadball ebound 1

UConn 82 • 31-0

			Total	3-Ptr		Re	boun	ds							
##	Player		FG-FGA	FG-FGA	FT-FTA	Off	Def	Tot	PF	TP	Α	TO	Blk	StI	Min
03	TUCK, Morgan	f	5-7	1-2	4-5	2	3	5	0	15	2	2	0	1	20
30	STEWART, Breanna	f	4-8	1-2	0-0	0	6	6	0	9	4	1	2	3	19
04	JEFFERSON, Moriah	g	1-4	0-1	0-0	0	4	4	0	2	5	1	0	1	23
11	NURSE, Kia	g	4-6	2-3	2-2	0	1	1	1	12	3	1	0	2	24
33	SAMUELSON, Katie Lou	g	6-7	3-4	2-2	0	3	3	1	17	3	0	0	1	25
02	PULIDO, Briana		0-0	0-0	0-0	0	0	0	0	0	0	0	0	0	2
12	CHONG, Saniya		2-4	1-3	0-0	0	2	2	0	5	1	0	0	0	18
15	WILLIAMS, Gabby		4-6	0-0	0-0	3	2	5	1	8	2	1	0	3	20
20	LAWLOR, Tierney		0-0	0-0	0-0	0	0	0	0	0	1	0	0	0	4
22	EKMARK, Courtney		0-5	0-2	0-0	2	0	2	0	0	0	3	0	0	12
24	COLLIER, Napheesa		3-7	0-1	1-1	1	2	3	1	7	1	1	1	3	18
51	BUTLER, Natalie		3-4	0-0	1-4	5	4	9	0	7	0	0	0	1	15
	Team					1	0	1							
	Totals		32-58	8-18	10-14	14	27	41	4	82	22	10	3	15	200
	FO 0/ 4-4 H-16 40 00 /F F0/	2			201		22 50		- 201						

Officials: Bryan Brunette, Karen Preato, Pualani Spurlock Technical fouls: Tulane-None. UConn-None.

Attendance: American Athletic Conference Championship Semifinal

Score by periods	1st	2nd	3rd	4th	Total
Tulane	5	9	8	13	35
UConn	28	22	22	10	82
Last FG - TLN 4th-00:03, UCONN 4th-00 Largest lead - TLN None, UCONN by 53 TLN led for 00:00. UCONN led for 39:07	4th-01:		ed for 0	0:53.	

Points	Paint	T/O	Chance	Break	Bench
TLN	10	6	2	0	12
UCONN	40	24	14	9	27
			0 times. ed - 0 time	s.	

Official Basketball Box Score – Game Totals – Final Statistics #20/20 USF vs UConn 03-07-16 7 p.m. at Mohegan Sun Arena; Uncasville, Conn.

#20/20 USF 51 • 23-9

			Total	3-Ptr		Re	boun	ds							
##	Player		FG-FGA	FG-FGA	FT-FTA	Off	Def	Tot	PF	TP	Α	TO	Blk	StI	Min
20	FERREIRA, Laura	f	5-8	2-3	0-0	2	3	5	3	12	2	1	0	0	31
24	JENKINS, Alisia	f	5-7	2-3	0-0	0	2	2	0	12	1	4	0	3	40
10	WILLIAMS, Courtney	g	7-18	2-4	0-1	3	2	5	1	16	2	4	1	1	40
11	PUJOL, Ariadna	g	0-2	0-0	0-0	0	2	2	3	0	0	0	1	0	13
23	STRINGFIELD, Shaleth	g	3-14	0-2	0-0	1	5	6	1	6	5	3	1	1	40
12	JESPERSEN, Maria		1-2	0-1	0-0	1	0	1	0	2	0	0	0	0	12
33	LAKSA, Kitija		1-7	1-2	0-0	0	0	0	0	3	1	1	0	1	24
	Team					3	4	7				5			
	Totals		22-58	7-15	0-1	10	18	28	8	51	11	18	3	6	200
31	FG % 1st Half: 10-26 38.5% FG % 1st Half: 4-8 50.0%	2n	d half: 3	-32 37.5 -7 42.9	9% Gar	ne: ne:	22-58 7-15	46	7.9% 5.7%						Deadball ebounds

UConn 77 • 32-0

			Total	3-Ptr	Rebounds										
##	Player		FG-FGA	FG-FGA	FT-FTA	Off	Def	Tot	PF	TP	Α	TO	Blk	StI	Min
03	TUCK, Morgan	f	5-8	1-3	0-0	2	5	7	1	11	5	3	0	2	34
30	STEWART, Breanna	f	10-16	1-3	1-2	0	3	3	0	22	3	2	7	1	35
04	JEFFERSON, Moriah	g	5-10	2-4	0-0	1	3	4	1	12	4	1	0	2	34
11	NURSE, Kia	g	4-7	1-1	0-0	0	0	0	2	9	1	1	0	0	27
33	SAMUELSON, Katie Lou	g	5-11	3-6	0-0	0	7	7	2	13	2	3	0	2	34
02	PULIDO, Briana		0-0	0-0	0-0	0	0	0	0	0	0	0	0	0	1
12	CHONG, Saniya		0-0	0-0	0-0	0	2	2	0	0	0	0	0	0	3
15	WILLIAMS, Gabby		3-3	0-0	0-0	3	2	5	0	6	1	1	0	0	18
20	LAWLOR, Tierney		0-0	0-0	0-0	0	0	0	0	0	0	0	0	0	1
22	EKMARK, Courtney		0-0	0-0	0-0	0	0	0	0	0	1	0	0	1	3
24	COLLIER, Napheesa		2-3	0-0	0-0	0	1	1	1	4	0	0	0	0	7
51	BUTLER, Natalie		0-0	0-0	0-0	1	0	1	1	0	0	1	0	0	3
	Team					0	0	0							
	Totals		34-58	8-17	1-2	7	23	30	8	77	17	12	7	8	200

FG % 1st Half: 16-31 3FG % 1st Half: 3-10 FT % 1st Half: 1-2 Officials: Denise Brooks, Joe Vaszily, Maj Forsberg Technical fouls: #20/20 USF-None. UConn-None. Attendance: 7073 American Athletic Conference Championship Game

 1st
 2nd
 3rd
 4th
 Total

 14
 10
 16
 11
 51

 13
 23
 23
 18
 77
 Score by periods

Last FG - USF3 4th-01:38, UCONN 4th-01:16. Largest lead - USF3 by 5 1st-07:12, UCONN by 28 4th-06:54. USF3 led for 11:21. UCONN led for 26:18. Game was tied for 01:51









10-TIME NATIONAL CHAMPIONS

NINE-STRAIGHT FINAL FOUR TRIPS • 17 FINAL FOURS • 43 CONFERENCE CHAMPIONSHIPS 1995, 2000, 2002, 2003, 2004, 2009, 2010, 2013, 2014, 2015 NATIONAL CHAMPIONS

Official Basketball Box Score - Game Totals - Final Statistics Robert Morris vs UConn 03-19-16-11 a m. at Gampel Payllion (Storrs Conn ilion (Storrs, Conn.)

	03-19-16	11 a.m.	at Gampei Pavii
Robert Morris 49 • 20	0-13		
		Total	2 Dtr

			Total	3-Ptr		Re	boun	ds							
##	Player		FG-FGA	FG-FGA	FT-FTA		Def	Tot	PF	TP	A	то	Blk	StI	Min
22	SMITH, Megan	f	1-2	0-0	0-0	0	1	1	4	2	0	2	0	0	18
21	MULRAIN, Mikalah	С	2-3	0-0	2-2	1	- 1	2	2	6	0	2	1	1	24
04	STAMOLAMPROU, A Niki	g	4-14	3-10	0-0	0	3	3	2	11	2	9	0	2	36
12	MATALY, Lou	g	2-7	2-4	0-0	0	- 1	1	2	6	1	3	0	0	26
14	RAVELLI, Ashley	g	3-6	2-3	0-0	0	2	2	1	8	5	2	0	2	32
00	DASHIELL, Shakema		1-1	1-1	0-0	0	0	0	0	3	1	0	0	0	4
01	JONES, Jocelynne		3-7	0-0	0-2	2	3	5	4	6	1	4	1	0	22
02	ADAMS, Nia		0-0	0-0	0-0	0	0	0	1	0	0	1	0	0	5
10	NAVARRO, Rebeca		1-2	1-2	0-0	0	0	0	2	3	0	1	0	0	13
11	BROWN, Janee		0-1	0-0	0-0	0	0	0	0	0	0	2	0	0	4
20	WORMACK, Leah		1-4	0-0	2-2	1	1	2	2	4	0	2	0	0	15
41	JACKSON, Randi		0-0	0-0	0-0	0	0	0	0	0	0	0	0	0	1
	Team					3	4	7				1			
	Totals		18-47	9-20	4-6	7	16	23	20	49	10	29	2	5	200

UConn 101 • 33-0

			lotai	3-Ptr		. ĸe	boun	os .							
##	Player		FG-FGA	FG-FGA	FT-FTA	Off	Def	Tot	PF	TP	Α	TO	Blk	StI	Min
03	TUCK, Morgan	f	3-8	1-3	6-7	2	6	8	0	13	2	1	0	2	20
30	STEWART, Breanna	f	5-7	1-3	7-8	2	3	5	2	18	4	0	3	8	20
33	SAMUELSON, Katie Lou	f	7-10	3-4	5-5	2	3	5	1	22	1	2	0	2	25
04	JEFFERSON, Moriah	g	6-9	2-3	0-0	0	0	0	0	14	5	1	0	2	23
11	NURSE, Kia	g	5-7	2-2	2-2	0	0	0	0	14	6	0	0	4	27
02	PULIDO, Briana		0-0	0-0	0-0	0	1	1	0	0	0	0	0	0	3
12	CHONG, Saniya		1-3	0-1	0-0	0	- 1	1	1	2	0	4	0	0	12
15	WILLIAMS, Gabby		0-1	0-0	2-2	0	5	5	0	2	0	0	0	1	22
20	LAWLOR, Tierney		0-0	0-0	0-0	0	0	0	0	0	0	1	0	0	3
22	EKMARK, Courtney		0-1	0-0	0-0	0	0	0	1	0	1	2	0	2	13
24	COLLIER, Napheesa		6-11	1-2	1-1	5	4	9	2	14	1	0	1	0	21
51	BUTLER, Natalie		0-2	0-0	2-2	0	0	0	2	2	0	1	1	0	11
	Team					0	0	0							
	Totals		33-59	10-18	25-27	11	23	34	9	101	20	12	5	21	200
3	FG % 1st Half: 19-33 57.6% FG % 1st Half: 6-11 54.5% FT % 1st Half: 20-22 90.9%	2n	d half: 4	-26 53.8 -7 57.1	1% Gar	ne:	33-59 10-18 25-27	55	5.9% 5.6% 2.6%						Deadball Rebounds 1

Officials: Dennis DeMayo, Tom Danaher, D'Lynn Schertz Technical fouls: Robert Morris-None. UConn-None. Attendance: 4784

Score by periods	1st	2nd	3rd	4th	Total
Robert Morris	4	11	9	25	49
UConn	41	23	21	16	101

RODERT MOTTIS	4		9	20	4
UConn	41	23	21	16	10

Last FG - RMU 4th-00:23, UCONN 4th-03:39.

Official Basketball Box Score Game Totals Final Statistics
Duquesne vs UConn
03-21-16 9 p.m. at Gampel Pavilion (Storrs, Conn.)

Duquesne 51 • 28-6

			lotai	3-Ptr		Re	boun	as							
##	Player		FG-FGA	FG-FGA	FT-FTA	Off	Def	Tot	PF	TP	Α	TO	Blk	StI	Min
15	SZAMOSI, Amadea	f	1-11	0-4	0-2	3	2	5	2	2	0	0	0	1	37
42	LASS, Kadri-Ann	f	4-11	2-3	0-0	1	3	4	2	10	0	2	0	0	33
02	WORKMAN, Deva'Nyar	g	7-22	0-5	3-3	4	2	6	1	17	3	2	1	1	36
32	ROBINSON, April	g	5-12	5-12	1-1	2	4	6	3	16	4	4	0	0	38
45	GRONAS, Emilie	g	1-3	1-2	0-0	0	3	3	2	3	1	1	0	1	24
04	OMOGROSSO, Chassidy		0-2	0-1	0-0	0	2	2	0	0	0	2	0	1	16
13	VOJINOVIC, Julijana		0-1	0-1	0-0	0	0	0	0	0	0	1	0	0	3
14	KUTTOR, Eniko		1-1	1-1	0-0	0	0	0	0	3	0	0	0	0	2
21	WASKOWIAK, Erin		0-0	0-0	0-0	0	0	0	1	0	0	0	0	0	. 1
22	RICHARDSON, Conor		0-0	0-0	0-0	0	0	0	1	0	0	0	0	0	2
54	STAFFILENO, Angela		0-2	0-1	0-0	0	0	0	2	0	0	0	0	0	5
55	THOMAS, Brianna		0-0	0-0	0-0	1	0	1	0	0	0	0	0	0	3
	Team					2	2	4				2			
	Totals		19-65	9-30	4-6	13	18	31	14	51	8	14	1	4	200

UConn 97 • 34-0

			Total	3-PII		. Re	boun	us .							
##	Player		FG-FGA	FG-FGA	FT-FTA	Off	Def	Tot	PF	TP	Α	TO	Blk	StI	Min
03	TUCK, Morgan	f	9-17	1-4	1-1	5	4	9	2	20	7	1	1	1	35
80	STEWART, Breanna	f	8-17	1-3	4-5	5	11	16	2	21	2	4	5	0	34
3	SAMUELSON, Katie Lou	f	1-5	1-4	0-0	0	1	1	0	3	1	2	0	0	22
4	JEFFERSON, Moriah	g	7-10	6-8	0-0	1	3	4	0	20	7	0	0	3	34
1	NURSE, Kia	g	2-5	0-1	3-5	0	3	3	2	7	0	1	0	0	28
12	PULIDO, Briana		0-0	0-0	0-0	0	1	1	0	0	0	0	0	0	3
12	CHONG, Saniya		3-4	1-1	1-1	0	0	0	0	8	0	0	0	1	6
15	WILLIAMS, Gabby		3-5	0-0	0-0	4	1	5	1	6	0	1	0	1	14
20	LAWLOR, Tierney		0-0	0-0	0-0	0	0	0	0	0	0	0	0	0	3
22	EKMARK, Courtney		0-1	0-1	0-0	0	0	0	0	0	0	0	0	0	4
24	COLLIER, Napheesa		4-8	0-0	3-4	2	3	5	2	11	1	0	1	1	13
51	BUTLER, Natalie		0-0	0-0	1-2	0	0	0	0	1	0	0	0	0	4
	Team					2	5	7							
	Totals		37-72	10-22	13-18	19	32	51	9	97	18	9	7	7	200
		_													

FG % 1st Half: 16-39 41.0% 2nd half: 21-33 63.6% 3FG % 1st Half: 5-14 35.7% 2nd half: 5-8 62.5% FT % 1st Half: 5-7 71.4% 2nd half: 8-11 72.7%

Officials: Cynthia Brooks, Dennis DeMayo, Darren Krzesnik Technical fouls: Duquesne-None. UConn-None. Attendance: 6316 2016 NCAA Second Round

Score by periods
Duquesne
UConn
 1st
 2nd
 3rd
 4th
 Total

 14
 7
 12
 18
 51

 20
 22
 27
 28
 97

Last FG - DUQ 4th-01:14, UCONN 4th-00:22. Largest lead - DUQ by 3 1st-08:32, UCONN by 46 4th-00:22. DUQ led for 01:44. UCONN led for 36:51. Game was tied for 01:19.

Score tied - 1 time. Lead changed - 4 times

Official Basketball Box Score – Game Totals – Final Statistics #16/15 Mississippi State vs UConn 03-26-16 11:30 AM at Webster Bank Arena – Bridgeport, Conn.

#16/15 Mississippi State 38 • 28-8

			Total	3-Ptr		Re	boun	ds .							
##	Player		FG-FGA	FG-FGA	FT-FTA	Off	Def	Tot	PF	TP	Α	TO	Blk	StI	Min
13	Chapel, Ketara	f	0-1	0-0	0-0	0	1	1	1	0	0	2	0	0	11
45	Okorie, Chinwe	С	0-5	0-0	0-0	1	1	2	3	0	1	1	0	1	17
00	Dillingham, D.	g	2-6	0-1	0-0	2	3	5	2	4	2	1	0	2	37
02	William, Morgan	g	1-8	0-3	0-0	0	2	2	2	2	0	3	0	0	29
35	Vivians, Victoria	g	3-15	0-3	0-0	2	1	3	3	6	1	2	0	0	27
01	Schaefer, Blair		1-1	0-0	0-0	0	0	0	1	2	0	0	0	0	11
03	Richardson, Breanna		2-8	0-1	2-4	1	2	3	0	6	2	4	0	0	21
05	Williams, Sherise		1-1	0-0	0-2	2	1	3	2	2	0	0	0	0	6
10	Holmes, Jazzmun		0-2	0-1	0-0	0	0	0	0	0	3	0	0	1	11
15	McCowan, Teaira		5-6	0-0	0-1	2	2	4	4	10	1	3	0	1	18
23	Nevitt, Kayla		0-0	0-0	0-0	0	0	0	0	0	0	0	0	0	2
44	Salter, LaKaris		3-10	0-5	0-0	2	2	4	1	6	0	0	0	1	10
	Team					2	0	2				2			
	Totals		18-63	0-14	2-7	14	15	29	19	38	10	18	0	6	200
	FG % 1st Half: 6-29 20.7% 3FG % 1st Half: 0-5 0.0% FT % 1st Half: 0-0 0.0%	2n	d half: 0	-34 35.3 -9 0.0 -7 28.6	0% Gai	me: me: me:	18-63 0-14 2-7	-	3.6% 0.0% 3.6%						Deadball Rebounds 2

UConn 98 • 35-0

			Total	3-Ptr		Re	boun	ds .							
##	Player		FG-FGA	FG-FGA	FT-FTA	Off	Def	Tot	PF	TP	Α	TO	Blk	StI	Min
03	TUCK, Morgan	f	7-10	1-3	4-4	2	4	6	1	19	4	2	0	3	28
30	STEWART, Breanna	f	8-10	2-2	4-4	3	11	14	0	22	3	1	5	1	25
33	SAMUELSON, Katie Lou	f	9-14	2-6	1-2	0	3	3	2	21	3	0	0	0	28
04	JEFFERSON, Moriah	g	2-5	1-1	2-2	0	1	1	2	7	4	2	0	4	23
11	NURSE, Kia	g	3-5	0-1	0-0	0	3	3	2	6	5	1	0	0	26
02	PULIDO, Briana		0-0	0-0	1-2	0	0	0	0	1	1	0	1	0	3
12	CHONG, Saniya		1-1	0-0	1-2	0	1	1	0	3	1	2	0	1	10
15	WILLIAMS, Gabby		3-5	0-0	1-2	1	1	2	1	7	2	1	0	3	17
20	LAWLOR, Tierney		0-0	0-0	0-0	0	0	0	0	0	0	0	0	0	3
22	EKMARK, Courtney		1-1	0-0	0-0	0	0	0	0	2	1	1	0	0	9
24	COLLIER, Napheesa		1-4	0-1	2-2	0	1	1	2	4	1	0	1	0	14
51	BUTLER, Natalie		2-4	0-0	2-4	3	5	8	2	6	1	0	2	0	14
	Team					1	4	5							
	Totals		37-59	6-14	18-24	10	34	44	12	98	26	10	9	12	200
	FG % 1st Half: 24-37 64.9% FG % 1st Half: 4-9 44.4%			-22 59.1 -5 40.0		me: me:	37-59 6-14		2.7% 2. 9 %						Deadball Rebounds
	FT % 1st Half: 9-9 100.0%	2n	d half: 9	-15 60.0	0% Gai	me:	18-24	7	5.0%						3

Officials: Joe Vaszily, Amy Bonner, Bryan Enterline, Maggie Tieman Technical fouts: #16/15 Mississippi State-None. UConn-None. Attendance: 8898
2016 NCAA Women's Basketball Bridgeport Regional

Score by periods	1st	2nd	3rd	4th	Total
#16/15 Mississippi State	4	8	8	18	38
UConn	32	29	23	14	98

Last FG - MS 4th-00:02, UCONN 4th-00:24. Largest lead - MS None, UCONN by 68 4th-07:02. MS led for 00:00. UCONN led for 39:37. Game was tied for 00:23.

-2	1	1	2	1	7	2	1	0	3	17
-0	0	0	0	0	0	0	0	0	0	3
-0	0	0	0	0	2	1	1	0	0	9
-2	0	1	1	2	4	1	0	1	0	14
4	3	5	8	2	6	1	0	2	0	14
	1	4	5							
-24	10	34	44	12	98	26	10	9	12	200
Gar		37-59 6-14		2.7% 2. 9 %						Deadball Rebounds
Gar		18-24		5.0%						3

In Paint 26 54

Off 2nd Fast T/O Chance Break 4 11 2 24 15 14

Score tied - 0 times. Lead changed - 0 times

Score tied - 0 times. Lead changed - 0 times.

Official Basketball Box Score -- Game Totals -- Final Statistics #7/7 Texas vs UConn 03/28/16 7:00 PM at Webster Bank Arena – Bridgeport, Conn.

#7/7 Texas 65 • 31-5

			Total	3-Ptr		Re	boun	ds							
dt s	Player		FG-FGA	FG-FGA	FT-FTA	Off	Def	Tot	PF	TP	Α	TO	Blk	StI	Min
01	Davenport, Empress	f	1-5	1-4	2-2	2	4	6	4	5	2	3	0	0	25
34	Boyette, Imani	С	2-6	0-1	0-0	2	4	6	3	4	1	6	1	0	24
02	Rodrigo, Celina	g	1-5	0-4	0-0	0	2	2	1	2	7	1	0	3	33
11	McCarty, Brooke	g	5-12	4-10	1-2	1	3	4	2	15	0	0	0	0	40
24	Atkins, Ariel	g	8-13	3-4	0-0	1	1	2	4	19	2	1	0	3	33
05	Hosey, Jordan		0-0	0-0	0-0	1	0	1	1	0	1	0	0	1	4
10	Higgs, Lashann		9-19	0-2	1-2	3	1	4	1	19	0	1	0	2	19
20	Taylor, Brianna		0-2	0-0	1-2	1	0	1	2	1	0	0	0	0	6
40	Lang, Kelsey		0-2	0-0	0-0	3	1	4	1	0	0	1	1	1	16
	Team					2	2	4				1			
	Totals		26-64	8-25	5-8	16	18	34	19	65	13	14	2	10	200
	FG % 1st Half: 12-32 37.5% 3FG % 1st Half: 3-9 33.3% FT % 1st Half: 4-6 66.7%	2n	d half: 5	-32 43.8 -16 31.3 -2 50.0	3% Gai	ne: ne: ne:	26-64 8-25 5-8	3.	0.6% 2.0% 2.5%						Deadball ebounds 2

UConn 86 • 36-0

			Total	3-Ptr		Re	boun	ds							
##	Player		FG-FGA	FG-FGA	FT-FTA	Off	Def	Tot	PF	TP	Α	TO	Blk	StI	Min
03	TUCK, Morgan	f	9-14	3-4	1-1	0	3	3	2	22	6	3	0	0	32
30	STEWART, Breanna	f	8-15	2-5	3-4	4	9	13	0	21	5	5	3	3	38
33	SAMUELSON, Katie Lou	f	3-6	3-6	0-0	0	6	6	1	9	0	2	1	0	32
04	JEFFERSON, Moriah	g	4-10	3-5	0-0	0	1	1	2	11	9	2	1	1	38
11	NURSE, Kia	g	2-5	1-1	6-6	0	0	0	0	11	2	0	0	0	38
12	CHONG, Saniya		0-0	0-0	0-0	0	0	0	0	0	0	0	0	0	2
15	WILLIAMS, Gabby		1-1	0-0	1-2	0	0	0	3	3	1	0	0	0	6
24	COLLIER, Napheesa		4-4	0-0	1-1	1	3	4	0	9	1	0	0	0	12
51	BUTLER, Natalie		0-0	0-0	0-0	0	0	0	0	0	0	0	0	0	2
	Team					1	1	2				1			
	Totals		31-55	12-21	12-14	6	23	29	8	86	24	13	5	4	200
3	FG % 1st Half: 17-28 60.7% FG % 1st Half: 7-12 58.3% FT % 1st Half: 5-7 71.4%	2n	d half: 5	-27 51.9 -9 55.6 -7 100.0	5% Gar	ne:	31-55 12-21 12-14	5	5.4% 7.1% 5.7%						Deadball tebounds 2

Officials: Mark Zentz, Maj Forsberg, Ed Sidlasky Technical fouls: #7/7 Texas-None. UConn-None. Attendance: 9008

 1st
 2nd
 3rd
 4th
 Total

 17
 14
 16
 18
 65

 22
 24
 20
 20
 86

Last FG - UT 4th-00:19, UCONN 4th-01:58. Largest lead - UT None, UCONN by 23 4th-00:36. UT led for 00:00. UCONN led for 38:40. Game was tied for 00:51.





10-TIME NATIONAL CHAMPIONS

NINE-STRAIGHT FINAL FOUR TRIPS • 17 FINAL FOURS • 43 CONFERENCE CHAMPIONSHIPS 1995, 2000, 2002, 2003, 2004, 2009, 2010, 2013, 2014, 2015 NATIONAL CHAMPIONS

Official Basketball Box Score – Game Totals – Final Statistics #6/6 Oregon State vs UConn 04/03/16 6:08pm EDT at Bankers Life Fieldhouse-Indianapolis, IN

#6/6 Oregon State 51 • 32-5

			Total	3-Ptr		Re	boun	ds							
##	Player		FG-FGA	FG-FGA	FT-FTA	Off	Def	Tot	PF	TP	Α	TO	Blk	StI	Min
11	Hanson, Gabriella	*	2-7	1-3	0-0	0	- 1	1	2	5	- 1	2	0	1	32
15	Weisner, Jamie	*	4-15	1-5	0-0	1	3	4	4	9	1	3	0	2	34
24	Wiese, Sydney	*	3-8	1-6	6-6	0	5	5	3	13	0	3	0	2	39
32	Hunter, Deven	*	1-4	0-1	1-1	0	1	1	3	3	2	4	0	0	23
44	Hamblin, Ruth	*	4-11	0-0	2-2	5	6	11	1	10	0	1	6	0	34
05	Siegner, Samantha		1-4	0-1	0-0	0	0	0	1	2	3	2	0	0	18
10	McWilliams, Katie		3-3	3-3	0-0	0	0	0	0	9	1	1	0	0	11
12	Orum, Kolbie		0-0	0-0	0-0	0	0	0	0	0	0	0	0	0	0+
21	Gulich, Marie		0-2	0-0	0-0	2	0	2	1	0	0	1	0	0	9
25	Kalmer, Taylor		0-0	0-0	0-0	0	0	0	0	0	0	0	0	0	0+
	Team					4	3	7				1			
	Totals		18-54	6-19	9-9	12	19	31	15	51	8	18	6	5	200
		_						_							

			lotal	3-Ptr		. Re	boun	ds .							
##	Player		FG-FGA	FG-FGA	FT-FTA	Off	Def	Tot	PF	TP	Α	TO	Blk	StI	Min
03	TUCK, Morgan	*	8-13	4-8	1-1	0	3	3	0	21	3	2	0	0	34
04	JEFFERSON, Moriah	*	5-6	0-1	0-0	1	2	3	1	10	7	5	1	1	38
11	NURSE, Kia	*	3-6	2-2	1-2	1	1	2	1	9	5	1	0	0	31
30	STEWART, Breanna	*	7-10	2-2	0-0	1	7	8	3	16	2	0	1	2	35
33	SAMUELSON, Katie Lou	*	3-7	1-2	0-0	1	2	3	1	7	2	0	0	1	17
02	PULIDO, Briana		0-0	0-0	0-0	0	0	0	0	0	0	0	0	0	1
12	CHONG, Saniya		0-0	0-0	0-0	0	0	0	0	0	0	0	0	0	4
15	WILLIAMS, Gabby		4-8	0-0	0-0	2	3	5	2	8	0	0	0	2	15
20	LAWLOR, Tierney		0-0	0-0	0-0	0	0	0	0	0	0	0	0	0	1
22	EKMARK, Courtney		0-0	0-0	0-0	0	0	0	0	0	0	1	0	0	2
24	COLLIER, Napheesa		3-6	0-2	0-0	1	1	2	2	6	0	1	2	2	14
51	BUTLER, Natalie		1-4	0-0	1-2	0	2	2	3	3	0	0	1	0	8
	Team					2	3	5							
	Totals		34-60	9-17	3-5	9	24	33	13	80	19	10	5	8	200
EC % 1et Half - 20 24 - 59 9% - 2nd half - 14 26 - 52 9% - Camo: 24 60 - 56 7%													Doadball		

FG % 1st Half: 20-34 58.8% 2nd half: 14-26 53.8% Game: 34-60 56.7% 3156 % 1st Half: 5-11 45.5% 2nd half: 4-6 66.7% Game: 9-17 52.9% FT % 1st Half: 2-3 66.7% 2nd half: 1-2 50.0% Game: 3-5 60.0%

Officials: Brenda Pantoja, Joe Vaszily & Felicia Grinter Technical fouls: #6/6 Oregon State-None. UConn-None. Attendance: 15227

Score by periods	1st	2nd	3rd	4th	Total
#6/6 Oregon State	17	9	15	10	51
UConn	26	21	17	16	80

Score tied - 0 times. Lead changed - 0 times.

Last FG - ORST 4th-01:15, UCONN 4th-04:40. Largest lead - ORST None, UCONN by 34 4th-01:42. ORST led for 00:00. UCONN led for 39:21. Game was tied for 00:39.









10-TRIME NATRONAL GRAMPRONS

EIGHT-STRAIGHT FINAL FOUR TRIPS • 16 FINAL FOURS • 40 CONFERENCE CHAMPIONSHIPS 1995, 2000, 2002, 2003, 2004, 2009, 2010, 2013, 2014, 2015 NATIONAL CHAMPIONS



Moriak FFERSO 5-7 • SENIOR GUARD • #4

AT FIRST GLANCE

A member of the 2013 Big East All-Rookie Team, Jefferson has put together progressively finer seasons over the last two years ... Has dished-out 396 assists over the last two season, which is the second-highest assists total over a two-year span in school history. Sue Bird recorded 400 assists from 2000-02 ... Her 195 helpers in 2013-14 is the fifth-highest single-season mark in school history while her 191 helpers in 2014-15 is the sixth-best single-season total ... Jefferson has also shown great proclivity for taking care of the ball and was fifth nationally with an assist-to-turnover ratio of 3.1-1 during the 2014-15 season ... The Glenn Heights, Texas native led the team with 100 steals during her junior season and became only the second Husky all-time to record back-to-back years with at least 100 steals, joining Nykesha Sales and Rita Williams ... Her 258 career thefts rank eighth in UConn history ... Joined Sue Bird (2000, 2001, 2002) Diana Taurasi (2003, 2004) and Renee Montgomery (2009) in 2015 as Huskies to be honored with the Nancy Lieberman Award, which honors the nation's top point guard. Jefferson was a finalist for the award in 2014 ... Earned a spot on the Women's Basketball Coaches and United States Basketball Writers Association All-America Teams while also earning mention as an Associated Press Second Team

selection ... Jefferson's 191 assists during the 2014-15 season were the most by a UConn junior.

2015-16 SEASON

- er in career assists (654) and second all-time in career steals (352) with at least 20 points in UConn's 97-51 win over Dunnesne in the NCAA Second Round (Mar. 21) that she only Huskies to Jaily 600 career assists and 300 career steals on Feb. 27 against Tullane International Control of the Steal of the

2014-15 SEASON

• Was one of three Huskies with at least 16 points in UConn's 70-54 win over St. John's (Jan. 4).
• Tallied her second career 20-plus point game (21) against Tulsa on Jan. 7.
• Became only the second Husky all-time to record back-to-back years with at least 100 steals

2013-14 SEASON

Posted a league-best 57.5 field goal percentage.
Led the Huskies in assists during a team-high 18 games.

2012-13 SEASON

• 2012-13 Double Figure Performances: Eight 2015-16 Game-by-Game

#04 JEFFERSON, Moriah

CAREER HIGHLIGHTS • 2016 Nancy Lieberman Award
• 2016 WBCA All-American • 2016 USRWA All-American
2016 Senior CLASS Award First Team All-American 2016 WBCA Defensive Player of the Year
2016 AP All-America First Team 2016 NCAA Bridgeport Region All-Tournament Team 2015 -16 Conference All-Tournament Team
2015-16 Conference All-Tournament Team 2015-16 Conference Defensive Player of the Year 2015-16 All-Conference First Team
• 2015 Nancy Lieberman Award Winner • 2014-15 WBCA/USWBA First Team All-American
2014-15 All-Conference First Team 2014-15 Conference All-Iournament Team 2014-15 Conference All-Iournament Team
2013-14 All-American Conference First Team 2012-13 BIG EAST All-Freshman Team

2015-10 Game-by	Gaine	'		1					1										
				Tota	I	3-Poin	ters	Free th	rows	F	Rebou	nds							
Opponent	Date	gs	min	fg-fga	pct	3fg-fga	pct	ft-fta	pct	off	def	tot	avg	pf		t/o	blk		pts avg
at Ohio State	11/16/	*	37	10-15	.66	1-3	.33	0-0	.00	1	2	3	3.0	2	4	4	0	2	21 21.0
KANSAS STATE	11-23-	*	26	7-9	.77	0-2	.00	0-1	.00	2	2	4	3.5	0	7	1	0	2	14 17.5
NEBRASKA	11-28-	*	26	3-5	.60	1-2	.50	0-0	.00	0	2	2	3.0	1	5	2	0	2	7 14.0
at Chattanooga	11/30/	*	25	5-5	1.00	1-1	1.00	4-4	1.00	0	1	1	2.5	0	4	6	0	4	15 14.3
at DePaul	12/2/1	*	38	4-8	.50	1-4	.25	0-0	.00	0	2	2	2.4	3	9	3	0	4	9 13.2
NOTRE DAME	12-05-	*	40	6-12	.50	2-5	.40	0-0	.00	1	3	4	2.7	3	6	4	0	3	14 13.3
at Colgate	12-09-	*	30	2-5	.40	1-4	.25	1-2	.50	1	3	4	2.9	4	7	2	0	1	6 12.3
vs Florida State	12-11-	*	38	7-12	.58	1-2	.50	0-0	.00	0	2	2	2.8	2	4	3	0	4	15 12.6
LSU	12-21-	*	33	5-14	.35	3-7	.42	4-5	.80	2	2	4	2.9	1	7	2	0	4	17 13.1
vs MARYLAND	12/28/	*	40	5-11	.45	1-5	.20	6-6	1.00	1	2	3	2.9	3	6	3	0	1	17 13.5
at Cincinnati	12/30/	*	26	4-10	.40	2-5	.40	0-0	.00	0	1	1	2.7	0	8	1	0	3	10 13.2
at Houston	01/08/	*	30	5-11	.45	2-6	.33	1-1	1.00	0	1	1	2.6	1	2	2	1	2	13 13.2
at #22/18 USF	01/10/	*	39	3-10	.30	2-6	.33	0-0	.00	0	2	2	2.5	2	6	2	0	2	8 12.8
at Memphis	1/13/1	*	26	7-8	.87	3-4	.75	4-4	1.00	3	1	4	2.6	2	3	0	0	2	21 13.4
TEMPLE	01-16-	*	23	5-8	.62	1-2	.50	0-0	.00	0	1	1	2.5	0	5	1	0	2	11 13.2
UCF	01-20-	*	21	5-6	.83	0-0	.00	0-0	.00	2	1	3	2.6	0	5	0	0	2	10 13.0
at SMU	01/23/	*	32	8-11	.72	3-4	.75	0-0	.00	0	2	2	2.5	2	6	4	0	6	19 13.4
at Tulsa	01-27-	*	29	6-9	.66	2-3	.66	0-0	.00	0	3	3	2.6	1	3	2	1	3	14 13.4
MEMPHIS	01-30-	*	31	5-8	.62	1-4	.25	0-0	.00	1	1	2	2.5	0	7	1	0	2	11 13.3
at Tulane	2/3/16	*	29	7-11	.63	1-3	.33	1-1	1.00	0	5	5	2.7	1	6	1	0	6	16 13.4
ECU	02-06-	*	29	7-9	.77	2-4	.50	0-0	.00	0	1	1	2.6	0	8	3	0	3	16 13.5
at #2/2 South Carolina	02/08/	*	40	4-9	.44	1-3	.33	3-4	.75	1	2	3	2.6	4	6	2	0	2	12 13.5
at Temple	02/14/	*	38	10-15	.66	2-4	.50	3-3	1.00	0	1	1	2.5	0	8	2	2	8	25 14.0
CINCINNATI	02-17-		23	4-7	.57	1-2	.50	2-2	1.00	0	1	1	2.5	0	3	1	2	1	11 13.8
at ECU	02/20/	*	26	3-6	.50	1-1	1.00	2-2	1.00	0	2	2	2.4	3	5	2	0	3	9 13.6
SMU	02-24-	*	25	2-6	.33	0-3	.00	6-6	1.00	0	4	4	2.5	0	3	1	0	1	10 13.5
TULANE	02-27-	*	32	3-11	.27	0-3	.00	0-0	.00	2	2	4	2.6	0	6	0	0	0	6 13.2
USF	02-29-	*	38	4-11	.36	1-2	.50	2-2	1.00	2	0	2	2.5	3	2	2	0	1	11 13.1
vs ECU	3/5/16	*	24	4-7	.57	0-0	.00	0-0	.00	2	1	3	2.6	1	7	2	0	4	8 13.0
vs Tulane	3/6/16	*	23	1-4	.25	0-1	.00	0-0	.00	0	4	4	2.6	0	5	1	0	1	2 12.6
vs USF	3/7/16	*	34	5-10	.50	2-4	.50	0-0	.00	1	3	4	2.6	1	4	1	0	2	12 12.6
RMU	03-19-	*	23	6-9	.66	2-3	.66	0-0	.00	0	0	0	2.6	0	5	1	0	2	14 12.6
DUQUESNE	03-21-	*	34	7-10	.70	6-8	.75	0-0	.00	1	3	4	2.6	0	7	0	0	3	20 12.8
vs Mississippi State	03/26/	*	23	2-5	.40	1-1	1.00	2-2	1.00	0	1	1	2.6	2	4	2	0	4	7 12.7
vs Texas	03/28/	*	38	4-10	.40	3-5	.60	0-0	.00	0	1	1	2.5	2	9	2	1	1	11 12.6
vs Oregon State	04/03/	*	38	5-6	.83	0-1	.00	0-0	.00	1	2	3	2.5	1	7	5	1	1	10 12.6
Totals	07/03/	35		180-323		51-117	.43	41-45	.91	24	67	91	2.5	45	19	71	8	94	452 12.6
101013		55	1107	100-020	.55	01-117	. 7 3	+ 1 - + J	.51	4	07	91	2.5	73	13	, ,	U	J-T	702 12.U

Games played: 36 Minutes/game: 30.8 Points/game: 12.6 FG Pct: 55.7 3FG Pct: 43.6 FT Pct: 91.1 UCONN

Rebounds/game: 2.5 Assists/game: 5.5 Turnovers/game: 2.0 Assist/turnover ratio: 2.8 Steals/game: 2.6 Blocks/game: 0.2





20-144ME NATAONAL GHAMPAONS

EIGHT-STRAIGHT FINAL FOUR TRIPS • 16 FINAL FOURS • 40 CONFERENCE CHAMPIONSHIPS 1995, 2000, 2002, 2003, 2004, 2009, 2010, 2013, 2014, 2015 NATIONAL CHAMPIONS



Briana
PULIDO
5-7 • SENIOR
GUARD • #24
MIAMI, FLA.
GULLIVER PREPARATORY

AT FIRST GLANCE

Third season on the team as a walk-on after competing with the UConn women's track and field program... Scored six points and pulled down nine rebounds during the 2013-14 campaign... Attended Gulliver Preparatory ... Received All-Dade Honorable Mention and most Points/Best Offensive Player of the Year in 2009-10 and 2010-11 seasons ... Led her high school team in steals, points, and assists in junior campaign ... District champion in her senior year... Was named Female Athlete of the Year in the 2011-2012 season... Achieved such academic notoriety as National Honor Society, Mu Alpha Theta Honor Society, Rho Kappa Honor Society, Science Honor Society, English National Honor Society, and First Honors.

2015-16 SEASON

- Made her first career start against Tulane on Feb. 27
- Picked a defender's pocket and laid one in off the fastbreak against East Carolina on Feb. 6
- Recorded her first points of the season after burying one from beyond the arc against LSU (Dec. 21)

2014-15 SEASON

- Notched two points in a season-high three minutes against SMU on Dec. 27
- Pulled down a defensive board against the Knights on Jan. 21
- Notched her first career three-pointer and block against Cincinnati on Jan. 25

2015-16 Game-by-Game

#02 PULIDO, Briana

				Tota	al	3-Point	ers	Free th	rows	F	Rebou	nds								_
Opponent	Date	gs	min	fg-fga	pct	3fg-fga	pct	ft-fta	pct	off	def	tot	avg	pf	а	t/o	blk	stl	pts	avg
at Ohio State	11/16/		3	0-0	.00	0-0	.00	0-0	.00	0	0	0	0.0	0	0	0	0	0	0	0.0
KANSAS STATE	11-23-		2	0-1	.00	0-1	.00	0-0	.00	0	0	0	0.0	0	0	0	0	0	0	0.0
NEBRASKA	11-28-		2	0-0	.00	0-0	.00	0-0	.00	0	0	0	0.0	0	1	0	0	0	0	0.0
at Colgate	12-09-		2	0-2	.00	0-2	.00	0-0	.00	0	0	0	0.0	0	0	0	0	0	0	0.0
vs Florida State	12-11-		1	0-0	.00	0-0	.00	0-0	.00	0	0	0	0.0	0	0	0	0	0	0	0.0
LSU	12-21-		3	1-2	.50	1-2	.50	0-0	.00	0	0	0	0.0	0	0	0	0	0	3	0.5
at Cincinnati	12/30/		3	0-1	.00	0-1	.00	0-0	.00	0	0	0	0.0	0	0	0	0	0	0	0.4
TULSA	01-06-		3	0-0	.00	0-0	.00	0-0	.00	0	0	0	0.0	0	0	0	0	0	0	0.4
at Houston	01/08/		2	1-2	.50	0-0	.00	0-0	.00	0	0	0	0.0	0	0	0	0	0	2	0.6
at Memphis	1/13/1		3	0-0	.00	0-0	.00	0-0	.00	0	0	0	0.0	0	0	0	0	0	0	0.5
TEMPLE	01-16-		3	0-1	.00	0-0	.00	0-0	.00	0	0	0	0.0	0	0	0	0	0	0	0.5
UCF	01-20-		3	0-1	.00	0-0	.00	0-0	.00	0	0	0	0.0	1	0	0	0	0	0	0.4
at SMU	01/23/		1	0-0	.00	0-0	.00	0-0	.00	0	1	1	0.1	0	0	0	0	0	0	0.4
MEMPHIS	01-30-		3	0-0	.00	0-0	.00	0-0	.00	0	0	0	0.1	0	0	1	0	0	0	0.4
ECU	02-06-		4	1-1	1.00	0-0	.00	0-0	.00	0	0	0	0.1	0	0	0	0	1	2	0.5
CINCINNATI	02-17-		3	0-0	.00	0-0	.00	0-0	.00	0	0	0	0.1	1	0	0	0	0	0	0.4
at ECU	02/20/		2	0-1	.00	0-1	.00	0-0	.00	0	1	1	0.1	0	0	0	0	0	0	0.4
SMU	02-24-		4	0-1	.00	0-0	.00	0-0	.00	0	0	0	0.1	0	0	0	0	0	0	0.4
TULANE	02-27-	*	6	0-3	.00	0-2	.00	0-0	.00	0	0	0	0.1	0	0	0	0	0	0	0.4
vs ECU	3/5/16		2	0-1	.00	0-1	.00	0-0	.00	0	0	0	0.1	0	0	0	0	0	0	0.4
vs Tulane	3/6/16		2	0-0	.00	0-0	.00	0-0	.00	0	0	0	0.1	0	0	0	0	0	0	0.3
vs USF	3/7/16		1	0-0	.00	0-0	.00	0-0	.00	0	0	0	0.1	0	0	0	0	0	0	0.3
RMU	03-19-		3	0-0	.00	0-0	.00	0-0	.00	0	1	1	0.1	0	0	0	0	0	0	0.3
DUQUESNE	03-21-		3	0-0	.00	0-0	.00	0-0	.00	0	1	1	0.2	0	0	0	0	0	0	0.3
vs Mississippi State	03/26/		3	0-0	.00	0-0	.00	1-2	.50	0	0	0	0.2	0	1	0	1	0	1	0.3
vs Oregon State	04/03/		1	0-0	.00	0-0	.00	0-0	.00	0	0	0	0.2	0	0	0	0	0	0	0.3
Totals		1	68	3-17	.17	1-10	.10	1-2	.50	0	4	4	0.2	2	2	1	1	1	8	0.3

Games played: 26 Minutes/game: 2.6 Points/game: 0.3 FG Pct: 17.6 3FG Pct: 10.0 FT Pct: 50.0 Rebounds/game: 0.2 Assists/game: 0.1 Turnovers/game: 0.0 Assist/turnover ratio: 2.0

Steals/game: 0.0 Blocks/game: 0.0





10-TRIME NATRONAL GRAMPRONS

EIGHT-STRAIGHT FINAL FOUR TRIPS • 16 FINAL FOURS • 40 CONFERENCE CHAMPIONSHIPS 1995, 2000, 2002, 2003, 2004, 2009, 2010, 2013, 2014, 2015 NATIONAL CHAMPIONS

AT FIRST GLANCE



Breanna EWART

6-4 • SENIOR FORWARD • #30 SYRACUSE, N.Y. CICERO NORTH

The only player in history to be honored as the Final Four Most Outstanding Player three times. Stewart has earned the honor in each of her first three years at UConn ... Diana Taurasi (2) is the only Husky to win the prestigious honor multiple times ... Selected as the National Player of the Year by the Associated Press, the Atlanta Tip-Off Club (Naismith Trophy) and the United States Basketball Writers Association in each of the last two seasons and earned National Player of the Year accolades from the WBCA (Wade Trophy) and the L.A. Athletic Club (John R. Wooden Award) during her junior season ... Enters her senior year in 11th place on UConn's all-time scoring list with 1,960 career points, only 30 points behind Renee Montgomery's 10th-place total ... Earned American Athletic Conference Player of the Year honors for the second-straight year in 2014-15, marking the fifth time a Husky has been selected as the conference player of the year section-straight, year in 2014-13, intering the limit time a musty has been stretched as the Contentic player to the year multiple times ... Earned 2014 American Conference Tournament Most Outstanding Player honors, marking the 19th time a Husky has been so honored ... Established a new single-season school record with 147 free throws made during her sophomore year ... Only the third UConn freshman, along with Maya Moore in 2008 and Diana Taurasi in 2001, to be selected as the NCAA Regional Most Outstanding Player. Also joins Diana Taurasi (2003 and 2004) and Maya Moore (2010) as the only Huskies to be selected as the NCAA Regional and Final Four Most Outstanding Player in the same season ... Scored 169 points in the first 10 games to establish a new UConn record for most points scored by a player in her first 10 games ... A member of the 2012-13 All-Freshman and 2013 All-BIG EAST Tournament teams while also garnering All-BIG EAST Honorable Mention acrolades. EAST Honorable Mention accolades ... Her 497 points during her freshman year are the fourth-most ever scored by a UConn freshman and her 74 blocks are third all-time amongst Husky freshman ... Enters 2015-16 in fifth place on UConn's all-time blocked shots list with 288 career rejections and finished the season with 856 career rebounds, which is the 10thhighest total in UConn history.

2015-16 SEASON

- Is UConn's second-best all-time scorer with 2,652 points
 UConn's all-time blocks leader with 412 rejections
 7th NCAA Division I women's player with 2,000 points, 1,000 rebounds, 200 assists, 200 steals & 200 blocks
 Only player in NCAA history to reach 300 blocks and 300 assists (Dec. 9).
 Surpassed 2,000 career points after posting 25 points against Kansas State on Nov. 23
 Joins Maya Moore as the only other Husky chosen as a unanimous Preseason AP All-American selection twice

2014-15 SEASON

Named as a USWBA, WBCA, and Associated Press All-American.
 Earned AP, Naismith and Wade Trophy Player of the Year honors.

2013-14 SEASON

Was one of four Huskies with at least 100 assists (122).
 Scored a total of 777 points, which is the second most in UConn single-season history and most by a sophomore.

2012-13 SEASON

2015-16 Game-by-Game

2012-13 Double Figure Performances: 26 | 2012-13 20-Plus Performances: Nine
 Scored a career-high 27 points in only 25 minutes of action at Hartford. Stewart went 9-for-13 from the field and was a perfect 7-of-7 from the charity stripe. She added seven rebounds with a career-best seven defensive rebounds.

#30 STEWART, Breanna

CAREER HIGHLIGHTS

- CAREER HIGHLIGHTS

 2016 Wade Trophy Winner
 2016 AP All-America First Team
 2016 WaGA All-American
 2016 USBWA All-American
 2016 USBWA All-American
 2016 Senior CLASS Award Winner & First Team All-American
 2016 NCAA Bridgeport Region All-Tournament Team and Most
 Outstanding Player
 2015-16 Conference All-Tournament Team and Most
 Outstanding Player
 2015-16 American Athletic Conference Player of the Year
 2015-16 American Athletic Conference Player of the Year
 2015-16 American Athletic Conference Player of the Year
 2015-16 American All-American
 2015 Wade Trophy and Naismith Award Winner
 2015 Honda Sports Award Winner for WBB
 Three Time Final Four Most Outstanding Player
 2014-15 American Athletic Conference Player of the Year
 2014-15 All-Conference First Team
 2013-14 Associated Press Player of the Year
 2013-14 Nasonitan Prophy Winner
 2013-14 Nasonitan Player of the Year
 2013-14 Honda Sports Award Winner
 2013-14 Consensus First Team All-American

<u> </u>				I	1														
				Total		3-Poin		Free th			Rebou		-						
Opponent	Date	gs *	min	fg-fga	pct	3fg-fga	pct	ft-fta	pct	off	def		avg	pf			blk		pts avg
at Ohio State	11/16/		25	8-15	.53	1-3	.33	7-8	.87	3	6	9	9.0	4	4	1	4	0	24 24.0
KANSAS STATE	11-23-	*	31	8-15	.53	2-4	.50	7-10	.70	3	5	8	8.5	2	5	2	3	3	25 24.5
NEBRASKA	11-28-	*	29	10-11	.90	3-4	.75	2-2	1.00	2	8	10	9.0	0	3	2	3	1	25 24.7
at Chattanooga	11/30/	*	27	5-8	.62	0-1	.00	4-5	.80	1	3	4	7.8	2	3	1	4	2	14 22.0
at DePaul	12/2/1	*	40	10-18	.55	2-6	.33	7-8	.87	4	8	12	8.6	2	2	4	1	2	29 23.4
NOTRE DAME	12-05-	*	37	12-18	.66	0-2	.00	4-5	.80	4	6	10	8.8	2	1	3	3	2	28 24.2
at Colgate	12-09-	*	29	7-9	.77	3-4	.75	5-5	1.00	2	5	7	8.6	2	10	3	3	4	22 23.9
vs Florida State	12-11-	*	34	7-13	.53	1-3	.33	1-2	.50	0	5	5	8.1	2	7	2	6	5	16 22.9
vs MARYLAND	12/28/	*	39	10-18	.55	1-2	.50	2-4	.50	0	6	6	7.9	0	7	2	2	1	23 22.9
at Cincinnati	12/30/	*	22	7-11	.63	2-3	.66	0-0	.00	1	8	9	8.0	3	5	0	0	0	16 22.2
TULSA	01-06-	*	24	5-12	.41	0-2	.00	2-2	1.00	3	6	9	8.1	1	2	1	3	0	12 21.3
at Houston	01/08/	*	24	4-9	.44	1-3	.33	4-4	1.00	2	4	6	7.9	1	1	1	4	0	13 20.6
at #22/18 USF	01/10/	*	36	5-13	.38	2-3	.66	0-0	.00	1	10	11	8.2	4	3	3	2	0	12 19.9
at Memphis	1/13/1	*	24	5-12	.41	0-2	.00	1-2	.50	1	7	8	8.1	1	4	0	4	0	11 19.3
TEMPLE	01-16-	*	21	9-11	.81	3-4	.75	1-2	.50	3	7	10	8.3	0	1	0	5	1	22 19.5
UCF	01-20-	*	21	8-11	.72	0-1	.00	5-5	1.00	3	2	5	8.1	1	4	2	2	3	21 19.6
at SMU	01/23/	*	26	6-13	.46	1-2	.50	2-2	1.00	3	9	12	8.3	1	7	0	9	3	15 19.3
at Tulsa	01-27-	*	27	9-13	.69	0-1	.00	6-6	1.00	2	8	10	8.4	0	5	2	5	1	24 19.6
MEMPHIS	01-30-	*	32	8-14	.57	1-4	.25	2-2	1.00	2	5	7	8.3	3	5	2	1	4	19 19.5
at Tulane	2/3/16	*	24	7-8	.87	0-0	.00	6-6	1.00	1	3	4	8.1	1	7	0	2	1	20 19.6
ECU	02-06-	*	27	6-10	.60	2-5	.40	3-3	1.00	3	7	10	8.2	0	4	1	2	3	17 19.4
at #2/2 South Carolina	a 02/08/	*	40	9-18	.50	3-4	.75	4-5	.80	2	8	10	8.3	1	0	4	5	1	25 19.7
at Temple	02/14/	*	37	11-18	.61	0-2	.00	2-5	.40	2	6	8	8.3	1	7	3	6	4	24 19.9
CINCINNATI	02-17-		21	5-8	.62	2-4	.50	2-4	.50	0	8	8	8.3	1	5	2	2	0	14 19.6
at ECU	02/20/	*	25	5-10	.50	0-3	.00	6-7	.85	2	9	11	8.4	0	4	0	8	3	16 19.5
SMU	02-24-	*	23	5-6	.83	0-0	.00	4-4	1.00	1	5	6	8.3	1	3	0	3	2	14 19.3
TULANE	02-27-	*	29	6-16	.37	2-4	.50	6-6	1.00	4	8	12	8.4	2	3	2	1	2	20 19.3
USF	02-29-	*	37	13-25	.52	1-4	.25	0-0	.00	5	8	13	8.6	1	3	1	4	1	27 19.6
vs ECU	3/5/16	*	22	7-10	.70	0-0	.00	1-2	.50	3	5	8	8.6	1	3	0	1	0	15 19.4
vs Tulane	3/6/16	*	19	4-8	.50	1-2	.50	0-0	.00	0	6	6	8.5	0	4	1	2	3	9 19.1
vs USF	3/7/16	*	35	10-16	.62	1-3	.33	1-2	.50	0	3	3	8.3	0	3	2	7	1	22 19.2
RMU	03-19-	*	20	5-7	.71	1-3	.33	7-8	.87	2	3	5	8.2	2	4	0	3	8	18 19.1
DUQUESNE	03-21-	*	34	8-17	.47	1-3	.33	4-5	.80	5	11	16	8.4	2	2	4	5	0	21 19.2
vs Mississippi State	03/26/	*	25	8-10	.80	2-2	1.00	4-4	1.00	3	11	14	8.6	0	3	1	5	1	22 19.3
vs Texas	03/28/	*	38	8-15	.53	2-5	.40	3-4	.75	4	9	13	8.7	0	5	5	3	3	21 19.3
vs Oregon State	04/03/	*	35	7-10	.70	2-2	1.00	0-0	.00	1	7	8	8.7	3	2	0	1	2	16 19.2
Totals		35		267-456		43-100		115-139		78	235		8.7				12		692 19.2
-																			

Games played: 36 Minutes/game: 28.9 Points/game: 19.2 FG Pct: 58.6 3FG Pct: 43.0 FT Pct: 82.7 UCONN

Rebounds/game: 8.7 Assists/game: 3.9 Turnovers/game: 1.6 Assist/turnover ratio: 2.5 Steals/game: 1.9 Blocks/game: 3.4





10-THAME NYATHONYAL GHVAMPHONS

EIGHT-STRAIGHT FINAL FOUR TRIPS • 16 FINAL FOURS • 40 CONFERENCE CHAMPIONSHIPS 1995, 2000, 2002, 2003, 2004, 2009, 2010, 2013, 2014, 2015 NATIONAL CHAMPIONS



5-8 • JUNIOR **GUARD** • #12 OSSINING, N.Y.

AT FIRST GLANCE

Returns to the team for her third season... Saw time in all but two games and started in each of the first two games for the Huskies in 2014-15 ... Sixth on the squad with 74 assists ... Scored a career-high 20 points on 8-13 shooting in the Huskies' overtime loss at No. 6 Stanford on November 17 ... Added 17 points on 5-7 shooting to go along with five rebounds in the win at Memphis on February 7 ... Played in 39 of UConn's 40 games in 2013-14 and earned four starting assignments ... Averaged 4.7 points 2.2 assists and only 0.7 turnovers per contest in her rookie season, which earned her a spot on the American Athletic Conference All-Freshman Team ... Scored in double-figures five times, including a career-high 17 points in the win over UCF (Feb. 19). Chong also recorded her first-career double-double against the Knights, pairing up her 17-point performance with a 10-rebound effort. ing up her 17-point performance with a 10-rebound effort.

CAREER HIGHLIGHTS

All-Freshman Team

2013-14 American Athletic Conference

2015-16 SEASON

- In her first start of the season, notched a season-high 18-point, four-assist performance against Tulsa on Jan. 6
 Added 13 points with three made 3-pointers against Cincinnati on Dec. 30
 Tallied 10 points against Nebraska on Nov. 28

2014-15 SEASON

- Knocked in a career-high 20 points on 8-of-13 shooting against Stanford (Nov. 17)
 Chipped in eight points with two made 3-pointers against UCLA on Dec. 21
 Matched a career-high with two blocks in 25 minutes against ECU on Dec. 31

- Scored 17 points off the bench against Memphis on Feb. 7, matching a career high with four made 3-point field goals.

2013-14 SEASON

- Delivered a 16-point, six-rebound effort against No. 13 Penn State on Nov. 17
- Posted a career-best night against UCF (Feb. 19), chipping in 17 points and 10 rebounds for her first double-double. Also dished out three assists and registered two steals. #12 CHONG, Saniya

2015-16 Game-by-Game

	•			Tota	al	3-Poin	ters	Free th	rows	-	Rebou	ınds								_
Opponent	Date	gs	min	fg-fga	pct	3fg-fga	pct	ft-fta	pct	off	def	tot	avg	pf	а	t/o	blk	stl	pts	avg
at Ohio State	11/16/		3	0-1	.00	0-1	.00	0-0	.00	0	0	0	0.0	0	1	0	0	0	0	0.0
KANSAS STATE	11-23-		18	1-3	.33	1-2	.50	0-0	.00	0	2	2	1.0	0	1	1	0	0	3	1.5
NEBRASKA	11-28-		20	4-7	.57	2-4	.50	0-0	.00	0	3	3	1.7	1	0	1	0	0	10	4.3
at Chattanooga	11/30/		21	1-2	.50	0-1	.00	3-4	.75	0	0	0	1.3	0	1	0	1	0	5	4.5
at DePaul	12/2/1		11	1-3	.33	1-2	.50	1-2	.50	2	1	3	1.6	0	0	1	0	0	4	4.4
NOTRE DAME	12-05-		7	0-1	.00	0-1	.00	0-0	.00	0	0	0	1.3	0	0	0	0	0	0	3.7
vs MARYLAND	12/28/		10	2-2	1.00	1-1	1.00	0-0	.00	0	0	0	1.1	0	1	0	0	2	5	3.9
at Cincinnati	12/30/		22	4-6	.66	3-5	.60	2-2	1.00	1	3	4	1.5	1	3	0	1	1	13	5.0
TULSA	01-06-	*	29	6-11	.54	4-8	.50	2-2	1.00	0	4	4	1.8	0	4	1	0	2	18	6.4
at Houston	01/08/	*	14	1-4	.25	0-2	.00	2-2	1.00	0	0	0	1.6	0	2	0	0	0	4	6.2
at Memphis	1/13/1		9	1-3	.33	1-2	.50	0-0	.00	0	0	0	1.5	0	0	0	0	0	3	5.9
TEMPLE	01-16-		15	0-2	.00	0-2	.00	2-2	1.00	1	3	4	1.7	3	3	2	0	1	2	5.6
UCF	01-20-		20	1-4	.25	0-1	.00	0-0	.00	0	2	2	1.7	0	3	2	0	2	2	5.3
at SMU	01/23/		23	3-5	.60	2-3	.66	2-2	1.00	0	1	1	1.6	1	1	0	0	1	10	5.6
at Tulsa	01-27-		20	2-3	.66	0-1	.00	0-1	.00	0	1	1	1.6	0	1	0	0	2	4	5.5
MEMPHIS	01-30-		13	1-3	.33	1-2	.50	0-0	.00	0	0	0	1.5	0	0	0	0	1	3	5.4
at Tulane	2/3/16		15	1-2	.50	1-2	.50	2-2	1.00	0	0	0	1.4	0	1	1	0	1	5	5.4
ECU	02-06-		20	1-6	.16	1-4	.25	2-2	1.00	3	1	4	1.6	0	1	1	0	0	5	5.3
at Temple	02/14/		4	0-1	.00	0-1	.00	0-0	.00	0	1	1	1.5	0	0	0	0	0	0	5.1
CINCINNATI	02-17-	*	14	0-2	.00	0-1	.00	0-0	.00	0	2	2	1.6	0	2	2	0	2	0	4.8
at ECU	02/20/		14	2-5	.40	1-3	.33	2-2	1.00	0	2	2	1.6	1	3	0	0	1	7	4.9
SMU	02-24-		13	0-3	.00	0-3	.00	2-2	1.00	0	1	1	1.5	0	2	2	0	0	2	4.8
TULANE	02-27-		4	0-0	.00	0-0	.00	0-0	.00	0	0	0	1.5	0	1	0	0	1	0	4.6
USF	02-29-		1	0-0	.00	0-0	.00	0-0	.00	0	0	0	1.4	0	0	0	0	0	0	4.4
vs ECU	3/5/16		12	0-1	.00	0-0	.00	0-0	.00	0	2	2	1.4	0	0	1	0	1	0	4.2
vs Tulane	3/6/16		18	2-4	.50	1-3	.33	0-0	.00	0	2	2	1.5	0	1	0	0	0	5	4.2
vs USF	3/7/16		3	0-0	.00	0-0	.00	0-0	.00	0	2	2	1.5	0	0	0	0	0	0	4.1
RMU	03-19-		12	1-3	.33	0-1	.00	0-0	.00	0	1	1	1.5	1	0	4	0	0	2	4.0
DUQUESNE	03-21-		6	3-4	.75	1-1	1.00	1-1	1.00	0	0	0	1.4	0	0	0	0	1	8	4.1
vs Mississippi State	03/26/		10	1-1	1.00	0-0	.00	1-2	.50	0	1	1	1.4	0	1	2	0	1	3	4.1
vs Texas	03/28/		2	0-0	.00	0-0	.00	0-0	.00	0	0	0	1.4	0	0	0	0	0	0	4.0
vs Oregon State	04/03/		4	0-0	.00	0-0	.00	0-0	.00	0	0	0	1.3	0	0	0	0	0	0	3.8
Totals		3	407	39-92	.42	21-57	.36	24-28	.85	7	35	42	1.3	8	33	21	2	20	123	3.8

Games played: 32 Minutes/game: 12.7 Points/game: 3.8 FG Pct: 42.4 3FG Pct: 36.8 FT Pct: 85.7

UCONN

Rebounds/game: 1.3 Assists/game: 1.0 Turnovers/game: 0.7 Assist/turnover ratio: 1.6 Steals/game: 0.6 Blocks/game: 0.1





FO-THIME INATHONIAL GHAMPHONS

EIGHT-STRAIGHT FINAL FOUR TRIPS • 16 FINAL FOURS • 40 CONFERENCE CHAMPIONSHIPS 1995, 2000, 2002, 2003, 2004, 2009, 2010, 2013, 2014, 2015 NATIONAL CHAMPIONS





AT FIRST GLANCE

Returns for her third season onthe team as a walk-on ... Played in 33 games for the Huskies, averaging 0.4 points and 0.4 rebounds in 3.9 minutes per game ... Scored 33 points in 31 games during the 2013-14 season ... Averaged 12.2 points and 8.75 rebounds per game in her final two seasons at Ansonia ... Named All NVL Brass and captained the squad in both her junior and senior years ... Selected to the Connecticut High School Coaches Association Academic All-State Team ... Tabbed as a New Haven Tap-Off Club Scholar Athlete ... Received Connecticut Interscholastic Athletic Conference Scholar Athlete honors ... Also lettered in softball and soccer.

2015-16 SEASON

Made her first three field goal attempts this season, including two from beyond the arc

2014-15 SEASON

- Matched a career-high with six points on 2-of-3 shooting from beyond the arc against SMU (Jan. 11).
- Tied a career-high with two assists in a season-best nine minutes vs. Cincinnati (Feb. 3).
- Dished out a pair of assists in the Huskies' 85-26 win over Houston (Feb. 17).

2015-16 Game-by-Game

#20 LAWLOR, Tierney

				Tota	al	3-Poin	ters	Free th	rows	F	Rebou	nds								
Opponent	Date	gs	min	fg-fga	pct	3fg-fga	pct	ft-fta	pct	off	def	tot	avg	pf	а	t/o	blk	stl	pts	avg
at Ohio State	11/16/		2	1-1	1.00	0-0	.00	0-0	.00	0	0	0	0.0	0	0	0	0	0	2	2.0
KANSAS STATE	11-23-		2	1-1	1.00	1-1	1.00	0-0	.00	0	0	0	0.0	0	0	0	0	0	3	2.5
NEBRASKA	11-28-		3	0-0	.00	0-0	.00	0-0	.00	0	0	0	0.0	0	1	0	0	0	0	1.7
at Chattanooga	11/30/		4	0-0	.00	0-0	.00	0-0	.00	0	1	1	0.3	0	0	0	0	0	0	1.3
at Colgate	12-09-		6	1-1	1.00	1-1	1.00	0-0	.00	0	0	0	0.2	0	0	0	0	0	3	1.6
vs Florida State	12-11-		1	0-0	.00	0-0	.00	0-0	.00	0	0	0	0.2	0	0	1	0	0	0	1.3
LSU	12-21-		3	0-0	.00	0-0	.00	1-2	.50	0	0	0	0.1	0	1	0	0	0	1	1.3
at Cincinnati	12/30/		3	0-0	.00	0-0	.00	0-0	.00	0	0	0	0.1	0	1	0	0	0	0	1.1
TULSA	01-06-		3	0-0	.00	0-0	.00	0-0	.00	0	0	0	0.1	0	0	0	0	0	0	1.0
at Houston	01/08/		2	0-0	.00	0-0	.00	0-0	.00	0	0	0	0.1	0	0	0	0	0	0	0.9
at Memphis	1/13/1		3	0-0	.00	0-0	.00	0-0	.00	0	0	0	0.1	1	0	0	0	0	0	8.0
TEMPLE	01-16-		3	0-0	.00	0-0	.00	0-0	.00	0	0	0	0.1	0	0	0	0	0	0	8.0
UCF	01-20-		5	0-0	.00	0-0	.00	0-0	.00	0	0	0	0.1	0	0	2	0	0	0	0.7
at SMU	01/23/		4	0-0	.00	0-0	.00	0-0	.00	0	0	0	0.1	0	0	0	0	0	0	0.6
at Tulsa	01-27-		4	0-2	.00	0-2	.00	0-0	.00	2	0	2	0.2	0	0	1	0	1	0	0.6
MEMPHIS	01-30-		4	0-0	.00	0-0	.00	0-0	.00	0	0	0	0.2	0	0	1	0	0	0	0.6
at Tulane	2/3/16		3	0-1	.00	0-1	.00	0-0	.00	0	0	0	0.2	0	0	0	0	0	0	0.5
ECU	02-06-		4	0-0	.00	0-0	.00	0-0	.00	0	0	0	0.2	0	0	0	0	0	0	0.5
CINCINNATI	02-17-		3	0-1	.00	0-0	.00	0-0	.00	0	0	0	0.2	0	0	0	0	0	0	0.5
at ECU	02/20/		2	0-0	.00	0-0	.00	0-0	.00	0	0	0	0.2	0	0	0	0	1	0	0.5
SMU	02-24-		4	0-0	.00	0-0	.00	0-0	.00	0	0	0	0.1	0	0	0	0	0	0	0.4
TULANE	02-27-		3	0-0	.00	0-0	.00	0-0	.00	0	0	0	0.1	0	0	0	0	0	0	0.4
vs ECU	3/5/16		3	0-0	.00	0-0	.00	0-0	.00	0	0	0	0.1	0	1	0	0	0	0	0.4
vs Tulane	3/6/16		4	0-0	.00	0-0	.00	0-0	.00	0	0	0	0.1	0	1	0	0	0	0	0.4
vs USF	3/7/16		1	0-0	.00	0-0	.00	0-0	.00	0	0	0	0.1	0	0	0	0	0	0	0.4
RMU	03-19-		3	0-0	.00	0-0	.00	0-0	.00	0	0	0	0.1	0	0	1	0	0	0	0.3
DUQUESNE	03-21-		3	0-0	.00	0-0	.00	0-0	.00	0	0	0	0.1	0	0	0	0	0	0	0.3
vs Mississippi State	03/26/		3	0-0	.00	0-0	.00	0-0	.00	0	0	0	0.1	0	0	0	0	0	0	0.3
vs Oregon State	04/03/		1	0-0	.00	0-0	.00	0-0	.00	0	0	0	0.1	0	0	0	0	0	0	0.3
Totals		0	89	3-7	.42	2-5	.40	1-2	.50	2	1	3	0.1	1	5	6	0	2	9	0.3

Games played: 29 Minutes/game: 3.1 Points/game: 0.3 FG Pct: 42.9 3FG Pct: 40.0 FT Pct: 50.0 Rebounds/game: 0.1 Assists/game: 0.2 Turnovers/game: 0.2 Assist/turnover ratio: 0.8

Steals/game: 0.1







50-TOTAME NATORONAL GHAMPTONS

EIGHT-STRAIGHT FINAL FOUR TRIPS • 16 FINAL FOURS • 40 CONFERENCE CHAMPIONSHIPS 1995, 2000, 2002, 2003, 2004, 2009, 2010, 2013, 2014, 2015 NATIONAL CHAMPIONS



FORWARD • #3 BOLINGBROOK, ILL. AT FIRST GLANCE

Was slowed by injury during her freshman year and was forced to miss all but eight games of the 2013-14 campaign due to knee surgery. Was granted a medical redshirt following her sophomore year and put the injuries behind her with a standout redshirt-sophomore campaign in 2014-15 ... Selected to the All-American Athletic Conference First Team after leading the league and finishing fifth nationally with a 59.6 percent field goal shooting effort. Saved some of her best play for the Huskies' run to the 2015 national championship and was selected to the All-Albany Regional Team and the All-NCAA Tournament Team ... Will have two years of eligibility remaining entering the 2015-16 season 2015-16 season.

2015-16 SEASON

- Reached double figures in 24 games this season, including the last nine outings
 One of three Huskies with at least 20 points in Uconn's 97-51 win over Duquesne in the NCAA Second Round (Mar. 21)
 In her first time back on the court since Jan. 16, she tallied 11 points and pulled down five rebounds against Tulane (Feb. 3)
 Grabbed a career-best 12 rebounds and dropped 22 points against USF on Jan. 10 for her second double-double
 Became the 41st Husky to record 1,000 career points after putting up 17 points against Maryland (Dec. 28)
 Set career-highs in free throws made (9) and free throws attempted (13) against Notre Dame on Dec. 5

- Set career-highs in points (25) and made FGs (12) against Notre Dame on Dec. 6 en route to being named The American's Player of the Week for the second time on Jan. 19
 Scored a career-best 26 points on 12-of-13 shooting in UConn's NCAA First Round win vs. SFB (March 21).

2013-14 SEASON

- Mirrored her numbers from Hartford in another 3-for-6 shooting result against No. 3 Stanford. Knocked down two crucial three-pointers against the Cardinals
 Underwent knee surgery after scoring 19 points of 8-of-10 shooting against Houston on Jan. 7.
 Played only eight games due to knee injuries.

2012-13 SEASON

• 2012-13 Double Figure Performances: Eight

#03 TUCK, Morgan

CARFER HIGHLIGHTS

- 2016 WBCA All-American
- 2016 AP All-America Second Team
- 2016 NCAA Bridgeport Region All-Tournament Team
- 2015-16 Conference All-Tournament Team
- 2015-16 American Athletic Conference Sportansmanship Award Recipient
- 2015-16 All-Conference First Team
- 2014-15 All-Conference First Team
- 2014-15 Conference All-Tournament Team
- 2014-15 All-Regional Team

2015-16 Game-B	v-Game	2				#03 1	UCK,	Morga	all										
	-			Total		3-Point	ers	Free th	rows		Reboi	ınds							
Opponent	Date	gs	min	fg-fga	pct	3fg-fga	pct	ft-fta	pct	off	def	tot	avg	pf	а	t/o	blk	stl	pts avg
at Ohio State	11/16/	*	34	5-12	.41	2-3	.66	3-6	.50	3	6	9	9.0	1	2	1	1	1	15 15.0
KANSAS STATE	11-23-	*	29	6-12	.50	0-1	.00	3-4	.75	2	4	6	7.5	1	1	2	0	1	15 15.0
NEBRASKA	11-28-	*	29	4-10	.40	1-3	.33	0-0	.00	1	3	4	6.3	1	5	1	0	1	9 13.0
at Chattanooga	11/30/	*	27	5-10	.50	0-2	.00	0-0	.00	0	4	4	5.8	1	2	1	0	0	10 12.3
at DePaul	12/2/1	*	32	7-17	.41	1-4	.25	1-2	.50	7	4	11	6.8	3	5	2	0	1	16 13.0
NOTRE DAME	12-05-	*	36	6-14	.42	0-1	.00	9-13	.69	4	3	7	6.8	1	8	1	1	1	21 14.3
at Colgate	12-09-	*	29	10-11	.90	0-0	.00	0-0	.00	1	1	2	6.1	0	3	1	2	1	20 15.1
vs Florida State	12-11-	*	37	8-12	.66	2-3	.66	0-0	.00	0	3	3	5.8	0	3	2	0	1	18 15.5
LSU	12-21-	*	29	6-10	.60	2-4	.50	0-0	.00	0	4	4	5.6	1	2	2	2	1	14 15.3
vs MARYLAND	12/28/	*	32	7-12	.58	0-2	.00	3-4	.75	4	4	8	5.8	3	6	2	0	1	17 15.5
at Cincinnati	12/30/	*	18	5-8	.62	0-2	.00	4-4	1.00	2	2	4	5.6	2	4	0	0	0	14 15.4
TULSA	01-06-	*	24	7-11	.63	0-1	.00	4-4	1.00	3	2	5	5.6	2	2	3	1	0	18 15.6
at #22/18 USF	01/10/	*	37	9-15	.60	3-6	.50	1-2	.50	3	9	12	6.1	1	4	0	0	0	22 16.1
at Memphis	1/13/1	*	22	4-9	.44	0-0	.00	1-1	1.00	2	2	4	5.9	0	3	2	0	0	9 15.6
TEMPLE	01-16-	*	14	2-6	.33	1-4	.25	1-1	1.00	3	2	5	5.9	2	3	0	0	1	6 14.9
at Tulane	2/3/16	*	16	5-9	.55	0-1	.00	1-1	1.00	3	2	5	5.8	1	0	4	0	1	11 14.7
ECU	02-06-	*	17	3-8	.37	1-2	.50	0-0	.00	2	3	5	5.8	3	2	2	0	0	7 14.2
at #2/2 South Carolin	a 02/08/	*	33	6-13	.46	0-5	.00	4-7	.57	2	3	5	5.7	2	2	2	1	1	16 14.3
at Temple	02/14/	*	24	1-9	.11	0-1	.00	0-0	.00	0	3	3	5.6	2	5	1	0	0	2 13.7
CINCINNATI	02-17-		11	3-6	.50	0-0	.00	2-2	1.00	3	3	6	5.6	0	1	0	0	0	8 13.4
at ECU	02/20/	*	22	2-9	.22	0-3	.00	0-0	.00	0	2	2	5.4	2	3	1	0	3	4 13.0
SMU	02-24-	*	22	5-11	.45	0-2	.00	0-0	.00	2	6	8	5.5	1	3	0	0	1	10 12.8
TULANE	02-27-	*	22	1-6	.16	0-1	.00	0-0	.00	0	6	6	5.6	0	1	0	0	0	2 12.3
USF	02-29-	*	27	4-10	.40	1-3	.33	2-2	1.00	0	8	8	5.7	2	5	0	0	0	11 12.3
vs ECU	3/5/16	*	22	7-10	.70	2-4	.50	0-0	.00	1	4	5	5.6	2	5	3	0	1	16 12.4
vs Tulane	3/6/16	*	20	5-7	.71	1-2	.50	4-5	.80	2	3	5	5.6	0	2	2	0	1	15 12.5
vs USF	3/7/16	*	34	5-8	.62	1-3	.33	0-0	.00	2	5	7	5.7	1	5	3	0	2	11 12.5
RMU	03-19-	*	20	3-8	.37	1-3	.33	6-7	.85	2	6	8	5.8	0	2	1	0	2	13 12.5
DUQUESNE	03-21-	*	35	9-17	.52	1-4	.25	1-1	1.00	5	4	9	5.9	2	7	1	1	1	20 12.8
vs Mississippi State	03/26/	*	28	7-10	.70	1-3	.33	4-4	1.00	2	4	6	5.9	1	4	2	0	3	19 13.0
vs Texas	03/28/	*	32	9-14	.64	3-4	.75	1-1	1.00	0	3	3	5.8	2	6	3	0	0	22 13.3
vs Oregon State	04/03/	*	34	8-13	.61	4-8	.50	1-1	1.00	0	3	3	5.7	0	3	2	0	0	21 13.5
Totals		31	848	174-337	.51	28-85	.32	56-72	.77	61	121	182	5.7	40	10	47	9	26	432 13.5

Games played: 32 Minutes/game: 26.5 Points/game: 13.5 FG Pct: 51.6 3FG Pct: 32.9 FT Pct: 77.8

UCONN

Rebounds/game: 5.7 Assists/game: 3.4 Turnovers/game: 1.5 Assist/turnover ratio: 2.3 Steals/game: 0.8 Blocks/game: 0.3





10-TRIME NATRONAL GRAMPRONS

EIGHT-STRAIGHT FINAL FOUR TRIPS • 16 FINAL FOURS • 40 CONFERENCE CHAMPIONSHIPS 1995, 2000, 2002, 2003, 2004, 2009, 2010, 2013, 2014, 2015 NATIONAL CHAMPIONS



AT FIRST GLANCE

As a standout freshman at Georgetown University, Butler immediately stepped into a starting role as a center... She led the squad in minutes played (1157) as the only Hoya to start all 32 games of the 2013-14 season, scoring double-figures in all but four of those contests...The 6-foot-5 center finished fifth in the nation in rebounding (13.3 per game) and first among all freshmen in Division I women's college basketball... After averaging 13.9 ppg and 13.4 rpg, Butler earned a trio of postseason accolades from the Big East Conference. The Virginia native received Big East Freshman of the Year, All-Big East Second Team and All-Big East Freshman Team honors... A record-setting rookie campaign witnessed her set conference standards for freshman rebounding with a total of 425 boards... On two occasions the freshman pulled down a career-high 20 rebounds in a single game, tying the league rookie record for single-game rebounding... Her breakout season also established the season record in blocked shots with 59... Butler also made significant contributions on the offensive side of the ball, notching 24

double-doubles including 15 in conference play... Her 24 double-doubles tied for ninth-best in the country and first among freshman... Her 445 points were second on the team... Set a career-high with 24 points against Creighton Jan. 1... Set her career marker in offensive rebounds with 11 at Xavier on Jan. 8... Posted five assists against Butler on Jan. 11.

2015-16 SEASON

Scored her first career NCAA Final Four points (3) against Oregon State on Apr. 3
Had her first double-double as a Husky against Cincinnati with 14 points and 10 rebounds on Feb. 17
Put up a season-high 20 points on 9-of-11 shooting off the bench against UCF on Jan. 20
Knocked in 11 points along with eight rebounds and two blocks against Cincinnati (Dec. 30) and Temple (Jan. 16)
Snatched a career-best four steals against Houston (Jan. 8)

#51 BUTLER, Natalie

2015-16 Game-By-Game

				Tota		3-Point	ers	Free th	rows	F	Rebou	ınds								
Opponent	Date	gs	min	fg-fga	pct	3fg-fga	pct	ft-fta	pct	off	def	tot	avg	pf	а	t/o	blk	stl	pts	avg
at Cincinnati	12/30/		15	5-7	.71	0-0	.00	1-2	.50	3	5	8	8.0	0	0	1	2	2	11	11.0
TULSA	01-06-		14	3-6	.50	0-0	.00	0-0	.00	3	3	6	7.0	0	0	1	2	2	6	8.5
at Houston	01/08/		20	2-3	.66	0-0	.00	0-0	.00	1	7	8	7.3	2	2	2	0	4	4	7.0
at #22/18 USF	01/10/		1	0-0	.00	0-0	.00	0-0	.00	0	0	0	5.5	0	0	0	0	0	0	5.3
at Memphis	1/13/1		18	2-7	.28	0-0	.00	0-2	.00	3	3	6	5.6	0	1	1	0	0	4	5.0
TEMPLE	01-16-		17	4-6	.66	0-0	.00	3-3	1.00	3	5	8	6.0	4	1	1	2	0	11	6.0
UCF	01-20-		19	9-11	.81	0-0	.00	2-3	.66	4	2	6	6.0	2	3	3	0	0	20	8.0
at SMU	01/23/		17	1-4	.25	0-0	.00	0-0	.00	1	2	3	5.6	0	2	1	2	0	2	7.3
at Tulsa	01-27-		17	4-7	.57	0-0	.00	1-2	.50	2	3	5	5.6	3	2	1	0	1	9	7.4
MEMPHIS	01-30-		19	5-7	.71	0-0	.00	0-0	.00	2	4	6	5.6	1	2	3	1	0	10	7.7
at Tulane	2/3/16		14	0-1	.00	0-0	.00	3-4	.75	2	1	3	5.4	1	1	2	0	0	3	7.3
ECU	02-06-		14	1-5	.20	0-0	.00	0-0	.00	0	3	3	5.2	3	1	3	2	0	2	6.8
at Temple	02/14/		6	1-1	1.00	0-0	.00	0-0	.00	0	1	1	4.8	1	1	2	0	0	2	6.5
CINCINNATI	02-17-	*	22	7-9	.77	0-0	.00	0-1	.00	5	5	10	5.2	1	0	1	2	1	14	7.0
at ECU	02/20/		13	5-8	.62	0-0	.00	1-1	1.00	1	2	3	5.1	2	1	0	1	0	11	7.3
SMU	02-24-		15	3-6	.50	0-0	.00	3-5	.60	3	2	5	5.1	2	0	2	0	1	9	7.4
TULANE	02-27-		10	1-2	.50	0-0	.00	5-6	.83	0	3	3	4.9	0	1	0	1	1	7	7.4
USF	02-29-		2	1-1	1.00	0-0	.00	0-0	.00	0	1	1	4.7	1	0	1	1	0	2	7.1
vs ECU	3/5/16		13	2-6	.33	0-0	.00	0-0	.00	3	0	3	4.6	3	2	3	1	0	4	6.9
vs Tulane	3/6/16		15	3-4	.75	0-0	.00	1-4	.25	5	4	9	4.9	0	0	0	0	1	7	6.9
vs USF	3/7/16		3	0-0	.00	0-0	.00	0-0	.00	1	0	1	4.7	1	0	1	0	0	0	6.6
RMU	03-19-		11	0-2	.00	0-0	.00	2-2	1.00	0	0	0	4.5	2	0	1	1	0	2	6.4
DUQUESNE	03-21-		4	0-0	.00	0-0	.00	1-2	.50	0	0	0	4.3	0	0	0	0	0	1	6.1
vs Mississippi State	03/26/		14	2-4	.50	0-0	.00	2-4	.50	3	5	8	4.4	2	1	0	2	0	6	6.1
vs Texas	03/28/		2	0-0	.00	0-0	.00	0-0	.00	0	0	0	4.2	0	0	0	0	0	0	5.9
vs Oregon State	04/03/		8	1-4	.25	0-0	.00	1-2	.50	0	2	2	4.2	3	0	0	1	0	3	5.8
Totals		1	323	62-111	.55	0-0	.00	26-43	.60	45	63	108	4.2	34	21	30	21	13	150	5.8

Games played: 26 Minutes/game: 12.4 Points/game: 5.8 FG Pct: 55.9 FT Pct: 60.5

Rebounds/game: 4.2 Assists/game: 0.8 Turnovers/game: 1.2 Assist/turnover ratio: 0.7 Steals/game: 0.5 Blocks/game: 0.8







50-TOTAME NATORONAL GHAMPTONS

EIGHT-STRAIGHT FINAL FOUR TRIPS • 16 FINAL FOURS • 40 CONFERENCE CHAMPIONSHIPS 1995, 2000, 2002, 2003, 2004, 2009, 2010, 2013, 2014, 2015 NATIONAL CHAMPIONS





AT FIRST GLANCE

Saw time in 28 games for the Huskies, averaging 1.9 points and 1.4 rebounds in 9.7 minutes per contest in 2014-15 ... Scored a career-high eight points and was 9.7 Hindues per contest in 2014-15 ... Scored a career-night eight points and was 3-3 from the floor in only 10-minutes of action in the win against Houston on February 17 ... Played three years at St. Mary's High School in Phoenix, leading the Knights to an 87-3 record that included a 49-game winning streak, three straight Division I State Titles, a No. 1 ranking in the USA Today Super 25 in 2012 and a No. 2 ranking in 2013 ... Averaged 19.6 points, five rebounds and four steals in being named Arizona's Gatorade Player of the Year. In the 2013 state tournament, he brake her peep in the first quarter of the first game of the tourney but still she broke her nose in the first quarter of the first game of the tourney but still she broke her nose in the first quarter of the first game of the tourney but still went on to average 21.5 points in four wins en route to the title... In the 49-37 championship game win over Pinnacle, she had a game high 14 points, becoming the first Arizona player to be the top scorer in three consecutive championship games... Was coached by her father Curtis, a former player at Marquette, during her high school career... Also played tennis at St. Mary's and was the Knights' No. 1 singles player... Was ranked the No. 1 student in St. Mary's Class of 2014, but opted to be home-schooled in 2013-14 to complete the requirements for her diploma.

2015-16 SEASON

- Went 3-of-5 from the field for a season-high seven points and pulled down four rebounds against Colgate (Dec. 9)
- Had six points, two rebounds and two assists against Nebraska (Nov. 28) and SMU (Jan. 23)

2014-15 SEASON

2015-16 Game-By-Game

- Pulled down three boards to go along with two assists in her first regular-season collegiate showing against UC Davis (Nov. 14).
- Scored her first two collegiate points on 1-of-4 shooting against ECU on Dec. 31.

- Set a career-high in points (6), made field goals (2) and three-pointers (2) against Tulsa on Jan. 7.
 Scored seven points on 3-of-6 shooting against UCF on Jan. 21.
 Scored a career-best eight points on 3-of-3 shooting against the Cougars on Feb. 17 at the XL Center.
- Tallied a pair of points and two rebounds in her first career postseason game against Cincinnati on March 7.

#22 EKMARK, Courtney

•				Tota	al	3-Poin	ters	Free th	rows	-	Rebou	nds								
Opponent	Date	gs	min	fg-fga	pct	3fg-fga	pct	ft-fta	pct	off	def	tot	avg	pf	а	t/o	blk	stl	pts	avg
at Ohio State	11/16/		9	1-1	1.00	0-0	.00	0-0	.00	1	1	2	2.0	0	0	1	1	0	2	2.0
KANSAS STATE	11-23-		9	0-0	.00	0-0	.00	0-0	.00	0	0	0	1.0	0	2	0	0	0	0	1.0
NEBRASKA	11-28-		11	2-4	.50	1-2	.50	1-2	.50	0	2	2	1.3	0	2	0	0	1	6	2.7
at Chattanooga	11/30/		11	0-0	.00	0-0	.00	0-0	.00	0	0	0	1.0	1	1	0	0	0	0	2.0
at Colgate	12-09-		19	3-5	.60	1-3	.33	0-0	.00	1	3	4	1.6	2	0	1	0	1	7	3.0
vs Florida State	12-11-		3	0-0	.00	0-0	.00	0-0	.00	0	1	1	1.5	0	1	0	0	0	0	2.5
LSU	12-21-		13	2-3	.66	1-2	.50	1-2	.50	0	1	1	1.4	2	0	2	0	0	6	3.0
at Cincinnati	12/30/		9	1-2	.50	1-2	.50	0-0	.00	0	1	1	1.4	2	0	0	0	0	3	3.0
TULSA	01-06-		15	2-2	1.00	1-1	1.00	0-0	.00	1	0	1	1.3	0	3	0	0	0	5	3.2
at Houston	01/08/		7	0-1	.00	0-0	.00	0-0	.00	0	1	1	1.3	0	0	1	0	0	0	2.9
at #22/18 USF	01/10/		1	0-0	.00	0-0	.00	0-0	.00	0	0	0	1.2	0	0	0	0	0	0	2.6
at Memphis	1/13/1		12	0-4	.00	0-4	.00	0-0	.00	0	1	1	1.2	0	1	1	0	0	0	2.4
TEMPLE	01-16-		13	1-2	.50	1-2	.50	0-0	.00	0	2	2	1.2	0	0	0	0	0	3	2.5
UCF	01-20-		19	1-1	1.00	0-0	.00	1-2	.50	0	1	1	1.2	1	1	2	0	2	3	2.5
atSMU	01/23/		9	2-3	.66	2-3	.66	0-0	.00	1	1	2	1.3	1	2	1	0	0	6	2.7
at Tulsa	01-27-		12	0-3	.00	0-2	.00	0-0	.00	0	2	2	1.3	0	2	0	0	0	0	2.6
MEMPHIS	01-30-		8	1-2	.50	1-2	.50	0-0	.00	0	1	1	1.3	1	1	2	0	1	3	2.6
at Tulane	2/3/16		9	1-2	.50	0-1	.00	0-0	.00	1	1	2	1.3	0	0	0	0	0	2	2.6
ECU	02-06-		8	1-2	.50	0-1	.00	0-0	.00	0	1	1	1.3	0	0	0	0	0	2	2.5
at Temple	02/14/		1	0-0	.00	0-0	.00	0-0	.00	0	2	2	1.4	0	0	0	0	0	0	2.4
CINCINNATI	02-17-		12	2-2	1.00	1-1	1.00	0-0	.00	0	2	2	1.4	0	2	1	0	1	5	2.5
at ECU	02/20/		8	0-1	.00	0-1	.00	0-0	.00	0	0	0	1.3	1	0	1	0	0	0	2.4
SMU	02-24-		13	2-5	.40	1-3	.33	0-0	.00	1	2	3	1.4	1	2	0	0	2	5	2.5
TULANE	02-27-		8	2-3	.66	2-3	.66	0-0	.00	0	0	0	1.3	0	0	1	0	1	6	2.7
USF	02-29-		2	0-0	.00	0-0	.00	0-0	.00	0	0	0	1.3	0	0	0	0	0	0	2.6
vs ECU	3/5/16		9	0-0	.00	0-0	.00	0-0	.00	0	2	2	1.3	0	0	0	0	0	0	2.5
vs Tulane	3/6/16		12	0-5	.00	0-2	.00	0-0	.00	2	0	2	1.3	0	0	3	0	0	0	2.4
vs USF	3/7/16		3	0-0	.00	0-0	.00	0-0	.00	0	0	0	1.3	0	1	0	0	1	0	2.3
RMU	03-19-		13	0-1	.00	0-0	.00	0-0	.00	0	0	0	1.2	1	1	2	0	2	0	2.2
DUQUESNE	03-21-		4	0-1	.00	0-1	.00	0-0	.00	0	0	0	1.2	0	0	0	0	0	0	2.1
vs Mississippi State	03/26/		9	1-1	1.00	0-0	.00	0-0	.00	0	0	0	1.2	0	1	1	0	0	2	2.1
vs Oregon State	04/03/		2	0-0	.00	0-0	.00	0-0	.00	0	0	0	1.1	0	0	1	0	0	0	2.1
Totals		0	293	25-56	.44	13-36	.36	3-6	.50	8	28	36	1.1	13	23	21	1	12	66	2.1

Games played: 32 Minutes/game: 9.2 Points/game: 2.1 FG Pct: 44.6 3FG Pct: 36.1 FT Pct: 50.0

LICONN

Rebounds/game: 1.1 Assists/game: 0.7 Turnovers/game: 0.7 Assist/turnover ratio: 1.1 Steals/game: 0.4 Blocks/game: 0.0





10-TRIME NATRONAL GRAMPRONS

EIGHT-STRAIGHT FINAL FOUR TRIPS • 16 FINAL FOURS • 40 CONFERENCE CHAMPIONSHIPS 1995, 2000, 2002, 2003, 2004, 2009, 2010, 2013, 2014, 2015 NATIONAL CHAMPIONS



IRST GLANCE 6-0 • SOPHOMORE GUARD • #11 HAMILTON, ONTARIO ST. THOMAS MOORE

Played in all 39 games for the Huskies and earned a place in the starting lineup in all but three contests .. Fifth on the team at 10.2 points per contest in 25.0 minutes per game ... Her 399 points marked the 10th highest total by a UConn freshman ... Tabbed as the American Athletic Conference Preseason Freshman of the Year... Led St. Thomas Moore to gold at the AAAA OFSAA Championship in 2012 and 2013 ... Also won five-straight Provincial Championships with her Transway team and two National Championships with Team Ontario ... Selected as the Tournament MVP on both occasions ... Team finished third in the World Qualifiers and also took third in the World Championships with Team Canada ... Won two Hazel Minor Awards and two Player of the Year Honors for Basketball Ontario ... Selected as the St. Thomas Moore Athlete of the Year during her freshman and sophomore years and was honored as her soccer team's MVP in 2012 ... Starred on Team Canpeada's FIBA Americas U16 Championships in 2011 and the U17 World Championships in 2012 ... Additionally, Nurse was averaged 10.0 points per game as Team Canada finished second in the 2013 FIBA Americas Championship, helping Team Canada clinch a spot in the World Championship in 2014.

2015-16 SEASON

Reached double figures in 15 games this season, including a stretch of five straight
 Tallied 15 points on 5-of-8 shooting from the field, including four makes from beyond the arc, against USF on Feb. 29
 Scored a season-high 20 points on a career-high eight made field goals, including connecting on four three-pointers against ECU (Feb. 6)

2014-15 SEASON

Set career-highs in points (22), made field goals (6) and minutes (31) against Creighton on Nov. 23.
 Selected as the Gulf Coast Showcase Tournament MVP after UConn's win over Green Bay.
 Scored 19 points on 6-of-15 shooting against the Blue Demons on Dec. 19 at Webster Bank Arena.
 Named The American's Freshman of the Week on Dec. 29 after helping UConn cruise to a 96-45 victory over SMU.
 Was one of four players in double-figures (12) in UConn's NCAA First Round win over St. Francis Brooklyn.

CAREER HIGHLIGHTS

- 2015-16 All-Conference Third Team
- 2014-15 Conference Rookie of the Year
- 2014-15 American Athletic Conference All-Freshman Team

2015-16 Game-By-Game

#11 NURSE, Kia 2 Dointors Eroo throws

				Total		3-Poin	ters	Free th	rows	F	Rebou	nds								
Opponent	Date	gs	min	fg-fga	pct	3fg-fga	pct	ft-fta	pct	off	def	tot	avg	pf	а	t/o I	οlk	stl	pts	avg
at Ohio State	11/16/	*	32	4-6	.66	2-4	.50	6-9	.66	0	3	3	3.0	0	1	4	0	0		16.0
KANSAS STATE	11-23-	*	26	4-10	.40	1-2	.50	0-0	.00	0	4	4	3.5	2	4	1	0	5	9	12.5
NEBRASKA	11-28-	*	20	1-6	.16	0-3	.00	1-2	.50	0	2	2	3.0	3	2	1	0	1	3	9.3
at Chattanooga	11/30/	*	21	3-5	.60	0-1	.00	2-2	1.00	0	1	1	2.5	1	3	2	0	1	8	9.0
at DePaul	12/2/1	*	32	4-9	.44	1-2	.50	1-2	.50	2	2	4	2.8	0	5	3	1	1	10	9.2
NOTRE DAME	12-05-	*	31	3-5	.60	1-2	.50	2-2	1.00	1	2	3	2.8	4	2	2	0	2	9	9.2
at Colgate	12-09-	*	22	5-9	.55	1-5	.20	0-0	.00	0	1	1	2.6	2	1	2	0	2	11	9.4
vs Florida State	12-11-	*	33	6-11	.54	2-4	.50	0-0	.00	0	1	1	2.4	2	4	2	0	1	14	10.0
LSU	12-21-	*	33	5-12	.41	1-5	.20	0-1	.00	1	2	3	2.4	2	8	1	0	5	11	10.1
vs MARYLAND	12/28/	*	36	3-10	.30	2-3	.66	3-4	.75	1	2	3	2.5	1	2	1	0	1	11	10.2
at Cincinnati	12/30/	*	25	4-8	.50	2-4	.50	0-1	.00	2	0	2	2.5	2	3	2	0	1	10	10.2
TULSA	01-06-	*	24	1-8	.12	0-5	.00	0-0	.00	0	0	0	2.3	1	1	0	1	0	2	9.5
at Houston	01/08/	*	30	4-8	.50	1-4	.25	4-4	1.00	1	2	3	2.3	2	2	2	1	1	13	9.8
at #22/18 USF	01/10/	*	33	5-11	.45	4-8	.50	2-2	1.00	1	1	2	2.3	3	1	2	0	0	16	10.2
at Memphis	1/13/1	*	23	3-9	.33	2-7	.28	0-0	.00	0	3	3	2.3	1	4	1	0	1	8	10.1
TEMPLE	01-16-	*	24	3-9	.33	2-6	.33	0-0	.00	1	1	2	2.3	1	4	2	1	1	8	9.9
UCF	01-20-	*	24	2-9	.22	1-3	.33	2-3	.66	0	1	1	2.2	1	3	1	0	5	7	9.8
at SMU	01/23/	*	24	3-8	.37	0-4	.00	3-4	.75	2	1	3	2.3	1	3	0	1	2	9	9.7
at Tulsa	01-27-	*	24	3-6	.50	1-4	.25	2-2	1.00	0	0	0	2.2	2	3	2	0	0	9	9.7
MEMPHIS	01-30-	*	29	3-4	.75	2-2	1.00	0-0	.00	0	1	1	2.1	2	3	1	0	0	8	9.6
at Tulane	2/3/16	*	25	0-6	.00	0-6	.00	0-0	.00	0	1	1	2.0	3	1	1	0	2	0	9.1
ECU	02-06-	*	31	8-11	.72	4-7	.57	0-0	.00	0	1	1	2.0	2	4	1	0	2	20	9.6
at #2/2 South Carolina	02/08/	*	39	2-9	.22	2-4	.50	0-0	.00	0	2	2	2.0	1	4	3	0	1	6	9.5
at Temple	02/14/	*	24	1-2	.50	1-2	.50	0-0	.00	1	2	3	2.0	3	2	6	0	1	3	9.2
CINCINNATI	02-17-	*	26	3-9	.33	1-6	.16	0-0	.00	0	3	3	2.1	0	3	0	0	1	7	9.1
at ECU	02/20/	*	26	3-4	.75	2-2	1.00	0-1	.00	0	1	1	2.0	1	2	1	1	0	8	9.1
SMU	02-24-	*	24	3-9	.33	1-5	.20	0-0	.00	0	1	1	2.0	0	4	0	0	1	7	9.0
TULANE	02-27-	*	29	2-9	.22	0-4	.00	2-2	1.00	1	0	1	2.0	1	2	1	0	4	6	8.9
USF	02-29-	*	35	5-8	.62	4-7	.57	1-2	.50	2	2	4	2.0	2	0	1	0	1	15	9.1
vs ECU	3/5/16	*	29	5-10	.50	1-4	.25	2-3	.66	0	1	1	2.0	0	0	1	0	0	13	9.2
vs Tulane	3/6/16	*	24	4-6	.66	2-3	.66	2-2	1.00	0	1	1	2.0	1	3	1	0	2	12	9.3
vs USF	3/7/16	*	27	4-7	.57	1-1	1.00	0-0	.00	0	0	0	1.9	2	1	1	0	0	9	9.3
RMU	03-19-	*	27	5-7	.71	2-2	1.00	2-2	1.00	0	0	0	1.8	0	6	0	0	4	14	9.5
DUQUESNE	03-21-	*	28	2-5	.40	0-1	.00	3-5	.60	0	3	3	1.9	2	0	1	0	0	7	9.4
vs Mississippi State	03/26/	*	26	3-5	.60	0-1	.00	0-0	.00	0	3	3	1.9	2	5	1	0	0	6	9.3
vs Texas	03/28/	*	38	2-5	.40	1-1	1.00	6-6	1.00	0	0	0	1.9	0	2	0	0	0	11	9.3
vs Oregon State	04/03/	*	31	3-6	.50	2-2	1.00	1-2	.50	1	1	2	1.9	1	5	1	0	0	9	9.3
Totals		37	1035	124-281	.44	50-136	.36	47-63	.74	17	52	69	1.9	54	10	52	6	49	345	9.3

Games played: 37 Minutes/game: 28.0 Points/game: 9.3 FG Pct: 44.1 3FG Pct: 36.8 FT Pct: 74.6

UCONN

Rebounds/game: 1.9 Assists/game: 2.8 Turnovers/game: 1.4 Assist/turnover ratio: 2.0 Steals/game: 1.3 Blocks/game: 0.2





50-TOTAME NATORONAL GHAMPTONS

EIGHT-STRAIGHT FINAL FOUR TRIPS • 16 FINAL FOURS • 40 CONFERENCE CHAMPIONSHIPS 1995, 2000, 2002, 2003, 2004, 2009, 2010, 2013, 2014, 2015 NATIONAL CHAMPIONS





AT FIRST GLANCE

Came off the bench in 38 games for UConn, finishing sixth on the team at 8.3 points and third on the squad at 5.7 rebounds in only 15.6 minutes per contest ... Posted five double-doubles on the year, which was the second-highest total on the team ... A three-year starter in basketball for Reed High in Sparks... As a sophomore averaged 18 points, 10 rebounds, and seven steals per game in leading Reed to the Class 4A state title ... Had 15 points, 14 rebounds, and six assists in a semifinal win over Foothill, then had 24 points, four rebounds, and four assists in the championship game win over Reno ... Was named the Las Vegas Review-Journal Class 4A state Player of the Year ... As a junior was averaging 30 points, 11 rebounds, six assists, and seven blocked shots per game when she suffered a completely torn anterior cruciate ligament and partially-torn meniscus in her right knee on Jan. 19 just 30-seconds into a game against rival Reno High... Had season-ending surgery Feb. 11 and was cleared to return to full basketball activity Oct. 10.

2015-16 SEASON

- Put up 14 points on 7-of-9 shooting to go along with nine rebounds and four steals against ECU on Mar. 5
 Had her fourth double-double of the season and tied her career-best with 19 points and 11 rebounds against Temple on Feb. 14
 Notched a career-high 19 points after going 9-of-11 from the field against UCF (Jan. 20)
 Tallied double digits in 15 games this season

2015-16 Game-By-Game

• Started the season with back-to-back double-doubles, the first time for a Husky since Rebecca Lobo in 1994-95

2014-15 SEASON

- Recorded her first double-digit (11) point output against Creighton on Nov. 23.
 Recorded a career-high 14 points on 6-of-7 shooting against DePaul on Dec. 19 and also set a new career-high with seven boards.
 Was tabbed as the American's Freshman of the Week after scoring 14 and 12 points against DePaul and UCLA, respectively.
 Notched a career-high 15 points and nine rebounds in UConn's 98-60 win over Tulsa on Jan. 7.
 Earned her third Freshman of the Week honor after becoming the first Husky freshman since Maya Moore in 2007-08 to record back-to-back double-doubles.
 #15 WILLIAMS, Gabby

CAREER HIGHLIGHTS

- 2014-15 Conference Sixth Player of the Year
- 2014-15 American Athletic Conference All-Freshman Team

_				Tota	I	3-Poin	ters	Free th	rows	F	Rebou	ınds								
Opponent	Date	gs	min	fg-fga	pct	3fg-fga	pct	ft-fta	pct	off	def	tot	avg	pf	а	t/o	blk	stl	pts	avg
at Ohio State	11/16/	*	22	5-9	.55	0-0	.00	0-0	.00	2	9		11.0	2	4	1	1	4	10	10.0
KANSAS STATE	11-23-	*	23	7-8	.87	0-0	.00	2-3	.66	4	8	12	11.5	4	0	2	0	3	16	13.0
NEBRASKA	11-28-	*	16	2-6	.33	0-0	.00	0-0	.00	2	3	5	9.3	3	1	1	1	2	4	10.0
at Chattanooga	11/30/	*	23	6-9	.66	0-0	.00	2-3	.66	4	8	12	10.0	2	4	1	1	1	14	11.0
at DePaul	12/2/1	*	18	3-5	.60	0-0	.00	0-0	.00	2	6	8	9.6	1	0	3	2	1	6	10.0
NOTRE DAME	12-05-	*	16	2-4	.50	0-0	.00	2-2	1.00	1	1	2	8.3	2	0	0	0	2	6	9.3
at Colgate	12-09-	*	16	5-8	.62	0-0	.00	1-3	.33	3	0	3	7.6	1	1	1	0	3	11	9.6
vs Florida State	12-11-		18	2-5	.40	0-0	.00	0-0	.00	1	3	4	7.1	1	0	1	1	2	4	8.9
LSU	12-21-		22	6-9	.66	0-0	.00	1-2	.50	2	3	5	6.9	2	0	0	1	0	13	9.3
vs MARYLAND	12/28/		14	1-3	.33	0-0	.00	2-2	1.00	0	2	2	6.4	3	0	0	0	1	4	8.8
at Cincinnati	12/30/		16	5-5	1.00	0-0	.00	3-3	1.00	2	2	4	6.2	4	0	0	0	0	13	9.2
TULSA	01-06-		22	4-10	.40	0-0	.00	1-1	1.00	2	6	8	6.3	1	5	3	0	3	9	9.2
at Houston	01/08/		31	6-8	.75	0-0	.00	1-1	1.00	1	6	7	6.4	0	0	0	1	2	13	9.5
at #22/18 USF	01/10/		17	3-5	.60	0-0	.00	1-1	1.00	1	3	4	6.2	2	2	2	0	0	7	9.3
at Memphis	1/13/1		20	4-7	.57	0-0	.00	1-2	.50	6	1	7	6.3	1	0	3	0	3	9	9.3
TEMPLE	01-16-		21	5-10	.50	0-0	.00	0-2	.00	1	3	4	6.1	0	2	1	0	3	10	9.3
UCF	01-20-	*	21	9-11	.81	0-0	.00	1-1	1.00	4	3	7	6.2	0	2	0	0	3	19	9.9
at SMU	01/23/	*	17	5-8	.62	0-0	.00	0-0	.00	4	3	7	6.2	3	1	3	1	4	10	9.9
at Tulsa	01-27-	*	15	3-4	.75	0-0	.00	2-2	1.00	2	6	8	6.3	2	1	0	0	4	8	9.8
MEMPHIS	01-30-	*	19	2-5	.40	0-0	.00	6-6	1.00	2	2	4	6.2	1	3	2	0	1	10	9.8
at Tulane	2/3/16		19	7-8	.87	0-0	.00	1-1	1.00	2	4	6	6.2	0	0	0	0	3	15	10.0
ECU	02-06-		19	5-7	.71	0-0	.00	0-0	.00	2	2	4	6.1	2	2	0	1	1	10	10.0
at #2/2 South Carolina	a 02/08/		22	2-6	.33	0-0	.00	1-2	.50	3	7	10	6.3	3	0	1	0	1	5	9.8
at Temple	02/14/		23	9-9	1.00	0-0	.00	1-2	.50	2	9	11	6.5	2	3	1	0	2	19	10.2
CINCINNATI	02-17-		18	4-6	.66	0-0	.00	0-0	.00	1	3	4	6.4	1	2	1	0	1	8	10.1
at ECU	02/20/		18	0-2	.00	0-0	.00	2-2	1.00	0	3	3	6.2	3	2	5	0	0	2	9.8
SMU	02-24-		15	4-7	.57	0-0	.00	0-1	.00	0	1	1	6.0	2	1	2	0	2	8	9.7
TULANE	02-27-		17	2-2	1.00	0-0	.00	4-4	1.00	1	2	3	5.9	1	1	1	0	5	8	9.7
USF	02-29-		14	0-1	.00	0-0	.00	2-2	1.00	0	3	3	5.8	2	3	0	2	0	2	9.4
vs ECU	3/5/16		19	7-9	.77	0-0	.00	0-0	.00	2	7	9	5.9	1	2	5	0	4	14	9.6
vs Tulane	3/6/16		20	4-6	.66	0-0	.00	0-0	.00	3	2	5	5.9	1	2	1	0	3	8	9.5
vs USF	3/7/16		18	3-3	1.00	0-0	.00	0-0	.00	3	2	5	5.9	0	1	1	0	0	6	9.4
RMU	03-19-		22	0-1	.00	0-0	.00	2-2	1.00	0	5	5	5.8	0	0	0	0	1	2	9.2
DUQUESNE	03-21-		14	3-5	.60	0-0	.00	0-0	.00	4	1	5	5.8	1	0	1	0	1	6	9.1
vs Mississippi State	03/26/		17	3-5	.60	0-0	.00	1-2	.50	1	1	2	5.7	1	2	1	0	3	7	9.0
vs Texas	03/28/		6	1-1	1.00	0-0	.00	1-2	.50	0	0	0	5.6	3	1	0	0	0	3	8.9
vs Oregon State	04/03/		15	4-8	.50	0-0	.00	0-0	.00	2	3	5	5.5	2	0	0	0	2	8	8.8
Totals		11	683	143-225	.63	0-0	.00	41-54	.75	72	133	205	5.5	60	48	44	12	71	327	8.8

Games played: 37 Minutes/game: 18.5 Points/game: 8.8 FG Pct: 63.6 FT Pct: 75.9

UCONN

Rebounds/game: 5.5 Assists/game: 1.3 Turnovers/game: 1.2 Assist/turnover ratio: 1.1 Steals/game: 1.9

AMERICAN



10-TRIME NATRONAL GRAMPRONS

EIGHT-STRAIGHT FINAL FOUR TRIPS • 16 FINAL FOURS • 40 CONFERENCE CHAMPIONSHIPS 1995, 2000, 2002, 2003, 2004, 2009, 2010, 2013, 2014, 2015 NATIONAL CHAMPIONS

CONN

6-1 • FRESHMAN **GUARD** • #24 O'FALLON. MISSOURI INCARNATE WORD ACADEMY

AT FIRST GLANCE

Was the 2013 and 2015 Gatorade Missouri Player of the Year, one of five finalists for the 2015 Naismith Award as national Player of the Year and Women's Basketball Coaches Association High School All-American ... Named to the USA Today All-USA Coaches Association High School All-American ... Named to the USA Today All-USA and All-USA Missouri first teams ... Selected as a McDonald's All-American and posted eight points and 10 rebounds for the West ... Was a Naismith High School first team All-American ... As a senior, she helped Incarnate Word Academy of St. Louis to its third consecutive Missouri Class 4 state championship title and a 29-2 record by averaging 26.2 points, 13.0 rebounds, 4.1 blocks, 4.1 steals and 2.7 assists ... Selected as the 2014 Missouri Gatorade Player of the Year as a junior after leading the Red Knights to a 31-1 record and the Missouri Class 4 state title by averaging 23.7 points, 9.7 rebounds, and 4.2 steals ... In the state championship game she had 33 points, nine rebounds and five steals to lead the Red Knights to a 60-43 win over Dexter at Mizzou Arena ... Was the 2014 Missouri Basketball Coaches Association (MBCA) Class 4 Player of the Year ... Helped Incarnate Word earn a perfect 31-0 state championship season as a sophomore by averaging 24.6 points, 11.9 rebounds, and 4.0 steals and was the Metro Women's Athletic Association Player of the Year ... Played her freshman year at Jefferson City High School where she averaged 17.9 points, 9.9 rebounds, 4.7 assists, and 3.7 steals. aged 17.9 points, 9.9 rebounds, 4.7 assists, and 3.7 steals.

2015-16 SEASON

2015-16 Game-By-Game

- Tied her career-high 14 points against RMU on 6-of-11 shooting in her NCAA Tournament debut on Mar. 19 Scored a career-high 14 points on 7-of-10 shooting against UCF on Jan. 20
- Recorded her first career double-double on 11 points and 12 rebounds against Cincinnati (Dec.
- Honored as The American's Freshman of the Week twice on Dec. 14 and Dec. 28
- Pulled down a career-best 12 rebounds three times
- Tallied eight points, five rebounds and three steals in her debut against Ohio State (Nov. 16)

CAREER HIGHLIGHTS

• 2015-16 All-Conference Freshman Team

#24 COLLIER, Napheesa

2013-10 Gaille-B	y-Gaiii			1	- 1		-													
				Tota		3-Point	ers	Free th	rows		Rebou	ınds								
Opponent	Date	gs	min	fg-fga	pct	3fg-fga	pct	ft-fta	pct	off	def	tot	avg	pf			blk	stl	pts	avg
at Ohio State	11/16/		16	2-2	1.00	0-0	.00	4-6	.66	1	4	5	5.0	1	0	0	0	3	8	8.0
KANSAS STATE	11-23-		17	1-6	.16	0-0	.00	5-5	1.00	6	4	10	7.5	1	1	1	1	0	7	7.5
NEBRASKA	11-28-		22	5-5	1.00	0-0	.00	0-0	.00	0	2	2	5.7	3	2	5	1	2	10	8.3
at Chattanooga	11/30/		21	4-8	.50	0-0	.00	0-0	.00	3	9	12	7.3	1	1	2	1	6	8	8.3
at DePaul	12/2/1		17	1-2	.50	0-0	.00	0-0	.00	0	2	2	6.2	3	0	1	0	0	2	7.0
NOTRE DAME	12-05-		10	0-2	.00	0-1	.00	0-0	.00	0	1	1	5.3	2	0	2	0	1	0	5.8
at Colgate	12-09-		28	4-10	.40	0-0	.00	2-2	1.00	2	3	5	5.3	3	4	0	0	4	10	6.4
vs Florida State	12-11-	*	32	3-5	.60	0-0	.00	0-0	.00	2	5	7	5.5	0	2	2	2	4	6	6.4
LSU	12-21-	*	32	3-8	.37	0-1	.00	1-1	1.00	5	7	12	6.2	4	0	1	6	4	7	6.4
vs MARYLAND	12/28/	*	13	1-4	.25	0-0	.00	0-0	.00	3	3	6	6.2	1	0	4	0	0	2	6.0
at Cincinnati	12/30/	*	29	4-11	.36	0-0	.00	3-3	1.00	7	5	12	6.7	2	1	2	3	3	11	6.5
TULSA	01-06-	*	19	5-7	.71	0-0	.00	1-1	1.00	3	5	8	6.8	3	0	0	3	1	11	6.8
at Houston	01/08/	*	13	1-2	.50	0-0	.00	0-0	.00	3	0	3	6.5	1	0	0	3	1	2	6.5
at #22/18 USF	01/10/	*	14	1-2	.50	0-0	.00	0-0	.00	1	5	6	6.5	2	0	2	0	0	2	6.1
at Memphis	1/13/1	*	17	3-6	.50	0-0	.00	4-4	1.00	2	2	4	6.3	1	0	1	3	2	10	6.4
TEMPLE	01-16-		22	4-8	.50	0-1	.00	2-2	1.00	3	1	4	6.2	0	2	1	2	1	10	6.6
UCF	01-20-		19	7-10	.70	0-0	.00	0-0	.00	4	3	7	6.2	2	1	1	2	0	14	7.1
at SMU	01/23/		19	3-4	.75	0-0	.00	0-0	.00	2	4	6	6.2	2	1	0	2	2	6	7.0
at Tulsa	01-27-		20	5-7	.71	0-0	.00	2-2	1.00	2	6	8	6.3	4	1	2	1	0	12	7.3
MEMPHIS	01-30-		15	2-2	1.00	0-0	.00	2-2	1.00	0	3	3	6.2	1	2	1	1	1	6	7.2
at Tulane	2/3/16		19	4-5	.80	0-0	.00	2-3	.66	2	4	6	6.1	2	1	0	2	0	10	7.3
ECU	02-06-		12	4-6	.66	0-0	.00	0-0	.00	2	1	3	6.0	0	0	0	0	0	8	7.4
at #2/2 South Carolin	a 02/08/		4	0-1	.00	0-0	.00	0-0	.00	0	1	1	5.8	1	0	0	0	0	0	7.0
at Temple	02/14/		9	0-0	.00	0-0	.00	2-2	1.00	0	1	1	5.6	1	0	1	0	0	2	6.8
CINCINNATI	02-17-	*	22	5-10	.50	1-2	.50	0-0	.00	6	2	8	5.7	2	2	2	1	2	11	7.0
at ECU	02/20/		17	3-7	.42	0-0	.00	2-2	1.00	6	1	7	5.7	4	0	1	0	1	8	7.0
SMU	02-24-		18	1-3	.33	0-1	.00	0-0	.00	2	3	5	5.7	1	3	1	4	2	2	6.9
TULANE	02-27-		14	2-4	.50	0-0	.00	0-0	.00	1	3	4	5.6	1	2	0	2	2	4	6.8
USF	02-29-		13	0-1	.00	0-0	.00	2-2	1.00	3	5	8	5.7	2	1	2	1	0	2	6.6
vs ECU	3/5/16		16	3-5	.60	0-0	.00	0-0	.00	0	1	1	5.6	1	1	0	0	1	6	6.6
vs Tulane	3/6/16		18	3-7	.42	0-1	.00	1-1	1.00	1	2	3	5.5	1	1	1	1	3	7	6.6
vs USF	3/7/16		7	2-3	.66	0-0	.00	0-0	.00	0	1	1	5.3	1	0	0	0	0	4	6.5
RMU	03-19-		21	6-11	.54	1-2	.50	1-1	1.00	5	4	9	5.5	2	1	0	1	0	14	6.7
DUQUESNE	03-21-		13	4-8	.50	0-0	.00	3-4	.75	2	3	5	5.4	2	1	0	1	1	11	6.9
vs Mississippi State	03/26/		14	1-4	.25	0-1	.00	2-2	1.00	0	1	1	5.3	2	1	0	1	0	4	6.8
vs Texas	03/28/		12	4-4	1.00	0-0	.00	1-1	1.00	1	3	4	5.3	0	1	0	0	0	9	6.8
vs Oregon State	04/03/		14	3-6	.50	0-2	.00	0-0	.00	1	1	2	5.2	2	0	1	2	2	6	6.8
Totals		9	638	104-196		2-12	.16	42-46	.91	81	111	192	_	62	_	37	47		252	6.8
		-						0										-		

Games played: 37 Minutes/game: 17.2 Points/game: 6.8 FG Pct: 53 1 3FG Pct: 16.7 FT Pct: 91.3

Rebounds/game: 5.2 Assists/game: 0.9 Turnovers/game: 1.0 Assist/turnover ratio: 0.9 Steals/game: 1.3 Blocks/game: 1.3







20-144ME NATAONAL GHAMPAONS

EIGHT-STRAIGHT FINAL FOUR TRIPS • 16 FINAL FOURS • 40 CONFERENCE CHAMPIONSHIPS 1995, 2000, 2002, 2003, 2004, 2009, 2010, 2013, 2014, 2015 NATIONAL CHAMPIONS



Katie Lou SAMUELSON 6-3 • FRESHMAN **GUARD** • #33 HUNTINGTON BEACH, CALIF. MATER DEI

AT FIRST GLANCE

Honored as the national Player of the Year by Gatorade, USA Today, McDonald's (Morgan Wotten Players of the Year Award), Women's Basketball Coaches Association and the Naismith Trophy following the 2014-15 season ... As a senior, she was named to the Naismith High School and WBCA High School All-American first teams ... Was the USA Today All-USA California Player of the Year and a member of the USA Today All-USA California Player of the Year and a member of the USA Today All-USA and All-California First teams ... Tapped for the Consensus All-American first team ... Chosen as the Gatorade California Player of the Year ... Contributed 12 points, six rebounds and three assists in the McDonald's All-American Game for the West ... Averaged 24.9 points and 8.5 rebounds to help Mater Dei High capture the Trinity League title and the 2015 state regional championship with a 31-3 record ... Tops the Mater Dei single-season record book in points average (29.2), field goal percentage (52.0), free throws percentage (89.4), free throws made (178), free throws attempted (211) and three-pointers made (117) ... Helped Mater Dei win three consecutive Trinity League championships ... Closed out her career as a Monarch with 2,244 points, 760 rebounds and 297 three-pointers, all of which rank second behind former Husky Kaleena Mosqueda-Lewis in Mater Dei history ... In her four-year prep career, she amassed 3,733 points, 922 rebounds, 268 assists, 324 steals and 191 blocked shots ... Was the 2014 California Gatorade Player of the Year, one of three finalists for the 2014 Naismith Award as national Player of the Year, and a USA Today first-team All-American as a junior after averaging 26.3 points, 9.4 rebounds, 2.4 assists, and 2.3 steals in 30 games at Mater Dei in... She shot 62.0 percent from the foul line ... Her scoring average and shooting percentage were single-season school records ... As a sophomore in 2012-13, she helped Mater Dei to a 30-2 record and the California Interscholastic Federation (CIF) Southern Open Division r

rebounds, 2.6 assists, and 2.3 steals,

Dohounds

2015-16 SEASON

- Scored double figures 22 times this season.
- Tallied a career-high 22 points on 7-of-10 shooting and was a perfect 5-for-5 from the free throw line in her NCAA Tournament debut against RMU on Mar. 19
- Had 46 points while shooting 17-of-28 from the field, including 12 three-pointers during The American Tournament
 Recorded back-to-back games with 21 points against SMU (Feb. 24) and Tulane (Feb. 27)
- Went 8-of-12 shooting and made a career-best five three-pointers for 21 points against Temple on Jan. 16
- Sunk four three-pointers on her way to 14 points against Tulsa on Jan. 6 and 19 points against ECU on Feb. 20
- Made a career-high 7-of-8 free throws against LSU (Dec. 21)
 Named The American's Freshman of the Week on Dec. 7, Jan. 18, Feb. 22 and Mar. 1
- Recorded five rebounds and two points in her debut against Ohio State (Nov. 16)

CAREER HIGHLIGHTS

- 2015-16 Conference All-Tournament Team
- 2015-16 All-Conference Freshman Team

#33 SAMUELSON, Katie Lou

2 Pointors - Fronthrows

2015-16 Game-By-Game

				Total		3-Point	ers	Free th	rows	F	Rebou	ınds								
Opponent	Date	gs	min	fg-fga	pct	3fg-fga	pct	ft-fta	pct	off	def	tot	avg	pf	а	t/o	blk	stl	pts	avg
at Ohio State	11/16/		17	1-3	.33	0-2	.00	0-0	.00	0	5	5	5.0	0	0	2	0	0	2	2.0
KANSAS STATE	11-23-		17	2-8	.25	1-7	.14	0-0	.00	0	1	1	3.0	3	2	1	0	1	5	3.5
NEBRASKA	11-28-		22	5-8	.62	2-4	.50	2-2	1.00	1	2	3	3.0	2	3	0	0	2	14	7.0
at Chattanooga	11/30/		20	2-9	.22	1-5	.20	0-0	.00	1	3	4	3.3	0	4	1	0	0	5	6.5
at DePaul	12/2/1		12	4-6	.66	2-4	.50	0-0	.00	0	1	1	2.8	0	1	0	0	1	10	7.2
NOTRE DAME	12-05-		23	4-7	.57	3-6	.50	2-2	1.00	1	2	3	2.8	3	2	3	0	2	13	8.2
at Colgate	12-09-		19	2-6	.33	0-4	.00	0-0	.00	2	2	4	3.0	0	2	0	0	1	4	7.6
vs Florida State	12-11-		3	0-1	.00	0-1	.00	0-0	.00	0	0	0	2.6	0	0	0	0	0	0	6.6
LSU	12-21-	*	32	3-9	.33	1-7	.14	7-8	.87	2	3	5	2.9	2	5	1	0	1	14	7.4
vs MARYLAND	12/28/		16	1-4	.25	1-4	.25	1-2	.50	0	1	1	2.7	1	0	2	0	1	4	7.1
at Cincinnati	12/30/		12	2-6	.33	1-3	.33	1-2	.50	0	2	2	2.6	2	0	1	0	0	6	7.0
TULSA	01-06-		23	5-8	.62	4-6	.66	0-0	.00	0	4	4	2.8	1	5	1	0	0	14	7.6
at Houston	01/08/		27	4-10	.40	2-6	.33	2-2	1.00	2	4	6	3.0	1	3	1	0	1	12	7.9
at #22/18 USF	01/10/		22	3-9	.33	2-6	.33	0-0	.00	1	3	4	3.1	0	1	0	0	1	8	7.9
at Memphis	1/13/1		23	4-7	.57	2-5	.40	1-1	1.00	1	2	3	3.1	0	5	2	0	2	11	8.1
TEMPLE	01-16-	*	24	8-12	.66	5-8	.62	0-0	.00	0	3	3	3.1	1	6	2	0	0	21	8.9
UCF	01-20-	*	28	3-11	.27	2-9	.22	2-2	1.00	0	5	5	3.2	0	7	3	2	2	10	9.0
at SMU	01/23/	*	28	5-12	.41	1-7	.14	2-2	1.00	1	3	4	3.2	2	1	3	0	0	13	9.2
at Tulsa	01-27-	*	32	5-11	.45	3-9	.33	1-1	1.00	0	6	6	3.4	1	0	1	0	1	14	9.5
MEMPHIS	01-30-	*	27	5-10	.50	3-7	.42	0-0	.00	0	3	3	3.4	1	2	5	0	2	13	9.7
at Tulane	2/3/16	*	27	5-9	.55	4-7	.57	0-0	.00	0	4	4	3.4	0	3	0	1	3	14	9.9
ECU	02-06-	*	15	1-4	.25	1-4	.25	0-0	.00	0	0	0	3.2	1	0	0	0	0	3	9.5
at #2/2 South Carolina	02/08/	*	22	1-1	1.00	0-0	.00	0-0	.00	0	3	3	3.2	4	2	1	0	3	2	9.2
at Temple	02/14/	*	34	4-8	.50	0-3	.00	0-0	.00	2	3	5	3.3	3	2	2	1	2	8	9.2
CINCINNATI	02-17-	*	25	4-9	.44	2-5	.40	0-0	.00	0	0	0	3.2	0	3	1	0	3	10	9.2
at ECU	02/20/	*	27	5-7	.71	4-6	.66	5-7	.71	0	5	5	3.2	2	2	1	0	0	19	9.6
SMU	02-24-	*	24	8-13	.61	5-10	.50	0-0	.00	2	3	5	3.3	0	1	1	0	1	21	10.0
TULANE	02-27-		26	7-10	.70	6-9	.66	1-2	.50	0	5	5	3.4	0	1	0	1	1	21	10.4
USF	02-29-	*	31	4-10	.40	1-6	.16	0-0	.00	0	1	1	3.3	4	3	0	0	0	9	10.3
vs ECU	3/5/16	*	29	6-10	.60	3-6	.50	1-1	1.00	0	1	1	3.2	3	4	1	0	1	16	10.5
vs Tulane	3/6/16	*	25	6-7	.85	3-4	.75	2-2	1.00	0	3	3	3.2	1	3	0	0	1	17	10.7
vs USF	3/7/16	*	34	5-11	.45	3-6	.50	0-0	.00	0	7	7	3.3	2	2	3	0	2	13	10.8
RMU	03-19-	*	25	7-10	.70	3-4	.75	5-5	1.00	2	3	5	3.4	1	1	2	0	2	22	11.2
DUQUESNE	03-21-	*	22	1-5	.20	1-4	.25	0-0	.00	0	1	1	3.3	0	1	2	0	0	3	10.9
vs Mississippi State	03/26/	*	28	9-14	.64	2-6	.33	1-2	.50	0	3	3	3.3	2	3	0	0	0	21	11.2
vs Texas	03/28/	*	32	3-6	.50	3-6	.50	0-0	.00	0	6	6	3.4	1	0	2	1	0	9	11.1
vs Oregon State	04/03/	*	17	3-7	.42	1-2	.50	0-0	.00	1	2	3	3.4	1	2	0	0	1	7	11.0
Totals		22	870	147-298	.49	78-198	.39	36-43	.83	19	105	124	3.4	45	82	45	6	38	408	11.0

Games played: 37 Minutes/game: 23.5 Points/game: 11.0 FG Pct: 49.3 3FG Pct: 39.4 FT Pct: 83.7

Rebounds/game: 3.4 Assists/game: 2.2 Turnovers/game: 1.2 Assist/turnover ratio: 1.8 Steals/game: 1.0 Blocks/game: 0.2







10-THIME NATHONAL GHAMPTONS

EIGHT-STRAIGHT FINAL FOUR TRIPS • 16 FINAL FOURS • 40 CONFERENCE CHAMPIONSHIPS 1995, 2000, 2002, 2003, 2004, 2009, 2010, 2013, 2014, 2015 NATIONAL CHAMPIONS

#2 Briana Pulido

CAREER HIGHS-ALL GAMES
Points3, vs. LSU (12/21/15)
FG Made1, Nine Times
FG Atts3, vs. Tulane (2/27/16)
3-Pt. FG
3-Pt. FGA2, Three Times
FT
FT Att
Off. Reb2, vs. Oregon (11/20/13)
Def. Reb
Total Reb
Assists
TO
Blocks
Steals
Minutes
7 10 00 00 00 (12/3/13)
CONFERENCE HIGHS
Points
FG Made
FG Atts3, vs. Tulane (2/27/16)
3-Pt. FG
3-Pt. FGA
FT
FT Att
Off. Reb
Def. Reb
Total Reb
Assists
TO
,
Steals
Minutes6, vs. Tulane (2/27/16)
201E-16 SEASON LIGHS
2015-16 SEASON HIGHS
Points
FG Made
FG Atts3, vs. Tulane (2/27/16)
3-Pt. FG
3-Pt. FGA2, Three Times
FT
FT Att2, vs. Miss. State (3/26/16)
Off. Reb
Def. Reb
Def. Reb
Total Reb
Total Reb
Total Reb
Total Reb
Total Reb

#3 Morgan Tuck

CAREER HIGHS-ALL GAMES
Points26, vs. St. Francis (NY) (3/21/15)
FG Made12, Twice
FG Atts19, at Notre Dame (12/6/14)
3-Pt. FG 4, vs. Oregon State (4/3/16)
3-Pt. FGA 8, vs. Oregon State (4/3/16)
FT
FT Att 13, vs. Notre Dame (12/5/15)
Off. Reb7, at DePaul (12/2/15)
Def. Reb
Total Reb 12, at USF (1/10/16)
Assists8, Twice
TO5, Twice
Blocks 2, Seven Times
Steals 5, at Oregon (12/31/12)
Minutes 40, vs. Notre Dame (4/7/15)
CONFERENCE HIGHS
Points
FG Made 11, vs. Temple (1/14/15)
FG Atts 18, at Temple (2/1/15)
3-Pt. FG3, Twice
3-Pt. FGA6, Twice
FT 5. at Tulane (2/23/15)
FT Att 6, at Tulane (2/23/15)
Off. Reb4, Twice
Def. Reb
Total Reb 12, at USF (1/10/16)
Assists5, Six Times
TO5, at East Carolina (12/31/14)
Blocks2, vs. USF (1/18/15)
Steals 4, vs. Cincinnati (2/3/15)
Minutes37, at USF (1/10/16)
2015-16 SEASON HIGHS
Points 22, at USF (1/10/16)
FG Made10, at Colgate (12/9/15)
FG Atts17, Twice
3-Pt. FG 4, vs. Oregon State (4/3/16)
3-Pt. FGA 8, vs. Oregon State (4/3/16)
FT
FT Att 13, vs. Notre Dame (12/5/15)
Off. Reb7, at DePaul (12/2/15)
Def. Reb
Total Reb 12, at USF (1/10/16)
Assists
TO
Blocks
Steals3, Twice
Minutes 37 Twice

#4 Moriah Jefferson

CAREER HIGHS-ALL GAMES

Points
· ·
FG Made
FG Atts
3-Pt. FG6, vs. Duquesne (3/21/16)
3-Pt. FGA
FT8, vs. Green Bay (11/30/14)
FT Att 8, vs. Green Bay (11/30/14)
Off. Reb
Def. Reb 6, Twice
Total Reb 8, at USF (2/16/14)
Assists
TO 6, Twice
Blocks2, at Temple (2/14/16)
Steals
Minutes40, Six Times
CONFERENCE HIGHS
Points25, at Temple (2/14/16)
FG Made10, at Temple (2/14/16)
FG Atts15, at Temple (2/14/16)
3-Pt. FG4, Three Times
3-Pt. FGA 6, Three Times
FT6, vs. SMU (2/24/16)
FT Att6, vs. SMU (2/24/16)
Off. Reb
Def. Reb
Total Reb
Assists
TO
Blocks
Steals
Minutes
14111 lutes40, vs. Louisville (2/3/14)
2015-16 SEASON HIGHS
Points25, at Temple (2/14/16)
FG Made
FG Atts
3-Pt. FG6, vs. Duquesne (3/21/16)
3-Pt. FGA
FT6, Twice
FT Att6, Twice
Off. Reb3, at Memphis (1/13/16)
Def. Reb 5, at Tulane (2/3/16)
Total Reb
Assists9, Twice
TO6, at Chattanooga (11/30/15)
Blocks2, Twice
Steals 8, at Temple (2/14/16)
Minutes40, Three Times







10-THIME NATHONAL GHAMPIONS

EIGHT-STRAIGHT FINAL FOUR TRIPS • 16 FINAL FOURS • 40 CONFERENCE CHAMPIONSHIPS 1995, 2000, 2002, 2003, 2004, 2009, 2010, 2013, 2014, 2015 NATIONAL CHAMPIONS

#11 Kia Nurse

CAREER HIGHS-ALL GAMES
Points 22, vs. Creighton (11/23/14)
FG Made8, vs. East Carolina (2/6/16)
FG Atts 15, vs. DePaul (12/19/14)
3-Pt. FG4, Eight Times
3-Pt. FGA 10, vs. DePaul (12/19/14)
FT
FT Att
Off. Reb3, vs. Dayton (3/30/15)
Def. Reb
Total Reb
Assists
TO
Blocks
Steals
Minutes 39, at South Carolina (2/8/16)
CONFERENCE HIGHS
Points 20, vs. East Carolina (2/6/16)
FG Made8, vs. East Carolina (2/6/16)
FG Atts12, vs. Tulane (2/14/15)
3-Pt. FG
3-Pt. FGA
FT
FT Att
Off. Reb2, Seven Times
Def. Reb 4, Three Times
Total Reb 6, at Memphis (2/7/15)
Assists
TO6, at Temple (2/14/16)
Blocks 1, Six Times
Steals 5, vs. UCF (1/20/16)
Minutes35, vs. USF (2/29/16)
201E 16 SEASON HIGHS
2015-16 SEASON HIGHS
Points20, vs. East Carolina (2/6/16)
FG Made 8, vs. East Carolina (2/6/16)
FG Atts 12, vs. LSU (12/21/15)
3-Pt. FG4, Three Times
3-Pt. FGA
FT6, Twice
FT Att9, at Ohio State (11/16/15)
Off. Reb2, Three Times
Def. Reb 4, vs. Kansas State (11/23/15)
Total Reb4, Twice
Assists
TO 6, at Temple (2/14/16)
Blocks
Steals5, Three Times
Minutes39, at South Carolina (2/8/16)

#12 Saniya Chong

CADEED	HIGHS-ALL GAMES
	20, at Stanford (11/17/14)
	8, at Stanford (11/17/14)
	13, Twice
	4, Six Times
	9, at Stanford (11/17/14)
	3, Twice
	7, vs. UCF (2/10/14)
	10, vs. UCF (2/10/14)
	4, vs. Robert Morris (3/19/16)
	2, Twice
	3, Twice
Minutes	37, at USF (2/16/14)
CONFED	ENCE HIGHS
	7, vs. UCF (2/10/14)
	13 vs. UCF (2/10/14)
	4, Three Times
	6, at Memphis (1/4/14)
	3, Twice
	7, vs. UCF (2/10/14)
	10, vs. UCF (2/10/14)
	3, Four Times
	2, at East Carolina (12/31/14)
	2, Eight Times
Minutes	37, at USF (2/16/14)
2015-16	SEASON HIGHS
	6, vs. Tulsa (1/6/16)
	11, vs. Tulsa (1/6/16)
	4, vs. Tulsa (1/6/16)
	8, vs. Tulsa (1/6/16)
	3, at Chattanooga (11/30/15)
	4, at Chattanooga (11/30/15)
	3, vs. East Carolina (2/6/16)
	4, vs. Tulsa (1/6/16)
	4, Four Times
	4, vs. Tulsa (1/6/16)
	4, vs. Robert Morris (3/19/16)
	1, Twice
Minutes	29, vs. Tulsa (1/6/16)

#15 Gabby Williams

CAREER HIGHS-ALL GAMES

CAREER HIGHS	S-ALL GAMES
Points	19, Twice
FG Made	9, Twice
FG Atts13,	, at Memphis (2/7/15)
3-Pt. FG	
3-Pt. FGA	
FT6, v	
FT Att	
Off. Reb	
Def. Reb	
Total Reb	
Assists	
TO	
Blocks3	
Steals	
	,
Minutes	31, IWICE
CONFEDENCE	нтене
CONFERENCE I	
Points	
FG Made	,
FG Atts13,	
3-Pt. FG	•
3-Pt. FGA	* * * * *
FT6, v	
FT Att	
Off. Reb	•
Def. Reb	
Total Reb	
Assists	5, vs. Tulsa (1/6/16)
TO	
Blocks3	, at Memphis (2/7/15)
Steals	5, Twice
Minutes	31, Twice
2015-16 SEAS	
Points	
FG Made	9, Twice
FG Atts	11, vs. UCF (1/20/16)
3-Pt. FG	
3-Pt. FGA	N/A
FT6, v	rs. Memphis (1/30/16)
FT Att6, v	
	3. Memphis (1/30/10)
Off. Reb6,	at Memphis (1/13/16)
Off. Reb	at Memphis (1/13/16) 9, Twice
Off. Reb	at Memphis (1/13/16) 9, Twice 12, Twice
Off. Reb. 6, Def. Reb Total Reb Assists	at Memphis (1/13/16) 9, Twice 12, Twice 5, vs. Tulsa (1/6/16)
Off. Reb	at Memphis (1/13/16) 9, Twice 12, Twice 5, vs. Tulsa (1/6/16) 5, Twice
Off. Reb. 6, Def. Reb Total Reb Assists TO Blocks	at Memphis (1/13/16) 9, Twice 12, Twice 5, vs. Tulsa (1/6/16) 5, Twice 2, Twice
Off. Reb	at Memphis (1/13/16) 9, Twice 12, Twice 5, vs. Tulsa (1/6/16) 5, Twice 2, Twice , vs. Tulane (2/27/16)







10-THIME NATHONAL GHAMPTONS

EIGHT-STRAIGHT FINAL FOUR TRIPS • 16 FINAL FOURS • 40 CONFERENCE CHAMPIONSHIPS 1995, 2000, 2002, 2003, 2004, 2009, 2010, 2013, 2014, 2015 NATIONAL CHAMPIONS

#20 Tierney Lawlor

CAREER HIGH	ALL CAMES
CAREER HIGHS	
Points	
FG Made	
FG Atts	·
3-Pt. FG	
3-Pt. FGA5, vs	. UC-Davis (12/5/13)
FT2	
FT Att	2, Four Times
Off. Reb	2, at Tulsa (1/27/16)
Def. Reb 2, v	s. Hartford (11/9/13)
Total Reb	2, Three Times
Assists	2, Three Times
то	2, vs. UCF (1/20/16)
Blocks	
Steals	
Minutes 13, vs. M	
	(12,20,10)
CONFERENCE H	IIGHS
Points	
FG Made	
FG Atts	
3-Pt. FG	
3-Pt. FGA	
FT2	
FT Att2	
Off. Reb	, , , , ,
Def. Reb	
Total Reb	
Assists	
TO	
Blocks	
Steals	
Minutes9, vs	s. Cincinnati (2/3/15)
2015-16 SEASO	N HIGHS
Points	
FG Made	The state of the s
FG Atts.	
3-Pt. FG	
3-Pt. FGA	
	I, vs. LSU (12/21/15)
FT Att	
Off. Reb	
Def. Reb1, at Cha	
Total Reb	
Assists	
то	
Blocks	
Steals	
Minutes6,	at Colgate (12/9/15)

#22 Courtney Ekmark

CAREER HIGHS-ALL GAMES
Points
FG Made3, Four Times
FG Atts
3-Pt. FG
3-Pt. FGA4, Three Times
FT1, Four Times
FT Att2, Four Times
Off. Reb3, vs. Rutgers (3/23/15)
Def. Reb
Total Reb4, Four Times
Assists
TO4, at UCF (1/21/15)
Blocks 1, at Ohio State (11/16/15)
Steals3, at UC Davis (11/14/14)
Minutes 23, at Cincinnati (1/25/15)
2, 22 2 2 2, 2,
CONFERENCE HIGHS
Points
FG Made3, Three Times
FG Atts6, Twice
3-Pt. FG
3-Pt. FGA4, Three Times
FT1, Twice
FT Att2, Twice
Off. Reb2, Three Times
Def. Reb3, at UCF (1/21/15)
Total Reb 4, Twice
Assists3, Twice
TO4, at UCF (1/21/15)
BlocksN/A
Steals2, Twice
Minutes 23, at Cincinnati (1/25/15)
2015-16 SEASON HIGHS
Points
FG Made3, at Colgate (12/9/15)
FG Atts
3-Pt. FG
3-Pt. FGA4, at Memphis (1/13/16)
FT
FT Att
Off. Reb
Def. Reb
Total Reb4, at Colgate (12/9/15)
Assists3, vs. Tulsa (1/6/16)
TO
Blocks
Steals
Minutes19, Twice

#24 Napheesa Collier

CAREER HIGHS-ALL GAMES
Points
FG Made7, vs. UCF (1/20/16)
FG Atts 11, Twice
3-Pt. FG
3-Pt. FGA
FT5, vs. Kansas State (11/23/15)
FT Att 6, at Ohio State (11/16/15)
Off. Reb7, at Cincinnati (12/30/15)
Def. Reb 9, at Chattanooga (11/30/15)
Total Reb
Assists
TO5, vs. Nebraska (11/28/15)
Blocks6, vs. LSU (12/21/15)
Steals 6, at Chattanooga (11/30/15)
Minutes 32, Twice
CONFERENCE HIGHS
Points14, vs. UCF (1/20/16)
FG Made7, vs. UCF (1/20/16)
FG Atts11, at Cincinnati (12/30/15)
3-Pt. FG
3-Pt. FGA
FT
FT Att4, at Memphis (1/13/16)
Off. Reb
Def. Reb
Total Reb 12, at Cincinnati (12/30/15)
Assists3, vs. SMU (2/24/16)
TO
Blocks4, vs. SMU (2/24/16)
Steals3, at Cincinnati (12/30/15)
Minutes29, at Cincinnati (12/30/15)
2015-16 SEASON HIGHS
Points
FG Made7, vs. UCF (1/20/16)
FG Atts
·
3-Pt. FG
FT5, vs. Kansas State (11/23/15)
FT Att
Off. Reb
Def. Reb 9, at Chattanooga (11/30/15)
Total Reb
Assists
TO5, vs. Nebraska (11/28/15)
Blocks6, vs. LSU (12/21/15)
Steals 6, at Chattanooga (11/30/15)
Minutes 32, Twice







10-THIME NATHONAL GHAMPIONS

EIGHT-STRAIGHT FINAL FOUR TRIPS • 16 FINAL FOURS • 40 CONFERENCE CHAMPIONSHIPS 1995, 2000, 2002, 2003, 2004, 2009, 2010, 2013, 2014, 2015 NATIONAL CHAMPIONS

#30 Breanna Stewart

CAREER HIGHS-ALL GAMES
Points37, at Temple (1/28/14)
FG Made15, at Temple (1/28/14)
FG Atts25, vs. USF (2/29/16)
3-Pt. FG5, vs. USF (1/26/14)
3-Pt. FGA9, vs. USF (1/26/14)
FT
FT Att
Off. Reb
Def. Reb 12, vs. Notre Dame (4/7/15)
Total Reb
Assists
TO7, vs. Green Bay (11/30/14)
Blocks 9, at SMU (1/23/16)
Steals
Minutes44, at Stanford (11/17/14)
CONFERENCE HIGHS
Points37 at Temple (1/28/14)
FG Made15, at Temple (1/28/14)
FG Atts25, vs. USF (2/29/16)
3-Pt. FG5, vs. USF (1/26/14)
3-Pt. FGA9, vs. USF (1/26/14)
FT
FT Att9, Twice
Off. Reb6, vs. Seton Hall (2/23/13)
Def. Reb10, Three Times
Total Reb14, at Louisville (3/3/14)
Assists
TO6, at Houston (2/22/14)
Blocks
Steals
Minutes 40, at Notre Dame (3/4/13)
201E 16 SEASON LICUS
2015-16 SEASON HIGHS
Points
FG Made 12, vs. Notre Dame (12/5/15)
FG Atts25, vs. USF (2/29/16)
3-Pt. FG3, Four Times
3-Pt. FGA6, at DePaul (12/2/15)
FT
FT Att 10, vs. Kansas State (11/23/15)
Off. Reb5, Twice
Def. Reb11, Twice
Total Reb 14, vs. Miss. State (3/26/16)
Assists
TO 5, vs. Texas (3/29/16)
Blocks 9, at SMU (1/23/16)
Steals
(5, 15, 10)

Minutes40, Twice

#33 Katie Lou Samuelson

CARFER HIGHS-ALL GAMES

Points 22, vs. Robert Morris (3/19/16)
(0, -0, -0,
FG Made9, vs. Miss. State (3/26/16)
FG Atts14, vs. Miss. State (3/26/16)
3-Pt. FG6, vs. Tulane (2/27/16)
3-Pt. FGA 10, vs. SMU (2/24/16)
FT
FT Att 8, vs. LSU (12/21/15)
Off. Reb
Def. Reb
Total Reb
Assists
TO5, vs. Memphis (1/30/16)
Blocks2, vs. UCF (1/20/16)
Steals
Minutes34, at Temple (2/14/16)
Millutes
CONFERENCE HIGHS
Points21, Three Times FG Made8, Twice
·
FG Atts
3-Pt. FG
3-Pt. FGA 10, vs. SMU (2/24/16)
FT5, at East Carolina (2/20/16)
FT Att
Off. Reb2, at Houston (1/8/16)
Def. Reb
Total Reb
Assists7, vs. UCF (1/20/16)
TO5, vs. Memphis (1/30/16)
Blocks2, vs. UCF (1/20/16)
, , , ,
Steals3, Twice
Steals3, Twice Minutes34, at Temple (2/14/16)
Steals
Steals 3, Twice Minutes 34, at Temple (2/14/16) 2015-16 SEASON HIGHS Points 22, vs. Robert Morris (3/19/16) FG Made 9, vs. Miss. State (3/26/16) FG Atts 14, vs. Miss. State (3/26/16) 3-Pt. FG 6, vs. Tulane (2/27/16) 3-Pt. FGA 10, vs. SMU (2/24/16) FT 7, vs. LSU (12/21/15)
Steals 3, Twice Minutes 34, at Temple (2/14/16) 2015-16 SEASON HIGHS Points 22, vs. Robert Morris (3/19/16) FG Made 9, vs. Miss. State (3/26/16) FG Atts 14, vs. Miss. State (3/26/16) 3-Pt. FG 6, vs. Tulane (2/27/16) 3-Pt. FGA 10, vs. SMU (2/24/16) FT 7, vs. LSU (12/21/15) FT Att 8, vs. LSU (12/21/15)
Steals 3, Twice Minutes 34, at Temple (2/14/16) 2015-16 SEASON HIGHS Points 22, vs. Robert Morris (3/19/16) FG Made 9, vs. Miss. State (3/26/16) FG Atts 14, vs. Miss. State (3/26/16) 3-Pt. FG 6, vs. Tulane (2/27/16) 3-Pt. FGA 10, vs. SMU (2/24/16) FT 7, vs. LSU (12/21/15) FT Att 8, vs. LSU (12/21/15) Off. Reb 2, Four Times
Steals 3, Twice Minutes 34, at Temple (2/14/16) 2015-16 SEASON HIGHS Points 22, vs. Robert Morris (3/19/16) FG Made 9, vs. Miss. State (3/26/16) FG Atts 14, vs. Miss. State (3/26/16) 3-Pt. FG 6, vs. Tulane (2/27/16) 3-Pt. FGA 10, vs. SMU (2/24/16) FT 7, vs. LSU (12/21/15) FT Att 8, vs. LSU (12/21/15) Off. Reb 2, Four Times Def. Reb 7, vs. USF (3/7/16)
Steals 3, Twice Minutes 34, at Temple (2/14/16) 2015-16 SEASON HIGHS Points 22, vs. Robert Morris (3/19/16) FG Made 9, vs. Miss. State (3/26/16) FG Atts 14, vs. Miss. State (3/26/16) 3-Pt. FG 6, vs. Tulane (2/27/16) 3-Pt. FGA 10, vs. SMU (2/24/16) FT 7, vs. LSU (12/21/15) FT Att 8, vs. LSU (12/21/15) Off. Reb 2, Four Times Def. Reb 7, vs. USF (3/7/16) Total Reb 7, vs. USF (3/7/16)
Steals 3, Twice Minutes 34, at Temple (2/14/16) 2015-16 SEASON HIGHS Points 22, vs. Robert Morris (3/19/16) FG Made 9, vs. Miss. State (3/26/16) FG Atts 14, vs. Miss. State (3/26/16) 3-Pt. FG 6, vs. Tulane (2/27/16) 3-Pt. FGA 10, vs. SMU (2/24/16) FT 7, vs. LSU (12/21/15) FT Att 8, vs. LSU (12/21/15) Off. Reb 2, Four Times Def. Reb 7, vs. USF (3/7/16) Total Reb 7, vs. USF (3/7/16) Assists 7, vs. UCF (1/20/16)
Steals 3, Twice Minutes 34, at Temple (2/14/16) 2015-16 SEASON HIGHS Points 22, vs. Robert Morris (3/19/16) FG Made 9, vs. Miss. State (3/26/16) FG Atts 14, vs. Miss. State (3/26/16) 3-Pt. FG 6, vs. Tulane (2/27/16) 3-Pt. FGA 10, vs. SMU (2/24/16) FT 7, vs. LSU (12/21/15) FT Att 8, vs. LSU (12/21/15) Off. Reb 2, Four Times Def. Reb 7, vs. USF (3/7/16) Total Reb 7, vs. USF (3/7/16) Assists 7, vs. UCF (1/20/16) TO 5, vs. Memphis (1/30/16)
Steals 3, Twice Minutes 34, at Temple (2/14/16) 2015-16 SEASON HIGHS Points 22, vs. Robert Morris (3/19/16) FG Made 9, vs. Miss. State (3/26/16) FG Atts 14, vs. Miss. State (3/26/16) 3-Pt. FG 6, vs. Tulane (2/27/16) 3-Pt. FGA 10, vs. SMU (2/24/16) FT 7, vs. LSU (12/21/15) FT Att 8, vs. LSU (12/21/15) Off. Reb 2, Four Times Def. Reb 7, vs. USF (3/7/16) Total Reb 7, vs. USF (3/7/16) Assists 7, vs. UCF (1/20/16) TO 5, vs. Memphis (1/30/16) Blocks 2, vs. UCF (1/20/16)
Steals 3, Twice Minutes 34, at Temple (2/14/16) 2015-16 SEASON HIGHS Points 22, vs. Robert Morris (3/19/16) FG Made 9, vs. Miss. State (3/26/16) FG Atts 14, vs. Miss. State (3/26/16) 3-Pt. FG 6, vs. Tulane (2/27/16) 3-Pt. FGA 10, vs. SMU (2/24/16) FT 7, vs. LSU (12/21/15) FT Att 8, vs. LSU (12/21/15) Off. Reb 2, Four Times Def. Reb 7, vs. USF (3/7/16) Total Reb 7, vs. USF (3/7/16) Assists 7, vs. UCF (1/20/16) TO 5, vs. Memphis (1/30/16)







10-THIME NATHONAL GHAMPTONS

EIGHT-STRAIGHT FINAL FOUR TRIPS • 16 FINAL FOURS • 40 CONFERENCE CHAMPIONSHIPS 1995, 2000, 2002, 2003, 2004, 2009, 2010, 2013, 2014, 2015 NATIONAL CHAMPIONS

#51 Natalie Butler

CAREER HIGHS-ALL GAMES
Points24, at Creighton (1/1/14)
FG Made9, Twice
FG Atts17, vs. Xavier (1/8/14)
3-Pt. FGN/A
3-Pt. FGAN/A
FT
FT Att11, at Alaska Anch. (11/27/13)
Off. Reb11, at Xavier (1/8/14)
Def. Reb15 vs. Providence (3/1/14)
Total Reb20, Twice
Assists5, vs. Butler (1/11/14)
TO6, Twice
Blocks 6, vs. Xavier (3/8/14)
Steals4, at Houston (1/8/16)
Minutes45, vs. Creighton (1/1/14)

CONFERENCE HIGHS

Points	24, at Creighton (1/1/14)
FG Made	9, Twice
FG Atts	17, vs. Xavier (1/8/14)
3-Pt. FG	N/A
3-Pt. FGA	N/A
FT	8, vs. Creighton (1/1/14)
FT Att	8, Four Times
Off. Reb	11 at Xavier (1/8/14)
Def. Reb	15 vs. Providence (3/1/14)
Total Reb	20 , Two Times
Assists	5, vs. Butler (1/11/14)
TO	5, Three Times
Blocks	6, vs. Xavier (3/8/14)
Steals	4, at Houston (1/8/16)
Minutes	45, vs. Creighton (1/1/14)

2015-16 SEASON HIGHS

Huskies By The Numbers Double Figure Performances

Stewart: 133 Jefferson: 85 Tuck: 68 Nurse: 38 Williams: 33 Butler: 33 Samuelson: 22 Chong: 16 Collier: 12

Huskies By The Numbers 20-Plus Performances

Stewart: 64 Tuck: 13 Jefferson: 8 Samuelson: 5 Butler: 3 Nurse: 2 Chong: 1

Huskies By The Numbers 30-Plus Performances

Stewart: 2

Season Quarter Lows/Highs

UConn Points High: 41 vs. RMU UConn Points Low: 8, vs. Tulane Opp. Points High: 26 vs. Maryland Opp. Points Low: 3, Twice





Individual Career History

Season Graph Gra
Season Gp-gs min/avg Formation F
Season Gp-gs min/avg Fg-fga pct Fg-fga
Total Gg-fga pct F-Throws Rebounds Gg-fga pct Gg-f
Season gp-gs min/avg fg-fga pcl fg-fga pcl fg-fga pcl ft-fta pcl off def tot avg pf fo ast to blk stl pts avg 2014-15 28-0 272/9.7 21-64 .328 10-37 .270 1-6 .167 16 23 39 1.4 12 0 19 13 0 6 53 1.9
2015-16 32-0 293/9.2 25-56 .446 13-36 .361 3-6 .500 8 28 36 1.1 13 0 23 21 1 12 66 2.1 TOTAL 60-0 565/9.4 46-120 .383 23-73 .315 4-12 .333 24 51 .75 1.3 25 0 42 34 1 18 119 2.0
Season gp-gs min/avg fg-fga pct fg-fga
Season qp-qs min/avg fq-fqa pct fq-fqa pct ff-ftha pct off def tot avg pf fo ast to blk stl pts avg 2012-13 39-2 677/17.4 73-172 .424 17-64 .266 19-25 .760 13 51 64 1.6 56 0 69 49 2 52 182 4.7 2013-14 40-40 1187/29.7 157-273 .575 33-79 .418 53-69 .768 33 103 136 3.4 62 1 195 66 9 106 400 10.0 2014-15 39-39 1121/28.7 193-329 .587 56-113 .496 43-51 .843 23 89 112 2.9 58 1 191 62 5 100 485 12.4 2015-16 36-35 1107/30.8 180-323 .557 5
Season gp-gs min/avg fg-fga pct fg-fga pct ft-fta pct off def tot avg pf fo ast to blk stl pts avg 2012-13 39-2 677/17.4 73-172 .424 17-64 .266 19-25 .760 13 51 64 1.6 56 0 69 49 2 52 182 4.7 2013-14 40-40 1187/29.7 157-273 .575 33-79 .418 53-69 .768 33 103 136 3.4 62 1 195 66 9 106 400 10.0 2014-15 39-39 1121/28.7 193-329 .587 56-113 .496 43-51 .843 23 89 112 2.9 58 1 191 62 5 100 485 12.4 2015-16 36-35 1107/30.8 180-323 .557 51-
2012-13 39-2 677/17.4 73-172 .424 17-64 .266 19-25 .760 13 51 64 1.6 56 0 69 49 2 52 182 4.7 2013-14 40-40 1187/29.7 157-273 .575 33-79 .418 53-69 .768 33 103 136 3.4 62 1 195 66 9 106 400 10.0 2014-15 39-39 1121/28.7 193-329 .587 56-113 .496 43-51 .843 23 89 112 2.9 58 1 191 62 5 100 485 12.4 2015-16 36-35 1107/30.8 180-323 .557 51-117 .436 41-45 .911 24 67 91 2.5 45 0 199 71 8 94 452 12.6 TOTAL 154-116 4092/26.6 603-1097 .550 157-373 .421 156-190 .821 93 310 403 2.6 221 2 654 248 24 352 1519 9.9 Season gp-gs min/avg fg-fga pct fg-fga pct ft-fta pct off def tot avg pf fo ast to blk stl pts avg 2013-14 31-0 115/3.7 12-29 .414 8-19 .421 1-4 .250 1 10 11 0.4 9 0 3 3 0 2 33 1.1
2014-15 39-39 1121/28.7 193-329 .587 56-113 .496 43-51 .843 23 89 112 2.9 58 1 191 62 5 100 485 12.4 2015-16 36-35 1107/30.8 180-323 .557 51-117 .436 41-45 .911 24 67 91 2.5 45 0 199 71 8 94 452 12.6 TOTAL 154-116 4092/26.6 603-1097 .550 157-373 .421 156-190 .821 93 310 403 2.6 221 2 654 248 24 352 1519 9.9 Season gp-gs min/avg fg-fga pct fg-fga pct fg-fga pct ft-fta pct off def tot avg pf fo ast to blk stl pts avg 2013-14 31-0 115/3.7 12-29 .414 8-19 .421 1-4 .250 1 10 11 0.4 9 0 3 3 0 2 33 1.1
2015-16 36-35 1107/30.8 180-323 .557 51-117 .436 41-45 .911 24 67 91 2.5 45 0 199 71 8 94 452 12.6 TOTAL 154-116 4092/26.6 603-1097 .550 157-373 .421 156-190 .821 93 310 403 2.6 221 2 654 248 24 352 1519 9.9 LAWLOR, Tierney
LAWLOR, Tierney LAWLOR, Tierney Season gp-gs min/avg fg-fga pct ft-fta pct off def tot avg pf fo ast to blk stl pts avg 2013-14 31-0 115/3.7 12-29 .414 8-19 .421 1-4 .250 1 10 11 0.4 9 0 3 3 0 2 33 1.1
Season gp-gs min/avg fg-fga pct fg-fga pct ft-fta pct off def tot avg pf fo ast to blk stl pts avg 2013-14 31-0 115/3.7 12-29 .414 8-19 .421 1-4 .250 1 10 11 0.4 9 0 3 3 0 2 33 1.1
Season gp-gs min/avg fg-fga pct fg-fga pct ft-fta pct off def tot avg pf fo ast to blk stl pts avg 2013-14 31-0 115/3.7 12-29 .414 8-19 .421 1-4 .250 1 10 11 0.4 9 0 3 3 0 2 33 1.1
2013-14 31-0 115/3.7 12-29 .414 8-19 .421 1-4 .250 1 10 11 0.4 9 0 3 3 0 2 33 1.1
2014-15 33-0 128/3.9 4-24 .167 3-17 .176 2-2 1.000 6 7 13 0.4 7 0 8 4 0 5 13 0.4 2015-16 29-0 89/3.1 3-7 .429 2-5 .400 1-2 .500 2 1 3 0.1 1 0 5 6 0 2 9 0.3
TOTAL 93-0 332/3.6 19-60 .317 13-41 .317 4-8 .500 9 18 27 0.3 17 0 16 13 0 9 55 0.6
NURSE, Kia
Total 3-Point F-Throws Rebounds Scoring
<u>Season gp-gs min/avg fg-fga pct fg-fga pct ft-fta pct off def tot avg pf fo ast to blk stl pts avg 2014-15 39-36 976/25.0 138-284 .486 53-130 .408 70-97 .722 34 88 122 3.1 60 1 108 61 2 55 399 10.2</u>
2015-16 37-37 1035/28.0 124-281 .441 50-136 .368 47-63 .746 17 52 69 1.9 54 0 103 52 6 49 345 9.3
TOTAL 76-73 2011/26.5 262-565 .464 103-266 .387 117-160 .731 51 140 191 2.5 114 1 211 113 8 104 744 9.8
PULIDO, Briana
Total 3-Point F-Throws Rebounds Scoring
<u>Season gp-gs min/avg fg-fga pct fg-fga pct ft-fta pct off def tot avg pf fo ast to blk stl pts avg 2013-14 28-0 63/2.3 3-12 .250 0-2 .000 0-2 .000 2 7 9 0.3 2 0 3 1 0 2 6 0.2</u>
2014-15 32-0 79/2.5 3-13 .231 1-4 .250 0-0 .000 0 9 9 0.3 0 0 3 8 2 2 7 0.2
2015-16 26-1 68/2.6 3-17 .176 1-10 .100 1-2 .500 0 4 4 0.2 2 0 2 1 1 1 1 8 0.3 TOTAL 86-1 210/2.4 9-42 .214 2-16 .125 1-4 .250 2 20 22 0.3 4 0 8 10 3 5 21 0.2

Individual Career History

						SAN	/UELSON,	. Katie	Lou										
			Total		3-Point		F-Throw				ounds								Scoring
Season 2015-16	gp-gs 37-22	min/avg 870/23.5	fg-fga 147-298	.493	fg-fga 78-198	.394	ft-fta 36-43	.837	off 19	def 105	124	3.4	pf 45	fo 0	ast 82	45	blk 6	38	pts avg 408 11.0
TOTAL	37-22	870/23.5	147-298	.493	76-196 78-198	.394	36-43	.837	19	105	124	3.4	45 45	0	82	45	6	38	408 11.0
						S	TEWART,	Brean	na										
			Total		3-Point		F-Throw	S		Rebo	ounds								Scoring
Season	gp-gs	min/avg	fg-fga	pct	fg-fga	pct	ft-fta	pct	off	def	tot	avg	pf	fo	ast	to	blk	stl	pts avg
2012-13	36-14	854/23.7	191-376	.508	28-84	.333	87-112	.777	78	151	229	6.4	56	0	35	54	74	41	497 13.8
2013-14 2014-15		1221/30.5 1104/28.3	291-586 264-490	.497 .539	48-140 30-96	.343	147-190 128-159	.774 .805	92 83	232 220	324 303	8.1 7.8	62 65	0	122 122	67 76	110 104	63 61	777 19.4 686 17.6
2014-15			267-456	.586	43-100	.430	115-139	.827	78	235	313	8.7	47	0	141	57	124	67	692 19.2
TOTAL		4218/27.9		.531	149-420	.355	477-600	.795	331	838	1169	7.7	230	0	420	254	412	232	2652 17.6
							THER M	oraon											
							TUCK, M	organ											
			Total	1	3-Point		TUCK, Mo			Rebo	ounds								Scoring
Season	gp-gs	min/avg	fg-fga	pct	fg-fga	pct	F-Throw ft-fta	s pct	off	def	tot	avg	pf	fo	ast	to	blk	stl	pts avg
2012-13	35-2	554/15.8	fg-fga 89-196	.454	fg-fga 13-45	.289	F-Throw ft-fta 34-51	s pct .667	off 41	def 79	tot 120	3.4	37	1	47	43	blk 9	stl	pts avg 225 6.4
2012-13 2013-14	35-2 8-0	554/15.8 116/14.5	fg-fga 89-196 24-49	.454 .490	fg-fga 13-45 7-17	.289 .412	F-Throw ft-fta 34-51 5-9	s pct .667 .556	off 41 11	79 8	120 19	3.4 2.4	37 9		47 8	43 11	9 1	19 4	pts avg 225 6.4 60 7.5
2012-13	35-2	554/15.8	fg-fga 89-196	.454	fg-fga 13-45	.289	F-Throw ft-fta 34-51	s pct .667	off 41	def 79	tot 120	3.4	37	1	47	43			pts avg 225 6.4
2012-13 2013-14 2014-15	35-2 8-0 39-37	554/15.8 116/14.5 995/25.5	fg-fga 89-196 24-49 239-401	.454 .490 .596	fg-fga 13-45 7-17 21-72	.289 .412 .292	F-Throw ft-fta 34-51 5-9 63-84	s pct .667 .556 .750	off 41 11 79	79 8 137	120 19 216	3.4 2.4 5.5	37 9 65	1 0 1	47 8 115	43 11 67	9 1 13	19 4 31	pts avg 225 6.4 60 7.5 562 14.4
2012-13 2013-14 2014-15 2015-16	35-2 8-0 39-37 32-31	554/15.8 116/14.5 995/25.5 848/26.5	fg-fga 89-196 24-49 239-401 174-337	.454 .490 .596 .516	fg-fga 13-45 7-17 21-72 28-85	.289 .412 .292 .329 .315	F-Throw ft-fta 34-51 5-9 63-84 56-72 158-216	s pct .667 .556 .750 .778	off 41 11 79 61 192	79 8 137 121	120 19 216 182	3.4 2.4 5.5 5.7	37 9 65 40	1 0 1 0	47 8 115 109	43 11 67 47	9 1 13 9	19 4 31 26	pts avg 225 6.4 60 7.5 562 14.4 432 13.5
2012-13 2013-14 2014-15 2015-16	35-2 8-0 39-37 32-31	554/15.8 116/14.5 995/25.5 848/26.5	fq-fga 89-196 24-49 239-401 174-337 526-983	.454 .490 .596 .516	fg-fga 13-45 7-17 21-72 28-85 69-219	.289 .412 .292 .329 .315	F-Throw ft-fta 34-51 5-9 63-84 56-72 158-216	s pct .667 .556 .750 .778 .731	off 41 11 79 61 192	79 8 137 121 345	120 19 216 182 537	3.4 2.4 5.5 5.7	37 9 65 40	1 0 1 0	47 8 115 109	43 11 67 47	9 1 13 9	19 4 31 26	pts avg 225 6.4 60 7.5 562 14.4 432 13.5 1279 11.2
2012-13 2013-14 2014-15 2015-16 TOTAL	35-2 8-0 39-37 32-31 114-70	554/15.8 116/14.5 995/25.5 848/26.5 2513/22.0	fq-fga 89-196 24-49 239-401 174-337 526-983	.454 .490 .596 .516 .535	fg-fga 13-45 7-17 21-72 28-85 69-219	.289 .412 .292 .329 .315	F-Throw ft-fta 34-51 5-9 63-84 56-72 158-216 WILLIAMS,	s pct .667 .556 .750 .778 .731 .Gabb	off 41 11 79 61 192	79 8 137 121 345	tot 120 19 216 182 537	3.4 2.4 5.5 5.7 4.7	37 9 65 40 151	1 0 1 0 2	47 8 115 109 279	43 11 67 47 168	9 1 13 9 32	19 4 31 26 80	pts avg 225 6.4 60 7.5 562 14.4 432 13.5 1279 11.2 Scoring
2012-13 2013-14 2014-15 2015-16	35-2 8-0 39-37 32-31 114-70	554/15.8 116/14.5 995/25.5 848/26.5 2513/22.0	fq-fga 89-196 24-49 239-401 174-337 526-983	.454 .490 .596 .516 .535	fg-fga 13-45 7-17 21-72 28-85 69-219	.289 .412 .292 .329 .315	F-Throw ft-fta 34-51 5-9 63-84 56-72 158-216 WILLIAMS, F-Throw ft-fta	s pct .667 .556 .750 .778 .731 .Gabb	off 41 11 79 61 192	def 79 8 137 121 345	tot 120 19 216 182 537	3.4 2.4 5.5 5.7	37 9 65 40	1 0 1 0	47 8 115 109	43 11 67 47	9 1 13 9 32	19 4 31 26 80	pts avg 225 6.4 60 7.5 562 14.4 432 13.5 1279 11.2 Scoring pts avg
2012-13 2013-14 2014-15 2015-16 TOTAL	35-2 8-0 39-37 32-31 114-70	554/15.8 116/14.5 995/25.5 848/26.5 2513/22.0	fq-fga 89-196 24-49 239-401 174-337 526-983	.454 .490 .596 .516 .535	fg-fga 13-45 7-17 21-72 28-85 69-219 3-Point fg-fga	.289 .412 .292 .329 .315	F-Throw ft-fta 34-51 5-9 63-84 56-72 158-216 WILLIAMS,	s pct .667 .556 .750 .778 .731 .Gabb	off 41 11 79 61 192	79 8 137 121 345	tot 120 19 216 182 537	3.4 2.4 5.5 5.7 4.7	37 9 65 40 151	1 0 1 0 2	47 8 115 109 279	43 11 67 47 168	9 1 13 9 32	19 4 31 26 80	pts avg 225 6.4 60 7.5 562 14.4 432 13.5 1279 11.2 Scoring pts avg