

Type 6215...

Quartz High-Pressure Sensor

for Ballistic Pressure Measurement to 6 000 bar

The front sealed high pressure sensor suitable for ballistic pressure measurement up to 6 000 bar.

- NATO Standard
- Extremely long service life
- Very good long term stability

Description

Front sealed diaphragm, therefore very low mechanical and thermal stress of the sensor, no mounting gap (small dead volume) and a largely reduced surface pressure in the sealing part.

Sensor Type 6215 has been accepted by NATO as the successor to Kistler Type 6203 (AC/225 LG/3-SG/1) and is integrated part of NATO Standardization Agreements (STANGAGs) and Manner of Proof and Inspections (MOPIs).

Application

Use for all ballistic measurements. Depending on the measuring configuration, the sensor can be installed with an additional thermal protection shield or a diaphragm protection.



Technical Data

Range	bar	0 6 000
Calibrated partial range	bar	0 600
Overload	bar	6 600
Sensitivity	pC/bar	-1,4
Natural Frequency	kHz	>240
Rise time	μs	1
Linearity for all ranges	%FSO	±1
Acceleration sensitivity		
axial	bar/g	<0,002
transverse	bar/g	<0,005
Shock resistance		
axial	g	25 000
transverse	g	10 000
Temperature coefficient	%/°C	±0,02
of the sensitivity		
Operating temperature range	°C	-50 200
Capacitance	pF	≈8
Insulation resistance at 20 °C	Ω	>1013
Tightening torque	N⋅m	20
Weight	g	12

Kistler is a registered trademark of Kistler Holding AG.

Page 1/3

This information corresponds to the current state of knowledge. Kistler reserves the right to make technical changes. Liability for consequential damage resulting from the use of Kistler products is excluded.



Dimensions and Mounting Bore Type 6215

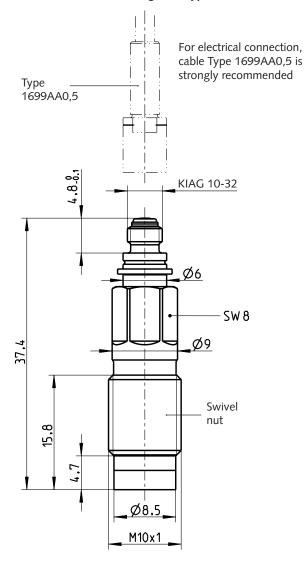


Fig. 1: Dimensions Type 6215



This information corresponds to the current state of knowledge. Kistler reserves the right to make technical changes. Liability for consequential damage resulting from the use of Kistler products is excluded.

min.Ø12.5 M10x1 Ra 0.8 Ra 0.8

Fig. 2: Mounting bore Type 6215

Page 2/3



measure. analyze. innovate.

Mounting

To mount the sensor, a threaded hole M10x1 with accurately machined contact face, which has been finished with the surface finishing tool Type 1300A25, is sufficient. The sensor can be fitted without special thermal protection, using only the sealing ring Type 1100 (Fig. 3).

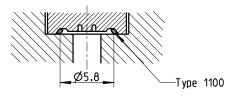


Fig. 3: Direct mounting

The front seal allows the use of an additional attachment. Fig. 4 shows the installation with thermal protection shield Type 6565A and thermal protective plate Type 1181A to reduce thermal shock error. For measurements in which the sensor is exposed to heat over the entire pressure profile (e.g. in pressure bombs and cartridge chambers).

Fig. 5 shows the installation with diaphragm protector Type 6567. Recommended for measurements at the case mouth and along the measuring barrel as protection against mechanical damage from metal fragments and powder particles.

It is essential to follow the operating instructions when machining the measuring hole and for installation (doc. no 6215_002-023).

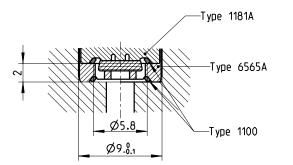
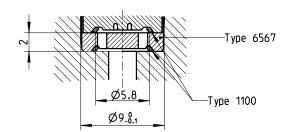


Fig. 4: Mounting with thermal protective plate (Type 1181A) and thermal protection shield (Type 6565A)



6215_000-043e-05.10

Fig. 5: Mounting with diaphragm protection (Type 6567)

Accessories Included • Sealing ring 10x • Lubrication grease 1x	Type 1100 1063
Optional Accessories	Туре
Thermal protective plate	1181A
Thermal protection shield	6565A
Diaphragm protection	6567
Sealing joint	1100
 Dummy plug 	6449
• Adapter to pressure generator 6905A/6906	6925
Reduction sleeve	Z14998
 Connection cable for Type 6215B, 	1699AA0,5
(KIAG 10-32 pos./KIAG 10-32 neg.)	
 Special drilling tool 	1327
 Screw tap M10x1 	1353
 Surface finishing tool 	1300A25
Torque wrench	1371B
 Tubular socket wrench hex. 8 mm 	1373

Ordering Key

Quartz High-Pressure Sensor	-	
Quartz High-Pressure Sensor	A1	
with additional accessories included		
Types 1300A25, 1327, 1353, 1373		

Short version with integrated cable is available, see data sheet No. 6215BA_000-845.

Page 3/3

Type 6215

This information corresponds to the current state of knowledge. Kistler reserves the right to make technical changes. Liability for consequential damage resulting from the use of Kistler products is excluded.

©1992 ... 2010, Kistler Group, Eulachstrasse 22, 8408 Winterthur, Switzerland Tel. +41 52 224 11 11, Fax +41 52 224 14 14, info@kistler.com, www.kistler.com Kistler is a registered trademark of Kistler Holding AG.