

PURDUE



FOOTBALL



PURDUE ATHLETICS COMMUNICATIONS

Mackey Arena, Room 2235 / 900 John R. Wooden Dr. / West Lafayette, Ind. 47907

GAME FIVE

Purdue at **Illinois**

Saturday, Oct. 8, 2016, 3:30 ET Memorial Stadium (60,670) Champaign, Illinois

THE BROADCASTS

TV: Big Ten Network Eric Collins, Play-by-Play Glen Mason, Analyst

RADIO: Purdue Sports Network Tim Newton, Play-by-Play Pete Quinn, Analyst Kelly Kitchel, Sideline Rob Blackman, Producer Scott Fenstermaker, Engineer

SIRIUS: Channel 112 / XM: Channel 202 Tuneln.com

SCHEDULE/RESULTS

| Date | Opponent | TV | Result |
|----------|------------------|----------------|---------|
| Sept. 3 | Eastern Kentucky | ESPNews | W 45-24 |
| Sept. 10 | Cincinnati | BTN | L 20-38 |
| Sept. 24 | Nevada | ESPNews | W 24-14 |
| Oct. 1 | at Maryland | BTN | L 7-50 |
| Oct. 8 | at Illinois | BTN | 3:30 |
| Oct. 15 | lowa | TBA | Noon |
| Oct. 22 | at Nebraska | TBA | TBA |
| Oct. 29 | Penn State | TBA | TBA |
| Nov. 5 | at Minnesota | TBA | TBA |
| Nov. 12 | Northwestern | TBA | TBA |
| Nov. 19 | Wisconsin | TBA | TBA |
| Nov. 26 | at Indiana | TBA | TBA |

KEY NUMBER



Purdue has won eight of the last 11 games against Illinois, dating to 2003.

ATHLETICS COMMUNICATIONS

| ATHLETICS COMMUNICATIONS |
|--|
| Assoc. Director, Football Matt Rector |
| Rector@Purdue.edu |
| 765.494.3196 (o); 765.237.1330 (c) |
| Assoc. Director, Secondary FB. Matt Staudt |
| mstaudt@Purdue.edu |
| 765.496.7842 (o); 765.414.1984 (c) |
| WebsitePurdueSports.com |
| Facebook Facebook.com/PurdueFootball |
| Twitter@BoilerFootball |
| Instagram@BoilerFootball |

Boilermakers head to Illinois to battle for Cannon Trophy

Purdue is looking for its third win in a row in Champaign.

»GAME THEMES

- Purdue and Illinois meet for the 92nd time.
- Purdue and Illinois have played for the Cannon Trophy since 1943. The Boilermakers lead that series 33-29-2.
- Purdue has won eight of the 11 meetings in the series, dating to 2003.
- The Boilermakers have won the last two, four of the last five and six of the last eight games at Illinois, dating to 1994.
- Saturday's game is Purdue's first of the season against a Big Ten West Division opponent.
- The game is Purdue's second 3:30 p.m. ET start time of the season and second consecutive.

»SERIES HISTORY

- Series record: Illinois leads 44-41-6 (First meeting: 1890 / Last meeting: 2015)
- Purdue points: 1,680Illinois points: 1,482
- Series record in West Lafayette: Illinois leads 22-20-4
- In Ross-Ade Stadium: Purdue leads 17-14-1
- Series record in Champaign: Illinois leads 22-21-2
- In Memorial Stadium: Purdue leads 17-15-1
- Games decided by 3 points or less: Illinois leads 4-2
- Games decided by 7 points or less: Purdue leads 14-12
- Longest Purdue win streak: 5 (2003-09)
- Longest Illinois win streak: 6 (1906-11; 1988-93)
- Current streak: Illinois won last year's meeting
- Largest Purdue victory: 62-0 in 1890
- Largest Illinois victory: 43-7 in 1946

1

- Last Purdue home victory: 2011
- Last Purdue road victory: 2014
- Last Illinois home victory: 2010
- Last Illinois road victory: 2015

TEAM COMPARISON



| Record 2-2, 0-1 |
|---------------------------|
| Conference Big Ten |
| Pts/Gm 24.0 |
| Opp Pts/Gm31.5 |
| Rush Yds/Gm 135.0 |
| Pass Yds/Gm286.8 |
| Total Def/Gm 414.8 |
| Ret. Starters O/D 10/9 |
| Last: at Maryland, L 50-7 |



| 1-3, 0-1 |
|----------------|
| .Big Ten |
| 25.3 |
| 29.0 |
| 149.0 |
| 203.3 |
| 371.8 |
| D/D 7/5 |
| a, L 16-31 |
| |

TEAM STAT LEADERS

PASSING #11 David Blough 96-171, 1078 yards, 6

TD, 7 INT

RUSHING #8 Markell Jones 73-339, 2 TD, 4.6 AVG

RECEIVING #5 Domonique Young 23-279, 1 TD, 12.1 YPC

DEFENSE #4 Ja'Whaun Bentley

PASSING #12 Wes Lunt 74-120, 798 yards, 6 TD, 1 INT

RUSHING #22 Kendrick Foster

#22 Kendrick Foster 25-221, 3 TD, 8.8 AVG

RECEIVING #11 Malik Turner 20-280, 3 TD, 14.0 YPC

DEFENSE #10 Hardy Nickerson

27 tkls, 17 solo, PBU, 2 TFL | 39 tkls, 3.0 TFL, 1.0 sack **THE SERIES**

Purdue is 41-44-6 all-time against the Illinois Flghting Illini. The Cannon Series began in 1943, and Purdue holds that edge 33-29-2.

POSTGAME MEDIA INFO

The Purdue locker room will remain closed following all football games. Media should request players through Matt Rector of the Purdue Athletics Communications staff during the fourth quarter.

Purdue head coach Darrell Hazell and four selected players will be available in the designated media room. Assistant coaches will not be available.



| MEDIA AVAILABILITY | | | | | | |
|--|--|---|--|--|-----------------|--|
| <u>Monday</u> | <u>Tuesday</u> | <u>Wednesday</u> | <u>Thursday</u> | <u>Saturday</u> | <u>Sunday</u> | <u>Monday</u> |
| 12:30 p.m. ET Head coach Darrell Hazell in his office in Mollenkopf Athletic Center (in-person only) | Noon - 12:45 ET Coach Hazell press conference and teleconference in All-American Dining Room* 1:20 ET Coach Hazell on B1G Conference Call After Practice Requested assistant coaches and players (limit six players) *Out-of-town media request teleconference number from Matt | After Practice Coach Hazell and requested assistant coaches and players (limit six players) | No availability — Coach Hazell Radio Show at 6 p.m. at Stacked Pickle Friday No availability | GAME DAY 3:30 p.m. ET Purdue at Illinois Postgame Coach Hazell and four requested players in the interview room | No availability | 12:30 p.m. ET Head coach Darrell Hazell in his office in Mollenkopf Athletic Center (in-person only) |

»THE CANNON SERIES

- The Cannon was conceived by Purdue students more than 100 years ago but was first presented as a trophy by an Illinois alumnus in 1943.
- It all started in 1905 when a group of Purdue students took the weapon to Champaign in anticipation of firing it to celebrate a victory.
- Although Purdue did win the game 29-0, Illinois supporters, including Quincy A. Hall, had discovered the Cannon in its hiding place – in a culvert near the old Illinois field – and confiscated it before the Purdue students could start their "booming" celebration.
- Later, Hall moved the Cannon to his farmhouse near Milford, Illinois, where it survived a fire and gathered dust until Hall suggested it be used as a trophy in the football series between the two schools when the rivalry was resumed in 1943 after a 12-year lapse.
- The Tomahawk Service and Leadership Honorary at Purdue and Illini Pride now share the maintenance duty.
- Purdue leads the Cannon series 33-29-2, including eight wins in the last 11 matchups.

»UNDER CENTER: DAVID BLOUGH

- David Blough was named the starting quarterback Aug. 22 after starting eight games last season.
- Blough, a third-year sophomore, has appeared in 14 games and has completed 265 of 464 passes (.571) for 2,652 yards with 16 touchdowns and 15 interceptions.
- Blough is Purdue's sixth different opening-day starting quarterback in the last six years. No Purdue quarterback has started the season opener in consecutive years since Curtis Painter in 2006, 2007 and 2008.

»Opening-Day Starters 2016: David Blough, So.

2008: Curtis Painter, 5th

| 2015: Austin Appleby, Jr. |
|---------------------------|
| 2014: Danny Etling, So. |
| 2013: Rob Henry, 5th |
| 2012: Robert Marve, 6th |
| 2011: Caleb TerBush, Jr. |
| 2010: Robert Marve, Jr. |
| 2009: Joey Elliott, 5th |
| |

»List of Recent Consecutive QB Starts

| 2016: David Blough 4 |
|--|
| 2015: David Blough 8*; Austin Appleby 1 |
| 2014-15: Austin Appleby 10 |
| 2013-14: Danny Etling 12 |
| 2013 : Rob Henry 5 |
| 2012: Caleb TerBush 7; Robert Marve 5, 1 |
| 2011: Caleb TerBush 13 |
| 2010: Robert Marve 4; Rob Henry 4, 2; |
| Sean Robinson 1; Justin Siller 1 |
| 2009: Joey Elliott 12 |
| 2008: Justin Siller 3; Curtis Painter 1 |

*streak snapped vs. Indiana (injury)

• Blough has started 12 games in his

2005-08: Curtis Painter 40

• Since Curtis Painter started 41 games for Purdue from 2005 to 2008, nine different quarterbacks have started at least one game for the Boilermakers.

»Career Starts Since 2005

career.

| Curtis Painter (2005-08) | 41 |
|----------------------------|----|
| Caleb TerBush (2011-12) | 20 |
| Joey Elliott (2009) | 12 |
| Danny Etling (2013-14) | 12 |
| David Blough (2015-pres.) | 12 |
| Austin Appleby (2014-15) | 11 |
| Rob Henry (2010, 2013) | 11 |
| Robert Marve (2010, 2012) | 10 |
| Justin Siller (2008, 2010) | 4 |
| Sean Robinson (2010) | 1 |

DARRELL HAZELL FILE



Darrell Hazell was named the 35th head coach in Purdue football history on Dec. 5, 2012. He signed a sixyear contract with the Boilermakers. Hazell is in his fourth year at

Purdue after spending two seasons as the head coach at Kent State.

Hazell (HAY-zull) was named the 2012 Mid-American Conference Coach of the Year after leading Kent State to arguably its most sucessful season ever, with an 11-3 record and MAC East Division championship. The 11 wins set a school record.

Prior to his time at Kent State, Hazell spent seven seasons at Ohio State, where he served as an assistant head coach and wide receivers coach under Jim Tressel. Hazell has spent 30 years in the college coaching ranks, and has previous stints as Rutgers (2001-03), West Virginia (1999-2000), the U.S. Military Academy (1997-98), Western Michigan (1995-96), Pennsylvania (1992-94), Eastern Illinois (1988) and Oberlin (1986-87, 1989-91).

Hazell graduated in 1986 from Muskingum College with a B.A. in speech communications and business. He was a three-time all-conference selection as a wide receiver and an All-American as a senior.

A native of Cinnaminson, New Jersey, Hazell (born April 14, 1964) and Annmarie have a son, Kyle.

DOMONIQUE YOUNG

In four games this season, senior wide receiver Domonique Young has 23 receptions for 279 yards and a touchdown. Last year in 11 games, Young had 21 catches for 276 yards and one TD.





PURDUE FOOTBALL QUICK FACTS

| Location | May 6, 1869 Big Ten Old Gold and Black Boilermakers Mitchell E. Daniels, Jr. |
|---|--|
| First Season | |
| Head Coach | Muskingum, 1986 24-41 (Sixth) |
| 2015 Record 2015 Big Ten Record/Finish 2015 Bowl Game 2015 Bowl Result | 1-7/Seventh (West) |

BIG TEN STANDINGS

| | WEST | |
|----------------|---------|---------|
| School | Big Ten | Overall |
| Nebraska | 2-0 | 5-0 |
| Wisconsin | 1-1 | 4-1 |
| Iowa | 1-1 | 3-2 |
| Northwestern | 1-1 | 2-3 |
| Minnesota | 0-1 | 3-1 |
| Purdue | 0-1 | 2-2 |
| Illinois | 0-1 | 1-3 |
| | EAST | |
| School | Big Ten | Overall |
| Michigan | 2-0 | 5-0 |
| Maryland | 1-0 | 4-0 |
| Ohio State | 1-0 | 4-0 |
| Indiana | 1-0 | 3-1 |
| Penn State | 1-1 | 3-2 |
| Michigan State | 0-2 | 2-2 |
| Rutgers | 0-2 | 2-3 |

NCAA TEAM RANKINGS

Purdue vs. Illinois 2016 Stats

| Rushing Offense Passing Offense Total Offense Scoring Offense | 34 68 | 91 91 |
|---|-----------------|---------------------|
| Rushing Defense Pass Efficiency Defense Total Defense Scoring Defense | 77 78 | 98 50 |
| Net Punting Punt Returns Kickoff Returns Turnover Margin Time of Possession | 72 87 122 | 105 83 . t-27 |

Purdue and Illinois ranks are among

- Blough's first start came last season against Bowling Green. He went 29 for 39 for 340 yards and two touchdowns, while also rushing for 11 yards and a score
- Blough became the 20th quarterback in Purdue history to throw for at least 300 yards in a game.

»Blough By The Numbers

Career-high yards: 401 vs. Cincinnati
Career-high TD passes: 4 vs. Nebraska
Career-high attps.: 57 vs. Cincinnati
Career-high comps.: 32 vs. Cincinnati
Career-high rushing TDs: 2 vs. EKU
Record: 3-9

- Blough added his named to Purdue's top-20 completions list after completing 25 of 43 passes for 245 yards, a touchdown and an interception in the season opener against Eastern Kentucky.
- He had a career day against Cincinnati, completing 32 of 57 passes for 401 yards.
- His 21 completions against Nevada moved him from 20th to 18th on the career completions list.
- His 18 completions at Maryland jumped him up to 17th in history.

»Purdue Career Completions

| 10. Bob Griese (1964-66) | 358 |
|-------------------------------|-------------|
| 11. Billy Dicken (1994-97) | 308 |
| 12. Joey Elliott (2006-09) | 294 |
| Robert Marve (2010-12) | 294 |
| 14. Brandon Kirsch (2002-05) | 292 |
| 15. Caleb TerBush (2009-12) | 283 |
| 16. Austin Appleby (2013-15) | 268 |
| 17. David Blough (2015-pres.) | 265 |
| 18. Dale Samuels (1950-52) | 259 |
| 19. Len Dawson (1954-56) | 243 |
| 20. Danny Etling (2013-14) | 238 |
| 21. Bob DeMoss (1945-48) | 101 |
| 21. DOD DCIVIO33 (13-13-10) | <u> 191</u> |

- Blough rushed for two touchdowns in the season opener against Eastern Kentucky, a career high. He now has six career rushing touchdowns.
- Blough climbed into the top 20 for career passing attempts after throwing 41 times at Maryland.

»Purdue Career Passing Attempts

| <u>11. Billy Dicken (1994-97)</u> | <u>570</u> |
|--|--------------------------|
| 12. Dale Samuels (1950-52) | 516 |
| 13. Brandon Kirsch (2002-05) | 489 |
| 14. Austin Appleby (2013-15) | 485 |
| 15. Joey Elliott (2006-09) | 482 |
| 16. Caleb TerBush (2009-12) | 476 |
| | |
| 17. David Blough (2015-pres.) | 464 |
| | |
| 17. David Blough (2015-pres.) | 464 |
| 17. <i>David Blough (2015-pres.)</i> 18. Robert Marve (2010-12) | 464 461 |
| 17. <i>David Blough (2015-pres.)</i> 18. Robert Marve (2010-12) 19. Len Dawson (1954-56) | 464 461 452 |

 He also is nearing the top-20 lists for passing yards.

»Purdue Career Passing Yards

| <u>14. Len Dawson (1954-56)</u> | <u>3,325</u> |
|---------------------------------|--------------|
| 15. Dale Samuels (1950-52) | 3,161 |
| 16. Caleb TerBush (2009-12) | 3,077 |
| 17. Mark Vitali (1974-76) | 2,918 |
| 18. Robert Marve (2010-12) | 2,884 |
| 19. Austin Appleby (2013-15) | 2,777 |
| 20. Bob DeMoss (1945-48) | 2,759 |
| David Blough (2015-pres.) | 2,652 |

 Blough has 16 career touchdown passes, which is three shy of the program's top-20 list.

»Purdue Career Touchdown Passes

| David Blough (2015-pres.) | 16 |
|------------------------------|----|
| 20. Austin Appleby (2013-15) | 19 |
| 19. Ron DiGravio (1961-63) | 21 |
| 18. Robert Marve (2010-12) | 22 |

- Blough is currently tied for 11th in program history in completion percentage (min. 300 attempts), completing 57.1 percent of his passes.
- Blough threw for at least 300 yards against Cincinnati and Nevada, making him the first Purdue quarterback with back-to-back 300-yard passing games since Joey Elliott in 2009 (367 at Michigan; 373 at Michigan State).
- Blough is looking for his first road win as a starting quarterback.
- Blough has three 300-yard passing games in his career, which ties him for eighth-most in school history.

»SUCCESS IN CHAMPAIGN

- Since Jim Colletto was Purdue's head coach in 1994 and won at No. 25 Illinois, Purdue has lost just twice in Champaign.
- Joe Tiller was 3-1 at Illinois as Purdue's head coach, with the lone loss coming in overtime in 2002.
- Danny Hope was 1-1 at Illinois, with his lone loss coming after Purdue was forced to play its fourth-string quarterback in the 2010 meeting.
- Darrell Hazell is 1-0 in Champaign.

»FIRST(S) AND 10

- Purdue's first Big Ten road win under Darrell Hazell was at Illinois in 2014.
- David Blough had his first interceptionfree game of the season.
- Markus Bailey came up with his first career interception on the defense's third play of the game at Maryland.
- Jake Replogle recovered the first fumble of his career against Maryland.
- Cole Herdman had his first touchdown reception of the season in the fourth quarter at Maryland.



the 128 FBS teams.

MARKELL JONES

»FRESHMAN NUMBERS

- Markell Jones led the team in rushing last season with 168 carries for 875 yards and 10 touchdowns. The 875 yards are the most ever by a Purdue freshman.
- Jones ran for 157 yards and two touchdowns at No. 2 Michigan State last year. That is the most singlegame yardage by a true freshman in program history. That was his first career start.
- Jones' 10 rushing touchdowns were the most by a Boilermaker since 2008, when Kory Sheets had 16, and rank tied for 15th-most in a season in program history.

»RANKINGS

- Jones is one of just two B1G running backs back this year who rushed for 10+ touchdowns in 2015. Jones had 10, MSU's LJ Scott had 11.
- Jones ranks fourth in rushing yards for returning Big Ten running backs from last year. His 875 yards are only fewer than Northwestern's Justin Jackson 1,418, Penn State's Saquon Barkley's 1,076 and Indiana's Devine Redding's 1,012.
- Jones' 5.21 yards-per-carry average ranks third in the conference among returning running backs behind only Barkley (5.91 ypc) and Rutgers' Robert Martin (5.41 ypc).
- Jones is one of just 12 returning Power 5 running backs to rush for at least 875 yards and 10 touchdowns last season. Among that list, he is one of just three who are now sophomores.
- Purdue has just 16 penalties on the season, which ranks first in the Big Ten.
- David Blough averages 24.0 completions per game, which ranks first in the Big Ten.
- Joe Schopper is tied for first in the Big Ten with 56.3 percent of his punts being downed inside the 20-yard line this season.
- Gelen Robinson had his first sack of the season at Maryland, a 16-yard loss in the third quarter.
- Brandon Roberts had his first career sack at Maryland.

»GAME FOUR REWIND

- Purdue fell at Maryland 50-7.
- David Blough passed for 132 yards and a touchdown, while not throwing an interception.
- Eddy Wilson, Jake Replogle, Gelen Robinson and Brandon Roberts all had sacks on the day, but Maryland

»MORE

- Jones was named to the Doak Walker Watch List for the nation's premier running back for achievements on the field, in the classroom and in the community.
- In Jones' 168 carries last year, just seven went for loss all 1-yard losses.
- Against Cincinnati, he had 15 carries for 47 yards, before a shoulder injury sidelined him for the rest of the game.
- Jones already has two 100-yard rushing games this season, after putting up 124 on Nevada.
- Jones is just two rushing touchdowns shy of cracking Purdue's top-20 career list.
- He needs 374 yards to jump into Purdue's top-20 career rushing yards list.

»2016 NUMBERS

- Jones led the Big Ten in week one with 145 rushing yards.
- Jones' rushing total is the fourth best for a Boilermaker in a season-opening game.
- Jones went over 1,000 career rushing yards against EKU and now has 1,214 after the Maryland game.
- Jones has 73 carries for 339 yards (4.6 avg.) and two touchdowns this season.
- Jones is looking to get back on track after being limited to 23 yards on 12 carries at Maryland.
- He also had two catches for six yards in that game.
- Last year against Illinois, Jones rushed 14 times for 84 yards and had five catches for 13 yards.
 - was able to control the ground game, rushing for 400 yards.
- Markus Bailey came up with his first career interception, while Replogle had his first fumble recovery.
- Domonique Young led the receivers with four catches for 47 yards, while DeAngelo Yancey had four receptions for 40.
- Cole Herdman caught his first touchdown of the season and had a career high with four catches for 23 yards.

»ON THIS DATE: OCTOBER 8

- Record: 6-13
- First Game: 1892 Won at Illinois 12-6
- Last Game: 2011 Won vs. Minnesota 45-17
- Last Road Win: 1932 The 1-0
 Boilermakers went on the road to
 Minnesota where they came away
 with a 7-0 victory. The Boilermakers

WHERE ARE THEY?

IN THE PRESS BOX



Ross Els
Defensive Coordinator C



Terry Malone Offensive Coordinator

ON THE SIDELINES



Darrell Hazell Head Coach



Marcus Freeman Co-Defensive Coordinator



Darrell Funk Offensive Line



Taver Johnson Defensive Backs



Tim Lester Quarterbacks



Randy Melvin Defensive Line



Gerad Parker Wide Receivers



DeAndre Smith Running Backs

Note: Graduate Assistants JMichael Jonard, Joe Montag, Sean Robinson and Justin Sinz are in the press box.



_L

COUNTDOWN TO KICKOFF

In 1943, Tony Butkovich rushed 12 times for 207 yards against Illinois. His 17.3 yards per carry ranks second in school history for a single game (min. 10 attempts).

Bart Burrell had Purdue's 11thbest single game in receiving yards when he had 186 on 10 catches at Illinois in 1980.

Markell Jones made his 10th career start last week at Maryland.

Jim Everett had the ninth-best single game passing effort in school history when he threw for 464 yards against Illinois in 1985.

Purdue has won eight of the last 11 games against Illinois.

Purdue ranks seventh in the country in fewest penalty yards on the season.

Leroy Keyes had the sixthbest individual rushing performance in a single game when he had 225 yards at Illinois in 1967.

Joe Schopper had five of his punts downed inside the Maryland 20-yard line last week.

In just four games, Domonique Young already has surpassed his receptions and receiving yards totals from last season.

In 1981, Roosevelt Barnes had 3.0 sacks for a school-record 44 yards lost in Purdue's game against Illinois.

In 2012, Josh Johnson tied a school record by forcing two fumbles in Purdue's 20-17 win at Illinois.

Purdue's first recorded game with a 100-yard receiving duo was in 1966, when Jim Beirne had 125 receiving yards and Jim Finley added 103 against Illinois.

Purdue has held Illinois to 0 points eight times in series history.

JA'WHAUN BENTLEY

»CAREER NUMBERS

 Ja'Whaun Bentley has 143 tackles, 13.0 for loss, three fumble recoveries and an interception in his 21-game career.

 Bentley led the team with 49 tackles, including 7.5 for loss, through the first five games last season before a seasonending injury.

 Bentley still finished seventh on the team in tackles.

 He had a career-high 14 tackles, including nine solo and a half tackle for loss, and two PBUs last year against Bowling Green.

»HEALTHY

 Bentley tore his ACL last season before Purdue's game against Minnesota. He missed the final seven games of the year.

• This year, he's back healthy and ready to anchor the middle of the defense.

 When Bentley was healthy last year, the Boilermaker defense gave up 193 rush yards and 33 points per game, including games against four bowl teams and No. 2 Michigan State.

 After his injury, the Boilermakers gave up an average of 231 rush yards and 40 points per game.

»MORE

- Bentley was voted a captain by his teammates for the second straight year.
- As a sophomore captain a year ago, he was the youngest-ever captain for Darrell Hazell.
- Bentley has started every game that he has been healthy for since coming to Purdue in 2014. Saturday will be his 22nd start.
- Bentley averaged 9.8 tackles per game last year before his injury. That number would have ranked 17th-best in the country last season, had he played enough games for his total to qualify.
- Bentley's 9.8 tackles per game would be tied for eighth among players who returned this season, third among returning players from Power 5 Conferences and second among returning Big Ten players (Rutgers' linebacker Steve Longa averaged 10.6 tackles per game).
- Bentley opened the 2016 season with eight tackles apiece against Eastern Kentucky, which tied for the team high, and Cincinnati.
- Bentley had his first two tackles for loss of the season against Nevada.
 That was the second-best on the team.
- Bentley had three tackles at Maryland and was limited with a minor injury.

would finish the season undefeated with a 7-0-1 record and tying for the conference championship.

 Notable: Purdue is 1-1 vs. Illinois on this date. The Boilermakers won the 1892 game at Illinois before losing in 1988 in Champaign 20-0.

 In 1966: The 2-1 Boilermakers got back on track and throttled Iowa 35-0 at Ross-Ade Stadium.

• It marked the Boilermakers' sixth consecutive win over the Hawkeyes.

 Bob Griese completed 16 of 24 passes for 215 yards, including a 40-yard touchdown throw to Jim Beirne.

 Perry Williams scored two rushing touchdowns, and Beirne also had a touchdown reception from Leroy Keyes.

 Purdue outgained lowa in total offense 402 to 263 yards and had four takeaways.

• The Boilermakers climbed to No. 9 in the polls after the game.

»CONNECTING THE SCHOOLS

 Purdue offensive line coach Darrell Funk was a graduate assistant at Illinois in 1988 and 1989. He earned his master's degree in athletic administration there in 1990.

- Purdue running backs coach DeAndre Smith held the same position at Illinois in 2010 and 2011.
- Purdue defensive line coach Randy Melvin worked with Illinois special teams coordinator and tight ends coach Bob Ligashesky in 2012 with the Tampa Bay Buccaneers. Melvin coached the defensive line, while Ligashesky was the special teams coordinator with the Bucs.
- Purdue offensive coordinator and tight ends coach Terry Malone also worked with Ligashesky. The two were on the Bowling Green staff together from 1991 to 1995.
- Purdue quarterbacks coach Tim Lester worked with Illinois defensive backs coach Paul Williams at Western Michigan in 2005 and 2006.
- Melvin and Williams coached together at the University of Miami in 2015.
- Purdue junior cornerback Da'Wan Hunte and Illinois senior defensive lineman Carroll Phillips both attended Miami Central High School in Florida.
- Purdue senior wide receiver Cameron Posey and Illinois redshirt freshman wide receiver Trenard Cain and soph-





JAKE REPLOGLE

»CAREER NUMBERS

- Jake Replogle has amassed 138 career tackles, 28.5 tackles for loss, 6.5 sacks, three PBUs, a blocked field goal and a fumble recovery.
- Replogle's 28.5 tackles for loss rank
 17th in Purdue history.
- He is 0.5 tackles for loss shy of 16th on the all-time Purdue list.
- He has started 28 straight games and appeared in 35 straight contests.
- Had a career-high 11 tackles against Indiana last season.

»LAST YEAR

- Replogle was fourth on the team with with 60 total tackles. That was the most by a lineman and 28 more than the next best effort by a lineman (Gelen Robinson).
- Replogle started all 12 games, something he has done two seasons in a row.
- Replogle was tied for third on the team with 2.0 sacks a year ago.
- His 14.0 tackles for loss were five more than anyone else on the team registered in 2015.
- His 1.2 tackles for loss per game was among the best for defensive linemen in the country.

»ACCOLADES

- Replogle is a two-time Academic All-Big Ten selection.
- This season, he was named to three watch lists: The Bednarik, Lombardi and Outland.
- Replogle was voted a captain by his teammates Aug. 19.

»MORE

- Replogle anchors a defensive line that returns three of the four starters from last year (also DE Evan Panfil and RE Gelen Robinson).
- Replogle's year-by-year stats have seen consistent improvement from 1.9 tackles per game as a freshman to 3.3 per game as a sophomore (+1.4) and 5.0 as a junior (+1.7) in 2015. This year, he has 6.3 tackles per game.
- Replogle's brothers, Tyler, Mike and Adam, all played football at Indiana.
- Replogle's biggest game statistically last year was at No. 6 lowa when he came up with five tackles, 3.0 for loss, 2.0 sacks and blocked a kick.
- Replogle is Purdue's first on the Lombardi Watch List since Kawann Short, now of the Carolina Panthers.
- Replogle led the team in tackles at Maryland with seven.

omore wide receiver Desmond Cain all attended American Heritage High School in Florida.

- Purdue junior defensive end Austin Larkin and Illinois senior offensive lineman Connor Brennan both attended City College of San Francisco, though missed each other by a year.
- Illinois redshirt freshman Jeff George Jr. is from Indianapolis and is the son of former Purdue and Illinois quarterback Jeff George. He attended Warren Central.
- Illinois senior punter Ryan Frain is from Indianapolis and attended Scecina High School.
- Purdue redshirt freshman offensive lineman Matt McCann and Illinois redshirt freshman offensive lineman Adam Solomon were classmates on the same offensive line at Bishop Chatard High School in Indianapolis.
- Purdue senior wide receiver Domonique Young and Illinois senior tight end Ainslie Johnson were teammates at Cerritos College in California.
- Purdue junior defensive tackle Jake Replogle and Illinois redshirt freshman defensive lineman Tito Odenigbo were teammates at Centerville High School in Ohio.

»FLIPPING THE FIELD: JOE SCHOPPER

- Sophomore Joe Schopper ranks 99th in punting this season with an average of 38.4 yards per punt.
- While that number may not be very impressive, it is very deceiving.
- Schopper has placed nine of his 16 punts inside the opponent's 20-yard line, 56.3 percent.
- All nine of those punts were also at the 15-yard line or better.
- Six of his punts have ended up at the 10-yard line or better, with five inside the 10 and one on it.
- Two of his punts have been downed inside the 5.
- For Schopper's 16 punts this season, the average starting field position for opponents is their own 21-yard line.
- Schopper's nine punts inside the 20 is tied for 31st in the country.
- Schopper's 56.3 percent punts-insidethe-20 rate is tied for fourth in the country for punters with at least 15 attempts this season.
- Logan Cooke of Mississippi State has placed 15 of his 19 punts inside the 20, 78.9 percent.
- Ethan Wood of Wyoming has placed 15 of his 25 punts inside the 20, 60 percent.

PURDUE PRONUNCIATIONS

| ΑL | PHABETICAL | |
|---|---|--|
| 11 | David Blough | like Plough |
| 24 | Tim Cason | KAY-sin |
| 15 | Andy Chelf | CH-elf |
| 90 | Will Colmery | COL-mary |
| 85 | J.D. Dellinger | DELL-in-JURŔ |
| 36 | Danny Ezechukwu | EASY-chew-COO |
| 14 | Tim Faison | FAY-sin |
| 20 | Benaiah Franklin | |
| 25 | Tario Fuller | |
| 8 | Kamal Hardy | KUH-mall |
| 2 | Da'Wan Hunte | |
| 50 | Keiwan Jones | |
| 8 | Markell Jones | mar-KELL |
| 21 | Anthony Mahoungou | |
| 27 | Navon Mosley | NAY-von |
| 74 | Martesse Patterson | mar-TEESE |
| 54 | Jake Replogle | rah-PLO-gull |
| 13 | Gelen Robinson | G-lynn |
| 50 | Bearooz Yacoobi BEAR | -rooz yah-coo-BEE |
| | | |
| NU | JMERICAL | |
| | | Hunt |
| NU 2 8 | Da'Wan Hunte | Hunt KUH-mall |
| 2 | Da'Wan Hunte Kamal Hardy | KUH-mall |
| 2 | Da'Wan Hunte Kamal Hardy Markell Jones | KUH-mall mar-KELL |
| 2 8 8 | Da'Wan Hunte Kamal Hardy Markell Jones David Blough | KUH-mall mar-KELL like Plough |
| 2 8 8 11 | Da'Wan Hunte | KUH-mall mar-KELL like Plough G-lynn |
| 2 8 8 11 13 | Da'Wan Hunte Kamal Hardy Markell Jones David Blough | KUH-malllike PloughG-lynnFAY-sin |
| 2 8 8 11 13 14 | Da'Wan Hunte | KUH-malllike PloughG-lynnFAY-sinCH-elfben-EYE-uh |
| 2 8 8 11 13 14 15 20 21 | Da'Wan Hunte | KUH-malllike PloughG-lynnFAY-sinCH-elfben-EYE-uhma-HOON-goo |
| 2 8 8 11 13 14 15 20 21 24 | Da'Wan Hunte | KUH-malllike PloughFAY-sinCH-elfben-EYE-uhma-HOON-goo |
| 2 8 11 13 14 15 20 21 24 25 | Da'Wan Hunte Kamal Hardy Markell Jones David Blough Gelen Robinson Tim Faison Andy Chelf Benaiah Franklin Anthony Mahoungou Tim Cason Tario Fuller | KUH-malllike PloughFAY-sinCH-elfben-EYE-uhma-HOON-gooKAY-sintar-EO |
| 2 8 8 11 13 14 15 20 21 24 25 27 | Da'Wan Hunte Kamal Hardy Markell Jones David Blough Gelen Robinson Tim Faison Andy Chelf Benaiah Franklin Anthony Mahoungou Tim Cason Tario Fuller Navon Mosley | KUH-mallmar-KELLlike PloughFAY-sinCH-elfben-EYE-uhma-HOON-gooKAY-sintar-EO |
| 2 8 8 11 13 14 15 20 21 24 25 27 36 | Da'Wan Hunte Kamal Hardy Markell Jones David Blough Gelen Robinson Tim Faison Andy Chelf Benaiah Franklin Anthony Mahoungou Tim Cason Tario Fuller Navon Mosley Danny Ezechukwu | |
| 2 8 8 11 13 14 15 20 21 24 25 27 36 50 | Da'Wan Hunte | |
| 2 8 8 11 13 14 15 20 21 24 25 27 36 50 | Da'Wan Hunte | |
| 2 8 8 11 13 14 15 20 21 24 25 27 36 50 50 | Da'Wan Hunte | |
| 2 8 8 11 13 14 15 20 21 24 25 27 36 50 50 54 74 | Da'Wan Hunte Kamal Hardy Markell Jones David Blough Gelen Robinson Tim Faison Andy Chelf Benaiah Franklin Anthony Mahoungou Tim Cason Tario Fuller Navon Mosley Danny Ezechukwu Keiwan Jones Bearooz Yacoobi Martesse Patterson | |
| 2 8 8 11 13 14 15 20 21 24 25 27 36 50 50 | Da'Wan Hunte | KUH-mallmar-KELLlike PloughFAY-sinCH-elfben-EYE-uhma-HOON-gooKAY-sintar-EONAY-vonEASY-chew-COOKEE-wan -rooz yah-coo-BEErah-PLO-gullmar-TEESEDELL-in-JURR |

WHERE THEY'RE FROM

The 109 Purdue Players

| Indiana | 27 |
|----------------|-----|
| Florida | 15 |
| Ohio | . 9 |
| Texas | . 9 |
| California | . 7 |
| Georgia | |
| Illinois | |
| Maryland | |
| Michigan | |
| Arizona | |
| Louisiana | . 2 |
| North Carolina | . 2 |
| Tennessee | . 2 |
| Arkansas | . 1 |
| France | . 1 |
| Kentucky | . 1 |
| Minnesota | |
| Missouri | . 1 |
| New Mexico | . 1 |
| Oklahoma | . 1 |
| Pennsylvania | |
| South Dakota | |
| Virginia | |
| | |

Total: 22 states, 1 foreign country

- **GAME NOTES at ILLINOIS**

this season.

season.

- Zach Sinor of Oklahoma State has put 14 of his 22 punts inside the 20, 63.6 percent.
- Joseph Gedeon of Indiana is tied with Schopper, with nine of his 16 punts being downed inside the 20.

»CHASING MILESTONES

 DeAngelo Yancey has 1,659 career receiving yards and moved into Purdue's top 20 after his 78-yard receiving performance against Nevada.

| »Purdue Career Receiving Yards | |
|----------------------------------|-------|
| 15. Chris Daniels (1996-99) | 1,845 |
| 16. Rodney Carter (1982-85) | 1,814 |
| 17. Isaac Jones (1995-98) | 1,763 |
| 18. Keith Smith (2006-10) | 1,709 |
| 19. DeAngelo Yancey (2013-pres.) | 1,659 |
| 20. Randall Lane (1998-99) | 1,630 |
| 21. Antavian Edison (2009-12) | 1,567 |

• Yancey is tied for 16th in Purdue history with 12 touchdown catches.

| »Purdue Career Touchdown Recep | otions |
|--------------------------------|------------|
| 11. Steve Bryant (1980-81) | <u> 15</u> |
| Chris Daniels (1996-99) | <u> 15</u> |
| Tim Stratton (1998-01) | <u> 15</u> |
| 14. Bart Burrell (1977-80) | <u>14</u> |
| 15. Greg Orton (2005-08) | <u>13</u> |
| 16. Ashley Bell (1969-71) | <u>12</u> |
| Steve Griffin (1982-85) | <u>12</u> |
| Isaac Jones (1995-98) | 12 |
| Randall Lane (1998-99) | 12 |
| DeAngelo Yancey (2013-pres.) | <u>12</u> |
| 21. Cliff Benson (1980-83) | <u>11</u> |
| Gary Bush (2010-13) | <u>11</u> |

- Markell Jones is two rushing touchdowns shy of Purdue's career top 20 list. He has 12.
- Jones qualified for Purdue's yards per carry list after going over 200 career carries against Cincinnati.
- He has 229 carries for 1,191 yards, an average of 5.20 yards per carry, which is eighth in school history.

| »Purdue Career Rushing Touchdo | wns |
|----------------------------------|------------|
| <u>13. Mark Vitali (1974-76)</u> | <u> 15</u> |
| Jimmy Smith (1979-81) | <u> 15</u> |
| Mel Gray (1982-83) | <u> 15</u> |
| Montrell Lowe (1999-2002) | <u> 15</u> |
| Ralph Bolden (2008-09; 11-12 |) 15 |
| 17. Bob Jarus (1957-59) | 14 |
| Bob Griese (1964-66) | 14 |
| James Medlock (1984-87) | 14 |
| Drew Brees (1997-2000) | 14 |
| Markell Jones (2015-pres.) | <u>12</u> |

 David Blough has 265 career completions, which ranks 18th in program history. That chart, as well as Blough's other career

- accomplishments, are on page 3.
- Blough needs three touchdown passes to crack Purdue's top 20. He has 16.
- Jake Replogle cracked Purdue's career top-20 list for tackles for loss against Nevada.

| »Purdue Career Tackles for Loss | |
|----------------------------------|------|
| 15. Brandon Villarreal (2002-05) | 35.0 |
| 16. Marcus Jackson (1976-79) | 29.0 |
| 17. Jake Replogle (2013-pres.) | 28.5 |
| 18. Kevin Holley (1983-86) | 28.0 |
| Chike Okeafor (1994-98) | 28.0 |
| 20. Brad Hornor (1982-85) | 27.0 |
| Frank Kmet (1988-91) | 27.0 |

»RETURNING STARTERS APLENTY

 Purdue returns nine starters on offense, nine on defense and two on special teams. Here are their career starts.

»Offense

| Jordan Roos, Sr., RG34 | starts |
|-----------------------------|--------|
| Jason King, Sr., LG32 | starts |
| DeAngelo Yancey, Sr., WR 28 | starts |
| Cameron Cermin, Sr., OL 19 | starts |
| David Blough, So., QB 12 | starts |
| Domonique Young, Sr., WR 11 | starts |
| Markell Jones, So., RB 10 | starts |
| Gregory Phillips, Jr., WR | starts |
| Cole Herdman, So., TE5 | starts |
| | |

»Defense

| Jake Replogle, Sr., DT 28 starts |
|-------------------------------------|
| Ja'Whaun Bentley, Jr., LB 21 starts |
| Danny Ezechukwu, Jr., LB 20 starts |
| Leroy Clark, Sr., S 18 starts |
| Evan Panfil, Sr., DE 17 starts |
| Jimmy Herman, Sr., LB 15 starts |
| Gelen Robinson, Jr., RE 11 starts |
| Andy James Garcia, Sr., LB 9 starts |
| Robert Gregory, Sr., S 9 starts |
| |

»Special Teams

| Ben Makowski, So., LS | 16 starts |
|-----------------------|-----------|
| Joe Schopper, So., P | 15 starts |

»CAPTAINS

- Darrell Hazell announced team captains at the team's annual kickoff luncheon Aug. 19.
- Hazell named seniors Jake Replogle, Jordan Roos and DeAngelo Yancey captains, as well as junior Ja'Whaun Bentley.
- Bentley is a captain for the second year in a row.
- Captains were voted on by the team.
 The vote was for upperclassmen,
 though one slot was opened for a possible write-in.

»INSTANT IMPACT

 Purdue has played 19 freshmen, including eight true freshmen, and four first-year junior college transfers

- Freshmen have accounted for 36 points, 141 rushing yards, 69 passing yards, 144 receiving yards, two interceptions, 52 tackles and a PBU this
- Freshman kicker J.D. Dellinger is 12for-12 on his extra points and 2-for-5 on field goals.

»WELCOME MIKE BOBINSKI

- Mike Bobinski was announced as Purdue University's new athletics director Aug. 9, 2016.
- Bobinski's first official day as the athletics director was Sept. 1.
- Bobinski is the ninth full-time athletics director in Purdue history.
- He came to Purdue from Georgia Tech, where he had been since 2013. He had previously served as AD at Xavier (1998-2004, 2006-13) and Akron (1994-1998).
- Bobinski is just the fourth full-time athletics director at Purdue in the last 74 years.
- Morgan J. Burke steps aside after serving as Purdue's athletics director since 1993. He will officially retire June 30, 2017, after serving a transitional role.
- Darrell Hazell gave Bobinski the game ball after the Boilermakers defeated Eastern Kentucky on Sept. 3.

»MALONE IN THE COMMUNITY

- Offensive coordinator Terry Malone, in his second year at Purdue and first calling plays, never shies away from extending a helping hand.
- On Aug. 24, nine tornadoes touched down across Indiana, the worst an EF-3 with a peak wind at 152 miles per hour in Kokomo, located about 45 miles east of West Lafayette.
- While fortunately no lives were lost, more than 1,000 structures were damaged, including 200 deemed a total loss. More than 15,000 people were without power and more than 200 needed at least temporary shelter.
- Though just one week before the season-opener, Malone and his wife, Ann, cleared their Saturday, Aug. 27 schedule and drove over to help clean up.
- Malone said afterwards, "It was very satisfying. I'm not sure how much we did to help, because there's so much work to be done, but we cleared three or four yards of debris and cut a couple trees down. But we had a really good day."
- That was not the first time the Malones have stepped in after a disaster.





- Malone, who came to Purdue from the New Orleans Saints, opened his speech at the Purdue Football Preseason Banquet on Aug. 19, expected to be a quick overview of the offense, by asking the Boilermaker community for any help for his friends and neighbors back in Louisiana who are dealing with the tragic flooding.
- Malone was also helping in New Orleans after Hurricane Katrina, as he took the job in February 2006.
- Malone said Tuesday, "There was never a year in New Orleans without having something. So, it becomes a part of the way you think. The fact is that you really don't need to do a whole lot to help people who are in need. They really appreciate it and you get a lot more satisfaction of doing it than they probably do out of you helping them."

»BOILERMAKERS IN THE COMMUNITY

- The Purdue football program is incredibly involved with community service initiatives, as players and coaches regularly volunteer their time.
- The Boilermakers amassed more than 500 hours of community service from January to August of 2016 and have made more than 500 appearances at events and outings over the past five years.
- They have been involved with mission trips to Haiti and South Africa, pioneered community projects like Dream Season and IMPACT, and are regular visitors to local elementary schools.
- In addition to campus programs like the Purdue Dance Marathon for Riley Children's Hospital and the Purdue University Center for Cancer Research 5K run/walk, the football program has participated in the Indiana Blood Center blood drive each of the last 18 years.

»THE LINEBACKERS

- Purdue returns four linebackers who have each started at least nine games in their careers prior to this season.
- Those four linebackers, Danny Ezechukwu, Andy James Garcia, Ja'Whaun Bentley and Jimmy Herman, came up with a combined 232 tackles, 19.5 for loss, 2.5 sacks, two forced fumbles, two fumble recoveries, an interception and a touchdown last year.

»Ja'Whaun Bentley (Jr.)

- Bentley was voted a team captain Aug.
 19
- The rest of his accolades are on page 5.

»Danny Ezechukwu (Jr.)

- Ezechukwu started all 12 games last year.
- The Academic All-Big Ten selection finished second on the team with 79 total tackles, 40 solo, with two tackles for loss, a sack, an interception, a fumble forced, a fumble recovered for a touchdown and two PBUs.
- Ezechukwu scooped a fumble against Virginia Tech at Purdue's 10-yard line and raced 90 yards down the left sideline for a score.
- Ezechukwu has 20 career starts.
- In the opener, Ezechukwu tied for the team lead with eight tackles.

»Jimmy Herman (Sr.)

- Herman appeared in eight games last year, including seven starts, while battling injury.
- He finished the season with 41 tackles,
 6.0 for loss, half a sack and a forced fumble.
- Herman is a three-time Academic All-Big Ten selection.
- Herman has 15 starts in his career.
- He had three tackles against EKU and missed the Cincinnati game with an injury.

»Andy James Garcia (Sr.)

- Garcia appeared in all 12 games last year, including nine starts.
- He finished the year third on the team with 63 tackles, four for loss, a sack, a fumble recovered and three PBUs.
- Garcia has nine career starts.

»Garrett Hudson (Jr.)

- Hudson was another player who started among the linebackers.
- He appeared in nine games last season, including three starts.
- Hudson finished the year with 32 tackles, three for loss, half a sack and a fumble recovery.
- Hudson's fumble recovery came against Nebraska when he returned it 27 yards inside the Nebraska 20-yard line.

»Markus Bailey (R-Fr.)

- Bailey is one of a few redshirt freshmen with game experience.
- Bailey, who looks to play a significant role in this year's defense, appeared in the first three games last season before a knee injury sidelined him for the season.
- Bailey totaled 12 tackles, including nine solo, before the injury.
- He made his first career start vs. EKU and finished with four tackles.
- Bailey started against Cincinnati and led the team with nine tackles,

- including a career-high seven solo
- He had his first career interception at Maryland on the defense's third play of the game.
- He has 21 tackles this season.

»THE TRAIN IS COMING HERE

- Head coach Darrell Hazell saw a billboard on north I-65 towards campus that read, "The Train Is Coming."
- "The first year I saw it I said, 'It's OK.'
 The second and third year I said, 'You know what, it's starting to bother me a little bit.' In the back of my mind, I thought: 'At some point in time the train has to get here. It has to arrive.'
 "That sign is no longer there."-Hazell
- What is Hazell referring to? It's time to finish every game.
- The Boilermakers are a lot closer than it may seem, evident by the program's 1-7 record in one-possession games in the last three years, including 0-3 last year.
- Purdue was within a possession in the final quarter in five games last season:

»at Marshall - led with three minutes to go.

»vs. Bowling Green - had the ball at BG15 in tie game with three minutes to go.

»at Michigan State - had the ball across midfield down three with 1:30 to go.

»at Northwestern - game was tied with five minutes remaining.
»vs. Indiana - Purdue was within eight with 11 minutes left in the game.

- Those games didn't go Purdue's way, but now, with so much experience returning on both sides of the ball, "the train has to get here. It has to arrive."
- Purdue may have shown a glimpse of that against Nevada, coming back from a 14-3 deficit to win, including pitching a shutout in the second half.

»Breaking Down The Production

 Purdue scored 301 points last season, including 248 by position players (non-kickers). Of those 248, 186 points return (75 percent). The breakdown of last year's scoring by current class:

| Sophomores 1 | 80 |
|--------------|----|
| Juniors | 30 |
| Seniors | 48 |



Seniors 24

»BURGESS' BASEBALL BACKGROUND

- Purdue sophomore receiver Jarrett Burgess turned 26 on Aug. 25.
- Burgess played five seasons of minor league baseball after being selected in the sixth round of the 2008 Major League Baseball draft by the Seattle Mariners.
- Burgess played outfield and pitched, throwing 97 miles per hour off the mound, during his career in rookie and Class A ball.
- Burgess came to Purdue last summer after not playing organized football for more than 10 years, as he did not play in high school.
- Burgess comes from a football-heavy family, as his dad, Fernanza, was a wide receiver for the New York Jets and Miami Dolphins, and his uncle James Burgess, played two seasons as a linebacker for the San Diego Chargers. Jarrett's cousin, James Jr., wrapped up his senior season as a linebacker at Louisville last fall.
- Last season, Burgess had 60 rushing yards and a touchdown on three carries, as well as 20 receiving yards.
- He made his first career catch against Eastern Kentucky in this year's opener.
- Burgess suffered a hand injury in practice before the Nevada game and will miss a couple weeks.

»CURIOUS CASE OF THIRD DOWNS

- Third-down success on offense and defense can often predict the outcomes of games.
- Purdue's offense ranks 15th in the country in third-down conversions with a success rate of 50.7 percent.
- The defense, however, is on the other end of the spectrum, yielding first downs on 54.4 percent of occasions. That ranks 127th.
- Purdue has seen much better defensive third-down success in second halves this season, limiting Eastern Kentucky to 0 for 7 in the final 30 minutes.
 Cincinnati was just 4 for 10 on third down in the second half against
 Purdue and Nevada picked up 3 of 7 in the second half. Maryland converted just 1 of 5 third downs in the second half.
- Purdue's defense has given up first downs on 29 of 39 occasions in first halves this season (.744), while allowing just 8 of 29 in the second halves (.276).

»WATCH LISTS

• Purdue has two players on a total of four watch lists to start the season.

»Markell Jones

- Jones was named to the Doak Walked Award watch list.
- The award goes to the nation's premier running back for his accomplishments on the field, achievement in the classroom and citizenship in the community.

»Jake Replogle

- Replogle has racked up the watch lists, as the senior defensive tackle is on three.
- Replogle most recently was named to the Rotary Lombardi Award watch list.
- That award goes recognizes the most outstanding college football lineman.
- Replogle is also on the Outland Trophy watch list.
- The Outland Trophy is presented to the nation's top interior offensive or defensive lineman.
- Replogle is also on the Chuck Bednarik Award watch list.
- The award goes to the nation's defensive player of the year.

»50-YEAR SALUTE

- The Boilermakers remember the 1966 season's Rose Bowl champions 50 years later.
- This season's game dates line up with those of the 1966 season.
- This week 50 years ago, Purdue opened Big Ten Conference play with a 35-0 win over Iowa at Ross-Ade Stadium.
- It marked the Boilermakers' sixth consecutive win over the Hawkeyes.
- Bob Griese completed 16 of 24 passes for 215 yards, including a 40-yard touchdown throw to Jim Beirne.
- Perry Williams scored two rushing touchdowns, and Beirne also had a touchdown reception from Leroy Keyes.
- Purdue outgained lowa in total offense 402 to 263 yards and had four takeaways.
- The Boilermakers improved to 3-1 on the season and jumped to No. 9 in the polls.

»BOILER BRIDGE WALK

- The popular Boiler Bridge Walk takes place every Friday before a home game.
- Join the Boilermakers as they cross the John T. Myers Pedestrian Bridge connecting West Lafayette and Lafayette.
- The free event also features live music, giveaways and appearances by the cheerleaders and Purdue Pete beginning at 5:45 p.m.
- The team arrives at approximately 6

o'clock near the Sonya L. Margerum Fountain on the West Lafayette side of the bridge and walks to Riehle Plaza, interacting with fans along the way.

»FOOTBALL PERFORMANCE COMPLEX

- The Boilermakers are building a new football performance complex, a \$65 million project, on the north end of the Mollenkopf Athletic Center.
- The complex is part of the Football Master Plan, which consists of six points: coaching and support staff, player development, academic support, recruiting, fan engagement, and contemporary facilities.
- The project is expected to be completed in August 2017.
- The three-level structure totaling 110,000 square feet will include a locker room, team meeting room, position group meeting rooms, player development room, sports performance training area (weight room), sports medicine facility, nutrition station and coaches' offices, as well as a grand entrance lobby, which will highlight the Boilermakers' history and tradition.

»The Latest

- The foundation has been laid at the Football Performance Complex from the northwest to the east and south.
- Specifically, some 4,240 cubic yards of cast-in-place concrete were poured for the 110,000-square foot facility.
- Since work began, 23,375 cubic yards of mass excavation has occurred, and 401 aggregate piers and 92 augercast piles have been installed to support the foundation.
- All underground piping has been laid, including 2,697 feet of storm piping and 1,569 feet of water lines.
- Visibly, the building's two elevator shafts are in place, as are the hydrotherapy pool pits.
- Steel assembly is underway. When all is said and done, some 881 tons of structural steel and fabrication will be in place.

»NEW ASSISTANT COACHES

 The Boilermakers have five new assistant coaches, which is tied for the fifth-most of any team with the same head coach in FBS this year.

»Ross Els - Defensive Coordinator/Safeties

- Els was hired Jan. 1, 2016.
- Els returned to collegiate coaching after spending the 2015 season as an assistant coach at Lincoln Southwest, his son's high school in Lincoln, Nebraska.



GAME NOTES - at ILLINOIS

- A veteran of 26 seasons of coaching on the collegiate level, Els most recently spent four seasons (2011-14) as linebackers coach and recruiting coordinator at Nebraska.
- Els has given the defense a spark, noticeably in second-half adjustments.
- After giving up nearly 300 yards of offense to Eastern Kentucky in the first half, Purdue limited the Colonels to just over 100 in the second half.
- Against Nevada, the Boilermakers shut out the Wolf Pack in the second half, something that hadn't been done by a Purdue team since 2012.

»Darrell Funk - Offensive Line

- Funk was hired Feb. 4, 2016.
- Funk, who boasts 29 years of collegiate coaching experience, came to the Boilermakers from Akron, where he coached in 2015.
- Prior to Akron, Funk spent four seasons as the offensive line coach at Michigan (2011-14).

»Tim Lester - Quarterbacks

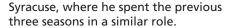
- Lester was hired Dec. 28, 2015.
- Lester came to the Boilermakers from Syracuse, where he served as quarterbacks coach from 2013 to 2015 and as offensive coordinator the last two seasons, as well.
- Lester's work with David Blough has produced multiple 300-yard passing games already this season.

»Randy Melvin - Defensive Line

- Melvin was hired Dec. 31, 2015.
- Melvin returned to the Boilermakers from Miami (Fla.).
- He previously coached at Purdue as defensive ends coach from 1997 to 1999 and worked as an assistant with Purdue head coach Darrell Hazell at Eastern Illinois in 1988 under head coach Bob Spoo and again at Rutgers in 2002 under head coach Greg Schiano.
- He was at Miami for one year.
- Prior to Miami, he was at Florida International for a year.
- He was the defensive line coach with the Tampa Bay Buccaneers in 2012 and 2013.
- In 2001, he was the defensive line coach with the New England Patriots when they won Super Bowl XXXVI.
- Melvin's defensive line has steadily improved this season. His group has 8.0 sacks and 10.5 tackles for loss in the last two games.

»DeAndre Smith - Running Backs

- Smith was hired Jan. 26, 2016.
- Smith came to the Boilermakers from



• Smith previously coached running backs at New Mexico (2012, 2008), Illinois (2010-11), UNLV (2009), Miami (Ohio) (2005-07) and Northern Illinois (2001-04).

»Terry Malone

- Malone is a second-year coach, but enters his first season as the team's offensive coordinator.
- He was promoted Dec. 22, 2015.
- In his first game as offensive coordinator, the Boilermakers scored touchdowns on their first two drives. It was the first time since 2009 that Purdue scored on its opening drive of the season.
- Malone has rejuvenated the Purdue offense and already has a pair of 500-yard outings, as well as at least 450-yards in all three games.

»MEDIA CENTER

- Access the 2016 Purdue Football Media Center online at purduesports.com/ sports/m-footbl/pur-2016mediacenter. html
- The page, which is updated throughout each game week, includes game notes, Darrell Hazell's Tuesday press conference, stats from each game, SoundCloud audio highlights, video highlights and photos.
- The page also can be accessed through PurdueSports.com on the football page, by clicking "More Links" in the top right then "2016 Media Center."

»'A' PLAYERS MUST GET A'S

- Darrell Hazell has a simple philosophy when it comes to success: "No one underachieves," he says. "Everyone will accomplish this through tireless work, an intellectual approach, extraordinary execution and the relentless pursuit of excellence. It is our obligation to the organization that we reach the level we are capable."
- Players with a cumulative grade-point average of 3.0 or better get their pictures on the "A Players Wall," located in the football office complex in the Mollenkopf Athletic Center.
- Currently, 46 players are featured on the wall.
- Through the spring 2016 semester, the Boilermakers achieved a composite GPA of 2.89, the highest mark on record (since 2001), and the team received the athletics department Provost Award for having the most improved GPA from the fall to spring semester.
- Furthermore, Hazell issues each of

10

- his players, coaches and support staff members an "A Player's Manual."
- This year's binder is filled with 760 pages of information and tactics on how to become a better player, student and person.





2016 Depth Chart

Defense Offense

| WR | 7 DeAngelo Yancey, Sr., 6-2, 205, Atlanta, Ga. 21 Anthony Mahoungou, Jr., 6-3, 210, Paris, France | DT | Jake Replogle, Jr., 6-5, 275, Centerbille, OhioLangston Newton, 5th, 6-3, 278, Indianapolis, Ind. |
|----------|---|----------|--|
| WR | 18 Cameron Posey, 5th, 6-1, 192, Boca Raton, Fla. 10 Gregory Phillips, Jr., 6-0, 201, Lithonia, Ga. | NG | 18 Eddy Wilson, So., 6-4, 300, Pontiac, Mich. 66 Alex Criddle, Fr., 6-4, 309, Broken Arrow, Okla. |
| LT | 75 Jalen Neal, Jr., 6-8, 315, Tempe, Ariz.70 Jordan Roos, 5th, 6-4, 301, Celina, Texas | DE | 95 Evan Panfil, Sr., 6-5, 270, New Lenox, III.56 Wyatt Cook, R-Fr., 6-2, 240, Westminster, Md. |
| LG | Jason King, 5th, 6-4, 310, Little Rock, Ark.Michael Mendez, R-Fr., 6-4, 305, Los Fresnos, Texas | DE or | 45 Austin Larkin, Jr., 6-3, 259, University City, Mo. 13 Gelen Robinson, Jr., 6-1, 275, Schererville, Ind. |
| С | Kirk Barron, So., 6-2, 300, Mishawaka, Ind.Michael Mendez, R-Fr., 6-4, 305, Los Fresnos, Texas | Will | 21 Markus Bailey, R-Fr., 6-1, 235, Columbus, Ohio 42 Andy James Garcia, 5th, 6-0, 223, Miami, Fla. |
| RG | Jordan Roos, 5th, 6-4, 301, Celina, TexasMichael Mendez, R-Fr., 6-4, 305, Los Fresnos, Texas | Mike | 4 Ja'Whaun Bentley, Jr., 6-2, 250, Glenarden, Md. 16 Garrett Hudson, Jr., 6-2, 245, Tallahassee, Fla. |
| RT | 66 Cameron Cermin, 5th, 6-5, 323, College Station, Texas 70 Jordan Roos, 5th, 6-4, 301, Celina, Texas | Buck | Danny Ezechukwu, Jr., 6-2, 240, Lithonia, Ga. Jimmy Herman, 5th, 6-4, 240, Carmel, Ind. |
| TE | 88 Cole Herdman, So., 6-4, 251, Leesburg, Va. 89 Brycen Hopkins, R-Fr., 6-5, 239, Nashville, Tenn. | LCB | 2 Da'Wan Hunte, Jr., 5-9, 188, Miami, Fla.24 Tim Cason, So., 5-11, 195, Clarkston, Mich. |
| WR | 5 Domonique Young, Sr., 6-3, 215, Los Angeles, Calif.3 Bilal Marshall, 5th, 6-2, 201, Miami, Fla. | SS | 3 Leroy Clark, Sr., 5-10, 197, Miami, Fla.7 Robert Gregory, 5th, 6-1, 225, Chicago, Ill. |
| QB | David Blough, So., 6-1, 200, Carrollton, TexasElijah Sindelar, R-Fr., 6-4, 236, Princeton, Ky. | FS | Navon Mosley, Fr., 6-0, 181, Bloomfield, Mich.C.J. Parker, Jr., 6-2, 205, Menifee, Calif. |
| RB or | 8 Markell Jones, So., 5-11, 210, Columbus, Ind. 25 Tario Fuller, R-Fr., 6-0, 192, Sugar Hill, Ga. 37 Brian Lankford-Johnson, Fr., 6-0, 195, St. Paul, Minn. | RCB | 6 Myles Norwood, Jr., 6-0, 174, Arlington, Texas 23 Josh Hayes, Fr., 6-0, 181, Indianapolis, Ind. |

| Specialists | | |
|---------------------|----------|---|
| Punter | 31 | Joe Schopper, So., 6-0, 196, Indianapolis, Ind. Jake Herr, R-Fr., 6-5, 220, Carmel, Ind. |
| Placekicker | 85 43 | J.D. Dellinger, Fr., 6-2, 190, Charlotte, N.C. Myles Homan, R-Fr., 6-1, 220, Cincinnati, Ohio |
| Kickoffs | 85 43 | J.D. Dellinger, Fr., 6-2, 190, Charlotte, N.C. Myles Homan, R-Fr., 6-1, 220, Cincinnati, Ohio |
| Long Snapper | 65 48 | Ben Makowski, So., 6-2, 252, Osceola, Ind. Ryan Sadkowski, So., 5-11, 260, Glen Ellyn, Ill. |
| Holder | 31 11 | Joe Schopper, So., 6-0, 196, Indianapolis, Ind. David Blough, So., 6-1, 200, Carrollton, Texas |
| Kickoff Returns and | 9 37 | Malik Kimbrough, Jr., 6-0, 172, San Jacinto, Calif. Brian Lankford-Johnson, Fr., 6-0, 195, St. Paul, Minn. |
| Punt Returns | 9 | Malik Kimbrough, Jr., 6-0, 172, San Jacinto, Calif. |

18 Cameron Posey, 5th, 6-1, 192, Boca Raton, Fla.

Schedule/Game Results

| Date | Opponent | Score | Overall | Conference | Time | Attend |
|----------|------------------|-------|---------|------------|------|--------|
| Sept. 3 | Eastern Kentucky | 45-24 | 1-0 | 0-0 | 3:39 | 32,074 |
| Sept. 10 | Cincinnati | 20-38 | 1-1 | 0.0 | 3:25 | 33,068 |
| Sept. 24 | Nevada | 24-14 | 2-1 | 0-0 | 3:04 | 41,607 |
| Oct. 1 | at Maryland* | | | | | |
| Oct. 8 | at Illinois* | | | | | |
| Oct. 15 | lowa* | | | | | |
| Oct. 22 | at Nebraska* | | | | | |
| Oct. 29 | Penn State* | | | | | |
| Nov. 5 | at Minnesota* | | | | | |
| Nov. 12 | Northwestern* | | | | | |
| Nov. 19 | Wisconson* | | | | | |
| Nov. 26 | at Indiana* | | | | | |
| | | | | | | |

^{*} indicates conference game.

Team Statistics

| TEAM STATISTICS | | | | | | | |
|--------------------------------------|-------------------|------------------|--|--|--|--|--|
| TEAM STATISTICS | PUR | OPP | | | | | |
| SCORING | 96 | 126 | | | | | |
| Points Per Game | 24.0 | 31.5 | | | | | |
| Points Off Turnovers | 21 | 42 | | | | | |
| FIRST DOWNS | 95 | 81 | | | | | |
| Rushing | 30 | 37 | | | | | |
| Passing | 59 | 41 | | | | | |
| Penalty | 6 | 3 | | | | | |
| RUSHING YARDAGE | 540 | 906 | | | | | |
| Yards gained rushing | 623 | 1009 | | | | | |
| Yards lost rushing | 83 | 103 | | | | | |
| Rushing Attempts | 135 | 172 | | | | | |
| Average Per Rush | 4.0 | 5.3 | | | | | |
| Average Per Game | 135.0 | 226.5 | | | | | |
| TDs Rushing | 6 | 7 | | | | | |
| PASSING YARDAGE | 1147 | 753 | | | | | |
| Comp-Att-Int | 101-185-8 | 71-119-4 | | | | | |
| Average Per Pass | 6.2 | 6.3 | | | | | |
| Average Per Catch | 11.4 | 10.6 | | | | | |
| Average Per Game | 286.8 | 188.2 | | | | | |
| TDs Passing | 6 1687 | 10 1659 | | | | | |
| TOTAL OFFENSE | 320 | | | | | | |
| Total Plays | 5.3 | 291 5.7 | | | | | |
| Average Per Play Average Per Game | 421.8 | 414.8 | | | | | |
| KICK RETURNS: #-Yards | 16-317 | 15-288 | | | | | |
| PUNT RETURNS: #-Yards | 7-53 | 5-22 | | | | | |
| INT RETURNS: #-Yards | 4-99 | 8-88 | | | | | |
| KICK RETURN AVERAGE | 19.8 | 19.2 | | | | | |
| PUNT RETURN AVERAGE | 7.6 | 4.4 | | | | | |
| INT RETURN AVERAGE | 24.8 | 11.0 | | | | | |
| FUMBLES-LOST | 6-3 | 4-2 | | | | | |
| PENALTIES-Yards | 16-160 | 21-186 | | | | | |
| Average Per Game | 40.0 | 46.5 | | | | | |
| PUNTS-Yards | 16-615 | 22-937 | | | | | |
| Average Per Punt | 38.4 | 42.6 | | | | | |
| Net punt average | 35.8 | 39.3 | | | | | |
| KICKOFFS-Yards | 19-1155 | 22-1270 | | | | | |
| Average Per Kick | 60.8 | 57.7 | | | | | |
| Net kick average | 40.4 | 38.8 | | | | | |
| TIME OF POSSESSION/Game | 31:23 | 28:37 | | | | | |
| 3RD-DOWN Conversions | 35/69 | 37/68 | | | | | |
| 3rd-Down Pct | 51% | 54% | | | | | |
| 4TH-DOWN Conversions | 6/11 | 4/4 | | | | | |
| 4th-Down Pct | 55% | 100% | | | | | |
| SACKS BY-Yards | 10-76 | 7-49 | | | | | |
| MISC YARDS | 0 | 0 | | | | | |
| TOUCHDOWNS SCORED | 13 | 17 | | | | | |
| FIELD GOALS-ATTEMPTS | 2-5 | 2-3 | | | | | |
| ON-SIDE KICKS | 0-0 | 0-1 | | | | | |
| RED-ZONE SCORES | (9-17) 53% | (15-18) 83% | | | | | |
| RED-ZONE TOUCHDOWNS PAT-ATTEMPTS | (7-17) 41% | (13-18) 72% | | | | | |
| ATTENDANCE | (12-12) 100% | (14-14) 100% | | | | | |
| Games/Avg Per Game | 106749 3/35583 | 41206 1/41206 | | | | | |
| Neutral Site Games | 202202 | 0/0 | | | | | |
| recutal site dames | | U/U | | | | | |

Score by Quarters

| | 1st | 2nd | 3rd | 4th | Tota |
|-----------|-----|-----|-----|-----|------|
| Purdue | 21 | 24 | 7 | 44 | 96 |
| Opponents | 30 | 52 | 10 | 34 | 126 |

Individual Statistics

| RUSHING | GP | Att | Gain | Loss | Net | Avg | שו | Lng | Avg/G |
|----------------------|----|-----|------|------|-----|------|----|-----|-------|
| Jones, Markell | 4 | 73 | 354 | 15 | 339 | 4.6 | 2 | 23 | 84.8 |
| Lankford-Johnson, B. | 4 | 9 | 76 | 13 | 63 | 7.0 | 1 | 48 | 15.8 |
| Worship, Richie | 4 | 10 | 34 | 1 | 33 | 3.3 | 1 | 9 | 8.2 |
| Fuller, Tario | 4 | 9 | 34 | 2 | 32 | 3.6 | 0 | 9 | 8.0 |
| Blough, David | 4 | 25 | 82 | 51 | 31 | 1.2 | 2 | 20 | 7.8 |
| Yancey, David | 4 | 4 | 20 | 0 | 20 | 5.0 | 0 | 9 | 5.0 |
| Sindelar, Elijah | 2 | 1 | 13 | 0 | 13 | 13.0 | 0 | 13 | 6.5 |
| Posey, Cameron | 4 | 3 | 10 | 0 | 10 | 3.3 | 0 | 5 | 2.5 |
| TEAM | 1 | 1 | 0 | 1 | -1 | -1.0 | 0 | 0 | -1.0 |
| Total | 4 | 135 | 623 | 83 | 540 | 4.0 | 6 | 48 | 135.0 |
| Opponents | 4 | 172 | 1009 | 103 | 906 | 5.3 | 7 | 79 | 226.5 |
| | | | | | | | | | |

| PASSING | G | Effic | Cmp-Att-Int | Pct | Yds | TD | Lng | Avg/G |
|------------------|---|--------|-------------|------|------|----|-----|-------|
| Blough, David | 4 | 112.49 | 96-171-7 | 56.1 | 1078 | 6 | 51 | 269.5 |
| Sindelar, Elijah | 2 | 67.66 | 5-13-1 | 38.5 | 69 | 0 | 26 | 34.5 |
| Marshall, Bilal | 4 | 0.00 | 0-1-0 | 0.0 | 0 | 0 | 0 | 0.0 |
| Total | 4 | 108.73 | 101-185-8 | 54.6 | 1147 | 6 | 51 | 286.8 |
| Opponents | 4 | 133.83 | 71-119-4 | 59.7 | 753 | 10 | 29 | 188.2 |

| RECEIVING | G | No. | Yds | Avg | TD | Long | Avg/G |
|----------------------|---|-----|------|------|----|------|-------|
| Young, Domonique | 4 | 23 | 279 | 12.1 | 1 | 36 | 69.8 |
| Yancey, DeAngelo | 4 | 19 | 266 | 14.0 | 2 | 36 | 66.5 |
| Marshall, Bilal | 4 | 10 | 117 | 11.7 | 1 | 48 | 29.2 |
| Posey, Cameron | 4 | 10 | 78 | 7.8 | 0 | 14 | 19.5 |
| Jones, Markell | 4 | 10 | 47 | 4.7 | 0 | 15 | 11.8 |
| Herdman, Cole | 4 | 9 | 101 | 11.2 | 1 | 26 | 25.2 |
| Phillips, Gregory | 4 | 6 | 80 | 13.3 | 0 | 26 | 20.0 |
| Fuller, Tario | 4 | 5 | 51 | 10.2 | 0 | 27 | 12.8 |
| Hopkins, Brycen | 4 | 2 | 65 | 32.5 | 1 | 51 | 16.2 |
| Burgess, Jarrett | 2 | 2 | 7 | 3.5 | 0 | 4 | 3.5 |
| Yancey, David | 4 | 1 | 20 | 20.0 | 0 | 20 | 5.0 |
| Lankford-Johnson, B. | 4 | 1 | 16 | 16.0 | 0 | 16 | 4.0 |
| Landers, Terrance | 3 | 1 | 9 | 9.0 | 0 | 9 | 3.0 |
| Mahoungou, Anthony | 4 | 1 | 8 | 8.0 | 0 | 8 | 2.0 |
| Worship, Richie | 4 | 1 | 3 | 3.0 | 0 | 3 | 0.8 |
| Total | 4 | 101 | 1147 | 11.4 | 6 | 51 | 286.8 |
| Opponents | 4 | 71 | 753 | 10.6 | 10 | 29 | 188.2 |

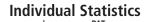
| PUNT RETURNS | No. | Yds | Avg | TD | Long | |
|------------------|-----|-----|-----|----|------|--|
| Kimbrough, Malik | 7 | 53 | 7.6 | 0 | 42 | |
| Total | 7 | 53 | 7.6 | 0 | 42 | |
| Opponents | 5 | 22 | 4.4 | 0 | 8 | |

| KICK RETURNS | No. | Yds | Avg | TD | Long |
|----------------------|-----|-----|------|----|------|
| Kimbrough, Malik | 10 | 193 | 19.3 | 0 | 36 |
| Lankford-Johnson, B. | 3 | 79 | 26.3 | 0 | 45 |
| Hudson, Garrett | 3 | 45 | 15.0 | 0 | 17 |
| Total | 16 | 317 | 19.8 | 0 | 45 |
| Opponents | 15 | 288 | 19.2 | 0 | 39 |

| INTERCEPTIONS | No. | Yds | Avg | TD | Long |
|-----------------|-----|-----|------|----|------|
| Robinson, Gelen | 1 | 78 | 78.0 | 1 | 78 |
| Hayes, Josh | 1 | 0 | 0.0 | 0 | 0 |
| Bailey, Markus | 1 | 4 | 4.0 | 0 | 4 |
| Clark, Leroy | 1 | 17 | 17.0 | 0 | 17 |
| Total | 4 | 99 | 24.8 | 1 | 78 |
| Opponents | 8 | 88 | 11.0 | 0 | 35 |

| FUMBLE RETURNS | No. | Yds | Avg | TD | Long |
|----------------|-----|-----|------|----|------|
| Total | 0 | 0 | 0.0 | 0 | 0 |
| Opponents | 1 | 19 | 19.0 | 0 | 19 |





| | | | | PA | \Ts | | | | |
|----------------------|----|-----|-------|------|-----|------|-----|-----|--------|
| SCORING | TD | FGs | Kick | Rush | Rcv | Pass | DXP | Saf | Points |
| Dellinger, J.D. | 0 | 2-5 | 12-12 | 0-0 | 0 | 0-0 | 0 | 0 | 18 |
| Jones, Markell | 2 | 0-0 | 0-0 | 0-0 | 0 | 0-0 | 0 | 0 | 12 |
| Blough, David | 2 | 0-0 | 0-0 | 0-0 | 0 | 0-1 | 0 | 0 | 12 |
| Yancey, DeAngelo | 2 | 0-0 | 0-0 | 0-0 | 0 | 0-0 | 0 | 0 | 12 |
| Robinson, Gelen | 1 | 0-0 | 0-0 | 0-0 | 0 | 0-0 | 0 | 0 | 6 |
| Young, Domonique | 1 | 0-0 | 0-0 | 0-0 | 0 | 0-0 | 0 | 0 | 6 |
| Lankford-Johnson, B. | 1 | 0-0 | 0-0 | 0-0 | 0 | 0-0 | 0 | 0 | 6 |
| Marshall, Bilal | 1 | 0-0 | 0-0 | 0-0 | 0 | 0-0 | 0 | 0 | 6 |
| Hopkins, Brycen | 1 | 0-0 | 0-0 | 0-0 | 0 | 0-0 | 0 | 0 | 6 |
| Worship, Richie | 1 | 0-0 | 0-0 | 0-0 | 0 | 0-0 | 0 | 0 | 6 |
| Herdman, Cole | 1 | 0-0 | 0-0 | 0-0 | 0 | 0-0 | 0 | 0 | 6 |
| Total | 13 | 2-5 | 12-12 | 0-0 | 0 | 0-1 | 0 | 0 | 96 |
| Opponents | 17 | 2-3 | 14-14 | 1-1 | 1 | 1-2 | 0 | 0 | 126 |

| TOTAL OFFENSE | G | Plays | Rush | Pass | Total | Avg/G |
|----------------------|---|-------|------|------|-------|-------|
| Blough, David | 4 | 196 | 31 | 1078 | 1109 | 277.2 |
| Jones, Markell | 4 | 73 | 339 | 0 | 339 | 84.8 |
| Sindelar, Elijah | 2 | 14 | 13 | 69 | 82 | 41.0 |
| Lankford-Johnson, B. | 4 | 9 | 63 | 0 | 63 | 15.8 |
| Worship, Richie | 4 | 10 | 33 | 0 | 33 | 8.2 |
| Fuller, Tario | 4 | 9 | 32 | 0 | 32 | 8.0 |
| Yancey, David | 4 | 4 | 20 | 0 | 20 | 5.0 |
| Posey, Cameron | 4 | 3 | 10 | 0 | 10 | 2.5 |
| TEAM | 1 | 1 | -1 | 0 | -1 | -1.0 |
| Total | 4 | 320 | 540 | 1147 | 1687 | 421.8 |
| Opponents | 4 | 291 | 906 | 753 | 1659 | 414.8 |

| FIELD GOALS | FGM-FGA | Pct | 01-19 | 20-29 | 30-39 | 40-49 | 50-99 | Lg | Blk |
|-----------------|---------|------|-------|-------|-------|-------|-------|----|-----|
| Dellinger, J.D. | 2-5 | 40.0 | 0-0 | 0-1 | 2-3 | 0-1 | 0-0 | 36 | 0 |

| FG SEQUENCE | Purdue | Opponents | |
|------------------|---------|-----------|--|
| Eastern Kentucky | 44,(30) | (35)- | |
| Cincinnati | 28 | (26) | |
| Nevada | (36) | 27 | |
| Maryland | 35 | - | |

Numbers in (parentheses) indicate field goal was made.

| PUNTING | No. | Yds | Avg | Long | ı TB | FC | 120 | 50 + | Blkd |
|---------------|-----|-----|------|------|------|----|-----|-------------|------|
| Schopper, Joe | 16 | 615 | 38.4 | 57 | 1 | 5 | 9 | 2 | 0 |
| Total | 16 | 615 | 38.4 | 57 | 1 | 5 | 9 | 2 | 0 |
| Opponents | 22 | 937 | 42.6 | 59 | 1 | 7 | 6 | 1 | 0 |
| | | | | | | | | | |

| KICKOFFS | No. | Yds | Avg | TB | OB | Retn | Net | YdLn | |
|-----------------|-----|------|------|----|----|------|------|------|--|
| Dellinger, J.D. | 19 | 1155 | 60.8 | 4 | 0 | | | | |
| Total | 19 | 1155 | 60.8 | 4 | 0 | 288 | 40.4 | 24 | |
| Opponents | 22 | 1270 | 57.7 | 4 | 2 | 317 | 38.8 | 26 | |

| 100 | 111/11 | 1112 | Statistics |
|------|--------|------|-------------|
| | | ша | A TAILS III |
| 1110 | | ıuuı | Julious |

| ALL PURPOSE | G | Rush | Rec | PR | KOR | IR | Tot | Avg/G |
|----------------------|---|------|------|----|-----|----|------|-------|
| Jones, Markell | 4 | 339 | 47 | 0 | 0 | 0 | 386 | 96.5 |
| Young, Domonique | 4 | 0 | 279 | 0 | 0 | 0 | 279 | 69.8 |
| Yancey, DeAngelo | 4 | 0 | 266 | 0 | 0 | 0 | 266 | 66.5 |
| Kimbrough, Malik | 4 | 0 | 0 | 53 | 193 | 0 | 246 | 61.5 |
| Lankford-Johnson, B. | 4 | 63 | 16 | 0 | 79 | 0 | 158 | 39.5 |
| Marshall, Bilal | 4 | 0 | 117 | 0 | 0 | 0 | 117 | 29.2 |
| Herdman, Cole | 4 | 0 | 101 | 0 | 0 | 0 | 101 | 25.2 |
| Posey, Cameron | 4 | 10 | 78 | 0 | 0 | 0 | 88 | 22.0 |
| Fuller, Tario | 4 | 32 | 51 | 0 | 0 | 0 | 83 | 20.8 |
| Phillips, Gregory | 4 | 0 | 80 | 0 | 0 | 0 | 80 | 20.0 |
| Robinson, Gelen | 4 | 0 | 0 | 0 | 0 | 78 | 78 | 19.5 |
| Hopkins, Brycen | 4 | 0 | 65 | 0 | 0 | 0 | 65 | 16.2 |
| Hudson, Garrett | 4 | 0 | 0 | 0 | 45 | 0 | 45 | 11.2 |
| Yancey, David | 4 | 20 | 20 | 0 | 0 | 0 | 40 | 10.0 |
| Worship, Richie | 4 | 33 | 3 | 0 | 0 | 0 | 36 | 9.0 |
| Blough, David | 4 | 31 | 0 | 0 | 0 | 0 | 31 | 7.8 |
| Clark, Leroy | 4 | 0 | 0 | 0 | 0 | 17 | 17 | 4.2 |
| Sindelar, Elijah | 2 | 13 | 0 | 0 | 0 | 0 | 13 | 6.5 |
| Landers, Terrance | 3 | 0 | 9 | 0 | 0 | 0 | 9 | 3.0 |
| Mahoungou, Anthony | 4 | 0 | 8 | 0 | 0 | 0 | 8 | 2.0 |
| Burgess, Jarrett | 2 | 0 | 7 | 0 | 0 | 0 | 7 | 3.5 |
| Bailey, Markus | 4 | 0 | 0 | 0 | 0 | 4 | 4 | 1.0 |
| TEAM | 1 | -1 | 0 | 0 | 0 | 0 | -1 | -1.0 |
| Total | 4 | 540 | 1147 | 53 | 317 | 99 | 2156 | 539.0 |
| Opponents | 4 | 906 | 753 | 22 | 288 | 88 | 2057 | 514.2 |



Defensive Statistics

| | | | | -Tackles- | | | Sacks | Pass | Def | | Fumble | es | Blkd | |
|---------|-------------------|----------|------|-----------|-------|---------|----------|---------|-----|-----|---------|----|------|-----|
| | DEFENSIVE LEADERS | GP | Solo | Ast | Total | TFL/Yds | No-Yards | Int-Yds | | QBH | Rcv-Yds | FF | Kick | Saf |
| 4 | Bentley, Ja'Whaun | 4 | 17 | 10 | 27 | 2.0-2 | | | 1 | | | | | |
| 54 | Replogle, Jake | 4 | 17 | 8 | 25 | 3.0-17 | 1.5-14 | | | | 1-0 | | | |
| 36 | Ezechukwu, Danny | 4 | 14 | 8 | 22 | | | | | | | | | |
| 21 | Bailey, Markus | 4 | 17 | 4 | 21 | | | 1-4 | 1 | | | | | |
| 27 | Mosley, Navon | 4 | 15 | 4 | 19 | | | | | | | | | |
| 3 | Clark, Leroy | 4 | 12 | 7 | 19 | 1.5-3 | | 1-17 | | | | | | |
| 1 | Roberts, Brandon | 4 | 16 | 2 | 18 | 1.0-4 | 1.0-4 | | | | | | | |
| 6 | Norwood, Myles | 4 | 13 | 3 | 16 | | | | 2 | | | | | |
| 13 | Robinson, Gelen | 4 | 10 | 5 | 15 | 1.0-16 | 1.0-16 | 1-78 | | | | | | |
| 24 | Cason, Tim | 4 | 8 | 3 | 11 | | | | 1 | | | | | |
| 26 | Parker, C.J. | 4 | 7 | 3 | 10 | 1.0-1 | | | | | | | | |
| 18 | Wilson, Eddy | 4 | 6 | 4 | 10 | 3.0-13 | 2.5-12 | | | | 1-0 | | | |
| 95 | Panfil, Evan | 4 | 6 | 4 | 10 | 4.5-23 | 2.0-18 | | | | | | | |
| 2 | Hunte, Da'Wan | 2 | 7 | 3 | 10 | 1.0-4 | | | | | | | | |
| 7 | Gregory, Robert | 4 | 3 | 3 | 6 | | | | | | | | | |
| 59 | Newton, Langston | 2 | 3 | 2 | 5 | | | | | | | | | |
| 23 | Hayes, Josh | 3 | 4 | _ | 4 | | | 1-0 | | | | | | |
| 29 | Herman, Jimmy | 3 | 2 | 2 | 4 | • | | | 1 | - | | • | • | • |
| 83 | Dotson, Malcolm | 4 | 2 | _ | 2 | • | • | | | • | • | • | • | • |
| 56 | Cook, Wyatt | 3 | 2 | • | 2 | • | • | | • | • | • | • | • | • |
| 9 | Neal, Lorenzo | 2 | 2 | • | 2 | • | • | | • | • | • | • | • | · |
| 72 | King, Jason | 4 | 1 | • | 1 | • | • | • | • | • | • | • | • | • |
| 66 | Criddle, Alex | 3 | · | 1 | 1 | • | • | | • | • | • | • | • | • |
| 5 | Logan, Austin | 3 | 1 | | 1 | • | • | • | • | • | • | • | • | • |
| 20 | Rose, David | 2 | 1 | • | 1 | • | • | • | • | • | • | • | • | • |
| 10 | Phillips, Gregory | 4 | 1 | • | 1 | • | • | • | • | • | • | • | • | • |
| 41 | Thieneman, Jacob | 3 | 1 | • | 1 | • | • | • | • | • | • | • | • | • |
| 45 | Larkin, Austin | 2 | 1 | • | 1 | 1.0-8 | 1.0-8 | • | • | • | • | • | • | • |
| 25 | Fuller, Tario | Δ | 1 | | 1 | 1.0 0 | 1.0 0 | | • | • | | | • | • |
| 25 | Blackmon, Antonio | 3 | 1 | | 1 | • | | | • | • | | | • | • |
| 11 | Blough, David | 4 | 1 | | 1 | • | | | • | • | | | • | • |
| 47 | Henley, Shayne | 2 | ' | 1 | 1 | • | • | | • | • | • | | • | • |
| 46 | Johnson, Race | 2 | • | 1 | 1 | • | • | | • | • | • | | • | • |
| 40 | Garcia, Andy | 3 | 1 | 1 | 1 | 1.0-4 | 1.0-4 | | • | • | • | | • | • |
| 35 | Cook, Wes | 3 | 1 | 1 | 1 | 1.0-4 | 1.0-4 | | • | • | • | | • | • |
| | | <i>J</i> | 1 | 1 | 1 | • | • | | • | • | • | | • | • |
| 85 8 | Dellinger, J.D. | 4 | | 1 | 1 | • | | | 1 | | - | | | |
| ŏ | Hardy, Kamal | 1 | 104 | | | | | 4.00 | | | | | | |
| | Total | 4 | 194 | 80 | 274 | 20-95 | 10-76 | 4-99 | 7 | | 2-0 | | • | • |
| | Opponents | 4 | 199 | 72 | 271 | 19.0-66 | 7-49 | 8-88 | 12 | | 3-19 | 6 | | • |



Box Score (Final) Purdue Football Eastern Kentucky vs Purdue (Sept 3, 2016 at West Lafayette, Ind.)

| Score by Quarters | 1 | 2 | 3 | 4 | Total |
|-------------------|----|----|---|----|-------|
| Eastern Kentucky | 8 | 10 | 0 | 6 | 24 |
| Purdue | 21 | 7 | 0 | 17 | 45 |

| Qtr | Time | Scoring play |
|-----|-------|---|
| 1st | 13:04 | PUR - Jones, Markell 3 yd run (Dellinger, J.D. kick), 6-64 1:56 |
| | 10:13 | PUR - Blough, David 1 yd run (Dellinger, J.D. kick), 4-23 1:38 |
| | 03:31 | PUR - Robinson, Gelen 78 yd interception return (Dellinger, J.D. kick) |
| | 00:50 | EKU - CRIMMINS, Dan 10 yd pass from CONEY, Bennie (CREAMER, Neiko rush), 8-72 2:41 |
| 2nd | 10:04 | PUR - Yancey, De 35 yd pass from Blough, David (Dellinger, J.D. kick), 4-50 1:20 |
| | 06:07 | EKU - WILLIAMS, Lucas 35 yd field goal, 14-61 3:57 |
| | 02:04 | EKU - THOMAS, Ethan 10 yd run (WILLIAMS, Lucas kick), 8-47 2:23 |
| 4th | 12:48 | PUR - Blough, David 1 yd run (Dellinger, J.D. kick), 10-61 3:41 |
| | 04:56 | PUR - Dellinger, J.D. 30 yd field goal, 13-66 6:24 |
| | 04:23 | PUR - Lankford-Johnso 48 yd run (Dellinger, J.D. kick), 2-54 0:17 |
| | 01:34 | EKU - FOGLE, Cameron 2 yd pass from SWAFFORD, Tyler (SWAFFORD, Tyler pass failed), 11-78 2:49 |

| | EKU | PUR |
|----------------------------|----------|---------|
| FIRST DOWNS | 22 | 25 |
| RUSHES-YARDS (NET) | 47-176 | 39-261 |
| PASSING YDS (NET) | 222 | 251 |
| Passes Att-Comp-Int | 37-20-3 | 44-26-1 |
| TOTAL OFFENSE PLAYS-YARDS | 84-398 | 83-512 |
| Fumble Returns-Yards | 0-0 | 0-0 |
| Punt Returns-Yards | 2-16 | 26 |
| Kickoff Returns-Yards | 7-160 | 3-76 |
| Interception Returns-Yards | 1-0 | 3-95 |
| Punts (Number-Avg) | 7-43.6 | 5-42.6 |
| Fumbles-Lost | 1-1 | 2-0 |
| Penalties-Yards | 4-39 | 2-17 |
| Possession Time | 27:45 | 32:15 |
| Third-Down Conversions | 10 of 20 | 8 of 17 |
| Fourth-Down Conversions | 1 of 1 | 1 of 2 |
| Red-Zone Scores-Chances | 4-5 | 4-5 |
| Sacks By: Number-Yards | 0-0 | 0-0 |

RUSHING: Eastern Kentucky-THOMAS, Ethan 17-60; MAUK, Maty 8-39; ENYENIHI, Henry 6-35; CONEY, Bennie 6-16; HOPKINS, K. 5-15; McCLESKY, Daryl 5-11. Purdue-Jones, Markell 24-145; Lankford-Johnso 4-58; Worship, Richie 4-20; Blough, David 4-18; Fuller, Tario 2-16; Posey, Cameron 1-4.

PASSING: Eastern Kentucky-CONEY, Bennie 13-23-0-158; MAUK, Maty 2-7-2-18; SWAFFORD, Tyler 5-6-0-46; SMITH, James 0-1-1-0. Purdue-Blough, David 25-43-1-245; Sindelar 1-1-0-6.

RECEIVING: Eastern Kentucky-BORDERS, Devin 7-77; SMITH, James 3-39; CREAMER, Neiko 3-26; MARKUSH, Ryan 2-34; FOGLE, Cameron 2-9; CLARK, Matt 1-17; PAUL, Dan 1-10; CRIMMINS, Dan 1-10. Purdue-Young 8-74; Posey, Cameron 5-41; Jones, Markell 4-24; Fuller, Tario 3-32; Marshall, Bilal 2-16; Yancey, De 1-35; Herdman, Cole 1-22; Burgess 1-4; Worship, Richie 1-3.

INTERCEPTIONS: Eastern Kentucky-BETHEL, Nigel 1-0. Purdue-Robinson, Gelen 1-78; Clark, Leroy 1-17; Hayes, Josh 1-0.

FUMBLES: Eastern Kentucky-THOMAS, Ethan 1-1. Purdue-Jones, Markell 1-0; Fuller, Tario 1-0.

Eastern Kentucky (0-1) vs. Purdue (1-0)
Date: Sept 3, 2016 • Site: West Lafayette, Ind. • Stadium: Ross-Ade Attendance: 32074

Kickoff time: 12:01pm • End of Game: 3:40pm • Total elapsed time: 3:39
Officials: Referee: Larry Smith; Umpire: John Hanneke; Linesman: Kole Knueppel;
Liugde: Robert Davis; Back judge: Jake Kemp; Field judge: Phil Hicks;
Side judge: Edward Smith; Center judge: Tom Riepenhoff;
Temperature: 70 F • Wind: ENE 7mph • Weather: Sunny

Box Score (Final) Purdue Football Cincinnati vs Purdue (Sep 10, 2016 at West Lafayette, Ind.)

DIID

| Score by Quarters | 1 | 2 | 3 | 4 | Total |
|-------------------|---|----|---|----|-------|
| Cincinnati | 7 | 14 | 3 | 14 | 38 |
| Purdue | 0 | 7 | 0 | 13 | 20 |
| | | | | | |

| Qtr | Time | Scoring play |
|-----|-------|--|
| 1st | | CIN - COLE, Nate 5 yd pass from MOORE, Hayden (GANTZ, Andrew kick), 3-85 1:05 |
| 2nd | 13:58 | CIN - MOORE, Hayden 9 yd run (GANTZ, Andrew kick), 13-80 3:36 |
| | 10:30 | PUR - Young 19 yd pass from Blough, David (Dellinger, J.D. kick), 9-82 3:28 |
| | 06:19 | CIN - DOWDY, DJ 20 yd pass from MOORE, Hayden (GANTZ, Andrew kick), 11-75 4:11 |
| 3rd | 06:00 | CIN - GANTZ, Andrew 26 yd field goal, 13-79 5:50 |
| 4th | 14:10 | CIN - COLE, Nate 28 yd pass from MOORE, Hayden (GANTZ, Andrew kick), 2-32 0:38 |
| | 10:48 | PUR - Worship, Richie 4 yd run (Blough, David pass failed), 11-65 3:22 |
| | 07:21 | PUR - Yancey, De 36 yd pass from Blough, David (Dellinger, J.D. kick), 4-80 1:11 |
| | 02:19 | CIN - MOORE, Hayden 23 yd run (GANTZ, Andrew kick), 7-49 2:37 |

CIN

| 22 | 29 |
|----------|--|
| 46-262 | 25-103 |
| 250 | 401 |
| 32-19-0 | 57-32-5 |
| 78-512 | 82-504 |
| 0-0 | 0-0 |
| 1-2 | 1-5 |
| 2-24 | 3-39 |
| 5-53 | 0-0 |
| 5-40.6 | 3-31.7 |
| 1-0 | 1-0 |
| 5-45 | 2-24 |
| 30:17 | 29:43 |
| 13 of 21 | 10 of 17 |
| 2 of 2 | 1 of 1 |
| 4-4 | 2-4 |
| 0-0 | 1-4 |
| | 46-262 250 32-19-0 78-512 0-0 1-2 2-24 5-53 5-40.6 1-0 5-45 30:17 13 of 21 2 of 2 |

RUSHING: Cincinnati-LEWIS, Kahlil 1-79; BOONE, Mike 18-78; MOORE, Hayden 8-58; GREEN, Tion 16-53; DEGUARA, Josiah 1-minus 2; TEAM 2-minus 4. Purdue-Jones, Markell 15-47; Blough, David 3-33; Yancey, David 2-9; Fuller, Tario 3-5; Posey, Cameron 1-5; Worship, Richie 1-4.

PASSING: Cincinnati-MOORE, Hayden 19-32-0-250. Purdue-Blough, David 32-57-5-401.

RECEIVING: Cincinnati-COLE, Nate 6-81; GRAY, Devin 4-56; GREEN, Tion 4-39; LEWIS, Kahlil 2-32; BOONE, Mike 2-22; DOWDY, D1 1-20. Purdue-Young 8-136; Yancey, De 7-113; Phillips 3-37; Herdman, Cole 3-36; Jones, Markell 3-2; Fuller, Tario 2-19; Marshall, Bilal 2-17; Yancey, David 1-20; Landers 1-9; Posey, Cameron 1-9; Burgess 1-3.

INTERCEPTIONS: Cincinnati-TYSON, Mike 3-27; GILBERT, Tyrell 1-26; THOMAS, Alex 1-0. Purdue-None.

FUMBLES: Cincinnati-BEARD, Brayden 1-0. Purdue-Jones, Markell 1-0.

Cincinnati (2-0) vs. Purdue (1-1)
Date: Sep 10, 2016 • Site: West Lafayette, Ind. • Stadium: Ross-Ade
Attendance: 33068

Kickoff time: 12:01 pm • End of Game: 03:26 pm • Total elapsed time: 3:25 Officials: Referee: Michael Roche; Umpire: Jeff Akers; Linesman: Adam Loudin; Line judge: Lance Thompson; Back judge: M. Griffith; Field judge: Ben Vasconcells; Side judge: Ken Bushey; Center judge: A. Calabrese; Temperature: 71 F • Wind: WSW 5MPH • Weather: Overcast



GAIVIE NOTES - at ILL

TACKLES (UA-A): Eastern Kentucky-NORTHINGTON, K. 6-5; SOLOMON, Buck 5-2; OWENS, Thomas 5-2; CANADY, Jeffrey 4-3; BASCOM, Ben 5-1; GIASS, Corey 3-3; TUCKER, Jared 2-3; GRACE, Kobie 4-0; PATRICK, Aaron 3-1; GRAFREEP, P. 2-2; MOORE, Tre' 2-1; PITT, Avery 1-2; FLENING, S. 2-0; EVANNS, Taquan 0-2; BETHEL, Nigel 1-0; SMITH, LaJuan 1-0; HUMPHREY, C. 1-0; JEAN LOUIS, L. 1-0; McCLESKY, Daryl 1-0; STEPHENSON, Z. 1-0; FLOYD, C. 1-0; SKIDMORE, Kagen 0-1. Purdue-Bentley 3-6; Ezechukwu 3-6; Replogle, Jake 6-2; Norwood, Myles 4-3; Roberts 4-2; Clark, Leroy 4-1; Parker, C.J. 3-2; Wilson, Eddy 2-3; Hayes, Josh 4-0; Cason, Tim 3-1; Mosley, Navon 3-1; Newton 3-1; Bailey, Markus 3-1; Gregory, Robert 2-2; Herman, Jimmy 1-2; Panfil, Evan 0-3; Robinson, Gelen 1-0; Dotson, Malcolm 1-0; Logan, Austin 1-0; Phillips 1-0; Hardy, Kamal 0-1; Criddle, Alex 0-1; Johnson, Race 0-1; Cook, Wes 0-1.

Game Starters:

SACKS (UA-A): Eastern Kentucky-None, Purdue-None,

| Easte | ern Ke | ептиску | Purdue | | |
|-------|--------|-----------------|--------|----|-----------------|
| Pos | ## | OFFENSE | Pos | ## | OFFENSE |
| WR | 88 | BORDERS, Devin | WR | 70 | Yancey, De |
| WR | 9 | MARKUSH, Ryan | WR | 50 | Young |
| LT | 79 | ADEKOYA, Justin | LT | 74 | Patterson |
| LG | 62 | GARRETSON, Ryan | LG | 72 | King, Jason |
| С | 65 | STEPHENSON, Z | C | 53 | Barron, Kirk |
| RG | 66 | EDWARDS, Chance | RG | 70 | Roos, Jordan |
| RT | 64 | KOWALEWSKI, C. | RT | 79 | McCann, Matt |
| TE | 18 | CRIMMINS, Dan | WR | 10 | Phillips |
| SR | 16 | SMITH, James | WR | 18 | Posey, Cameron |
| QB | 7 | MAUK, Maty | QB | 11 | Blough, David |
| RB | 2 | SANDERS, Jared | RB | 80 | Jones, Markell |
| Pos | ## | DEFENSE | Pos | ## | DEFENSE |
| E | 44 | PATRICK, Aaron | T | 54 | Replogle, Jake |
| T | 40 | GRAFFREE, P. | NG | 1T | Wilson, Eddy |
| T | 97 | PITT, Avery | DE | 95 | Panfil, Evan |
| E | 96 | GARCIA, Xavier | DE | 13 | Robinson, Gelen |
| LB | 3 | OWENS, Thomas | WLB | 21 | Bailey, Markus |
| LB | 53 | CANADY, Jeffrey | MLB | 4 | Bentley |
| NB | 29 | BASCOM, Ben | NB | 1 | Roberts |
| CB | 1 | BETHEL, Nigel | CB | 24 | Cason, Tim |
| S | 3 | OWENS, Thomas | SS | 3D | Clark, Leroy |
| S | 13 | NORTHINGTON, K. | FS | 27 | Mosley, Navon |
| CB | 32 | SOLOMON, Buck | CB | 6 | Norwood, Myles |

Eastern Kentucky: 4-CONEY, Bennie, 5-WILLIAMS, D., 6-ENYENIHI, Henry, 11-CREAMER, Neiko, 12-FLOYD, C., 14-SWAFFORD, Tyler, 19-WRZUSZCZAK, K., 20-THOMAS, Ethan, 22-HOPKINS, K., 23-McCLESKY, Daryl, 24-TUCKER, Jared, 25-MOORE, Tre', 38-GRACE, Kobie, 41-REED, Eric, 43-PAUL, Dan, 45-GLASS, Corey, 46-HOFFMAN, Ben, 47-BUTLER, Logan, 48-WALDEN, Kamaree, 49-LOVE, Damon, 25-HUMPHREY, C., 55-EVANS, Taquan, 56-SMITH, LaJuan, 58-HOWARD, Matt, 75-SIMPSON, D., 76-WILLIAMS, Lucas, 82-CABRERA, Alex, 83-REID, Billy, 84-FOGLE, Cameron, 85-FLUOYD, Jon, 86-MALONE, Tyler, 87-CLARK, Matt, 89-SCHMERBER, C., 91-FLEMING, S., 93-BURGY-VANHOOSE, 95-SKIDMORE, Kagen, 98-ESA ILOUIS, L.

Purdue: 1W-Landers, 1O-Knox, D.J., 2C-Blackmon, 2O-Sindelar, 2W-Mahoungou, 3O-Marshall, Bilal, 3R-Worship, Richie, 5L-Yacoobi, 5D-Logan, Austin, 6T-Criddle, Alex, 7D-Gregory, Robert, 8D-Hardy, Kamal, 9O-Kimbrough, 14-Falson, Tim, 16-Hudson, Garrett, 23-Hayes, Josh, 25-Fuller, Tario, 26-Parker, C.J., 28-Yancey, David, 29-Herman, Jimmy, 31-Schopper, Joe, 35-Cook, Wes, 36-Ezechukwu, 37-Lankford-Johnso, 42-Garcia, Andy, 46-Johnson, Race, 47-Henley, Shayne, 55-Mendez, Michael, 56-Cook, Wyatt, 59-Newton, 64-Daniels, Johnny, 65-Makowski, Ben, 66-Cermin, Cameron, 68-Truitt, Peyton, 75-Neal, Jalen, 80-Burgess, 82-Buckman, Wade, 83-Dotson, Malcolm, 84-Trussell, Jess, 85-Dellinger, J.D., 88-Herdman, Cole,

SACKS (UA-A): Cincinnati-None. Purdue-Garcia, Andy 1-0.

TACKLES (UA-A): Cincinnati-WILSON, Eric 7-2; JACOBS, Carter 6-1; GILBERT, Tyrell 5-0; KINARD, Antonio 3-2; MOUHON, Kevin 3-1; STEPHENS, L. 3-0; BROUGHTON, C. 3-0; PACE, Alex 2-1; COLEMAN, Grant 2-1; THOMAS, Alex 2-0; BANSCHBACH, C. 2-0; EDWARDS, Zach 2-0; WRIGHT, Bryan 1-1; TYSON, Mike 1-1; FITZ, Kimoni 1-1; GREEN, Tion 1-1; COPELAND, M. 1-1; BUCKLEY, D. 1-1. Purdue-Bailey, Markus 7-2; Bentley 5-3; Norwood, Myles 6-0; Mosley, Navon 4-2; Replogle, Jake 3-3; Robinson, Gelen 3-3; Clark, Leroy 2-4; Ezechukwu 4-1; Cason, Tim 3-1; Roberts 3-0; Panfil, Evan 1-1; Rose, David 1-0; Wilson, Eddy 1-0; Garcia, Andy 1-0; King, Jason 1-0; Gregory, Robert 1-0; Newton 0-1; Henley, Shayne 0-1.

Game Starters:

STEPHENS, L.

| Cinci | nnati | | Purdue | | | |
|-------|-------|-----------------|--------|----|-----------------|---|
| Pos | ## | OFFENSE | Pos | ## | OFFENSE | |
| WR | 1 | LEWIS, Kahlil | WR | 70 | Yancey, De | |
| WR | 84 | COLE, Nate | WR | 50 | Young | |
| LT | 79 | STOUT, Ryan | LT | 74 | Patterson | |
| LG | 54 | MINOR, Keith | LG | 72 | King, Jason | |
| С | 59 | BOND, Deyshawn | С | 53 | Barron, Kirk | |
| RG | 73 | LEAHY, Ryan | RG | 70 | Roos, Jordan | |
| RT | 71 | CUNNINGHAM, K. | RT | 79 | McCann, Matt | |
| TE | 81 | DOWDY, DJ | TE | 88 | Herdman, Cole | |
| WR | 21 | GRAY, Devin | WR | 18 | Posey, Cameron | |
| QB | 8 | MOORE, Hayden | QB | 11 | Blough, David | |
| RB | 7 | GREEN, Tion | RB | 80 | Jones, Markell | |
| Pos | ## | DEFENSE | Pos | ## | DEFENSE | _ |
| E | 51 | FITZ, Kimoni | T | 54 | Replogle, Jake | |
| T | 96 | BROUGHTON, C. | NG | 1T | Wilson, Eddy | |
| Т | 99 | PACE, Alex | E | 95 | Panfil, Evan | |
| E | 56 | WILSON, Mark | RE | 13 | Robinson, Gelen | |
| WLB | 23 | WILSON, Eric | WLB | 21 | Bailey, Markus | |
| MLB | 45 | JENKINSON, B. | MLB | 4 | Bentley | |
| SLB | 5 | TYSON, Mike | NB | 1 | Roberts | |
| CB | 13 | COLEMAN, Grant | CB | 24 | Cason, Tim | |
| S | 4 | EDWARDS, Zach | SS | 3D | Clark, Leroy | |
| S | 2 | GILBERT, Tyrell | FS | 27 | Mosley, Navon | |
| | | | | | | |

Cincinnati: 1J-JOHNSON, Avery, 2R-ROLLINS, Jerron, 5B-BOONE, Mike, 6-JOHNSON, T., 9J-JONES, Ryan, 10-THOMAS, Alex, 15-BEARD, Brayden, 16-GANTZ, Andrew, 18-COGSWELL, Tyler, 19-PIERCE, Davin, 20-JACOBS, Carter, 22-BUCKLEY, D., 24-CLEMENTS, Malik, 25-BANSCHBACH, C., 26-GERACI, Sam, 30-MURPHY, Chris, 41-VINCENT, JOHNSON, 42-KINARD, Antonio, 44-COPELAND, M., 46-YOUNG, Perry, 47-BRAZILE, Landon, 48-MOUHON, Kevin, 64-STEUR, Will, 66-NIEHAUS, David, 72-CAMPBELL, G., 83-DEGUARA, Josiah, 94-BURTON, Chris, 95-WRIGHT, Bryan, 98-JOHNSON, Lyndon.

CB 6 Norwood, Myles

Purdue: 1W-Landers, 2X-Shuman, Brandon, 2C-Blackmon, 2W-Mahoungou, 3R-Worship, Richie, 3O-Marshall, Bilal, 5D-Logan, Austin, 6T-Criddle, Alex, 7D-Gregory, Robert, 9O-Kimbrough, 10-Phillips, 14-Faison, Tim, 16-Hudson, Garrett, 2O-Rose, David, 23-14yes, Josk, 25-Holler, Tario, 26-Parker, C.J., 28-Yancev, David, 31-Schopper, Joe, 32-Pulliam, Evan, 36-Ezechukwu, 37-Lankford-Johnso, 41-Thieneman, J., 42-Garcia, Andy, 46-Johnson, Race, 47-Henley, Shayne, 55-Mendez, Michael, 56-Cook, Wyatt, 59-Newton, 65-Makowski, Ben, 66-Cermin, Cameron, 75-Neal, Jalen, 80-Burgess, 83-Dotson, Malcolm, 84-Trussell, Jess, 85-Dellinger, J.D., 89-Hopkins, Brycen.



Box Score (Final) Purdue Football Nevada vs Purdue (Sep 24, 2016 at West Lafayette, Ind.)

| Score by Quarters | 1 | 2 | 3 | 4 | Total |
|-------------------|---|----|---|---|-------|
| Nevada | 7 | 7 | 0 | 0 | 14 |
| Purdue | 0 | 10 | 7 | 7 | 24 |

 Qtr
 Time
 Scoring play

 1st
 05:00
 NEV - HENDERSON, H. 15 yd pass from STEWART, Tyler (ZUZO, Brent kick), 10-61 4:47

 d
 13:10
 PUR - Dellinger, J.D. 36 yd field goal, 15-58 6:50

 05:56
 NEV - BUTLER, James 6 yd pass from STEWART, Tyler (ZUZO, Brent kick), 3-20 1:19

 01:20
 PUR - Marshall, Bilal 48 yd pass from Blough, David (Dellinger, J.D. kick), 7-80 1:42

 3rd
 08:03
 PUR - Jones, Markell 5 yd run (Dellinger, J.D. kick), 12-49 4:17

 4th
 01:17
 PUR - Hopkins, Brycen 51 yd pass from Blough, David (Dellinger, J.D. kick), 6-80 2:59

| | NEV | PUR |
|----------------------------|---------|----------|
| FIRST DOWNS | 18 | 25 |
| RUSHES-YARDS (NET) | 33-68 | 44-166 |
| PASSING YDS (NET) | 185 | 300 |
| Passes Att-Comp-Int | 33-23-0 | 31-21-1 |
| TOTAL OFFENSE PLAYS-YARDS | 66-253 | 75-466 |
| Fumble Returns-Yards | 1-19 | 0-0 |
| Punt Returns-Yards | 0-0 | 3-51 |
| Kickoff Returns-Yards | 4-53 | 2-65 |
| Interception Returns-Yards | 1-35 | 0-0 |
| Punts (Number-Avg) | 5-45.8 | 0-0.0 |
| Fumbles-Lost | 0-0 | 3-3 |
| Penalties-Yards | 1-10 | 4-50 |
| Possession Time | 28:09 | 31:51 |
| Third-Down Conversions | 9 of 15 | 11 of 15 |
| Fourth-Down Conversions | 0 of 0 | 2 of 3 |
| Red-Zone Scores-Chances | 2-4 | 2-4 |
| Sacks By: Number-Yards | 1-4 | 5-38 |

RUSHING: Nevada-BUTLER, James 14-38; STEWART, Tyler 15-10; MUHAMMAD, Ahki 1-9; KINCAIDE, J. 2-7; GANGI, Ty 1-4. Purdue-Jones, Markell 22-124; Fuller, Tario 4-11; Worship, Richie 4-10; Yancey, David 1-9; Blough, David 7-6; Lankford-Johnso 5-5; Posey, Cameron 1-1.

PASSING: Nevada-STEWART, Tyler 22-29-0-178; TEAM 0-2-0-0; GANGI, Ty 1-2-0-7. Purdue-Blough, David 21-30-1-300; Marshall, Bilal 0-1-0-0.

RECEIVING: Nevada-BUTLER, James 6-44; DEMPS, Wyatt 5-41; HENDERSON, H. 4-35; RICHARDSON, J. 4-35; CELIS, Andrew 3-21; GIPSON, Jarred 1-9. Purdue-Yancey, De 7-78; Marshall, Bilal 5-82; Young 3-22; Posey, Cameron 2-16; Hopkins, Brycen 1-51; Herdman, Cole 1-20; Lankford-Johnso 1-16; Jones, Markell 1-15.

INTERCEPTIONS: Nevada-SAWYER, Jaden 1-35. Purdue-None

FUMBLES: Nevada-None. Purdue-Jones, Markell 2-2; Lankford-Johnso 1-1.

Nevada (2-2) vs. Purdue (2-1)

Date: Sep 24, 2016 • Site: West Lafayette, Ind. • Stadium: Ross-Ade Attendance: 41607

Kickoff time: 12:01 pm • End of Game: 3:04 • Total elapsed time: 3:03 Officials: Referee: Mike Cannon; Umpire: Ed Feaster; Linesman: John Wiercinski; Line judge: John Quinn; Back judge: Todd Ransom; Field judge: Gary Powers; Side judge: Sont McElwee; Center judge: Patrick Holt; Temperature: 68 F • Wind: E 7 mph • Weather: Mostly Cloudy

Box Score (Final) Purdue Football Purdue vs Maryland (Oct 01, 2016 at College Park, Md.)

| Score by Quarters | 1 | 2 | 3 | 4 | Total |
|-------------------|---|----|---|----|-------|
| Purdue | 0 | 0 | 0 | 7 | 7 |
| Maryland | 8 | 21 | 7 | 14 | 50 |

| Qtr | Time | Scoring | play | |
|-----|------|---------|------|--|

 Qtr
 Time
 Scoring play

 1st
 06:59
 UMD - Morgan, T. 11 yd pass from Hills, P. (Goins, K. pass from Rowe, C.), 6-80 1:58

 2nd
 13:35
 UMD - Harrison, L. 62 yd run (Greene, A. kick), 6-39 1:30

 00:11
 10:08
 UMD - Johnson, T. 8 yd run (Greene, A. kick), 6-39 1:30

 00:01
 1 UMD - Hills, P. 11 yd run (Greene, A. kick), 8-91 3:58

 3rd
 07:27
 UMD - Morgan, T. 5 yd pass from Hills, P. (Greene, A. kick), 6-81 3:02

 4th
 13:30
 PUR - Herdman, Cole 4 yd pass from Blough, David (Dellinger, J.D. kick), 12-55 4:33

 12:10
 UMD - Johnson, T. 48 yd run (Greene, A. kick), 4-59 1:11

 07:12
 UMD - Funk, J. 9 yd pass from Pigrome, T. (Greene, A. kick), 8-46 3:02

| | PUR | UMD |
|----------------------------|---------|---------|
| FIRST DOWNS | 16 | 19 |
| RUSHES-YARDS (NET) | 27-10 | 46-400 |
| PASSING YDS (NET) | 195 | 96 |
| Passes Att-Comp-Int | 53-22-1 | 17-9-1 |
| TOTAL OFFENSE PLAYS-YARDS | 80-205 | 63-496 |
| Fumble Returns-Yards | 0-0 | 0-0 |
| Punt Returns-Yards | 1-3 | 2-4 |
| Kickoff Returns-Yards | 8-137 | 2-51 |
| Interception Returns-Yards | 1-4 | 1-0 |
| Punts (Number-Avg) | 8-38.4 | 5-40.0 |
| Fumbles-Lost | 0-0 | 2-1 |
| Penalties-Yards | 8-69 | 11-92 |
| Possession Time | 31:44 | 28:16 |
| Third-Down Conversions | 6 of 20 | 5 of 12 |
| Fourth-Down Conversions | 2 of 5 | 1 of 1 |
| Red-Zone Scores-Chances | 1-4 | 5-5 |
| Sacks By: Number-Yards | 4-34 | 6-45 |

RUSHING: Purdue-Jones, Markell 12-23; Sindelar 1-13; Yancey, David 1-2; TEAM 1-minus 1; Worship, Richie 1-minus 1; Blough, David 11-minus 26. Maryland-Johnson, T. 7-204; Harrison, L. 6-78; Funk, J. 6-33; Goins, K. 3-24; Pigrome, T. 3-19; Hills, P. 10-18; Morgan, T. 2-16; Turner, D. 1-4; Brown, W. 5-2; Edmunds, T. 2-2; TEAM 1-0.

PASSING: Purdue-Blough, David 18-41-0-132; Sindelar 4-12-1-63. Maryland-Hills, P. 8-13-1-87; Pigrome, T. 1-4-0-9.

RECEIVING: Purdue-Young 4-47; Yancey, De 4-40; Herdman, Cole 4-23; Phillips 3-43; Posey, Cameron 2-12; Jones, Markell 2-6; Hopkins, Brycen 1-14; Mahoungou 1-8; Marshall, Bilal 1-2. Maryland-Morgan, T. 5-46; Brown, W. 1-20; Moore, D. 1-15; Funk, J. 1-9; Harrison, L. 1-6.

INTERCEPTIONS: Purdue-Bailey, Markus 1-4. Maryland-Hill, A. 1-0

FUMBLES: Purdue-None. Maryland-Pigrome, T. 1-0; Hills, P. 1-1.

Purdue (2-2,0-1) vs. Maryland (4-0,1-0) Date: Oct 01, 2016 • Site: College Park, Md. • Stadium: Maryland Stadium Attendance: 41206

Cickoff time: 3:42 PM • End of Game: 7:02 PM • Total elapsed time: 3:20 Noticials: Referee: Mike Kluczynski; Umpire: Tim Owens; Linesman: Kelly Saalfeld; Line judge: Rick Kruger; Back judge: Scott Buchanan; Field judge: D. Pender; Side judge: Scott McElwee; Center judge: Jason Nickley Temperature: 63 deg • Wind: NE 4 mph • Weather: Cloudy



GAME NOTES - at ILLINOIS

SACKS (UA-A): Nevada-RUSH, Korey 1-0. Purdue-Wilson, Eddy 1-1; Panfil, Evan 2-0; Larkin, Austin 1-0; Replogle, Jake 0-1.

TACKLES (UA-A): Nevada-BERTRANDO, Alex 9-2; RUFUS, Asauni 8-1; CHOUDJA, P. 7-1; SEWELL, Gabe 4-1; MITCHELL, E. 4-0; MYER, Kalei 3-1; JOHNSON, K. 3-1; BABER, Dameon 2-2; RUSH, Korey 2-1; SILVA, Jordan 1-2; WILSON, Travis 2-0; MCDADE, Jarius 2-0; REED, Malik 2-0; SAWYER, Jaden 2-0; SEKONA, Hausia 1-1; MUHAMMAD, EJ 1-1; MOODY, Elijah 1-0; FARNSWORTH, Wes 1-0; LEALAO, Nakita 0-1; ZUZO, Brent 0-1. Purdue-Hunte, Da'Wan 6-2; Bentley 6-1; Roberts 5-0; Panfil, Evan 5-0; Ezechukwu 4-0; Mosley, Navon 4-0; Clark, Leroy 3-1; Replogle, Jake 2-2; Norwood, Myles 3-0; Bailey, Markus 3-0; Cason, Tim 2-1; Robinson, Gelen 2-0; Wilson, Eddy 1-1; Parker, C.J. 1-0; Fuller, Tario 1-0; Larkin, Austin 1-0; Blackmon 1-0; Neal, Lorenzo 1-0; Blough, David 1-0.

| Nevada | | | Purd | ıe | | |
|---------------------------------|-------------------------------------|--|---|--------------------------------------|--|--|
| Pos | ## | OFFENSE | Pos | ## | OFFENSE | |
| WR | 19 | DEMPS, Wyatt | WR | 70 | Yancey, De | |
| WR | 83 | CELIS, Andrew | WR | 50 | Young | |
| LT | 79 | HENRY, Jacob | LT | 75 | Neal, Jalen | |
| LG | 72 | MACAULEY, J. | LG | 72 | King, Jason | |
| C | 62 | GOLTRY, Nathan | С | 53 | Barron, Kirk | |
| RG | 63 | ECHEVERIA, D. | RG | 70 | Roos, Jordan | |
| RT | 73 | CORBETT, Austin | RT | 66 | Cermin, Cameron | |
| TE | 47 | GIPSON, Jarred | TE | 88 | Herdman, Cole | |
| WR | 84 | RICHARDSON, J. | WR | 18 | Posey, Cameron | |
| QB | 15 | STEWART, Tyler | QB | 11 | Blough, David | |
| RB | 20 | BUTLER, James | RB | 80 | Jones, Markell | |
| Pos | ## | DEFENSE | Pos | ## | DEFENSE | |
| E | 90 | REED, Malik | T | 54 | Replogle, Jake | |
| T | 91 | MEYER, Kalei | NG | 4.7 | | |
| - | | | ING | 1T | Wilson, Eddy | |
| T | 99 | RUSH, Korey | E | 95 | Wilson, Eddy Panfil, Evan | |
| E E | | | | | | |
| | 99 | RUSH, Korey | E | 95 | Panfil, Evan | |
| Е | 99 95 | RUSH, Korey CHOUDJA, P. | E RE | 95 13 | Panfil, Evan Robinson, Gelen | |
| E LB | 99 95 56 | RUSH, Korey CHOUDJA, P. BERTRANDO, Alex | E RE WLB | 95 13 21 | Panfil, Evan Robinson, Gelen Bailey, Markus | |
| E LB CB | 99 95 56 8 | RUSH, Korey CHOUDJA, P. BERTRANDO, Alex SAWYER, Jaden | E RE WLB MLB | 95 13 21 4 | Panfil, Evan Robinson, Gelen Bailey, Markus Bentley | |
| E LB CB LB | 99 95 56 8 7 26 2 | RUSH, Korey CHOUDJA, P. BERTRANDO, Alex SAWYER, Jaden SEWELL, Gabe | E RE WLB MLB CB | 95 13 21 4 1 | Panfil, Evan Robinson, Gelen Bailey, Markus Bentley Roberts | |
| E LB CB LB CB | 99 95 56 8 7 26 | RUSH, Korey CHOUDJA, P. BERTRANDO, Alex SAWYER, Jaden SEWELL, Gabe JOHNSON, K. | E RE WLB MLB CB CB | 95 13 21 4 1 2D | Panfil, Evan Robinson, Gelen Bailey, Markus Bentley Roberts Hunte, Da'Wan | |
| E LB CB LB CB FS | 99 95 56 8 7 26 2 | RUSH, Korey CHOUDJA, P. BERTRANDO, Alex SAWYER, Jaden SEWELL, Gabe JOHNSON, K. RUFUS, Asauni | E RE WLB MLB CB CB SS | 95 13 21 4 1 2D 26 | Panfil, Evan Robinson, Gelen Bailey, Markus Bentley Roberts Hunte, Da'Wan Parker, C.J. | |

Nevada: 0B-CHRISTIAN, D., 3-MUHAMMAD, Ahki, 4-MUHAMMAD, EJ, 6-GANGI, TY, 10-JACKSON, L.J., 12-HENDERSON, H., 17-JOSEPH, Jarid, 18-MOODY, Elijah, 22-LYNCH, Akeel, 23-MOORE, Kelton, 24-KINCAIDE, J., 31-UZOMA, Randy, 33-WRIGHT, Blake, 34-WILSON, Travis, 35-BRAND, Riley, 38-LACADEN, Jacob, 40-ZUZO, Brent, 42-RANDSWORTH, Wes, 45-CARROW, Austin, 46-BV, Akex, 50-PAUHUS, Austin, 38-ROSENTRETER, T., 55-LEALAO, Nakita, 64-KREPSZ, Sean, 78-MCDADE, Jarius, 81-GONZALEZ, V., 82-MELCHER, Tucker, 86-SCOTT, Brandon, 93-SILVA, Jordan, 96-SEKONA, Hausia.

Purdue: 2C-Blackmon, 2W-Mahoungou, 3R-Worship, Richie, 3D-Clark, Leroy, 3O-Marshall, Bilal, 4R-Beeler, Lane, 50-Logan, Austin, 6T-Criddle, Alex, 7D-Gregory, Robert, 90-Neal, Lorenzo, 90-Kimbrough, 10-Phillips, 16-Hudson, Garrett, 23-Hayes, Josh, 24-Cason, Tim, 25-Fuller, Tario, 28-Yancey, David, 29-Herman, Jimmy, 31-Schopper, Joe, 35-Cook, Wes, 36-Ezechukwu, 37-Lankford-Johnso, 41-Thieneman, J., 42-Garcia, Andy, 45-Larkin, Austin, 55-Mendez, Michael, 65-Makowski, Ben, 83-Dotson, Malcolm, 84-Trussell, Jess, 85-Dellinger, J.D., 89-Hopkins, Brycen.

SACKS (UA-A): Purdue-Wilson, Eddy 1-0; Roberts 1-0; Replogle, Jake 1-0; Robinson, Gelen 1-0. Maryland-Braglio, R. 2-0; Aniebonam, J. 1-1; Carter, J. 1-0; Ukandu, A. 1-0; Cockerille, S. 0-1.

TACKLES (UA-A): Purdue-Replogle, Jake 6-1; Robinson, Gelen 4-2; Bailey, Markus 4-1; Mosley, Navon TACKLES (UA-A): Purdue-Replogle, Jake 6-1; Robinson, Gelen 4-2; Bailey, Markus 4-1; Mosley, Navor 4-1; Roberts 4-0; Ezechukwu 3-1; Parker, C.J. 3-1; Clark, Leroy 3-1; Bentley 3-0; Cook, Wyatt 2-0; Wilson, Eddy 2-0; Hunte, Da'Wan 1-1; Dotson, Malcolm 1-0; Herman, Jimmy 1-0; Neal, Lorenzo 1-0; Dellinger, J.D. 1-0; Thieneman, J. 1-0; Gregory, Robert 0-1. Maryland-Likely, W. 6-2; Cockerille, S. 5-2; Carter, J. 5-1; Braglio, R. 3-1; Aniebonam, J. 3-1; Ukandu, A. 2-2; Hill, A. 3-0; Savage, D. 2-1; Keihn, M. 0-3; Ross, J. 2-0; Davis, J. 2-0; Daniels, Elis. 2-0; Dunn, M. 1-0; Jacobs, L. 1-0; Shepherd, B. 1-0; Edmunds, T. 1-0; Opara, K. 1-0; Goins, K. 1-0; Lane, D. 1-0; Kulka, B. 1-0; Walker, C. 1-0; Woods, J. 1-0; Ellis, T. 0-1.

Game Starters:

Pur

| due | Maryland |
|-----|----------|
| aue | Maryiano |

| Pos | ## | OFFENSE | Pos | ## | OFFENSE |
|---------------------------------------|---------------------------------|--|--|--------------------------------|--|
| WR | 70 | Yancey, De | WR | 1 | Moore, D. |
| WR | 18 | Posey, Cameron | WR | 19 | Morgan, T. |
| LT | 75 | Neal, Jalen | WR | 8 | Jacobs, L. |
| LG | 72 | King, Jason | TE | 48 | Hayward, D. |
| C | 53 | Barron, Kirk | T | 76 | Dunn, M. |
| RG | 70 | Roos, Jordan | G | 63 | Minter, M. |
| RT | 66 | Cermin, Cameron | C | 64 | Moore, B. |
| TE | 88 | Herdman, Cole | G | 79 | Shelton, M. |
| WR | 50 | Young | T | 58 | Prince, D. |
| QB | 11 | Blough, David | RB | 9 | Edmunds, T. |
| RB | 80 | Jones, Markell | QB | 11 | Hills, P. |
| Pos | ## | DEFENSE | Pos | ## | DEFENSE |
| DT | 54 | Replogle, Jake | END | 90 | Braglio, R. |
| NG | 9D | Meel I amana | NOSE | E7 | Opara, K. |
| | | Neal, Lorenzo | NUSE | 3/ | Opara, N. |
| DE | 95 | Panfil, Evan | TACK | | Kulka, B. |
| | | | | 96 | |
| DE | 95 13 | Panfil, Evan | TACK | 96 41 | Kulka, B. |
| DE DE | 95 13 21 | Panfil, Evan Robinson, Gelen | TACK BUCK | 96 41 4 | Kulka, B. Aniebonam, J. |
| DE DE MIKE | 95 13 21 | Panfil, Evan Robinson, Gelen Bailey, Markus | TACK BUCK NICK | 96 41 4 | Kulka, B. Aniebonam, J. Likely, W. |
| DE DE MIKE BUCK | 95 13 21 4 | Panfil, Evan Robinson, Gelen Bailey, Markus Bentley | TACK BUCK NICK WILL | 96 41 4 2 | Kulka, B. Aniebonam, J. Likely, W. Cockerille, S. |
| DE DE MIKE BUCK LCB | 95 13 21 4 2D | Panfil, Evan Robinson, Gelen Bailey, Markus Bentley Hunte, Da'Wan | TACK BUCK NICK WILL WILL CB | 96 41 4 2 23 | Kulka, B. Aniebonam, J. Likely, W. Cockerille, S. Carter, J. |
| DE DE MIKE BUCK LCB SS | 95 13 21 4 2D 27 | Panfil, Evan Robinson, Gelen Bailey, Markus Bentley Hunte, Da'Wan Mosley, Navon | TACK BUCK NICK WILL WILL | 96 41 4 2 23 27 | Kulka, B. Aniebonam, J. Likely, W. Cockerille, S. Carter, J. Hill, A. |

Purdue: 1W-Landers, 1T-Wilson, Eddy, 2W-Mahoungou, 2O-Sindelar, 3O-Marshall, Bilal, 3R-Worship, Richie, 3D-Clark, Leroy, 6-Norwood, Myles, 7D-Gregory, Robert, 9O-Kimbrough, 10-Phillips, 16-Hudson, Garrett, 20-Rose, David, 25-Fuller, Tario, 28-Yancey, David, 29-Herman, Jimmy, 31-Schopper, Joe, 35-Cook, Wes, 36-Ezechtww, 37-Lankford-Johnso, 41-Thieneman, J., 45-Larkin, Austin, 56-Cook, Wyatt, 65-Makowski, Ben, 79-McCann, Matt, 83-Dotson, Malcolm, 84-Trussell, Jess, 85-Dellinger, 1.D., 89-Hopkins, Brycen.

Maryland: 1W-Turner, D., 1D-Daniels, Elij., 2H-Harrison, L., 3-Greene, A., 3P-Pigrome, T., 4S-Shinsky, M., 5-Brown, W., 5S-Shepherd, B., 6-Johnson, T., 6D-Collins, M., 7Q-Rowe, C., 13-Lane, D., 15-Kelhn, M., 17-Ellis, T., 18-Walker, C., 22-Davis, I., 29-Daniels, Elis., 30-Goins, K., 31-Egbuaba, N., 32-Ross, J., 33-Stefanelli, A., 34-Funk, J., 43-Brooks, J., 44-Isaacs, A., 51-Oliveira, M., 53-Boulware, Q., 54-Dulaney, J., 55-Gray, D., 69-Marchese, J., 70-Christie, S., 75-Davis, T., 82-Edwards, A., 83-Culmer, M., 88-Lees, W., 92-Burkett, C., 95-Ukandu, A., 97-Sutton, D.



Purdue Game Highs INDIVIDUAL

| D l | 2.4 | Manhall Ianaa Faatama Kantu din |
|--|----------------------------|--|
| Rushes | | |
| Yards Rushing | | |
| TD Rushes | | |
| Long Rush | | |
| Pass Attempts | | |
| Pass Completions | | |
| Yards Passing | | |
| TD Passes | | |
| Long Pass | | |
| Receptions | | |
| Yards Receiving | | |
| TD Receptions | | · |
| Long Reception | | |
| Field Goals | | |
| Long Field Goal | 36 | J.D. Dellinger, vs. Nevada |
| Punts | 8 | Joe Schopper, at Maryland |
| Punting Avg | 42.6 | Joe Schopper, vs. Eastern Kentucky |
| Long Punt | 57 | Joe Schopper, vs. Eastern Kentucky |
| Long Punt Return | 42 | Malik Kimbrough, vs. Cincinnati |
| Long Kickoff Return | | |
| Tackles | | |
| Sacks | | |
| Tackles For Loss | | |
| | | |
| Interceptions | 1Leroy Clark, Josh Hayes a | and Gelen Robinson vs. Eastern Kentucky |
| Interceptions | 1Leroy Clark, Josh Hayes a | and Gelen Robinson vs. Eastern Kentucky |
| Interceptions | 1Leroy Clark, Josh Hayes a | and Gelen Robinson vs. Eastern Kentucky |
| Interceptions | TEAM | |
| Rushes | TEAM 44 | vs. Nevada |
| RushesYards Rushing | TEAM 44 | vs. Nevada vs. Eastern Kentucky |
| Rushes | TEAM 261 | vs. Nevada vs. Eastern Kentucky vs. Eastern Kentucky |
| Rushes Yards Rushing Yards Per Rush TD Rushes | TEAM 261 | vs. Nevada vs. Eastern Kentucky vs. Eastern Kentucky vs. Eastern Kentucky |
| Rushes | TEAM 261 | vs. Nevada vs. Eastern Kentucky vs. Eastern Kentucky vs. Eastern Kentucky vs. Cincinnati |
| Rushes Yards Rushing Yards Per Rush TD Rushes Pass Attempts Pass Completions | TEAM 261 | vs. Nevada vs. Eastern Kentucky vs. Eastern Kentucky vs. Eastern Kentucky vs. Eastern Kentucky vs. Cincinnati |
| Rushes Yards Rushing Yards Per Rush TD Rushes Pass Attempts Pass Completions Yards Passing | TEAM | vs. Nevada vs. Eastern Kentucky vs. Eastern Kentucky vs. Eastern Kentucky vs. Cincinnati vs. Cincinnati |
| Rushes | TEAM | vs. Nevada vs. Eastern Kentucky vs. Eastern Kentucky vs. Eastern Kentucky vs. Cincinnati vs. Cincinnati vs. Cincinnati |
| Rushes Yards Rushing Yards Per Rush TD Rushes Pass Attempts Pass Completions Yards Passing Yards Per Pass TD Passes | TEAM | vs. Nevada vs. Eastern Kentucky vs. Eastern Kentucky vs. Eastern Kentucky vs. Cincinnati vs. Cincinnati vs. Cincinnati vs. Nevada |
| Rushes Yards Rushing Yards Per Rush TD Rushes Pass Attempts Pass Completions Yards Passing Yards Per Pass TD Passes Total Plays | TEAM | vs. Nevada vs. Eastern Kentucky vs. Eastern Kentucky vs. Eastern Kentucky vs. Cincinnati vs. Cincinnati vs. Cincinnati vs. Nevada Twice |
| Rushes | TEAM | vs. Nevada vs. Eastern Kentucky vs. Eastern Kentucky vs. Eastern Kentucky vs. Cincinnati vs. Cincinnati vs. Cincinnati vs. Nevada Twice vs. Eastern Kentucky |
| Rushes Yards Rushing Yards Per Rush TD Rushes Pass Attempts Pass Completions Yards Passing Yards Per Pass TD Passes Total Plays Total Offense Yards Per Play | TEAM | vs. Nevada vs. Eastern Kentucky vs. Eastern Kentucky vs. Eastern Kentucky vs. Cincinnati vs. Cincinnati vs. Cincinnati vs. Nevada Twice vs. Eastern Kentucky vs. Eastern Kentucky vs. Nevada |
| Rushes | TEAM | vs. Nevada vs. Eastern Kentucky vs. Eastern Kentucky vs. Eastern Kentucky vs. Cincinnati vs. Cincinnati vs. Cincinnati vs. Nevada Twice vs. Eastern Kentucky vs. Eastern Kentucky vs. Eastern Kentucky vs. Nevada |
| Rushes | TEAM | vs. Nevada vs. Eastern Kentucky vs. Eastern Kentucky vs. Eastern Kentucky vs. Cincinnati vs. Cincinnati vs. Cincinnati vs. Nevada Twice vs. Eastern Kentucky vs. Eastern Kentucky vs. Eastern Kentucky vs. Nevada vs. Nevada |
| Rushes Yards Rushing Yards Per Rush TD Rushes Pass Attempts Pass Completions Yards Passing Yards Per Pass TD Passes Total Plays Total Offense Yards Per Play Points Sacks By First Downs | TEAM | vs. Nevada vs. Eastern Kentucky vs. Eastern Kentucky vs. Eastern Kentucky vs. Cincinnati vs. Cincinnati vs. Cincinnati vs. Nevada Twice vs. Eastern Kentucky vs. Eastern Kentucky vs. Eastern Kentucky vs. Nevada vs. Nevada at Maryland |
| Rushes | TEAM | vs. Nevada vs. Eastern Kentucky vs. Eastern Kentucky vs. Eastern Kentucky vs. Cincinnati vs. Cincinnati vs. Cincinnati vs. Nevada Twice vs. Eastern Kentucky vs. Eastern Kentucky vs. Eastern Kentucky vs. Eastern Kentucky vs. Nevada at Maryland at Maryland |
| Rushes Yards Rushing Yards Per Rush TD Rushes Pass Attempts Pass Completions Yards Passing Yards Per Pass TD Passes Total Plays Total Offense Yards Per Play Points Sacks By First Downs Penalties Penalty Yards | TEAM | vs. Nevada vs. Eastern Kentucky vs. Eastern Kentucky vs. Eastern Kentucky vs. Cincinnati vs. Cincinnati vs. Cincinnati vs. Nevada Twice vs. Eastern Kentucky vs. Eastern Kentucky vs. Eastern Kentucky vs. Nevada vs. Nevada at Maryland at Maryland |
| Rushes | TEAM | vs. Nevada vs. Eastern Kentucky vs. Eastern Kentucky vs. Eastern Kentucky vs. Cincinnati vs. Cincinnati vs. Cincinnati vs. Nevada Twice vs. Eastern Kentucky vs. Eastern Kentucky vs. Eastern Kentucky vs. Eastern Kentucky vs. Nevada vs. Nevada vs. Nevada vs. Nevada at Maryland at Maryland vs. Nevada |





Opponent Game Highs

INDIVIDUAL

| | INDIVIDUAL | |
|------------------|------------|--------------------------------------|
| | | Mike Boone, Cincinnati |
| | | Ty Johnson, Maryland |
| TD Rushes | 2 | Twice |
| Long Rush | 79 | Kahlil Morris, Cincinnati |
| Pass Attempts | 32 | Hayden Moore, Cincinnati |
| Pass Completions | 22 | Tyler Stewart, Nevada |
| | | Hayden Moore, Cincinnati |
| | | Hayden Moore, Cincinnati |
| | | Hayden Moore, Cincinnati |
| | | Devin Borders, Eastern Kentucky |
| | | Nate Cole, Cincinnati |
| | | Twice |
| • | | Devin Gray, Cincinnati |
| | | Twice |
| | | Lucas Williams, Eastern Kentucky |
| | | Keith Wurzuszczak, Eastern Kentucky |
| | | Alex Boy, Nevada |
| | | Alex Boy, Nevada |
| | | Kiante Northington, Eastern Kentucky |
| | | Will Likely, Maryland |
| | | Twice |
| | | Roman Braglio, Maryland |
| | | Twice |
| | | Mike Tyson, Cincinnati |
| · | | , |
| | TEAM | |
| Rushes | 47 | Eastern Kentucky |
| Yards Rushing | 400 | Maryland |
| Yards Per Rush | 8.7 | Maryland |
| | | Maryland |
| Pass Attempts | 37 | Eastern Kentucky |
| Pass Completions | 23 | Nevada |
| Yards Passing | 250 | Cincinnati |
| | | Cincinnati |
| | | Twice |
| | | Eastern Kentucky |
| - | | Cincinnati |
| Yards Per Play | 7.9 | Maryland |
| Points | 50 | Maryland |
| | | Maryland |
| | | Twice |
| | | Maryland |
| | 92 | |
| Turnovers | 4 | Eastorn Kontucky |
| | 4 | Edstern Kentucky |
| Interceptions By | 4 5 | |





Game-By-Game Starters

Offensive Starters

| Opponent | WR | WR | LT | LG | C | RG | RT | WR/TE | QB | WR | RB |
|------------------|------------|-------|-----------|------|--------|------|--------|---------------|--------|-------|-------|
| Eastern Kentucky | De. Yancey | Posey | Patterson | King | Barron | Roos | McCann | Phillips (WR) | Blough | Young | Jones |
| Cincinnati | De. Yancey | Posey | Patterson | King | Barron | Roos | McCann | Herdman (TE) | Blough | Young | Jones |
| Nevada | De. Yancey | Posey | J. Neal | King | Barron | Roos | Cermin | Herdam (TE) | Blough | Young | Jones |
| Maryland | De. Yancey | Posey | J. Neal | King | Barron | Roos | Cermin | Herdam (TE) | Blough | Young | Jones |
| Illinois | | | | | | | | | | | |
| lowa | | | | | | | | | | | |
| Nebraska | | | | | | | | | | | |
| Penn State | | | | | | | | | | | |
| Minnesota | | | | | | | | | | | |
| Northwestern | | | | | | | | | | | |
| Wisconsin | | | | | | | | | | | |
| Indiana | | | | | | | | | | | |

Defensive Starters

| Deletibile bearee | | | | | | | | | | | |
|-------------------|----------|---------|--------|----------|--------|---------|--------------|-------|--------|--------|---------|
| Opponent | DT | NG | DE | DE | Will | Mike | Buck/NB | CB | SS | FS | CB |
| Eastern Kentucky | Replogle | Wilson | Panfil | Robinson | Bailey | Bentley | Roberts (NB) | Cason | Clark | Mosley | Norwood |
| Cincinnati | Replogle | Wilson | Panfil | Robinson | Bailey | Bentley | Roberts (NB) | Cason | Clark | Mosley | Norwood |
| Nevada | Replogle | Wilson | Panfil | Robinson | Bailey | Bentley | Roberts (NB) | Hunte | Parker | Mosley | Norwood |
| Maryland | Replogle | L. Neal | Panfil | Robinson | Bailey | Bentley | Roberts (NB) | Hunte | Parker | Mosley | Cason |
| Illinois | , 3 | | | | , | , | | | | , | |
| lowa | | | | | | | | | | | |
| Nebraska | | | | | | | | | | | |
| Penn State | | | | | | | | | | | |
| Minnesota | | | | | | | | | | | |
| Northwestern | | | | | | | | | | | |
| Wisconsin | | | | | | | | | | | |
| Indiana | | | | | | | | | | | |

Year-By-Year Career Starts

| | OFFENSE | | | | | | DEFENSE | | | | |
|-------------------------------|---------|----|----|---|-------|-------------------|---------|----|----|----|-------|
| Player | 13 | 14 | 15 | | Total | <u>Player</u> | 13 | 14 | 15 | 16 | Total |
| Jordan Roos | 6 | 12 | 12 | 4 | 34 | Jake Replogle | 0 | 12 | 12 | 4 | 28* |
| Jason King | 5 | 12 | 11 | 4 | 32 | Ja'Whaun Bentley | _ | 12 | 5 | 4 | 21 |
| DeAngelo Yancey | 5 | 8 | 12 | 4 | 29 | Leroy Clark | 2 | 2 | 12 | 2 | 18 |
| Cameron Cermin | 0 | 8 | 12 | 2 | 22 | Danny Ezechukwu | _ | 6 | 12 | 0 | 18 |
| Cameron Posey | 4 | 3 | 5 | 4 | 16 | Evan Panfil | 1 | 0 | 12 | 4 | 17 |
| David Blough | _ | _ | 8 | 4 | 12 | Jimmy Herman | 1 | 8 | 7 | 0 | 16 |
| Domonique Young | _ | _ | 7 | 4 | 11 | Gelen Robinson | _ | 0 | 7 | 4 | 11* |
| Markell Jones | _ | _ | 6 | 4 | 10 | Andy James Garcia | 0 | 0 | 9 | 0 | 9 |
| Gregory Phillips | _ | 2 | 5 | 1 | 8 | Robert Gregory | 0 | 0 | 9 | 0 | 9 |
| D.J. Knox | _ | 0 | 6 | 0 | 6 | Brandon Roberts | _ | | 3 | 4 | 7* |
| Kirk Barron | _ | _ | 1 | 4 | 5 | Antoine Miles | _ | 0 | 6 | 0 | 6 |
| Cole Herdman | _ | _ | 2 | 3 | 5 | Markus Bailey | _ | | _ | 4 | 4* |
| Martesse Patterson | _ | _ | 3 | 2 | 5 | Da'Wan Hunte | _ | 1 | 1 | 2 | 4 |
| Matt McCann | _ | _ | _ | 2 | 2 | Navon Mosley | _ | _ | _ | 4 | 4* |
| Jalen Neal | _ | _ | _ | 2 | 2 | Tim Cason | _ | _ | 0 | 3 | 3 |
| Jarrett Burgess | _ | _ | 1 | 0 | 1 | Myles Norwood | _ | | 0 | 3 | 3 |
| Keyante Green | _ | 1 | 0 | 0 | 1 | Eddy Wilson | _ | | 0 | 3 | 3 |
| Bilal Marshall | 1 | 0 | 0 | 0 | 1 | Garrett Hudson | _ | 0 | 2 | 0 | 2 |
| | | | | | | C.J. Parker | _ | _ | _ | 2 | 2 |
| * denotes consecutive starts. | | | | | | Austin Logan | 0 | 1 | 0 | 0 | 1 |
| | | | | | | Lorenzo Neal | _ | | _ | 1 | 1 |

^{*} denotes consecutive starts.





2016 Purdue Touchdown Breakdown

| Yards | No. of TD | Length of Drive |
|--------|-----------|-----------------|
| 1-9 | 6 | 0 |
| 10-19 | 1 | 0 |
| 20-29 | 0 | 1 |
| 30-39 | 2 | 0 |
| 40-49 | 2 | 1 |
| 50-59 | 1 | 3 |
| 60-69 | 0 | 3 |
| 70-79 | 0 | 0 |
| 80-89 | 0 | 4 |
| 90+ | 0 | 0 |
| Totals | 12 | 12 |

Longest TD: 51-yard pass, Blough to Hopkins vs. Nevada

Shortest TD: 1 yard, twice Avg. yds on TD Drives: 61.9

| Time of Possession | TD Drives |
|--------------------|-----------|
| 0:01-0:59 | 1 |
| 1:00-1:30 | 2 |
| 1:31-1:59 | 3 |
| 2:00-2:59 | 1 |
| 3:00-3:59 | 3 |
| 4:00-4:59 | 2 |
| 5:00-5:59 | 0 |
| 6:00-6:59 | 0 |
| 7:00+ | 0 |
| OT | 0 |
| Totals | 12 |

Shortest TD Drive Time: 0:17 vs. Eastern Kentucky **Longest TD Drive Time:** 4:33 at Maryland

Avg. TD Drive Time: 2:32

| Plays on TD Drives | TDs | |
|------------------------------|-------------------|--|
| 1 Play | 0 | |
| 2 Plays | 1 | |
| 3 Plays | 0 | |
| 4 Plays | 3 | |
| 5 Plays | 0 | |
| 6 Plays | 2 | |
| 7 Plays | 1 | |
| 8 Plays | 0 | |
| 9 Plays | 1 | |
| 10 Plays | 1 | |
| 11+ Plays | 3 | |
| Chautaat Dulius les Dlaves 2 | Castana Mantualiu | |

Shortest Drive by Plays: 2 vs. Eastern Kentucky

Longest Drive by Plays: 12, Twice **Avg. No. of Plays on TD Drives:** 7.3

Non-Offensive Touchdowns

Gelen Robinson 78-yard interception return vs. Eastern Kentucky

2016 Purdue Redzone Numbers

| Opponent | No. | Pct. | TD | Rush/Pass | FG | Missed FG | Int. | Fumbles | Downs | Half |
|------------------|------|------|----|-----------|----|-----------|------|---------|-------|------|
| Eastern Kentucky | 4-5 | 80% | 3 | 3/0 | 1 | 0 | 0 | 0 | 1 | 0 |
| Cincinnati | 2-4 | 50% | 2 | 1/1 | 0 | 1 | 1 | 0 | 0 | 0 |
| Nevada | 2-4 | 50% | 1 | 1/0 | 1 | 0 | 1 | 1 | 0 | 0 |
| Maryland | 1-4 | 25% | 1 | 0/1 | 0 | 1 | 0 | 0 | 2 | 0 |
| Illinois | | | | | | | | | | |
| lowa | | | | | | | | | | |
| Nebraska | | | | | | | | | | |
| Penn State | | | | | | | | | | |
| Minnesota | | | | | | | | | | |
| Northwestern | | | | | | | | | | |
| Wisconsin | | | | | | | | | | |
| <u>Indiana</u> | | | | | | | | | | |
| Season Totals | 9-17 | 53% | 7 | 5/2 | 2 | 2 | 2 | 1 | 3 | 0 |

2016 Opponent Redzone Numbers

| Opponent | No. | Pct. | TD | Rush/Pass | FG | Missed FG | Int. | Fumbles | Downs | Half |
|------------------|-------|------|----|-----------|----|-----------|------|---------|-------|------|
| Eastern Kentucky | 4-5 | 80% | 3 | 1/2 | 1 | 0 | 1 | 0 | 0 | 0 |
| Cincinnati | 4-4 | 100% | 3 | 1/2 | 1 | 0 | 0 | 0 | 0 | 0 |
| Nevada | 2-4 | 50% | 2 | 0/2 | 0 | 1 | 0 | 0 | 0 | 1 |
| Maryland | 5-5 | 100% | 5 | 2/3 | 0 | 0 | 0 | 0 | 0 | 0 |
| Illinois | | | | | | | | | | |
| lowa | | | | | | | | | | |
| Nebraska | | | | | | | | | | |
| Penn State | | | | | | | | | | |
| Minnesota | | | | | | | | | | |
| Northwestern | | | | | | | | | | |
| Wisconsin | | | | | | | | | | |
| <u>Indiana</u> | | | | | | | | | | |
| Season Totals | 15-18 | 83% | 13 | 4/9 | 2 | 1 | 1 | 0 | 0 | 1 |





2016 Purdue Drive Charts

| Opponent | Drives | TD | FG | Missed FG | Punts | Fumbles | Int | Downs | Half | Avg. Start |
|------------------|--------|------|----|-----------|-------|---------|-----|-------|------|------------|
| Eastern Kentucky | 15 | 5 | 1 | 1 | 5 | 0 | 1 | 1 | 1 | Own 36 |
| Cincinnati | 12 | 3 | 0 | 1 | 3 | 0 | 5 | 0 | 0 | Own 25 |
| Nevada | 9 | 3 | 1 | 0 | 1 | 3 | 1 | 0 | 0 | Own 26 |
| Maryland | 15 | 1 | 0 | 1 | 8 | 0 | 1 | 3 | 1 | Own 37 |
| Illinois | | | | | | | | | | |
| lowa | | | | | | | | | | |
| Nebraska | | | | | | | | | | |
| Penn State | | | | | | | | | | |
| Minnesota | | | | | | | | | | |
| Northwestern | | | | | | | | | | |
| Wisconsin | | | | | | | | | | |
| <u>Indiana</u> | | | | | | | | | | |
| Season Totals | 51 | . 12 | 2 | 3 | . 17 | 3 | 8 | 4 | 2 | |

Scoring on change of possession: Gelen Robinson 78-yard interception return

2016 Opponent Drive Charts

| Opponent | Drives | TD | FG | Missed FG | Punts | Fumbles | Int | Downs | Half | Avg. Start |
|------------------|--------|------|----|-----------|-------|---------|-----|-------|------|------------|
| Eastern Kentucky | 15 | 3 | 1 | 0 | 7 | 1 | 3 | 0 | 0 | Own 23 |
| Cincinnati | 13 | 5 | 1 | 0 | 5 | 0 | 0 | 0 | 2 | Own 26 |
| Nevada | 10 | 2 | 0 | 1 | 5 | 0 | 0 | 0 | 2 | Own 35 |
| Maryland | 15 | 7 | 0 | 0 | 5 | 1 | 1 | 0 | 1 | Own 26 |
| Illinois | | | | | | | | | | |
| lowa | | | | | | | | | | |
| Nebraska | | | | | | | | | | |
| Penn State | | | | | | | | | | |
| Minnesota | | | | | | | | | | |
| Northwestern | | | | | | | | | | |
| Wisconsin | | | | | | | | | | |
| <u>Indiana</u> | | | | | | | | | | |
| Season Totals | 53 | . 17 | 2 | 1 | 22 | 2 | 4 | 0 | 5 | |

Scoring on change of possession:

2016 Scoring Drives

| Game | Obtained | Scoring Play | Plays | Yards | TOP | Score | Quarter | Time |
|------------------|--------------|-----------------------------|-------|-------|------|-------|---------|-------|
| Eastern Kentucky | Kickoff | Jones 3-yd rush | 6 | 64 | 1:56 | 7-0 | 1st | 13:04 |
| | Interception | Blough 1-yd rush | 4 | 23 | 1:38 | 14-0 | 1st | 10:13 |
| | Punt | De. Yancey 35-yd reception | 4 | 50 | 1:20 | 28-8 | 2nd | 10:04 |
| | Punt | Blough 1-yd rush | 10 | 61 | 3:41 | 35-18 | 4th | 12:48 |
| | Punt | Dellinger 30-yd field goal | 13 | 66 | 6:24 | 38-18 | 4th | 4:56 |
| | Interception | Lankford-Johnson 48-rd rush | 2 | 54 | 0:17 | 45-18 | 4th | 4:23 |
| Cincinnati | Kickoff | Young 19-yd reception | 9 | 82 | 3:28 | 7-14 | 2nd | 10:30 |
| | Kickoff | Worship 4-yd rush | 11 | 65 | 3:22 | 13-31 | 4th | 10:48 |
| | Punt | De. Yancey 36-yd reception | 4 | 80 | 1:11 | 20-31 | 4th | 7:21 |
| Nevada | Kickoff | Dellinger 36-yd field goal | 15 | 58 | 6:50 | 3-7 | 2nd | 13:10 |
| | Punt | Marshall 48-yd reception | 7 | 80 | 1:42 | 10-14 | 2nd | 1:20 |
| | Punt | Jones 5-yd rush | 12 | 49 | 4:17 | 17-14 | 3rd | 8:03 |
| | Missed FG | Hopkins 51-yd reception | 6 | 80 | 2:59 | 24-14 | 4th | 1:17 |
| Maryland | Punt | Herdman 4-yd reception | 12 | 55 | 4:33 | 7-36 | 4th | 13:30 |

Illinois Iowa Nebraska Penn State Minnesota Northwestern Wisconsin Indiana





Moving The Chains

| <u>Purdue</u> | 3&1 | 3&2 | 3&3 | 3&4 | 3&5 | 3&6 | 3&7 | 3&8 | 3&9 | 3&10 | 3&11+ | Totals | |
|---|-----|-----|-----|-----|-----|-----|-----|-----|-----|------|-------|--------|--|
| Conv-Att | 8-9 | 2-5 | 2-3 | 2-5 | 3-8 | 2-5 | 2-5 | 2-6 | 5-8 | 4-8 | 3-7 | 35-69 | |
| Pct. | 88% | 40% | 67% | 40% | 38% | 40% | 40% | 33% | 63% | 50% | 43% | 51% | |
| Purdue's Longest Third Down Conversion: 15 yards vs. Cincinnati | | | | | | | | | | | | | |

| Opponents | 3&1 | 3&2 | 3&3 | 3&4 | 3&5 | 3&6 | 3&7 | 3&8 | 3&9 | 3&10 | 3&11+ | Totals | |
|-----------|-----|------|------|-----|-----|-----|-----|-----|-----|------|-------|--------|--|
| Conv-Att | 2-3 | 8-11 | 5-11 | 5-7 | 4-7 | 3-4 | 3-6 | 3-4 | 0-3 | 2-5 | 2-8 | 37-68 | |
| Pct. | 67% | 73% | 45% | 71% | 57% | 75% | 50% | 75% | 0% | 40% | 25% | 54% | |

Opponent's Longest Third Down Conversion: Nevada and Maryland, 11 yards

Fourth Down Conversions

| Purdue | 4&1 | 4&2 | 4&3 | 4&4 | 4&5 | 4&6 | 4&7 | 4&8 | 4&9 | 4&10 | 4&11+ | Totals | |
|----------|-----|------|-----|------|-----|-----|-----|-----|-----|------|-------|--------|--|
| Conv-Att | 3-4 | 2-2 | 0-0 | 1-1 | 0-0 | 0-0 | 0-0 | 0-1 | 0-1 | 0-0 | 0-2 | 6-11 | |
| Pct. | 75% | 100% | 0% | 100% | 0% | 0% | 0% | 0% | 0% | 0% | 0% | 56% | |

Purdue's Longest Fourth Down Conversion: 4 yards at Maryland

| Opponents | 4&1 | 4&2 | 4&3 | 4&4 | 4&5 | 4&6 | 4&7 | 4&8 | 4&9 | 4&10 | 4&11+ | Totals | |
|-----------|------|------|-----|-----|-----|-----|-----|------|-----|------|-------|--------|--|
| Conv-Att | 2-2 | 1-1 | 0-0 | 0-0 | 0-0 | 0-0 | 0-0 | 1-1 | 0-0 | 0-0 | 0-0 | 4-4 | |
| Pct. | 100% | 100% | 0% | 0% | 0% | 0% | 0% | 100% | 0% | 0% | 0% | 100% | |

Opponent's Longest Fourth Down Conversion: Cincinnati, 8 yards

2016 First D

| Rushing Markell Jones David Blough Tario Fuller Richie Worship Brian Lankford-Johnson Elijah Sindelar David Yancey Total | 5 2 2 1 |
|---|------------------|
| Receiving Domonique Young DeAngelo Yancey Bilal Marshall Cameron Posey Cole Herdman Gregory Phillips Tario Fuller Markell Jones | 14 |
| Brycen Hopkins | |
| Brian Lankford-Johnson | |
| Total | |

| Downs |
|-------------------------|
| Total First Downs |
| Markell Jones19 |
| Domonique Young15 |
| DeAngelo Yancey14 |
| Tario Fuller6 |
| Bilal Marshall6 |
| Cameron Posey6 |
| David Blough5 |
| Cole Herdman4 |
| Gregory Phillips4 |
| Brian Lankford-Johnson3 |
| Brycen Hopkins2 |
| Richie Worship2 |
| David Yancey2 |
| Elijah Sindelar1 |
| Penalty6 |
| Total 95 |

First-And-Goal

| | Puraue | Opponen |
|--------------------|--------|---------|
| Possessions | 7 | 7 |
| Total Scores | 4 | 7 |
| Touchdowns | 4 | 7 |
| Rushing | 3 | 4 |
| Passing | 1 | 3 |
| Field Goals | 0 | 0 |
| Missed Field Goals | 0 | 0 |
| Interception | | |
| Fumbles | 1 | 0 |
| Downs | 1 | 0 |
| Clock | 0 | 0 |
| Scoring Pct | 57% | 100% |
| Touchdown Pct | 57% | 100% |
| | | |

Turnover Table (-4)

| Takeaways | Ta | keawa | ys | | Result | : | |
|------------------|------|-------|-------|------|--------|------|--|
| Opponent | Fum. | Int. | Total | . TD | FG | Pts. | |
| Eastern Kentucky | 1 | 3 | 4 | 3 | 0 | 21 | |
| Cincinnati | 0 | 0 | 0 | 0 | 0 | 0 | |
| Nevada | 0 | 0 | 0 | 0 | 0 | 0 | |
| Maryland | 1 | 1 | 2 | 0 | 0 | 0 | |
| Illinois | | | | | | | |
| lowa | | | | | | | |
| Nebraska | | | | | | | |
| Penn State | | | | | | | |
| Minnesota | | | | | | | |
| Northwestern | | | | | | | |
| Wisconsin | | | | | | | |
| <u>Indiana</u> | | | | | | | |
| Totals | 2 | 4 | 6 | 3 | 0 | 21 | |
| | | | | | | | |

| Giveaways | Giveaways | | | Result | | |
|------------------|-----------|------|-------|--------|----|------|
| Opponent | Fum. | Int. | Total | . TD | FG | Pts. |
| Eastern Kentucky | 0 | 1 | 1 | 1 | 0 | 7 |
| Cincinnati | 0 | 5 | 5 | 3 | 0 | 21 |
| Nevada | 3 | 1 | 4 | 2 | 0 | 14 |
| Maryland | 0 | 1 | 1 | 0 | 0 | 0 |
| Illinois | | | | | | |
| lowa | | | | | | |
| Nebraska | | | | | | |
| Penn State | | | | | | |
| Minnesota | | | | | | |
| Northwestern | | | | | | |
| Wisconsin | | | | | | |
| <u>Indiana</u> | | | | | | |
| Totals | 3 | 8 | 10 | 6 | 0 | 42 |





2016 Long Plays (20+ Yards)

| Rushing (5) | ZUTO LOTIS Plays (ZU+ Tarus) | |
|------------------------|------------------------------|----------------------|
| Brian Lankford-Johnson | 48* | vs. Eastern Kentucky |
| Markell Jones | 23 | vs. Eastern Kentucky |
| Markell Jones | 22 | vs. Eastern Kentucky |
| David Blough | 20 | vs. Cincinnati |
| Markell Jones | 20 | vs. Nevada |
| | | |

| Pass | ina | (1 | 4) |
|-------------|-----|----|----|
| 1 033 | my | ١, | 77 |

| Passing (14) | | |
|-------------------------------------|-----|----------------------|
| David Blough to Brycen Hopkins | 51* | vs. Nevada |
| David Blough to Bilal Marshall | 48* | vs. Nevada |
| David Blough to DeAngelo Yancey | 36* | vs. Cincinnati |
| David Blough to Domonique Young | 36 | vs. Cincinnati |
| David Blough to DeAngelo Yancey | 35* | vs. Eastern Kentucky |
| David Blough to DeAngelo Yancey | 32 | vs. Cincinnati |
| David Blough to Tario Fuller | 27 | vs. Eastern Kentucky |
| David Blough to Cole Herdman | 26 | vs. Cincinnati |
| Elijah Sindelar to Gregory Phillips | 26 | at Maryland |
| David Blough to Domonique Young | 23 | vs. Cincinnati |
| David Blough to Domonique Young | 23 | at Maryland |
| David Blough to Cole Hardman | 22 | vs. Eastern Kentucky |
| David Blough to David Yancey | 20 | vs. Cincinnati |
| David Blough to Domonique Young | 20 | vs. Cincinnati |
| David Blough to DeAngelo Yancey | 20 | vs. Nevada |
| David Blough to Cole Herdman | 20 | vs. Nevada |
| | | |

Returns (6)

| Keturns (0) | | |
|------------------------|-----------|----------------------|
| Gelen Robinson | 78* (INT) | vs. Eastern Kentucky |
| Brian Lankford-Johnson | 45 (KOR) | vs. Nevada |
| Malik Kimbrough | 42 (PR) | vs. Nevada |
| Malik Kimbrough | 36 (KOR) | vs. Eastern Kentucky |
| Malik Kimbrough | 33 (KOR) | vs. Eastern Kentucky |
| Malik Kimbrough | 20 (KOR) | vs. Nevada |
| - | | |

^{*} Denotes scoring play



GAME NOTES - at ILLINOIS

The Last Time Purdue ...

Had 300 or more yards Had 400 or more yards Had 50 or more attempts Had four or more TDs

Had two players with 100 yards in a game

RUSHING

at Illinois, Oct. 4, 2014 (349) at Northwestern, Oct. 26, 2002 (407) vs. Western Michigan, Dec. 27, 2011 (56) vs. Eastern Kentucky, Sept. 3, 2016 (4) vs. Indiana, Nov. 23, 2002 (Brandon Jones, 131 and Joey Harris, 102)

PASSING

Had 400 or more yards
Had 500 or more yards
Had 45 or more attempts
Had 30 or more completions
Had four or more TDs
Threw three interceptions
Threw four or more interceptions

vs. Cincinnati, Sept. 10, 2016 (401) vs. Central Michigan, Dec. 26, 2007 (546) at Maryland, Oct. 1, 2016 (53) vs. Cincinnati, Sept. 10, 2016 (32) vs. Nebraska, Oct. 31, 2015 (4) vs. Cincinnati, Sept. 10, 2016 (5) vs. Cincinnati, Sept. 10, 2016 (5)

RECEIVING

Had two players with 100 yards in a game

Had three or more players with 100 yards in a game

vs. Cincinnati, Sept. 10, 2016 (Domonique Young, 136 and DeAngelo Yancey, 113) vs. Central Michigan, Dec. 26, 2007 (Dustin Keller, 150; Greg Orton, 136 and Jake Standeford, 112)

COMBINATION OFFENSE

Had a 200-yard passer and 100-yard rusher in a game

Had a 100-yard receiver and a 100-yard rusher in a game

vs. Nevada, Sept. 24, 2016 (David Blough, 300 yards passing and Markell Jones, 124 yards rushing) vs. Toledo, Sept. 5, 2009 (Keith Smith, 117 receiving and Ralph Bolden, 234 rushing)

TOTAL OFFENSE

Had 500 or more yards of total offense Had 600 or more yards of total offense Had 75 or more total plays of offense Had 85 or more total plays of offense vs. Cincinnati, Sept. 10, 2016 (504) vs. Southeast Missouri, Sept. 17, 2011 (627) at Maryland, Oct. 1, 2016 (80) at Maryland, Oct. 1, 2016 (80)

SCORING

Scored 40 or more points Scored 50 or more points Scored 60 or more points Allowed 30 or more points Allowed 40 or more points Allowed 50 or more points Was held scoreless Held opponent scoreless vs. Eastern Kentucky, Sept. 3, 2016 (45)
vs. Nebraska, Oct. 31, 2015 (55)
at Indiana, Nov. 22, 2008 (62)
at Maryland, Oct. 1, 2016 (50)
at Maryland, Oct. 1, 2016 (50)
at Maryland, Oct. 1, 2016 (50)
vs. Ohio State, Nov. 2, 2013 (56-0)
vs. Southeast Missouri, Sept. 17, 2011 (59-0)

GIVEAWAYS / TAKEAWAYS

Did not commit a turnover Committed five or more turnovers Recorded five or more takeaways Intercepted four or more passes Returned an interception for a TD Returned a fumble for a TD vs. Nebraska, Oct. 31, 2015 vs. Cincinnati, Sept. 10, 2016 (5) vs. Nebraska, Oct. 31, 2015 (5) vs. Nebraska, Oct. 31, 2015 (4) vs. Eastern Kentucky, Sept. 3, 2016 (Gelen Robinson, 78 yards)) vs. Virginia Tech, Sept. 19, 2015 (Danny Ezechukwu, 90 yards)

DEFENSE

Held opponent to 50 or fewer rushing yards Held opponent to 100 or fewer passing yards Held opponent to 200 or fewer yards of total offense Scored a safety Recorded five or more sacks vs. Indiana State, Sept. 7, 2013 (39) vs. Minnesota, Oct. 10, 2015 (82) vs. Eastern Kentucky, Sept. 1, 2012 (190) vs. Illinois, Nov. 23, 2013 vs. Nevada, Sept. 24, 2016 (5)

SPECIAL TEAMS

Returned a punt for a touchdown
Returned a blocked punt for a touchdown
Returned a kickoff for a touchdown
Blocked a punt
Blocked a field goal
Blocked a PAT kick
Had a field goal blocked
Missed a kicking PAT
Scored a 2-point conversion
Did not punt
Had a punt blocked
Recovered an onside kick

Had 35 minutes or more of possession time Was involved in an overtime game

vs. Northern Illinois. Sept. 19, 2009 (Aaron Valentin, 62 yards)
vs. Northern Colorado, Sept. 6, 2008 (Mike Conway, 11 yards)
at Penn State, Nov. 16, 2013 (Raheem Mostert, 100 yards)
vs. Indiana State, Sept. 7, 2013 (Frankie Williams)
at Wisconsin, Oct. 17, 2015 (Anthony Brown)
at Iowa, Nov. 21, 2015 (Jake Replogle)
at Ohio State, Oct. 20, 2012 (Paul Griggs)
vs. Minnesota, Oct. 10, 2015 (Paul Griggs)
vs. Indiana, Nov. 28, 2015 (Appleby pass to Anthrop)
vs. Nevada, Sept. 24, 2016
vs. Virginia Tech, Sept. 19, 2015
vs. Eastern Kentucky, Sept. 3, 2016

MISCELLANEOUS

vs. Indiana, Nov. 28, 2015 (30) vs. Marshall, Sept. 29, 2012 (35:07) at Ohio State, Oct. 20, 2012 (L, 22-29) [4-8 all-time in overtime games]



Had 30 or more first downs

GAME NOTES - at ILLINOIS

The Last Time A Boilermaker ...

Rushed for 100 yards or more Rushed for 150 yards or more Rushed for 200 yards or more Rushed for 250 yards or more Quarterback rushed for 100 or more yards Rushed 20 or more times Rushed 30 or more times Rushed for three TDs Rushed for four or more TDs Had a run of 50 yards or more Had a run of 60 yards or more Had a run of 70 yards or more Had a run of 80 yards or more

RUSHING

Markell Jones vs. Nevada, Sept. 24, 2016 (124)
Markell Jones at Michigan State, Oct. 3, 2015 (157)
Ralph Bolden vs. Toledo, Sept. 5, 2009 (234)
Mike Alstott at Indiana, Nov. 24, 1995 (265)
Rob Henry at Northwestern, Oct. 9, 2010 (132)
Markell Jones vs. Nevada, Sept. 24, 2016 (24)
Akeem Hunt at Illinois, Oct. 4, 2014 (30)
Akeem Hunt vs. Michigan State, Oct. 11, 2014 (3)
Kory Sheets vs. Miami [Ohio], Sept. 9, 2006 (4)
David Blough vs. Nebraska, Oct. 31, 2015 (56)
Markell Jones at Michigan State, Oct. 3, 2015 (68)
Akeem Hunt at Indiana, Nov. 29, 2014 (82)

PASSING

Passed for 300 or more yards Passed for 400 or more yards Passed for 400 or more yards Passed for 500 or more yards Attempted 40 or more passes Attempted 50 or more passes Completed 20 or more passes Completed 30 or more passes Threw four TDs Threw five or more TDs
Completed a pass of 50 yards or more
Completed a pass of 60 yards or more
Completed a pass of 70 yards or more
Completed a pass of 80 yards or more
Throw three or more intercentions Threw three or more interceptions

David Blough vs. Nevada, Sept. 24, 2016 (300)
David Blough vs. Cincinnati, Sept. 10, 2016 (401)
Curtis Painter vs. Central Michigan, Dec. 26, 2007 (546)
David Blough at Maryland, Oct. 1, 2016 (41)
David Blough vs. Cincinnati, Sept. 10, 2016 (57)
David Blough vs. Nevada, Sept. 24, 2016 (21)
David Blough vs. Cincinnati, Sept. 10, 2016 (32)
David Blough vs. Nebraska, Oct. 31, 2015 (4)
Curtis Painter vs. Eastern Illinois, Sept. 8, 2007 (6)
David Blough vs. Nevada, Sept. 24, 2016 (51)
David Blough vs. Nebraska, Oct. 31, 2015 (88)
David Blough vs. Nebraska, Oct. 31, 2015 (83)
David Blough vs. Nebraska, Oct. 31, 2015 (83)
David Blough vs. Nebraska, Oct. 31, 2016 (5)

RECEIVING

Caught seven or more passes Caught 10 or more passes Caught 15 or more passes Had 100 or more yards receiving Had 150 or more yards receiving Had 200 or more yards receiving Caught two TDs Caught two TDS
Caught three or more TDs
Caught a pass of 50 yards or more
Caught a pass of 60 yards or more
Caught a pass of 70 yards or more
Caught a pass of 80 yards or more DeAngelo Yancey vs. Nevada, Sept. 24, 2016 (7)
Danny Anthrop vs. Nebraska, Oct. 31, 2015 (10)
Keith Smith vs. Michigan State, Nov. 14, 2009 (15)
Domonique Young (136) and DeAngelo Yancey (113) vs. Cinicnnati, Sept. 10, 2016
Danny Anthrop at Indiana, Nov. 30, 2013 (151)
Selwyn Lymon at Notre Dame, Sept. 30, 2006 (238)
DeAngelo Yancey vs. Nebraska, Oct. 31, 2015 (2)
Gary Bush vs. Marshall, Sept. 29, 2012 (3)
Brycen Hopkins vs. Nevada, Sept. 24, 2016 (51)
Domonique Young at Northwestern, Nov. 14, 2015 (68)
DeAngelo Yancey vs. Nebraska, Oct. 31, 2015 (83)
DeAngelo Yancey vs. Nebraska, Oct. 31, 2015 (83)

TOTAL OFFENSE

Had 400 or more yards total offense Had 500 or more yards total offense Had 100 yards both passing and rushing David Blough vs. Cincinnati, Sept. 10, 2016 (434) Curtis Painter vs. Central Michigan, Dec. 26, 2007 (540) Brandon Kirsch at Michigan State, November 16, 2002 (208 passing, 125 rushing)

ALL-PURPOSE

Had 150 or more all-purpose yards Had 200 or more all-purpose yards Had 250 or more all-purpose yards

Markell Jones vs. Eastern Kentucky, Sept. 3, 2016 (169) Raheem Mostert at Minnesota, Oct. 18, 2014 (270) Raheem Mostert at Minnesota, Oct. 18, 2014 (270)

SCORING

David Blough vs. Nebraska, Oct. 31, 2015 (4 passing, 1 rushing) Curtis Painter vs. Eastern Illinois, Sept. 8, 2007 (6 passing)

Accounted for five or more touchdowns Accounted for six or more touchdowns

Intercepted two or more passes Intercepted three or more passes Intercepted four or more passes Recovered two or more fumbles Recorded 10 or more tackles Recorded 15 or more tackles Had two or more sacks

DEFENSE

Anthony Brown vs. Nebraska, Oct. 31, 2015 (3)
Anthony Brown vs. Nebraska, Oct. 31, 2015 (3)
Paul Beery at Wisconsin, Oct. 9, 1976 (4)
Ryan Russell vs. Minnesota, Oct. 8, 2011 (2)
Jake Replogle (11) and Leroy Clark (10) vs. Indiana, Nov. 28, 2015
Anthony Spencer at Notre Dame, Sept. 30, 2006 (15)
Evan Panfil vs. Nevada, Sept. 24, 2016 (2.0)

Paul Griggs vs. Western Michigan, Aug. 30, 2014 (13)
Carson Wiggs at Indiana, Nov. 26, 2011 (4)
Rick Anderson vs. Michigan State, Oct. 25, 1980 (5)
Paul Griggs vs. Western Michigan, Aug. 30, 2014 (51)
Joe Schopper vs. Indiana, Nov. 28, 2015 (65)
Cody Webster vs. Ohio State, Nov. 2, 2013 (73)
Jared Armstrong vs. Ohio State, Oct. 6, 2007 (12)
Anthony Chambers vs. Penn State, Oct. 11, 2003 (149)
Frankie Williams vs. Indiana, Nov. 28, 2015 (128)

SPECIAL TEAMS

Scored 10 or more points kicking Kicked four field goals Kicked four field goals
Kicked five or more field goals
Kicked a field goal of 50 or more yards
Had a punt 60 or more yards
Had a punt 70 or more yards Punted 10 or more times Totaled 100 or more punt return yards To<u>taled 10</u>0 or more kickoff return yards



GAME NOTES - at ILLINOIS

The Last Time An Opponent ...

Had 300 or more yards Had 50 or more attempts Had four or more TDs

Had two or more players with 100 yards

RUSHING

Maryland, Oct. 1, 2016 (400) Indiana, Nov. 28, 2015 (56) Maryland, Oct. 1, 2016 (4) Illinois, Nov. 7, 2015 (Ke'Shawn Vaughn 16-180 and Josh Ferguson 12-133)

PASSING

Had 300 or more yards Had 400 or more yards Had 50 or more attempts Had 60 or more attempts Had 30 or more completions Threw three or more IDs Indiana, Nov. 28, 2015 (350) Nebraska, Oct. 31, 2015 (407) Bowling Green, Sept. 26, 2015 (59) Marshall, Sept. 29, 2012 (68) Wisconsin, Oct. 17, 2015 (30) vs. Cincinnati, Sept. 10, 2016 (3)

RECEIVING

Had two or more players with 100 yards in a game

Toledo, Sept. 5, 2009 (Stephen Williams, 185, and Eric Page, 128)

TOTAL OFFENSE

Had 500 or more yards total offense Had 600 or more yards total offense Had 80 or more plays vs. Cincinnati, Sept. 10, 2016 (512) Indiana, Nov. 28, 2015 (659) Eastern Kentucky, Sept. 3, 2016 (84)

SCORING

Scored 40 or more points Scored 50 or more points Maryland, Oct. 1, 2016 (50) Maryland, Oct. 1, 2016 (50)

TAKEAWAYS

Returned an interception for a TD Returned a fumble for a TD

Minnesota, Oct. 10, 2015 (Jalen Myrick 27 yards) Virginia Tech, Sept. 19, 2015 (Chuck Clark 20 yards)

DEFENSE

Scored a safety Held Purdue to 50 or fewer rushing yards Held Purdue to 200 or fewer passing yards Held Purdue to 300 or fewer yards total offense Nebraska, Oct. 12, 2013 Maryland, Oct. 1, 2016 (10) Maryland, Oct. 1, 2016 (195) Maryland, Oct. 1, 2016 (205)

SPECIAL TEAMS

Returned a punt for a TD Returned a blocked punt for a TD Returned a kickoff for a TD Punted 10 or more times Missed a kicking PAT Scored a 2-point conversion Michigan, Nov. 1, 2008 (Martavious Odoms, 73 yards) Virginia Tech, Sept. 19, 2015 (Anthony Shegog15 yards) Northern Illinois, Sept. 28, 2013 (Tommylee Lewis, 99 yards) Northwestern, Oct. 30, 2004 (11) Iowa, Nov. 21, 2015 Maryland, Oct. 1, 2016

MISCELLANEOUS

Had 30 or more first downs Had 35 minutes or more of possession time Indiana, Nov. 28, 2015 (31) Wisconsin, Oct. 17, 2015 (37:46)

COMBINED OFFENSE

Had 100-yard rusher and 100-yard receiver

Had a 100-yard rusher Had a 300-yard passer Had a 100-yard receiver Had 15 or more tackles Michigan State, Oct. 11, 2014 (Langford 104 rush, Lippett 138 rec.)

INDIVIDUALS

Ty Johnson, Maryland, Oct. 1, 2016 (204) Nate Sudfeld, Indiana, Nov. 28, 2015 (350) Jordan Westerkamp, Nebraska, Oct. 31, 2015 (123) Tiquan Lang, Marshall, Sept. 6, 2015 (17)





#3
Bilal
Marshall
5th-Year
Wide Receiver



#5
Domonique
Young
Senior
Wide Receiver



#7
DeAngelo
Yancey
Senior
Wide Receiver

2016 GAME-BY-GAME RECEIVING STATS

| Opponent | Rec. | Yds | Avg | TD | Long |
|--|------|-----|------|----|------|
| Eastern Kentucky | 2 | 16 | 8.0 | 0 | 10 |
| Cincinnati | 2 | 17 | 8.5 | 0 | 12 |
| Nevada | 5 | 82 | 16.4 | 1 | 48 |
| at Maryland at Illinois lowa at Nebraska Penn State at Minnesota Northwestern Wisconsin at Indiana | 1 | 2 | 2.0 | 0 | 2 |
| Totals | 10 | 117 | 11.7 | 1 | 48 |

2016 GAME-BY-GAME RECEIVING STATS

| Opponent | Rec. | Yds | Avg | TD | Long |
|------------------|------|-----|------|----|------|
| Eastern Kentucky | 8 | 74 | 9.3 | 0 | 19 |
| Cincinnati | 8 | 136 | 15.1 | 1 | 36 |
| Nevada | 3 | 22 | 7.3 | 0 | 8 |
| at Maryland | 4 | 47 | 11.8 | 0 | 23 |
| at Illinois | | | | | |
| lowa | | | | | |
| at Nebraska | | | | | |
| Penn State | | | | | |
| at Minnesota | | | | | |
| Northwestern | | | | | |
| Wisconsin | | | | | |
| at Indiana | | | | | |
| Totals | 23 | 279 | 12.1 | 1 | 36 |
| | | | | | |

| 2016 | CARAC | DVCA | DAE I | RECEIVIN | CTATC |
|------|-------|------|-------|----------|-------|
| | | | | | |

| Opponent | Rec. | Yds | Avg | TD | Long |
|--|------|-----|------|----|------|
| Eastern Kentucky | 1 | 35 | 35.0 | 1 | 35 |
| Cincinnati | 7 | 113 | 16.1 | 1 | 36 |
| Nevada | 7 | 78 | 11.1 | 0 | 20 |
| at Maryland at Illinois lowa at Nebraska Penn State at Minnesota Northwestern Wisconsin at Indiana | 4 | 40 | 10.0 | 0 | 12 |
| Totals | 19 | 266 | 14.0 | 2 | 36 |

| Career Receiving lotals | | | | | | |
|-------------------------|-----|-----|-------|----|------|--|
| Year | Rec | Yds | Avg/C | TD | Long | |
| 2015 | 7 | 72 | 10.3 | 0 | 14 | |
| 2016 | 10 | 117 | 11.7 | 1 | 48 | |
| Totals | 17 | 189 | 11.1 | 1 | 48 | |

C---- D---:-:-- T-4-l-

| Career Receiving Totals | | | | | |
|-------------------------|-----|-----|-------|----|------|
| Year | Rec | Yds | Avg/C | TD | Long |
| 2015 | 21 | 276 | 13.1 | 1 | 68 |
| 2016 | 23 | 279 | 12.1 | 1 | 36 |
| Totals | 44 | 555 | 12.6 | 2 | 68 |

| Career Receiving Totals | | | | | | |
|-------------------------|-----|-------|-------|----|------|--|
| Year | Rec | Yds | Ãvg/C | TD | Long | |
| 2013 | 32 | 546 | 17.1 | 2 | 55 | |
| 2014 | 12 | 147 | 12.2 | 3 | 29 | |
| 2015 | 48 | 700 | 14.6 | 5 | 83 | |
| 2016 | 19 | 266 | 14.0 | 2 | 36 | |
| Totalc | 111 | 1 650 | 1/10 | 12 | 0.2 | |

| | Career Highs | |
|-----------------|--------------|--------------------|
| Receptions | . 5 | . vs. Nevada, 2016 |
| Receiving Yards | . 82 | . vs. Nevada, 2016 |
| Long Reception | . 48 | . vs. Nevada, 2016 |
| TD Receptions | . 1 | . vs. Nevada, 2016 |

| Career Highs | | | | | | |
|-----------------|--------|-----------------------|--|--|--|--|
| Receptions | 9 | vs. Cincinnati, 2016 | | | | |
| Receiving Yards | . 136. | vs. Cincinnati, 2016 | | | | |
| Long Reception | 68 | at Northwestern, 2015 | | | | |
| TD Receptions | 1 | Twice | | | | |

| Career Highs | | |
|----------------------|-----------------|---|
| Receptions 11 | at Indiana, 201 | 3 |
| Receiving Yards 125 | nt Indiana, 201 | 3 |
| Long Reception 83vs. | Nebraska, 201 | 5 |
| TD Receptions 2 vs. | Nebraska, 201 | 5 |





#8
Markell
Jones
Sophomore
Running Back



#10
Gregory
Phillips
Junior
Wide Receiver



#11
David
Blough
Sophomore
Quarterback

2016 GAME-BY-GAME RUSHING STATS

| Opponent | Att | Yds | Avq | TD | Long |
|------------------|-----|-----|-----|----|------|
| Eastern Kentucky | 24 | 145 | 6.0 | 1 | 23 |
| Cincinnati | 15 | 47 | 3.1 | 0 | 20 |
| Nevada | 22 | 124 | 5.6 | 1 | 20 |
| at Maryland | 12 | 23 | 1.9 | 0 | 7 |
| at Illinois | | | | | |
| lowa | | | | | |
| at Nebraska | | | | | |
| Penn State | | | | | |
| at Minnesota | | | | | |
| Northwestern | | | | | |
| Wisconsin | | | | | |
| at Indiana | | | | | |
| Totals | 73 | 339 | 4.6 | 2 | 23 |

2016 GAME-BY-GAME RECEIVING STATS

| Opponent | Rec. | Yds | Avg | TD | Long |
|------------------|------|-----|------|----|------|
| Eastern Kentucky | 0 | 0 | 0.0 | 0 | 0 |
| Cincinnati | 3 | 37 | 12.3 | 0 | 15 |
| Nevada | 0 | 0 | 0.0 | 0 | 0 |
| at Maryland | 3 | 43 | 14.3 | 0 | 26 |
| at Illinois | | | | | |
| lowa | | | | | |
| at Nebraska | | | | | |
| Penn State | | | | | |
| at Minnesota | | | | | |
| Northwestern | | | | | |
| Wisconsin | | | | | |
| at Indiana | | | | | |
| Totals | 6 | 80 | 13.3 | 0 | 26 |

| 2016 GA | ME-BV-G | AMF RFCFIV | INIC STATS |
|---------|---------|------------|------------|
| | | | |

| Opponent | Cmp-Att-I | nt Pct. | Yds | TD | Long |
|------------------|-----------|---------|-------|----|------|
| Eastern Kentucky | 25-43-1 | 58.1 | 245 | 1 | 35 |
| Cincinnati | 32-57-5 | 56.1 | 401 | 2 | 36 |
| Nevada | 21-30-1 | 70.0 | 300 | 2 | 51 |
| at Maryland | 18-41-0 | 43.9 | 132 | 1 | 23 |
| at Illinois | | | | | |
| lowa | | | | | |
| at Nebraska | | | | | |
| Penn State | | | | | |
| at Minnesota | | | | | |
| Northwestern | | | | | |
| Wisconsin | | | | | |
| at Indiana | | | | | |
| Totals | 96-171-7 | 56.1 | 1.078 | 6 | 51 |

2016 GAME-BY-GAME RECEIVING STATS

| Opponent | Rec. | Yds | Avg | TD | Long |
|--|------|-----|------|----|------|
| Eastern Kentucky | 4 | 24 | 6.0 | 0 | 15 |
| Cincinnati | 3 | 2 | 0.7 | 0 | 3 |
| Nevada | 1 | 15 | 15.0 | 0 | 15 |
| at Maryland at Illinois lowa at Nebraska Penn State at Minnesota Northwestern Wisconsin at Indiana | 2 | 6 | 3.0 | 0 | 3 |
| Totals | 10 | 47 | 4.7 | 0 | 15 |

| Year | Att | Career Rush Yds | ing Totals Avg/C | TD | Long |
|--------|-----|--------------------|---------------------|----|------|
| 2015 | 168 | 875 | 5.2 | 10 | 68 |
| 2016 | 73 | 339 | 4.6 | 2 | 23 |
| Totals | 241 | 1,214 | 5.0 | 12 | 68 |

| Career Receiving Totals | | | | | |
|-------------------------|-----|-----|-------|----|------|
| Year | Rec | Yds | Avg/C | TD | Long |
| 2015 | 34 | 239 | 7.0 | 1 | 29 |
| 2016 | 10 | 47 | 4.7 | 0 | 15 |
| Totals | 44 | 286 | 6.5 | 1 | 29 |

| | Career Receiving lotals | | | | | | | |
|--------|-------------------------|-----|-------|----|------|--|--|--|
| Year | Rec | Yds | Avg/C | TD | Long | | | |
| 2014 | 10 | 151 | 15.1 | 0 | 29 | | | |
| 2015 | 13 | 142 | 10.9 | 2 | 62 | | | |
| 2016 | 6 | 80 | 13.3 | 0 | 26 | | | |
| Totals | 29 | 373 | 12.9 | 2 | 62 | | | |


| Career Receiving lotals | | | | | | | |
|-------------------------|-------------|------|-------|-----|-----------|--|--|
| <u>Year</u> | Cmp-Att-Int | Pct. | Yds | TDL | .ong | | |
| 2015 | 169-293-8 | 57.7 | 1,574 | 10 | 83 | | |
| 2016 | 96-171-7 | 56.1 | 1,078 | 6 | <u>51</u> | | |
| Totals | 265-464-15 | 57.1 | 2,652 | 16 | 83 | | |

| Career Highs | | | |
|-----------------|-------|----------------------------|--|
| Rushes | 24 | vs. Eastern Kentucky, 2016 | |
| Rushing Yards | 157 . | at Michigan State, 2015 | |
| Long Rush | 68 | at Michigan State, 2015 | |
| Rushing TDs | 2 | Twice | |
| Receptions | 5 | Three times | |
| Receiving Yards | 68 | at Northwestern, 2015 | |
| Long Reception | 29 | at Northwestern, 2015 | |
| Receiving TDs | 1 | vs. Indiana State, 2015 | |

| Career Highs | | | | |
|-----------------|----|-------------------------|--|--|
| Receptions | 4 | vs. Bowling Green, 2015 | | |
| Receiving Yards | 92 | vs. Bowling Green, 2015 | | |
| Long Reception | 62 | vs. Bowling Green, 2015 | | |
| Receiving TDs | 1 | Twice | | |

| | Career I | Highs |
|---------------|----------|----------------------|
| Completions | 32 | vs. Cincinnati, 2016 |
| Attempts | 57 | vs. Cincinnati, 2016 |
| Passing Yards | 401 | vs. Cincinnati, 2016 |
| Passing TDs | 4 | vs. Nebraska, 2015 |





#18
Cameron
Posey
5th-Year
Wide Receiver



#21
Anthony
Mahoungou
Junior
Wide Receiver



#25
Tario
Fuller
R-Freshman
Running Back

2016 GAME-BY-GAME RECEIVING STATS

| Opponent | Rec. | Yds | Avg | TD | Long |
|------------------|------|-----|-----|----|------|
| Eastern Kentucky | 5 | 41 | 8.2 | 0 | 14 |
| Cincinnati | 1 | 9 | 9.0 | 0 | 9 |
| Nevada | 2 | 16 | 8.0 | 0 | 10 |
| at Maryland | 2 | 12 | 6.0 | 0 | 12 |
| at Illinois | | | | | |
| lowa | | | | | |
| at Nebraska | | | | | |
| Penn State | | | | | |
| at Minnesota | | | | | |
| Northwestern | | | | | |
| Wisconsin | | | | | |
| at Indiana | | | | | |
| Totals | 10 | 78 | 7.8 | 0 | 14 |

2016 GAME-BY-GAME RECEIVING STATS

| Opponent | Rec. | Yds | Avg | TD | Long |
|--|------|-----|-----|----|------|
| Eastern Kentucky | 0 | 0 | 0.0 | 0 | Ō |
| Cincinnati | 0 | 0 | 0.0 | 0 | 0 |
| Nevada | 0 | 0 | 0.0 | 0 | 0 |
| at Maryland at Illinois lowa at Nebraska Penn State at Minnesota Northwestern Wisconsin at Indiana | 1 | 8 | 8.0 | 0 | 8 |
| Totals | 1 | 8 | 8.0 | 0 | 8 |
| | | | | | |

2016 GAME-BY-GAME RUSHING STATS

| Opponent | Att | Yds | Avg | TD | Long |
|------------------|-----|-----|-----|----|------|
| Eastern Kentucky | 2 | 16 | 8.0 | 0 | 6 |
| Cincinnati | 3 | 5 | 1.7 | 0 | 4 |
| Nevada | 4 | 11 | 2.9 | 0 | 9 |
| at Maryland | 0 | 0 | 0.0 | 0 | 0 |
| at Illinois | | | | | |
| Iowa | | | | | |
| at Nebraska | | | | | |
| Penn State | | | | | |
| at Minnesota | | | | | |
| Northwestern | | | | | |
| Wisconsin | | | | | |
| at Indiana | | | | | |
| Totals | 9 | 32 | 3.6 | 0 | 9 |

2016 GAME-BY-GAME RECEIVING STATS

| Opponent | Rec. | Yds | Avg | TD | Long |
|------------------|------|-----|------|----|------|
| Eastern Kentucky | 3 | 32 | 10.7 | 0 | 27 |
| Cincinnati | 2 | 19 | 9.5 | 0 | 13 |
| Nevada | 0 | 0 | 0.0 | 0 | 0 |
| at Maryland | 0 | 0 | 0.0 | 0 | 0 |
| at Illinois | | | | | |
| lowa | | | | | |
| at Nebraska | | | | | |
| Penn State | | | | | |
| at Minnesota | | | | | |
| Northwestern | | | | | |
| Wisconsin | | | | | |
| at Indiana | | | | | |
| Totals | 5 | 51 | 10.2 | 0 | 27 |

| | | Career Recei | | | |
|--------|-----|--------------|-------|----|------|
| Year | Rec | Yds | Ávg/C | TD | Long |
| 2013 | 26 | 297 | 11.4 | 3 | 44 |
| 2014 | 19 | 188 | 9.9 | 1 | 24 |
| 2015 | 26 | 255 | 9.8 | 1 | 57 |
| 2016 | 10 | 78 | 7.8 | 0 | 14 |
| Totals | 81 | 818 | 10.1 | 5 | 57 |

| Career Receiving Totals | | | | | |
|-------------------------|-----|-----|-------|----|------|
| Year | Rec | Yds | Avg/C | TD | Long |
| 2015 | 8 | 93 | 11.5 | 0 | 24 |
| 2016 | 1 | 8 | 8.0 | 0 | 8 |
| Totals | 9 | 101 | 11.2 | 0 | 24 |

| | | Career Rush | ning Totals | | |
|------|-----|--------------|--------------|----|------|
| Year | Att | Yds | Ãvg/C | TD | Long |
| 2016 | 9 | 32 | 3.6 | 0 | 9 |
| | | Career Recei | iving Totals | | |

| Career Receiving lotals | | | | | |
|-------------------------|-----|-----|-------|----|------|
| Year | Rec | Yds | Avg/C | TD | Long |
| 2016 | 5 | 51 | 10.2 | 0 | 27 |

| Career Highs | | | |
|-----------------|----|----------------------------|--|
| Receptions | 6 | at Penn State, 2013 | |
| Receiving Yards | 67 | vs. Northern Illinois 2013 | |
| Long Reception | 57 | vs. Indiana State, 2015 | |
| Receiving TDs | 1 | Multiple Times | |

| Career Highs | | | | | |
|----------------|----|-------------------|--|--|--|
| Receptions | 4 | at Marshall, 2015 | | | |
| | | at Marshall, 2015 | | | |
| Long Reception | 24 | at Marshall, 2015 | | | |

C----- 11:----

| Career Highs | | | | | | |
|-----------------|------|------|---------|------------|------|--|
| Rushes | . 4 | | v | s. Nevada, | 2016 | |
| Rushing Yards | . 16 | .vs. | Eastern | Kentucky, | 2016 | |
| Long Rush | . 9 | | v | s. Nevada, | 2016 | |
| Receptions | . 3 | .vs. | Eastern | Kentucky, | 2016 | |
| Receiving Yards | . 32 | .vs. | Eastern | Kentucky, | 2016 | |
| Long Reception | . 27 | .vs. | Eastern | Kentucky, | 2016 | |





Opponent

Cincinnati

at Maryland at Illinois Iowa at Nebraska Penn State at Minnesota Northwestern Wisconsin at Indiana

Nevada

Totals

Eastern Kentucky

2016 GAME-BY-GAME RUSHING STATS

10

#36
Richie
Worship
R-Freshman
Running Back



#37
Brian
LankfordJohnson
Freshman
Running Back

MAE DV CAMAE DUCUME STATS



#80

Jarrett

Burgess

Sophomore
Wide Receiver

| 2016 GAME-BY-GAME RUS | SHING STATS |
|-----------------------|-------------|
|-----------------------|-------------|

| t | Yds | Avg | TD | Long | Opponent | Att | Yds | Avg | TD | Long |
|---|-----|------|----|------|--|-----|-----|------|----|------|
| | 20 | 5.0 | 0 | 9 | Eastern Kentucky | 4 | 56 | 14.5 | 1 | 48 |
| | 4 | 4.0 | 1 | 4 | Cincinnati | 0 | 0 | 0.0 | 0 | 0 |
| | 10 | 2.5 | 0 | 4 | Nevada | 5 | 5 | 1.0 | 0 | 9 |
| | -1 | -1.0 | 0 | -1 | at Maryland at Illinois lowa at Nebraska Penn State at Minnesota Northwestern Wisconsin at Indiana | 0 | 0 | 0 | 0 | 0 |
|) | 33 | 3.3 | 1 | 9 | Totals | 9 | 61 | 6.8 | 1 | 48 |

2016 GAME-BY-GAME RECEIVING STATS

| Opponent | Rec. | Yds | Avg | TD L | ong |
|------------------|---------|---------|-----|------|-----|
| Eastern Kentucky | 1 | 4 | 4.0 | 0 | 4 |
| Cincinnati | 1 | 3 | 3.0 | 0 | 3 |
| Nevada | Injured | l - DNP | | | |
| at Maryland | Injured | l - DNP | | | |
| at Illinois | , | | | | |
| lowa | | | | | |
| at Nebraska | | | | | |
| Penn State | | | | | |
| at Minnesota | | | | | |
| Northwestern | | | | | |
| Wisconsin | | | | | |
| at Indiana | | | | | |
| Totals | 2 | 7 | 3.5 | 0 | 4 |

| Career Rushing Totals | | | | | | |
|-----------------------|-----|-----|-------|----|------|--|
| Year | Att | Yds | Ãvg/C | TD | Long | |
| 2016 | 10 | 33 | 3.3 | 1 | 9 | |

| Career Rusning lotals | | | | | | |
|-----------------------|-----|-----|-------|----|------|--|
| Year | Att | Yds | Ävg/C | TD | Long | |
| 2016 | 9 | 61 | 6.8 | 1 | 48 | |

| | Career Receiving lotals | | | | | | | |
|--------|-------------------------|-----|-------|----|------|--|--|--|
| Year | Rec | Yds | Avg/C | TD | Long | | | |
| 2015 | 0 | 20 | 0.0 | 0 | 0 | | | |
| 2016 | 2 | 7 | 3.5 | 0 | 4 | | | |
| Totals | 2 | 27 | 13.5 | 0 | 4 | | | |

| Career Highs | | | | | |
|---------------|------|----------------------------|--|--|--|
| Rushes | . 4 | Twice | | | |
| Rushing Yards | . 20 | vs. Eastern Kentucky, 2016 | | | |
| Long Rush | . 9 | vs. Eastern Kentucky, 2016 | | | |
| Rushing TDs | . 1 | vs. Cincinnati, 2016 | | | |

| Career Highs | | | | | | |
|---------------|----|----------------------------|--|--|--|--|
| Rushes | 5 | vs. Nevada, 2016 | | | | |
| Rushing Yards | 56 | vs. Eastern Kentucky, 2016 | | | | |
| Long Rush | 48 | vs. Eastern Kentucky, 2016 | | | | |
| Rushing TDs | 1 | vs. Eastern Kentucky, 2016 | | | | |

| Career Highs | | | | | |
|-----------------|----|----------------------------|--|--|--|
| Receptions | 1 | Twice | | | |
| Receiving Yards | 20 | vs. Nebraska, 2015 | | | |
| Long Reception. | 4 | vs. Eastern Kentucky, 2016 | | | |





#88
Cole
Herdman
Sophomore
Tight End

#89
Brycen
Hopkins
R-Freshman
Tight End

2016 GAME-BY-GAME RECEIVING STATS

| Opponent | Rec. | Yds | Avg | TD | Long |
|------------------|------|-----|------|----|------|
| Eastern Kentucky | 1 | 22 | 22.0 | 0 | 22 |
| Cincinnati | 3 | 36 | 12.0 | 0 | 26 |
| Nevada | 1 | 20 | 20.0 | 0 | 20 |
| at Maryland | 4 | 23 | 5.8 | 1 | 9 |
| at Illinois | | | | | |
| lowa | | | | | |
| at Nebraska | | | | | |
| Penn State | | | | | |
| at Minnesota | | | | | |
| Northwestern | | | | | |
| Wisconsin | | | | | |
| at Indiana | | | | | |
| Totals | 9 | 101 | 11.2 | 1 | 26 |

2016 GAME-BY-GAME RECEIVING STATS

| Rec. | Yds | Avg | TD | Long |
|------|------------------|----------------------------|--|--|
| 0 | 0 | 0.0 | 0 | Ō |
| 0 | 0 | 0.0 | 0 | 0 |
| 1 | 51 | 51.0 | 1 | 51 |
| 1 | 14 | 14.0 | 0 | 14 |
| | | | | |
| | | | | |
| | | | | |
| | | | | |
| | | | | |
| | | | | |
| | | | | |
| | | | | |
| 2 | 65 | 32.5 | 1 | 51 |
| | 0 0 1 1 | 0 0 0 0 1 51 1 14 | 0 0 0.0 0 0 0.0 1 51 51.0 1 14 14.0 | 0 0 0.0 0 0 0 0.0 0 1 51 51.0 1 1 14 14.0 0 |

| Career Receiving Totals | | | | | |
|-------------------------|-----|-----|-------|----|------|
| Year | Rec | Yds | Avg/C | TD | Long |
| 2015 | 18 | 139 | 7.7 | 2 | 13 |
| 2016 | 9 | 101 | 11.2 | 1 | 26 |
| Totals | 27 | 240 | 8.8 | 3 | 26 |

| Career Receiving lotals | | | | | |
|-------------------------|-----|-----|-------|----|------|
| Year | Rec | Yds | Ãvg/C | TD | Long |
| 2016 | 2 | 65 | 32.5 | 1 | 51 |

| Career Highs | | | | |
|-----------------|-------|----------------------|--|--|
| Receptions | . 4 | at Maryland, 2016 | | |
| Receiving Yards | . 36. | vs. Cincinnati, 2016 | | |
| Long Reception | . 26. | vs. Cincinnati, 2016 | | |
| Receiving TDs | 1 | Multiple Times | | |

| Career Highs | | | | |
|-----------------|----|------------------|--|--|
| Receptions | 1 | vs. Nevada, 2016 | | |
| Receiving Yards | 51 | vs. Nevada, 2016 | | |
| Long Reception | 51 | vs. Nevada, 2016 | | |
| TD Receptions | 1 | vs. Nevada, 2016 | | |





#1
Brandon
Roberts
Sophomore
Safety



#2
Da'Wan
Hunte
Junior
Cornerback



#3 Leroy Clark Senior Safety

2016 GAME-BY-GAME STATS

| Opponent | U-A-T | TFL | Sacks | Misc. |
|------------------|---------|-----|-------|-------|
| Eastern Kentucky | 4-2-6 | 0.0 | 0.0 | - |
| Cincinnati | 3-0-3 | 0.0 | 0.0 | - |
| Nevada | 5-0-5 | 0.0 | 0.0 | - |
| at Maryland | 4-0-4 | 1.0 | 1.0 | - |
| at Illinois | | | | |
| lowa | | | | |
| at Nebraska | | | | |
| Penn State | | | | |
| at Minnesota | | | | |
| Northwestern | | | | |
| Wisconsin | | | | |
| at Indiana | | | | |
| Totals | 16-2-18 | 1.0 | 1.0 | - |

2016 GAME-BY-GAME STATS

| Opponent Eastern Kentucky Cincinnati | U-A-T Injured - Injured - | | Sacks | Misc. |
|--|--|------------|------------|-------|
| Nevada at Maryland at Illinois Iowa at Nebraska Penn State at Minnesota Northwestern Wisconsin at Indiana | 6-2-8 1-1-2 | 1.0 0.0 | 0.0 0.0 | - |
| Totals | 7-3-10 | 1.0 | 0.0 | - |

2016 GAME-BY-GAME STATS

| Opponent | U-A-T | TFL | Sacks | Misc. |
|------------------|---------|-----|-------|-------|
| Eastern Kentucky | 4-1-5 | 0.0 | 0.0 | INT |
| Cincinnati | 2-4-6 | 1.0 | 0.0 | - |
| Nevada | 3-1-4 | 0.5 | 0.0 | - |
| at Maryland | 3-1-4 | 0.0 | 0.0 | - |
| at Illinois | | | | |
| lowa | | | | |
| at Nebraska | | | | |
| Penn State | | | | |
| at Minnesota | | | | |
| Northwestern | | | | |
| Wisconsin | | | | |
| at Indiana | | | | |
| Totals | 12-7-19 | 15 | 0.0 | INT |

| Career Totals | | | | | |
|---------------|----------|-----|-------|------|--|
| Year | U-A-T | TFL | Sacks | Misc | |
| 2015 | 26-10-36 | 1.0 | 0.0 | INT | |
| 2016 | 16-2-18 | 1.0 | 1.0 | _ | |
| Totals | 42-12-54 | 2.0 | 1.0 | INT | |

| - |
|----|
| FF |
| - |
| FF |
| |

Career Totals

| Career Totals | | | | | |
|---------------|-----------|-----|-------|--------------|--|
| Year | U-A-T | TFL | Sacks | Misc | |
| 2013 | 13-4-17 | 0.0 | 0.0 | | |
| 2014 | 15-10-25 | 1.0 | 0.0 | PBU | |
| 2015 | 54-34-88 | 1.0 | 0.0 | 2 INT, 9 PBU | |
| 2016 | 12-7-19 | 1.5 | 0.0 | INT | |
| Totals | 94-55-149 | 3.5 | 0.0 | 3 INT 10 PRI | |

| Career Highs | | | | |
|-----------------|-------|-------------------|--|--|
| Total Tackles | 7 | at lowa, 2015 | | |
| Solo Tackles | 6 | at lowa, 2015 | | |
| Tackles for Los | Twice | | | |
| Sacks | 1.0 | at Maryland, 2016 | | |
| PBUs | | - | | |

| Career Highs | | | | | | |
|------------------|-----|-------------------------|--|--|--|--|
| Total Tackles | 8 | vs. Nevada, 2016 | | | | |
| Solo Tackles | 6 | vs. Nevada, 2016 | | | | |
| Tackles for Loss | 1.5 | vs. Virginia Tech, 2015 | | | | |
| Sacks | 1.0 | Twice | | | | |
| PRUS | | | | | | |

| Career Highs | | | | | |
|--------------|----------------|-----|--|---------|--|
| To | tal Tackles | 11 | | Twice | |
| So | lo Tackles | 8 | | Twice | |
| Ta | ckles for Loss | 1.0 | | . Twice | |
| Sa | cks | | | | |
| PB | Us | 2 | | Twice | |
| | | | | | |





#4
Ja'Whaun
Bentley

Junior
Linebacker



#6
Myles
Norwood
Junior
Cornerback



#7
Robert
Gregory
5th-Year
Safety

2016 GAME-BY-GAME STATS

| Opponent | U-A-T | TFL | Sacks | Misc. |
|-------------------|----------|-----|-------|-------|
| Eastern Kentucky | 3-6-9 | 0.0 | 0.0 | - |
| Cincinnati | 5-3-8 | 0.0 | 0.0 | PBU |
| Nevada | 6-1-7 | 2.0 | 0.0 | - |
| at Maryland | 3-0-3 | 0.0 | 0.0 | - |
| at Illinois | | | | |
| lowa | | | | |
| at Nebraska | | | | |
| Penn State | | | | |
| at Minnesota | | | | |
| Northwestern | | | | |
| Wisconsin | | | | |
| <u>at Indiana</u> | | | | |
| Totals | 17-10-27 | 2.0 | 0.0 | PBU |

2016 GAME-BY-GAME STATS

| Opponent | U-A-T | TFL | Sacks | Misc |
|--|---------|-----|-------|-------|
| Eastern Kentucky | 4-3-7 | 0.0 | 0.0 | - |
| Cincinnati | 6-0-6 | 0.0 | 0.0 | - |
| Nevada | 3-0-3 | 0.0 | 0.0 | 2 PBU |
| at Maryland at Illinois lowa at Nebraska Penn State at Minnesota Northwestern Wisconsin at Indiana | 0-0-0 | 0.0 | 0.0 | - |
| Totals | 13-3-16 | 0.0 | 0.0 | 2 PBU |
| | | | | |

2016 GAME-BY-GAME STATS

| Opponent | U-A-T | TFL | Sacks | Misc |
|--|-------|-----|-------|------|
| Eastern Kentucky | 2-2-4 | 0.0 | 0.0 | |
| Cincinnati | 1-0-1 | 0.0 | 0.0 | |
| Nevada | 0-0-0 | 0.0 | 0.0 | |
| at Maryland at Illinois lowa at Nebraska Penn State at Minnesota Northwestern Wisconsin at Indiana | 0-1-1 | 0.0 | 0.0 | |
| Totals | 3-3-6 | 0.0 | 0.0 | |
| | | | | |

| Career Totals | | | | | |
|---------------|-----------|------|-------|-------|--|
| Year | U-A-T | TFL | Sacks | Misc | |
| 2014 | 43-33-76 | 3.5 | 0.0 | PBU | |
| 2015 | 26-23-49 | 7.5 | 0.0 | 2 PBU | |
| 2016 | 17-10-27 | 2.0 | 0.0 | PBU | |
| Totals | 86-66-152 | 13.0 | 0.0 | 4 PBU | |

| <u>Year</u> | U-A-T | TFL | Sacks | Misc |
|-------------|---------|-----|-------|------|
| 2014 | 1-1-2 | 0.0 | 0.0 | - |
| 2015 | 1-3-4 | 0.0 | 0.0 | - |
| 2016 | 13-3-16 | 0.0 | 0.0 | - |
| Totals | 15-7-22 | 0.0 | 0.0 | - |

| <u>Year</u> | U-A-T | TFL | Sacks | Misc |
|-------------|----------|-----|-------|-----------|
| 2014 | 2-0-2 | 0.0 | 0.0 | FR |
| 2015 | 30-20-50 | 0.0 | 0.0 | INT, FR |
| 2016 | 3-3-6 | 0.0 | 0.0 | |
| Totals | 35-23-58 | 0.0 | 0.0 | INT, 2 FR |

| Career Highs | | | | | |
|------------------|-----|-------------------------|--|--|--|
| Total Tackles | 14 | vs. Bowling Green, 2015 | | | |
| Solo Tackles | 9 | vs. Bowling Green, 2015 | | | |
| Tackles for Loss | 3.0 | vs. Virginia Tech, 2015 | | | |
| Sacks | | - | | | |
| PBUs | 2 | vs. Bowling Green, 2015 | | | |

| | Careei | Higns |
|------------------|--------|----------------------------|
| Total Tackles | 7v | rs. Eastern Kentucky, 2016 |
| Solo Tackles | 6 | vs. Cincinnati, 2016 |
| Tackles for Loss | | |
| Sacks | | |
| PBUs | 2 | vs. Nevada, 2016 |

C---- III:----

| | Career Hig | jhs |
|------------------|------------|----------------|
| Total Tackles | 7 | Twice |
| Solo Tackles | 4 | Multiple Times |
| Tackles for Loss | | |
| Sacks | | |
| PBUs | | |







#13
Gelen
Robinson
Junior
Defensive End



#18
Eddy
Wilson
Sophomore
Defensive Tackle



#21
Markus
Bailey
R-Freshman
Linebacker

2016 GAME-BY-GAME STATS

| Opponent | U-A-T | TFL | Sacks | Misc. |
|------------------|---------|-----|-------|---------|
| Eastern Kentucky | 1-0-1 | 0.0 | 0.0 | INT, TD |
| Cincinnati | 3-3-6 | 0.0 | 0.0 | |
| Nevada | 2-0-2 | 0.0 | 0.0 | - |
| at Maryland | 4-2-6 | 1.0 | 1.0 | - |
| at Illinois | | | | |
| lowa | | | | |
| at Nebraska | | | | |
| Penn State | | | | |
| at Minnesota | | | | |
| Northwestern | | | | |
| Wisconsin | | | | |
| at Indiana | | | | |
| Totals | 10-5-15 | 1.0 | 1.0 | INT, TD |

2016 GAME-BY-GAME STATS

| Opponent | U-A-T | TFL | Sacks | Misc. |
|------------------|--------|-----|-------|-------|
| Eastern Kentucky | 2-3-5 | 0.5 | 0.0 | FR |
| Cincinnati | 1-0-1 | 0.0 | 0.0 | - |
| Nevada | 1-1-2 | 1.5 | 1.5 | - |
| at Maryland | 2-0-2 | 1.0 | 1.0 | - |
| at Illinois | | | | |
| Iowa | | | | |
| at Nebraska | | | | |
| Penn State | | | | |
| at Minnesota | | | | |
| Northwestern | | | | |
| Wisconsin | | | | |
| at Indiana | | | | |
| Totals | 6-4-10 | 3.0 | 2.5 | FR |

2016 GAME-BY-GAME STATS

| Opponent | U-A-T | TFL | Sacks | Misc. |
|--|---------|-----|-------|----------|
| Eastern Kentucky | 3-1-4 | 0.0 | 0.0 | - |
| Cincinnati | 7-2-9 | 0.0 | 0.0 | - |
| Nevada | 3-0-3 | 0.0 | 0.0 | PBU |
| at Maryland at Illinois lowa at Nebraska Penn State at Minnesota Northwestern Wisconsin at Indiana | 4-1-5 | 0.0 | 0.0 | INT |
| Totals | 17-4-21 | 0.0 | 0.0 | INT, PBU |

| Career Totals | | | | | |
|---------------|----------|------|-------|-------------|--|
| Year | U-A-T | TFL | Sacks | Misc | |
| 2014 | 14-6-20 | 4.0 | 2.0 | - | |
| 2015 | 17-15-32 | 9.0 | 1.5 | FF | |
| 2016 | 10-5-15 | 1.0 | 1.0 | INT, TD | |
| Totals | 37-24-61 | 14.0 | 4.5 | FF, INT, TD | |

| Career Totals | | | | | |
|---------------|----------|-----|-------|---------|--|
| <u>Year</u> | U-A-T | TFL | Sacks | Misc | |
| 2015 | 4-6-10 | 0.0 | 0.0 | PBU | |
| 2016 | 6-4-10 | 3.0 | 2.5 | FR | |
| Totals | 10-10-20 | 3.0 | 2.5 | PBU, FR | |

| Career lotals | | | | | |
|---------------|---------|-----|-------|------------|--|
| Year | U-A-T | TFL | Sacks | Misc | |
| 2015 | 9-3-12 | 0.0 | 0.0 | PBU | |
| 2016 | 17-4-21 | 0.0 | 0.0 | INT, PBU | |
| Totals | 26-7-33 | 0.0 | 0.0 | INT, 2 PBU | |

C---- T-4-1-

| | Career High | S |
|------------------|-------------|-------------------|
| Total Tackles | 6 | Twice |
| Solo Tackles | 4 | Multiple Times |
| Tackles for Loss | 3.0 | vs. Indiana, 2015 |
| Sacks | 1.0 | Multiple Times |
| PRUS | | • |

| | Caree | r Highs |
|------------------|----------------|----------------------------|
| Total Tackles | 5 [.] | vs. Eastern Kentucky, 2016 |
| Solo Tackles | 2 | Twice |
| Tackles for Loss | 1.5 | vs. Nevada, 2016 |
| Sacks | 1.5 | vs. Nevada, 2016 |
| DRIIc | | |

| Career Highs | | | | |
|------------------|---|----------------------|--|--|
| Total Tackles | 9 | vs. Cincinnati, 2016 | | |
| Solo Tackles | 7 | vs. Cincinnati, 2016 | | |
| Tackles for Loss | | | | |
| | | | | |
| PBUs | 1 | Twice | | |





#23
Josh
Hayes
Freshman
Cornerback



#24
Tim
Cason
Sophomore
Cornerback



#27
Navon
Mosley
Freshman
Safety

2016 GAME-BY-GAME STATS

| Opponent | U-A-T | TFL | Sacks | Misc. |
|--|-------|-----|-------|-------|
| Eastern Kentucky | 4-0-4 | 0.0 | 0.0 | INT |
| Cincinnati | 0-0-0 | 0.0 | 0.0 | - |
| Nevada | 0-0-0 | 0.0 | 0.0 | - |
| at Maryland at Illinois Iowa at Nebraska Penn State at Minnesota Northwestern Wisconsin at Indiana | 0-0-0 | 0.0 | 0.0 | - |
| Totals | 4-0-4 | 0.0 | 0.0 | INT |

2016 GAME-BY-GAME STATS

| Opponent | U-A-T | TFL | Sacks | Misc |
|------------------|--------|-----|-------|------|
| Eastern Kentucky | 3-1-4 | 0.0 | 0.0 | |
| Cincinnati | 3-1-4 | 0.0 | 0.0 | PBU |
| Nevada | 2-1-3 | 0.0 | 0.0 | |
| at Maryland | 0-0-0 | 0.0 | 0.0 | |
| at Illinois | | | | |
| lowa | | | | |
| at Nebraska | | | | |
| Penn State | | | | |
| at Minnesota | | | | |
| Northwestern | | | | |
| Wisconsin | | | | |
| at Indiana | | | | |
| Totals | 8-3-11 | 0.0 | 0.0 | PBU |
| | | | | |

2016 GAME-BY-GAME STATS

| Opponent | U-A-T | TFL | Sacks | Misc. |
|------------------|---------|-----|-------|-------|
| Eastern Kentucky | 3-1-4 | 0.0 | 0.0 | - |
| Cincinnati | 4-2-6 | 0.0 | 0.0 | - |
| Nevada | 4-0-4 | 0.0 | 0.0 | - |
| at Maryland | 4-1-5 | 0.0 | 0.0 | - |
| at Illinois | | | | |
| lowa | | | | |
| at Nebraska | | | | |
| Penn State | | | | |
| at Minnesota | | | | |
| Northwestern | | | | |
| Wisconsin | | | | |
| at Indiana | | | | |
| Totals | 15-4-19 | 0.0 | 0.0 | _ |

| Career Totals | | | | | | |
|---------------|-------|-----|-------|------|--|--|
| Year | U-A-T | TFL | Sacks | Misc | | |
| 2016 | 4-0-4 | 0.0 | 0.0 | INT | | |

| Career Totals | | | | | |
|---------------|---------|-----|-------|------|--|
| Year | U-A-T | TFL | Sacks | Misc | |
| 2015 | 2-2-4 | 0.0 | 0.0 | | |
| 2016 | 8-3-11 | 0.0 | 0.0 | PBL | |
| Totals | 10-5-15 | 0.0 | 0.0 | PBL | |

| Career Totals | | | | | |
|---------------|---------|-----|-------|------|--|
| Year | U-A-T | TFL | Sacks | Misc | |
| 2016 | 15-4-19 | 0.0 | 0.0 | - | |

| Career Highs | | | | | |
|------------------|---|----------------------------|--|--|--|
| Total Tackles | 4 | vs. Eastern Kentucky, 2016 | | | |
| Solo Tackles | 4 | vs. Eastern Kentucky, 2016 | | | |
| Tackles for Loss | | - | | | |
| Sacks | | | | | |
| PBUs | | | | | |

| | Career | Highs | |
|------------------|--------|-------|-------|
| Total Tackles | 4 | | Twice |
| Solo Tackles | 3 | | Twice |
| Tackles for Loss | | | |
| Sacks | | | |
| PRIIc | | | |

| Career Highs | | | | |
|------------------|---|----------------------|--|--|
| Total Tackles | 6 | vs. Cincinnati, 2016 | | |
| Solo Tackles | 4 | Multiple Times | | |
| Tackles for Loss | | | | |
| Sacks | | | | |
| PBUs | | | | |





#36
Danny
Ezechukwu

Junior
Linebacker



#42
Andy
Garcia
5th-Year
Linebacker



#45
Austin
Larkin
Junior
Defensive End

2016 GAME-BY-GAME STATS

2016 GAME-BY-GAME STATS

| 2016 | GAME | DVC | A B // E | CTATC |
|------|------|-----|----------|-------|
| | | | | |

| Opponent | U-A-T | TFL | Sacks | Misc. |
|------------------|---------|-----|-------|-------|
| Eastern Kentucky | 3-6-9 | 0.0 | 0.0 | - |
| Cincinnati | 4-1-5 | 0.0 | 0.0 | - |
| Nevada | 4-0-4 | 0.0 | 0.0 | - |
| at Maryland | 3-1-4 | 0.0 | 0.0 | - |
| at Illinois | | | | |
| lowa | | | | |
| at Nebraska | | | | |
| Penn State | | | | |
| at Minnesota | | | | |
| Northwestern | | | | |
| Wisconsin | | | | |
| at Indiana | | | | |
| Totals | 14-8-22 | 0.0 | 0.0 | - |
| | | | | |

| Opponent | U-A-T | TFL | Sacks | Misc. |
|--|-------|-----|-------|-------|
| Eastern Kentucky | 0-0-0 | 0.0 | 0.0 | - |
| Cincinnati | 1-0-1 | 1.0 | 1.0 | - |
| Nevada | 0-0-0 | 0.0 | 0.0 | - |
| at Maryland at Illinois lowa at Nebraska Penn State at Minnesota Northwestern Wisconsin | 0-0-0 | 0.0 | 0.0 | - |
| <u>at Indiana</u> | | | | |
| Totals | 1-0-1 | 1.0 | 1.0 | - |

| Opponent | U-A-T | TFL | Sacks | Misc. |
|------------------|-----------|-----|-------|-------|
| Eastern Kentucky | Injured - | DNP | | |
| Cincinnati | Injured - | DNP | | |
| Nevada | 1-0-1 | 1.0 | 1.0 | - |
| at Maryland | 0-0-0 | 0.0 | 0.0 | - |
| at Illinois | | | | |
| lowa | | | | |
| at Nebraska | | | | |
| Penn State | | | | |
| at Minnesota | | | | |
| Northwestern | | | | |
| Wisconsin | | | | |
| at Indiana | | | | |
| Totals | 1-0-1 | 1.0 | 1.0 | - |

| Career lotals | | | | | |
|---------------|-----------|-----|-------|------------------------|--|
| Year | U-A-T | TFL | Sacks | . Misc | |
| 2014 | 27-16-43 | 3.0 | 1.5 | PBU, INT, FF | |
| 2015 | 40-39-79 | 2.0 | 1.0 | FR, TD, FF, 2 PBU, INT | |
| 2016 | 14-8-22 | 0.0 | 0.0 | - | |
| Totals | 81-63-144 | 5.0 | 2.5 | 3 PBU, 2 INT, 2 FF, | |
| | | | | FR, TD | |

| Career Totals | | | | |
|---------------|----------|-----|-------|--------------------|
| Year | U-A-T | TFL | Sacks | Misc |
| 2013 | 11-3-14 | 0.0 | 0.0 | INT |
| 2014 | 1-5-6 | 0.0 | 0.0 | FF |
| 2015 | 34-29-63 | 4.0 | 1.0 | FR, 3 PBU |
| 2016 | 1-0-1 | 1.0 | 1.0 | - |
| Totals | 47-37-84 | 5.0 | 2.0 | INT, FR, FF, 3 PBU |

| Career lotals | | | | | |
|---------------|-------|-----|-------|------|--|
| Year | U-A-T | TFL | Sacks | Misc | |
| 2016 | 1-0-1 | 1.0 | 1.0 | _ | |

| Career Highs | | | |
|------------------|-----|---------------------|--|
| Total Tackles | 12 | at Nebraska, 2014 | |
| Solo Tackles | 8 | vs. Minnesota, 2015 | |
| Tackles for Loss | 1.5 | at Minnesota, 2014 | |
| Sacks | 1.0 | vs. Minnesota, 2015 | |
| PBUs | 1 | Twice | |

| Career Highs | | | |
|------------------|-----|-------------------------|--|
| Total Tackles | 11 | at Michigan State, 2015 | |
| Solo Tackles | 8 | vs. Nebraska, 2015 | |
| Tackles for Loss | 2.0 | vs. Illinois, 2015 | |
| Sacks | 1.0 | Twice | |
| PBUs | 1 | Multiple Times | |

| | Career H | ighs |
|-------------------|----------|------------------|
| Total Tackles | 1 | vs. Nevada, 2016 |
| Solo Tackles | 1 | vs. Nevada, 2016 |
| Tackles for Loss. | 1.0 | vs. Nevada, 2016 |
| Sacks | 1.0 | vs. Nevada, 2016 |
| PBUs | | |





#54
Jake
Replogle
Senior
Defensive Tackle



#66
Alex
Criddle
Freshman
Defensive Tackle



#95
Evan
Panfil
Senior
Defensive End

2016 GAME-BY-GAME STATS

| Opponent | U-A-T | TFL | Sacks | Misc. |
|------------------|---------|-----|-------|-------|
| Eastern Kentucky | 6-2-8 | 0.0 | 0.0 | - |
| Cincinnati | 3-3-6 | 1.0 | 0.0 | - |
| Nevada | 2-2-4 | 1.0 | 0.5 | - |
| at Maryland | 6-1-7 | 1.0 | 1.0 | FR |
| at Illinois | | | | |
| lowa | | | | |
| at Nebraska | | | | |
| Penn State | | | | |
| at Minnesota | | | | |
| Northwestern | | | | |
| Wisconsin | | | | |
| at Indiana | | | | |
| Totals | 17-8-25 | 3.0 | 1.5 | FR |

2016 GAME-BY-GAME STATS

| Opponent | U-A-T | TFL | Sacks | Misc |
|------------------|-------|-----|-------|------|
| Eastern Kentucky | 0-1-1 | 0.0 | 0.0 | - |
| Cincinnati | 0-0-0 | 0.0 | 0.0 | - |
| Nevada | 0-0-0 | 0.0 | 0.0 | - |
| at Maryland | 0-0-0 | 0.0 | 0.0 | - |
| at Illinois | | | | |
| lowa | | | | |
| at Nebraska | | | | |
| Penn State | | | | |
| at Minnesota | | | | |
| Northwestern | | | | |
| Wisconsin | | | | |
| at Indiana | | | | |
| Totals | 0-1-1 | 0.0 | 0.0 | - |
| | | | | |

2016 GAME-BY-GAME STATS

| Opponent | U-A-T | TFL | Sacks | Misc |
|------------------|--------|-----|-------|------|
| Eastern Kentucky | 0-3-3 | 0.5 | 0.0 | |
| Cincinnati | 1-1-2 | 0.0 | 0.0 | |
| Nevada | 5-0-5 | 4.0 | 2.0 | |
| at Maryland | 0-0-0 | 0.0 | 0.0 | |
| at Illinois | | | | |
| lowa | | | | |
| at Nebraska | | | | |
| Penn State | | | | |
| at Minnesota | | | | |
| Northwestern | | | | |
| Wisconsin | | | | |
| at Indiana | | | | |
| Totals | 6-4-10 | 4.5 | 2.0 | |

| Career lotals | | | | |
|---------------|-----------|------|-------|-----------|
| Year | U-A-T | TFL | Sacks | Misc |
| 2013 | 11-2-13 | 1.0 | 0.0 | - |
| 2014 | 27-13-40 | 10.5 | 3.0 | PBU |
| 2015 | 34-26-60 | 14.0 | 2.0 | 2 PBU, FF |
| 2016 | 17-8-25 | 3.0 | 1.5 | _ |
| Totals | 81-46-127 | 28.5 | 6.5 | 3 PBU, FF |

C---- T-4-1-

| Career Totals | | | | |
|---------------|-------|-----|-------|------|
| Year | U-A-T | TFL | Sacks | Misc |
| 2016 | 0-1-1 | 0.0 | 0.0 | - |
| | | | | |

| Career Totals | | | | |
|---------------|----------|------|-------|------|
| Year | U-A-T | TFL | Sacks | Misc |
| 2013 | 5-0-5 | 1.0 | 0.0 | - |
| 2014 | 5-4-9 | 1.0 | 0.0 | - |
| 2015 | 15-15-30 | 6.5 | 4.0 | FF |
| 2016 | 6-4-10 | 4.5 | 2.0 | _ |
| Totals | 31-23-54 | 13.0 | 6.0 | FF |
| | | | | |

| Career Highs | | | |
|------------------|------|----------------------------|--|
| Total Tackles | 11 | vs. Indiana, 2015 | |
| Solo Tackles | 6 | vs. Eastern Kentucky, 2016 | |
| Tackles for Loss | 3.0. | at lowa, 2015 | |
| Sacks | 2.0. | at lowa, 2015 | |
| PBUs | 1 | Multiple Times | |

| Career Highs | | | |
|------------------|----------------------------|--|--|
| Total Tackles 1. | vs. Eastern Kentucky, 2016 | | |
| Solo Tackles | ······ | | |
| Tackles for Loss | | | |
| Sacks | | | |
| PBUs | | | |

| | Career Highs | 5 |
|------------------|--------------|------------------|
| Total Tackles | 5 | Twice |
| Solo Tackles | 5 | vs. Nevada, 2016 |
| Tackles for Loss | 4.0 | vs. Nevada, 2016 |
| Sacks | 2.0 | vs. Nevada, 2016 |
| PBUs | | |
| | | |



2016 Numerical Roster

| No. | Name | Cl. | Pos. | Ht. | Wt. | Hometown (High School/Previous College) |
|----------|---------------------------------|--------------|----------|------------|------------|--|
| 1 | ** D.J. Knox | Jr. | RB | 5-7 | 206 | Fairburn, Ga. (Creekside) |
| 1 | * Brandon Roberts | So. | NB-S | 5-11 | 198 | Naylor, Ga. (Lowndes) |
| 2 | ** Da'Wan Hunte | Jr. | СВ | 5-9 | 188 | Miami, Fla. (Miami Central) |
| 2 | Elijah Sindelar | R-Fr. | QB | 6-4 | 226 | Princeton, Ky. (Caldwell County) |
| 3 | *** Leroy Clark | Sr. | S | 5-10 | 197 | Miami, Fla. (Archbishop Carroll) |
| 3 | ** Bilal Marshall | 5th | WR | 6-2 | 201 | Miami, Fla. (Dade Christian) |
| 4 | ** Ja'Whaun Bentley | Jr. | LB | 6-2 | 250 | Glenarden, Md. (DeMatha Catholic) |
| 5 | ** Austin Logan | Sr. | S | 6-0 | 200 | Tallahassee, Fla. (Florida) |
| 5 | * Domonique Young | Sr. | WR | 6-3 | 215 | Los Angeles, Calif. (Cerritos College) |
| 6 | ** Myles Norwood | Jr. | СВ | 6-0 | 174 | Arlington, Texas (Grace Prep) |
| 7 | *** Robert Gregory | 5th | S | 6-1 | 225 | Chicago, III. (Simeon) |
| 7 | *** DeAngelo Yancey | Sr. | WR | 6-2 | 205 | Atlanta, Ga. (Mays) |
| 8 | Kamal Hardy | Jr. | СВ | 6-0 | 190 | Pembroke Pines, Fla. (Monroe College) |
| 8 | * Markell Jones | So. | RB | 5-11 | 210 | Columbus, Ind. (Columbus East) |
| 9 | Malik Kimbrough | Jr. | RB | 6-0 | 172 | San Jacinto, Calif. (Southwestern JC) |
| 9 | Lorenzo Neal | Fr. | DT | 6-2 | 345 | Houston, Texas (Saint Thomas) |
| 10 | Mike Little | R-Fr. | СВ | 6-0 | 175 | Newhall, Calif. (Notre Dame) |
| 10 | ** Gregory Phillips | Jr. | WR | 6-0 | 201 | Lithonia, Ga. (Arabia Mountain) |
| 11 | * David Blough | So. | QB | 6-1 | 200 | Carrollton, Texas (Creekview) |
| 11 | * Antoine Miles | Jr. | DE | 6-3 | 248 | Canton, Ohio (McKinely) |
| 12 | Jared Sparks | Fr. | QB | 6-1 | 200 | Geismar, La. (Dutchtown) |
| 13 | ** Gelen Robinson | Jr. | DE | 6-1 | 275 | Schererville, Ind. (Lake Central) |
| 13 | Terrance Landers | Fr. | WR | 6-4 6-1 | 200 | Dayton, Ohio (Paul L. Dunbar) |
| 14 14 | Danny Carrollo Tim Faison | Fr. R-Fr. | QB DE | 6-2 | 210 211 | Lake Forest, III. (Lake Forest) Tallahassee, Fla. (Amos P. Godby) |
| 15 | Andy Chelf | R-Fr. | S | 6-0 | 195 | Southlake, Texas (Southlake Carroll) |
| 16 | ** Garrett Hudson | Jr. | LB | 6-2 | 245 | Tallahassee, Fla. (North Florida Christian) |
| 17 | Fred Brown | R-Fr. | DT | 6-1 | 272 | Boutte, La. (Hahnville) |
| 17 | David Day | R-Fr. | СВ | 5-9 | 182 | Indianapolis, Ind. (North Central) |
| 18 | *** Cameron Posey | 5th | WR | 6-1 | 192 | Boca Raton, Fla. (American Heritage) |
| 18 | * Eddy Wilson | So. | DT | 6-4 | 300 | Pontiac, Mich. (West Bloomfield) |
| 19 | Aaron Banks | So. | QB | 6-4 | 210 | Indianapolis, Ind. (Brebeuf) |
| 19 | ** Dezwan Polk-Campbell | Jr. | LB | 6-3 | 220 | Columbus, Ohio (Whetstone) |
| 20 | Benaiah Franklin | Fr. | WR | 6-1 | 205 | Marietta, Ga. (Wheeler) |
| 20 | * David Rose | R-Fr. | СВ | 6-0 | 180 | Temple Hills, Md. (Potomac) |
| 21 | * Markus Bailey | R-Fr. | LB | 6-1 | 235 | Columbus, Ohio (Hilliard Davidson) |
| 21 | * Anthony Mahoungou | Jr. | WR | 6-3 | 210 | Paris, France (West Hills College) |
| 22 | Sawyer Dawson | R-Fr. | LB | 6-1 | 235 | Lakeland, Fla. (Plant City) |
| 22 | Jack Wegher | Fr. | RB | 5-9 | 205 | Sioux City, S.D. (IMG Academy) |
| 23 | ** Keyante Green | Jr. | RB | 5-9 | 225 | McDonough, Ga. (Eagle's Landing Christian) |
| 23 | Josh Hayes | Fr. | СВ | 6-0 | 181 | Indianapolis, Ind. (Pike) |
| 24 | * Tim Cason | So. | CB | 5-11 | 195 | Clarkston, Mich. (Clarkston) |
| 25 | Antonio Blackmon | So. | СВ | 6-0 | 191 | Fort Wayne, Ind. (Bishop Dwenger) |
| 25 | Tario Fuller | R-Fr. | RB | 6-0 | 192 | Sugar Hill, Ga. (Lanier) |
| 26 | C.J. Parker | Fr. | S | 6-2 | 205 | Menifee, Calif. (Mount San Jacinto College) |
| 27 | Navon Mosley | Fr. | S | 6-0 | 181 | West Bloomfield, Mich. (West Bloomfield) |
| 28 | Brandon Shuman | Fr. | СВ | 5-11 | 162 | Miami, Fla. (Gulliver Prep) |
| 28 | ** David Yancey | Jr. | RB | 5-10 | 220 | Schererville, Ind. (Lake Central) Carmel, Ind. (Carmel) |
| 29 31 | *** Jimmy Herman * Joe Schopper | 5th So. | LB P | 6-4 6-0 | 230 196 | Indianapolis, Ind. (Cathedral) |
| 32 | ** Evan Pulliam | 50. 5th | LB | 6-2 | 225 | Indianapolis, Ind. (Cathedral) |
| 33 | Jackson Anthrop | Fr. | WR | 5-11 | 180 | West Lafayette, Ind. (Central Catholic) |
| 33 | Simeon Smiley | Fr. | CB | 6-0 | 197 | Pensacola, Fla, (Pensacola Catholic) |
| 35 | Wes Cook | Jr. | S | 5-10 | 197 | Westminster, Md. (East Carolina) |
| 36 | ** Danny Ezechukwu | Jr. | LB | 6-2 | 240 | Lithonia, Ga. (Arabia Mountain) |
| 36 | Richie Worship | R-Fr. | RB | 6-1 | 245 | Cleveland, Ohio (Valley Forge) |
| 37 | Brian Lankford-Johnson | Fr. | RB | 6-0 | 195 | St. Paul, Minn. (Palm Bay (Fla.)) |
| 38 | Brennan Thieneman | Fr. | S | 6-1 | 190 | Noblesville, Ind. (Guerin Catholic) |
| 40 | Ronnie Hill | R-Fr. | S | 6-0 | 185 | Indianapolis, Ind. (Cathedral) |
| 41 | Jacob Thieneman | So. | S | 6-0 | 205 | Noblesville, Ind. (Guerin Catholic) |
| 42 | *** Andy James Garcia | 5th | LB | 6-0 | 223 | Miami, Fla. (Hialeah) |
| 43 | Myles Homan | R-Fr. | K | 6-1 | 220 | Cincinnati, Ohio (St. Xavier) |
| 44 | Anthony Watts | Fr. | DT | 6-4 | 294 | Houston, Texas (Jack Yates) |
| | | | | | | |

| No. | Name | CI. | Pos. | Ht. | Wt. | Hometown (High School/Previous College) | | | |
|--------------------|---------------------------|-----------------------------------|------|------|-----|--|--|--|--|
| 45 | Lane Beeler | So. | RB | 5-10 | 226 | Westpoint, Ind. (McCutcheon) | | | |
| 45 | Austin Larkin | Jr. | DE | 6-3 | 259 | University City, Mo. (City College of San Francisco) | | | |
| 46 | * Race Johnson | Jr. | СВ | 5-11 | 189 | Carmel, Ind. (Carmel) | | | |
| 47 | * Shayne Henley | Sr. | DE | 6-3 | 250 | Simi Valley, Calif. (Moorpark College) | | | |
| 48 | Ryan Sadkowski | So. | LS | 5-11 | 260 | Glen Ellyn, Ill. (Glenbard South) | | | |
| 48 | Rob Simmons | Jr. | DE | 6-6 | 215 | Philadelphia, Pa. (Valley Forge Military Academy) | | | |
| 49 | Mike Zeigler | So. | DE | 6-4 | 253 | Springfield, III (Southern Illinois) | | | |
| 50 | Keiwan Jones | So. | DT | 6-2 | 267 | Ocala, Fla. (Dunnellon) | | | |
| 50 | Bearooz Yacoobi | So. | OL | 6-5 | 293 | Dearborn, Mich. (Dearborn) | | | |
| 51 | Bryce Brown | Fr. | OL | 6-1 | 268 | Evansville, Ind. (Evansville North) | | | |
| 52 | Tanner Hawthorne | Fr. | OT | 6-6 | 275 | Glendale, Ariz. (Centennial) | | | |
| 53 | * Kirk Barron | So. | C-G | 6-2 | 300 | Mishawaka, Ind. (Marian) | | | |
| 54 | *** Jake Replogle | Jr. | DT | 6-5 | 289 | Centerville, Ohio (Centerville) | | | |
| 55 | * Ryan DeBusk | 5th | RE | 6-1 | 274 | Atascadero, Calif. (Atascadero) | | | |
| 55 | Michael Mendez | R-Fr. | OL | 6-4 | 305 | Los Fresnos, Texas (Los Fresnos) | | | |
| 56 | Wyatt Cook | R-Fr. | DE | 6-2 | 240 | Westminster, Md. (McDonogh School) | | | |
| 57 | Semisi Fakasiieki | Fr. | LB | 6-3 | 250 | Compton, Calif. (Dominguez) | | | |
| 58 | Emilio Appolloni | Fr. | OT | 6-9 | 280 | Martins Ferry, Ohio (Martins Farry) | | | |
| 59 | Langston Newton | 5th | DT | 6-3 | 278 | Indianapolis, Ind. (Kentucky) | | | |
| 60 | Eric Swingler | So. | OL | 6-5 | 305 | Munster, Ind. (Munster) | | | |
| 64 | * Johnny Daniels | Jr. | OL | 6-3 | 301 | Chicago, III. (Foreman) | | | |
| 65 | * Ben Makowski | So. | LS | 6-2 | 252 | Osceola, Ind. (Penn) | | | |
| 66 | ** Cameron Cermin | 5th | OT | 6-5 | 323 | College Station, Texas (A&M Consolidated) | | | |
| 66 | Alex Criddle | Fr. | DT | 6-4 | 309 | Broken Arrow, Okla. (Thomas Edison Academy) | | | |
| 68 | Peyton Truitt | R-Fr. | OL | 6-5 | 296 | West Lafayette, Ind. (West Lafayette) | | | |
| 70 | *** Jordan Roos | 5th | OG | 6-4 | 301 | Celina, Texas (Celina) | | | |
| 71 | Sam Loebig | Fr. | OL | 6-3 | 290 | Bethesda, Md. (Bethesda-Chevy Chase) | | | |
| 72 | *** Jason King | 5th | OG | 6-4 | 310 | Little Rock, Ark. (Pulaski Academy) | | | |
| 73 | Ryan Flaherty | Fr. | OL | 6-5 | 300 | New Carlisle, Ind. (New Prairie) | | | |
| 74 | * Martesse Patterson | So. | OL | 6-3 | 340 | Columbus, Ohio (Marion-Franklin) | | | |
| 75 | Jalen Neal | Jr. | OT | 6-8 | 315 | Tempe, Ariz. (Scottsdale Community College) | | | |
| 77 - | Eric Ferguson | Fr. | OL | 6-2 | 290 | Noblesville, Ind. (Noblesville) | | | |
| 78 | Grant Hermanns | Fr. | OL | 6-7 | 272 | Albuquerque, N.M. (Rio Rancho) | | | |
| 79 | Matt McCann | R-Fr. | OL | 6-6 | 314 | Fishers, Ind. (Bishop Chatard) | | | |
| 80 | * Jarrett Burgess | So. | WR | 6-2 | 218 | Miami, Fla. (Florida Christian) | | | |
| 82 | Wade Buckman | Fr. | TE | 6-6 | 210 | Holland, Mich. (Holland) | | | |
| 83 | Malcolm Dotson | R-Fr. | WR | 6-2 | 200 | Indianapolis, Ind. (Cathedral) | | | |
| 84 | Jess Trussell | R-Fr. | TE | 6-6 | 240 | Arlington, Texas (James Martin) | | | |
| 85 | J.D. Dellinger | Fr. | K | 6-2 | 190 | Charlotte, N.C. (Charlotte County Day) | | | |
| 88 | * Cole Herdman | So. | TE | 6-4 | 251 | Leesburg, Va. (Flint Hill) | | | |
| 89 | Brycen Hopkins | R-Fr. | TE | 6-5 | 239 | Nashville, Tenn. (Ensworth) | | | |
| 90 | Will Colmery | So. | DT | 6-5 | 288 | Western Springs, III. (Nazareth Academy) | | | |
| 91 | Chazmyn Turner | R-Fr. | DE | 6-5 | 237 | Mooresville, N.C. (Mooresville) | | | |
| 95 | *** Evan Panfil | Sr. | DE | 6-5 | 270 | New Lenox, III. (Lincoln Way Central) | | | |
| 96 | Jake Herr | R-Fr. | P | 6-5 | 220 | Carmel, Ind. (Carmel) | | | |
| 97 | Nelson Arent | Fr. | LS | 6-2 | 220 | Nashville, Tenn. (Hillwood) | | | |
| | * denotes letters earned. | Cl. denotes athletic eligibility. | | | | | | | |

Head Coach: Darrell Hazell

Assistant Coaches: Ross Els (Defensive Coordinator/Safeties), Terry Malone (Offensive Coordinator/Tight Ends), Marcus Freeman (Co-Defensive Coordinator/Linebackers), Darrell Funk (Offensive Line), Taver Johnson (Defensive Backs), Tim Lester (Quarterbacks), Randy Melvin (Defensive Line), Gerad Parker (Wide Receivers), DeAndre Smith (Running Backs)

Offensive Graduate Assistant Coaches: JMichael Jonard, Justin Sinz / Defensive Graduate Assistants: Joe Montag, Sean Robinson

Director of Football Operations: Andrew Warsaw **Director of Player Personnel**: Mike Waugh