

FOOTBALL



# OCUS PURDUE ATHLETICS COMMUNICATIONS IGHT IGHT

## **GAME EIGHT**

## Purdue vs. Penn State

Saturday, Oct. 29, 2016, Noon ET Ross-Ade Stadium (57,236) West Lafayette, Ind.

## THE BROADCASTS

TV: ABC/ESPN2 Beth Mowins, Play-by-Play Anthony Becht, Analyst Rocky Boiman, Sideline

RADIO: Purdue Sports Network Tim Newton, Play-by-Play Pete Quinn, Analyst Kelly Kitchel, Sideline Rob Blackman, Producer Scott Fenstermaker, Engineer

SIRIUS: Channel 134 / XM: Channel 196 Tuneln.com

## SCHEDULE/RESULTS

Date	Opponent	TV	Result
Sept. 3	Eastern Kentucky	ESPNews	W 45-24
Sept. 10	Cincinnati	BTN	L 20-38
Sept. 24	Nevada	<b>ESPNews</b>	W 24-14
0ct. 1	at Maryland	BTN	L 7-50
Oct. 8	at Illinois	btn w	34-31 (OT)
Oct. 15	lowa	ESPN2	L 35-49
Oct. 22	at No. 8 Nebraska	ABC/ESPN2	L14-27
Oct. 29	No. 24 Penn State	ABC/ESPN2	Noon
Nov. 5	at Minnesota	BTN	3:30
Nov. 12	Northwestern	TBA	TBA
Nov. 19	Wisconsin	TBA	TBA
Nov. 26	at Indiana	TBA	TBA

## **KEY NUMBER**



Lorenzo Neal is the first freshman at Purdue since 2000 with 3.0 tackles for loss in a game. He had 3.0, including a sack, at Nebraska.

## ATHLETICS COMMUNICATIONS

Assoc. Director, Football Matt Rector
Rector@Purdue.edu
Assoc. Director, Secondary FB. Matt Staudt
mstaudt@Purdue.edu
WebsitePurdueSports.com
Facebook Facebook.com/PurdueFootball
Twitter@BoilerFootball
Instagram@BoilerFootball

## Purdue welcomes ranked Penn State team to Ross-Ade

First home game for Parker as interim head coach.

### **»GAME THEMES**

- Saturday is Purdue's first home game under interim head coach Gerad Parker. It is his second game leading the Boilermakers.
- Parker was named interim head coach Oct. 16 after Darrell Hazell was relieved of his duties.
- Purdue and Penn State meet for the 18th time in series history.
- The Boilermakers look for their first win in the series since 2004.
- Saturday is Boilermaker Kids Club Game 1.
- The Boilermakers are coming off a 27-14 loss at No. 8 Nebraska.
- Purdue is looking for its first win over a ranked team since knocking off No. 23 Illinois in 2011.
- The Boilermaker defense had its best showing in conference play, allowing 27 points to the then-No. 8 Cornhuskers.
- David Blough threw for 309 yards against the Huskers, 58 more than any other team has against them.

## **»SERIES HISTORY**

- Series record: Penn State leads 13-3-1 (First meeting: 1951 / Last meeting: 2013)
- Purdue points: 296
- Penn State points: 423
- Series record in West Lafayette: Penn State leads 6-2
- In Ross-Ade Stadium: Penn State leads 6-2
- Series record in University Park: Penn State leads 7-1-1
- In Beaver Stadium: Penn State leads 7-1
- Games decided by 3 points or less: Penn State leads 2-0-1
- Games decided by 7 points or less: Penn State leads 5-1-1
- Longest Purdue win streak: 2 (2003-2004)
- Longest Penn State win streak: 7 (2005pres.)
- Current streak: Penn State 7
- Largest Purdue victory: 28-0 in 1951

## **TEAM COMPARISON**



<b>Record</b>	Record 5-2, 3-1
Conference Big Ten	ConfBig Ten
Pts/Gm25.6	
<b>Opp Pts/Gm</b> 33.3	Opp Pts/Gm27.4
Rush Yds/Gm120.3	
Pass Yds/Gm306.0	Pass Yds/Gm227.1
Total Def/Gm441.0	Total Def/Gm386.0
Ret. Starters O/D19	Ret. Starters O/D17
Last: at Nebraska L 14-27	Last: Ohio State, W 24-21

## **TEAM STAT LEADERS**

PASSING

PASSING #11 David Blough 173-308, 2065 yards, 14 TD, 11 INT

RUSHING

111-200, 1590 yards, 9 TD, 3 INT RUSHING #26 Saquon Barkley

#9 Trace McSorley

**#8 Markell Jones** 92-408, 2 TD, 4.4 AVG

RECEIVING #7 DeAngelo Yancey 28-491, 5 TD, 17.5 YPC

**RECEIVING** #88 Mike Gesicki 27-323, 2 TD, 12.0 YPC

129-681, 8 TD, 5.3 AVG

DEFENSEDEFENSE#21 Markus Bailey#2 Marcus Allen49 tkls, 27 solo, 2 PBU, INT63 tkls, 4.0 TFL, 1 FF, 1 FR

## THE SERIES

Purdue is 3-13-1 all-time against Penn State. The Boilermakers' last win in the series was a 20-13 home victory in 2004. The teams have not played since 2013.

## **POSTGAME MEDIA INFO**

The Purdue locker room will remain closed following all football games. Media should request players through Matt Rector of the Purdue Athletics Communications staff during the fourth quarter.

Purdue interim head coach Gerad Parker and four selected players will be available in the media room located across the street in Mackey Arena. Assistant coaches will not be available.



## **GAME NOTES - vs. PENN STATE**

MEDIA AVAILABILITY						
<u>Monday</u>	<u>Tuesday</u>	<u>Wednesday</u>	<u>Thursday</u>	<u>Saturday</u>	<u>Sunday</u>	<u>Monday</u>
No availability	Noon - 12:45 ET Gerad Parker press conference and teleconference in All-American Dining Room* 1:20 ET Coach Parker on B1G Conference Call After Practice Four requested players *Out-of-town media request teleconference number from Matt Rector	After Practice Coach Parker and four requested players	No availability – Coach Parker on "Purdue Football Show" at 6 p.m. at Stacked Pickle <b>Friday</b> No availability	GAME DAY Noon ET Purdue vs. Penn State Postgame Coach Parker and four requested play- ers in the interview room	No availability	No availability

## **GERAD PARKER FILE**



Gerad Parker was elevated to interim head coach Oct. 16, 2016, taking over for Darrell Hazell, who was relieved of his duties. Parker is in his fourth

season at Purdue. He was hired Feb. 11, 2013, and spent his first two seasons as tight ends coach before becoming wide receivers coach in 2015. He also has served as recruiting coordinator.

Parker is the second-youngest head coach in college football this season.

In Parker's first season as wide receivers coach, junior DeAngelo Yancey regained the form he displayed as a true freshman. After totaling merely 12 catches as a sophomore, Yancey bounced back with 48 receptions for a team-high 700 yards and five touchdowns. Senior Danny Anthrop led all Boilermakers with 57 receptions in 2015, the most by a Purdue player since Antavian Edison had 58 catches in 2012.

Parker previously worked at Marshall, joining the Thundering Herd coaching staff in the spring of 2011 and spending two years as wide receivers coach. In 2012, Marshall led all Football Bowl Subdivision teams in passing offense with an average of 365.1 yards per game. Wide receiver Tommy Shuler led all FBS players with 9.2 receptions per game and ranked 18th nationally with 94.8 yards per game average. In a Sept. 29 game against Purdue in West Lafayette, Shuler set an opponent record vs. the Boilermakers with 19 receptions for 200 yards.

Prior to Marshall, Parker spent three seasons at UT-Martin as the Skyhawks' passing game coordinator, recruiting coordinator, wide receivers and running backs coach. He began his collegiate coaching career as a graduate assistant at Kentucky, his alma mater.

A four-year letterwinner for the Wildcats, Parker twice was named to the Southeastern Conference Scholar Athlete Honor Roll (2002 and 2003), was selected the Most Inspirational Player by his teammates (2004) and was the UK Football Scholar Athlete of the Year (2004).

Parker (born Jan. 4, 1981) earned his bachelor's degree in business management in 2003 and his master's in education in 2005, both from Kentucky. He and his wife, Kandi, have three daughters: Kolbi, Gwyneth and Rosalyn. Rosalyn was born Sept. 7, 2016, three days before the Boilermakers hosted Cincinnati.

"We have a lot of football still ahead of us this season, and it's important that our primary focus be on providing our team with the best possible preparation and opportunity for success. I appreciate Gerad taking over on an interim basis and look forward to his leadership and the continued commitment and efforts of our entire football coaching staff."

- Athletics Director Mike Bobinski

*"I have an obligation to Mike* (Bobinski), Purdue University, the guys in the locker room and our coaching staff to make sure we put our best foot forward over the last six games to do something for our seniors and the guys in this program can be proud of." - Gerad Parker

- Largest Penn State victory: 42-17 in 1997; 34-9 in 2012
- Last Purdue home victory: 2003
- Last Purdue road victory: 2004
- Last Penn State home victory: 2013
- Last Penn State road victory: 2012

### »GAME SEVEN REWIND

- Purdue lost at No. 8 Nebraska 27-14.
- The Boilermakers had a rough start, turning the ball over on their first offensive snap via a trick play.
- Nebraska scored on the next play to take a 7-0 lead.
- Purdue bounced back and went nine plays, 75 yards in 4:24, capped by a 1-yard touchdown pass from David Blough to DeAngelo Yancey to tie the score.
- After Nebraska took a 10-7 lead, Purdue was pinned at its own 2-yard line early in the second quarter.
- The Boilermakers went four plays, 98 yards in 2:01, capped by an 88-yard touchdown strike from Blough to Yancey to give Purdue the 14-10 lead going into the half.
- The second half was all Nebraska, scoring the half's only 17 points.
- Blough finished the day 25-43 passing for 309 yards and two touchdowns, with one interception.
- It was his second straight game with 300 passing yards and his fourth of the season.
- Yancey finished with four catches for 100 yards and two touchdowns.
- Cole Herdman finished with five catches, tied for the team high, for 39 yards.
- Bilal Marshall finished with a careerhigh 84 receiving yards and tied his career high with five catches.
- Jimmy Herman came up with his first career interception.
- Lorenzo Neal had his first career sack





## GAME NOTES - vs. PENN STATE

## PURDUE FOOTBALL QUICK FACTS

Location
First Season1887All-Time Record601-549-48All-Time Big Ten Record323-385-32First Team All-Americans45 players, 51 timesFirst Team All-Big Ten132 players, 171 timesBowl Appearances17Bowl Wins9
Interim Head Coach Gerad Parker Alma MaterKentucky, 2003 Career Record (Years)0-1 (First) Purdue Record (Years)0-1 (First)
2015 Record2-10 2015 Big Ten Record/Finish1-7/Seventh (West) 2015 Bowl GameNone 2015 Bowl ResultN/A

### **BIG TEN STANDINGS**

	WEST	
School	Big Ten	Overall
Nebraska	4-0	7-0
Northwestern	3-1	4-3
lowa	3-2	5-3
Minnesota	2-2	5-2
Wisconsin	2-2	5-2
Purdue	1-3	3-4
Illinois	1-3	2-5
	EAST	
School	EAST Big Ten	Overall
<b>School</b> Michigan		Overall 7-0
-	Big Ten	
Michigan	<b>Big Ten</b> 4-0	7-0
Michigan Ohio State	<b>Big Ten</b> 4-0 3-1	7-0 6-1
Michigan Ohio State Penn State	<b>Big Ten</b> 4-0 3-1 3-1	7-0 6-1 5-2
Michigan Ohio State Penn State Maryland	<b>Big Ten</b> 4-0 3-1 3-1 2-2	7-0 6-1 5-2 5-2

### NCAA TEAM RANKINGS

### Purdue vs. Penn State 2016 Stats

Rushing Offense Passing Offense Total Offense Scoring Offense	16 53	93 74 95
Rushing Defense Pass Efficiency Defense Total Defense Scoring Defense	74 99	37 52
Net Punting Punt Returns Kickoff Returns Turnover Margin Time of Possession	72 96 . t-120 .	89 74 t-95

Purdue and Penn State rankings are among the 128 FBS teams.

and tied for a team-high 3.0 tackles for loss.

- Evan Panfil had 3.0 tackles for loss, the second-most of his career.
- Blough's 88-yard touchdown pass to Yancey was the longest play of both of their careers, and Purdue's longest touchdown pass since Curtis Painter hit Selwyn Lymon for an 88-yard score in 2006 at Notre Dame.
- The 98-yard scoring drive was Purdue's longest since 2012 when the Boilermakers went 98 yards for a touchdown against Eastern Michigan. It was the Boilermakers longest inconference drive since going 98 yards for a touchdown at Michigan State in 2008.
- Yancey now has a reception in 13 consecutive games. During that span, he has 59 catches for 773 yards and eight touchdowns averages of 4.5 catches, 59.5 and 0.6 touchdowns per game.
- The Boilermakers were perfect in the red zone for the third game in a row.

### »FIRST(S) AND 10

- Saturday's game is Purdue's first against Penn State since 2013.
- David Blough is looking to become the first quarterback at Purdue to have three straight 300-yard passing games since Curtis Painter in 2007.
- Purdue is trying to knock off a ranked team for the first time since beating No. 23 Illinois in 2011.
- Purdue is looking for its first win over a team ranked No. 24 since the Boilermakers beat No. 24 Oklahoma State 33-20 in the 1997 Alamo Bowl.
- Lorenzo Neal picked up his first career sack at Nebraska.
- Neal is the first Purdue freshman since Shaun Phillips in 2000 to have 3.0 tackles for loss in a game. Phillips had 4.0 at Penn State.
- Jimmy Herman had his first career interception at Nebraska.
- With Penn State entering the game at No. 24 in the country, Gerad Parker's first two games as interim head coach are against ranked teams, after Purdue did not facing a ranked team in its first six games.
- Purdue's 98-yard scoring drive at Nebraska was its first of that distance against a Big Ten foe since the Boilermakers went as long at Michigan State in 2008.
- In the first half against Nebraska, Purdue gave up first downs on just 2 of 6 third-down occasions, its best firsthalf effort of the season.

## WHERE ARE THEY?

### IN THE PRESS BOX





**Ross Els** Defensive Coordinator

Terry Malone Offensive Coordinator

### **ON THE SIDELINES**





Gerad Parker M Interim Head Coach Co-







Darrell Funk Offensive Line



Tim Lester Quarterbacks



John Nussman Wide Receivers



**Randy Melvin** 



DeAndre Smith Running Backs

Note: Graduate Assistants JMichael Jonard, Joe Montag, Sean Robinson and Justin Sinz are in the press box.





## **GAME NOTES - vs. PENN STATE**

4

		QUARTERBACK DAVID BLOUGH	
PURDUE CAREER LISTS		BLOUGH BY THE NUMBERS	»List of Recent Consecutive QB Starts
»Completions		»Career Highs	2016: David Blough 7
8. Rick Trefzger (1993-96)	383	Career-high yards: 458 vs. lowa	2015: David Blough 8*; Austin Appleby 1
9. Mike Phipps (1967-69)	375	Career-high TD passes: 5 vs. Iowa	<b>2014-15:</b> Austin Appleby 10
10. Bob Griese (1964-66)	358	Career-high attps.: 59 vs. lowa	<b>2013-14:</b> Danny Etling 12
11. David Blough (2015-pres.)	342	Career-high comps.: 32 vs. Cincinnati	<b>2013</b> : Rob Henry 5
12. Billy Dicken (1994-97)	308	Career-high rushing TDs: 2 vs. EKU	2012: Caleb TerBush 7; Robert Marve 5, 1
13. Joey Elliott (2006-09)	294	Record: 4-11	2011: Caleb TerBush 13
Robert Marve (2010-12)	294		<b>2010</b> : Robert Marve 4; Rob Henry 4, 2;
15. Brandon Kirsch (2002-05)	292	»Top Passing Games - Yardage	Sean Robinson 1; Justin Siller 1
		458 - vs. Iowa, 10/15/2016	2009: Joey Elliott 12
»Passing Attempts		401 - vs. Cincinnati, 9/10/2016	2008: Justin Siller 3; Curtis Painter 1
8. Mike Phipps (1967-69)	733	340 - vs. Bowling Green, 9/26/2015	2005-08: Curtis Painter 40
9. Rick Trefzger (1993-96)	663	309 - at No. 8 Nebraska, 10/22/2016	*streak snapped vs. Indiana (injury)
10. Bob Griese (1964-66)	627	300 - vs. Nevada, 9/24/2016	
<u>11. David Blough (2015-pres.)</u>	<u>601</u>	287 - at No. 24 Northwestern, 11/14/2015	»Career Starts Since 2005
<u>12. Billy Dicken (1994-97)</u>	570	274 - vs. Nebraska, 10/31/2015	Curtis Painter (2005-08) 41
13. Dale Samuels (1950-52)	<u>516</u>	245 - vs. Eastern Kentucky, 9/3/2016	<u>Caleb TerBush (2011-12)</u> 20
<u>14. Brandon Kirsch (2002-05)</u>	489	220 - at Illinois, 10/8/2016	David Blough (2015-pres.) 15
15. Austin Appleby (2013-15)	485		Joey Elliott (2009) 12
		»Top Passing Games - Touchdowns	Danny Etling (2013-14) 12
»Passing Yards		<u>5 - vs. Iowa, 10/15/2016</u>	Austin Appleby (2014-15) 11
<u>11. Billy Dicken (1994-97)</u>	4,247	<u>4 - vs. Nebraska, 10/31/2015</u>	Rob Henry (2010, 2013) 11
12. David Blough (2015-pres.)	3,639	<u>2 - vs. Bowling Green, 9/26/2015</u>	Robert Marve (2010, 2012) 10
13. Brandon Kirsch (2002-05)	3,532	2 - vs. Cincinnati, 9/10/2016	<u>Justin Siller (2008, 2010)</u> 4 Sean Robinson (2010) 1
14. Joey Elliott (2006-09)	3,326	<b>2</b> - vs. Nevada, 9/24/2016 <b>2</b> - at No. 8 Nebraska, 10/22/2016	Sean Robinson (2010) 1
15. Len Dawson (1954-56)	3,325	<u><b>Z</b> - at NO. 8 NEDIASKA, 10/22/2010</u>	PURDUE SEASON LISTS
		»Top Passing Games - Completions	»Completions
»Touchdown Passes		<b>32</b> - vs. Cincinnati, 9/10/2016	<u>14. Scott Campbell (1982)</u> 218
9. Len Dawson (1954-56)	29	<b>30</b> - vs. lowa, 10/15/2016	<u>15. Eric Hunter (1990)</u> 203
10. Bob Griese (1964-66)	28	<b>29</b> - vs. Bowling Green, 9/28/2015	David Blough (2016) 173
11. Dale Samuels (1950-52)	27	<b>29</b> - vs. Illinois, 11/7/2015	<u>- Bavia Biologii (2010) 175</u>
<u>12. Billy Dicken (1994-97)</u> Caleb TerBush (2009-12)	25 25	<b>28</b> - vs. Nebraska, 10/31/2015	»Passing Attempts
<u>14. Rick Trefzger (1993-96)</u>	23	<b>26</b> - at Northwestern, 11/14/2015	<u>13. Curtis Painter (2008)</u> 379
Joey Elliott (2006-09)	24	<b>25</b> - vs. Eastern Kentucky, 9/3/2016	<u>14. Mark Herrmann (1980)</u> 368
David Blough (2015-pres		<b>25</b> - at Nebraska, 10/22/2016	15. Eric Hunter (1990) 366
17. Bob DeMoss (1945-48)	23		David Blough (2016) 308
Brandon Kirsch (2002-05)	23	»Top Passing Games - Attempts	
		59 - vs. Iowa, 10/15/2016	»Passing Yards
»Total Offense		57 - vs. Cincinnati, 9/10/16	<u>14. Scott Campbell (1982) 2,626</u>
11. Billy Dicken (1994-97)	4,694	49 - vs. Minnesota, 10/10/2015	15. Mike Phipps (1969) 2,527
12. Brandon Kirsch (2002-05)	4,289	47 - vs. Illinois, 11/7/2015	David Blough (2016) 2,065
13. David Blough (2015-pres.)	3,773	45 - at Northwestern, 11/14/2015	
14. Mike Alstott (1992-95)	3,704	43 - vs. Nebraska, 10/31/2015	»Touchdown Passes
15. Mark Vitali (1974-76)	3,550	43 - vs. Eastern Kentucky, 9/3/2016	<u>11. Billy Dicken (1997) 21</u>
		43 - at Nebraska, 10/22/2016	<u>12. Mark Herrmann (1977) 18</u>
»300-Yard Passing Games		41 - at Maryland, 10/1/2016	<u>Scott Campbell (1981) 18</u>
5. Kyle Orton (2001-04)	7	39 - vs. Bowling Green, 9/28/2015	
6. Scott Campbell (1980-83)	6		<u>15. Mark Herrmann (1979)</u> 16
7. Billy Dicken (1994-97)	5	»Opening-Day Starters	David Blough (2016) 14
David Blough (2015-pres.)	5	2016: David Blough, So.	
9. Joey Elliott (2006-09)	3	2015: Austin Appleby, Jr.	»Total Offense
<u>10. Eric Hunter (1989-92)</u>	2	2014: Danny Etling, So.	<u>14. Mike Phipps (1969)</u> 2,745
Rick Trefzger (1993-96)	2	2013: Rob Henry, 5th	15. Scott Campbell (1982) 2,508
Brandon Kirsch (2002-05)	2	2012: Robert Marve, 6th	<u>David Blough (2016) 2,105</u>
		2011: Caleb TerBush, Jr. 2010: Robert Marve, Jr.	»300-Yard Passing Games
»400-Yard Passing Games		2009: Joey Elliott, 5th	<u>1. Jim Everett (1985)</u>
<u>1. Drew Brees (1997-2000)</u>	7		<u>Drew Brees (1999)</u>
2. Curtis Painter (2005-08)	4	2008: Curtis Painter, 5th	<u>3. Curtis Painter (2007)</u>
3. Kyle Orton (2001-04)	3		4. Mark Herrmann (1980) 5
4. Jim Everett (1981-85)	2 2		Billy Dicken (1997) 5
David Blough (2015-pres.)			
			David Blough (2016)

**#BoilerUp** 

David Blough (2016)

## GAME NOTES - vs. PENN STATE

## »Consecutive 300-Yard Passing Games

Consecutive Soo Tara re	Joing Games
<u>1. Jim Everett (1985)</u>	3
Jim Everett (1985)	3
Drew Brees (1998)	3
Drew Brees (1999)	3
Kyle Orton (2004)	3
Curtis Painter (2007)	3
David Blough (2016)	2
David Blough (Current)	2

## MISCELLANEOUS

- Blough became the seventh different quarterback in school history to throw five touchdown passes in a game against lowa.
- It marked the 12th time in program history a quarterback has thrown at least five touchdown passes in a game and is tied for fifth-most in a single game.
- Blough is the first Purdue quarterback with five touchdown passes in a game since Curtis Painter in 2008 against Indiana.
- Blough's 458 passing yards against lowa were the most by a Boilermaker since Danny Etling threw for 485 yards at Indiana in 2013.
- Blough's 458 passing yards are the 10th most in a single game in school history.
- Blough is one of 20 quarterbacks in school history with a 300-yard passing game.
- Blough's first start came last season against Bowling Green. He went 29 for 39 for 340 yards and two touchdowns, while also rushing for 11 yards and a score.
- David Blough was named the starting quarterback Aug. 22 after starting eight games last season.
- Blough, a third-year sophomore, has appeared in 17 games.
- His 56.9 percent completion percentage ranks 12th in school history (min. 300 attempts).
- Blough rushed for two touchdowns in the season opener against Eastern Kentucky, a career high. He added one at Illinois and now has seven career rushing touchdowns.
- Blough threw for at least 300 yards against Cincinnati and Nevada, making him the first Purdue quarterback with back-to-back 300-yard passing games since Joey Elliott in 2009 (367 at Michigan; 373 at Michigan State). He currently has back-to-back 300yard passing games after throwing for 458 yards vs. Iowa and 309 yards at Nebraska.
- Blough picked up his first road win as a starting quarterback at Illinois.
- Blough's 88-yard touchdown pass to

## QUARTERBACK DAVID BLOUGH

DeAngelo Yancey at Nebraska was Purdue's longest pass since Curtis Painter hit Selwyn Lymon for an 88yard touchdown at Notre Dame in 2006.

 In home starts, Blough averages 300 passing yards and 2.3 passing touchdowns, while in road starts (not including lowa last season where he was injured) he averages 198 yards and one touchdown pass per game.

### SEASON NATIONAL RANKINGS

- Blough's 88-yard touchdown pass to DeAngelo Yancey at Nebraska is tied for the sixth-longest pass in the country this season.
- His 59 pass attempts against lowa are tied for the eighth-most in a game this season.
- His five passing touchdowns against lowa are tied for the 10th-most in a game this season.
- Blough ranks 11th in the country with an average of 24.71 completions per game.
- His 57 attempts against Cincinnati rank 13th in the country this season.
- He ranks 17th in the nation with 2,065 passing yards on the season.
- He ranks 19th in the country with an average of 295.0 passing yards per game.
- Blough's 458-yard passing effort against lowa ranks 21st in the country this season.
- He is 23rd in the country in total offense with 300.7 yards per game.
- Blough's 63 plays (four rushes, 59 passes) against lowa are the 27th-most by an individual this season.
- He ranks 30th in the country with 14 passing touchdowns.
- He is 30th in the country in points responsible for per game with 14.9.
- He ranks 32nd in the country in points responsible for with 102 this season.

### SEASON BIG TEN RANKINGS

- Blough leads the Big Ten in passing average per game with 295.0 yards per contest. That is 12.9 yards per game better than anyone else.
- Blough leads the Big Ten in total offense with 2,105 yards this season. That toal is 114 yards better than any other player in the conference this season.
- Blough leads the conference in total yards per game with 300.7. Thats 16.3 yards per game better than anyone else.
- Blough's 88-yard touchdown pass to DeAngelo Yancey at Nebraska is the

longest completion in the Big Ten this season.

- Blough's 59 pass attempts against lowa are tied for the most by a Big Ten quarterback this season.
- Blough's five touchdowns responsible for against Iowa are the second-most by a Big Ten player this season.
- Blough's 452 yards of total offense against lowa are the second-most in a game this season.
- Blough's 63 offensive plays against lowa are the most by a Big Ten player this season.
- Blough's 458 passing yards against lowa are the second-most by a Big Ten quarterback this season.
- Blough's five touchdown passes against lowa are the second-most by a Big Ten quarterback this season.
- Blough's 32 completions against Cincinnati are the second-most by a Big Ten quarterback in a game this season.

### **ADDITIONAL NOTES**

- Blough has two of the Big Ten's three 400-yard passing performances this season.
- Blough has four 300-yard passing games this season, twice as many as any other Big Ten quarterback.
- Blough has four of the Big Ten's 13 300-yard passing games this season.
- In the last two games, Blough's touchdown-to-interception ratio is 7 to 2.
- Against Penn State, Blough is looking to become the first Boilermaker quarterback to throw for 300 yards in three straight games since Curtis Painter in 2007. The feat has only been accomplished six times in school history by four individuals.
- Blough's game at Nebraska was the best road start of his career, completing 25 of 43 passes for 309 yards and two touchdowns. The yards and touchdowns were career bests for road games, while his attempts and completions were both second-best efforts for road games.
- Blough's 309 passing yards at Nebraska are 58 more than any other team has passed for against the Huskers.
- His 458 passing yards against lowa are 192 more than any other team has passed for against the Hawkeyes. Only two other teams have even had a 200yard passing game against lowa.



**»CAREER NUMBERS** 

ending injury.

team in tackles.

Bowling Green.

**»HEALTH** 

vear.

defense.

Simmons.

Farmer.

Academy.

36-14

• Record: 10-5-2

Ja'Whaun Bentley has 147 tackles, 13.0

an interception in his 21-game career.

including 7.5 for loss, through the first

five games last season before a season-

for loss, three fumble recoveries and

Bentley led the team with 49 tackles,

Bentley still finished seventh on the

including nine solo and a half tackle

for loss, and two PBUs last year against

Bentley tore his ACL last season before

Purdue's game against Minnesota. He

missed the final seven games of the

• He returned to fall camp healthy and

ready to anchor the middle of the

When Bentley was healthy last year,

rush yards and 33 points per game,

including games against four bowl

teams and No. 2 Michigan State.

40 points per game.

games with an injury.

**»CONNECTING THE SCHOOLS** 

the Boilermaker defense gave up 193

After his injury, the Boilermakers gave

up an average of 231 rush yards and

Bentley missed the Illinois and Iowa

Purdue junior linebacker Ja'Whaun

Bentley went to DeMatha High School

in Maryland with Penn State redshirt

sophomore running back Mark Allen and freshman defensive end Shane

Purdue redshirt freshman cornerback

School in California with Penn State

redshirt sophomore linebacker Koa

quarterback Tommy Stevens is from

Indianapolis and attended Decatur

Purdue junior defensive end Rob

attended Valley Forge Military

**»ON THIS DATE: OCTOBER 29** 

Simmons is from Philadelphia and

Penn State redshirt freshman

Central High School.

Mike Little attended Notre Dame High

He had a career-high 14 tackles,



## **COUNTDOWN TO KICKOFF**



David Blough ranks 12th in program history in passing yards.



DeAngelo Yancey ranks 11th in program history in receiving yards and touchdown receptions.



Vinny Sutherland and Isaac Jones both had 10-catch games against Penn State. Sutherland's came in 1999, while Jones' was in 1997.



The Boilermakers had nine tackles for loss at Nebraska, their second-highest total this season.



In 1995, Mike Alstott rushed for 149 yards against Penn State, one of his school-record eight straight games with 100 rushing yards.

Blough's 308 pass attempts through the first seven games are the most by a Purdue quarterback in an entire single season since Joey Elliott had 433 in 2009 (seven years ago).

Yancey has seven 100-yard receiving games, which is tied for the sixth-most in school history.



6

Blough leads the Big Ten in five statistical categories, including total yards per game.



Four Boilermakers on the current roster had multiple tackles against Penn State when the teams met three years ago.



Lorenzo Neal's three tackles for loss at Nebraska are the most by a Purdue freshman since 2000.



Purdue has two kickoff returns for touchdowns over the last five meetings against Penn State, including a 100-yarder by Raheem Mostert in 2013.



Jimmy Herman came up with his first career interception last week at Nebraska.



The first time Purdue and Penn State met on the gridiron the Boilermakers gave up zero points (28-0).

## JA'WHAUN BENTLEY

### **»MORE**

- Bentley was voted a captain by his teammates for the second straight year.
- As a sophomore captain a year ago, he was the youngest-ever captain for Darrell Hazell.
- Bentley has started every game that he has been healthy for since coming to Purdue in 2014. Saturday will be his 22nd start.
- Bentley averaged 9.8 tackles per game last year before his injury. That number would have ranked 17th-best in the country last season, had he played enough games for his total to qualify.
- Bentley's 9.8 tackles per game would be tied for eighth among players who returned this season, third among returning players from Power 5 Conferences and second among returning Big Ten players (Rutgers' linebacker Steve Longa averaged 10.6 tackles per game).
- Bentley opened the 2016 season with eight tackles apiece against Eastern Kentucky, which tied for the team high, and Cincinnati.
- Bentley had his first two tackles for loss of the season against Nevada. That was the second-best on the team.
- Bentley returned from injury to play at Nebraska and had four tackles.

football:

- On Oct. 30, 1912, M.H. "Bill" Horr was dismissed as coach for "improper conduct." John "Keckie" Moll assumed control of the team, and the Boilermakers did not lose the rest of the season, winning three and tying one. Among their victories was a 91-0 demolition of Rose Poly on Nov. 17. In that game, halfback Elmer Oliphant set school records with five touchdowns (in the first year they were worth the modern-day six points), 13 extra points and 43 total points. Moll, who was expected to have his contract renewed, had an offer to become head coach at Ohio State, as well. But he died on Christmas morning of 1912 after a short illness stemming from typhoid fever.
- In July of 1937, Noble Kizer was stricken with a kidney disorder. He was granted a leave of absence Aug. 28 and tabbed longtime assistant **Mal Elward** as interim coach. Kizer staged a remarkable recovery but did not coach again and ultimately succumbed to the illness June 13, 1940, at just 40 years of age. Elward, who led the Boilermakers to a 4-3-1 record in



• First Game: 1892 – Won vs. Butler 40-6

Last Game: 2011 – Lost at Michigan

**»INTERIM, ACTING HEAD COACHES** 

Here is a snapshot of previous interim

and acting head coaches with Purdue

## **GAME NOTES - vs. PENN STATE**

## **JAKE REPLOGLE**

### »CAREER NUMBERS

- Jake Replogle has amassed 141 career tackles, 28.5 tackles for loss, 6.5 sacks, three PBUs, a blocked field goal and a fumble recovery.
- Replogle's 28.5 tackles for loss rank 17th in Purdue history.
- He is 0.5 tackles for loss shy of 16th on the all-time Purdue list.
- He had started 29 straight games and appeared in 36 straight contests before missing the lowa game.
- Had a career-high 11 tackles against Indiana last season.

### **»LAST YEAR**

- Replogle was fourth on the team with with 60 total tackles. That was the most by a lineman and 28 more than the next best effort by a lineman (Gelen Robinson).
- Replogle started all 12 games, something he has done two seasons in a row.
- Replogle was tied for third on the team with 2.0 sacks a year ago.
- His 14.0 tackles for loss were five more than anyone else on the team registered in 2015.
- His 1.2 tackles for loss per game was among the best for defensive linemen in the country.

1937, had the interim tag lifted in the spring of 1938 and continued as head coach through the 1941 season before resigning to enlist in the Navy.

- When Danny Hope was relieved of his duties Nov. 25, 2012, wide receivers coach Patrick Higgins was named interim head coach. Higgins coached the Boilermakers in the Heart of Dallas Bowl, a 58-14 loss to Oklahoma State.
- Twice, **Bob DeMoss** served as acting head coach under Jack Mollenkopf and compiled a 4-2 record.
- Prior to Purdue's game at Michigan on Oct. 21, 1961, Mollenkopf was sidelined with an intestinal ailment. DeMoss, who was the offensive backfield coach, filled in for two games. The Boilermakers lost to the Wolverines 16-14 but then defeated fifth-ranked Iowa at home 9-0 the following week. DeMoss was honored as Coach of the Week by United Press International.
- DeMoss again served as acting head coach for the final four games of the 1968 season when Mollenkopf was hospitalized with acute infectious hepatitis. Purdue posted a 3-1 record, defeating Illinois at home 35-17, losing at Minnesota 27-13, winning

### **»ACCOLADES**

- Replogle is a two-time Academic All-Big Ten selection.
- This season, he was named to three watch lists: The Bednarik, Lombardi and Outland.
- Replogle was voted a captain by his teammates Aug. 19.

### **»MORE**

- Replogle anchors a defensive line that returns three of the four starters from last year (also DE Evan Panfil and RE Gelen Robinson).
- Replogle's year-by-year stats have seen consistent improvement from 1.9 tackles per game as a freshman to 3.3 per game as a sophomore (+1.4) and 5.0 as a junior (+1.7) in 2015. This year, he has 5.6 tackles per game.
- Replogle's brothers, Tyler, Mike and Adam, all played football at Indiana.
- Replogle's biggest game statistically last year was at No. 6 lowa when he came up with five tackles, 3.0 for loss, 2.0 sacks and blocked a kick.
- Replogle is Purdue's first on the Lombardi Watch List since Kawann Short, now of the Carolina Panthers.
- Replogle led the team in tackles at Maryland with seven.
- Replogle missed the lowa and Nebraska games as a precaution.

at Michigan State 9-0 and beating Indiana 38-35 at home.

### **»REVAMPED RUNNING BACK ROOM**

- Purdue's running back room was a bit of a question entering the season with little experience and production.
- D.J. Knox, a junior, was competing for the starting spot when he went down with an injury in the spring. He will miss the season.
- Sophomore Markell Jones is the most experienced back in the room and is slated to carry most of the load during the season. He has two 100-yard rushing games this season, but missed the Illinois game with an injury and was limited against lowa.
- Freshman Brian Lankford-Johnson was forced to step in for Jones. He made his first career start against the Illini and rushed 18 times for 127 yards and a touchdown. He is the 70th player in school history to rush for 100-yards in a game.
- Lankford-Johnson got banged up towards the end of the Illinois game, which meant redshirt freshman Richie Worship had to step in.
- Worship rushed 13 times for 60 yards and a touchdown, including three

### **PURDUE PRONUNCIATIONS**

AL	_PHABETICAL	
11	David Blough	like Plough
24	Tim Cason	KAY-sin
15	Andy Chelf	CH-elf
90	Will Colmery	COL-mary
85	J.D. Dellinger	DELL-in-JURR
36	Danny Ezechukwu	EASY-chew-COO
14	Tim Faison	FAY-sin
20	Benaiah Franklin	ben-EYE-uh
25	Tario Fuller	tar-EO
8	Kamal Hardy	KUH-mall
2	Da'Wan Hunte	Hunt
50	Keiwan Jones	KEE-wan
8	Markell Jones	mar-KELL
21	Anthony Mahoungou	
27	Navon Mosley	NAY-von
74	Martesse Patterson	mar-TEESE
54	Jake Replogle	
13	Gelen Robinson	G-lynn
50	Bearooz Yacoobi BEAR	-rooz yah-coo-BEE

### **NUMERICAL**

2	Da'Wan Hunte	Hunt
8		KUH-mall
8	Markell Jones	mar-KELL
11	David Blough	like Plough
13	Gelen Robinson	G-lynn
14		FAY-sin
15	Andy Chelf	CH-elf
20	Benaiah Franklin	ben-EYE-uh
21	Anthony Mahoungou	ma-HOON-goo
24	Tim Cason	KAY-sin
25		tar-EO
27		NAY-von
36	Danny Ezechukwu	EASY-chew-COO
50	Keiwan Jones	KEE-wan
		BEAR-rooz yah-coo-BEE
54	Jake Replogle	rah-PLO-gull
74		mar-TEESE
85	J.D. Dellinger	DELL-in-JURR
90	Will Colmery	COL-mary

## WHERE THEY'RE FROM

### **The 109 Purdue Players**

land an a	27
Indiana	
Florida	
Ohio	
Texas	
California	7
Georgia	7
Illinois	7
Maryland	5
Michigan	
Arizona	
Louisiana	2
North Carolina	
Tennessee	
Arkansas	
France	
Kentucky	
Minnesota	
Missouri	
New Mexico	
Oklahoma	
Pennsylvania	1
South Dakota	
Virginia	1
-	

Total: 22 states, 1 foreign country







## **GAME NOTES - vs. PENN STATE**

### **»FRESHMAN NUMBERS**

- Markell Jones led the team in rushing last season with 168 carries for 875 yards and 10 touchdowns. The 875 yards are the most ever by a Purdue freshman.
- Jones ran for 157 yards and two touchdowns at No. 2 Michigan State last year. That is the most singlegame yardage by a true freshman in program history. That was his first career start.
- Jones' 10 rushing touchdowns were the most by a Boilermaker since 2008, when Kory Sheets had 16, and rank tied for 15th-most in a season in program history.

### **»RANKINGS**

- Jones is one of just two Big Ten running backs back this year who rushed for 10+ touchdowns in 2015. Jones had 10, MSU's LJ Scott had 11.
- Jones ranks fourth in rushing yards for returning Big Ten running backs from last year. His 875 yards are only fewer than Northwestern's Justin Jackson 1,418, Penn State's Saquon Barkley's 1,076 and Indiana's Devine Redding's 1,012.
- Jones' 5.21 yards-per-carry average ranks third in the conference among returning running backs behind only Barkley (5.91 ypc) and Rutgers' Robert Martin (5.41 ypc).
- Jones is one of just 12 returning Power 5 running backs to rush for at least 875 yards and 10 touchdowns last season.

carries for 15 yards in overtime to set up the game-winning field goal.

- Redshirt freshman Tario Fuller has also been in the mix. He has 14 touches for 83 yards this season.
- Lankford-Johnson is the third running back on the roster to rush for 100 yards in his first career start, joining Markell Jones (157 last year at Michigan State) and D.J. Knox (102 at Marshall in the 2015 season-opener).

### »FLIPPING THE FIELD: JOE SCHOPPER

- Sophomore Joe Schopper is tied for 87th in punting this season with an average of 40.4 yards per punt.
- While that number may not be very impressive, it is very deceiving.
- Schopper has placed 15 of his 30 punts inside the opponent's 20-yard line, 50.0 percent.
- Thirteen of those 15 punts also were at the 15-yard line or better.
- Seven of his punts have ended up at the 10-yard line or better, with six inside the 10 and one on it.

Among that list, he is one of just three who are now sophomores.

### **»MORE**

**MARKELL JONES** 

- Jones was named to the Doak Walker Watch List for the nation's premier running back for achievements on the field, in the classroom and in the community.
- In Jones' 168 carries last year, just seven went for loss all 1-yard losses.
- Against Cincinnati, he had 15 carries for 47 yards, before a shoulder injury sidelined him for the rest of the game.
- Jones has two 100-yard rushing games this season, after putting up 124 on Nevada.
- Jones is just two rushing touchdowns shy of cracking Purdue's top-20 career list.
- He needs 305 yards to jump into Purdue's top-20 career rushing yards list.

### »2016 NUMBERS

- Jones led the Big Ten in week one with 145 rushing yards.
- Jones' rushing total is the fourth best for a Boilermaker in a season-opening game.
- Jones went over 1,000 career rushing yards against EKU and now has 1,283 after the Nebraska game.
- Jones has 92 carries for 408 yards (4.4 avg.) and two touchdowns this season.
- Jones was limited to 36 yards on 10 carries at Nebraska.
- Jones missed the Illinois game with a shoulder injury.
- Two of his punts have been downed inside the 5.
- For Schopper's 30 punts this season, the average starting field position for opponents is their own 22-yard line.
- Schopper's 15 punts inside the 20 is tied for 25th in the country.
- Schopper's 50.0 percent punts-insidethe-20 rate is sixth in the country for punters with at least 30 attempts this season.
- Zach Sinor of Oklahoma State has put 20 of his 35 punts inside the 20, 57.1 percent.
- Ethan Wood of Wyoming has placed 19 of 36 punts inside the 20, 52.8 percent.
- Mitch Wishnowsky of Utah has put 20 of his 38 punts inside the 20, 52.6 percent.
- Logan Cooke of Mississippi State has placed 18 of his 35 punts inside the 20, 51.4 percent.
- Hayden Hunt of Colorado State has placed 18 of his 35 punts inside the 20, 51.4 percent.

### **»WELCOME MIKE BOBINSKI**

- Mike Bobinski was announced as Purdue University's new athletics director Aug. 9, 2016.
- Bobinski's first official day as the athletics director was Sept. 1.
- Bobinski is the ninth full-time athletics director in Purdue history.
- He came to Purdue from Georgia Tech, where he had been since 2013. He had previously served as AD at Xavier (1998-2004, 2006-13) and Akron (1994-1998).
- Bobinski is just the fourth full-time athletics director at Purdue in the last 74 years.
- Morgan J. Burke steps aside after serving as Purdue's athletics director since 1993. He will officially retire June 30, 2017, after serving a transitional role.
- Darrell Hazell gave Bobinski the game ball after the Boilermakers defeated Eastern Kentucky on Sept. 3.

### **»INSTANT IMPACT**

- Purdue has played 20 freshmen, including nine true freshmen, and four first-year junior college transfers this season.
- Freshmen have accounted for 77 points, 356 rushing yards, 69 passing yards, 342 receiving yards, two interceptions, 114 tackles, a sack, 3.0 tackles for loss and two PBUs this season.
- First-year players scored 28 of Purdue's 34 points at Illinois, including 22 by freshmen, and racked up 34 tackles.
- First-year junior college players have added six points.
- Freshman kicker J.D. Dellinger is 23for-23 on his extra points and 4-for-7 on field goals.

### **»BIG TEN PLAYERS OF THE WEEK**

- Purdue picked up two conference honors after the Illinois game.
- J.D. Dellinger's perfect kicking day, including the game-winning field goal in overtime, earned him the Big Ten Special Teams Player of the Week.
- Brian Lankford-Johnson's performance earned him the Big Ten Freshman of the Week.
- The honors were Purdue's first of the season.





### »Purdue Career Receiving Yards

i uluue caleel kecelvilig lalus	
<u>10. Tim Stratton (1998-2001)</u>	2,088
11. DeAngelo Yancey (2013-pres.)	1,884
12. Dustin Keller (2004-07)	1,882
<u>13. Jim Beirne (1965-67)</u>	1,864
<u>14. Steve Bryant (1980-81)</u>	1,863
15. Calvin Williams (1986-89)	1,855
<u>16. Chris Daniels (1996-99)</u>	1,845
<u>17. Rodney Carter (1982-85)</u>	1,814
18. Isaac Jones (1995-98)	1,763
<u>19. Keith Smith (2006-10)</u>	1,709
20. Randall Lane (1998-99)	1,630

### »Purdue Career Touchdown Receptions

5. Taylor Stubblefield (2001-04)	)21
Dorien Bryant (2004-07)	21
7. Jim Beirne (1965-67)	17
Calvin Williams (1986-89)	17
9. Dustin Keller (2004-07)	16
Antavian Edison (2009-12)	16
11. Steve Bryant (1980-81)	15
Chris Daniels (1996-99)	15
Tim Stratton (1998-01)	15
DeAngelo Yancey (2013-pres.)	15
15. Bart Burrell (1977-80)	14
16. Greg Orton (2005-08)	13
17. Ashley Bell (1969-71)	12
Steve Griffin (1982-85)	12
lsaac Jones (1995-98)	12
Randall Lane (1998-99)	12

- Yancey has seven career 100-yard receiving games, which is tied for the sixth most in school history.
- Markell Jones is two rushing touchdowns shy of Purdue's career top 20 list. He has 12.
- Jones qualified for Purdue's yards per carry list after going over 200 career carries against Cincinnati.
- He has 260 carries for 1,283 yards, an average of 4.93 yards per carry, which is 14th in school history.

## »Purdue Career Rushing Touchdowns

<u>13. Mark Vitali (1974-76)</u>	15
Jimmy Smith (1979-81)	15
Mel Gray (1982-83)	15
Montrell Lowe (1999-2002)	15
Ralph Bolden (2008-09; 11-12	<u>2) 15</u>
<u>17. Bob Jarus (1957-59)</u>	14
Bob Griese (1964-66)	14
James Medlock (1984-87)	14
Drew Brees (1997-2000)	14
Markell Jones (2015-pres.)	<u>12</u>

- David Blough is in the top 20 in numerous categories. See pages 4 and 5 for his lists.
- Jake Replogle cracked Purdue's career top-20 list for tackles for loss against Nevada.

## »Purdue Career Tackles for Loss

15. Brandon Villarreal (2002-05)	35.0
<u>16. Marcus Jackson (1976-79)</u>	29.0
<u> 17. Jake Replogle (2013-pres.)</u>	<u> 28.5</u>
18. Kevin Holley (1983-86)	28.0
Chike Okeafor (1994-98)	28.0
20. Brad Hornor (1982-85)	27.0
Frank Kmet (1988-91)	27.0

### **»RETURNING STARTERS APLENTY**

• Purdue returns nine starters on offense, nine on defense and two on special teams. Here are their career starts.

### »Offense

Jordan Roos, Sr., RG	37 starts
Jason King, Sr., LG	35 starts
DeAngelo Yancey, Sr., WR	31 starts
Cameron Cermin, Sr., OL 2	21 starts
David Blough, So., QB 1	15 starts
Domonique Young, Sr., WR 1	12 starts
Markell Jones, So., RB 1	12 starts
Gregory Phillips, Jr., WR	7 starts
Cole Herdman, So., TE	8 starts

### »Defense

Jake Replogle, Sr., DT Ja'Whaun Bentley, Jr., LB	22 starts
Danny Ezechukwu, Jr., LB Leroy Clark, Sr., S	
Evan Panfil, Sr., DE	
Jimmy Herman, Sr., LB	
Gelen Robinson, Jr., RE	
Andy James Garcia, Sr., LB	
Robert Gregory, Sr., S	. 9 starts

### **»Special Teams**

Ben Makowski, So., LS	19 starts
Joe Schopper, So., P	18 starts

### **»CAPTAINS**

- Purdue announced its team captains at the annual kickoff luncheon Aug. 19.
- The Boilermakers named seniors Jake Replogle, Jordan Roos and DeAngelo Yancey captains, as well as junior Ja'Whaun Bentley.
- Bentley is a captain for the second year in a row.
- Captains were voted on by the team. The vote was for upperclassmen, though one slot was opened for a possible write-in.

### **»FIRST START CENTURY CLUB**

- Brian Lankford-Johnson made his first career start at running back last week at Illinois, filling in for injured Markell Jones.
- Lankford-Johnson had career-highs with 18 rushes for 127 yards and a touchdown.
- Lankford-Johnson is the third running back on the current roster to go over 100 rushing yards in his first career

## GAME NOTES - vs. PENN STATE

start. Here's the list of Boilermakers in the last 10 years to rush for 100 or more yards in their first career start:

• Lankford-Johnson's performance came within 30 yards of the Purdue truefreshman record for rushing yards in a single game, which was set by Jones last year.

## »PURDUE OVERTIME LOG

- Purdue has played 13 overtime games in program history.
- The Boilermakers are 5-8 in overtime games, including 3-4 in true road games.
- Here is the list:
- Jan. 1, 2000 (Outback Bowl) No. 21 Georgia 28, Purdue 25
- Oct. 21, 2000 Purdue 30, Wisconsin 24
- Sept. 29, 2001 Purdue 35, Minnesota 28
- Oct. 12, 2002 Illinois 38, Purdue 31
- Nov. 15, 2003 No. 4 Ohio State 16, Purdue 13
- Jan. 1, 2004 (Capital One Bowl) No. 11 Georgia 34, Purdue 27
- Sept. 24, 2005 Minnesota 42, Purdue 35 (2OT)
- Sept. 9, 2006 Purdue 38, Miami (Ohio) 31
- Sept. 13, 2008 No. 16 Oregon 32, Purdue 26 (20T)
- Nov. 27, 2010 Indiana 34, Purdue 31
- Nov. 12, 2011 Purdue 26, Ohio State 23
   Oct. 20, 2012 No. 7 Ohio State 29, Purdue 22
- Oct. 8, 2016 Purdue 34, Illinois 31 \*Italics indicates home game







- J.D. Dellinger's game-winning field goal at Illinois is the first in overtime in program history.
- His game-winner is the first for Purdue since 2012 at Iowa when Paul Griggs hit a 46-yarder as time expired to give the Boilermakers the 27-24 win.
- Dellinger's game-winner is the sixth such kick for Purdue since 2000. Here is the list:

Travis Dorsch vs. Michigan, Oct. 7, 2000 33 yards (0:04)

Ben Jones at Wisconsin, Oct. 18, 2003 18 yards (0:03)

**Casey Welch** at Michigan State, Nov. 4, 2006 18 yards (4:49)

Chris Summers vs. Central Michigan (Motor City Bowl), Dec. 26, 2007 40 yards (0:00)

**Paul Griggs** at Iowa, Nov. 10, 2012 46 yards (0:00)

J.D. Dellinger at Illinois, Oct. 8, 2016 28 yards (OT)

### **»MALONE IN THE COMMUNITY**

- Offensive coordinator Terry Malone, in his second year at Purdue and first calling plays, never shies away from extending a helping hand.
- On Aug. 24, nine tornadoes touched down across Indiana, the worst an EF-3 with a peak wind at 152 miles per hour in Kokomo, located about 45 miles east of West Lafayette.
- While fortunately no lives were lost, more than 1,000 structures were damaged, including 200 deemed a total loss. More than 15,000 people were without power and more than 200 needed at least temporary shelter.
- Though just one week before the season-opener, Malone and his wife, Ann, cleared their Saturday, Aug. 27 schedule and drove over to help clean up.
- Malone said afterwards, "It was very satisfying. I'm not sure how much we did to help, because there's so much work to be done, but we cleared three or four yards of debris and cut a couple trees down. But we had a really good day."
- That was not the first time the Malones have stepped in after a disaster.
- Malone, who came to Purdue from the New Orleans Saints, opened his speech at the Purdue Football Preseason Banquet on Aug. 19, expected to be a quick overview of the offense, by asking the Boilermaker community for any help for his friends and neighbors back in Louisiana who are dealing with the tragic flooding.

- Malone was also helping in New Orleans after Hurricane Katrina, as he took the job in February 2006.
- Malone said Tuesday, "There was never a year in New Orleans without having something. So, it becomes a part of the way you think. The fact is that you really don't need to do a whole lot to help people who are in need. They really appreciate it and you get a lot more satisfaction of doing it than they probably do out of you helping them."

### **»BOILERMAKERS IN THE COMMUNITY**

- The Purdue football program is incredibly involved with community service initiatives, as players and coaches regularly volunteer their time.
- The Boilermakers amassed more than 500 hours of community service from January to August of 2016 and have made more than 500 appearances at events and outings over the past five years.
- They have been involved with mission trips to Haiti and South Africa, pioneered community projects like Dream Season and IMPACT, and are regular visitors to local elementary schools.
- In addition to campus programs like the Purdue Dance Marathon for Riley Children's Hospital and the Purdue University Center for Cancer Research 5K run/walk, the football program has participated in the Indiana Blood Center blood drive each of the last 18 years.

### **»THE LINEBACKERS**

- Purdue returns four linebackers who have each started at least nine games in their careers prior to this season.
- Those four linebackers, Danny Ezechukwu, Andy James Garcia, Ja'Whaun Bentley and Jimmy Herman, came up with a combined 232 tackles, 19.5 for loss, 2.5 sacks, two forced fumbles, two fumble recoveries, an interception and a touchdown last year.

### »Ja'Whaun Bentley (Jr.)

- Bentley was voted a team captain Aug. 19.
- The rest of his accolades are on page 6.

### »Danny Ezechukwu (Jr.)

- Ezechukwu started all 12 games last year.
- The Academic All-Big Ten selection finished second on the team with 79 total tackles, 40 solo, with two tackles for loss, a sack, an interception, a fumble forced, a fumble recovered for a touchdown and two PBUs.

- GAME NOTES vs. PENN STATE
  - Ezechukwu scooped a fumble against Virginia Tech at Purdue's 10-yard line and raced 90 yards down the left sideline for a score.
  - Ezechukwu has 22 career starts.
  - In the opener, Ezechukwu tied for the team lead with eight tackles.
  - He has 37 tackles this season, including 1.0 for loss, which is fourth on the team.

### »Jimmy Herman (Sr.)

- Herman appeared in eight games last year, including seven starts, while battling injury.
- He finished the season with 41 tackles, 6.0 for loss, half a sack and a forced fumble.
- Herman is a three-time Academic All-Big Ten selection.
- Herman has 16 starts in his career.
- He had three tackles against EKU and missed the Cincinnati game with an injury.
- He recorded a season-high seven tackles at Illinois, and has 15 total tackles this season.
- Herman recorded his first career interception at Nebraska last week.

### »Andy James Garcia (Sr.)

- Garcia appeared in all 12 games last year, including nine starts.
- He finished the year third on the team with 63 tackles, four for loss, a sack, a fumble recovered and three PBUs.
- Garcia has nine career starts.

### »Garrett Hudson (Jr.)

- Hudson was another player who started among the linebackers.
- He appeared in nine games last season, including three starts.
- Hudson finished the year with 32 tackles, three for loss, half a sack and a fumble recovery.
- Hudson's fumble recovery came against Nebraska when he returned it 27 yards inside the Nebraska 20-yard line.

### »Markus Bailey (R-Fr.)

- Bailey is one of a few redshirt freshmen with game experience prior to this season.
- Bailey appeared in the first three games last season before a knee injury sidelined him for the season.
- Bailey totaled 12 tackles, including nine solo, before the injury.
- He made his first career start vs. EKU and finished with four tackles in the 2016 season opener.
- Bailey started against Cincinnati and led the team with nine tackles, including a then-career-high seven solo





## GAME NOTES - vs. PENN STATE

stops.

- He had his first career interception at Maryland on the defense's third play of the game.
- He had a career-high 11 tackles at Illinois and followed that performance with 11 more against Iowa.
- He has 49 tackles this season to lead the team.

## **»BREAKING DOWN THE PRODUCTION**

### »This Season's Scoring By Class

Freshmen	87
Sophomores	42
Juniors	12
Seniors	48

### »LAST TIME AGAINST PENN STATE

- Penn State jumped out to a 14-0 first quarter lead, before Danny Etling found Justin Sinz for a 2-yard touchdown to start the second guarter.
- The Nittany Lions looked to put the game away, scoring twice before the half to lead 28-7, but Raheem Mostert had other plans, returning a kickoff 100 yards for a touchdown to make the score 28-14 at the half.
- The Boilermakers came out of the locker room and used a seven-play, 84yard scoring drive to cut the deficit to 28-21, but were unable to score after that.
- Penn State tacked on a couple touchdowns and won 45-21.
- Now a senior, freshman Cameron Posey led the Boilermakers with six receptions for 64 yards.
- DeAngelo Yancey had 83 receiving yards on four catches.
- Leroy Clark, Jimmy Herman, Austin Logan and Jake Replogle had two tackles apiece, while Evan Panfil had one.
- Posey, Yancey and Jason King all started for the offense as freshmen against the Nittany Lions.

### »BURGESS' BASEBALL BACKGROUND

- Purdue sophomore receiver Jarrett Burgess turned 26 on Aug. 25.
- Burgess played five seasons of minor league baseball after being selected in the sixth round of the 2008 Major League Baseball draft by the Seattle Mariners.
- Burgess played outfield and pitched,

throwing 97 miles per hour off the mound, during his career in rookie and Class A ball.

- Burgess came to Purdue last summer after not playing organized football for more than 10 years, as he did not play in high school.
- Burgess comes from a football-heavy family, as his dad, Fernanza, was a wide receiver for the New York Jets and Miami Dolphins, and his uncle James Burgess, played two seasons as a linebacker for the San Diego Chargers. Jarrett's cousin, James Jr., wrapped up his senior season as a linebacker at Louisville last fall.
- Last season, Burgess had 60 rushing yards and a touchdown on three carries, as well as 20 receiving yards.
- He made his first career catch against Eastern Kentucky in this year's opener.
- Burgess suffered a hand injury in practice before the Nevada game and missed that game, as well as at Maryland. He returned for the Illinois game on special teams.

### »CURIOUS CASE OF THIRD DOWNS

- Third-down success on offense and defense can often predict the outcomes of games.
- Purdue's offense ranks 22nd in the country in third-down conversions with a success rate of 47.4 percent.
- The defense, however, is on the other end of the spectrum, yielding first downs on 50.1 percent of occasions. That ranks 128th.
- Purdue has seen much better defensive third-down success in second halves this season, limiting Eastern Kentucky to 0 for 7 in the final 30 minutes. Cincinnati was just 4 for 10 on third down in the second half against Purdue and Nevada picked up 3 of 7 in the second half. Maryland converted just 1 of 5 third downs in the second half, while Illinois was just 2 of 6. Iowa was just 2 of 8 on third downs in the second half.
- The Nebraska game flipped the trend for the first time this season, allowing third down conversions on just 2 of 6 occasions in the first half, compared with 5 of 9 in the second half.
- Purdue's defense has given up first downs on 39 of 58 occasions in first halves this season (.672), while allowing just 17 of 52 in the second halves (.327).
- Third downs were a huge factor in Purdue's win at Illinois, as the offense picked up 9 of 16 third down tries, while the defense gave up first downs on just 3 of 11 occasions.
- The Boilermakers' first-half third-down

success against Nebraska (4 of 9 on offense, 2 of 6 on defense) propelled them to a 14-10 halftime lead.

### **»WATCH LISTS**

• Purdue has two players on a total of four watch lists to start the season.

### »Markell Jones

- Jones was named to the Doak Walked Award watch list.
- The award goes to the nation's premier running back for his accomplishments on the field, achievement in the classroom and citizenship in the community.

### »Jake Replogle

- Replogle has racked up the watch lists, as the senior defensive tackle is on three.
- Replogle most recently was named to the Rotary Lombardi Award watch list.
- That award goes recognizes the most outstanding college football lineman.
- Replogle is also on the Outland Trophy watch list.
- The Outland Trophy is presented to the nation's top interior offensive or defensive lineman.
- Replogle is also on the Chuck Bednarik Award watch list.
- The award goes to the nation's defensive player of the year.

## »50-YEAR SALUTE

- The Boilermakers remember the 1966 season's Rose Bowl champions 50 years later.
- This season's game dates line up with those of the 1966 season.
- This week 50 years ago, things didn't look good for the Boilermakers as senior quarterback Bob Griese threw five interceptions and visiting Illinois led 21-10 through three quarters at Ross-Ade Stadium.
- But Griese redeemed himself with a pair of fourth-quarter touchdown passes, including the game-winner, a 32-yarder to senior halfback Finley with 1:20 remaining, for a 25-21 victory.
- Said Griese, who bettered his own school record with 288 passing yards: "I knew I had to go out and make up for it (five interceptions) because up until then I was the goat. I had to prove that I'm a better passer than that."
- Purdue improved to 5-2 with the victory.





- The popular Boiler Bridge Walk takes place every Friday before a home game.
- Join the Boilermakers as they cross the John T. Myers Pedestrian Bridge connecting West Lafayette and Lafayette.
- The free event also features live music, giveaways and appearances by the cheerleaders and Purdue Pete beginning at 5:45 p.m.
- The team arrives at approximately 6 o'clock near the Sonya L. Margerum Fountain on the West Lafayette side of the bridge and walks to Riehle Plaza, interacting with fans along the way.

### **»FOOTBALL PERFORMANCE COMPLEX**

- The Boilermakers are building a new football performance complex, a \$65 million project, on the north end of the Mollenkopf Athletic Center.
- The complex is part of the Football Master Plan, which consists of six points: coaching and support staff, player development, academic support, recruiting, fan engagement, and contemporary facilities.
- The project is expected to be completed in August 2017.
- The three-level structure totaling 110,000 square feet – will include a locker room, team meeting room, position group meeting rooms, player development room, sports performance training area (weight room), sports medicine facility, nutrition station and coaches' offices, as well as a grand entrance lobby, which will highlight the Boilermakers' history and tradition.

### »The Latest

- The foundation has been laid at the Football Performance Complex from the northwest to the east and south.
- Specifically, some 4,240 cubic yards of cast-in-place concrete were poured for the 110,000-square foot facility.
- Since work began, 23,375 cubic yards of mass excavation has occurred, and 401 aggregate piers and 92 augercast piles have been installed to support the foundation.
- All underground piping has been laid, including 2,697 feet of storm piping and 1,569 feet of water lines.
- Visibly, the building's two elevator shafts are in place, as are the hydrotherapy pool pits.
- Steel assembly is underway and about 15 percent completed. When all is said and done, some 881 tons of structural steel and fabrication will be in place.
- Floors and walkways are beginning to become visible.

## **»NEW ASSISTANT COACHES**

- The Boilermakers have five new assistant coaches, which is tied for the fifth-most of any team with the same head coach in FBS this year.
- John Nussman was elevated to assistant coach when Gerad Parker was named interim head coach Oct. 16.

### »Ross Els - Defensive Coordinator/Safeties

- Els was hired Jan. 1, 2016.
- Els returned to collegiate coaching after spending the 2015 season as an assistant coach at Lincoln Southwest, his son's high school in Lincoln, Nebraska.
- A veteran of 26 seasons of coaching on the collegiate level, Els most recently spent four seasons (2011-14) as linebackers coach and recruiting coordinator at Nebraska.
- Els has given the defense a spark, noticeably in second-half adjustments.
- After giving up nearly 300 yards of offense to Eastern Kentucky in the first half, Purdue limited the Colonels to just over 100 in the second half.
- Against Nevada, the Boilermakers shut out the Wolf Pack in the second half, something that hadn't been done by a Purdue team since 2012.
- The defense allowed just 3 of 11 first downs against Illinois and came up with an overtime takeaway to help lead the Boilermakers to the win.

## »Darrell Funk - Offensive Line

- Funk was hired Feb. 4, 2016.
- Funk, who boasts 29 years of collegiate coaching experience, came to the Boilermakers from Akron, where he coached in 2015.
- Prior to Akron, Funk spent four seasons as the offensive line coach at Michigan (2011-14).
- Funk's offensive line has opened holes for 100-yard rushers in three of Purdue's seven games this season.
- His group has also had three games without allowing a sack and allowed just one on an intentional grounding against lowa.

### »Tim Lester - Quarterbacks

- Lester was hired Dec. 28, 2015.
- Lester came to the Boilermakers from Syracuse, where he served as quarterbacks coach from 2013 to 2015 and as offensive coordinator the last two seasons, as well.
- Lester's work with David Blough has produced four 300-yard passing games, including two 400-yard performances already this season.
- Purdue leads the Big Ten in passing.

### »Randy Melvin - Defensive Line

- Melvin was hired Dec. 31, 2015.
- Melvin returned to the Boilermakers from Miami (Fla.).
- He previously coached at Purdue as defensive ends coach from 1997 to 1999.
- He was at Miami for one year.
- Prior to Miami, he was at Florida International for a year.
- He was the defensive line coach with the Tampa Bay Buccaneers in 2012 and 2013.
- In 2001, he was the defensive line coach with the New England Patriots when they won Super Bowl XXXVI.
- Melvin's defensive line has steadily improved this season. His group has 12.0 sacks and 23.5 tackles for loss in the last five games, including two games without Jake Replogle.
- His group also forced the overtime turnover against Illinois, which helped Purdue pull out the win.

### »DeAndre Smith - Running Backs

- Smith was hired Jan. 26, 2016.
- Smith came to the Boilermakers from Syracuse, where he spent the previous three seasons in a similar role.
- Smith previously coached running backs at New Mexico (2012, 2008), Illinois (2010-11), UNLV (2009), Miami (Ohio) (2005-07) and Northern Illinois (2001-04).
- Smith's group has three 100-yard rushing games, with two from Markell Jones and one by Brian Lankford-Johnson.
- Smith has had his work cut out for him with a group that doesn't have a senior and the majority of the work is by freshmen and sophomores.
- Junior D.J. Knox, who started half the games last season, went down with an injury in spring and will miss the season and return in 2017 as a redshirt junior.
- Sophomore Markell Jones, Purdue's leading back this season, has been limited with a shoulder injury and missed the Illinois game entirely.
- Freshman Lankford-Johnson stepped in for Jones and rushed for 127 yards and a touchdown in his first career start, before he left the game with a shoulder injury.
- Redshirt freshman Richie Worship helped Lankford-Johnson fill in for Jones and rushed 13 times for 60 yards, including the game-tying fourthquarter touchdown, at Illinois.
- Redshirt freshman Tario Fuller has also seen action in the backfield for the Boilermakers this fall.



## GAME NOTES - vs. PENN STATE



## **GAME NOTES - vs. PENN STATE**

### **»Terry Malone**

- Malone is a second-year coach, but enters his first season as the team's offensive coordinator.
- He was promoted Dec. 22, 2015.
- In his first game as offensive coordinator, the Boilermakers scored touchdowns on their first two drives. It was the first time since 2009 that Purdue scored on its opening drive of the season.
- Malone has rejuvenated the Purdue offense and already has three 500-yard outings, as well as at least 450-yards in five of Purdue's seven games.

### »John Nussman

- John Nussman, who began the 2016 season as offensive analyst, assumed assistant coaching duties when Gerad Parker was elevated to interim head coach.
- Nussman is working with the wide receivers.
- Nussman served as a graduate assistant with the Boilermakers from 2013 to 2015 after spending the 2012 season at Otterbein University.
- Nussman earned his bachelor's degree in strategic communications from Ohio State in 2012.
- As an undergraduate, he served three seasons as an offensive assistant/intern with the Buckeyes, taking part in the 2009 Rose Bowl (11-2) and 2010 Sugar Bowl (12-1) championship teams.
- Nussman played quarterback, wide receiver and punter at Northmont High School in Ohio.

### **»MEDIA CENTER**

- Access the 2016 Purdue Football Media Center online at purduesports.com/ sports/m-footbl/pur-2016mediacenter. html
- The page, which is updated throughout each game week, includes game notes, head coach's Tuesday press conference, stats from each game, SoundCloud audio highlights, video highlights and photos.
- The page also can be accessed through PurdueSports.com on the football page, by clicking "More Links" in the top right then "2016 Media Center."





## **GAME NOTES - vs. PENN STATE**

# 2016 Depth Chart

## Offense

- WR 7 DeAngelo Yancey, Sr., 6-2, 205, Atlanta, Ga.21 Anthony Mahoungou, Jr., 6-3, 210, Paris, France
- WR 18 Cameron Posey, 5th, 6-1, 192, Boca Raton, Fla.10 Gregory Phillips, Jr., 6-0, 201, Lithonia, Ga.
- LT 66 Cameron Cermin, 5th, 6-5, 323, College Station, Texas 55 Michael Mendez, R-Fr., 6-4, 305, Los Fresnos, Texas 75 Jalen Neal, Jr., 6-8, 315, Tempe, Ariz.
- LG 72 Jason King, 5th, 6-4, 310, Little Rock, Ark. 55 Michael Mendez, R-Fr., 6-4, 305, Los Fresnos, Texas
- C 53 Kirk Barron, So., 6-2, 300, Mishawaka, Ind.68 Peyton Truitt, R-Fr., 6-5, 296, West Lafayette, Ind.
- RG 70 Jordan Roos, 5th, 6-4, 301, Celina, Texas 55 Michael Mendez, R-Fr., 6-4, 305, Los Fresnos, Texas
- RT 79 Matt McCann, R-Fr., 6-6, 314, Fishers, Ind. 75 Jalen Neal, Jr., 6-8, 315, Tempe, Ariz.
- TE 88 Cole Herdman, So., 6-4, 251, Leesburg, Va. 89 Brycen Hopkins, R-Fr., 6-5, 239, Nashville, Tenn.
- WR 3 Bilal Marshall, 5th, 6-2, 201, Miami, Fla.13 Terrance Landers, Fr., 6-4, 200, Dayton, Ohio
- QB 11 David Blough, So., 6-1, 200, Carrollton, Texas2 Elijah Sindelar, R-Fr., 6-4, 236, Princeton, Ky.
- RB 8 Markell Jones, So., 5-11, 210, Columbus, Ind.
  37 Brian Lankford-Johnson, Fr., 6-0, 195, St. Paul, Minn.
- or 36 Richie Worship, R-Fr., 6-1, 245, Cleveland, Ohio

## **Specialists**

Punter 31 Joe Schopper, So., 6-0, 196, Indianapolis, Ind. 96 Jake Herr, R-Fr., 6-5, 220, Carmel, Ind. Placekicker 85 J.D. Dellinger, Fr., 6-2, 190, Charlotte, N.C. 43 Myles Homan, R-Fr., 6-1, 220, Cincinnati, Ohio Kickoffs 85 J.D. Dellinger, Fr., 6-2, 190, Charlotte, N.C. 43 Myles Homan, R-Fr., 6-1, 220, Cincinnati, Ohio Long Snapper 65 Ben Makowski, So., 6-2, 252, Osceola, Ind. 48 Ryan Sadkowski, So., 5-11, 260, Glen Ellyn, Ill. Holder 31 Joe Schopper, So., 6-0, 196, Indianapolis, Ind. 11 David Blough, So., 6-1, 200, Carrollton, Texas **Kickoff Returns** 22 Jack Wegher, Fr., 5-9, 205, Sioux City, S.D. 37 Brian Lankford-Johnson, Fr., 6-0, 195, St. Paul, Minn. and 9 Malik Kimbrough, Jr., 6-0, 172, San Jacinto, Calif. Punt Returns 18 Cameron Posey, 5th, 6-1, 192, Boca Raton, Fla.

- DT 54 Jake Replogle, Jr., 6-5, 275, Centerbille, Ohio 9 Lorenzo Neal, Fr., 6-2, 345, Houston, Texas
- NG 18 Eddy Wilson, So., 6-4, 300, Pontiac, Mich. 9 Lorenzo Neal, Fr., 6-2, 345, Houston, Texas
- DE 95 Evan Panfil, Sr., 6-5, 270, New Lenox, III.
   45 Austin Larkin, Jr., 6-3, 259, University City, Mo.
- DE 13 Gelen Robinson, Jr., 6-1, 275, Schererville, Ind. 45 Austin Larkin, Jr., 6-3, 259, University City, Mo.
- Will 21 Markus Bailey, R-Fr., 6-1, 235, Columbus, Ohio42 Andy James Garcia, 5th, 6-0, 223, Miami, Fla.
- Mike 4 Ja'Whaun Bentley, Jr., 6-2, 250, Glenarden, Md. 16 Garrett Hudson, Jr., 6-2, 245, Tallahassee, Fla.
- Buck 36 Danny Ezechukwu, Jr., 6-2, 240, Lithonia, Ga. 29 Jimmy Herman, 5th, 6-4, 240, Carmel, Ind.
- LCB 2 Da'Wan Hunte, Jr., 5-9, 188, Miami, Fla.
   23 Josh Hayes, Fr., 6-0, 181, Indianapolis, Ind.
- Leroy Clark, Sr., 5-10, 197, Miami, Fla.
   C.J. Parker, Jr., 6-2, 205, Menifee, Calif.
- FS 27 Navon Mosley, Fr., 6-0, 181, Bloomfield, Mich. 26 C.J. Parker, Jr., 6-2, 205, Menifee, Calif.
- RCB 24 Tim Cason, 5-11, 195, Clarkston, Mich.6 Myles Norwood, Jr., 6-0, 174, Arlington, Texas





## **GAME NOTES - vs. PENN STATE**

## Schedule/Game Results

Date	Opponent	Score	Overall	Conference	Time	Attend
Sept. 3	Eastern Kentucky	45-24	1-0	0-0	3:39	32,074
Sept. 10	Cincinnati	20-38	1-1	0.0	3:25	33,068
Sept. 24	Nevada	24-14	2-1	0-0	3:04	41,607
Oct. 1	at Maryland*	7-50	2-2	0-1	3:20	41,206
Oct. 8	at Illinois*	34-31 (OT)	3-2	1-1	3:48	42,912
Oct. 15	lowa*	35-49	3-3	1-2	3:45	40,239
Oct. 22	at Nebraska*	14-27	3-4	1-3	3:28	90,546
Oct. 29	Penn State*					
Nov. 5	at Minnesota*					
Nov. 12	Northwestern*					
Nov. 19	Wisconson*					
Nov. 26	at Indiana*					

*	indicates	conference	game.

	Team Statistics						
TEAM STATISTICS			PUR		OPP		
SCORING			179		233		
Points Per Game			25.6		33.3		
Points Off Turnovers			24		56		
FIRST DOWNS			157		151		
Rushing			51		76		
Passing			93		66		
Penalty			13		9		
RUSHING YARDAGE			842		1743		
Yards gained rushing			987 145		1912		
Yards lost rushing			145 219		169 308		
Rushing Attempts Average Per Rush			3.8		5.7		
Average Per Game			120.3		249.0		
TDs Rushing			9		16		
PASSING YARDAGE			2142		1344		
Comp-Att-Int			179-326-13	3	114-193-	5	
Average Per Pass			6.6		7.0		
Average Per Catch			12.0		11.8		
Average Per Game			306.0		192.0		
TDs Passing			14		13		
TOTAL OFFENSE			2984		3087		
Total Plays			545		501		
Average Per Play			5.5		6.2		
Average Per Game			426.3		441.0		
KICK RETURNS: #-Yard			25-479		23-468		
PUNT RETURNS: #-Yai			9-64		10-36		
INT RETURNS: #-Yards			5-122 19.2		13-163		
KICK RETURN AVERAG			7.1		20.3 3.6		
INT RETURN AVERAGE			24.4		12.5		
FUMBLES-LOST	-		6-3		6-3		
PENALTIES-Yards			31-275		52-472		
Average Per Game			39.3		67.4		
PUNTS-Yards			30-1213		38-1542		
Average Per Punt			40.4		40.6		
Net punt average			37.2		37.3		
KICKOFFS-Yards			32-1868		43-2626		
Average Per Kick			58.4		61.1		
Net kick average			38.3		40.6		
TIME OF POSSESSION			29:28		30:32		
3RD-DOWN Conversion	ons		55/116		56/110		
3rd-Down Pct			47%		51%		
4TH-DOWN Conversio 4th-Down Pct	ins		10/22 45%		5/5		
SACKS BY-Yards			45% 14-116		100% 11-96		
MISC YARDS			0		0		
TOUCHDOWNS SCOR	FD		24		30		
FIELD GOALS-ATTEMP			4-7		7-10		
ON-SIDE KICKS	15		0-2		0-1		
RED-ZONE SCORES			(15-23) 659	%	(26-30) 8	7%	
RED-ZONE TOUCHDO	WNS		(11-23) 489		(20-30) 6		
PAT-ATTEMPTS			(23-23) 100	0%	(26-26) 10		
ATTENDANCE			146988		174664		
Games/Avg Per Gam	e		4/36747		3/58221		
Neutral Site Games					0/0		
		Score	by Quai	rters			
	1st	2nd	3rd	4th	OT	Total	
Purdue	35	52	17	72	3	179	
Opponents	64	79	31	59	0	233	
- F F					-		

Individual Statistics									
RUSHING	GP	Att	Gain	Loss	Net	Avg	TD	Lng	Avg/G
Jones, Markell	6	92	423	15	408	4.4	2	23	68.0
Lankford-Johnson, B.	7	31	215	14	201	6.5	2	48	28.7
Worship, Richie	7	29	113	3	110	3.8	2	24	15.7
Blough, David	7	41	142	102	40	1.0	3	20	5.7
Fuller, Tario	6 6	9 4	34 20	2 0	32 20	3.6 5.0	0 0	9 9	5.3 3.3
Yancey, David Marshall, Bilal	7	3	20 14	0	14	5.0 4.7	0	8	2.0
Sindelar, Elijah	2	1	13	0	13	13.0	0	13	6.5
Posey, Cameron	7	3	10	0	10	3.3	0	5	1.4
Kimbrough, Malik	7	2	3	2	1	0.5	0	3	0.1
TEAM	4	4	0	7	-7	-1.8	0	0	-1.8
Total	7	219	987	145	842	3.8	9	48	120.3
Opponents	7	308	1912	169	1743	5.7	16	79	249.0
PASSING	G	Effic	Cmp-A	tt-Int	Pct	Yds	TD	Lng	Avq/G
Blough, David	7	120.34	173-308		56.2	2065	14	88	295.0
Sindelar, Elijah	2	67.66	5-13-1		38.5	69	0	26	34.5
Marshall, Bilal	7	55.73	1-3-0		33.3	8	0	8	1.1
TEAM	4	0.00	0-1-0		0.0	0	0	0	0.0
Jones, Markell	6	-200.00	0-1-1	- 10	0.0	0	0	0	0.0
Total Opponents	7 7	116.30 134.61	179-326 114-193		54.9 59.1	2142 1344	14 13	88 42	306.0 192.0
орронентз	1	154.01	114-193	5-0	39.1	1544	15	42	192.0
RECEIVING	G	No.	Yds	Avg	TD	Long	Avg/G		
Young, Domonique	6	29	338	11.7	1	36	56.3		
Yancey, DeAngelo	7	28	491	17.5	5	88	70.1		
Herdman, Cole	7	22	253	11.5	2	53	36.1		
Marshall, Bilal	7	19	266	14.0	2	48	38.0		
Jones, Markell Posey, Cameron	6 7	18 15	104 122	5.8 8.1	0 0	15 15	17.3 17.4		
Phillips, Gregory	7	8	99	12.4	0	26	14.1		
Hopkins, Brycen	6	7	165	23.6	3	51	27.5		
Lankford-Johnson, B.	7	7	75	10.7	0	26	10.7		
Worship, Richie	7	7	42	6.0	0	16	6.0		
Fuller, Tario	6	5	51	10.2	0	27	8.5		
Kimbrough, Malik	7	4	56	14.0	1	45	8.0		
Yancey, David	6	3	37	12.3	0	20	6.2		
Mahoungou, Anthony	6 5	3 2	19	6.3	0 0	8 4	3.2		
Burgess, Jarrett Landers, Terrance	э 4	2	7 9	3.5 9.0	0	4 9	1.4 2.2		
Blough, David	7	1	8	8.0	0	8	1.1		
Total	7	179	2142	12.0	14	88	306.0		
Opponents	7	114	1344	11.8	13	42	192.0		
	No	Yds	A.v.a	тр	long				
PUNT RETURNS Kimbrough, Malik	<u>No.</u> 9	64	Avg 7.1	<u>TD</u> 0	Long 42				
Total	9	64	7.1	0	42				
Opponents	10	36	3.6	0	11				
				-					
KICK RETURNS	No.	Yds	Avg	TD	Long				
Kimbrough, Malik Lankford-Johnson, B.	13 8	256 159	19.7 19.9	0 0	36 45				
Hudson, Garrett	8 3	45	19.9	0	45 17				
Wegher, Jack	1	45 19	19.0	0	19				
Total	25	479	19.2	0	45				
Opponents	23	468	20.3	0	59				
INTERCEPTIONS		No.	Yds	Avg	TD	Long			
Robinson, Gelen		1	78	78.0	1	78			
Hayes, Josh Bailey, Markus		1 1	0 4	0.0 4.0	0 0	0 4			
Bailey, Markus Clark, Leroy		1	4 17	4.0 17.0	0	4 17			
Herman, Jimmy		1	23	23.0	0	23			
Total		5	122	24.4	1	78			
Opponents		13	163	12.5	1	41			
		Ne	V.d	A	TD	Law 7			
FUMBLE RETURNS		<u>No.</u> 0	Yds 0	Avg 0.0	<u>TD</u> 0	Long 0			
Opponents		1	19	19.0	0	19			
P.F.S.									





## **GAME NOTES - vs. PENN STATE**

## **Individual Statistics**

				P/	ATs				
SCORING	TD	FGs	Kick	Rush	Rcv	Pass	DXP	Saf	Points
Dellinger, J.D.	0	4-7	23-23	0-0	0	0-0	0	0	35
Yancey, DeAngelo	5	0-0	0-0	0-0	0	0-0	0	0	30
Hopkins, Brycen	3	0-0	0-0	0-0	0	0-0	0	0	18
Blough, David	3	0-0	0-0	0-0	0	0-1	0	0	18
Worship, Richie	2	0-0	0-0	0-0	0	0-0	0	0	12
Lankford-Johnson, B.	2	0-0	0-0	0-0	0	0-0	0	0	12
Jones, Markell	2	0-0	0-0	0-0	0	0-0	0	0	12
Herdman, Cole	2	0-0	0-0	0-0	0	0-0	0	0	12
Marshall, Bilal	2	0-0	0-0	0-0	0	0-0	0	0	12
Robinson, Gelen	1	0-0	0-0	0-0	0	0-0	0	0	6
Young, Domonique	1	0-0	0-0	0-0	0	0-0	0	0	6
Kimbrough, Malik	1	0-0	0-0	0-0	0	0-0	0	0	6
Total	24	4-7	23-23	0-0	0	0-1	0	0	179
Opponents	30	7-10	26-26	1-1	2	2-3	0	0	233
TOTAL OFFENSE	G	Plays	Rush	Pass	Total	Avg/G			
Blough, David	7	349	40	2065	2105	300.7			
Jones, Markell	6	93	408	0	408	68.0			
Lankford-Johnson, B.	7	31	201	0	201	28.7			
Worship, Richie	7	29	110	0	110	15.7			
Sindelar, Elijah	2	14	13	69	82	41.0			
Fuller Tario	G	0	22	0	22	ED			

worship, meme	'	25	110	0	110	13.7
Sindelar, Elijah	2	14	13	69	82	41.0
Fuller, Tario	6	9	32	0	32	5.3
Marshall, Bilal	7	6	14	8	22	3.1
Yancey, David	6	4	20	0	20	3.3
Posey, Cameron	7	3	10	0	10	1.4
Kimbrough, Malik	7	2	1	0	1	0.1
TEAM	4	5	-7	0	-7	-1.8
Total	7	545	842	2142	2984	426.3
Opponents	7	501	1743	1344	3087	441.0

FIELD GOALS	FGM-FGA	Pct	01-19	20-29	30-39	40-49	50-99	Lg	Blk
Dellinger, J.D.	4-7	57.1	0-0	1-2	3-4	0-1	0-0	37	0

FG SEQUENCE	Purdue	Opponents	
Eastern Kentucky	44,(30)	(35)-	
Cincinnati	28	(26)	
Nevada	(36)	27	
Maryland	35	-	
Illinois	(37),(28)	(20),(47),(34),41	
lowa	-	-	
Nebraska	-	(30),(51),45	

Numbers in (parentheses) indicate field goal was made.

PUNTING	No.	Yds	Avg	Lon	g TB	FC	120	50+	Blkd
Schopper, Joe	30	1213	40.4	57	3	8	15	4	0
Total	30	1213	40.4	57	3	8	15	4	0
Opponents	38	1542	40.6	59	3	9	14	3	1
KICKOFFS	No.	Yds	Avg	ТВ	(	DB	Retn	Net	YdLn
KICKOFFS Dellinger, J.D.	<b>No.</b> 32	<b>Yds</b> 1868	<b>Avg</b> 58.4	<b>TB</b> 7	(	) DB	Retn	Net	YdLn
				<b>TB</b> 7 7	(1 1 1	<u>DB</u>	<b>Retn</b> 468	Net 38.3	<b>YdLn</b> 26

		Indi	vidua	al St	atisti	rs -		
ALL PURPOSE	G	Rush	Rec	PR	KOR	IR	Tot	Avg/G
Jones, Markell	6	408	104	0	0	0	512	85.3
Yancey, DeAngelo	7	0	491	0	0	0	491	70.1
Lankford-Johnson, B.	7	201	75	0	159	0	435	62.1
Kimbrough, Malik	7	1	56	64	256	0	377	53.9
Young, Domonique	6	0	338	0	0	0	338	56.3
Marshall, Bilal	7	14	266	0	0	0	280	40.0
Herdman, Cole	7	0	253	0	0	0	253	36.1
Hopkins, Brycen	6	0	165	0	0	0	165	27.5
Worship, Richie	7	110	42	0	0	0	152	21.7
Posey, Cameron	7	10	122	0	0	0	132	18.9
Phillips, Gregory	7	0	99	0	0	0	99	14.1
Fuller, Tario	6	32	51	0	0	0	83	13.8
Robinson, Gelen	7	0	0	0	0	78	78	11.1
Yancey, David	6	20	37	0	0	0	57	9.5
Blough, David	7	40	8	0	0	0	48	6.9
Hudson, Garrett	7	0	0	0	45	0	45	6.4
Herman, Jimmy	6	0	0	0	0	23	23	3.8
Mahoungou, Anthony	6	0	19	0	0	0	19	3.2
Wegher, Jack	1	0	0	0	19	0	19	19.0
Clark, Leroy	7	0	0	0	0	17	17	2.4
Sindelar, Elijah	2	13	0	0	0	0	13	6.5
Landers, Terrance	4	0	9	0	0	0	9	2.2
Burgess, Jarrett	5	0	7	0	0	0	7	1.4
Bailey, Markus	7	0	0	0	0	4	4	0.6
TEAM	4	-7	0	0	0	0	-7	-1.8
Total	7	842	2142	64	479	122	3649	521.3
Opponents	7	1743	1344	36	468	163	3754	536.3



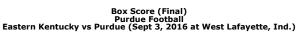


## GAME NOTES - vs. PENN STATE

	Defensive Statistics													
				-Tackles			Sacks	Pass			Fumbl		Blkd	
	DEFENSIVE LEADERS	GP	Solo	Ast	Total	TFL/Yds	No-Yards	Int-Yds	BrUp	QBH	Rcv-Yds	FF	Kick	Saf
21	Bailey, Markus	7	27	22	49			1-4	2					
3	Clark, Leroy	7	22	22	44	1.5-3		1-17			1-0			
27	Mosley, Navon	7	28	12	40									
36	Ezechukwu, Danny	7	19	18	37	1.0-2								
4	Bentley, Ja'Whaun	6	20	11	31	2.0-2			1					
13	Robinson, Gelen	7	15	15	30	2.5-22	2.0-22	1-78				1		
54	Replogle, Jake	5	18	10	28	3.0-17	1.5-14			-	1-0		-	
18	Wilson, Eddy	7	15	13	28	4.0-15	2.5-12	•	·	·	1-0		•	
1	Roberts, Brandon	5	17	7	24	1.0-4	1.0-4	•	1	•	10	•	•	·
2	Hunte, Da'Wan	5	14	, 10	24	1.0-4	1.0 4		2	•	•	•		·
26	Parker, C.J.	7	13	9	24	3.0-5		•	2	•	•	•		·
20 95	Panfil, Evan	7	12	8	22	9.5-48	4.0-38	•	•	•	•	•	•	
						9.5-40	4.0-50	•				•		
6	Norwood, Myles	5	14	4	18	•	•	•	2	·	•	•	•	
24	Cason, Tim	7	12	4	16				1	•		•		
29	Herman, Jimmy	6	5	10	15	•	•	1-23	1			•		
9	Neal, Lorenzo	5	8	3	11	3.0-19	1.0-14							
7	Gregory, Robert	7	5	5	10								1	
42	Garcia, Andy	6	4	5	9	1.5-6	1.0-4							
45	Larkin, Austin	5	3	5	8	2.0-11	1.0-8							
25	Blackmon, Antonio	6	3	4	7				1					
23	Hayes, Josh	6	5	1	6			1-0						
59	Newton, Langston	2	3	2	5									
83	Dotson, Malcolm	7	3		3									
10	Phillips, Gregory	7	2		2									
35	Cook, Wes	6	1	1	2									
20	Rose, David	3	2		2									
56	Cook, Wyatt	3	2	-	2					-			-	
41	Thieneman, Jacob	6	1	1	2					-			-	
80	Burgess, Jarrett	5	1		1	•	·	•	•	•	·	•	•	·
5	Logan, Austin	5	1		1				•	•		•		•
85	Dellinger, J.D.	7	1		1				•	•		•		•
25	Fuller, Tario	6	1	•	1	•	•	•	•	•	·	•	•	
	Criddle, Alex	3	1	1	1	•	•	•	•	•	•	•	•	
66				I	-	•		•	•		•	•		•
7	Yancey, DeAngelo	7	1	•	1		•	•	•	•	•	•		•
70	Roos, Jordan	7			1	•	•		•	•	•	•	•	
11	Blough, David	7	1	•	1			•	•			•		
72	King, Jason	7	1		1				•	•		•		
18	Posey, Cameron	7	1		1									
8	Hardy, Kamal	1		1	1				1					
46	Johnson, Race	4		1	1									
47	Henley, Shayne	3		1	1									
	Total	7	302	206	508	35-158	14-116	5-122	12		3-0	1	1	
	Opponents	7	289	188	477	29.0-125	11-96	13-163	24		3-19	6		

## **Defensive Statistic**





Score by Quarters	1	2	3	4	Total
Eastern Kentucky	8	10	0	6	24
Purdue	21	7	0	17	45

## Time 13:04

- Scoring play PUR Jones, Markell 3 yd run (Dellinger, J.D. kick), 6-64 1:56 PUR Biough, David 1 yd run (Dellinger, J.D. kick), 4-23 1:38 PUR Robinson, Gelen 78 yd interception return (Dellinger, J.D. kick) EKU CRIMMINS, Dan 10 yd pass from CONEY, Bennie (CREAMER, Neiko rush), 8-72 2:41 10:13
- 03:31 00:50
- 00:50
   EKU CRIMMINS, Dan 10 yq pass from CONEY, Bennie (CREAMER, Neiko rush), 8-72 2:41

   10:04
   PLR Yancey, De 35 yd pass from Blough, David (Dellinger, J.D. kick), 4-50 1:20

   06:07
   EKU WILLIAMS, Lucas 35 yd field goal, 14-61 3:57

   02:04
   EKU WILLIAMS, Lucas 35 yd field goal, 14-61 3:57

   12:48
   PUR Blough, David 1 yd run (WILLIAMS, Lucas kick), 8-47 2:23

   12:48
   PUR Blough, David 1 yd run (Dellinger, J.D. kick), 10-61 3:41

   04:35
   PUR Lankford-Jonnso 48 yd run (Dellinger, J.D. kick), 2-54 0:17

   01:34
   EKU FOGLE, Cameron 2 yd pass from SWAFFORD, Tyler (SWAFFORD, Tyler pass failed), 11-78 2:49
   2nd
- 4th

	EKU	PUR
FIRST DOWNS	22	25
RUSHES-YARDS (NET)	47-176	39-261
PASSING YDS (NET)	222	251
Passes Att-Comp-Int	37-20-3	44-26-1
TOTAL OFFENSE PLAYS-YARDS	84-398	83-512
Fumble Returns-Yards	0-0	0-0
Punt Returns-Yards	2-16	26
Kickoff Returns-Yards	7-160	3-76
Interception Returns-Yards	1-0	3-95
Punts (Number-Avg)	7-43.6	5-42.6
Fumbles-Lost	1-1	2-0
Penalties-Yards	4-39	2-17
Possession Time	27:45	32:15
Third-Down Conversions	10 of 20	8 of 17
Fourth-Down Conversions	1 of 1	1 of 2
Red-Zone Scores-Chances	4-5	4-5
Sacks By: Number-Yards	0-0	0-0

RUSHING: Eastern Kentucky-THOMAS, Ethan 17-60; MAUK, Maty 8-39; ENYENIHI, Henry 6-35; CONEY, Bennie 6-16; HOPKINS, K. 5-15; McCLESKY, Daryl 5-11. Purdue-Jones, Markell 24-145; Lankford-Johnso 4-58; Worship, Richie 4-20; Blough, David 4-18; Fuller, Tario 2-16; Posey, Cameron 1-4.

PASSING: Eastern Kentucky-CONEY, Bennie 13-23-0-158; MAUK, Maty 2-7-2-18; SWAFFORD, Tyler 5-6-0-46; SMITH, James 0-1-1-0. Purdue-Blough, David 25-43-1-245; Sindelar 1-1-0-6.

RECEIVING: Eastern Kentucky-BORDERS, Devin 7-77; SMITH, James 3-39; CREAMER, Neiko 3-26; MARKUSH, Ryan 2-34; FOGLE, Cameron 2-9; CLARK, Matt 1-17; PAUL, Dan 1-10; CRIMMINS, Dan 1-10. Purdue-Young 8-74; Posey, Cameron 5-41; Jones, Martell 4-24; Fuller, Tario 3-32; Marshall, Bilal 2-16; Yancey, De 1-35; Herdman, Cole 1-22; Burgess 1-4; Worship, Richie 1-3.

INTERCEPTIONS: Eastern Kentucky-BETHEL, Nigel 1-0. Purdue-Robinson, Gelen 1-78; Clark, Leroy 1-17;

FUMBLES: Eastern Kentucky-THOMAS, Ethan 1-1. Purdue-Jones, Markell 1-0; Fuller, Tario 1-0.

Eastern Kentucky (0-1) vs. Purdue (1-0) Date: Sept 3, 2016 • Site: West Lafayette, Ind. • Stadium: Ross-Ade Attendance: 32074

Kickoff time: 12:01pm • End of Game: 3:40pm • Total elapsed time: 3:39 Officials: Referee: Larry Smith; Umpire: John Hanneke; Linesman: Kole Knueppel; Line judge: Robert Davis; Back judge: Jake Kemp; Field judge: Phil Hicks; Side judge: Edward Smith; Center judge: Tom Riepenhoff; Temperature: 70 F • Wind: ENE 7mph • Weather: Sunny

### Box Score (Final) Purdue Football Cincinnati vs Purdue (Sep 10, 2016 at West Lafayette, Ind.)

Score by Quarters	1	2	3	4	Total
Cincinnati	7	14	3	14	38
Purdue	0	7	0	13	20

- Qtr
   Time
   Scoring play

   1st
   08:07
   CIN COLE, Nate 5 yd pass from MOORE, Hayden (GANTZ, Andrew kick), 3-85 1:05

   1a1:38
   CIN MOORE, Hayden 9 yd run (GANTZ, Andrew kick), 13-80 3:36

   10:30
   PUR Young 19 yd pass from Blough, David (Dellinger, J.D. kick), 9-82 3:28

   06:19
   CIN DOWDY, DJ 20 yd pass from MOORE, Hayden (GANTZ, Andrew kick), 11-75 4:11

   106:00
   CIN GANTZ, Andrew 26 yd field goal, 13-79 5:50

   4th
   14:10
   CIN COLE, Nate 28 yd pass from MOORE, Hayden (GANTZ, Andrew kick), 2-32 0:38

   10:48
   PUR Yoncey, Da 36 yd pass from Blough, David (Dellinger, J.D. kick), 4-80 1:11

   02:19
   CIN MOORE, Hayden 23 yd run (GANTZ, Andrew kick), 7-49 2:37

	CIN	PUR
FIRST DOWNS	22	29
RUSHES-YARDS (NET)	46-262	25-103
PASSING YDS (NET)	250	401
Passes Att-Comp-Int	32-19-0	57-32-5
TOTAL OFFENSE PLAYS-YARDS	78-512	82-504
Fumble Returns-Yards	0-0	0-0
Punt Returns-Yards	1-2	1-5
Kickoff Returns-Yards	2-24	3-39
Interception Returns-Yards	5-53	0-0
Punts (Number-Avg)	5-40.6	3-31.7
Fumbles-Lost	1-0	1-0
Penalties-Yards	5-45	2-24
Possession Time	30:17	29:43
Third-Down Conversions	13 of 21	10 of 17
Fourth-Down Conversions	2 of 2	1 of 1
Red-Zone Scores-Chances	4-4	2-4
Calaba Duu Numban Vanda	0.0	1 4

RUSHING: Cincinnati-LEWIS, Kahlil 1-79; BOONE, Mike 18-78; MOORE, Hayden 8-58; GREEN, Tion 16-53; DEGUARA, Josiah 1-minus 2; TEAM 2-minus 4. Purdue-Jones, Markell 15-47; Blough, David 3-33; Yancey, David 2-9; Fuller, Tario 3-5; Posey, Cameron 1-5; Worship, Richie 1-4.

PASSING: Cincinnati-MOORE, Hayden 19-32-0-250. Purdue-Blough, David 32-57-5-401.

RECEIVING: Cincinnati-COLE, Nate 6-81; GRAY, Devin 4-56; GREEN, Tion 4-39; LEWIS, Kahlil 2-32; BOONE, Mike 2-22; DOWDY, D1 1-20. Purdue-Young 8-136; Yancey, De 7-113; Phillips 3-37; Herdm 3-36; Jones, Markell 3-2; Fuller, Tario 2-19; Marshall, Bilal 2-17; Yancey, David 1-20; Landers 1-9; Posey, Cameron 1-9; Burgess 1-3. rdman, Cole

INTERCEPTIONS: Cincinnati-TYSON, Mike 3-27; GILBERT, Tyrell 1-26; THOMAS, Alex 1-0. Purdue-None.

FUMBLES: Cincinnati-BEARD, Brayden 1-0. Purdue-Jones, Markell 1-0.

Cincinnati (2-0) vs. Purdue (1-1) Date: Sep 10, 2016 • Site: West Lafayette, Ind. • Stadium: Ross-Ade Attendance: 33068

Kickoff time: 12:01 pm • End of Game: 03:26 pm • Total elapsed time: 3:25 Officials: Referee: Michael Roche; Umpire: Jeff Akers; Linesman: Adam Loudin; Line judge: Lance Thompson; Back judge: M. Griffith; Field judge: Ben Vasconcells; Side judge: Ken Bushey; Center judge: A. Calabrese; Temperature: 71 F • Wind: WSW 5MPH • Weather: Overcast





SACKS (UA-A): Eastern Kentucky-None, Purdue-None,

TACKLES (UA-A): Eastern Kentucky-NORTHINGTON, K. 6-5; SOLOMON, Buck 5-2; OWENS, Thomas 5-2; CANADY, Jeffrey 4-3; BASCOM, Ben 5-1; GLASS, Corey 3-3; TUCKER, Jared 2-3; GRACE, Kobie 4-0; PATRICK, Aaron 3-1; GRAFFREE, P. 2-2; MOORE, Tre' 2-1; PITT, Avery 1-2; FLEMING, S. 2-0; EVANS, Taquan 0-2; BETHEL, S-1, GKAFREE, P. 2-2, MOORE, INE 2-1, PTL, AVEY 1-2, FLEMING, S. 2-0, EVANS, Taquin 0-2, BEHREL, Nigel 1-0; SMITH, Lajuan 1-0; HUPHREKSON, Z 1-0; FLOYD, C. 1-0; SKIDMORE, Kagen 0-1. Purdue-Bentley 3-6; Ezechukwu 3-6; Replogle, Jake 6-2; Norwood, Myles 4-3; Roberts 4-2; Clark, Leroy 4-1; Parker, C.J. 3-2; Wilson, Eddy 2-3; Hayex, Josh 4-0; Cason, Tim 3-1; Mosley, Navon 3-1; Newton 3-1; Bailey, Markus 3-1; Gregory, Robert 2-2; Herman, Jimmy 1-2; Panfil, Evan 0-3; Robinson, Gelen 1-0; Dotson, Malcolm 1-0; Logan, Austin 1-0; Phillips 1-0; Hardy, Kamal 0-1; Criddle, Alex 0-1; Johnson, Race 0-1; Cook, Wes 0-1.

### Game Starters:

Easte	ern Ke	entucky	Purd	ue	
Pos	##	OFFENSE	Pos	##	OFFENSE
WR	88	BORDERS, Devin	WR	70	Yancey, De
WR	9	MARKUSH, Ryan	WR	50	Young
LT	79	ADEKOYA, Justin	LT	74	Patterson
LG	62	GARRETSON, Ryan	LG	72	King, Jason
С	65	STEPHENSON, Z	С	53	Barron, Kirk
RG	66	EDWARDS, Chance	RG	70	Roos, Jordan
RT	64	KOWALEWSKI, C.	RT	79	McCann, Matt
TE	18	CRIMMINS, Dan	WR	10	Phillips
SR	16	SMITH, James	WR	18	Posey, Cameron
QB	7	MAUK, Maty	QB	11	Blough, David
RB	2	SANDERS, Jared	RB	80	Jones, Markell
Pos	##	DEFENSE	Pos	##	DEFENSE
E	44	PATRICK, Aaron	Т	54	Replogle, Jake
Т	40	GRAFFREE, P.	NG	1T	Wilson, Eddy
Т	97	PITT, Avery	DE	95	Panfil, Evan
Е	96	GARCIA, Xavier	DE	13	Robinson, Gelen
LB	3	OWENS, Thomas	WLB	21	Bailey, Markus
LB	53	CANADY, Jeffrey	MLB	4	Bentley
NB	29	BASCOM, Ben	NB	1	Roberts
CB	1	BETHEL, Nigel	CB	24	Cason, Tim
S	3	OWENS, Thomas	SS	3D	Clark, Leroy
S	13	NORTHINGTON, K.	FS	27	Mosley, Navon
CB	32	SOLOMON, Buck	CB	6	Norwood, Myles

Eastern Kentucky: 4-CONEY, Bennie, 5-WILLIAMS, D., 6-ENYENIHI, Henry, 11-CREAMER, Neiko, 12-FLOYD, C., 14-SWAFFORD, Tyler, 19-WRZUSZCZAK, K., 20-THOMAS, Ethan, 22-HOPKINS, K., 23-MCCLESKY, Daryl, 24-TUCKER, Jared, 25-MORE, Tr-, 38-GRACE, Kobie, 41-REED, Fric, 43-PAUL Dan, 45-GLASS, Corey, 46-HOFMAN, Ben, 47-BUTLER, Logan, 48-WAIDEN, Kamaree, 49-LOWE, Damon, 52-HUMPHREY, C., 55-EVANS, Taquan, 56-SMITH, Laluan, 58-HOWARD, Matt, 75-SIMPSON, D., 76-WILLIMSY, Lucas, 28-CARBERA, Alex, 83-REID, Bailly, 84-FOGLE, Cameron, 84-6-EVID/D07, Jon, 86-MALONE, Tyler, 87-CLARK, Matt, 89-SCHMERBER, C., 91-FLEMING, S., 93-BURGY-VANHOOSE, 8-EVIDMORE, Yaong 48-EKIN (UNIC) 95-SKIDMORE, Kagen, 98-JEAN LOUIS, L

Purdue: 1W-Landers, 10-Knox, D.J., 2C-Blackmon, 2O-Sindelar, 2W-Mahoungou, 3O-Marshall, Bilal, 3R-Worship, Richie, 5L: Vacoobi, 5D-Logan, Austin, 6T-Criddle, Alex, 7D-Gregory, Robert, 8D-Hardy, Kamal, 9O-Kimbrough, 14-Faison, Tim, 16-Hudson, Garrett, 23-Hayes, Josh, 25-Fuller, Tairo, 26-Parker, C.J., 28-Yancey, David, 29-Herman, Jimmy, 31-Schopper, Joe, 35-Cook, Wes, 36-Ezechukwu, 37-Lankford-Johnso, 42-Garcia, Andy, 46-Johnson, Race, 47-Henley, Shayne, 55-Mendez, Michael, 56-Cook, Wyatt, 59-Newton, 64-Daniels, Johnny, 65-Makowski, Ben, 66-Cermin, Cameron, 68-Truit, Peyton, 75-Neal, Jalen, 80-Burgess, 82-Buckman, Wade, 83-Dotson, Malcolm, 84-Trussell, Jess, 85-Dellinger, J.D., 88-Herdman, Cole,

SACKS (UA-A): Cincinnati-None. Purdue-Garcia, Andy 1-0.

TACKLES (UA-A): Cincinnati-WILSON, Eric 7-2; JACOBS, Carter 6-1; GILBERT, Tyrell 5-0; KINARD, Antonio 3-2; MOUHON, Kevin 3-1; STEPHENS, L. 3-0; BROUGHTON, C. 3-0; PACE, Alex 2-1; COLEMAN, Grant 2-1; THOMAS, Alex 2-0; BANSCHBACH, C. 2-0; EDWARDS, Zach 2-0; WRIGHT, Bryan 1-1; TYSON, Mike 1-1; FITZ, Kimoni 1-1; GREEN, Tion 1-1; COPELAND, M. 1-1; BUCKLEY, D. 1-1. Purdue-Bailey, Markus 7-2; Bentley 5-3; Norwood, Myles 6-0; Mosley, Navon 4-2; Replogle, Jake 3-3; Robinson, Gelen 3-3; Clark, Leroy 2-4; Ezechukwu 4-1; Cason, Tim 3-1; Roberts 3-0; Panfil, Evan 1-1; Rose, David 1-0; Wilson, Eddy 1-0; Garcia, Andy 1-0; King, Jason 1-0; Gregory, Robert 1-0; Newton 0-1; Henley, Shayne 0-1.

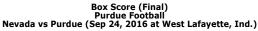
### Game Starters:

Cinci	nnati		Purd	le	
Pos	##	OFFENSE	Pos	##	OFFENSE
WR	1	LEWIS, Kahlil	WR	70	Yancey, De
WR	84	COLE, Nate	WR	50	Young
LT	79	STOUT, Ryan	LT	74	Patterson
LG	54	MINOR, Keith	LG	72	King, Jason
С	59	BOND, Deyshawn	С	53	Barron, Kirk
RG	73	LEAHY, Ryan	RG	70	Roos, Jordan
RT	71	CUNNINGHAM, K.	RT	79	McCann, Matt
TE	81	DOWDY, DJ	TE	88	Herdman, Cole
WR	21	GRAY, Devin	WR	18	Posey, Cameron
QB	8	MOORE, Hayden	QB	11	Blough, David
RB	7	GREEN, Tion	RB	80	Jones, Markell
Pos	##	DEFENSE	Pos	##	DEFENSE
E	51	FITZ, Kimoni	Т	54	Replogle, Jake
Т	96	BROUGHTON, C.	NG	1T	Wilson, Eddy
Т	99	PACE, Alex	E	95	Panfil, Evan
E	56	WILSON, Mark	RE	13	Robinson, Gelen
WLB	23	WILSON, Eric	WLB	21	Bailey, Markus
MLB	45	JENKINSON, B.	MLB	4	Bentley
SLB	5	TYSON, Mike	NB	1	Roberts
CB	13	COLEMAN, Grant	CB	24	Cason, Tim
S	4	EDWARDS, Zach	SS	3D	Clark, Leroy
S	2	GILBERT, Tyrell	FS	27	Mosley, Navon
CB	9	STEPHENS, L.	CB	6	Norwood, Myles

Cincinnati: 1J-JOHNSON, Avery, 2R-ROLLINS, Jerron, 5B-BOONE, Mike, 6-JOHNSON, T., 9J-JONES, Ryan, 10-THOMAS, Alex, 15-BEARD, Brayden, 16-GANTZ, Andrew, 18-COGSWELL, Tyler, 19-PIERCE, Davin, 20-JACOBS, Carter, 22-BUCKLEY, D., 24-CLEMENTS, Malik, 25-BANSCHBACH, C., 26-GERACI, Sam, 30-MURPHY, Chris, 41-VINCENT, Jon, 42-KINARD, Antonio, 44-COPELAND, M., 46-YOUNG, Perry, 47-BRAZILE, Landon, 48-MOUHON, Kevin, 64-STEUR, Will, 66-NIEHAUS, David, 72-CAMPBELL, G., 83-DEGUARA, Josiah, 94-BURTON, Chris, 95-WRIGHT, Bryan, 98-JOHNSON, Lyndon.

Purdue: 1W-Landers, 2X-Shuman, Brandon, 2C-Blackmon, 2W-Mahoungou, 3R-Worshin, Richie, 3O-Marshall, Bilal, Fulder, IW-Landers, Z.A.Shulhari, Bandoh, Z.C.Bokmini, Z.Wakamoli, G.K.Washidi, K.M.B.Shuller, S.G.Wakamoli, A. K. Shukamoli, A. K. Shukamoli, S.K. Wakamoli, S.K. Wakam 46-Johnson, Race, 47-Henley, Shayne, 55-Mendez, Michael, 56-Cook, Wyatt, 59-Newton, 65-Makwski, Ben, 66-Cermin, Cameron, 75-Neal, Jalen, 80-Burgess, 83-Dotson, Malcolm, 84-Trussell, Jass, 85-Dellinger, J.D., 89-Hopkins, Brycen.

**#BoilerUp** 



Score by Quarters	1	2	3	4	Total
Nevada	7	7	0	0	14
Purdue	0	10	7	7	24

 Qtr
 Time
 Scoring play

 1st
 05:00
 NEV - HENDERSON, H. 15 yd pass from STEWART, Tyler (ZUZO, Brent kick), 10-61 4:47

 2nd
 13:10
 PUR - Dellinger, J.D. 36 yd field goal, 15-58 6:50

 05:56
 NEV - BUTLER, James 6 yd pass from STEWART, Tyler (ZUZO, Brent kick), 3-20 1:19

 01:20
 PUR - Marshall, Bilal 48 yd pass from STEWART, Tyler (ZUZO, Brent kick), 7-80 1:42

 3rd
 08:03
 PUR - Jones, Markell 5 yd run (Dellinger, J.D. kick), 12-49 4:17

 4h
 01:17
 PUB - Honking Rrycen 51 yd nass from Blough, David (Dellinger, J.D. kick), 6-80 2:59

				NEV	PL	ю					
4th	01:17	PUR - Hopkins, B	Brycen 51 yd	pass from	Blough,	David	(Dellinger,	J.D.	kick),	6-80	2:5

FIRST DOWNS	18	25
RUSHES-YARDS (NET)	33-68	44-166
PASSING YDS (NET)	185	300
Passes Att-Comp-Int	33-23-0	31-21-1
TOTAL OFFENSE PLAYS-YARDS	66-253	75-466
Fumble Returns-Yards	1-19	0-0
Punt Returns-Yards	0-0	3-51
Kickoff Returns-Yards	4-53	2-65
Interception Returns-Yards	1-35	0-0
Punts (Number-Avg)	5-45.8	0-0.0
Fumbles-Lost	0-0	3-3
Penalties-Yards	1-10	4-50
Possession Time	28:09	31:51
Third-Down Conversions	9 of 15	11 of 15
Fourth-Down Conversions	0 of 0	2 of 3
Red-Zone Scores-Chances	2-4	2-4
Sacks By: Number-Yards	1-4	5-38

RUSHING: Nevada-BUTLER, James 14-38; STEWART, Tyler 15-10; MUHAMMAD, Ahki 1-9; KINCAIDE, J. 2-7; GANGI, Ty 1-4. Purdue-Jones, Markell 22-124; Fuller, Tario 4-11; Worship, Richie 4-10; Yancey, David 1-9; Blough, David 7-6; Lankford-Johnso 5-5; Posey, Cameron 1-1.

PASSING: Nevada-STEWART, Tyler 22-29-0-178; TEAM 0-2-0-0; GANGI, Ty 1-2-0-7. Purdue-Blough, David 21-30-1-300; Marshall, Bilal 0-1-0-0.

RECEIVING: Nevada-BUTLER, James 6-44; DEMPS, Wyatt 5-41; HENDERSON, H. 4-35; RICHARDSON, J. 4-35; CELIS, Andrew 3-21; GIPSON, Jarred 1-9. Purdue-Yancey, De 7-78; Marshall, Bilal 5-82; Young 3-22; Posey, Cameron 2-16; Hopkins, Brycen 1-51; Herdman, Cole 1-20; Lankford-Johnso 1-16; Jones, Markell 1-15.

INTERCEPTIONS: Nevada-SAWYER, Jaden 1-35. Purdue-None

FUMBLES: Nevada-None. Purdue-Jones, Markell 2-2; Lankford-Johnso 1-1.

Nevada (2-2) vs. Purdue (2-1) Date: Sep 24, 2016 • Site: West Lafayette, Ind. • Stadium: Ross-Ade Attendance: 41607

Kickoff time: 12:01 pm • End of Game: 3:04 • Total elapsed time: 3:03 Officials: Referee: Mike Cannon; Umpire: Ed Feaster; Linesman: John Wiercinski; Line judge: John Quinn; Back judge: Todd Ransom; Field judge: Gary Powers; Side judge: Sott McElwee; Center judge: Patrick Holt; Temperature: 68 F • Wind: E 7 mph • Weather: Mostly Cloudy

Box Score (Final) Purdue Football
Purdue vs Maryland (Oct 01, 2016 at College Park, Md.)

Score by Quarters	1	2	3	4	Total
Purdue	0	0	0	7	7
Maryland	8	21	7	14	50

- Qtr
   Time
   Scoring play

   1st
   06:59
   UMO Morgan, T. 11 yd pass from Hills, P. (Goins, K. pass from Rowe, C.), 6-80 1:58

   13:35
   UMO Harrison, L. 62 yd run (Greene, A. kick), 2-79 1:11

   10:08
   UMD Johnson, T. 8 yd run (Greene, A. kick), 6-39 1:30

   00:11
   UMD Harling, P. 11 yd run (Greene, A. kick), 8-91 3:58

   307
   07:27
   UMD Magan, T. 5 yd pass from Hills, P. (Greene, A. kick), 6-81 3:02

   4th
   13:30
   PUR Herdman, Cole 4 yd pass from Blough, David (Dellinger, J.D. kick), 12-55 4:33

   12:10
   UMD Johnson, T. 48 yd run (Greene, A. kick), 4-50 1:11
   07:12

   UMD Herdman, Cole 4 yd pass from Blough, David (Dellinger, J.D. kick), 12-55 4:33
   12:10

   07:12
   UMD Johnson, T. 48 yd run (Greene, A. kick), 4-50 1:11
   07:12

	PUR	UMD
FIRST DOWNS	16	19
RUSHES-YARDS (NET)	27-10	46-400
PASSING YDS (NET)	195	96
Passes Att-Comp-Int	53-22-1	17-9-1
TOTAL OFFENSE PLAYS-YARDS	80-205	63-496
Fumble Returns-Yards	0-0	0-0
Punt Returns-Yards	1-3	2-4
Kickoff Returns-Yards	8-137	2-51
Interception Returns-Yards	1-4	1-0
Punts (Number-Avg)	8-38.4	5-40.0
Fumbles-Lost	0-0	2-1
Penalties-Yards	8-69	11-92
Possession Time	31:44	28:16
Third-Down Conversions	6 of 20	5 of 12
Fourth-Down Conversions	2 of 5	1 of 1
Red-Zone Scores-Chances	1-4	5-5
Sacks By: Number-Yards	4-34	6-45

RUSHING: Purdue-Jones, Markell 12-23; Sindelar 1-13; Yancey, David 1-2; TEAM 1-minus 1; Worship, Richie 1-minus 1; Blough, David 11-minus 26. Maryland-Johnson, T. 7-204; Harrison, L. 6-78; Funk, J. 6-33; Goins, K. 3-24; Pigrome, T. 3-19; Hills, P. 10-18; Morgan, T. 2-16; Turner, D. 1-4; Brown, W. 5-2; Edmunds, T. 2-2; TEAM 1-0.

PASSING: Purdue-Blough, David 18-41-0-132; Sindelar 4-12-1-63. Maryland-Hills, P. 8-13-1-87; Pigrome, T. 1-4-0-9

RECEIVING: Purdue-Young 4-47; Yancey, De 4-40; Herdman, Cole 4-23; Phillips 3-43; Posey, Cameron 2-12; Jones, Markell 2-6; Hopkins, Brycen 1-14; Mahoungou 1-8; Marshall, Bilal 1-2. Maryland-Morgan, T. 5-46; Brown, W. 1-20; Moore, D. 1-15; Funk, J. 1-9; Harrison, L. 1-6.

INTERCEPTIONS: Purdue-Bailey, Markus 1-4. Maryland-Hill, A. 1-0

FUMBLES: Purdue-None. Maryland-Pigrome, T. 1-0; Hills, P. 1-1.

Purdue (2-2,0-1) vs. Maryland (4-0,1-0) Date: Oct 01, 2016 • Site: College Park, Md. • Stadium: Maryland Stadium Attendance: 41206

(ickoff time: 3:42 PM • End of Game: 7:02 PM • Total elapsed time: 3:20 Officials: Refere: Mike Kluczynski; Umpire: Tim Owens Linesman: Kelly Saalfeld; Line judge: Rick Kruger; Back judge: Scott Buchanan; Field judge: D. Pender; Slde judge: Scott McElweg: Center judge: Jason Nickleby; Temperature: 63 deg • Wind: NE 4 mph • Weather: Cloudy



SACKS (UA-A): Nevada-RUSH, Korey 1-0. Purdue-Wilson, Eddy 1-1; Panfil, Evan 2-0; Larkin, Austin 1-0; Replogle, Jake 0-1.

TACKLES (UA-A): Nevada-BERTRANDO, Alex 9-2; RUFUS, Asauni 8-1; CHOUDJA, P. 7-1; SEWELL, Gabe 4-1; Harchells (0rA): Nevada/Berkerkindb, Alex 2-2; Kordo, Sadalii 8-1; ChOUDA; P. 7-1; Sewellt, Gabe 4-1; MITCHELL; 4-0; MEYER, Kalei 3-1; JOHNSON, K. 3-1; BABER, Dameon 2-2; RUSH, Korey 2-1; SILVA, Jordan 1-2; WILSON, Travis 2-0; MCDADE, Jarius 2-0; REED, Malik 2-0; SAWYER, Jaden 2-0; SEKONA, Hausia 1-1; MUHAMMAD, EJ 1-1; MOODY, Elijah 1-0; FARNSWORTH, Wes 1-0; LEALAO, Nakita 0-1; ZUZO, Brent 0-1. Purdue-Hunte, Da'Wan 6-2; Bentley 6-1; Roberts 5-0; Panfil, Evan 5-0; Ezechukwu 4-0; Mosley, Navon 4-0; Clark, Leroy 3-1; Replogle, Jake 2-2; Norwood, Myles 3-0; Bailey, Markus 3-0; Cason, Tim 2-1; Robinson, Gelen 2-0; Wilson, Eddy 1-1; Parker, C.J. 1-0; Fuller, Tario 1-0; Larkin, Austin 1-0; Blackmon 1-0; Neal, Lorenzo 1-0; Blough, David 1-0.

Purdue

### Game Starters:

Nevada

Neva	ua		Puru	le	
Pos	##	OFFENSE	Pos	##	OFFENSE
WR	19	DEMPS, Wyatt	WR	70	Yancey, De
WR	83	CELIS, Andrew	WR	50	Young
LT	79	HENRY, Jacob	LT	75	Neal, Jalen
LG	72	MACAULEY, J.	LG	72	King, Jason
С	62	GOLTRY, Nathan	С	53	Barron, Kirk
RG	63	ECHEVERIA, D.	RG	70	Roos, Jordan
RT	73	CORBETT, Austin	RT	66	Cermin, Cameron
TE	47	GIPSON, Jarred	TE	88	Herdman, Cole
WR	84	RICHARDSON, J.	WR	18	Posey, Cameron
QB	15	STEWART, Tyler	QB	11	Blough, David
RB	20	BUTLER, James	RB	80	Jones, Markell
110	20				Sorres, Hariten
Pos	##	DEFENSE	Pos	##	DEFENSE
					,
Pos	##	DEFENSE	Pos	##	DEFENSE
Pos E T T	<b>##</b> 90 91 99	DEFENSE REED, Malik MEYER, Kalei RUSH, Korey	Pos T NG E	<b>##</b> 54 1T 95	DEFENSE Replogle, Jake
Pos E T	<b>##</b> 90 91	DEFENSE REED, Malik MEYER, Kalei	Pos T NG	## 54 1T	DEFENSE Replogle, Jake Wilson, Eddy
Pos E T T	<b>##</b> 90 91 99	DEFENSE REED, Malik MEYER, Kalei RUSH, Korey	Pos T NG E	<b>##</b> 54 1T 95	DEFENSE Replogle, Jake Wilson, Eddy Panfil, Evan
Pos E T T E	<b>##</b> 90 91 99 95 56 8	DEFENSE REED, Malik MEYER, Kalei RUSH, Korey CHOUDJA, P.	Pos T NG E RE	## 54 1T 95 13	DEFENSE Replogle, Jake Wilson, Eddy Panfil, Evan Robinson, Gelen
Pos E T T E LB	<b>##</b> 90 91 99 95 56	DEFENSE REED, Malik MEYER, Kalei RUSH, Korey CHOUDJA, P. BERTRANDO, Alex	Pos T NG E RE WLB	## 54 1T 95 13 21	DEFENSE Replogie, Jake Wilson, Eddy Panfil, Evan Robinson, Gelen Bailey, Markus
Pos E T E LB CB LB CB CB	<b>##</b> 90 91 99 95 56 8 7 26	DEFENSE REED, Malik MEYER, Kalei RUSH, Korey CHOUDJA, P. BERTRANDO, Alex SAWYER, Jaden SEWELL, Gabe JOHNSON, K.	Pos T NG E RE WLB MLB CB CB	## 54 1T 95 13 21 4 1 2D	DEFENSE Replogle, Jake Wilson, Eddy Panfil, Evan Robinson, Gelen Bailey, Markus Bentley
Pos E T E LB CB LB CB FS	## 90 91 99 95 56 8 7 26 2	DEFENSE REED, Malik MEYER, Kalei RUSH, Korey CHOUDJA, P. BERTRANDO, Alex SAWYER, Jaden SEWELL, Gabe JOHNSON, K. RUFUS, Asauni	Pos T NG E RE WLB MLB CB CB SS	## 54 1T 95 13 21 4 1	DEFENSE Replogle, Jake Wilson, Eddy Panfil, Evan Robinson, Gelen Bailey, Markus Bentley Roberts Hunte, Da'Wan Parker, C.J.
Pos E T E LB CB LB CB CB	<b>##</b> 90 91 99 95 56 8 7 26	DEFENSE REED, Malik MEYER, Kalei RUSH, Korey CHOUDJA, P. BERTRANDO, Alex SAWYER, Jaden SEWELL, Gabe JOHNSON, K.	Pos T NG E RE WLB MLB CB CB	## 54 1T 95 13 21 4 1 2D	DEFENSE Replogle, Jake Wilson, Eddy Panfil, Evan Robinson, Gelen Bailey, Markus Bentley Roberts Hunte, Da'Wan

Nevada: 08-CHRISTIAN, D., 3-MUHAMMAD, Ahki, 4-MUHAMMAD, EJ, 6-GANGI, Ty, 10-JACKSON, L.J., 12-HENDERSON, H., 17-JOSEPH, Jarid, 18-MOODY, Elijah, 22-LYNCH, Akeel, 23-MOORE, Kelton, 24-KINCAIDE, J., 31-UZOMA, Randy, 33-WIGHT, Blake, 34-WILSON, Travis, 35-BRAND, Riley, 38-LACADEN, Jacob, 40-ZUZO, Brent, 42-FANNSWORTH, Wes, 45-CARROW, Austin, 46-BOY, Aex, 50-PAULHUS, Austin, 53-ROSENTRETER, T., 55-LEALAO, Nakita, 64-KREPSZ, Sean, 78-MCDADE, Jarius, 81-GONZALEZ, V., 82-MELCHER, Tucker, 86-SCOTT, Brandon, 93-SILVA, Jordan, 96-SEKONA, Hausia.

Purdue: 2C-Blackmon, 2W-Mahoungou, 3R-Worship, Richie, 3D-Clark, Leroy, 3O-Marshall, Bilal, 4R-Beeler, Lane, Fulder 20 blockmini , Al' Handungu, Jir Holang, Kuler 30 Kang, Ediry, 30 Haasaan, Dao, Holen, Deer, Ed 50-Logan, Austin, 6T-Criddle, Alex, 7D-Gregory, Robert, 9D-Neal, Lorenzo, 90-Kimbrough, 10-Phillips, 16-Hudson, Garrett, 23-Hayes, Josh, 24-Cason, Tim, 25-Fuller, Tario, 28-Yancey, David, 29-Herman, Jimmy, 31-Schopper, Joe, 35-Cook, Wes, 36-Ezechukwu, 37-Lankford-Johnso, 41-Thieneman, J., 42-Garcia, Andy, 45-Larkin, Austin, 55-Mendez, Michael, 65-Makowski, Ben, 83-Dotson, Malcolm, 84-Trussell, Jess, 85-Dellinger, J.D., 89-Hopkins, Brycen.

SACKS (UA-A): Purdue-Wilson, Eddy 1-0; Roberts 1-0; Replogle, Jake 1-0; Robinson, Gelen 1-0. Maryland-Braglio, R. 2-0; Aniebonam, J. 1-1; Carter, J. 1-0; Ukandu, A. 1-0; Cockerille, S. 0-1.

TACKLES (UA-A): Purdue-Replogle, Jake 6-1; Robinson, Gelen 4-2; Bailey, Markus 4-1; Mosley, Navon TACKLES (UA-A): Purdue-Replogle, Jake 6-1; Robinson, Gelen 4-2; Bailey, Markus 4-1; Mosley, Navor 4-1; Roberts 4-0; Ezechukwu 3-1; Parker, C.J. 3-1; Clark, Leroy 3-1; Bentley 3-0; Cook, Wyatt 2-0; Wilson, Eddy 2-0; Hunte, Da'Wan 1-1; Dotson, Malcolm 1-0; Herman, Jimmy 1-0; Neal, Lorenzo 1-0; Dellinger, J.D. 1-0; Thieneman, J. 1-0; Gregory, Robert 0-1. Maryland-Likely, W. 6-2; Cockerille, S. 5-2; Carter, J. 5-1; Braglio, R. 3-1; Aniebonam, J. 3-1; Ukandu, A. 2-2; Hill, A. 3-0; Savage, D. 2-1; Keihn, M. 0-3; Ross, J. 2-0; Davisi, I. 2-0; Jackson, J. 2-0; Daniels, Elis. 2-0; Dunn, M. 1-0; Jacobs, L. 1-0; Shepherd, B. 1-0; Edmunds, T. 1-0; Opara, K. 1-0; Goins, K. 1-0; Lane, D. 1-0; Kulka, B. 1-0; Walker, C. 1-0; Woods, J. 1-0; Ellis, T. 0-1.

### Game Starters:

Purdu	ie		Maryl	and	
Pos	##	OFFENSE	Pos	##	OFFENSE
WR	70	Yancey, De	WR	1	Moore, D.
WR	18	Posey, Cameron	WR	19	Morgan, T.
LT	75	Neal, Jalen	WR	8	Jacobs, L.
LG	72	King, Jason	TE	48	Hayward, D.
С	53	Barron, Kirk	Т	76	Dunn, M.
RG	70	Roos, Jordan	G	63	Minter, M.
RT	66	Cermin, Cameron	С	64	Moore, B.
TE	88	Herdman, Cole	G	79	Shelton, M.
WR	50	Young	Т	58	Prince, D.
QB	11	Blough, David	RB	9	Edmunds, T.
RB	80	Jones, Markell	QB	11	Hills, P.
Pos	##	DEFENSE	Pos	##	DEFENSE
DT	54	Replogle, Jake	END	90	Braglio, R.
NG	9D	Neal, Lorenzo	NOSE	57	Opara, K.
DE	95	Panfil, Evan	TACK	96	Kulka, B.
DE	13	Robinson, Gelen	BUCK	41	Aniebonam, J.
MIKE	21	Bailey, Markus	NICK	4	Likely, W.
BUCK	4	Bentley	WILL	2	Cockerille, S.
LCB	2D	Hunte, Da'Wan	WILL	23	Carter, J.
SS	27	Mosley, Navon	CB	27	Hill, A.
FS	26	Parker, C.J.	S	26	Savage, D.
RCB	24	Cason, Tim	S	10	Woods, J.
NB					

Purdue: 1W-Landers, 1T-Wilson, Eddy, 2W-Mahoungou, 2O-Sindelar, 3O-Marshall, Bilal, 3R-Worship, Richie, 3D-Clark, Leroy, 6-Norwood, Myles, 7D-Gregory, Robert, 9O-Kimbrough, 10-Phillips, 16-Hudson, Garrett, 20-Rose, David, 25-Fuller, Tario, 28-Yancey, David, 29-Herman, Jimmy, 31-Schopper, Joe, 35-Cook, Wes, 36-Ezechukwu, 37-Lankford-Johnso, 41-Thieneman, J., 45-Larkin, Austin, 56-Cook, Wyatt, 65-Makowski, Ben, 79-McCann, Matt, 83-Dotson, Malcolm, 84-Trussell, Jess, 85-Dellinger, J.D., 89-Hopkins, Brycen.

Maryland: 1W-Turner, D., 1D-Daniels, Elij., 2H-Harrison, L., 3-Greene, A., 3P-Pigrome, T., 4S-Shinsky, M., 5-Brown, W., 5S-Shepherd, B., 6-Johnson, T., 6D-Collins, M., 7Q-Rowe, C., 13-Lane, D., 15-Keihn, M., 17-Elils, T., 18-Walker, C., 22-Davis, I., 29-Daniels, Elis., 30-Goins, K., 31-Egbuaba, N., 32-Ross, J., 33-Stefanelli, A., 34-Funk, J., 43-Brooks, J., 44-Isaacs, A., 51-Oliveira, M., 53-Boulware, Q., 54-Dulaney, J., 55-Gray, D., 69-Marchese, J., 70-Christie, S., 75-Davis, T., 82-Edwards, A., 83-Culmer, M., 88-Lees, W., 92-Burkett, C., 95-Ukandu, A., 97-Sutton, D..



## **GAME NOTES - vs. PENN STATE**

# Box Score (Final) Purdue Football Purdue vs Illinois (Oct 08, 2016 at Champaign, Ill.)

Score by Quarters	1	2	3	4	ОТ	Total
Purdue	7	14	3	7	3	34
Illinois	3	13	7	8	0	31

### **Qtr Time** 1st 08:58

- 2nd
- Time
   Scoring play

   08:58
   ILL McLaughlin,C. 20 yd field goal, 7-78 3:16

   02:02
   PUR Blough, David 9 yd run (Dellinger, J.D. kick), 9-49 3:45

   14:56
   ILL McLaughlin,C. 47 yd field goal, 6-31 2:06

   09:59
   PUR Lankford-Johnson, B. 32 yd run (Dellinger, J.D. kick), 10-81 4:57

   05:11
   ILL Crouch, Chayce 26 yd run (McLaughlin,C. kick), 11-77 4:48

   03:07
   PUR Kimbrough, Malik 45 yd pass from Blough, David (Dellinger, J.D. kick), 6-75 2:04

   00:29
   ILL McLaughlin,C. 34 yd field goal, 7-49 2:43

   03:30
   ILL Crouch, Chayce 3 yd run (McLaughlin,C. kick), 7-86 3:03

   03:38
   PUR Dellinger, J.D. 37 yd field goal, 7-47 2:42

   12:34
   ILL Foster,K. 3 yd run (Turner, Malik pass from Crouch, Chayce), 8-75 3:04

   09:55
   PUR Worship, Richie 8 yd run (Dellinger, J.D. kick), 6-69 2:39

   15:00
   PUR Vellinger, J.D. 23
- 3rd
- 4th
- от

	PUR	ILL
FIRST DOWNS	25	24
RUSHES-YARDS (NET)	41-231	46-315
PASSING YDS (NET)	228	184
Passes Att-Comp-Int	37-23-2	23-14-0
TOTAL OFFENSE PLAYS-YARDS	78-459	69-499
Fumble Returns-Yards	0-0	0-0
Punt Returns-Yards	1-7	2-3
Kickoff Returns-Yards	5-106	5-92
Interception Returns-Yards	0-0	2-33
Punts (Number-Avg)	4-42.0	5-40.2
Fumbles-Lost	0-0	2-1
Penalties-Yards	5-45	12-125
Possession Time	30:06	29:54
Third-Down Conversions	9 of 16	3 of 11
Fourth-Down Conversions	0 of 1	0 of 0
Red-Zone Scores-Chances	4-4	4-5
Sacks By: Number-Yards	0-0	0-0

RUSHING: Purdue-Lankford-Johnson, B. 18-127; Worship, Richie 13-60; Blough, David 7-36; Marshall, Bilal 2-9; TEAM 1-minus 1. Illinois-Crouch, Chayce 17-137; Corbin, Reggie 11-92; Foster, K. 16-55; Vaughn,Ke'Shawn 2-31.

PASSING: Purdue-Blough, David 22-35-2-220; TEAM 0-1-0-0; Marshall, Bilal 1-1-0-8. Illinois-Crouch, Chayce 10-14-0-142; Lunt, Wes 4-9-0-42.

RECEIVING: Purdue-Young, Domonique 6-59; Kimbrough, Malik 3-51; Yancey, DeAngelo 3-33; Lankford-Johnson, B. 3-12; Worship, Richie 2-24; Yancey, David 2-17; Posey, Cameron 2-15; Herdman, Cole 1-9; Blough, David 1-8. Illinois-Turner, Malik 9-129; White, Tyler 2-13; Corbin, Reggie 1-30; Grant, Zach 1-9; Foster, K. 1-3.

INTERCEPTIONS: Purdue-None. Illinois-Nickerson, Hardy 2-33

FUMBLES: Purdue-None. Illinois-Taylor, D.J. 1-0; Crouch, Chayce 1-1.

Purdue (3-2,1-1) vs. Illinois (1-4,0-2) Date: Oct 08, 2016 • Site: Champaign, Ill. • Stadium: Memorial Stadium Attendance: 42912

Kickoff time: 2:42 pm • End of Game: 6:30 pm • Total elapsed time: 3:48 Controller: L'Arrie Service Se

# Box Score (Final) Purdue Football Iowa vs Purdue (Oct 15, 2016 at West Lafayette, Ind.)

Score by Quarters	1	2	3	4	Total
Iowa	21	14	7	7	49
Purdue	0	7	7	21	35

Qu	Time	Scoring play
1st	08:57	IOWA - Daniels, LeShun 1 yd run (Duncan, Keith kick), 8-67 2:55
	02:20	IOWA - Beathard, C.J. 15 yd run (Duncan, Keith kick), 13-63 5:44

- 2nd 03:48
- 3rd
- 02:20
   10WA Beathard, C.J. 15 yd run (Duncan, Keith kick), 13-63 5:44

   00:90
   10WA McCaron, Riley 42 yd pass from Beathard, C.J. (Duncan, Keith kick), 4-54 1:25

   03:48
   10WA Daniels, LeShun 4 yd run (Duncan, Keith kick), 6-80 3:11

   01:29
   PUR Hopkins, Brycen 25 yd pass from Blough, David (Dellinger, J.D. kick), 5-74 2:19

   01:18
   10WA Wadley, Akrum 75 yd run (Duncan, Keith kick), 1-75 0:11

   80:60
   PUR Herdman, Cole 53 yd pass from Blough, David (Dellinger, J.D. kick), 5-74 2:19

   08:10
   PUR Herdman, Cole 53 yd pass from Blough, David (Dellinger, J.D. kick), 5-80 3:00

   08:40
   PUR Marshall, Billa 7 yd pass from Blough, David (Dellinger, J.D. kick), 5-80 3:00

   05:41
   IVMA King, Desmond 11 yd interception return (Duncan, Keith kick), 4-98 0:46

   01:41
   IVMA King, Desmond 14 yd interception return (Duncan, Keith kick), 7-75 1:27
   4th

	IOWA	PUR
FIRST DOWNS	24	24
RUSHES-YARDS (NET)	53-365	21-47
PASSING YDS (NET)	155	458
Passes Att-Comp-Int	20-12-0	59-30-1
TOTAL OFFENSE PLAYS-YARDS	73-520	80-505
umble Returns-Yards	0-0	0-0
Punt Returns-Yards	2-11	0-0
lickoff Returns-Yards	2-29	2-15
nterception Returns-Yards	1-41	0-0
unts (Number-Avg)	6-34.0	5-41.4
umbles-Lost	0-0	0-0
enalties-Yards	12-94	6-38
Possession Time	36:06	23:54
hird-Down Conversions	9 of 16	5 of 15
ourth-Down Conversions	1 of 1	2 of 5
Red-Zone Scores-Chances	4-4	1-1
acks By: Number-Yards	1-15	3-26

RUSHING: Iowa-Wadley, Akrum 15-176; Daniels, LeShun 23-150; Smith, Jerminic 1-45; Beathard, C.J. 10-0; TEAM 1-minus 2; Akinribade, T. 3-minus 4. Purdue-Jones, Markell 9-33; Lankford-Johnson, B. 3-9; Worship, Richie 3-9; Marshall, Bilal 1-5; TEAM 1-minus 3; Blough, David 4-minus 6.

PASSING: Iowa-Beathard, C.J. 10-17-0-140; Stanley, Nathan 2-3-0-15. Purdue-Blough, David 30-59-1-458.

RECEIVING: Iowa-McCarron, Riley 4-74; Kittle, George 2-31; Wadley, Akrum 2-25; Fant, Noah 2-15; Kelly, Austin 1-5; Smith, Jerminic 1-5. Purdue-Herdman, Cole 7-104; Marshall, Bilal 4-65; Jones, Markell 4-30; Worship, Richie 4-15; Hopkins, Brycen 3-80; Lankford-Johnson, B. 3-47; Yancey, DeAngelo 2-92; Mahoungou, Anthony 2-11; Phillips, Gregory 1-14.

INTERCEPTIONS: Iowa-King, Desmond 1-41. Purdue-None

FUMBLES: Iowa-None, Purdue-None

Iowa (5-2,3-1) vs. Purdue (3-3,1-2) Date: Oct 15, 2016 • Site: West Lafayette, Ind. • Stadium: Ross-Ade Attendance: 40239

Kickoff time: 12:01 pm • End of Game: 3:46pm • Total elapsed time: 3:45 Officials: Referee: Mike Cannon; Umpire: Ken Zelmanski; Linesman: Kelly saalfeld; Line judge: John Quinn; Back Judge: Scott Buchanan; Field Judge: John Roggeman; Side Judge: Scott McElwee; Center judge: Bryan Banks; Temperature: 67 • Wind: SSW 14mp • Weather: Cloudy





### SACKS (UA-A): Purdue-None, Illinois-None,

TACKLES (UA-A): Purdue-Mosley, Navon 8-5; Clark, Leroy 2-9; Bailey, Markus 1-10; Herman, Jimmy 2-5; Robinson, Gelen 2-4; Larkin, Austin 1-5; Roberts, Brandon 1-5; Blackmon, Antonio 1-3; Wilson, Eddy Addition, Gerein 2-4, Larkin, Austrin 1-5, Koberts, Brandon 1-5, Backholin, Antonio 1-5, Winslin, Euro 0-4; Garcia, Andy 0-4; Replogle, Jakk 1-2; Hunte, Da'Wan 1-2; Ezechukwu, Danny 0-3; Panlin, Evan 0-3; Norwood, Myles 1-1; Gregory, Robert 1-1; Parker, C.J. 0-2; Neal, Lorenzo 1-0; Cook, Wes 1-0; Phillips, Gregory 1-0; Rose, David 1-0; Posey, Cameron 1-0. Illinois-Watson, Tre 4-9; Dunlap, Jaylen 6-5; Nickerson, Hardy 1-7; Nelson, Patrick 1-5; James, Chris 1-4; Barton, Taylor 1-4; Clements, C. 1-4; Smoot,Dawuane 1-4; Bain,Rob 1-4; Mosely,Darius 2-2; President,Gimel 2-2; Jones,Julian 2-1; Green,Stanley 1-2; Phillips,C. 1-2; Hayes,Ahmari 2-0; Echard,Nathan 0-2; Jackson,Kenyon 0-2; Harding, Dele 0-2; Sumpter, Frank 1-0; Watkins, Cameron 0-1.

### Game Starters:

Purdue		Illinois			
Pos	##	OFFENSE	Pos	##	OFFENSE
QB	11	Blough, David	QB	1C	Lunt,Wes
RB	37	Lankford-Johnson, B.	RB	2A	Corbin,Reggie
WR	70	Yancey, DeAngelo	WR	88	Grant,Zach
WR	18	Posey, Cameron	WR	19	Hardee,Justin
RT	79	McCann, Matt	WR	1B	Turner,Malik
LG	72	King, Jason	LT	57	Schmidt,Austin
С	53	Barron, Kirk	TE	87	White, Tyler
RG	70	Roos, Jordan	LG	72	Megginson,Gabe
LT	66	Cermin, Cameron	С	71	Spencer, Joe
TE	88	Herdman, Cole	RG	53	Allegretti,N.
WR	50	Young, Domonique	RT	67	DiLauro,C.
_			_		
Pos	##	DEFENSE	Pos	##	DEFENSE
DT	54	Replogle, Jake	DE	91	Smoot,Dawuane
NG	1T	Wilson, Eddy	DT	11	Clements,C.
DE	45	Larkin, Austin	DT	95	Jackson,Kenyon
BUCK		Herman, Jimmy	DE	6	Phillips,C.
WILL	21	Bailey, Markus	CB	12	James,Chris
LCB	24	Cason, Tim	MLB	10	Nickerson, Hardy
S	3D	Clark, Leroy	SLB	33	Watson, Tre
FS	27	Mosley, Navon	CB	1	Dunlap, Jaylen
RCB	2D	Hunte, Da'Wan	FS	3	Barton, Taylor
NB	1	Roberts, Brandon	SS	21	Nelson,Patrick
DE	95		CB	24	Mosely, Darius

Purdue: 2C-Blackmon, Antonio, 3R-Worship, Richie, 3O-Marshall, Bilal, 4-Bentley, Ja'Whaun, 5D-Logan, Austin, Purdue: 2C-blackmont, Antonio, Sr-Worship, RCIne, SO-Marshan, Join, 4-Benuey, Ja Wilauh, SO-Ugari, Austin, 6-Norwood, Myles, 7D-Gregory, Robert, 9O-Kimbrough, Malk, 9D-Neal, Lorenzo, 10-Phillips, Gregory, 13-Robinson, Gelen, 16-Hudson, Garrett, 20-Rose, David, 23-Hayes, Josh, 25-Fuller, Tario, 26-Parker, C.J., 28-Yancey, David, 31-Schopper, Joe, 35-Cook, Wes, 36-Ezechukwu, Danny, 41-Thieneman, Jacob, 42-Garcia, Andy, 47-Henley, Shayne, 65-Makowski, Ben, 75-Neal, Jalen, 80-Burgess, Jarrett, 83-Dotson, Malcolm, 84-Trussell, Jess, 85-Dellinger, J.D., 90-Colmery, Will.

Illinois: 1G-Holcombe, Z., 2-Jones, Julian, 4A-Taylor, D.J., 5-Crawford, James, 5A-Vaughn, Ke'Shawn, 5C-Solomon, Adam, 7A-Crouch, Chayce, 9-Harding, Dele, 13-Frain, Ryan, 14-President, Gimel, 16-Bain, Rob, 17-Green, Stanley, 22-Foster, K., 23-Sumpter, Frank, 27-Hayes, Ahmari, 30-Hylton, Julian, 31-Watkins, Cameron, Jarvillians, J. S. Hansen, J. S. Karsen, J. Marka, S. K. Karsen, J. K. Karsen, K. Karsen, J. K. Karsen, K.

SACKS (UA-A): Iowa-TEAM 1-0. Purdue-Panfil, Evan 2-0; Robinson, Gelen 1-0.

TACKLES (UA-A): Iowa-Bower, Bo 7-3; Jewell, Josey 4-3; Taylor, Miles 3-1; Hesse, Parker 3-1; King, Desmond 3-1; Rugamba, Manny 2-1; Ekakitie, Faith 2-0; Nelson, Matt 2-0; Hockaday, Jack 2-0; Snyder, Brandon 1-1; Niemann, Ben 1-1; Jones, Amani 1-0; Mabin, Greg 1-0; Nelson, Anthony 1-0; Bazata, Nathan 1-0; Jackson, Josh 1-0; TEAM 1-0; Johnson, Jaleel 0-1; Brincks, Sam 0-1. Purdue-Bailey, Markus 7-4, Jackson, Josh 1 O, Jacka I O, Johnson, Jacke D T, Johnson, Jackson J, Jac 0-1.

### Game Starters:

Iowa		Purdue			
Pos	##	OFFENSE	Pos	##	OFFENSE
WR	83	McCarron, Riley	WR	70	Yancey, DeAngelo
SE	9	Smith, Jerminic	WR	18	Posey, Cameron
LT	52	Jones, Amani	LT	66	Cermin, Cameron
LG	69	Render, Keegan	LG	72	King, Jason
С	78	Daniels, James	С	53	Barron, Kirk
RG	79	Welsh, Sean	RG	70	Roos, Jordan
RT	75	Boettger, Ike	RT	79	McCann, Matt
TE	46	Kittle, George	TE	88	Herdman, Cole
QB	16	Beathard, C.J.	WR	30	Marshall, Bilal
TE	86	Pekar, Peter	QB	11	Blough, David
RB	29	Daniels, LeShun	RB	80	Jones, Markell
Pos	##	DEFENSE	Pos	##	DEFENSE
LE	96	Nelson, Matt	E	95	Panfil, Evan
LT	67	Johnson, Jaleel	Т	9D	Neal, Lorenzo
RT	99	Bazata, Nathan	NG	1T	Wilson, Eddy
RE	40	Hesse, Parker	E	13	Robinson, Gelen
WLB	41	Bower, Bo	WLB	21	Bailey, Markus
MLB	43	Jewell, Josey	MLB	29	Herman, Jimmy
OLB	44	Niemann, Ben	BLB	36	Ezechukwu, Danny
CB	13	Mabin, Greg	CB	2D	Hunte, Da'Wan
SS	19	Taylor, Miles	SS	3D	Clark, Leroy
FS	37	Snyder, Brandon	FS	27	Mosley, Navon
CB	14	King, Desmond	CB	24	Cason, Tim

Iowa: 1B-Ojemudia, M., 3-Scheel, Jay, 3B-Duncan, Keith, 4-Stanley, Nathan, 5-Rugamba, Manny, 5A-Nash, Ronald, 5D-Myers, Boone, 6A-Coluzzi, Ron, 9C-Kluver, Tyler, 10-Parker, J., 12-Gair, Anthony, 15-JacKson, Josh, 22-Akinribade, T., 25-Wadley, Akrum, 26-Ward, Kevin, 27-Hooker, Amani, 30-Gervase, Jake, 31-Mends, Aaron, 32-Mitchell, D., 33-Kelly, Austin, 34-Welch, Kristian, 36-Ross, Brady, 39-Wieting, Nate, 45-Kulick, Drake, 48-Hockaday, Jack, 53-Jansen, Garret, 54-Ferentz, Steve, 56-Ekakitle, Faith, 66-Paulsen, Levi, 70-LeGrand, Lucas, 73-Ward, Ryan, 76-Ferguson, D., 80-Young, Devonte, 82-Falconer, A., 87-Fant, Noah, 90-Brincks, Sam, 91-Reiff, Brady, 95-Lattimore, C., 97-McKnight, R., 98-Nelson, Anthony.

Purdue: 1W-Landers, Terrance, 2C-Blackmon, Antonio, 2X-Shuman, Brandon, 2W-Mahoungou, Anthony, 3R-Worship, Richie, 5D-Logan, Austin, 7D-Gregory, Robert, 9O-Kimbrough, Malik, 10-Phillips, Gregory, 16-Hudson, Garrett, 23-Hayes, Josh, 25-Fuller, Tario, 26-Parker, C.J., 31-Schopper, Joe, 35-Cook, Wes, 37-Lankford-Johnson, B., 41-Thieneman, Jacob, 42-Garcia, Andy, 45-Larkin, Austin, 46-Johnson, Race, 50-Jones, Keiwan, 55-Mendez, Michael, 65-Makowski, Ben, 75-Neal, Jalen, 80-Burgess, Jarrett, 83-Dotson, Malcolm, 84-Trussell, Jess, 85-Dellinger, J.D., 89-Hopkins, Brycen.





## **GAME NOTES - vs. PENN STATE**

# Box Score (Final) Purdue Football Purdue vs #8 Nebraska (Oct 22, 2016 at Lincoln, Neb.)

Score by Quarters	1	2	3	4	Total
Purdue	7	7	0	0	14
Nebraska	10	0	7	10	27

 Opt
 Time
 Scoring play

 1st
 14:44
 NEB - Armstrong Jr. 22 yd run (Brown, Drew kick), 1-22 0:08

 10:20
 PUR - Yancey, DeAngelo 1 yd pass from Blough, David (Dellinger, J.D. kick), 9-75 4:24

 04:03
 NEB - Brown, Drew 30 yd field goal, 12-25 6:17

 2nd
 10:52
 PUR - Yancey, DeAngelo 88 yd pass from Blough, David (Dellinger, J.D. kick), 4-98 2:01

 407:45
 NEB - Pierosn-El, D. 40 yd pass from Twartsrong Jr. (Brown, Drew kick), 5-68 2:28

 4th
 14:05
 NEB - Moore, Alonzo 24 yd run (Brown, Drew kick), 11-82 5:47

 11:10
 NEB - Brown, Drew 51 yd field goal, 5--5 2:01

	PUR	NEB
FIRST DOWNS	13	22
RUSHES-YARDS (NET)	22-24	37-157
PASSING YDS (NET)	309	252
Passes Att-Comp-Int	45-25-2	31-17-1
TOTAL OFFENSE PLAYS-YARDS	67-333	68-409
Fumble Returns-Yards	0-0	0-0
Punt Returns-Yards	1-4	1-0
Kickoff Returns-Yards	2-41	1-59
Interception Returns-Yards	1-23	2-1
Punts (Number-Avg)	5-44.6	5-40.0
Fumbles-Lost	0-0	0-0
Penalties-Yards	4-32	7-67
Possession Time	26:41	33:19
Third-Down Conversions	6 of 16	7 of 15
Fourth-Down Conversions	2 of 5	0 of 0
Red-Zone Scores-Chances	1-1	3-3
Sacks By: Number-Yards	1-14	3-32

RUSHING: Purdue-Jones, Markell 10-36; Worship, Richie 3-8; Lankford-Johnson, B. 1-2; Kimbrough, Malik 2-1; TEAM 1-minus 2; Blough, David 5-minus 21. Nebraska-Newby, Terrell 22-82; Armstrong Jr. 10-51; Moore, Alonzo 2-24; Wilbon, Mikale 1-1; Pierson-El, D. 1-0; TEAM 1-minus 1.

PASSING: Purdue-Blough, David 25-43-1-309; Marshall, Bilal 0-1-0-0; Jones, Markell 0-1-1-0. Nebraska-Armstrong Jr. 17-31-1-252.

RECEIVING: Purdue-Marshall, Bilal 5-84; Herdman, Cole 5-39; Yancey, DeAngelo 4-100; Jones, Markell 4-27; Posey, Cameron 3-29; Hopkins, Brycen 2-20; Phillips, Gregory 1-5; Kimbrough, Malik 1-5. Nebraska-Retilly, Brandon 4-73; Pierson-EL, D. 3-69; Cotton, Sam 3-27; Morgan Jr., S. 2-43; Newby, Terrell 2-21; Moore, Alonzo 1-14; Wilbon, Mikale 1-4; Bryant, Tre 1-1.

INTERCEPTIONS: Purdue-Herman, Jimmy 1-23. Nebraska-Williams, K. 2-1.

FUMBLES: Purdue-None. Nebraska-None.

Purdue (3-4,1-3) vs. Nebraska (7-0,4-0) Date: Oct 22, 2016 • Site: Lincoln, Neb. • Stadium: Memorial Stadium Attendance: 90546

Kickoff time: 2:41 pm • End of Game: 6:09 pm • Total elapsed time: 3:28 Mickow anne. 2.44 pm • cind of define: 0:09 pm • fotal elapsed time: 3:28 Officials: Referee: Jerry McGinn; Umpire: Mike Plarski, Linesman: Steve Matarante; Line judge: Dan Gallagher; Back judge: Mike Brown; Field judge: Tim Maquire; Side judge: John Hayes; Center judge: Mike Carr; Temperature: 73 • Wind: SE 13mph • Weather: Clear, Sunny 32% hum SACKS (UA-A): Purdue-Neal, Lorenzo 1-0. Nebraska-Maurice, Kevin 1-0; Davis, Carlos 1-0; Dzuris, Ross 1-0.

TACKLES (UA-A): Purdue-Hunte, Da'Wan 4-5; Neal, Lorenzo 5-1; Wilson, Eddy 4-2; Bailey, Markus 2-4; Robinson, Gelen 2-4; Clark, Leroy 2-3; Ezechukwu, Danny 1-4; Bentley, Ja'Whaun 3-1; Mosley, Navon 3-1; Panfil, Evan 3-1; Cason, Tim 2-0; Hayes, Josh 1-1; Dotson, Malcolm 1-0; Burgess, Jarrett 1-0; Yancey, DeAngelo 1-0; Larkin, Austin 1-0; Roos, Jordan 1-0; Parker, C.J. 1-0; Gregory, Robert 0-1. Nebraska-Banderas, Josh 1-0, Larkin, Adsun 1-0, Koos, Joudan 1-0, Parker, C.J. 1-0; Gregory, Kobert U-1. Nebraska-Banderas, Josh 5-8; Young II, D. 5-6; Gerry, Nathan 2-4; Williams, K. 2-2; Kalu, Joshua 2-2; Rose-Ivey, M. 1-3; Jones, Chris 2-1; Stoltenberg, M. 1-2; Williams, Aaron 1-2; Dzuris, Ross 1-2; Reed, Antonio 1-1; Maurice, Kevin 1-1; Newby, Marcus 0-2; Akinmoladun, F. 0-2; Reilly, Brandon 1-0; Davis, Carlos 1-0; Joseph, Boaz 0-1; Barry, Mohamed 0-1.

### Game Starters:

Purdue			Nebra	aska	
Pos	##	OFFENSE	Pos	##	OFFENSE
WR	70	Yancey, DeAngelo	WR	15	Pierson-El, D.
WR	18	Posey, Cameron	LT	68	Gates, Nick
LT	55	Mendez, Michael	LG	73	Hahn, Sam
LG	72	King, Jason	С	66	Utter, Dylan
С	53	Barron, Kirk	RG	63	Farmer, Tanner
RG	70	Roos, Jordan	RT	77	Knevel, David
RT	79	McCann, Matt	TE	84	Cotton, Sam
TE	88	Herdman, Cole	TE	42	Foster, Trey
WR	30	Marshall, Bilal	WR	8	Morgan Jr., S.
QB	11	Blough, David	QB	4	Armstrong Jr.
RB	80	Jones, Markell	IB	34	Newby, Terrell
		REENIOF			DEFENCE
Pos	##	DEFENSE	Pos	##	DEFENSE
DT	9D	Neal, Lorenzo	DE	88	Dzuris, Ross
NG	1T	Wilson, Eddy	DT	44	Stoltenberg, M.
DE	95	Panfil, Evan	DT	55	Maurice, Kevin
DE	13	Robinson, Gelen	DE	91	Akinmoladun, F.
WLB	21	Bailey, Markus	MLB	52	Banderas, Josh
MLB	4	Bentley, Ja'Whaun	WLB	5	Young II, D.
LB	36	Ezechukwu, Danny	CB	10	Kalu, Joshua
CB	36 2D	Ezechukwu, Danny Hunte, Da'Wan	S	10 26	Kalu, Joshua Williams, K.
CB SS	36 2D 3D	Ezechukwu, Danny Hunte, Da'Wan Clark, Leroy	S S	10 26 24	Kalu, Joshua Williams, K. Williams, Aaron
CB	36 2D	Ezechukwu, Danny Hunte, Da'Wan	S	10 26	Kalu, Joshua Williams, K.

Purdue: 2W-Mahoungou, Anthony, ZX-Shuman, Brandon, 2C-Blackmon, Antonio, 3R-Worship, Richie, 5O-Young, Domonique, 7D-Gregory, Robert, 9O-Kimbrough, Malik, 10-Phillips, Gregory, 16-Hudson, Garrett, 22-Wegher, Jack, 23-Hayes, Josh, 26-Parker, C.J., 28-Yancey, David, 29-Herman, Jimmy, 31-Schopper, Joe, 35-Cook, Wes, 37-Lankford-Johnson, B., 41-Thieneman, Jacob, 42-Garcia, Andy, 45-Larkin, Austin, 46-Johnson, Race, 65-Makowski, Ben, 75-Neal, Jalen, 80-Burgess, Jarrett, 83-Dotson, Malcolm, 85-Dellinger, J.D., 89-Hopkins, Brycen.

Nebraska: 1B-Jackson, Lamar, 1C-Joseph, Boaz, 1A-Rose-Ivey, M., 1F-King, Sedrick, 2F-Connely, Thomas, 2-Darlington, Z., 2A-Davis, Alex, 3-Newby, Marcus, 3A-Brown, Drew, 5C-Painter, Robby, 7-Barry, Mohamed, 8B-Hoppes, Tyler, 9-Neal, DaiShon, 13-Domann, Jolo, 16-Reed, Antonio, 18-Bryant, Tre, 21-Wilbon, Mikale, 29-Nabity, Graham, 33-Bailey, C., 35-Lightbourn, C., 39-Nelson, Jordan, 41-McNitt, Luke, 49-Weber, Chris, 54-Ober, Jordan, 56-Simpson, Brad, 58-Whitaker, Corey, 62-Conrad, Cole, 65-Caylord, C., 74-Barnett, Jalin, 79-Decker, Michael, 82-Moore, Alonzo, 83-Reimers, Bryan, 87-Reilly, Brandon, 89-Ketter, Connor, 94-Davis, Khalil, 96-Davis, Carlos, 97-Rath, Logan, 99-Newell, Peyton.





## GAME NOTES - vs. PENN STATE

# **Purdue Game Highs**

## INDIVIDUAL

Rushes	24	
Yards Rushing		
TD Rushes	2	David Blough, vs. Eastern Kentucky
Long Rush		Brian Lankford-Johnson, vs. Eastern Kentucky
Pass Attempts		David Blough, vs. Iowa
Pass Completions		
Yards Passing		David Blough, vs. Iowa
TD Passes	5	David Blough, vs. Iowa
Long Pass		David Blough, at Nebraska
Receptions	8	Domonique Young, Twice
Yards Receiving		Domonique Young, vs. Cincinnati
		Twice
Long Reception		DeAngelo Yancey, at Nebraska
Field Goals	2	J.D. Dellinger, at Illinois
		J.D. Dellinger, at Illinois
Punts	8	Joe Schopper, at Maryland
Punting Avg		Joe Schopper, at Nebraska
Long Punt		Joe Schopper, vs. Eastern Kentucky
Long Punt Return		Malik Kimbrough, vs. Cincinnati
Long Kickoff Return		
Tackles		Navon Mosley, at Illinois
Sacks	2.0	Evan Panfil, Twice
Tackles For Loss	4.0	Evan Panfil, vs. Nevada
Interceptions		Multiple Times

## TEAM

Rushes		vs. Nevada
Yards Rushing		vs. Eastern Kentucky
Yards Per Rush	6.7	vs. Eastern Kentucky
TD Rushes	4	vs. Eastern Kentucky
Pass Attempts		vs. lowa
Pass Completions		vs. Cincinnati
Yards Passing		vs. Iowa
Yards Per Pass		vs. Nevada
TD Passes	5	vs. lowa
		vs. Eastern Kentucky
Total Offense		vs. Eastern Kentucky
Yards Per Play	6.2	vs. Nevada
Points		vs. Eastern Kentucky
Sacks By	5	vs. Eastern Kentucky vs. Nevada
First Downs		at Maryland
Penalties	8	at Maryland
		at Maryland
		vs. Cincinnati
Interceptions By		vs. Eastern Kentucky
		at Maryland





## GAME NOTES - vs. PENN STATE

# **Opponent Game Highs**

## INDIVIDUAL

Rushes	24	LaShun Daniels, Iowa
Yards Rushing	204	Ty Johnson, Maryland
TD Rushes	2	
Long Rush	79	Kahlil Morris, Cincinnati
Pass Attempts	32	Hayden Moore, Cincinnati
Pass Completions	22	Tyler Stewart, Nevada
Yards Passing	252	Tommy Armstrong, Nebraska
TD Passes	3	Hayden Moore, Cincinnati
Long Pass	42	C.J. Beathard, Iowa
Receptions	9	Malik Turner, Illinois
Yards Receiving	129	Malik Turner, Illinois
TD Receptions	2	Malik Turner, Illinois
Long Reception		
Field Goals	3	Chase McLaughlin, Illinois
Long Field Goal	51	Drew Brown, Nebraska
Punts	7	Keith Wurzuszczak, Eastern Kentucky
Punting Avg	45.8	Alex Boy, Nevada
Long Punt	59	Alex Boy, Nevada
Long Punt Return	11	Desmond King, Iowa
Long Kickoff Return	59	Tre Bryant, Nebraska
Tackles		
Sacks		
Tackles For Loss	2.5	Ťwice
Interceptions	3	Mike Tyson, Cincinnati

## TEAM

Rushes	. 53	lowa
Yards Per Rush	. 8.7	Maryland
TD Rushes	. 4	
		Eastern Kentucky
Pass Completions	. 23	Nevada
Yards Passing	. 252	Nebraska
		Nebraska
TD Passes	. 3	Twice
Total Plays	. 84	Eastern Kentucky
		lowa
Yards Per Play	. 7.9	Maryland
Points	. 50	Maryland
Sacks By	. 6	Maryland
First Downs	. 24	Ťwice
Penalties	. 12	Illinois
Penalty Yards	. 125	Illinois
Turnovers	. 4	Eastern Kentucky
Interceptions By	. 5	Cincinnati





## **GAME NOTES - vs. PENN STATE**

## **Game-By-Game Starters**

Offensive Starters											
Opponent	WR	WR	LT	LG	С	RG	RT	WR/TE	QB	WR	RB
Eastern Kentucky	De. Yancey	Posey	Patterson	King	Barron	Roos	McCann	Phillips (WR)	Blough	Young	Jones
Cincinnati	De. Yancey	Posey	Patterson	King	Barron	Roos	McCann	Herdman (TE)	Blough	Young	Jones
Nevada	De. Yancey	Posey	J. Neal	King	Barron	Roos	Cermin	Herdman (TE)	Blough	Young	Jones
Maryland	De. Yancey	Posey	J. Neal	King	Barron	Roos	Cermin	Herdman (TE)	Blough	Young	Jones
Illinois	De. Yancey	Posey	Cermin	King	Barron	Roos	McCann	Herdman (TE)	Blough	Young	Lankford-Johnson
lowa	De. Yancey	Posey	Cermin	King	Barron	Roos	McCann	Herdman (TE)	Blough	Marshall	Jones
Nebraska	De. Yancey	Posey	Mendez	King	Barron	Roos	McCann	Herdman (TE)	Blough	Marshall	Jones
Penn State	,	2		5					0		
Minnesota											
Northwestern											
Wisconsin											
Indiana											

### **Defensive Starters**

Opponent	DT	NG	DE	DE	Will	Mike	Buck/NB	СВ	SS	FS	СВ
Eastern Kentucky	Replogle	Wilson	Panfil	Robinson	Bailey	Bentley	Roberts (NB)	Cason	Clark	Mosley	Norwood
Cincinnati	Replogle	Wilson	Panfil	Robinson	Bailey	Bentley	Roberts (NB)	Cason	Clark	Mosley	Norwood
Nevada	Replogle	Wilson	Panfil	Robinson	Bailey	Bentley	Roberts (NB)	Hunte	Parker	Mosley	Norwood
Maryland	Replogle	L. Neal	Panfil	Robinson	Bailey	Bentley	Roberts (NB)	Hunte	Parker	Mosley	Cason
Illinois	Replogle	Wilson	Panfil	Robinson	Herman	Bailey	Roberts (NB)	Hunte	Clark	Mosley	Cason
lowa	L. Neal	Wilson	Panfil	Robinson	Herman	Bailey	Ezechukwu (LB)	Hunte	Clark	Mosley	Cason
Nebraska	L. Neal	Wilson	Panfil	Robinson	Bailey	Bentley	Ezechukwu (LB)	Hunte	Clark	Mosley	Cason
Penn State					-	2				2	
Minnesota											
Northwestern											

Wisconsin Indiana

## Year-By-Year Career Starts

	OFFE	NSE					DEFE	NSE			
Player	13	14	15		Total	<u>Player</u>	13	14	15	16	Total
Jordan Roos	6	12	12	7	37	Jake Replogle	0	12	12	5	29
Jason King	5	12	11	7	35	Ja'Whaun Bentley	_	12	5	5	22
DeAngelo Yancey	5	8	12	7	32	Leroy Clark	2	2	12	5	21
Cameron Cermin	0	8	12	4	24	Danny Ezechukwu	_	6	12	2	20
Cameron Posey	4	3	5	7	19	Evan Panfil	1	0	12	7	20
David Blough		_	8	7	15	Jimmy Herman	1	8	7	2	18
Markell Jones		—	6	6	12	Gelen Robinson	_	0	7	7	14*
Domonique Young		—	7	5	12	Andy James Garcia	0	0	9	0	9
Kirk Barron		_	1	7	8	Robert Gregory	0	0	9	0	9
Cole Herdman		—	2	6	8	Brandon Roberts	—		3	5	8
Gregory Phillips		2	5	1	8	Markus Bailey	—		_	7	7*
D.J. Knox		0	6	0	6	Da'Wan Hunte	_	1	1	5	7
Bilal Marshall	1	0	0	2	3	Navon Mosley	_	_	_	7	7*
Matt McCann		—		5	5	Tim Cason	—		0	6	6
Martesse Patterson		—	3	2	5	Antoine Miles	—	0	6	0	6
Jalen Neal		—		2	2	Eddy Wilson	—		0	6	6
Jarrett Burgess		—	1	0	1	Lorenzo Neal	_	_	_	3	3
Keyante Green		1	0	0	1	Myles Norwood	_	_	0	3	3
Brian Lankford-Johnson		—		1	1	Garrett Hudson	—	0	2	0	2
Michael Mendez			_	1	1	C.J. Parker		_	_	2	2
						Austin Logan	0	1	0	0	1
<ul> <li>I substantia a substantia substantia</li> </ul>						-					

\* denotes consecutive starts.

\* denotes consecutive starts.



**#BoilerUp** 



## 2016 Purdue Touchdown Breakdown

<u>Yards</u>	No. of TD	Length of Drive	Time of Possession	TD Drives
1-9	10	0	0:01-0:59	2
10-19	1	0	1:00-1:30	3
20-29	1	1	1:31-1:59	3
30-39	4	0	2:00-2:59	6
40-49	3	2	3:00-3:59	5
50-59	3	3	4:00-4:59	4
60-69	0	4	5:00-5:59	0
70-79	0	4	6:00-6:59	0
80-89	1	8	7:00+	0
90+	0	1	OT	0
Totals	23	23	Totals	23
		DeAngelo Yancey at Nebraska	Shortest TD Drive Time: 0:17 vs. Ea	
	yard, multiple times		Longest TD Drive Time: 4:57 at Illir	nois
Avg. yds on TE	<b>D Drives:</b> 69.0		Avg. TD Drive Time: 2:38	
Plays on TD D	rives	TDs	Non-Offensive Touchdowns	
<u>Plays on TD D</u> 1 Play	rives	<b>TDs</b> 0	Non-Offensive Touchdowns     Gelen Robinson 78-yard interception r	return vs. Eastern Kentucky
	rives			return vs. Eastern Kentucky
1 Play	rives			return vs. Eastern Kentucky
1 Play 2 Plays	rives			return vs. Eastern Kentucky
1 Play 2 Plays 3 Plays	rives			return vs. Eastern Kentucky
1 Play 2 Plays 3 Plays 4 Plays	rives			return vs. Eastern Kentucky
1 Play 2 Plays 3 Plays 4 Plays 5 Plays	rives			return vs. Eastern Kentucky
1 Play 2 Plays 3 Plays 4 Plays 5 Plays 6 Plays	rives			return vs. Eastern Kentucky
1 Play 2 Plays 3 Plays 4 Plays 5 Plays 6 Plays 7 Plays	rives			return vs. Eastern Kentucky
1 Play 2 Plays 3 Plays 4 Plays 5 Plays 6 Plays 7 Plays 8 Plays	rives			return vs. Eastern Kentucky
1 Play 2 Plays 3 Plays 4 Plays 5 Plays 6 Plays 7 Plays 8 Plays 9 Plays	rives	0 1 0 4 2 4 2 1 4		return vs. Eastern Kentucky
1 Play 2 Plays 3 Plays 4 Plays 5 Plays 6 Plays 7 Plays 8 Plays 9 Plays 10 Plays 11+ Plays	rives e by Plays: 2 vs. Easte	0 1 0 4 2 4 2 1 4 2 1 4 2 3		return vs. Eastern Kentucky
1 Play 2 Plays 3 Plays 4 Plays 5 Plays 6 Plays 7 Plays 8 Plays 9 Plays 10 Plays 11+ Plays Shortest Drive		0 1 0 4 2 4 2 1 4 2 1 4 2 3		return vs. Eastern Kentucky
1 Play 2 Plays 3 Plays 4 Plays 5 Plays 6 Plays 7 Plays 8 Plays 9 Plays 10 Plays 11+ Plays Shortest Drive Longest Drive	<b>e by Plays:</b> 2 vs. Easte	0 1 0 4 2 4 2 1 4 2 1 4 2 3 8 ern Kentucky		return vs. Eastern Kentucky

## **2016 Purdue Redzone Numbers**

<b>Opponent</b>	No.	Pct.	TD	Rush/Pass	FG	Missed FG	Int.	Fumbles	Downs	Half
Eastern Kentucky	4-5	80%	3	3/0	1	0	0	0	1	0
Cincinnati	2-4	50%	2	1/1	0	1	1	0	0	0
Nevada	2-4	50%	1	1/0	1	0	1	1	0	0
Maryland	1-4	25%	1	0/1	0	1	0	0	2	0
Illinois	4-4	100%	2	2/0	2	0	0	0	0	0
lowa	1-1	100%	1	0/1	0	0	0	0	0	0
Nebraska	1-1	100%	1	0/1	0	0	0	0	0	0
Penn State										
Minnesota										
Northwestern										
Wisconsin										
Indiana										
Season Totals	15-23	65%	11	7/4	4	2	2	1	3	0

## **2016 Opponent Redzone Numbers**

<b>Opponent</b>	No.	Pct.	TD	Rush/Pass	FG	Missed FG	Int.	Fumbles	Downs	Half
Eastern Kentucky	4-5	80%	3	1/2	1	0	1	0	0	0
Cincinnati	4-4	100%	3	1/2	1	0	0	0	0	0
Nevada	2-4	50%	2	0/2	0	1	0	0	0	1
Maryland	5-5	100%	5	2/3	0	0	0	0	0	0
Illinois	4-5	80%	2	2/0	2	0	0	1	0	0
lowa	4-4	100%	4	3/1	0	0	0	0	0	0
Nebraska	3-3	100%	1	1/0	2	0	0	0	0	0
Penn State										
Minnesota										
Northwestern										
Wisconsin										
Indiana										
Season Totals	26-30	87%	20	10/10	6	1	1	1	0	1
								45		
					25			#8	oiler	up
<b></b> ,					25					



## GAME NOTES - vs. PENN STATE

## **2016 Purdue Drive Charts**

Opponent	Drives	TD	FG	Missed FG	Punts	Fumbles	Int	Downs	Half	Avg. Start
Eastern Kentucky	15	5	1	1	5	0	1	1	1	Own 36
Cincinnati	12	3	0	1	3	0	5	0	0	Own 25
Nevada	9	3	1	0	1	3	1	0	0	Own 26
Maryland	15	1	0	1	8	0	1	3	1	Own 37
Illinois	13	4	2	0	4	0	2	1	0	Own 26
lowa	14	5	0	0	5	0	1	3	0	Own 19
Nebraska	13	2	0	0	5	0	2	3	1	Own 22
Penn State										
Minnesota										
Northwestern										
Wisconsin										
Indiana										
Season Totals	91	23	4	3	31	3	13	11	3	
Scoring on chang	je of posses	sion: Gele	en Robins	ion 78-yard intercept	tion return					

## **2016 Opponent Drive Charts**

Opponent	Drives	TD	FG	Missed FG	Punts	Fumbles	Int	Downs	Half	Avg. Start
Eastern Kentucky	15	3	1	0	7	1	3	0	0	Own 23
Cincinnati	13	5	1	0	5	0	0	0	2	Own 26
Nevada	10	2	0	1	5	0	0	0	2	Own 35
Maryland	15	7	0	0	5	1	1	0	1	Own 26
Illinois	14	3	3	1	5	1	0	0	1	Own 27
lowa	14	6	0	0	6	0	0	0	2	Own 37
Nebraska	13	3	2	1	5	0	1	0	1	Own 39
Penn State										
Minnesota										
Northwestern										
Wisconsin										
Indiana										
Season Totals	94	29	7	3	38	3	5	0	9	
Scoring on chang	ne of nosses	sion. Dec	mond Kir	ng (lowa) 41-yard int	tercention return	n				

Scoring on change of possession: Desmond King (lowa) 41-yard interception return

## **2016 Scoring Drives**

Game	Obtained	Scoring Play	Plays	Yards	ТОР	Score	Quarter	Time
Eastern Kentucky	Kickoff	Jones 3-yd rush	6	64	1:56	7-0	1st	13:04
	Interception	Blough 1-yd rush	4	23	1:38	14-0	1st	10:13
	Punt	De. Yancey 35-yd reception	4	50	1:20	28-8	2nd	10:04
	Punt	Blough 1-yd rush	10	61	3:41	35-18	4th	12:48
	Punt	Dellinger 30-yd field goal	13	66	6:24	38-18	4th	4:56
	Interception	Lankford-Johnson 48-rd rush	2	54	0:17	45-18	4th	4:23
Cincinnati	Kickoff	Young 19-yd reception	9	82	3:28	7-14	2nd	10:30
	Kickoff	Worship 4-yd rush	11	65	3:22	13-31	4th	10:48
	Punt	De. Yancey 36-yd reception	4	80	1:11	20-31	4th	7:21
Nevada	Kickoff	Dellinger 36-yd field goal	15	58	6:50	3-7	2nd	13:10
	Punt	Marshall 48-yd reception	7	80	1:42	10-14	2nd	1:20
	Punt	Jones 5-yd rush	12	49	4:17	17-14	3rd	8:03
	Missed FG	Hopkins 51-yd reception	6	80	2:59	24-14	4th	1:17
Maryland	Punt	Herdman 4-yd reception	12	55	4:33	7-36	4th	13:30
Illinois	Punt	Blough 9-yd rush	9	49	3:45	7-3	1st	2:02
	Kickoff	Lankford-Johnson 32-yd rush	10	81	4:57	14-6	2nd	5:11
	Kickoff	Kimbrough 45-yd reception	6	75	2:04	21-16	2nd	3:07
	Kickoff	Dellinger 37-yd field goal	7	41	2:42	24-23	3rd	0:38
	Kickoff	Worship 8-yd rush	6	69	2:39	31-31	4th	9:55
	Overtime	Dellinger 28-yd field goal	5	14	OT	34-31	OT	OT
lowa	Kickoff	Hopkins 25-yd reception	5	74	2:19	7-28	2nd	1:29
	Punt	Herdman 53-yd reception	7	89	2:47	14-35	3rd	8:06
	Punt	Marshall 7-yd reception	9	80	3:00	21-42	4th	8:40
	Punt	De. Yancey 54-yd reception	5	80	0:46	28-42	4th	5:36
	Kickoff	Hopkins 37-yd reception	8	75	1:27	35-49	4th	0:17





## GAME NOTES - vs. PENN STATE

## **2016 Scoring Drives**

					-			
Game	Obtained	Scoring Play	Plays	Yards	TOP	Score	Quarter	Time
Nebraska	Kickoff	De. Yancey 1-yd reception	9	75	4:24	7-7	1st	10:20
	Punt	De. Yancey 88-yd reception	4	98	2:01	14-10	2nd	10:52

Penn State Minnesota Northwestern Wisconsin Indiana





## **GAME NOTES - vs. PENN STATE**

## **Moving The Chains**

Third Down Conversions													
Purdue	3&1	3&2	3&3	3&4	3&5	3&6	3&7	3&8	3&9	3&10	3&11+	Totals	
Conv-Att	17-21	5-10	3-5	4-8	4-13	3-8	2-5	3-7	5-12	5-12	4-15	55-116	
Pct.	81%	50%	60%	50%	31%	38%	40%	43%	42%	42%	27%	47%	
Purdue's Longe	st Third Do	wn Conve	<b>rsion:</b> 15	yards vs. Ci	ncinnati								
Opponents	3&1	3&2	3&3	3&4	3&5	3&6	3&7	3&8	3&9	3&10	3&11+	Totals	
Conv-Att	5-7	10-14	6-15	7-10	6-10	5-8	4-7	5-8	1-7	2-7	5-18	56-110	
Pct.	71%	71%	40%	70%	60%	63%	57%	63%	14%	29%	28%	51%	
Oppopent's Lor	aget Third	Down Cor	worsion	Nobracka	16 varde								

Opponent's Longest Third Down Conversion: Nebraska, 16 yards

Fourth Down Conversions												
Purdue	4&1	4&2	4&3	4&4	4&5	4&6	4&7	4&8	4&9	4&10	4&11+	Totals
Conv-Att	9-9	2-3	0-0	1-1	0-1	0-0	0-0	0-2	0-1	1-1	0-4	10-22
Pct.	67%	67%	0%	100%	0%	0%	0%	0%	0%	100%	0%	45%
Purdue's Longe	st Fourth D	own Con	version: 4	yards at Ma	aryland							
Opponents	4&1	4&2	4&3	4&4	4&5	4&6	4&7	4&8	4&9	4&10	4&11+	Totals
Conv-Att	3-3	1-1	0-0	0-0	0-0	0-0	0-0	1-1	0-0	0-0	0-0	5-5
Pct.	100%	100%	0%	0%	0%	0%	0%	100%	0%	0%	0%	100%
Opponent's Lor	ngest Fourth	h Down C	onversior	: Cincinnati	i, 8 yards							

2016 First Downs

First-And-Goal

### <u>Rushing</u>

nasning	
Markell Jones	21
David Blough	10
Brian Lankford-Johnson	7
Richie Worship	7
Tario Fuller	3
Bilal Marshall	1
Elijah Sindelar	1
David Yancey	
Total	
<u>Receiving</u>	
DeAngelo Yancey	19
Domonique Young	17
Cole Herdman	10
Cameron Posey	
Bilal Marshall	
Brycen Hopkins	6
Markell Jones	6
Gregory Phillips	5
Tario Fuller	3
Brian Lankford-Johnson	
Richie Worship	2
David Yancey	2
Malik Kimbrough	1
Total	93

_	
t Downs	
Total First Downs	
Markell Jones	27
DeAngelo Yancey	19
Domonique Young	
David Blough	
Cole Herdman	
Brian Lankford-Johnson	
Bilal Marshall	
Cameron Posey	
Richie Worship	
Tario Fuller	
Brycen Hopkins	6
Gregory Phillips	
David Yancey	
Malik Kimbrough	
Elijah Sindelar	1
Penalty	
Total	15/

Opponent

	Turn	ove	r Table	(-8)		
Takeaways	Ta	keawa	ys		Result	t
Opponent	Fum.	Int.	Total	TD	FG	Pts.
Eastern Kentucky	1	3	4	3	0	21
Cincinnati	0	0	0	0	0	0
Nevada	0	0	0	0	0	0
Maryland	1	1	2	0	0	0
Illinois	1	0	1	0	1	3
lowa	0	0	0	0	0	0
Nebraska	0	1	1	0	0	0
Penn State						
Minnesota						
Northwestern						
Wisconsin						
Indiana	2	-	0	2	4	2.4
Totals	3	5	8	3	1	24
Giveaways	Gi	veawa	ys		Result	t
Opponent	Gi Fum.	veawa Int.	· ·	 TD	Result FG	Pts.
<b>Opponent</b> Eastern Kentucky		<b>Int.</b> 1	<b>Total</b>	<u>TD</u>	<b>FG</b> 0	<b>Pts.</b> 7
Opponent Eastern Kentucky Cincinnati	<b>Fum.</b> 0 0	<b>Int.</b> 1 5	<b>Total</b> 1 5	<b>TD</b> 1 3	<b>FG</b> 0 0	<b>Pts.</b> 7 21
Opponent Eastern Kentucky Cincinnati Nevada	<b>Fum.</b> 0 0 3	<b>Int.</b> 1 5 1	<b>Total</b> 1 5 4	<b>TD</b> 1 3 2	<b>FG</b> 0	<b>Pts.</b> 7
Opponent Eastern Kentucky Cincinnati Nevada Maryland	<b>Fum.</b> 0 0 3 0	<b>Int.</b> 1 5 1 1	<b>Total</b> 1 5 4 1	<b>TD</b> 1 3 2 0	<b>FG</b> 0 0 0 0	<b>Pts.</b> 7 21 14 0
Opponent Eastern Kentucky Cincinnati Nevada Maryland Illinois	<b>Fum.</b> 0 0 3 0 0	<b>Int.</b> 1 5 1 1 2	<b>Total</b> 1 5 4 1 2	<b>TD</b> 1 3 2 0 0	<b>FG</b> 0 0 0 0 0 0 0 0 0	<b>Pts.</b> 7 21 14 0 0
Opponent Eastern Kentucky Cincinnati Nevada Maryland Illinois Iowa	<b>Fum.</b> 0 0 3 0 0 0 0	<b>Int.</b> 1 5 1 1 2 1 1	<b>Total</b> 1 5 4 1 2 1	<b>TD</b> 1 3 2 0 0 1	<b>FG</b> 0 0 0 0 0 0 0 0 0 0 0 0	Pts. 7 21 14 0 0 7
Opponent Eastern Kentucky Cincinnati Nevada Maryland Illinois Iowa Nebraska	<b>Fum.</b> 0 0 3 0 0	<b>Int.</b> 1 5 1 1 2	<b>Total</b> 1 5 4 1 2	<b>TD</b> 1 3 2 0 0	<b>FG</b> 0 0 0 0 0 0 0 0 0	<b>Pts.</b> 7 21 14 0 0
Opponent Eastern Kentucky Cincinnati Nevada Maryland Illinois Iowa Nebraska Penn State	<b>Fum.</b> 0 0 3 0 0 0 0	<b>Int.</b> 1 5 1 1 2 1 1	<b>Total</b> 1 5 4 1 2 1	<b>TD</b> 1 3 2 0 0 1	<b>FG</b> 0 0 0 0 0 0 0 0 0 0 0 0	Pts. 7 21 14 0 0 7
Opponent Eastern Kentucky Cincinnati Nevada Maryland Illinois Iowa Nebraska Penn State Minnesota	<b>Fum.</b> 0 0 3 0 0 0 0	<b>Int.</b> 1 5 1 1 2 1 1	<b>Total</b> 1 5 4 1 2 1	<b>TD</b> 1 3 2 0 0 1	<b>FG</b> 0 0 0 0 0 0 0 0 0 0 0 0	Pts. 7 21 14 0 0 7
Opponent Eastern Kentucky Cincinnati Nevada Maryland Illinois Iowa Nebraska Penn State Minnesota Northwestern	<b>Fum.</b> 0 0 3 0 0 0 0	<b>Int.</b> 1 5 1 1 2 1 1	<b>Total</b> 1 5 4 1 2 1	<b>TD</b> 1 3 2 0 0 1	<b>FG</b> 0 0 0 0 0 0 0 0 0 0 0 0	Pts. 7 21 14 0 0 7
Opponent Eastern Kentucky Cincinnati Nevada Maryland Illinois Iowa Nebraska Penn State Minnesota Northwestern Wisconsin	<b>Fum.</b> 0 0 3 0 0 0 0	<b>Int.</b> 1 5 1 1 2 1 1	<b>Total</b> 1 5 4 1 2 1	<b>TD</b> 1 3 2 0 0 1	<b>FG</b> 0 0 0 0 0 0 0 0 0 0 0 0	Pts. 7 21 14 0 0 7
Opponent Eastern Kentucky Cincinnati Nevada Maryland Illinois Iowa Nebraska Penn State Minnesota Northwestern	<b>Fum.</b> 0 0 3 0 0 0 0	<b>Int.</b> 1 5 1 1 2 1 1	<b>Total</b> 1 5 4 1 2 1	<b>TD</b> 1 3 2 0 0 1	<b>FG</b> 0 0 0 0 0 0 0 0 0 0 0 0	Pts. 7 21 14 0 0 7

Touchdown Pct	70%	85%
<b>_</b>		

## **#BoilerUp**



## **GAME NOTES - vs. PENN STATE**

## 2016 Long Plays (20+ Yards)

Rushing (7)	2016 Long Plays (20+ Yards)	
Brian Lankford-Johnson	48*	vs. Eastern Kentucky
Brian Lankford-Johnson	32*	at Illinois
Richie Worship	24	at Illinois
Markell Jones	23	
	22	vs. Eastern Kentucky
Markell Jones		vs. Eastern Kentucky
David Blough	20	vs. Cincinnati
Markell Jones	20	vs. Nevada
Passing (23)		
David Blough to DeAngelo Yancey	88*	at Nebraska
David Blough to Cole Herdman	54*	vs. Iowa
David Blough to Cole Herdman	53*	vs. Iowa
David Blough to Brycen Hopkins	51*	vs. Nevada
David Blough to Bilal Marshall	48*	vs. Nevada
David Blough to Malik Kimbrough	45*	at Illinois
David Blough to Bilal Marshall	44	at Nebraska
David Blough to DeAngelo Yancey	38	vs. Iowa
David Blough to Brycen Hopkins	37*	vs. Iowa
David Blough to DeAngelo Yancey	36*	vs. Cincinnati
David Blough to Domonique Young	36	vs. Cincinnati
David Blough to DeAngelo Yancey	35*	vs. Eastern Kentucky
David Blough to Bilal Marshall	33	vs. Iowa
David Blough to DeAngelo Yancey	32	vs. Cincinnati
David Blough to Tario Fuller	27	vs. Eastern Kentucky
David Blough to Cole Herdman	26	vs. Cincinnati
Elijah Sindelar to Gregory Phillips	26	at Maryland
David Blough to Domonique Young	26	at Illinois
David Blough to Brian Lankford-Johnson	26	vs. Iowa
David Blough to Brycen Hopkins	25*	vs. Iowa
David Blough to Domonique Young	23	vs. Cincinnati
David Blough to Domonique Young	23	at Maryland
David Blough to Cole Herdman	23	at Nebraska
David Blough to Cole Hardman	22	vs. Eastern Kentucky
David Blough to Bilal Marshall	21	vs. Iowa
David Blough to David Yancey	20	vs. Cincinnati
David Blough to Domonique Young	20	vs. Cincinnati
David Blough to DeAngelo Yancey	20	vs. Nevada
David Blough to Cole Herdman	20	vs. Nevada
Returns (10)		
Gelen Robinson	78* (INT)	vs. Eastern Kentucky
Brian Lankford-Johnson	45 (KOR)	vs. Nevada
Malik Kimbrough	42 (PR)	vs. Nevada
Malik Kimbrough	36 (KÓR)	vs. Eastern Kentucky
Malik Kimbrough	33 (KOR)	vs. Eastern Kentucky
Jimmy Herman	23 (INT)	at Nebraska
Brian Lankford-Johnson	22 (KOR)	at Nebraska
Malik Kimbrough	21 (KOR)	at Illinois
Brian Lankford-Johnson	21 (KOR)	at Illinois
Malik Kimbrough	20 (KOR)	vs. Nevada

\* Denotes scoring play

5

#BoilerUp



**RUSHING** 

**GAME NOTES - vs. PENN STATE** 

## The Last Time Purdue ...

Had 300 or more yards Had 400 or more yards
Had 50 or more attempts Had four or more TDs
Had two players with 100 yards in a game

at Illinois, Oct. 4, 2014 (349) at Northwestern, Oct. 26, 2002 (407) vs. Western Michigan, Dec. 27, 2011 (56) vs. Eastern Kentucky, Sept. 3, 2016 (4) vs. Indiana, Nov. 23, 2002 (Brandon Jones, 131 and Joey Harris, 102)

## PASSING

	PASSING				
Had 400 or more yards	vs. Iowa, Oct. 15, 2016 (458)				
Had 500 or more ýards	vs. Central Michigan, Dec. 26, 2007 (546)				
Had 45 or more aftempts Had 30 or more completions	at Nebraska, Oct. 22, 2016 (45) vs. lowa, Oct. 15, 2016 (30)				
Had four or more TDs	vs. lowa, Oct. 15, 2010 (5) vs. lowa, Oct. 15, 2016 (5)				
Threw three interceptions	vs. Cincinnati, Sept. 10, 2016 (5)				
Threw four or more interceptions	vs. Cincinnati, Sept. 10, 2016 (5)				
· · · · · ·					
	RECEIVING				
Had two players with 100 yards in a game	vs. Cincinnati, Sept. 10, 2016				
Had three or more players with 100 yards in a game	(Domonique Young, 136 and DeAngelo Yancey, 113)				
riau uniee or more players with roo yards in a game	vš. Central Michigan, Dec. 26, 2007 (Dustin Keller, 150; Greg Orton, 136 and Jake Standeford, 112)				
	COMBINATION OFFENSE				
Had a 200-yard passer and 100-yard rusher in a game	at Illinois, Oct. 8, 2016				
	(David Blough, 220 yards passing and Brian Lankford-Johnson, 127 yards rushing)				
Had a 100-yard receiver and a 100-yard rusher in a game	vs. Toledo, Sept. 5, 2009				
	(Keith Smith, 117 receiving and Ralph Bolden, 234 rushing)				
	TOTAL OFFENSE				
Had 500 or more yards of total offense	vs. Jowa. Oct. 15, 2016 (505)				
Had 600 or more yards of total offense	vs. lowa, Oct. 15, 2016 (505) vs. Southeast Missouri, Sept. 17, 2011 (627)				
Had 75 or more total plays of offense	vs. lowa, Oct. 15, 2016 (80)				
Had 85 or more total plays of offense	vs. Indiana, Nov. 28, 2015 (94)				
	CODING				
Scored 40 or more points	SCORING				
Scored 50 or more points	vs. Eastern Kentucky, Sept. 3, 2016 (45) vs. Nebraska, Oct. 31, 2015 (55)				
Scored 60 or more points	at Indiana Nov 22 2008 (62)				
Allowed 30 or more points	at Indiana, Nov. 22, 2008 (62) vs. Iowa, Oct. 15, 2016 (49)				
Allowed 40 or more points	vs. lowa, Oct. 15, 2016 (49)				
Allowed 50 or more points	at Maryland, Oct. 1, 2016 (50)				
Was held scoreless	vs. Ohio Státe, Nov. 2, 2013 (56-0)				
Held opponent scoreless	vs. Southeast Missouri, Sept. 17, 2011 (59-0)				
G	IVEAWAYS / TAKEAWAYS				
Did not commit a turnover	vs. Nebraska, Oct. 31, 2015				
Committed five or more turnovers	vs. Cincinnati, Sept. 10, 2016 (5)				
Recorded five or more takeaways	vs. Nebraska, Oct. 31, 2015 (5)				
Intercepted four or more passes	vs. Nebraska, Oct. 31, 2015 (4)				
Returned an interception for a TD	vs. Eastern Kentucky, Sept. 3, 2016 (Gelen Robinson, 78 yards))				
Returned a fumble for a TD	vs. Virginia Tech, Sept. 19, 2015 (Danny Ezechukwu, 90 yards)				
	DEFENSE				
Held opponent to 50 or fewer rushing yards	vs. Indiana State, Sept. 7, 2013 (39)				
Held opponent to 100 or fewer passing yards	vs. Minnesota, Oct. 10, 2015 (82)				
Held opponent to 200 or fewer yards of total offense	vs. Eastern Kentucky, Sept. 1, 2012 (190)				
Scored a safety	vs. Illinois, Nov. 23, 2013				
Recorded five or more sacks	vs. Nevada, Sept. 24, 2016 (5)				
	SPECIAL TEAMS				
Returned a punt for a touchdown	vs. Northern Illinois. Sept. 19, 2009 (Aaron Valentin, 62 yards)				
Returned a blocked punt for a touchdown	vs. Northern Colorado, Sept. 6, 2008 (Mike Conway, 11 yards)				
Returned a kickoff for a touchdown	vs. Northern Colorado, Sept. 6, 2008 (Mike Conway, 11 ýards) at Penn State, Nov. 16, 2013 (Raheem Mostert, 100 yards)				
Blocked a punt	vs. Indiana State, Sept. 7, 2013 (Frankie Williams) at Wisconsin, Oct. 17, 2015 (Anthony Brown)				
Blocked a field goal	at Wisconsin, Oct. 17, 2015 (Anthony Brown)				
Blocked a PAT kick Had a field goal blocked	at lowa, Nov. 21, 2015 (Jake Replogle) at Ohio State, Oct. 20, 2012 (Paul Griggs)				
Missed a kicking PAT	vs. Minnesota, Oct. 10, 2015 (Paul Griggs)				
Scored a 2-point conversion	vs. Indiana, Nov. 28, 2015 (Appleby pass to Anthrop)				
Did not punt	vs. Nevada, Sept. 24, 2016				
Had a punt blocked	vs. Virginia Tech, Sept. 19, 2015				
Recovered an onside kick	vs. Eastern Kentucky, Sept. 3, 2016				
MISCELLANICOLIC					
Had 30 or more first downs	MISCELLANEOUS vs. Indiana, Nov. 28, 2015 (30)				
Had 35 minutes or more of possession time	vs. Marshall, Sept. 29, 2012 (35:07)				
Was involved in an overtime game	at Illinois, Oct. 8, 2016 (W, 34-31) [5-8 all-time in overtime games]				
	,,, ,, , <u>.</u>				



**#BoilerUp** 

30



## GAME NOTES - vs. PENN STATE

## The Last Time A Boilermaker ...

RUSHING Brian Lankford-Johnson at Illinois, Oct. 8, 2016 (127) Markell Jones at Michigan State, Oct. 3, 2015 (157) Ralph Bolden vs. Toledo, Sept. 5, 2009 (234) Mike Alstott at Indiana, Nov. 24, 1995 (265) Rob Henry at Northwestern, Oct. 9, 2010 (132) Markell Jones vs. Nevada, Sept. 24, 2016 (24) Akeem Hunt at Illinois, Oct. 4, 2014 (30) Akeem Hunt vs. Michigan State, Oct. 11, 2014 (3) Kory Sheets vs. Miami [Ohio], Sept. 9, 2006 (4) David Blough vs. Nebraska, Oct. 31, 2015 (56) Markell Jones at Michigan State, Oct. 3, 2015 (56) Akeem Hunt at Indiana, Nov. 29, 2014 (82) Akeem Hunt at Indiana, Nov. 29, 2014 (82) Rushed for 100 yards or more Rushed for 150 yards or more Rushed for 200 yards or more Rushed for 250 yards or more Quarterback rushed for 100 or more yards Rushed 20 or more times Rushed 30 or more times Rushed 50 of hibre times Rushed for three TDs Rushed for four or more TDs Had a run of 50 yards or more Had a run of 60 yards or more Had a run of 70 yards or more Had a run of 80 yards or more PASSING David Blough at Nebraska, Oct. 22, 2016 (309) David Blough vs. Iowa, Oct. 15, 2016 (458) Curtis Painter vs. Central Michigan, Dec. 26, 2007 (546) David Blough vs. Iowa, Oct. 15, 2016 (59) David Blough vs. Iowa, Oct. 15, 2016 (25) David Blough vs. Iowa, Oct. 15, 2016 (30) David Blough vs. Iowa, Oct. 15, 2016 (30) David Blough vs. Iowa, Oct. 15, 2016 (5) David Blough vs. Iowa, Oct. 15, 2016 (5) David Blough vs. Iowa, Oct. 15, 2016 (5) David Blough at Nebraska, Oct. 22, 2016 (88) David Blough vs. Cincinnati, Sept. 10, 2016 (5) Passed for 300 or more yards Passed for 400 or more yards Passed for 400 or more yards Passed for 500 or more yards Attempted 40 or more passes Attempted 50 or more passes Completed 20 or more passes Threw four TDs Threw four FDS Threw five or more TDS Completed a pass of 50 yards or more Completed a pass of 60 yards or more Completed a pass of 70 yards or more Completed a pass of 80 yards or more Threw three or more interceptions RECEIVING Cole Herdman vs. Iowa, Oct. 15, 2016 (7) Danny Anthrop vs. Nebraska, Oct. 31, 2015 (10) Keith Smith vs. Michigan State, Nov. 14, 2009 (15) DeAngelo Yancey, at Nebraska, Oct. 22, 2016 (100) Danny Anthrop at Indiana, Nov. 30, 2013 (151) Selwyn Lymon at Notre Dame, Sept. 30, 2006 (238) DeAngelo Yancey, at Nebraska, Oct. 22, 2016 (2) Gary Bush vs. Marshall, Sept. 29, 2012 (3) DeAngelo Yancey at Nebraska, Oct. 22, 2016 (88) Caught seven or more passes Caught 10 or more passes Caught 15 or more passes Had 100 or more yards receiving Had 150 or more yards receiving Had 200 or more yards receiving Caught two TDs Caught three or more TDs Caught a pass of 50 yards or more Caught a pass of 60 yards or more Caught a pass of 70 yards or more Caught a pass of 80 yards or more **TOTAL OFFENSE** David Blough vs. Iowa, Oct. 15, 2016 (452) Curtis Painter vs. Central Michigan, Dec. 26, 2007 (540) Brandon Kirsch at Michigan State, November 16, 2002 (208 passing, 125 rushing) Had 400 or more yards total offense Had 500 or more yards total offense Had 100 yards both passing and rushing ALL-PURPOSE Had 150 or more all-purpose yards Had 200 or more all-purpose yards Had 250 or more all-purpose yards Brian Lankford-Johnson at Illinois, Oct. 8, 2016 (182) Raheem Mostert at Minnesota, Oct. 18, 2014 (270) Raheem Mostert at Minnesota, Oct. 18, 2014 (270) SCORING David Blough vs. Iowa, Oct. 15, 2016 (5 passing) Curtis Painter vs. Eastern Illinois, Sept. 8, 2007 (6 passing) Accounted for five or more touchdowns Accounted for six or more touchdowns DEFENSE Anthony Brown vs. Nebraska, Oct. 31, 2015 (3) Anthony Brown vs. Nebraska, Oct. 31, 2015 (3) Paul Beery at Wisconsin, Oct. 9, 1976 (4) Ryan Russell vs. Minnesota, Oct. 8, 2011 (2) Navon Mosley at Illinois, Oct. 8, 2016 (13) Anthony Spencer at Notre Dame, Sept. 30, 2006 (15) Evan Panfil vs. Iowa, Oct. 15, 2016 (2.0) Intercepted two or more passes Intercepted three or more passes Intercepted four or more passes Recovered two or more fumbles Recorded 10 or more tackles Recorded 15 or more tackles Had two or more sacks **SPECIAL TEAMS** J.D. Dellinger at Illinois, Oct. 8, 2016 (10) Carson Wiggs at Indiana, Nov. 26, 2011 (4) Rick Anderson vs. Michigan State, Oct. 25, 1980 (5) Paul Griggs vs. Western Michigan, Aug. 30, 2014 (51) Joe Schopper vs. Indiana, Nov. 28, 2015 (65) Cody Webster vs. Ohio State, Nov. 2, 2013 (73) Jared Armstrong vs. Ohio State, Oct. 6, 2007 (12) Anthony Chambers vs. Penn State, Oct. 11, 2003 (149) Frankie Williams vs. Indiana, Nov. 28, 2015 (128) Scored 10 or more points kicking Kicked four field goals Kicked four field goals Kicked five or more field goals Kicked a field goal of 50 or more yards Had a punt 60 or more yards Had a punt 70 or more yards Punted 10 or more times Totaled 100 or more punt return yards To<u>taled 100</u> or more kickoff return yards





## GAME NOTES - vs. PENN STATE

## The Last Time An Opponent ...

Had 300 or more yards Had 50 or more attempts Had four or more TDs Had two or more players with 100 yards	RUSHING Iowa, Oct. 1	lowa, Oct. 15, 2016 (365) lowa, Oct. 15, 2016 (53) lowa, Oct. 15, 2016 (4) 5, 2016 (Akrum Wadley 15-176 and LaShun Daniels 23-150)
Had 300 or more yards Had 400 or more yards Had 50 or more attempts Had 60 or more attempts Had 30 or more completions Threw three or more TDs	PASSING	Indiana, Nov. 28, 2015 (350) Nebraska, Oct. 31, 2015 (407) Bowling Green, Sept. 26, 2015 (59) Marshall, Sept. 29, 2012 (68) Wisconsin, Oct. 17, 2015 (30) vs. Cincinnati, Sept. 10, 2016 (3)
Had two or more players with 100 yards in a game	RECEIVING	Toledo, Sept. 5, 2009 (Stephen Williams, 185, and Eric Page, 128)
Had 500 or more yards total offense Had 600 or more yards total offense Had 80 or more plays	TOTAL OFFENSE	lowa, Oct. 15, 2016 (520) Indiana, Nov. 28, 2015 (659) Eastern Kentucky, Sept. 3, 2016 (84)
Scored 40 or more points Scored 50 or more points	SCORING	lowa, Oct. 15, 2016 (49) Maryland, Oct. 1, 2016 (50)
Returned an interception for a TD Returned a fumble for a TD	TAKEAWAYS	lowa, Oct. 15, 2016 (Desmond King 41 yards) Virginia Tech, Sept. 19, 2015 (Chuck Clark 20 yards)
Scored a safety Held Purdue to 50 or fewer rushing yards Held Purdue to 200 or fewer passing yards Held Purdue to 300 or fewer yards total offense	DEFENSE	Nebraska, Oct. 12, 2013 Nebraska, Oct. 22, 2016 (24) Maryland, Oct. 1, 2016 (195) Maryland, Oct. 1, 2016 (205)
Returned a punt for a TD Returned a blocked punt for a TD Returned a kickoff for a TD Punted 10 or more times Missed a kicking PAT Scored a 2-point conversion	SPECIAL TEAMS	Michigan, Nov. 1, 2008 (Martavious Odoms, 73 yards) Virginia Tech, Sept. 19, 2015 (Anthony Shegog15 yards) Northern Illinois, Sept. 28, 2013 (Tommylee Lewis, 99 yards) Northwestern, Oct. 30, 2004 (11) Iowa, Nov. 21, 2015 Illinois, Oct. 8, 2016
Had 30 or more first downs Had 35 minutes or more of possession time	MISCELLANEOUS	Indiana, Nov. 28, 2015 (31) Iowa, Oct. 15, 2016 (36:06)
Had 100-yard rusher and 100-yard receiver	COMBINED OFFENSE Illinois, Oct. 8, 20	16 (Chayce Crouch 137 rush and Malik Turner 129 receiving)
Had a 100-yard rusher Had a 300-yard passer	<b>INDIVIDUALS</b> Akrum Wadley	y (15-176) and LaShun Daniels (23-150), Iowa, Oct. 15, 2016 Nate Sudfeld, Indiana, Nov. 28, 2015 (350)

Had a 100-yard receiver Had 15 or more tackles Akrum Wadley (15-176) and LaShun Daniels (23-150), Iowa, Oct. 15, 2016 Nate Sudfeld, Indiana, Nov. 28, 2015 (350) Malik Turner, Illinois, Oct. 8, 2016 (129) Tiquan Lang, Marshall, Sept. 6, 2015 (17)



## **GAME NOTES - vs. PENN STATE**



#3 Bilal Marshall <sup>5th-Year</sup> Wide Receiver

2016 GAME-BY-GAME RECEIVING STATS

Opponent	Rec.	Yds	Avg	TD	Long
Eastern Kentucky	2	16	8.0	0	10
Cincinnati	2	17	8.5	0	12
Nevada	5	82	16.4	1	48
at Maryland	1	2	2.0	0	2
at Illinois	0	0	0.0	0	0
lowa	4	65	16.3	1	33
at Nebraska	5	84	16.8	0	44
Penn State					
at Minnesota					
Northwestern					
Wisconsin					
at Indiana					
Totals	19	266	14.0	2	48



### 2016 GAME-BY-GAME RECEIVING STATS

Opponent	Rec.	Yds	Avg	TD	Long
Eastern Kentucky	8	74	9.3	0	19
Cincinnati	8	136	15.1	1	36
Nevada	3	22	7.3	0	8
at Maryland	4	47	11.8	0	23
at Illinois	6	59	9.8	0	26
lowa	DNP -	Injured			
at Nebraska	DNP -	Injured			
Penn State		,			
at Minnesota					
Northwestern					
Wisconsin					
at Indiana					
Totals	29	338	11.7	1	36





### 2016 GAME-BY-GAME RECEIVING STATS

Opponent	Rec.	Yds	Avg	TD	Long
Eastern Kentucky	1	35	35.0	1	35
Cincinnati	7	113	16.1	1	36
Nevada	7	78	11.1	0	20
at Maryland	4	40	10.0	0	12
at Illinois	3	33	11.0	0	18
lowa	2	92	46.0	1	54
at Nebraska	4	100	25.0	2	88
Penn State					
at Minnesota					
Northwestern					
Wisconsin					
<u>at Indiana</u>					
Totals	28	491	17.5	5	88

		Career Recei	iving Totals					Career Recei	iving Totals					Career Recei	ving Totals		
Year	Rec	Yds	Avg/C	TD	Long	Year	Rec	Yds	Avg/C	TD	Long	Year	Rec	Yds	Avg/C	TD	Long
2015	7	72	10.3	0	14	2015	21	276	13.1	1	68	2013	32	546	17.1	2	55
2016	19	266	14.0	2	48	<u>2016</u>	29	338	11.7	1	36	2014	12	147	12.2	3	29
Totals	26	338	13.0	2	48	Totals	50	614	12.3	2	68	2015	48	700	14.6	5	83
												2016	28	491	17.5	5	88

Career Highs	Career Highs	Career Highs
Receptions 5 Twice	Receptions 8	Receptions 11 at Indiana, 2013
Receiving Yards 84at Nebraska, 2016	Receiving Yards 136vs. Cincinnati, 2016	Receiving Yards 125at Indiana, 2013
Long Reception 48vs. Nevada, 2016	Long Reception68at Northwestern, 2015	Long Reception 88vs. Nebraska, 2016
TD Receptions 1 Twice	TD Receptions 1 Twice	TD Receptions 2 Twice



1,884

15.7

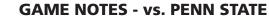
Totals

120

15

88

33





## **#8** Markell Jones Sophomore **Running Back**

2016 GAME-BY-GAME RUSHING STATS

Opponent	Att	Yds	Avg	TD	Long
Eastern Kentucky	24	145	6.0	1	23
Cincinnati	15	47	3.1	0	20
Nevada	22	124	5.6	1	20
at Maryland	12	23	1.9	0	7
at Illinois	Injuire	d - DNP			
lowa	9	33	3.7	0	7
at Nebraska	10	36	3.6	0	8
Penn State					
at Minnesota					
Northwestern					
Wisconsin					
at Indiana					
Totals	92	408	4.4	2	23

### 2016 GAME-BY-GAME RECEIVING STATS

Opponent	Rec.	Yds	Avg	TD Lo	ong
Eastern Kentucky	4	24	6.0	0	15
Cincinnati	3	2	0.7	0	3
Nevada	1	15	15.0	0	15
at Maryland	2	6	3.0	0	3
at Illinois	Injuired	- DNP			
lowa	4	30	7.5	0	12
at Nebraska	4	27	6.8	0	12
Penn State					
at Minnesota					
Northwestern					
Wisconsin					
<u>at Indiana</u>					
Totals	18	104	5.7	0	15

Career Rushing Totals									
Year	Att	Yds	Ävg/C	TD	Long				
2015	168	875	5.2	10	68				
2016	92	408	4.4	2	23				
Totals	260	1,283	4.9	12	68				
Career Receiving Totals									
Year	Rec	Yds	Avg/C	TD	Long				
2015	34	239	7.0	1	29				
2016	18	104	5.7	0	15				

6.6

1

29

343

Career Highs Rushes 24vs. Eastern Kentucky, 2016									
Rushing Yards	157	at Michigan State, 2015							
Long Rush	68	at Michigan State, 2015							
Rushing TDs	2	Twice							
Receptions	5	Three times							
Receiving Yards	68	at Northwestern, 2015							
Long Reception	29	at Northwestern, 2015							
Receiving TDs	1	vs. Indiana State, 2015							



## **#10** Gregory Phillips Junior Wide Receiver

### 2016 GAME-BY-GAME RECEIVING STATS

Opponent	Rec.	Yds	Avg	TD Lo	ng
Eastern Kentucky	0	0	0.0	0	Ō
Cincinnati	3	37	12.3	0	15
Nevada	0	0	0.0	0	0
at Maryland	3	43	14.3	0	26
at Illinois	0	0	0.0	0	0
lowa	1	14	14.0	0	14
at Nebraska Penn State	1	5	5.0	0	5
at Minnesota					
Northwestern					
Wisconsin					
at Indiana					
Totals	8	99	12.3	0	26



# #11 David Blough Sophomore Quarterback

### 2016 GAME-BY-GAME RECEIVING STATS

Opponent	Cmp-Att-Int	t Pct.	Yds	TD	Long
Eastern Kentucky	25-43-1	58.1	245	1	35
Cincinnati	32-57-5	56.1	401	2	36
Nevada	21-30-1	70.0	300	2	51
at Maryland	18-41-0	43.9	132	1	23
at Illinois	22-35-2	62.9	220	1	45
lowa	30-59-1	50.8	458	5	54
at Nebraska	25-43-1	58.1	309	2	88
Penn State					
at Minnesota					
Northwestern					
Wisconsin					
<u>at Indiana</u>					
Totals	173-308-11	56.2	2,065	14	88

		C		iving Totals				Career R	eceiving	Tot
ong	Year	Rec	Yds	Avg/C	TD	Long	Year	Cmp-Att-Int	Pct.	1
68	2014	10	151	15.1	0	29	2015	169-293-8	57.7	
23	2015	13	142	10.9	2	62	2016	173-308-11	56.2	
68	2016	8	99	12.3	0	26	Totals	342-601-19	56.9	
	Totals	31	392	12.6	2	62	Totals	512 001 15	50.5	

Career Receiving Totals									
Year	Cmp-Att-Int	Pct.	Yds	TDL	.ong				
2015	169-293-8	57.7	1,574	10	83				
2016	173-308-11	56.2	2,065	14	88				
Totals	342-601-19	56.9	3,639	24	88				

Career Highs								
Receptions	. 4	. vs.	Bowling Green, 2015					
Receiving Yards	. 92	. vs.	Bowling Green, 2015					
Long Reception	. 62	. vs.	Bowling Green, 2015					
Receiving TDs	. 1		Twice					

### Career Highs Completions ......... 32 .......... vs. Cincinnati, 2016 Attempts..... 59..... vs. lowa, 2016 Passing Yards ....... 458 ..... vs. Iowa, 2016 Passing TDs ...... 5..... vs. Iowa, 2016 Long Pass...... 88.....at Nebraska, 2016



Totals 52

## **GAME NOTES - vs. PENN STATE**



## #18 Cameron Posey 5th-Year Wide Receiver

2016 GAME-BY-GAME RECEIVING STATS

Opponent	Rec.	Yds	Avg	TD	Long
Eastern Kentucky	5	41	8.2	0	14
Cincinnati	1	9	9.0	0	9
Nevada	2	16	8.0	0	10
at Maryland	2	12	6.0	0	12
at Illinois	2	15	7.5	0	13
lowa	0	0	0.0	0	0
at Nebraska	3	29	9.7	0	15
Penn State					
at Minnesota					
Northwestern					
Wisconsin					
<u>at Indiana</u>					
Totals	15	122	8.1	0	15



## #21 Anthony Mahoungou <sub>Junior</sub> Wide Receiver

### 2016 GAME-BY-GAME RECEIVING STATS

Opponent	Rec.	Yds	Avg	TD	Long
Eastern Kentucky	0	0	0.0	0	ō
Cincinnati	0	0	0.0	0	0
Nevada	0	0	0.0	0	0
at Maryland	1	8	8.0	0	8
at Illinois	0	0	0.0	0	0
lowa	2	11	5.5	0	8
at Nebraska	0	0	0.0	0	0
Penn State					
at Minnesota					
Northwestern					
Wisconsin					
at Indiana					
Totals	3	19	6.3	0	8



## #25 Tario Fuller R-Freshman Running Back

### 2016 GAME-BY-GAME RUSHING STATS

Opponent	Att	Yds	Avg	TD	Long
Eastern Kentucky	2	16	8.0	0	6
Cincinnati	3	5	1.7	0	4
Nevada	4	11	2.9	0	9
at Maryland	0	0	0.0	0	0
at Illinois	0	0	0.0	0	0
lowa	DNP				
at Nebraska	DNP				
Penn State					
at Minnesota					
Northwestern					
Wisconsin					
at Indiana					
Totals	9	32	3.6	0	9

### 2016 GAME-BY-GAME RECEIVING STATS

Opponent	Rec.	Yds	Avg	TD	Long
Eastern Kentucky	3	32	10.7	0	27
Cincinnati	2	19	9.5	0	13
Nevada	0	0	0.0	0	0
at Maryland	0	0	0.0	0	0
at Illinois	0	0	0.0	0	0
lowa	DNP				
at Nebraska	DNP				
Penn State					
at Minnesota					
Northwestern					
Wisconsin					
at Indiana					
Totals	5	51	10.2	0	27

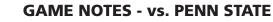
		Career Rece	iving Totals	Career Receiving Totals								
Year	Rec	Yds	Avg/C	TD	Long	Year	Rec	Yds	Avg/C	TD	Long	Year
2013	26	297	11.4	3	44	2015	8	93	11.5	0	24	2016
2014	19	188	9.9	1	24	<u>2016</u>	3	19	6.3	0	8	
2015	26	255	9.8	1	57	Totals	11	112	10.1	0	24	
2016	15	122	8.1	0	15							Year
Totals	86	955	11.1	5	57							2016

Career Rushing Totals										
Year	Att	Yds	Ävg/C	TD	Long					
2016	9	32	3.6	0	9					
Career Receiving Totals Year Rec Yds Avg/C TD Long										
2016	5	51	10.2	0	27					

Career Highs	Career Highs	Career Highs
Receptions	Receiving Yards 59 at Marshall, 2015	Rushesvs. Nevada, 2016 Rushing Yards 16vs. Eastern Kentucky, 2016 Long Rushvs. Nevada, 2016 Receptions
Receiving 105		Receiving Yards 32vs. Eastern Kentucky, 2016



Long Reception..... 27....vs. Eastern Kentucky, 2016





#36 Richie Worship R-Freshman Running Back

2016 GAME-BY-GAME RUSHING STATS

Opponent	Att	Yds	Avg	TD	Long
Eastern Kentucky	4	20	5.0	0	9
Cincinnati	1	4	4.0	1	4
Nevada	4	10	2.5	0	4
at Maryland	1	-1	-1.0	0	-1
at Illinois	13	60	4.6	1	24
lowa	3	9	3.0	0	5
at Nebraska	3	8	2.7	0	4
Penn State					
at Minnesota					
Northwestern					
Wisconsin					
<u>at Indiana</u>					
Totals	29	110	3.8	2	24



#37 Brian Lankford-Johnson Freshman Running Back

### 2016 GAME-BY-GAME RUSHING STATS

Opponent	Att	Yds	Avg	TD	Long
Eastern Kentucky	4	58	14.5	1	48
Cincinnati	0	0	0.0	0	0
Nevada	5	5	1.0	0	9
at Maryland	0	0	0	0	0
at Illinois	18	127	7.1	1	32
lowa	3	9	3.0	0	6
at Nebraska	1	2	2.0	0	2
Penn State					
at Minnesota					
Northwestern					
Wisconsin					
at Indiana					
Totals	31	201	6.5	2	48



#80 Jarrett Burgess Sophomore Wide Receiver

### 2016 GAME-BY-GAME RECEIVING STATS

Opponent	Rec.	Yds	Avg	TD L	ong
Eastern Kentucky	1	4	4.0	0	4
Cincinnati	1	3	3.0	0	3
Nevada	Injured	I - DNP			
at Maryland	Injured	I - DNP			
at Illinois	0	0	0.0	0	0
lowa	0	0	0.0	0	0
at Nebraska	0	0	0.0	0	0
Penn State					
at Minnesota					
Northwestern					
Wisconsin					
at Indiana					
Totals	2	7	3.5	0	4

### 2016 GAME-BY-GAME RECEIVING STATS

Opponent	Rec.	Yds	Avg	TD	Long
Eastern Kentucky	0	0	0.0	0	Ō
Cincinnati	0	0	0.0	0	0
Nevada	1	16	16.0	0	16
at Maryland	0	0	0.0	0	0
at Illinois	3	12	4.0	0	9
lowa	3	47	15.7	0	26
at Nebraska Penn State at Minnesota Northwestern Wisconsin	0	0	0.0	0	0
<u>at Indiana</u> Totals	7	75	10.1	0	26

		Career Rus				Career Rushing Totals					Career Receiving Totals						
Year	Att	Yds	Ävg/C	TD	Long	Year	Att	Yds	Ävg/C	TD	Long	Year	Rec	Yds	Avg/C	TD	Long
2016	29	110	3.8	2	24	2016	31	201	6.5	2	48	2015	0	20	0.0	0	0
												2016	2	7	3.5	0	4
												Totals	2	27	13.5	0	4

	Career Highs		Career Highs	
Rushing Yards Long Rush	13at Illinois 60at Illinois 24at Illinois 1	s, 2016 s, 2016	Rushes         18         at Illinois, 2016           Rushing Yards         127         at Illinois, 2016           Long Rush         48         vs. Eastern Kentucky, 2016           Rushing TDs         1         Twice           Receptions         3         at Illinois, 2016	Receptions . Receiving Yard Long Recept

Career Highs									
Receptions	1	Twice							
Receiving Yards	20 .	vs. Nebraska, 2015							
Long Reception	4	vs. Eastern Kentucky, 2016							



Receiving Yards..... 16......vs. Nevada, 2016 Long Reception..... 16.....vs. Nevada, 2016



#88 Cole Herdman Sophomore Tight End

2016 GAME-BY-GAME RECEIVING STATS

Opponent	Rec.	Yds	Avg	TD	Long
Eastern Kentucky	1	22	22.0	0	22
Cincinnati	3	36	12.0	0	26
Nevada	1	20	20.0	0	20
at Maryland	4	23	5.8	1	9
at Illinois	1	9	9.0	0	9
lowa	7	104	14.9	1	53
at Nebraska	5	39	7.8	0	23
Penn State					
at Minnesota					
Northwestern					
Wisconsin					
at Indiana					
Totals	22	253	11.5	2	53



#89 Brycen Hopkins R-Freshman Tight End

### 2016 GAME-BY-GAME RECEIVING STATS

Opponent	Rec.	Yds	Avg	TD	Long
Eastern Kentucky	0	0	0.0	0	Ō
Cincinnati	0	0	0.0	0	0
Nevada	1	51	51.0	1	51
at Maryland	1	14	14.0	0	14
at Illinois	0	0	0.0	0	0
lowa	3	80	26.7	2	26
at Nebraska Penn State at Minnesota Northwestern Wisconsin at Indiana	2	20	10.0	0	11
Totals	7	165	23.6	3	51

		Career Recei	ving Totals			Career Receiving Totals						
Year	Rec	Yds	Avg/C	TD	Long	Year	Rec	Yds	Avg/C	TD	Long	
2015	18	139	7.7	2	13	2016	7	165	23.6	3	51	
2016	17	214	12.6	2	53							
Totals	35	353	10.1	4	53							

Career High	s		Career I	lighs
Receptions 7	vs. Iowa, 2016	Receptions	3	vs. Iowa, 2016
Receiving Yards 104	vs. Iowa, 2016	Receiving Yards	80	vs. Iowa, 2016
Long Reception 53	vs. Iowa, 2016	Long Reception	51	vs. Nevada, 2016
Receiving TDs 1	Multiple Times	TD Receptions	2	vs. Iowa, 2016



## **GAME NOTES - vs. PENN STATE**



**Opponent** 

Cincinnati

at Maryland

at Nebraska

Penn State at Minnesota Northwestern Wisconsin at Indiana

at Illinois

lowa

Totals

Nevada

Eastern Kentucky

2016 GAME-BY-GAME STATS

#1 Brandon **Roberts** Sophomore Safety



## **#2** Da'Wan Hunte Junior Cornerback





### 2016 GAME-BY-GAME STATS

U-A-T	TFL	Sacks	Misc.	Opponent	U-A-T	TFL	Sacks	Misc.
4-2-6	0.0	0.0	-	Eastern Kentucky	Injured - D	DNP		
3-0-3	0.0	0.0	-	Cincinnati	Injured - D	NP		
5-0-5	0.0	0.0	-	Nevada	6-2-8	1.0	0.0	-
4-0-4	1.0	1.0	-	at Maryland	1-1-2	0.0	0.0	-
1-5-6	0.0	0.0	PBU	at Illinois	1-2-3	0.0	0.0	PBU
DNP				lowa	2-0-2	0.0	0.0	-
DNP				at Nebraska	4-5-9	0.0	0.0	-
				Penn State				
				at Minnesota				
				Northwestern				
				Wisconsin				
				at Indiana				
17-7-24	1.0	1.0	PBU	Totals	14-10-24	1.0	0.0	PBU

Opponent	U-A-T	TFL	Sacks	Misc.
Eastern Kentucky	4-1-5	0.0	0.0	INT
Cincinnati	2-4-6	1.0	0.0	-
Nevada	3-1-4	0.5	0.0	-
at Maryland	3-1-4	0.0	0.0	-
at Illinois	2-9-11	0.0	0.0	FR
lowa	6-3-9	0.0	0.0	-
at Nebraska	2-3-5	0.0	0.0	-
Penn State at Minnesota				
Northwestern				
Wisconsin				
at Indiana				
Totals	22-22-44	1.5	0.0	INT, FR

	Career Totals					Career Totals					Career Totals					
Year	U-A-T	TFL	Sacks	Misc	Year	U-A-T	TFL	Sacks	Misc	Year	U-A-T	TFL	Sacks	s Misc		
2015	26-10-36	1.0	0.0	INT	2014	1-1-2	0.0	0.0	-	2013	13-4-17	0.0	0.0	-		
2016	17-7-24	1.0	1.0	-	2015	10-8-18	2.5	2.0	FF	2014	15-10-25	1.0	0.0	PBU		
Totals	43-17-60	2.0	1.0	INT	2016	14-10-24	1.0	0.0	_	2015	54-34-88	1.0	0.0	2 INT, 9 PBU		
					Totals	25-19-44	3.5	2.0	FF	2016	22-22-44	1.5	0.0	INT, FR		
										Totals	104-70-174	3.5	0.0	3 INT, 10 PBU, FR		

Career Highs	Career Highs	Career Highs
Total Tackles77 at lowa, 2015		Total Tackles 11Multiple Times
	Solo Tackles 6 vs. Nevada, 2016	Solo Tackles
	Tackles for Loss1.5vs. Virginia Tech, 2015	
Sacksat Maryland, 2016	SacksTwice	Sacks
PBUs	PBUs	PBUsTwice

# 7 -

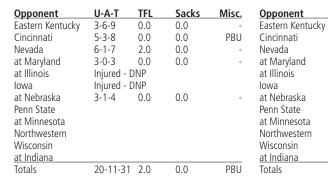


## **GAME NOTES - vs. PENN STATE**



#4 Ja'Whaun Bentley <sub>Junior</sub> Linebacker

### 2016 GAME-BY-GAME STATS





## #6 Myles Norwood <sub>Junior</sub> Cornerback

Sacks

0.0

0.0

0.0

0.0

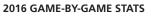
0.0

0.0

Misc.

2 PBU

2 PBU



TFL

0.0

0.0

0.0

0.0

0.0

U-A-T

4-3-7

6-0-6

3-0-3

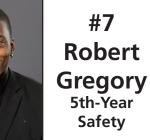
0-0-0

1-1-2

Injured - DNP

Injured - DNP

14-4-18 0.0



### 2016 GAME-BY-GAME STATS

Opponent	U-A-T	TFL	Sacks	Misc.
Eastern Kentucky	2-2-4	0.0	0.0	-
Cincinnati	1-0-1	0.0	0.0	-
Nevada	0-0-0	0.0	0.0	-
at Maryland	0-1-1	0.0	0.0	-
at Illinois	1-1-2	0.0	0.0	-
lowa	1-0-1	0.0	0.0	-
at Nebraska	0-1-1	0.0	0.0	-
Penn State				
at Minnesota				
Northwestern				
Wisconsin				
<u>at Indiana</u>				
Totals	5-5-10	0.0	0.0	-

	Career Totals						otals		Career Totals					
Year	U-A-T	TFL	Sacks	Misc	Year	U-A-T	TFL	Sacks	Misc	Year	U-A-T	TFL	Sacks	Misc
2014	43-33-76	3.5	0.0	PBU	2014	1-1-2	0.0	0.0	-	2014	2-0-2	0.0	0.0	FR
2015	26-23-49	7.5	0.0	2 PBU	2015	1-3-4	0.0	0.0	-	2015	30-20-50	0.0	0.0	INT, FR
2016	20-11-31	2.0	0.0	PBU	2016	14-5-18	0.0	0.0		2016	5-5-10	0.0	0.0	
Totals	89-67-156	13.0	0.0	4 PBU	Totals	16-8-24	0.0	0.0	-	Totals	37-25-62	0.0	0.0	INT, 2 FR

Career Highs	Career Highs	Career Highs				
Total Tackles	Total Tackles	Total Tackles				
Solo Tackles9vs. Bowling Green, 2015	Solo Tackles 6 vs. Cincinnati, 2016	Solo Tackles 4 4				
Tackles for Loss	Tackles for Loss	Tackles for Loss				
Sacks	Sacks	Sacks				
PBUs 2 vs. Bowling Green, 2015	PBUsvs. Nevada, 2016	PBUs				

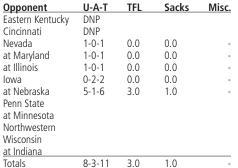


## **GAME NOTES - vs. PENN STATE**



**#9** Lorenzo Neal Freshman **Defensive Tackle** 







## #13 Gelen Robinson Junior **Defensive End**



## **#18** Eddy Wilson Sophomore **Defensive Tackle**

Sacks

0.0

0.0

1.5

1.0

0.0

0.0

0.0

2.5

Misc.

FR

-

\_

-

-

FR

### 2016 GAME-BY-GAME STATS

c.	Opponent	U-A-T	TFL	Sacks	Misc.	Opponent	U-A-T	TFL
	Eastern Kentucky	1-0-1	0.0	0.0	INT, TD	Eastern Kentucky	2-3-5	0.5
	Cincinnati	3-3-6	0.0	0.0	-	Cincinnati	1-0-1	0.0
-	Nevada	2-0-2	0.0	0.0	-	Nevada	1-1-2	1.5
-	at Maryland	4-2-6	1.0	1.0	-	at Maryland	2-0-2	1.0
-	at Illinois	2-4-6	0.0	0.0	FF	at Illinois	0-4-4	0.0
-	lowa	1-2-3	1.0	1.0	-	lowa	5-3-8	1.0
-	at Nebraska Penn State at Minnesota Northwestern Wisconsin	2-4-6	0.5	0.0	-	at Nebraska Penn State at Minnesota Northwestern Wisconsin	4-2-6	0.0
-	<u>at Indiana</u> Totals	15-15-30	2.5	2.0	INT, TD, FF	<u>at Indiana</u> Totals	15-13-28	4.0

2016 GAME-BY-GAME STATS

	Career Totals				Career Totals					Career Totals				
Year	U-A-T	TFL	Sacks	Misc	Year	U-A-T	TFL	Sacks	Misc	Year	U-A-T	TFL	Sacks	Misc
2016	8-3-11	3.0	1.0	-	2014	14-6-20	4.0	2.0	-	2015	4-6-10	0.0	0.0	PBU
					2015	17-15-32	9.0	1.5	FF	2016	11-11-22	4.0	2.5	FR
					2016	15-15-30	2.5	2.0	INT, TD	Totals	15-17-32	4.0	2.5	PBU, FR
					Totals	46-36-82	15.5	5.5	FF, INT, TD					

Career Highs	Career Highs	Career Highs
Total Tackles 6at Nebraska, 2016 Solo Tackles 5at Nebraska, 2016	Total Tackles	Total Tackles
Tackles for Loss 3.0at Nebraska, 2016	Tackles for Loss	Tackles for Loss 1.5 vs. Nevada, 2016
Sacksat Nebraska, 2016 PBUs	SacksMultiple Times PBUs	Sacksvs. Nevada, 2016 PBUs

# 7 -



## **GAME NOTES - vs. PENN STATE**



2016 GAME-BY-GAME STATS

#21 Markus Bailey R-Freshman Linebacker



# #23 Josh Hayes Freshman Cornerback



# **#24** Tim Cason Sophomore Cornerback

### 2016 GAME-BY-GAME STATS

Opponent	U-A-T	TFL	Sacks	Misc.	Opponent	U-A-T	TFL	Sacks	Misc.	Opponent	U-A-T	TFL	Sacks	Misc.
Eastern Kentucky	3-1-4	0.0	0.0	-	Eastern Kentucky	4-0-4	0.0	0.0	INT	Eastern Kentucky	3-1-4	0.0	0.0	-
Cincinnati	7-2-9	0.0	0.0	-	Cincinnati	0-0-0	0.0	0.0	-	Cincinnati	3-1-4	0.0	0.0	PBU
Nevada	3-0-3	0.0	0.0	PBU	Nevada	0-0-0	0.0	0.0	-	Nevada	2-1-3	0.0	0.0	-
at Maryland	4-1-5	0.0	0.0	INT	at Maryland	0-0-0	0.0	0.0	-	at Maryland	0-0-0	0.0	0.0	-
at Illinois	1-10-11	0.0	0.0	PBU	at Illinois	0-0-0	0.0	0.0	-	at Illinois	0-0-0	0.0	0.0	-
lowa	7-4-11	0.0	00	-	lowa	0-0-0	0.0	0.0	-	lowa	2-1-3	0.0	0.0	-
at Nebraska	2-4-6	0.0	0.0	-	at Nebraska	1-1-2	0.0	0.0	-	at Nebraska	2-0-2	0.0	0.0	-
Penn State					Penn State					Penn State				
at Minnesota					at Minnesota					at Minnesota				
Northwestern					Northwestern					Northwestern				
Wisconsin					Wisconsin					Wisconsin				
at Indiana					at Indiana					at Indiana				
Totals	27-22-49	0.0	0.0	INT, 2 PBU	Totals	5-1-6	0.0	0.0	INT	Totals	12-4-16	0.0	0.0	PBU

Career Totals				Career Totals					Career Totals					
Year	U-A-T	TFL	Sacks	Misc	Year	U-A-T	TFL	Sacks	Misc	Year	U-A-T	TFL	Sacks	Misc
2015	9-3-12	0.0	0.0	PBU	2016	5-1-6	0.0	0.0	INT	2015	2-2-4	0.0	0.0	-
2016	27-22-49	0.0	0.0	INT, PBU						2016	12-4-16	0.0	0.0	PBU
Totals	36-25-61	0.0	0.0	INT, 2 PBU						Totals	14-6-20	0.0	0.0	PBU

Career Highs	Career Highs	Career Highs
Total Tackles	Total Tackles	Total Tackles 4 Twice Solo Tackles
Tackles for Loss Sacks	Tackles for Loss	Tackles for Loss Sacks PBUs



## **GAME NOTES - vs. PENN STATE**



#27 Navon Mosley Freshman Safety

### 2016 GAME-BY-GAME STATS

Opponent	U-A-T	TFL	Sacks	Misc.
Eastern Kentucky	3-1-4	0.0	0.0	-
Cincinnati	4-2-6	0.0	0.0	-
Nevada	4-0-4	0.0	0.0	-
at Maryland	4-1-5	0.0	0.0	-
at Illinois	8-5-13	0.0	0.0	-
lowa	2-2-4	0.0	0.0	-
at Nebraska	3-1-4	0.0	0.0	-
Penn State				
at Minnesota				
Northwestern				
Wisconsin				
at Indiana				
Totals	28-12-40	0.0	0.0	-



Opponent \_\_\_\_\_

Cincinnati

at Maryland

at Nebraska

Penn State at Minnesota Northwestern Wisconsin at Indiana

at Illinois

lowa

Totals

Nevada

Eastern Kentucky

## 2016 GAME-BY-GAME STATS

TFL

0.0

0.0

0.0

0.0

0.5

0.0

0.5

U-A-T

3-6-9

4-1-5

4-0-4

3-1-4

0-3-3

4-3-7

1-4-5

19-18-37 1.0

#36 Danny Ezechukwu Junior Linebacker



## **#42** Andy Garcia 5th-Year Linebacker

### 2016 GAME-BY-GAME STATS

Sacks	Misc.	Opponent	U-A-T	TFL	Sacks	Misc.
0.0	-	Eastern Kentucky	0-0-0	0.0	0.0	-
0.0	-	Cincinnati	1-0-1	1.0	1.0	-
0.0	-	Nevada	0-0-0	0.0	0.0	-
0.0	-	at Maryland	0-0-0	0.0	0.0	-
0.0	-	at Illinois	0-4-4	0.5	0.0	-
0.0	-	lowa	3-1-4	0.0	0.0	-
0.0	-	at Nebraska Penn State at Minnesota Northwestern Wisconsin at Indiana	0-0-0	0.0	0.0	
0.0	-	Totals	4-5-9	1.5	1.0	-

Career Totals					Career Totals						Career Totals				
Year	U-A-T	TFL	Sacks	Misc	Year	U-A-T	TFL	Sack	s Misc	Year	U-A-T	TFL	Sacks	Misc	
2016	28-12-40	0.0	0.0	-	2014	27-16-43	3.0	1.5	PBU, INT, FF	2013	11-3-14	0.0	0.0	INT	
					2015	40-39-79	2.0	1.0	FR, TD, FF, 2 PBU, INT	2014	1-5-6	0.0	0.0	FF	
					2016	19-18-37	1.0	0.0	<u> </u>	2015	34-29-63	4.0	1.0	FR, 3 PBU	
					Totals	86-73-159	6.0	2.5	3 PBU, 2 INT, 2 FF,	2016	4-5-9	1.5	1.0		
									FR, TD	Totals	50-42-92	5.5	2.0	INT, FR, FF, 3 PBU	

Career Highs	Career Highs	Career Highs
Total Tackles 13at Illinois, 2016	Total Tackles 12 at Nebraska, 2014	Total Tackles11at Michigan State, 2015
Solo Tackles 8at Illinois, 2016	Solo Tackles	Solo Tackles
Tackles for Loss	Tackles for Loss 1.5 at Minnesota, 2014	Tackles for Loss
Sacks	Sacksvs. Minnesota, 2015	Sacks 1.0 Twice
PBUs	PBUsTwice	PBUs Multiple Times





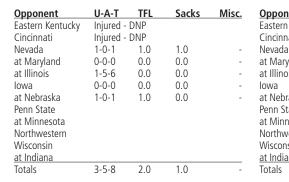
42

## **GAME NOTES - vs. PENN STATE**



#45 Austin Larkin <sub>Junior</sub> Defensive End

### 2016 GAME-BY-GAME STATS





## #54 Jake Replogle <sub>Senior</sub> Defensive Tackle

### 2016 GAME-BY-GAME STATS



#95 Evan Panfil <sup>Senior</sup> Defensive End

Sacks

0.0

0.0

2.0

0.0

0.0

2.0

0.0

4.0

Misc.

\_

### 2016 GAME-BY-GAME STATS

Opponent	U-A-T	TFL	Sacks	Misc.	Opponent	U-A-T	TFL
Eastern Kentucky	6-2-8	0.0	0.0	-	Eastern Kentucky	0-3-3	0.5
Cincinnati	3-3-6	1.0	0.0	-	Cincinnati	1-1-2	0.0
Nevada	2-2-4	1.0	0.5	-	Nevada	5-0-5	4.0
at Maryland	6-1-7	1.0	1.0	FR	at Maryland	0-0-0	0.0
at Illinois	1-2-3	0.0	0.0	-	at Illinois	0-3-3	0.0
lowa	Injured -	DNP			lowa	3-0-3	2.0
at Nebraska	Injured -	DNP			at Nebraska	3-1-4	3.0
Penn State					Penn State		
at Minnesota					at Minnesota		
Northwestern					Northwestern		
Wisconsin					Wisconsin		
<u>at Indiana</u>					<u>at Indiana</u>		
Totals	18-10-28	3 3.0	1.5	FR	Totals	12-8-20	9.5

Career Totals					Career Totals						Career Totals					
Year	U-A-T	TFL	Sacks	Misc	Year	U-A-T	TFL	Sacks	Misc	Year	U-A-T	TFL	Sacks	Misc		
2016	3-5-8	2.0	1.0	-	2013	11-2-13	1.0	0.0	-	2013	5-0-5	1.0	0.0	-		
					2014	27-13-40	10.5	3.0	PBU	2014	5-4-9	1.0	0.0	-		
					2015	34-26-60	14.0	2.0	2 PBU, FF	2015	15-15-30	6.5	4.0	FF		
					2016	18-10-28	3.0	1.5		2016	12-8-20	9.5	4.0	-		
					Totals	82-48-130	28.5	6.5	3 PBU, FF	Totals	37-27-64	18.0	8.0	FF		

Career Highs	Career Highs	Career Highs
Total Tackles 6at Illinois, 2016	Total Tackles 11 vs. Indiana, 2015	Total Tackles 5 Twice
Solo Tackles 1 1	Solo Tackles 6	Solo Tackles 5 vs. Nevada, 2016
Tackles for Loss 1.0	Tackles for Loss	Tackles for Loss 4.0 vs. Nevada, 2016
Sacksvs. Nevada, 2016	Sacksat Iowa, 2015	Sacksvs. Nevada, 2016
PBUs	PBUsMultiple Times	PBUs



43

# **2016 NUMERICAL ROSTER**

No.	Name	CI.	Pos.	Ht.	Wt.	Hometown (High School/Previous College)
1	** D.J. Knox	Jr.	RB	5-7	206	Fairburn, Ga. (Creekside)
1	* Brandon Roberts	So.	NB-S	5-11	198	Naylor, Ga. (Lowndes)
2	** Da'Wan Hunte	Jr.	CB	5-9	188	Miami, Fla. (Miami Central)
2	Elijah Sindelar	R-Fr.	QB	6-4	226	Princeton, Ky. (Caldwell County)
3	*** Leroy Clark	Sr.	S	5-10	197	Miami, Fla. (Archbishop Carroll)
3	** Bilal Marshall	5th	WR	6-2	201	Miami, Fla. (Dade Christian)
4	** Ja'Whaun Bentley	Jr.	LB	6-2	250	Glenarden, Md. (DeMatha Catholic)
5	** Austin Logan	Sr.	S	6-0	200	Tallahassee, Fla. (Florida)
5	* Domonique Young	Sr.	WR	6-3	215	Los Angeles, Calif. (Cerritos College)
6	** Myles Norwood	Jr.	CB	6-0	174	Arlington, Texas (Grace Prep)
7	*** Robert Gregory	5th	LB	6-1	225	Chicago, III. (Simeon)
7	*** DeAngelo Yancey	Sr.	WR	6-2	205	Atlanta, Ga. (Mays)
8	Kamal Hardy	Jr.	CB	6-0	190	Pembroke Pines, Fla. (Monroe College)
8	* Markell Jones	So.	RB	5-11	210	Columbus, Ind. (Columbus East)
9	Malik Kimbrough	Jr.	WR	6-0	172	San Jacinto, Calif. (Southwestern J.C.)
9	Lorenzo Neal	Fr.	DT	6-2	345	Houston, Texas (Saint Thomas)
10	Mike Little	R-Fr.	CB	6-0	175	Newhall, Calif. (Notre Dame)
10	** Gregory Phillips	Jr.	WR	6-0	201	Lithonia, Ga. (Arabia Mountain)
11	* David Blough	So.	QB	6-1	200	Carrollton, Texas (Creekview)
11	* Antoine Miles	Jr.	DE	6-3	248	Canton, Ohio (McKinely)
12	Jared Sparks	Fr.	QB	6-1	200	Geismar, La. (Dutchtown)
13	** Gelen Robinson	Jr.	DE	6-1	275	Schererville, Ind. (Lake Central)
13	Terrance Landers	Fr.	WR	6-4	200	Dayton, Ohio (Paul L. Dunbar)
14	Danny Carrollo	Fr.	QB	6-1	210	Lake Forest, III. (Lake Forest)
14	Tim Faison	R-Fr.	DE	6-2	211	Tallahassee, Fla. (Amos P. Godby)
15	Andy Chelf	R-Fr.	S	6-0	195	Southlake, Texas (Southlake Carroll)
16	** Garrett Hudson	Jr.	LB	6-2	245	Tallahassee, Fla. (North Florida Christian)
17	Fred Brown	R-Fr.	DT	6-1	272	Boutte, La. (Hahnville)
17	David Day	R-Fr.	CB	5-9	182	Indianapolis, Ind. (North Central)
18	*** Cameron Posey	5th	WR	6-1	192	Boca Raton, Fla. (American Heritage)
18	* Eddy Wilson	So.	DT	6-4	300	Pontiac, Mich. (West Bloomfield)
19	Aaron Banks	So.	QB	6-4	210	Indianapolis, Ind. (Brebeuf)
19	** Dezwan Polk-Campbell	Jr.	LB	6-3	220	Columbus, Ohio (Whetstone)
20	Benaiah Franklin	Fr.	WR	6-1	205	Marietta, Ga. (Wheeler)
20	* David Rose	R-Fr.	CB	6-0	180	Temple Hills, Md. (Potomac)
21	* Markus Bailey	R-Fr.	LB	6-1	235	Columbus, Ohio (Hilliard Davidson)
21	* Anthony Mahoungou	Jr.	WR	6-3	210	Paris, France (West Hills College)
22	Sawyer Dawson	R-Fr.	LB	6-1 5-9	235	Lakeland, Fla. (Plant City) Sioux City, S.D. (IMG Academy)
22 23	Jack Wegher ** Kevante Green	Fr. Jr.	RB RB	5-9 5-9	205 225	
23	Josh Hayes	Fr.	СВ	6-0	181	McDonough, Ga. (Eagle's Landing Christian) Indianapolis, Ind. (Pike)
23 24	* Tim Cason	So.	CB	5-11	195	Clarkston, Mich. (Clarkston)
24	Antonio Blackmon	So.	CB	6-0	195	Fort Wayne, Ind. (Bishop Dwenger)
25	Tario Fuller	30. R-Fr.	RB	6-0	191	Sugar Hill, Ga. (Lanier)
26	C.J. Parker	Jr.	S	6-2	205	Menifee, Calif. (Mount San Jacinto College)
27	Navon Mosley	Fr.	S	6-0	181	West Bloomfield, Mich. (West Bloomfield)
28	Brandon Shuman	Fr.	CB	5-11	162	Miami, Fla. (Gulliver Prep)
28	** David Yancey	Jr.	RB	5-10	220	Schererville, Ind. (Lake Central)
29	*** Jimmy Herman	5th	LB	6-4	230	Carmel, Ind. (Carmel)
31	* Joe Schopper	So.	P	6-0	196	Indianapolis, Ind. (Cathedral)
32	** Evan Pulliam	5th	LB	6-2	225	Indianapolis, Ind. (Cathedral)
33	Jackson Anthrop	Fr.	WR	5-11	180	West Lafayette, Ind. (Central Catholic)
33	Simeon Smiley	Fr.	CB	6-0	197	Pensacola, Fla, (Pensacola Catholic)
35	Wes Cook	Jr.	S	5-10	197	Westminster, Md. (East Carolina)
36	** Danny Ezechukwu	Jr.	LB	6-2	240	Lithonia, Ga. (Arabia Mountain)
36	Richie Worship	R-Fr.	RB	6-1	245	Cleveland, Ohio (Valley Forge)
37	Brian Lankford-Johnson	Fr.	RB	6-0	195	St. Paul, Minn. (Palm Bay (Fla.))
38	Brennan Thieneman	Fr.	S	6-1	190	Noblesville, Ind. (Guerin Catholic)
40	Ronnie Hill	R-Fr.	S	6-0	185	Indianapolis, Ind. (Cathedral)
41	Jacob Thieneman	So.	S	6-0	205	Noblesville, Ind. (Guerin Catholic)
42	*** Andy James Garcia	5th	LB	6-0	223	Miami, Fla. (Hialeah)
43	Myles Homan	R-Fr.	К	6-1	220	Cincinnati, Ohio (St. Xavier)
44	Anthony Watts	Fr.	DT	6-4	294	Houston, Texas (Jack Yates)

No.	Name	CI.	Pos.	Ht.	Wt.	Hometown (High School/Previous College)
45	Lane Beeler	So.	RB	5-10	226	Westpoint, Ind. (McCutcheon)
45	Austin Larkin	Jr.	DE	6-3	259	University City, Mo. (City College of San Francisco)
46	* Race Johnson	Jr.	CB	5-11	189	Carmel, Ind. (Carmel)
47	* Shayne Henley	Sr.	DE	6-3	250	Simi Valley, Calif. (Moorpark College)
48	Ryan Sadkowski	So.	LS	5-11	260	Glen Ellyn, Ill. (Glenbard South)
48	Rob Simmons	Jr.	DE	6-6	215	Philadelphia, Pa. (Valley Forge Military Academy)
49	Mike Zeigler	So.	DE	6-4	253	Springfield, III (Southern Illinois)
50	Keiwan Jones	So.	DT	6-2	267	Ocala, Fla. (Dunnellon)
50	Bearooz Yacoobi	So.	OL	6-5	293	Dearborn, Mich. (Dearborn)
51	Bryce Brown	Fr.	OL	6-1	268	Evansville, Ind. (Evansville North)
52	Tanner Hawthorne	Fr.	OT	6-6	275	Glendale, Ariz. (Centennial)
53	* Kirk Barron	So.	C-G	6-2	300	Mishawaka, Ind. (Marian)
54	*** Jake Replogle	Jr.	DT	6-5	289	Centerville, Ohio (Centerville)
55	* Ryan DeBusk	5th	RE	6-1	274	Atascadero, Calif. (Atascadero)
55	Michael Mendez	R-Fr.	OL	6-4	305	Los Fresnos, Texas (Los Fresnos)
56	Wyatt Cook	R-Fr.	DE	6-2	240	Westminster, Md. (McDonogh School)
57	Semisi Fakasiieki	Fr.	LB	6-3	250	Compton, Calif. (Dominguez)
58	Emilio Appolloni	Fr.	OT	6-9	280	Martins Ferry, Ohio (Martins Farry)
59	Langston Newton	5th	DT	6-3	278	Indianapolis, Ind. (Kentucky)
60	Eric Swingler	So.	OL	6-5	305	Munster, Ind. (Munster)
64	* Johnny Daniels	Jr.	OL	6-3	301	Chicago, Ill. (Foreman)
65	* Ben Makowski	So.	LS	6-2	252	Osceola, Ind. (Penn)
66	** Cameron Cermin	50. 5th	OT	6-5	323	College Station, Texas (A&M Consolidated)
66	Alex Criddle	Fr.	DT	6-4	309	Broken Arrow, Okla. (Thomas Edison Academy)
68	Peyton Truitt	R-Fr.	OL	6-5	296	West Lafayette, Ind. (West Lafayette)
70	*** Jordan Roos	5th	OG	6-4	301	Celina, Texas (Celina)
70	Sam Loebig	Fr.	OL	6-3	290	Bethesda, Md. (Bethesda-Chevy Chase)
72	*** Jason King	5th	OG	6-4	310	Little Rock, Ark. (Pulaski Academy)
73	Ryan Flaherty	Fr.	OL	6-5	300	New Carlisle, Ind. (New Prairie)
74	* Martesse Patterson	So.	OL	6-3	340	Columbus, Ohio (Marion-Franklin)
75	Jalen Neal	30. Jr.	OL	6-8	315	Tempe, Ariz. (Scottsdale Community College)
75		Fr.	OL	6-2	290	Noblesville, Ind. (Noblesville)
78	Eric Ferguson Grant Hermanns	Fr.	OL	6-2	290	Albuquerque, N.M. (Rio Rancho)
79	Matt McCann	R-Fr.	OL	6-6	314	
80		So.	WR	6-2	218	Fishers, Ind. (Bishop Chatard)
82	* Jarrett Burgess Wade Buckman	50. Fr.	TE	6-2 6-6	218	Miami, Fla. (Florida Christian) Holland, Mich. (Holland)
						, , , ,
83 84	Malcolm Dotson Jess Trussell	R-Fr. R-Fr.	WR TE	6-2 6-6	200 240	Indianapolis, Ind. (Cathedral)
85	J.D. Dellinger	Fr.	K	6-2	240 190	Arlington, Texas (James Martin) Charlotte, N.C. (Charlotte County Day)
88	U U		TE	6-2 6-4		
	* Cole Herdman	So.			251	Leesburg, Va. (Flint Hill)
89	Brycen Hopkins	R-Fr.	TE	6-5	239	Nashville, Tenn. (Ensworth)
90 01	Will Colmery	So.	DT	6-5	288	Western Springs, Ill. (Nazareth Academy)
91 05	Chazmyn Turner	R-Fr.	DE	6-5	237	Mooresville, N.C. (Mooresville)
95 06	*** Evan Panfil	Sr.	DE	6-5	270	New Lenox, III. (Lincoln Way Central)
96	Jake Herr	R-Fr.	P	6-5	220	Carmel, Ind. (Carmel)
97	Nelson Arent	Fr.	LS	6-2	220	Nashville, Tenn. (Hillwood)
	* denotes letters earned.	Cl. denotes athletic eligibility.				

Interim Head Coach: Gerad Parker

Assistant Coaches: Ross Els (Defensive Coordinator/Safeties), Terry Malone (Offensive Coordinator/Tight Ends), Marcus Freeman (Co-Defensive Coordinator/Linebackers), Darrell Funk (Offensive Line), Taver Johnson (Defensive Backs), Tim Lester (Quarterbacks), Randy Melvin (Defensive Line), John Nussman (Wide Receivers), DeAndre Smith (Running Backs)

Offensive Graduate Assistant Coaches: JMichael Jonard, Justin Sinz / Defensive Graduate Assistants: Joe Montag, Sean Robinson Director of Football Operations: Andrew Warsaw

Director of Player Personnel: Mike Waugh