

Commercial 3Φ Rooftop and Residential VFD A/C Testing

DOE-NERC FIDVR Workshop September 30th, 2015 Steven Robles


Objectives

- Assess the performance of air conditioner (A/C) units during typical grid voltage and frequency deviations, including but not limited to:
 - Stalling criteria (or lack thereof)
 - Inrush currents
 - Contactor/relay dropout
 - Harmonics contribution
- A/C performance data can be used to:
 - Build, test, and/or validate load models
 - Identify potential device impacts (Is it "grid friendly"?)
 - Explore potential stalling solutions

Laboratory Setup

- Grid Simulator
- Equipment under test
 - 3Φ Commercial Rooftop A/C Unit
 - Residential A/C Unit with VFD

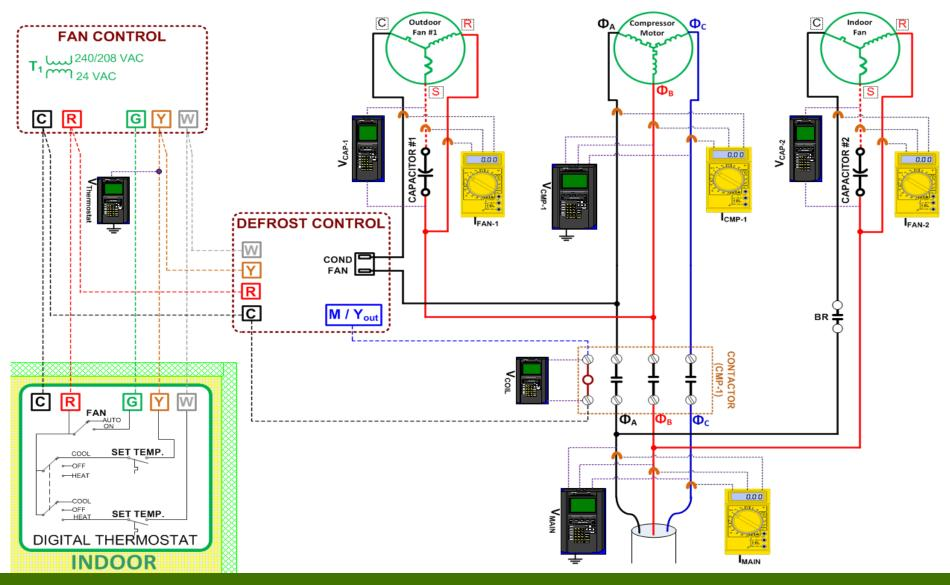
- Digital Oscilloscope
 - Voltage Probes
 - Current Transformers (CTs)
 - Thermocouples
 - Accelerometers



Tests Performed

- Compressor Shutdown
- Compressor Startup
- Balanced Under/Over-Voltage Transients
- Unbalanced Under/Over-Voltage Transients
- Under/Over-Frequency Transients
- Voltage/Frequency Oscillations
- Voltage/Frequency Ramps
- Harmonics
- Conservation Voltage Reduction

Commercial 3Ф Rooftop A/C Testing



Southern California Edison

3Φ A/C Contactor Dropout Summary

- Dropout is dependent on voltage supplying the A/C unit controls ($V_{\phi A-\phi B}$, $V_{\phi B-\phi C}$, or $V_{\phi C-\phi A}$)
- Dropout generally occurs between 60% 50% voltage within 2 – 10 cycles
- Contactor often chatters before dropping out
- Contactor normally does not reclose immediately after voltage recover (unit restarts several minutes later)

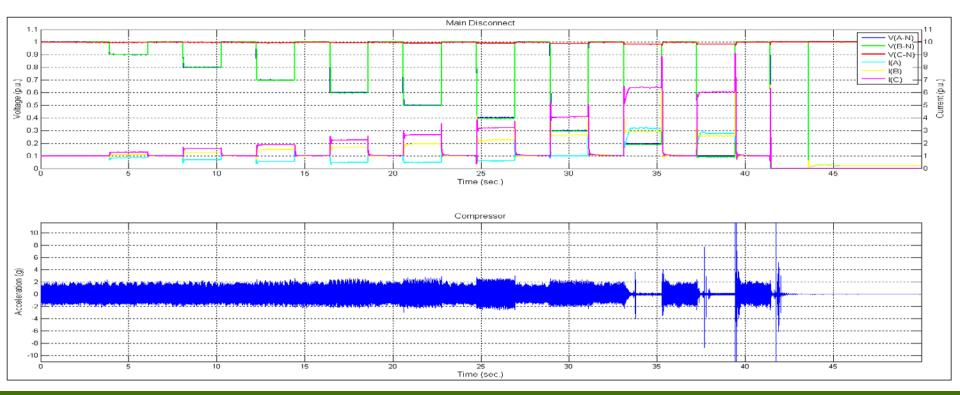
- Suggests protective relay on thermostat or local controller

3Φ A/C Stalling Results Summary

- Contactor drops out before stalling can occur for <u>3-phase balanced</u> under-voltage conditions
- Most units (5 of 7) stall during <u>2-phase unbalanced</u> under-voltages
 - Stalled between 30% 10% voltage within 10.8 60 cycles
 - Stalling occurs quicker at lower voltages
 - Compressor restarts in 5 cycles after voltage recovers
- No stalling is observed during <u>1-phase unbalanced</u> under-voltages

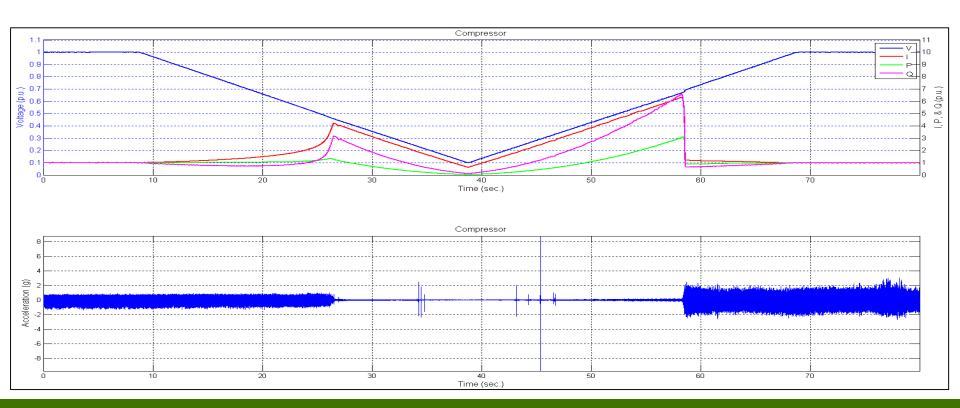
3Φ A/C Stalling Results (Sample)

- Compressor performance during unbalanced undervoltage (Phases A & B) transients:
 - Stalled at 20% $V_{\mbox{\tiny L-N}}$ in 24 cycles
 - Stalled at 10% $\rm V_{\rm L-N}$ in 12.6 cycles

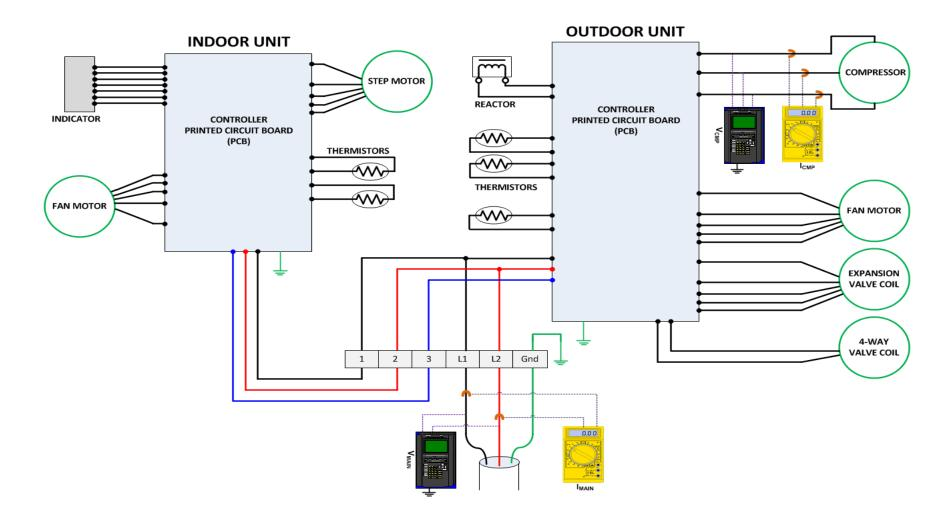


3Φ A/C Stalling (Modified Units)

- Units were modified such that controls were powered separately to bypass dropout
- Captured I, P, and Q at different balanced voltage levels, including at the stalling and restarting point

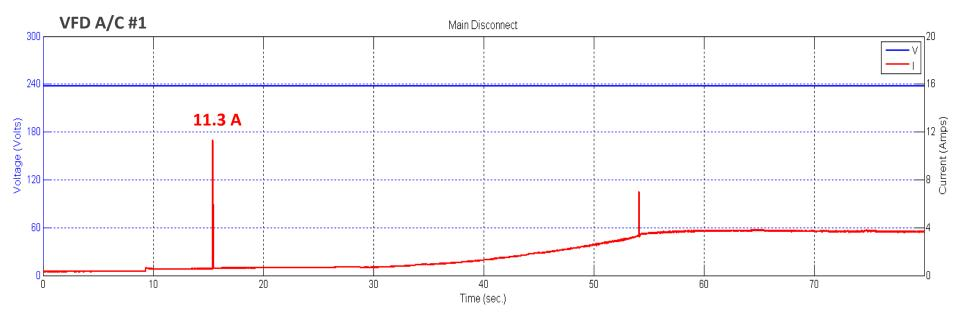


Residential VFD A/C Testing



VFD A/C Compressor Startup

- VFD A/C units display low inrush current compared to conventional units
 - Largest inrush current: 11.3 Amps within 1.8 cycles
 - Compressor current ramps up in 20 50 seconds
 - Consumption increases periodically to meet temperature demand

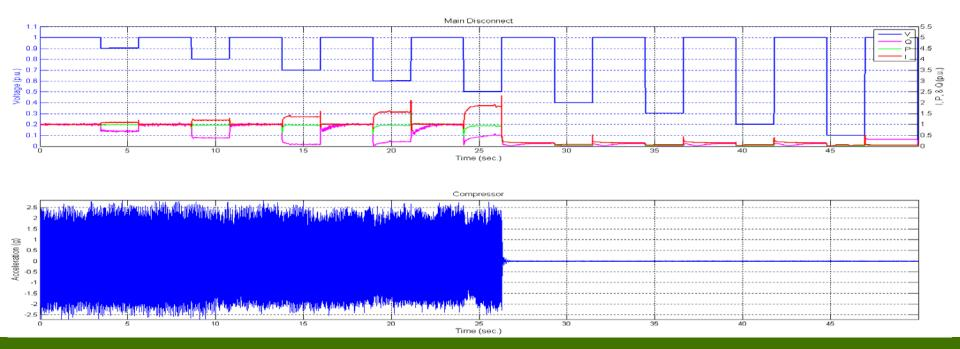


VFD A/C Controls Dropout Summary

- No stalling behavior was observed
- Compressor usually disconnects at the end of a voltage sag or up to 3 cycles after voltage recovers
 - May be due to inrush of current during voltage recovery
- Compressor rides through shorter sags (down to 0%)
 - Shorter voltage sags range from 1 to 6 cycles
- Compressor does not restart immediately after controls drop out (unit restarts several minutes later)
 - Suggests protective relay on the local controller

VFD A/C Controls Dropout Summary

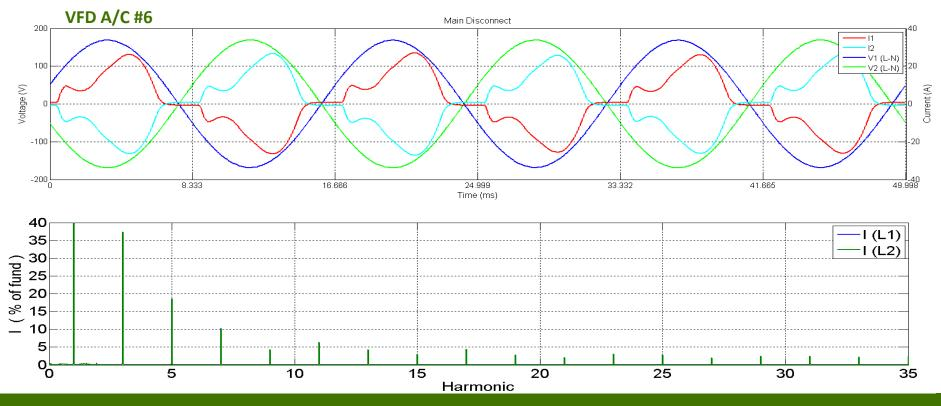
Unit	130 cycle Transients		12 cycle Transients		3 cycle Transients	
	V _{trip/dropout} (%)	t _{trip / dropout} (cyc)	V _{trip/dropout} (%)	t _{trip / dropout} (cyc)	V _{trip/dropout} (%)	t _{trip / dropout} (cyc)
VFD A/C #1	52%	15	55%	13.2	51%	3.6
VFD A/C #2	56%	7.8	55%	9	N/A	N/A
VFD A/C #3	58%	130.8	58%	12.6	59%	4.2
VFD A/C #4	69%	130.1	49%	12.9	N/A	N/A
VFD A/C #5	41%	130.8	20%	12.6	N/A	N/A
VFD A/C #6	81%	131.1	56%	12.2	N/A	N/A
VFD A/C #7	62%	129.6	60%	12	54%	4.2



Southern California Edison

VFD A/C Harmonics Contribution

- VFD A/C #1, 4, 5, 7 current THD is 11% 16.9% of fund.
- VFD A/C #3 current THD is ~29% of fund.
- VFD A/C #2 & #6 current THD is 39% 47.5% of fund



Thank You.

