MIEA Conference April 2010



Mandy Smoker Broaddus Director of Indian Education



We must ALL commit to the vision and the belief that our students can succeed.









Secretary of Education Arne Duncan on Indian Education and Montana

Video clip available at:

http//www.cspan.com/Watch/Media/2009/05/29/HP/A/19193/Education+Sec+Arne+Duncan+at+the+National+Press+Club.aspx





"Challenging the Status Quo"

- "The magnitude of the challenge" that lies in front of us if we believe we can improve our schools for kids
- It is time to "do something different"
- We will all have "personally failed" if we don't turn our schools around ... it is time the adults in the system raise expectations and do a better job because our kids are worth it, they are "smart, committed and passionate"



What research based practices work and can make a difference ...

- High quality early childhood and preschool programs
- ✓ Sustained, visionary leadership
- ✓ Data driven decision making
- Ongoing program evaluation and modification
- Teachers instruction that is dynamic and adaptive to student needs
- ✓ IEFA culturally relevant instruction
- ✓ School climate
- ✓ Student and family support services
- ✓ Service learning opportunities
- Parent / Community involvement and outreach
- ✓ High expectations
- ✓ Positive, caring relationships

Promising practices & innovations at work in Montana ...

- Indian Education for All Coaches/Directors/Advocates in many districts across the state
- Circle of Schools Colstrip, Lame Deer, St. Labre, Ashland & Northern Cheyenne Tribal School
- Parent & Family Resource Rooms Harlem
- Cultural enrichment & elder mentoring Lame Deer
- Elementary mathematics / Cognitively Guided Instruction (CGI) Crow Agency School
- ✓ Self-contained middle school model Box Elder
- ✓ Youth councils Rocky Boy and others
- Gear Up Programs & Activities / Avid college prep program Browning
- Jobs for Montana Graduates (JMG) middle & high school programs in many schools

The Office of Public Instruction's efforts & committment ...

- ✓ PlaceNames Project
- Character Education programs and model lesson plans
- ✓ IEFA Progressive Grants
- Curriculum Specialists work and revisions of content standards and essential learning expectations, including Common Core State Standards
- ✓ Framework for Implementing IEFA document
- ✓ IEFA Best Practices & Advocacy Institute
- Early Reading First Grant and participating Head Starts / early learning centers
- ✓ Five office-wide Strategic Directions
- "Schools of Promise" community/school tours, and collaborations
- ✓ School Improvement Grant opportunities

5 Strategic Directions:

- Become a leader in P 20 education
- Promote data-driven policy decisions
- Provide staff development for OPI staff
- Improve communications
- Improve student achievement in struggling schools by providing leadership to school improvement efforts across the state.

The Montana Office of Public Instruction provides vision, advocacy, support, and leadership for schools and communities to ensure that all students meet today's challenges and tomorrow's opportunities.

Schools of Promise

 "Whether it's fighting poverty, strengthening the economy or promoting opportunity, education is the common thread. It is the civil rights issue of our generation and it is the one sure path to a more equal, fair and just society." Arne Duncan

opi.mt.go

Overall Goals

 To develop & implement outreach and intervention plans for struggling schools that result in increased student achievement and success

 To work internally at OPI to better coordinate and streamline programs and systems of support as they relate to schools of promise (and all schools)

> The Montana Office of Public Instruction provides vision, advocacy, support, and leadership for schools and communities to ensure that all students meet today's challenges and tomorrow's opportunities. Office of Public Instruction Dense functioned stars Superiord

Highlights To Date

- Established overall vision and approach to impact low achieving schools
- Developed a place-based "inventory" tool for collecting programmatic information and informal wisdom within OPI programs – including ongoing research on best practices
- Extensive community and school outreach and collaboration, including site visits
- Unprecedented levels of communication and collaboration to build trusting partnerships



Fort Belknap Community College






Hays – Lodge Pole School Board and Administration









Hays – Lodge Pole Community Meeting





Crow Tribal Education Department





Crow Reservation Community Organizations





Crow Agency Students





Wyola Students





Wyola Administrators





Wyola Community Meeting





Lodge Grass Public Schools





Lodge Grass





Lodge Grass Students





Lodge Grass Students





Lodge Grass Community Meeting





Fort Peck Tribal Council





Frazer Head Start





Frazer Students





Frazer Community Meeting





Elected officials – Glacier/Pondera County





Blackfeet Tribal Council





Blackfeet Community College





Heart Butte Student





Heart Butte Senior Class





Heart Butte Community Meeting





Subset of Schools of Promise

- Historic opportunity for new and exciting collaborations between schools and the OPI
- Title I School Improvement Grants = \$11.4M
- Over the next 3 years
- Formula identified lowest achieving 5% of Title I Schools (7 districts) in Improvement, Corrective Action, or Restructuring
- To make each school that signs on look and feel different in the fall
- Develop relationships with communities, organizations, and all stakeholders to focus on academic achievement



SIG Next Steps

- MOAs between districts, union, and OPI
- Professional development, professional development, professional development
- Put programs and people in place each school has different needs – not a "one size fits all" approach
- Community visioning
- An opportunity to create the conditions where sustained improvement in teaching and learning become possible



Nation's Report Card – NAEP Data

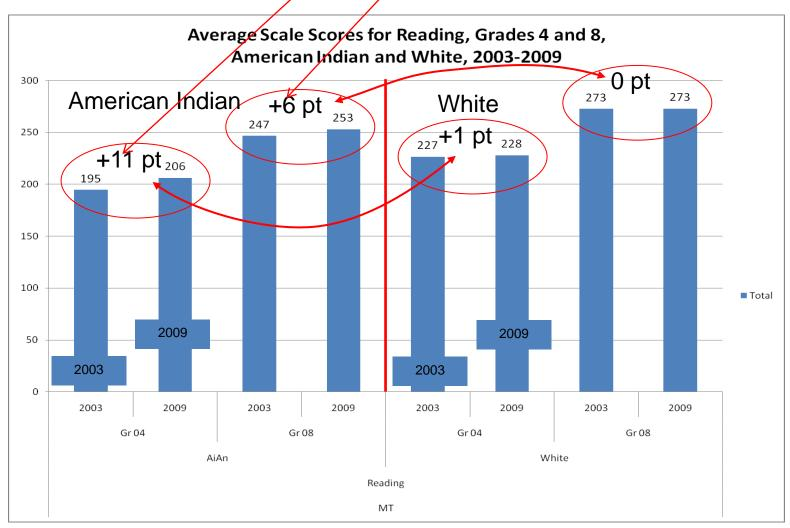


A Brief Look At NAEP Results for Reading and Math in Montana

- The following slides are intended to show only a couple of large-scale trends in the American Indian student group in Montana public schools.
- They are part of a much more comprehensive presentation combining both NAEP and state testing results.



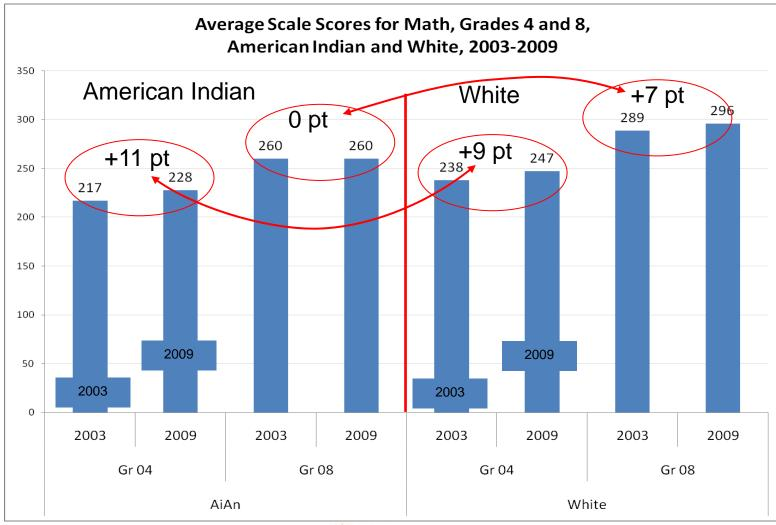
NAEP READING scale scores have remained the same for the White student group, while increasing in grades 4 and 8 for American Indian students.



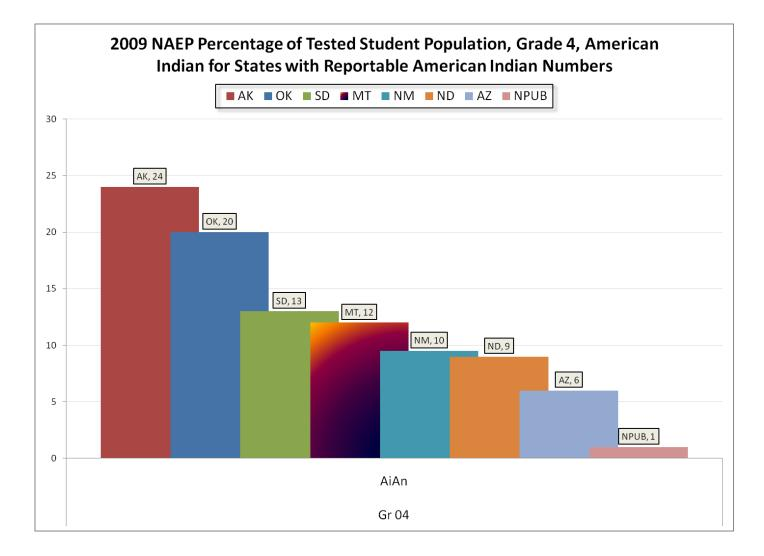
White and American Indian student groups are the only ones large enough to be reported for scores on NAEP.



White Math Average on NAEP Has Increased since 2003; American Indian Student Group Shows Solid Increase in Grade 4, No Change in Grade 8



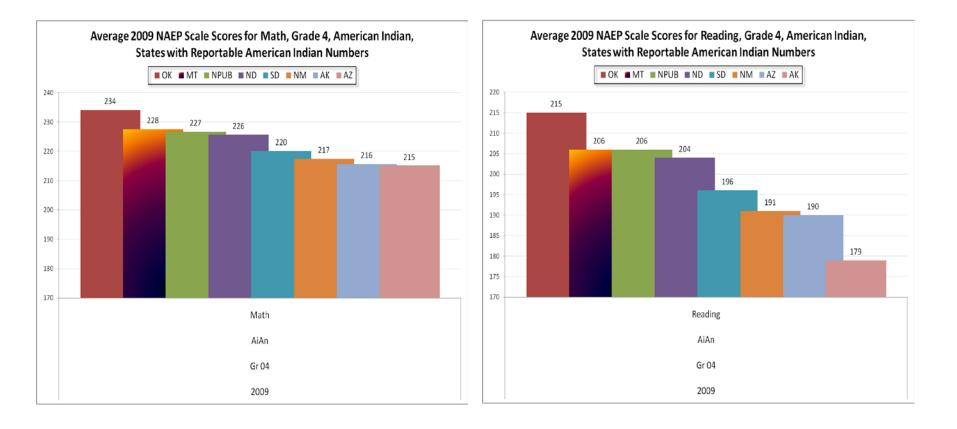




American Indian demographics include a large majority living in the intermountain west. Oklahoma has the largest percentage representation in the Lower 48, surpassed only by Alaska. The eighth "jurisdiction" is the National Public school rollup, indicating that about one percent of the student population of the nation is reported as American Indian.

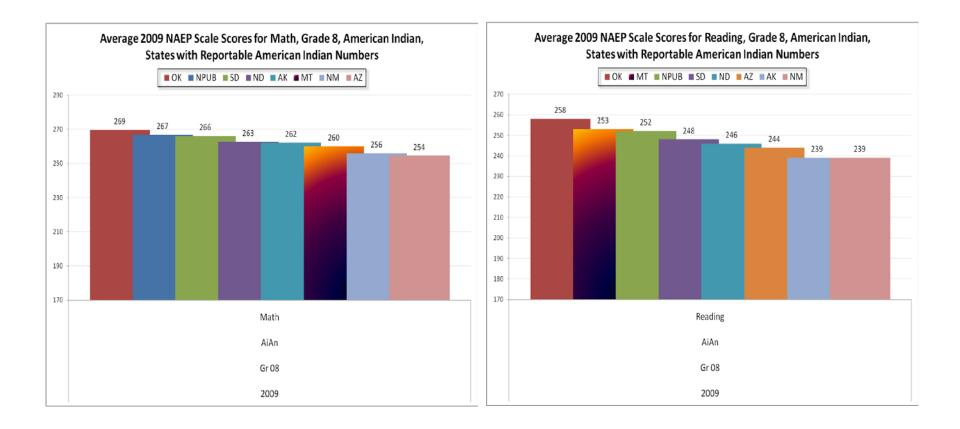


Oklahoma American Indian NAEP Math and Reading scales scores are tops in the nation. Montana is a solid second, following significant gains over the last three cycles in Grade 4. Other states with large enough American Indian populations to report are significantly lower.





Grade 8 Math and Reading scores for NAEP show Montana in different places in the spectrum of states with larger American Indian student populations, and including the nation as a whole.



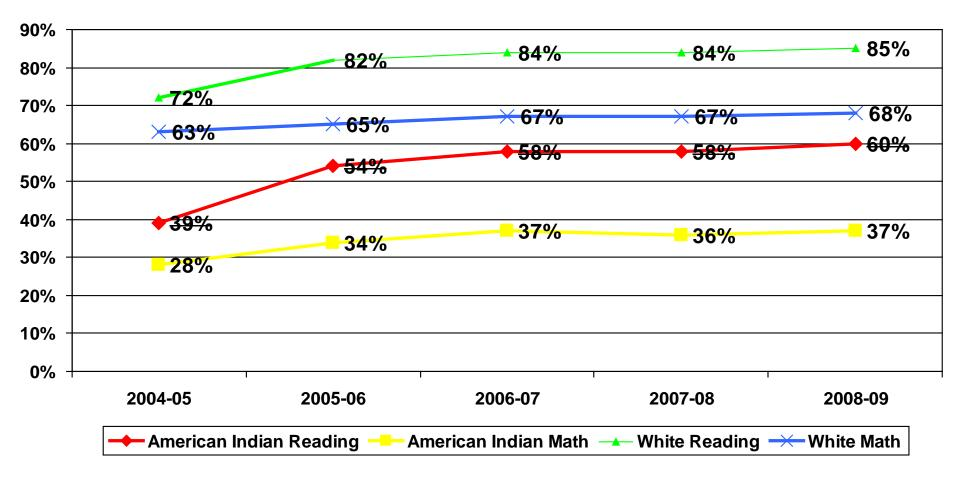


The Achievement Gap in MT & Criterion Reference Test (CRT) data



CRT Five Year Trend Data

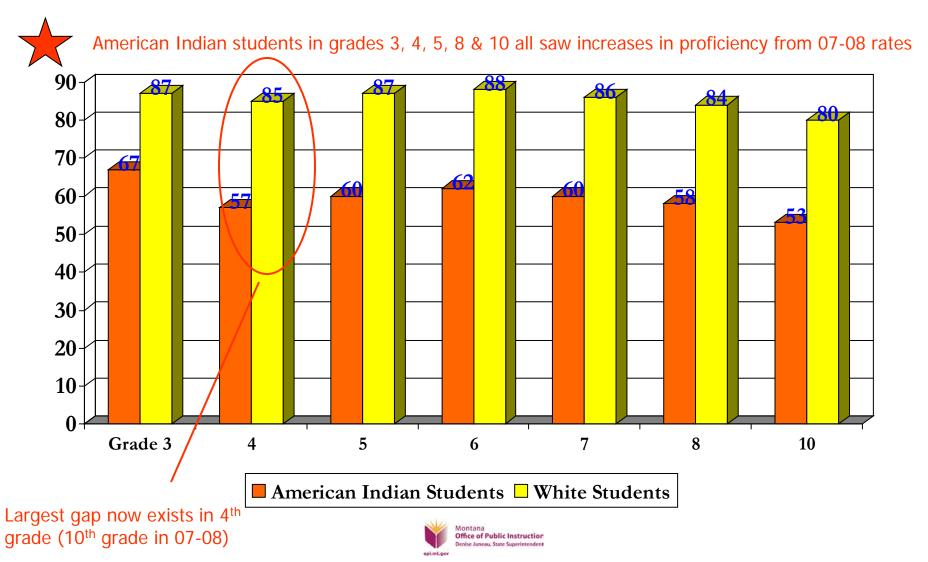
Percent Proficient & Advanced, by Race/Ethnicity, All Grades Combined





2008-09 CRT Reading Scores

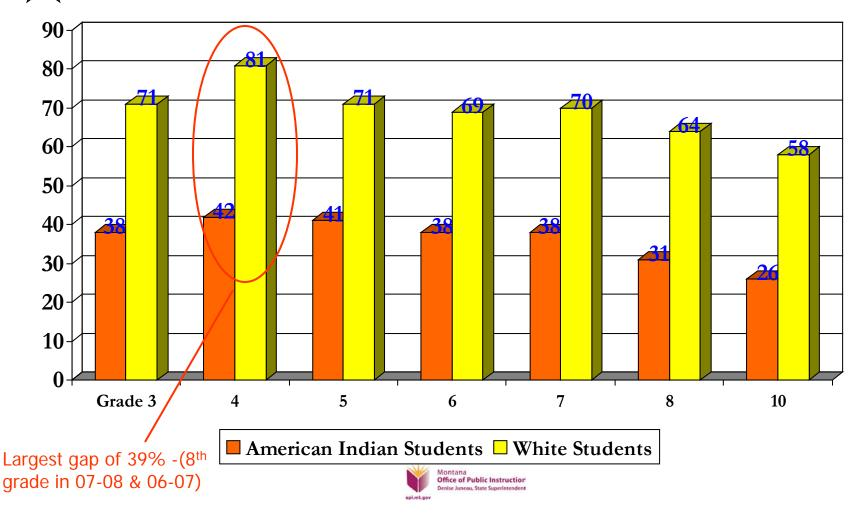
Proficient & Advanced Percentages



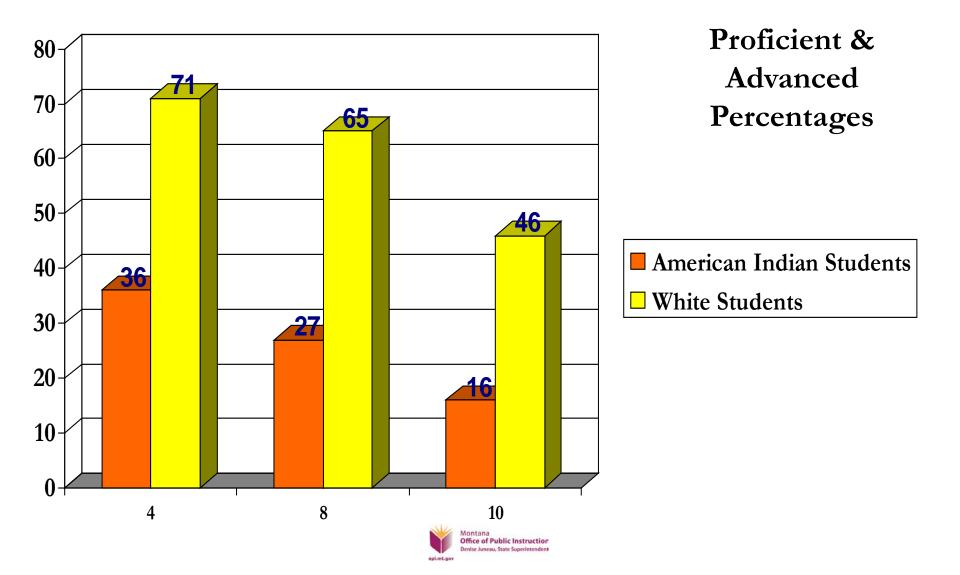
2008-09 CRT Math Scores

Proficient & Advanced Percentages

American Indian students in grades 4, 5, 6 & 7 all saw declines in proficiency from 07-08 rates

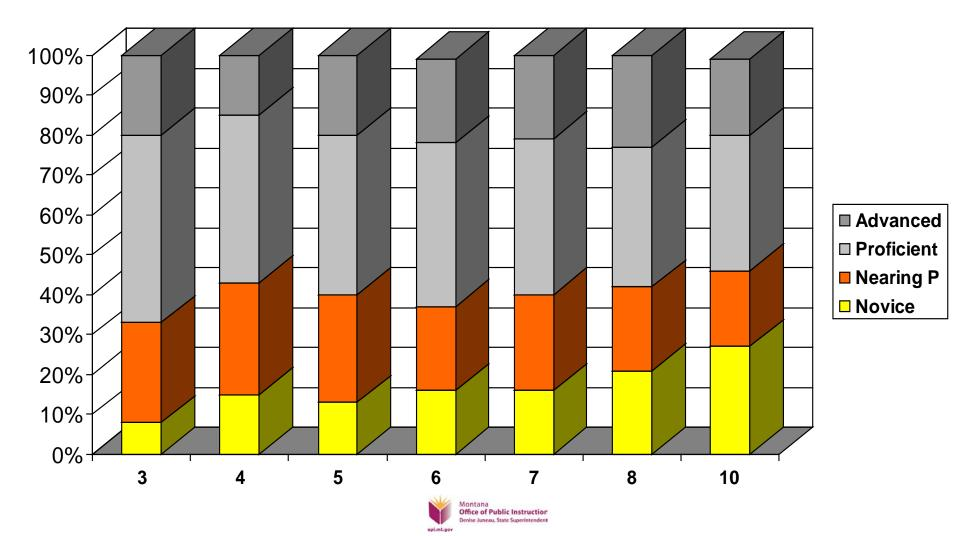


2008-09 CRT Science Scores



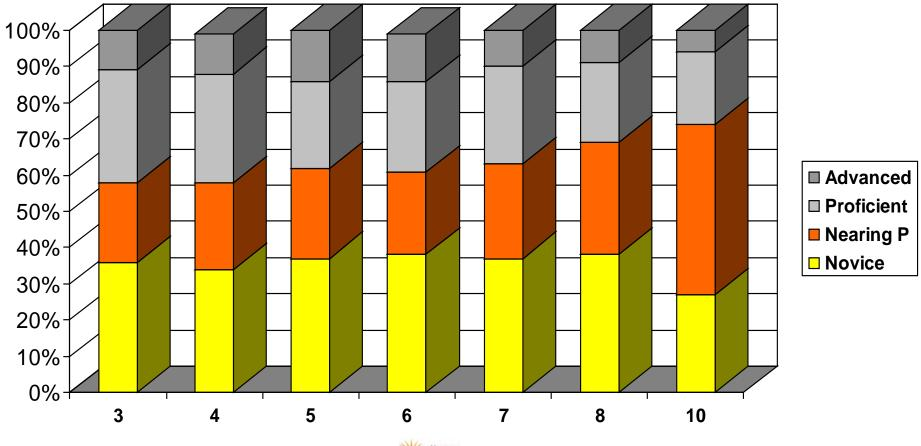
2008-09 American Indian CRT Data Novice and Nearing Proficient Rates

Reading



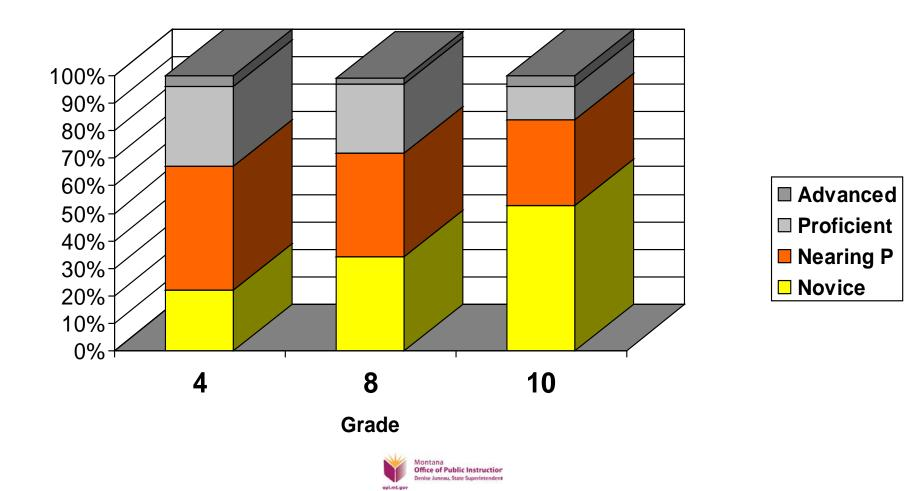
2008-09 American Indian CRT Data Novice and Nearing Proficient Rates

Math

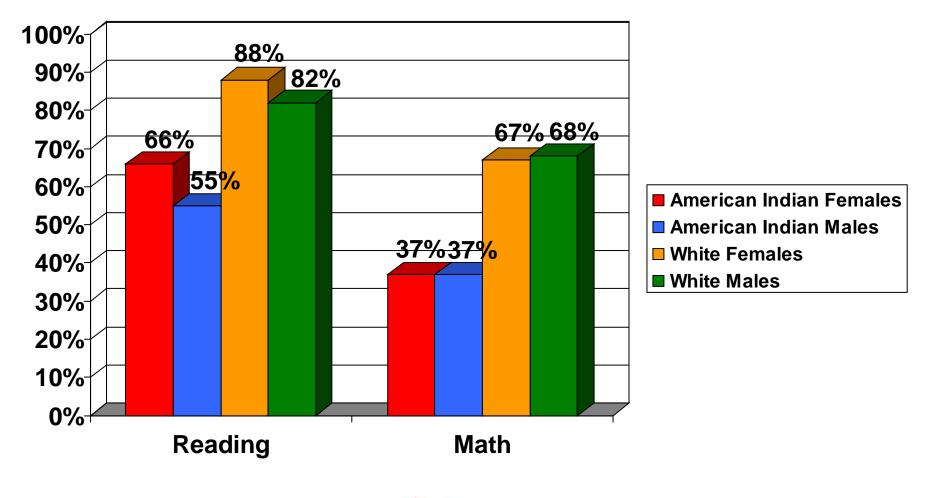


opi.mt.gov Montana Office of Public Instruction Denise Juneau, State Superintendent

2008-09 American Indian CRT Data Novice and Nearing Proficient Rates Science



2008-09 CRT Data by Race/Ethnicity & Gender





"Education equity and education equality are the birthrights of all native children and form the cultural and language legacies of their families, communities and nations."

> VerlieAnn Malina-Wright NIEA Former President





Contact us ...

Mandy Smoker Broaddus, Director

Lynn Hinch, Assistant Administrator & Bilingual Specialist

Michael Munson-Lenz, Implementation Specialist

Teresa Veltkamp, Professional Development Specialist

Mike Jetty, IEFA Specialist

<u>mbroaddus@mt.gov</u> 406-444-3013

Ihinch@mtgov 406-444-3482

<u>mjetty@mt.gov</u> 406-444-0720

mmunson-lenz@mt.gov 406-444-0725 <u>tveltkamp@mt.gov</u> 406-444-0725

Visit our website often for updates and new information! http://www.opi.mt.gov/IndianEd/Index.html

