COUNTRY PROFILE

PREPARED BY M/CIO ECONOMIC ANALYSIS AND DATA SERVICES (EADS)

BELARUS

Subregion Income group Eurasia

Upper middle income

PEOPLE

Population (millions) ¹	9.50	(2015)	8.98	(2030)
Urban ²	77%	(2015)	81%	(2030)
Rural ²	23%	(2015)	1 9 %	(2030)
Population growth ¹ (annual)	-0.1%	(2015)	-0.5%	(2030)
Human Development Index rank ³	50/188			
 19	High human development Russian (official) 70.2%, Belarusian (official) 23.4%,			ian (official) 23.4%
Languages ¹⁹	other 3.1% (includes small Polish- and Ukrainian- speaking minorities), unspecified 3.3% (2009 est.)			
Religion ¹⁹	Orthodox 48.3%, Catholic 7.1%, other 3.5%, non- believers 41.1% (2011 est.)			
Ethnic composition ¹⁹	Belarusian 83.7%, Russian 8.3%, Polish 3.1%, Ukrainian 1.7%, other 2.4%, unspecified 0.9%			
	(2009 est	t.)		

Capital ¹⁹	Minsk		
Government type ¹⁹	Presidential republic in name, although in fact a		
	dictatorship		
Head of State ¹⁹	President Aleksandr LUKASHENKO (since 20 July		
	1994)		
Head of Govt ¹⁹	Prime minister Andrey KABYAKOV (since 27		
	December 2014)		
Legislature ¹⁹	Bicameral N	lational Assembly or Natsionalnoye	
	,	onsists of the Council of the Republic spubliki and the Chamber of	
	Representat	tives or Palata Predstaviteley	
Females in Parliament ⁴	27%	(2015)	
Corruption Perceptions	107/167	(2015)	
Index rank ⁵		х <i>г</i>	
Land area (sq km) ⁷	202,910	(The size of Minnesota)	

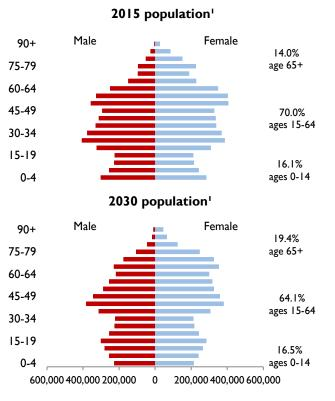
S OFFICIAL DEVELOPMENT ASSISTANCE

From all donors	\$119.6	(2014)
(US\$ millions, net) ⁸		
as % of income ⁷	0.17%	(2014)
per capita ¹⁸	\$12.6	(2014)
From U.S. (US\$ millions) ⁸	\$10.9	(2014)

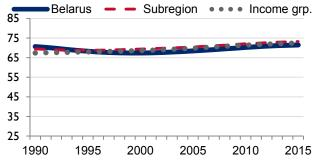


Prepared by M/CIO's Economic Analysis and Data Services (EADS) with data from the International Data and Economic Analysis website (https://idea.usaid.gov/). DISCLAIMER: The views expressed in this publication do not necessarily reflect the views of the United States Agency for International Development (USAID) or the United States Government.

November 2016

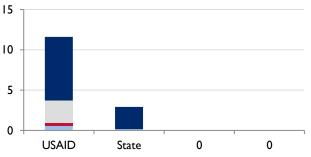


Life expectancy at birth (years)¹



U.S. ODA by agency (US\$ millions, gross), 2014¹⁸





BELARUS

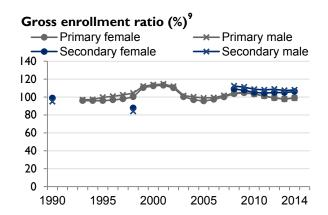
EDUCATION

Completion rate, primary gross ⁷	97.6%	(2014)
Female completion rate ⁷	97.6%	(2014)
Male completion rate ⁷	97.6%	(2014)
Pupil-teacher ratio, primary ⁹	16	(2014)
Pupil-teacher ratio, secondary ⁹	8	(2014)
Public education expenditure (% of GDP) ⁹	4.8%	(2014)
Youth literacy rate (ages 15-24) ⁷	100%	(2015)
Children out of school, primary ⁷	22,130	(2014)
Of which, female ⁷	48%	(2014)
Of which, male ⁷	52%	(2014)

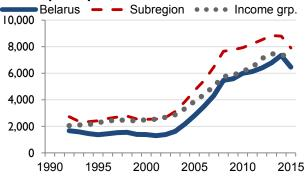
GDP (US\$ millions) ⁷	\$54,609	(2015)
GDP growth (annual %) ⁷	-3.9%	(2015)
10-year average ⁷	4.2%	(2015)
Merchandise exports (US\$ millions) ¹⁰	\$25,506	(2015)
Merchandise imports (US\$ millions) ¹⁰	\$29,617	(2015)
Percent of population living under \$1.90/day ⁷	0.0%	(2014)
Share of income going to the poorest 20% ¹¹	9%	(2013)
OECD average ¹¹	8%	(2013)
Share of income going to the richest 20% ¹¹	36%	(2013)
OECD average ¹¹	42%	(2013)
Youth unemployment (ages 15-24) ⁷	12.0%	(2014)
Annual inflation ¹²	13.5%	(2015)

HEALTH

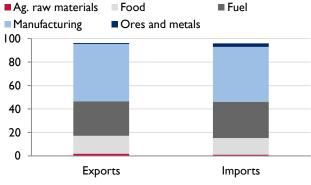
	T	
Prevalence of HIV (ages 15-49) ¹³	0.6%	(2015)
Antiretroviral coverage (% of adults 15+	20%	(2015)
meeting WHO guidelines) ⁷		
Prevalence of TB (per 100,000 population) ¹⁴	81	(2014)
Prevalence of stunting (% of children under 5) ¹⁵	n/a	
DPT3 immunization rate (children aged one) ¹⁵	n/a	
Fertility rate (children per woman) ¹⁵	n/a	
Modern contraceptive prevalence ¹⁵	n/a	
Births attended by skilled health worker ¹⁵	n/a	
Improved water source (% of population) ⁴	100%	(2015)
Public health expenditure (% of GDP) ¹⁶	4%	(2014)



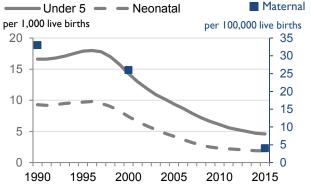
Income per capita, US\$⁷



Shares of merchandise trade (%), 2015⁷



Child and maternal mortality^{17,14}



SOURCES: ¹UN, World Population Prospects; ²UN, World Urbanization Prospects; ³UNDP, Human Development Report; ⁴UN, Millennium Development Goals Indicators; ⁵Transparency International, Corruption Perceptions Index and Bribe Payers Index; ⁶Mo Ibrahim Foundation, Index of African Governance; ⁷World Bank, World Development Indicators; ⁸OECD/DAC, Destination of Official Development Assistance and Official Aid - Disbursements (Table 2a); ⁹UNESCO Institute for Statistics (UIS) Database; ¹⁰IMF, Direction of Trade Statistics; ¹¹Population Reference Bureau, World Population Data Sheet; ¹²IMF, World Economic Outlook Database; ¹³UNAIDS, Report on the Global HIV/AIDS Epidemic; ¹⁴WHO, World Health Statistics; ¹⁵Demographic and Health Surveys, STATcompiler; ¹⁶WHO, Global Health Expenditure Database; ¹⁷UN Inter-agency Group for Child Mortality Estimation, Child Mortality Estimates; ¹⁸OECD/DAC, Creditor Reporting System (CRS++); ¹⁹CIA, World Factbook; World Bank, Country and Lending Groups.

November 2016