COUNTRY PROFILE

PREPARED BY M/CIO ECONOMIC ANALYSIS AND DATA SERVICES (EADS)

BOLIVIA

Subregion Income group South America Lower middle income

ÎÎ Î PEOPLE					
Population (millions) ¹	10.72	(2015)	13.18	(2030)	
Urban ²	69%	(2015)	74%	(2030)	
Rural ²	31%	(2015)	26%	(2030)	
Population growth ¹	1.5%	(2015)	1.2%	(2030)	
(annual)					
Human Development	119/188	3			
Index rank ³	Medium	Medium human development			
Languages ¹⁹	Áymara Guarani	Spanish (official) 60.7%, Quechua (official) 21.2%, Aymara (official) 14.6%, foreign languages 2.4%, Guarani (official) 0.6%, other native languages 0.4%, none 0.1%			
Religion ¹⁹		Roman Catholic 76.8%, Evangelical and Pentecostal 8.1%, Protestant 7.9%, other 1.7%, none 5.5%			
	(2012 e	st.)			
Ethnic composition ¹⁹		Mestizo 68%, indigenous 20%, white 5%, 44% of respondents indicated feeling part of some			
	indigeno	ous group			

ШП	GOVERNMENT

Capital ¹⁹	La Paz		
Government type ¹⁹	Presidential republic		
Head of State/Govt ¹⁹	President Juan Evo MORALES Ayma (since 22 January 2006)		
Legislature ¹⁹	Bicameral Plurinational Legislative Assembly or Asamblea Legislativa Plurinacional consists of the Chamber of Senators or Camara de Senadores and the Chamber of Deputies or Camara de Diputados		
Females in Parliament ⁴	53%	(2015)	
Corruption Perceptions Index rank ⁵	99/167	(2015)	
Land area (sq km) ⁷	1,083,300	(2X the size of Texas)	

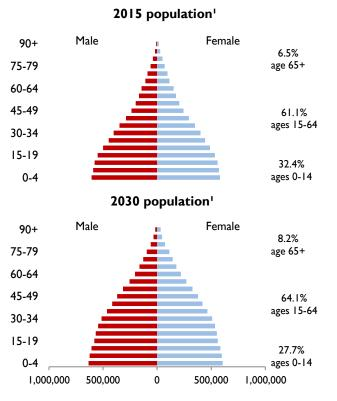
🗊 OFFICIAL DEVELOPMENT ASSISTANCE

From all donors	\$671.8	(2014)
(US\$ millions, net) ⁸		
as % of income ⁷	2.21%	(2014)
per capita ¹⁸	\$63.6	(2014)
From U.S. (US\$ millions) ⁸	\$34.8	(2014)

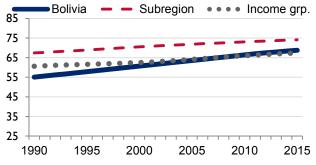


Prepared by M/CIO's Economic Analysis and Data Services (EADS) with data from the International Data and Economic Analysis website (https://idea.usaid.gov/). DISCLAIMER: The views expressed in this publication do not necessarily reflect the views of the United States Agency for International Development (USAID) or the United States Government.

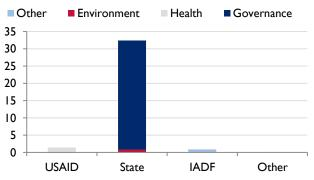
November 2016



Life expectancy at birth (years)



U.S. ODA by agency (US\$ millions, gross), 2014¹⁸



BOLIVIA

EDUCATION

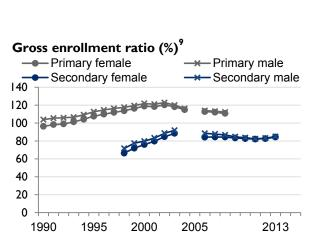
Completion rate, primary gross ⁷	102.8%	(2008)
Female completion rate ⁷	101.8%	(2008)
Male completion rate ⁷	103.8%	(2008)
Pupil-teacher ratio, primary ⁹	24	(2007)
Pupil-teacher ratio, secondary ⁹	18	(2007)
Public education expenditure (% of GDP) ⁹	6.9%	(2014)
Youth literacy rate (ages 15-24) ⁷	99%	(2015)
Children out of school, primary ⁷	68,095	(2008)
Of which, female ⁷	50%	(2008)
Of which, male ⁷	50%	(2008)

S ECONOMY

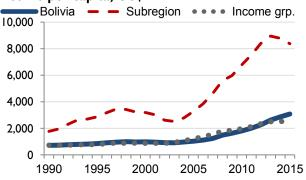
_		
GDP (US\$ millions) ⁷	\$33,197	(2015)
GDP growth (annual %) ⁷	4.0%	(2015)
10-year average ⁷	4.9%	(2015)
Merchandise exports (US\$ millions) ¹⁰	\$9,106	(2015)
Merchandise imports (US\$ millions) ¹⁰	\$8,936	(2015)
Percent of population living under \$1.90/day ⁷	6.8%	(2014)
Share of income going to the poorest 20% ¹¹	2%	(2013)
OECD average ¹¹	8%	(2013)
Share of income going to the richest 20% ¹¹	59%	(2013)
OECD average ¹¹	42%	(2013)
Youth unemployment (ages 15-24) ⁷	5.2%	(2014)
Annual inflation ¹²	4.1%	(2015)

HEALTH

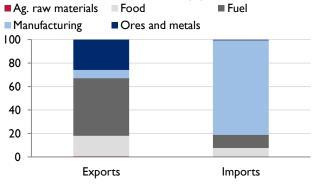
Prevalence of HIV (ages 15-49) ¹³	0.3%	(2015)
Antiretroviral coverage (% of adults 15+	29%	(2015)
meeting WHO guidelines) ⁷		
Prevalence of TB (per 100,000 population) ¹⁴	187	(2014)
Deaths from malaria (per 100,000 population) ¹⁴	0	(2013)
Prevalence of stunting (% of children under 5) ¹⁵	27%	(2008)
DPT3 immunization rate (children aged one) ¹⁵	86%	(2008)
Fertility rate (children per woman) ¹⁵	3.5	(2008)
Modern contraceptive prevalence ¹⁵	24%	(2008)
Births attended by skilled health worker ¹⁵	71%	(2008)
Improved water source (% of population) ⁴	90%	(2015)
Public health expenditure (% of GDP) ¹⁶	5%	(2014)



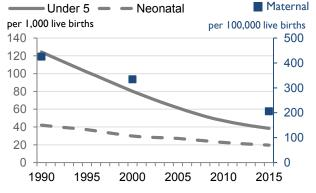
Income per capita, US\$⁷



Shares of merchandise trade (%), 2015⁷



Child and maternal mortality^{17,14}



SOURCES: ¹UN, World Population Prospects; ²UN, World Urbanization Prospects; ³UNDP, Human Development Report; ⁴UN, Millennium Development Goals Indicators; ⁵Transparency International, Corruption Perceptions Index and Bribe Payers Index; ⁶Mo Ibrahim Foundation, Index of African Governance; ⁷World Bank, World Development Indicators; ⁸OECD/DAC, Destination of Official Development Assistance and Official Aid - Disbursements (Table 2a); ⁹UNESCO Institute for Statistics (UIS) Database; ¹⁰IMF, Direction of Trade Statistics; ¹¹Population Reference Bureau, World Population Data Sheet; ¹²IMF, World Economic Outlook Database; ¹³UNAIDS, Report on the Global HIV/AIDS Epidemic; ¹⁴WHO, World Health Statistics; ¹⁵Demographic and Health Surveys, STATcompiler; ¹⁶WHO, Global Health Expenditure Database; ¹⁷UN Inter-agency Group for Child Mortality Estimation, Child Mortality Estimates; ¹⁸OECD/DAC, Creditor Reporting System (CRS++); ¹⁹CIA, World Factbook; World Bank, Country and Lending Groups.

November 2016