COUNTRY PROFILE

PREPARED BY M/CIO ECONOMIC ANALYSIS AND DATA SERVICES (EADS)

CAMBODIA

November 2016

Subregion	East Asia
Income group	Lower middle income

DEODI E

THEOPLE				
Population (millions) ¹	15.58	(2015)	18.99	(2030)
Urban²	21%	(2015)	26%	(2030)
Rural ²	79%	(2015)	74%	(2030)
Population growth ¹ (annual)	1.6%	(2015)	1.1%	(2030)
Human Development	143/188			
Index rank ³	Medium human development			
Languages ¹⁹	Khmer (official) 96.3%, other 3.7% (2008 est.)			
Religion ¹⁹	Buddhist (official) 96.9%, Muslim 1.9%, Christian 0.4%, other 0.8% (2008 est.)			
Ethnic composition ¹⁹	Khmer 97.6%, Cham 1.2%, Chinese 0.1%,			
	Vietnamese 0.1%, other 0.9% (2013 est.)			



GOVERNMENT

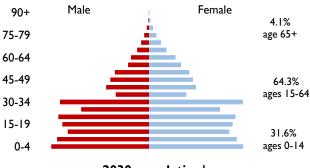
			
Capital ¹⁹	Phnom Penh		
Government type ¹⁹	Parliamentary constitutional monarchy		
Head of State ¹⁹	King Norodom SIHAMONI (since 29 October 2004)		
Head of Govt ¹⁹	Prime Minister HUN SEN (since 14 January 1985)		
Legislature ¹⁹	Bicameral Parliament of Cambodia consists of the Senate and the National Assembly		
Females in Parliament⁴	20%	(2015)	
Corruption Perceptions Index rank ⁵	150/167	(2015)	
Land area (sq km) ⁷	176,520	(The size of Oklahoma)	



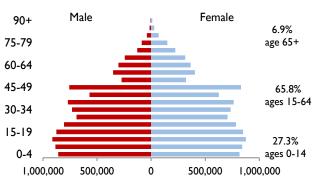
OFFICIAL DEVELOPMENT ASSISTANCE

From all donors	\$799.4	(2014)
(US\$ millions, net) ⁸		
as % of income ⁷	5.13%	(2014)
per capita ¹⁸	\$52.2	(2014)
From U.S. (US\$ millions) ⁸	\$80.0	(2014)

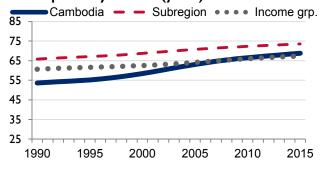




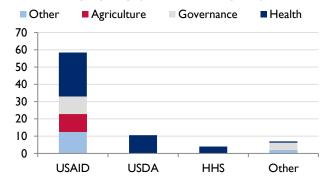
2030 population



Life expectancy at birth (years)



U.S. ODA by agency (US\$ millions, gross), 2014¹⁸





Prepared by M/CIO's Economic Analysis and Data Services (EADS) with data from the International Data and Economic Analysis website (https://idea.usaid.gov/). DISCLAIMER: The views expressed in this publication do not necessarily reflect the views of the United States Agency for International Development (USAID) or the United States Government.

2014

2010





Completion rate, primary gross ⁷	96.3%	(2014)
Female completion rate ⁷	96.3%	(2014)
Male completion rate ⁷	96.3%	(2014)
Pupil-teacher ratio, primary ⁹	45	(2014)
Pupil-teacher ratio, secondary ⁹	29	(2007)
Public education expenditure (% of GDP) ⁹	2.0%	(2013)
Youth literacy rate (ages 15-24) ⁷	92%	(2015)
Children out of school, primary ⁷	96,797	(2014)
Of which, female ⁷	59%	(2014)
Of which, male ⁷	41%	(2014)



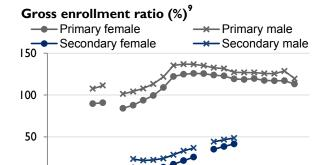
ECONOMY

GDP (US\$ millions) ⁷	\$18,050	(2015)
GDP growth (annual %) ⁷	7.0%	(2015)
10-year average ⁷	6.9%	(2015)
Merchandise exports (US\$ millions) ¹⁰	\$11,891	(2015)
Merchandise imports (US\$ millions) ¹⁰	\$18,946	(2015)
Percent of population living under \$1.90/day ⁷	2.2%	(2012)
Share of income going to the poorest 20%11	8%	(2013)
OECD average ¹¹	8%	(2013)
Share of income going to the richest 20%11	44%	(2013)
OECD average ¹¹	42%	(2013)
Youth unemployment (ages 15-24) ⁷	0.9%	(2014)
Annual inflation ¹²	1.2%	(2015)



HEALTH

Prevalence of HIV (ages 15-49) ¹³	0.6%	(2015)
Antiretroviral coverage (% of adults 15+	74%	(2015)
meeting WHO guidelines) ⁷		
Prevalence of TB (per 100,000 population) ¹⁴	668	(2014)
Deaths from malaria (per 100,000 population) ¹⁴	1	(2013)
Prevalence of stunting (% of children under 5) ¹⁵	32%	(2014)
DPT3 immunization rate (children aged one) ¹⁵	84%	(2014)
Fertility rate (children per woman) ¹⁵	2.7	(2014)
Modern contraceptive prevalence ¹⁵	27%	(2014)
Births attended by skilled health worker ¹⁵	89%	(2014)
Improved water source (% of population) ⁴	76%	(2015)
Public health expenditure (% of GDP) ¹⁶	1%	(2014)

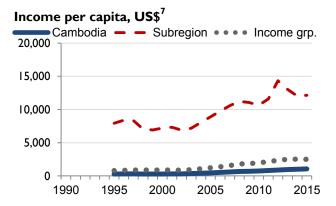


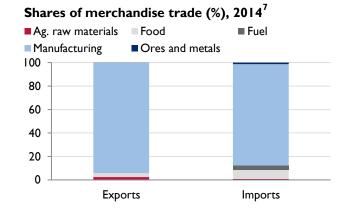
2000

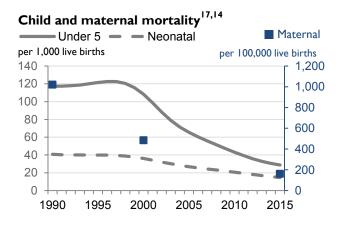
2005

0 +-- 1990

1995







SOURCES: ¹UN, World Population Prospects; ²UN, World Urbanization Prospects; ³UNDP, Human Development Report; ⁴UN, Millennium Development Goals Indicators; ⁵Transparency International, Corruption Perceptions Index and Bribe Payers Index; ⁶Mo Ibrahim Foundation, Index of African Governance; ⁷World Bank, World Development Indicators; ⁸OECD/DAC, Destination of Official Development Assistance and Official Aid - Disbursements (Table 2a); ⁹UNESCO Institute for Statistics (UIS) Database; ¹⁰IMF, Direction of Trade Statistics; ¹¹Population Reference Bureau, World Population Data Sheet; ¹²IMF, World Economic Outlook Database; ¹³UNAIDS, Report on the Global HIV/AIDS Epidemic; ¹⁴WHO, World Health Statistics; ¹⁵Demographic and Health Surveys, STATcompiler; ¹⁶WHO, Global Health Expenditure Database; ¹⁷UN Inter-agency Group for Child Mortality Estimation, Child Mortality Estimates; ¹⁸OECD/DAC, Creditor Reporting System (CRS++); ¹⁹CIA, World Factbook; World Bank, Country and Lending Groups.