COUNTRY PROFILE

PREPARED BY M/CIO ECONOMIC ANALYSIS AND DATA SERVICES (EADS)

CAMEROON

November 2016

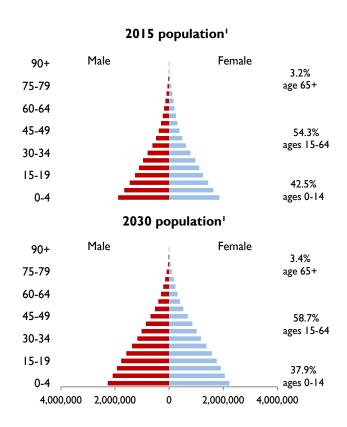
Subregion	Central Africa			
Income group	Lower middle income			
[†] †† PEOPLE				
Population (millions) ¹	23.34	(2015)	32.95	(2030)
Urban ²	54%	(2015)	62%	(2030)
Rural ²	46%	(2015)	38%	(2030)
Population growth ¹ (annual)	2.5%	(2015)	2.1%	(2030)
Human Development	153/188	3		
Index rank ³	Low human development			
Languages 19	24 major African language groups, English (official), French (official)			
Religion ¹⁹	Catholic 38.4%, Protestant 26.3%, other Christian 4.5%, Muslim 20.9%, animist 5.6%, other 1%, non-			
	believer 3.2% (2005 est.)			
Ethnic composition ¹⁹	Cameroon Highlanders 31%, Equatorial Bantu 19%, Kirdi 11%, Fulani 10%, Northwestern Bantu 8%, Eastern Nigritic 7%, other African 13%, non- African less than 1%			

IIII GOVERNMENT

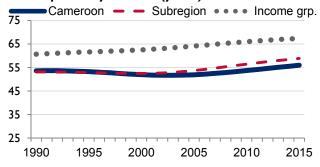
Capital ¹⁹	Yaounde			
Government type ¹⁹	Presidential republic			
Head of State ¹⁹	President P	President Paul BIYA (since 6 November 1982)		
Head of Govt ¹⁹	Prime Minister Philemon YANG (since 30 June 2009)			
Legislature ¹⁹	Bicameral Parliament or Parlement consists of the Senate or Senat and the National Assembly or Assemblee Nationale			
Females in Parliament⁴	31%	(2015)		
Corruption Perceptions Index rank ⁵	130/167	(2015)		
Ibrahim Index rank ⁶	38/54	(2015)		
Land area (sq km) ⁷	472,710	(The size of California)		

OFFICIAL DEVELOPMENT ASSISTANCE

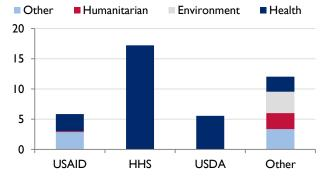
From all donors	\$852.3	(2014)
(US\$ millions, net) ⁸		
as % of income ⁷	2.77%	(2014)
per capita ¹⁸	\$37.4	(2014)
From U.S. (US\$ millions) ⁸	\$40.7	(2014)



Life expectancy at birth (years)



U.S. ODA by agency (US\$ millions, gross), 2014¹⁸









Completion rate, primary gross ⁷	72.2%	(2014)
Female completion rate ⁷	67.8%	(2014)
Male completion rate ⁷	76.5%	(2014)
Pupil-teacher ratio, primary ⁹	44	(2014)
Pupil-teacher ratio, secondary ⁹	20	(2014)
Public education expenditure (% of GDP) ⁹	3.0%	(2013)
Youth literacy rate (ages 15-24) ⁷	84%	(2015)
Children out of school, primary ⁷	193,251	(2014)
Of which, female ⁷	96%	(2014)
Of which, male ⁷	4%	(2014)



ECONOMY

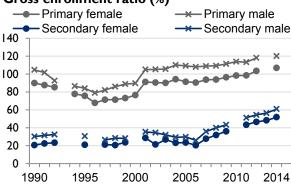
GDP (US\$ millions) ⁷	\$29,198	(2015)
GDP growth (annual %) ⁷	6.2%	(2015)
10-year average ⁷	4.1%	(2015)
Merchandise exports (US\$ millions) ¹⁰	\$4,251	(2015)
Merchandise imports (US\$ millions) ¹⁰	\$7,272	(2015)
Percent of population living under \$1.90/day ⁷	24.0%	(2014)
Share of income going to the poorest 20%11	7%	(2013)
OECD average ¹¹	8%	(2013)
Share of income going to the richest 20%11	46%	(2013)
OECD average ¹¹	42%	(2013)
Youth unemployment (ages 15-24) ⁷	6.7%	(2014)
Annual inflation ¹²	2.8%	(2015)



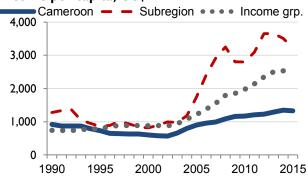
HEALTH

Prevalence of HIV (ages 15-49) ¹³	4.5%	(2015)
Antiretroviral coverage (% of adults 15+	27%	(2015)
meeting WHO guidelines) ⁷		
Prevalence of TB (per 100,000 population) ¹⁴	266	(2014)
Deaths from malaria (per 100,000 population) ¹⁴	42	(2013)
Prevalence of stunting (% of children under 5) ¹⁵	33%	(2011)
DPT3 immunization rate (children aged one) ¹⁵	68%	(2011)
Fertility rate (children per woman) ¹⁵	5.1	(2011)
Modern contraceptive prevalence ¹⁵	16%	(2011)
Births attended by skilled health worker ¹⁵	64%	(2011)
Improved water source (% of population) ⁴	76%	(2015)
Public health expenditure (% of GDP) ¹⁶	1%	(2014)

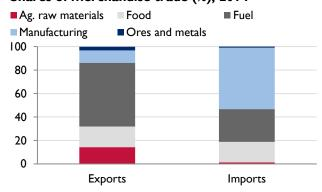
Gross enrollment ratio (%)⁹



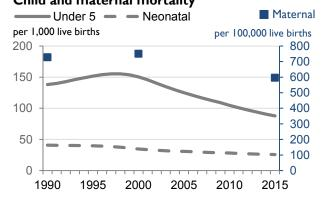
Income per capita, US\$⁷



Shares of merchandise trade (%), 2014⁷



Child and maternal mortality 17,14



SOURCES: ¹UN, World Population Prospects; ²UN, World Urbanization Prospects; ³UNDP, Human Development Report; ⁴UN, Millennium Development Goals Indicators; ⁵Transparency International, Corruption Perceptions Index and Bribe Payers Index; ⁶Mo Ibrahim Foundation, Index of African Governance; ⁷World Bank, World Development Indicators; ⁸OECD/DAC, Destination of Official Development Assistance and Official Aid - Disbursements (Table 2a); ⁹UNESCO Institute for Statistics (UIS) Database; ¹⁰IMF, Direction of Trade Statistics; ¹¹Population Reference Bureau, World Population Data Sheet; ¹²IMF, World Economic Outlook Database; ¹³UNAIDS, Report on the Global HIV/AIDS Epidemic; ¹⁴WHO, World Health Statistics; ¹⁵Demographic and Health Surveys, STATcompiler; ¹⁶WHO, Global Health Expenditure Database; ¹⁷UN Inter-agency Group for Child Mortality Estimation, Child Mortality Estimates; ¹⁸OECD/DAC, Creditor Reporting System (CRS++); ¹⁹CIA, World Factbook; World Bank, Country and Lending Groups.