COUNTRY PROFILE

PREPARED BY M/CIO ECONOMIC ANALYSIS AND DATA SERVICES (EADS)

EL SALVADOR

November 2016

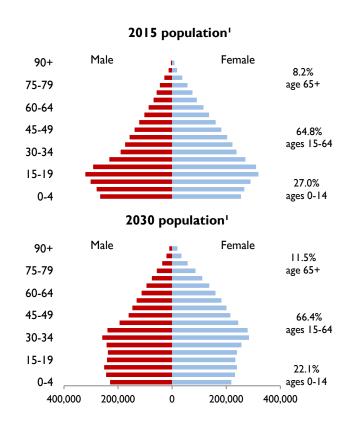
Subregion	Central America				
Income group	Lov	Lower middle income			
ÎÎ ÎÎ ÎÎ PEOPLE					
Population (millions)	6.13	(2015)	6.41	(2030)	
Urban²	67%	(2015)	73%	(2030)	
Rural ²	33%	(2015)	27%	(2030)	
Population growth (annual)	0.3%	(2015)	0.2%	(2030)	
Human Development Index rank ³	116/188 Medium	3 n human dev	elopment		
Languages 19	Spanish (official), Nawat (among some Amerindians)				
Religion ¹⁹	Roman Catholic 57.1%, Protestant 21.2%, Jehovah's Witnesses 1.9%, Mormon 0.7%, other religions 2.3%, none 16.8% (2003 est.)				
Ethnic composition ¹⁹	Mestizo 86.3%, white 12.7%, Amerindian 0.2% (includes Lenca, Kakawira, Nahua-Pipil), black 0.1%, other 0.6% (2007 est.)				

IIII GOVERNMENT

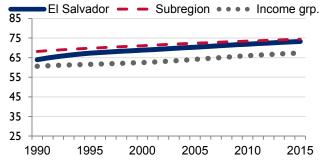
	_	
Capital ¹⁹	San Salvador	
Government type ¹⁹	Presidential i	republic
Head of State/Govt ¹⁹	President Sal June 2014)	vador SANCHEZ CEREN (since I
Legislature ¹⁹	Unicameral L Legislativa	egislative Assembly or Asamblea
Females in Parliament ⁴	27%	(2015)
Corruption Perceptions Index rank ⁵	72/167	(2015)
Land area (sq km) ⁷	20,720	(The size of Massachusetts)

OFFICIAL DEVELOPMENT ASSISTANCE

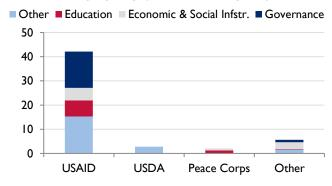
From all donors	\$98.0	(2014)
(US\$ millions, net) ⁸		
as % of income ⁷	0.41%	(2014)
per capita ¹⁸	\$16.0	(2014)
From U.S. (US\$ millions) ⁸	\$45.4	(2014)



Life expectancy at birth (years)



U.S. ODA by agency (US\$ millions, gross), 2014¹⁸







EDUCATION

Completion rate, primary gross ⁷	104.6%	(2014)
Female completion rate ⁷	105.0%	(2014)
Male completion rate ⁷	104.2%	(2014)
Pupil-teacher ratio, primary ⁹	24	(2013)
Pupil-teacher ratio, secondary ⁹	38	(2013)
Public education expenditure (% of GDP) ⁹	2.9%	(2011)
Youth literacy rate (ages 15-24) ⁷	98%	(2015)
Children out of school, primary ⁷	40,769	(2014)
Of which, female ⁷	46%	(2014)
Of which, male ⁷	54%	(2014)



ECONOMY

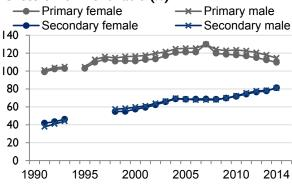
GDP (US\$ millions) ⁷	\$25,850	(2015)
GDP growth (annual %) ⁷	2.5%	(2015)
10-year average ⁷	1.7%	(2015)
Merchandise exports (US\$ millions) ¹⁰	\$5,485	(2015)
Merchandise imports (US\$ millions) ¹⁰	\$10,409	(2015)
Percent of population living under \$1.90/day ⁷	3.0%	(2014)
Share of income going to the poorest 20%11	4%	(2013)
OECD average ¹¹	8%	(2013)
Share of income going to the richest 20%11	53%	(2013)
OECD average ¹¹	42%	(2013)
Youth unemployment (ages 15-24) ⁷	11.7%	(2014)
Annual inflation ¹²	-0.7%	(2015)
		-



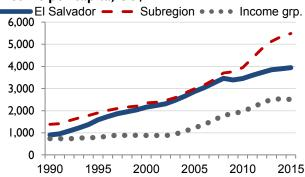
HEALTH

Prevalence of HIV (ages 15-49) ¹³	0.5%	(2015)
Antiretroviral coverage (% of adults 15+	54%	(2015)
meeting WHO guidelines) ⁷		
Prevalence of TB (per 100,000 population) ¹⁴	49	(2014)
Deaths from malaria (per 100,000 population) ¹⁴	0	(2013)
Prevalence of stunting (% of children under 5) ¹⁵	n/a	
DPT3 immunization rate (children aged one) ¹⁵	n/a	
Fertility rate (children per woman) ¹⁵	n/a	
Modern contraceptive prevalence ¹⁵	n/a	
Births attended by skilled health worker ¹⁵	n/a	·
Improved water source (% of population) ⁴	94%	(2015)
Public health expenditure (% of GDP) ¹⁶	4%	(2014)

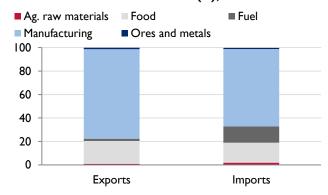




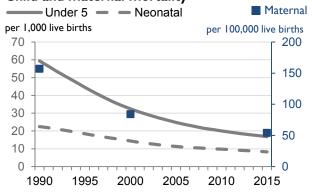
Income per capita, US\$⁷



Shares of merchandise trade (%), 2015⁷



Child and maternal mortality 17,14



SOURCES: ¹UN, World Population Prospects; ²UN, World Urbanization Prospects; ³UNDP, Human Development Report; ⁴UN, Millennium Development Goals Indicators; ⁵Transparency International, Corruption Perceptions Index and Bribe Payers Index; ⁶Mo Ibrahim Foundation, Index of African Governance; ⁷World Bank, World Development Indicators; ⁸OECD/DAC, Destination of Official Development Assistance and Official Aid - Disbursements (Table 2a); ⁹UNESCO Institute for Statistics (UIS) Database; ¹⁰IMF, Direction of Trade Statistics; ¹¹Population Reference Bureau, World Population Data Sheet; ¹²IMF, World Economic Outlook Database; ¹³UNAIDS, Report on the Global HIV/AIDS Epidemic; ¹⁴WHO, World Health Statistics; ¹⁵Demographic and Health Surveys, STATcompiler; ¹⁶WHO, Global Health Expenditure Database; ¹⁷UN Inter-agency Group for Child Mortality Estimation, Child Mortality Estimates; ¹⁸OECD/DAC, Creditor Reporting System (CRS++); ¹⁹CIA, World Factbook; World Bank, Country and Lending Groups.