COUNTRY PROFILE

PREPARED BY M/CIO ECONOMIC ANALYSIS AND DATA SERVICES (EADS)

ETHIOPIA

November 2016

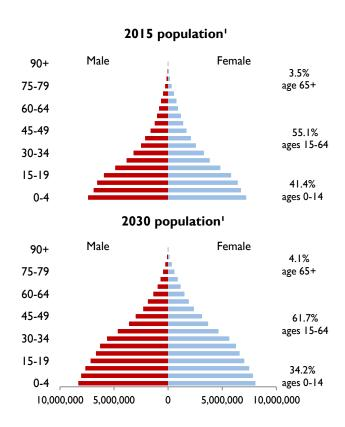
Subregion	East Africa				
Income group	Lov	Low income			
¶¶¶ PEOPLE					
Population (millions)	99.39	(2015)	138.30	(2030)	
Urban²	19%	(2015)	27%	(2030)	
Rural ²	81%	(2015)	73%	(2030)	
Population growth ¹	2.5%	(2015)	1.9%	(2030)	
(annual)					
Human Development	174/188				
Index rank ³	Low hur	Low human development			
Languages ¹⁹	5.9%, Sid Hadiyya	Oromo 33.8%, Amharic 29.3%, Somali 6.2%, Tigrigna 5.9%, Sidamo 4%, Wolaytta 2.2%, Gurage 2%, Afar 1.7%, Hadiyya 1.7%, Gamo 1.5%, Gedeo 1.3%, Opuuo 1.2%, Kafa 1.1%, other 8.1%, English, Arabic (2007 est.)			
Religion ¹⁹	Ethiopian Orthodox 43.5%, Muslim 33.9%, Protestant 18.5%, traditional 2.7%, Catholic 0.7%, other 0.6% (2007 est.)				
Ethnic composition ¹⁹	Oromo 34.4%, Amhara 27%, Somali 6.2%, Tigray 6.1%, Sidama 4%, Gurage 2.5%, Welaita 2.3%, Hadiya 1.7%, Afar (Affar) 1.7%, Gamo 1.5%, Gedeo 1.3%, Silte 1.3%, Kefficho 1.2%, other 8.8% (2007 est.)				
	Kefficho	1.2%, other 8	3.8% (2007 e	st.)	

GOVERNMENT

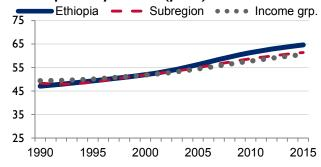
Capital ¹⁹	Addis Ababa		
Government type ¹⁹	Federal parliamentary republic		
Head of State ¹⁹	President MULATU Teshome Wirtu (since 7 October 2013)		
Head of Govt ¹⁹	Prime Minister HAILEMARIAM Desalegn (since 21 September 2012)		
Legislature ¹⁹	Bicameral Parliament consists of the House of Federation or Yefedereshein Mikir Bete and the House of People's Representatives or Yehizb Tewokayoch Mekir Bete		
Females in Parliament ⁴	28%	(2015)	
Corruption Perceptions Index rank ⁵	103/167	(2015)	
Ibrahim Index rank ⁶	31/54	(2015)	
Land area (sq km) ⁷	1,000,000	(2X the size of California)	
A			

OFFICIAL DEVELOPMENT ASSISTANCE

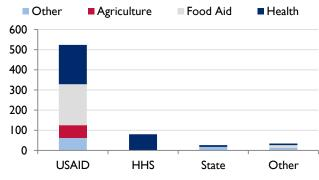
From all donors	\$3,585.1	(2014)
(US\$ millions, net) ⁸		
as % of income ⁷	6.69%	(2014)
per capita ¹⁸	\$37.0	(2014)
From U.S. (US\$ millions) ⁸	\$664.8	(2014)



Life expectancy at birth (years)



U.S. ODA by agency (US\$ millions, gross), 2014¹⁸









Completion rate, primary gross ⁷	53.7%	(2014)
Female completion rate ⁷	53.3%	(2014)
Male completion rate ⁷	54.0%	(2014)
Pupil-teacher ratio, primary ⁹	64	(2014)
Pupil-teacher ratio, secondary ⁹	39	(2012)
Public education expenditure (% of GDP) ⁹	4.5%	(2013)
Youth literacy rate (ages 15-24) ⁷	69%	(2015)
Children out of school, primary ⁷	2,123,190	(2014)
Of which, female ⁷	60%	(2014)
Of which, male ⁷	40%	(2014)

ECONOMY

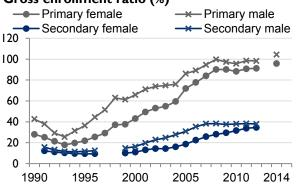
661,537	(2015)
.6%	(2015)
0.5%	(2015)
52,956	(2015)
18,489	(2015)
3.5%	(2010)
3%	(2013)
3%	(2013)
2%	(2013)
2%	(2013)
7.1%	(2014)
0.1%	(2015)
3	.6% 0.5% 2,956 18,489 3.5% % % 2% 2%



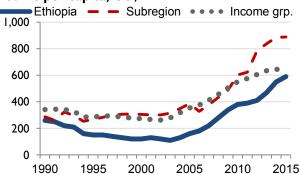
HEALTH

Prevalence of HIV (ages 15-49) ¹³	n/a	
Antiretroviral coverage (% of adults 15+	n/a	
meeting WHO guidelines) ⁷		
Prevalence of TB (per 100,000 population) ¹⁴	200	(2014)
Deaths from malaria (per 100,000 population) ¹⁴	7	(2013)
Prevalence of stunting (% of children under 5) ¹⁵	44%	(2011)
DPT3 immunization rate (children aged one) ¹⁵	37%	(2011)
Fertility rate (children per woman) ¹⁵	4.8	(2011)
Modern contraceptive prevalence ¹⁵	19%	(2011)
Births attended by skilled health worker ¹⁵	11%	(2011)
Improved water source (% of population) ⁴	57%	(2015)
Public health expenditure (% of GDP) ¹⁶	3%	(2014)

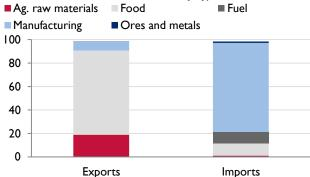
Gross enrollment ratio (%)9



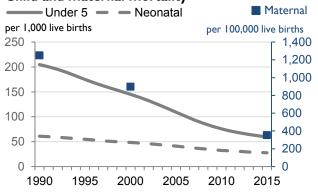
Income per capita, US\$⁷



Shares of merchandise trade (%), 2015 ⁷



Child and maternal mortality 17,14



SOURCES: ¹UN, World Population Prospects; ²UN, World Urbanization Prospects; ³UNDP, Human Development Report; ⁴UN, Millennium Development Goals Indicators; ⁵Transparency International, Corruption Perceptions Index and Bribe Payers Index; ⁶Mo Ibrahim Foundation, Index of African Governance; ⁷World Bank, World Development Indicators; ⁸OECD/DAC, Destination of Official Development Assistance and Official Aid - Disbursements (Table 2a); ⁹UNESCO Institute for Statistics (UIS) Database; ¹⁰IMF, Direction of Trade Statistics; 11 Population Reference Bureau, World Population Data Sheet; 12 IMF, World Economic Outlook Database; 13 UNAIDS, Report on the Global HIV/AIDS Epidemic; ¹⁴WHO, World Health Statistics; ¹⁵Demographic and Health Surveys, STATcompiler; ¹⁶WHO, Global Health Expenditure Database; ¹⁷UN Inter-agency Group for Child Mortality Estimation, Child Mortality Estimates; 18OECD/DAC, Creditor Reporting System (CRS++); 19CIA, World Factbook; World Bank, Country and Lending Groups.