COUNTRY PROFILE

PREPARED BY M/CIO ECONOMIC ANALYSIS AND DATA SERVICES (EADS)

Upper middle income

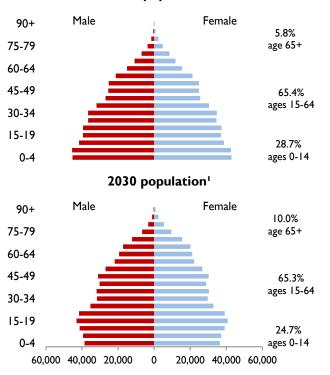
FIJ

Subregion Income group Oceania

Population (millions) ¹	0.89	(2015)	0.94	(2030)	
Urban ²	54%	(2015)	59%	(2030)	
Rural ²	46%	(2015)	41%	(2030)	
Population growth ¹	0.6%	(2015)	0.1%	(2030)	
(annual)					
Human Development	90/188	90/188			
Index rank ³	High hu	High human development			
Languages ¹⁹	English (official), Fijian (official), Hindustani				
Religion ¹⁹	God 5. Anglica 10.4%,	Protestant 45% (Methodist 34.6%, Assembly of God 5.7%, Seventh Day Adventist 3.9%, and Anglican 0.8%), Hindu 27.9%, other Christian 10.4%, Roman Catholic 9.1%, Muslim 6.3%, Sikh 0.3%, other 0.3%, none 0.8% (2007 est.)			
Ethnic composition ¹⁹	Polynes	ITaukei 56.8% (predominantly Melanesian with a Polynesian admixture), Indian 37.5%, Rotuman I.2%, other 4.5% (European, part European, other Pacific Islanders, Chinese)			

2015 population'

November 2016



Capital ¹⁹	Suva	
Government type ¹⁹	Parliamentary republic	
Head of State ¹⁹	President Jioji Konousi KONROTE (since 12 November 2015)	
Head of Govt ¹⁹	Prime Minister Voreqe "Frank" BAINIMARAMA (since 22 September 2014)	
Legislature ¹⁹	Unicameral	Parliament
Females in Parliament ⁴	14%	(2015)
Corruption Perceptions Index rank ⁵	n/a	
Land area (sq km) ⁷	18,270	(The size of New Jersey)

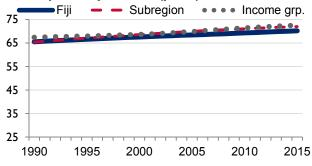
🗯 OFFICIAL DEVELOPMENT ASSISTANCE

From all donors	\$92.0	(2014)
(US\$ millions, net) ⁸		
as % of income ⁷	2.13%	(2014)
per capita ¹⁸	\$103.8	(2014)
From U.S. (US\$ millions) ⁸	\$2.0	(2014)

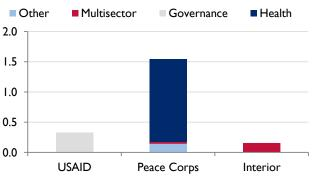


Prepared by M/CIO's Economic Analysis and Data Services (EADS) with data from the International Data and Economic Analysis website (https://idea.usaid.gov/). DISCLAIMER: The views expressed in this publication do not necessarily reflect the views of the United States Agency for International Development (USAID) or the United States Government.

Life expectancy at birth (years)¹



U.S. ODA by agency (US\$ millions, gross), 2014¹⁸



November 2016

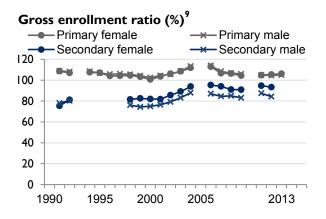
FIJI EDUCATION

Completion rate, primary gross ⁷	102.9%	(2013)
Female completion rate ⁷	103.1%	(2013)
Male completion rate ⁷	102.8%	(2013)
Pupil-teacher ratio, primary ⁹	28	(2012)
Pupil-teacher ratio, secondary ⁹	19	(2012)
Public education expenditure (% of GDP) ⁹	3.9%	(2013)
Youth literacy rate (ages 15-24) ⁷	n/a	
Children out of school, primary ⁷	2,941	(2013)
Of which, female ⁷	27%	(2013)
Of which, male ⁷	73%	(2013)

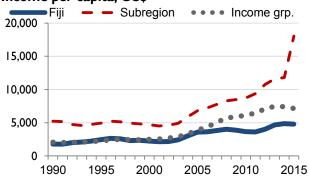
•		
GDP (US\$ millions) ⁷	\$4,386	(2015)
GDP growth (annual %) ⁷	3.4%	(2015)
10-year average ⁷	1.7%	(2015)
Merchandise exports (US\$ millions) ¹⁰	\$1,381	(2015)
Merchandise imports (US\$ millions) ¹⁰	\$2,334	(2015)
Percent of population living under \$1.90/day ⁷	4.1%	(2008)
Share of income going to the poorest 20% ¹¹	6%	(2013)
OECD average ¹¹	8%	(2013)
Share of income going to the richest 20% ¹¹	50%	(2013)
OECD average ¹¹	42%	(2013)
Youth unemployment (ages 15-24) ⁷	18.6%	(2014)
Annual inflation ¹²	1.4%	(2015)

HEALTH

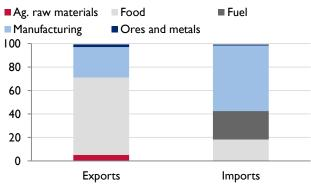
	1	
Prevalence of HIV (ages 15-49) ¹³	n/a	
Antiretroviral coverage (% of adults 15+	n/a	
meeting WHO guidelines) ⁷		
Prevalence of TB (per 100,000 population) ¹⁴	110	(2014)
Prevalence of stunting (% of children under 5) ¹⁵	n/a	
DPT3 immunization rate (children aged one) ¹⁵	n/a	
Fertility rate (children per woman) ¹⁵	n/a	
Modern contraceptive prevalence ¹⁵	n/a	
Births attended by skilled health worker ¹⁵	n/a	
Improved water source (% of population) ⁴	96%	(2015)
Public health expenditure (% of GDP) ¹⁶	3%	(2014)



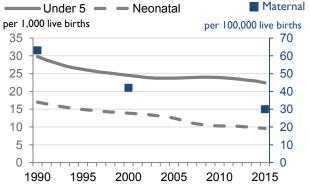
Income per capita, US\$⁷



Shares of merchandise trade (%), 2014⁷



Child and maternal mortality^{17,14}



SOURCES: ¹UN, World Population Prospects; ²UN, World Urbanization Prospects; ³UNDP, Human Development Report; ⁴UN, Millennium Development Goals Indicators; ⁵Transparency International, Corruption Perceptions Index and Bribe Payers Index; ⁶Mo Ibrahim Foundation, Index of African Governance; ⁷World Bank, World Development Indicators; ⁸OECD/DAC, Destination of Official Development Assistance and Official Aid - Disbursements (Table 2a); ⁹UNESCO Institute for Statistics (UIS) Database; ¹⁰IMF, Direction of Trade Statistics; ¹¹Population Reference Bureau, World Population Data Sheet; ¹²IMF, World Economic Outlook Database; ¹³UNAIDS, Report on the Global HIV/AIDS Epidemic; ¹⁴WHO, World Health Statistics; ¹⁵Demographic and Health Surveys, STATcompiler; ¹⁶WHO, Global Health Expenditure Database; ¹⁷UN Inter-agency Group for Child Mortality Estimation, Child Mortality Estimates; ¹⁸OECD/DAC, Creditor Reporting System (CRS++); ¹⁹CIA, World Factbook; World Bank, Country and Lending Groups.