COUNTRY PROFILE

PREPARED BY M/CIO ECONOMIC ANALYSIS AND DATA SERVICES (EADS)

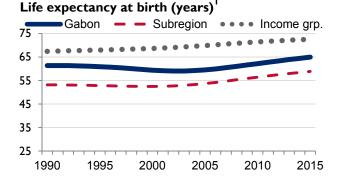
GABON

November 2016

CABOIL				
Subregion	Central Africa			
Income group	Upper middle income			
∰∰ PEOPLE				
Population (millions) ¹	1.73	(2015)	2.32	(2030)
Urban²	87%	(2015)	89%	(2030)
Rural ²	13%	(2015)	11%	(2030)
Population growth ¹ (annual)	2.2%	(2015)	1.8%	(2030)
Human Development	110/188	3	•	
Index rank ³	Medium human development			
Languages ¹⁹	French (official), Fang, Myene, Nzebi, Bapounou/ Eschira, Bandjabi			
Religion ¹⁹	Catholic 41.9%, Protestant 13.7%, other Christian 32.4%, Muslim 6.4%, animist 0.3%, other 0.3%, none/no answer 5% (2012 est.)			
Ethnic composition ¹⁹	Bantu tribes, including four major tribal groupings (Fang, Bapounou, Nzebi, Obamba); other Africans and Europeans, 154,000, including 10,700 French			
	and 11,	000 persons	of dual na	ationality
GOVERNMEN'	Τ			
Capital ¹⁹	Libreville			
Government type ¹⁹	Presidential republic			

2015 population Male Female 90+ 5.1% 75-79 age 65+ 60-64 45-49 57.8% ages 15-64 30-34 15-19 37.1% 0-4 ages 0-14 2030 population Male Female 90+ 5.2% 75-79 age 65+ 60-64 45-49 61.9% ages 15-64 30-34 15-19 32.8% ages 0-14 0-4 200,000 100,000 100,000 200,000

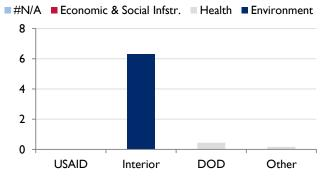
Capital ¹⁹	Libreville		
Government type ¹⁹	Presidential republic		
Head of State 19	President Ali BONGO Ondimba (since 16		
	October 2009)		
Head of Govt ¹⁹	Prime Minister Emmanuel ISSOZE-NGONDET		
	(since 29 September 2016)		
Legislature ¹⁹	Bicameral Parliament or Parlement consists of the Senate or Senat and the National Assembly or		
	Assemblee Nationale		
Females in Parliament ⁴	14%	(2015)	
Corruption Perceptions	99/167	(2015)	
Index rank ⁵		,	
Ibrahim Index rank ⁶	32/54	(2015)	
Land area (sq km) ⁷	257,670	(The size of Wyoming)	
	•		



OFFICIAL DEVELOPMENT ASSISTANCE

OTTIONE DEV		EITT ASSISTANCE
From all donors	\$111.4	(2014)
(US\$ millions, net) ⁸		
as % of income ⁷	0.63%	(2014)
per capita ¹⁸	\$66.0	(2014)
From U.S. (US\$ millions) ⁸	\$6.9	(2014)

U.S. ODA by agency (US\$ millions, gross), 2014¹⁸





November 2016





Completion rate, primary gross ⁷	71.9%	(2003)
Female completion rate ⁷	73.5%	(2003)
Male completion rate ⁷	70.3%	(2003)
Pupil-teacher ratio, primary ⁹	25	(2011)
Pupil-teacher ratio, secondary ⁹	n/a	
Public education expenditure (% of GDP) ⁹	3.2%	(2000)
Youth literacy rate (ages 15-24) ⁷	89%	(2015)
Children out of school, primary ⁷	n/a	
Of which, female ⁷	n/a	
Of which, male ⁷	n/a	

Ď

ECONOMY

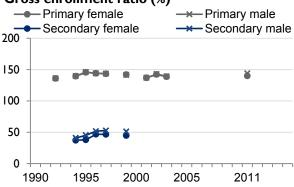
\$14,340	(2015)
3.9%	(2015)
3.1%	(2015)
\$6,504	(2015)
\$3,954	(2015)
8.0%	(2005)
6%	(2013)
8%	(2013)
48%	(2013)
42%	(2013)
35.5%	(2014)
0.1%	(2015)
	3.9% 3.1% \$6,504 \$3,954 8.0% 6% 8% 48% 42% 35.5%



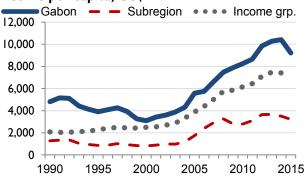
HEALTH

Prevalence of HIV (ages 15-49) ¹³	3.8%	(2015)
Antiretroviral coverage (% of adults 15+	58%	(2015)
meeting WHO guidelines) ⁷		
Prevalence of TB (per 100,000 population) ¹⁴	615	(2014)
Deaths from malaria (per 100,000 population) ¹⁴	22	(2013)
Prevalence of stunting (% of children under 5) ¹⁵	17%	(2012)
DPT3 immunization rate (children aged one) ¹⁵	75%	(2012)
Fertility rate (children per woman) ¹⁵	4 . I	(2012)
Modern contraceptive prevalence ¹⁵	24%	(2012)
Births attended by skilled health worker ¹⁵	87%	(2012)
Improved water source (% of population) ⁴	93%	(2015)
Public health expenditure (% of GDP) ¹⁶		(2014)

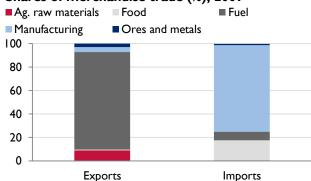
Gross enrollment ratio (%)9



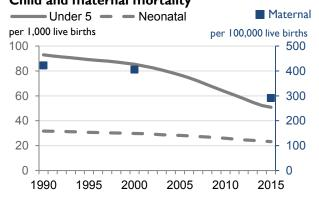
Income per capita, US\$⁷



Shares of merchandise trade (%), 2009⁷



Child and maternal mortality 17,14



SOURCES: ¹UN, World Population Prospects; ²UN, World Urbanization Prospects; ³UNDP, Human Development Report; ⁴UN, Millennium Development Goals Indicators; ⁵Transparency International, Corruption Perceptions Index and Bribe Payers Index; ⁶Mo Ibrahim Foundation, Index of African Governance; ⁷World Bank, World Development Indicators; ⁸OECD/DAC, Destination of Official Development Assistance and Official Aid - Disbursements (Table 2a); ⁹UNESCO Institute for Statistics (UIS) Database; ¹⁰IMF, Direction of Trade Statistics; ¹¹Population Reference Bureau, World Population Data Sheet; ¹²IMF, World Economic Outlook Database; ¹³UNAIDS, Report on the Global HIV/AIDS Epidemic; ¹⁴WHO, World Health Statistics; ¹⁵Demographic and Health Surveys, STATcompiler; ¹⁶WHO, Global Health Expenditure Database; ¹⁷UN Inter-agency Group for Child Mortality Estimation, Child Mortality Estimates; ¹⁸OECD/DAC, Creditor Reporting System (CRS++); ¹⁹CIA, World Factbook; World Bank, Country and Lending Groups.