COUNTRY PROFILE

PREPARED BY M/CIO ECONOMIC ANALYSIS AND DATA SERVICES (EADS)

GUYANA

November 2016

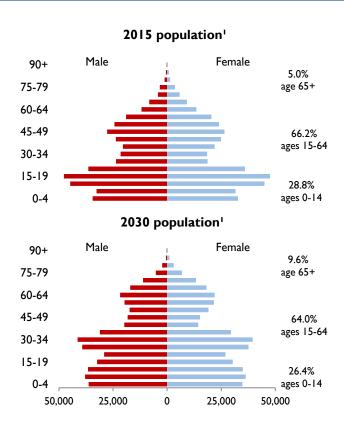
Subregion Income group	South America Upper middle income			
† †† PEOPLE				
Population (millions) ¹	0.77	(2015)	0.82	(2030)
Urban ²	29%	(2015)	32%	(2030)
Rural ²	71%	(2015)	68%	(2030)
Population growth ¹ (annual)	0.4%	(2015)	0.2%	(2030)
Human Development	124/188			
Index rank ³	Medium human development			
Languages ¹⁹	English (official), Guyanese Creole, Amerindian languages (including Caribbean and Arawak languages), Indian languages (including Caribbean Hindustani, a dialect of Hindi), Chinese (2014 est.)			
Religion ¹⁹	Protestant 30.5% (Pentecostal 16.9%, Anglican 6.9%, Seventh Day Adventist 5%, Methodist 1.7%), Hindu 28.4%, Roman Catholic 8.1%, Muslim 7.2%, Jehovah's Witness 1.1%, other Christian 17.7%, other 1.9%, none 4.3%, unspecified 0.9% (2002 est.)			
Ethnic composition ¹⁹	East Indian 43.5%, black (African) 30.2%, mixed 16.7%, Amerindian 9.1%, other 0.5% (includes Portuguese, Chinese, white) (2002 est.)			

GOVERNMENT

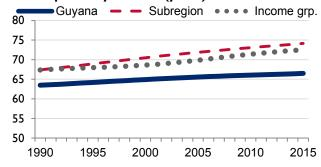
Capital ¹⁹	Georgetowr	1	
Government type ¹⁹	Parliamentary republic		
Head of State ¹⁹	President David GRANGER (since 16 May 2015)		
Head of Govt ¹⁹	Prime Minister Moses NAGAMOOTOO (since 20 May 2015)		
Legislature ¹⁹	Unicameral National Assembly		
Females in Parliament ⁴	31%	(2015)	
Corruption Perceptions Index rank ⁵	119/167	(2015)	
Land area (sq km) ⁷	196,850	(The size of South Dakota)	
A OFFICIAL DEVI	EL OBME	NT ACCICTANCE	

OFFICIAL DEVELOPMENT ASSISTANCE

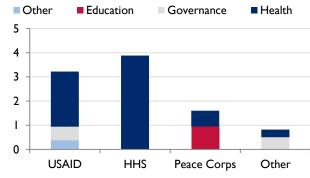
From all donors	\$159.3	(2014)
(US\$ millions, net) ⁸		
as % of income ⁷	5.18%	(2014)
per capita ¹⁸	\$208.5	(2014)
From U.S. (US\$ millions) ⁸	\$9.5	(2014)



Life expectancy at birth (years)



U.S. ODA by agency (US\$ millions, gross), 2014¹⁸





GUYANA November 2016



EDUCATION

Completion rate, primary gross ⁷	84.1%	(2012)
Female completion rate ⁷	81.5%	(2012)
Male completion rate ⁷	86.7%	(2012)
Pupil-teacher ratio, primary ⁹	23	(2012)
Pupil-teacher ratio, secondary ⁹	20	(2012)
Public education expenditure (% of GDP) ⁹	3.1%	(2012)
Youth literacy rate (ages 15-24) ⁷	94%	(2015)
Children out of school, primary ⁷	16,556	(2012)
Of which, female ⁷	55%	(2012)
Of which, male ⁷	45%	(2012)



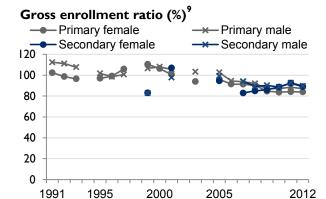
ECONOMY

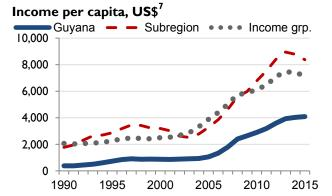
GDP (US\$ millions) ⁷	\$3,166	(2015)
GDP growth (annual %) ⁷	3.0%	(2015)
10-year average ⁷	4.4%	(2015)
Merchandise exports (US\$ millions) ¹⁰	\$1,231	(2015)
Merchandise imports (US\$ millions) ¹⁰	\$1,645	(2015)
Percent of population living under \$1.90/day ⁷	n/a	
Share of income going to the poorest 20%11	n/a	
Share of income going to the richest 20%11	n/a	
Youth unemployment (ages 15-24) ⁷	23.8%	(2014)
Annual inflation ¹²	-0.3%	(2015)

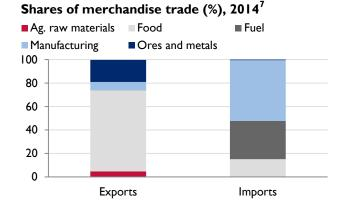


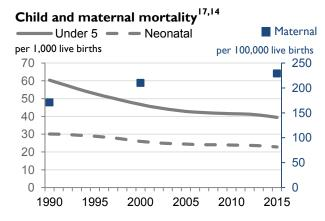
HEALTH

Prevalence of HIV (ages 15-49) ¹³	1.5%	(2015)
Antiretroviral coverage (% of adults 15+	59%	(2015)
meeting WHO guidelines) ⁷		
Prevalence of TB (per 100,000 population) ¹⁴	123	(2014)
Deaths from malaria (per 100,000 population) ¹⁴	13	(2013)
Prevalence of stunting (% of children under 5) ¹⁵	18%	(2009)
DPT3 immunization rate (children aged one) ¹⁵	85%	(2009)
Fertility rate (children per woman) ¹⁵	2.8	(2009)
Modern contraceptive prevalence ¹⁵	33%	(2009)
Births attended by skilled health worker ¹⁵	89%	(2009)
Improved water source (% of population) ⁴	98%	(2015)
Public health expenditure (% of GDP) ¹⁶	3%	(2014)









SOURCES: ¹UN, World Population Prospects; ²UN, World Urbanization Prospects; ³UNDP, Human Development Report; ⁴UN, Millennium Development Goals Indicators; ⁵Transparency International, Corruption Perceptions Index and Bribe Payers Index; ⁶Mo Ibrahim Foundation, Index of African Governance; ⁷World Bank, World Development Indicators; ⁸OECD/DAC, Destination of Official Development Assistance and Official Aid - Disbursements (Table 2a); ⁹UNESCO Institute for Statistics (UIS) Database; ¹⁰IMF, Direction of Trade Statistics; ¹¹Population Reference Bureau, World Population Data Sheet; ¹²IMF, World Economic Outlook Database; ¹³UNAIDS, Report on the Global HIV/AIDS Epidemic; ¹⁴WHO, World Health Statistics; ¹⁵Demographic and Health Surveys, STATcompiler; ¹⁶WHO, Global Health Expenditure Database; ¹⁷UN Inter-agency Group for Child Mortality Estimates; ¹⁸OECD/DAC, Creditor Reporting System (CRS++); ¹⁹CIA, World Factbook; World Bank, Country and Lending Groups.