COUNTRY PROFILE

PREPARED BY M/CIO ECONOMIC ANALYSIS AND DATA SERVICES (EADS)

KAZAKHSTAN

Subregion Income group	Central Asia Upper middle income			
PEOPLE				
Population (millions) ¹	17.63	(2015)	20.07	(2030)
Urban ²	53%	(2015)	56%	(2030)
Rural ²	47%	(2015)	44%	(2030)
Population growth ¹ (annual)	1.4%	(2015)	0.6%	(2030)
Human Development	56/188		1	
Index rank ³	High human development			
Languages ¹⁹	Kazakh (official, Qazaq) 74% (understand spoken language), Russian (official, used in everyday business, designated the "language of interethnic communication") 94.4% (understand spoken language) (2009 est.)			
Religion ¹⁹	Muslim 70.2%, Christian 26.2% (mainly Russian Orthodox), other 0.2%, atheist 2.8%, unspecified 0.5% (2009 est.)			
Ethnic composition ¹⁹	Kazakh (Qazaq) 63.1%, Russian 23.7%, Uzbek 2.9%, Ukrainian 2.1%, Uighur 1.4%, Tatar 1.3%, German 1.1%, other 4.4% (2009 est.)			

Capital ¹⁹	Astana		
Government type ¹⁹	Presidential republic		
Head of State ¹⁹	President Nursultan Abishuly NAZARBAYEV (chairman of the Supreme Soviet from 22 February 1990, elected president 1 December 1991)		
Head of Govt ¹⁹	Prime Minister Bakytzhan SAGINTAYEV (since 9 September 2016)		
Legislature ¹⁹	Bicameral Parliament consists of the Senate and the Mazhilis		
Females in Parliament ⁴	26%	(2015)	
Corruption Perceptions Index rank ⁵	123/167	(2015)	
Land area (sq km) ⁷	2,699,700	(2X the size of Alaska)	

OFFICIAL DEVELOPMENT ASSISTANCE

From all donors	\$88.4	(2014)
(US\$ millions, net) ⁸		
as % of income ⁷	0.04%	(2014)
per capita ¹⁸	\$5.1	(2014)
From U.S. (US\$ millions) ⁸	\$30.5	(2014)

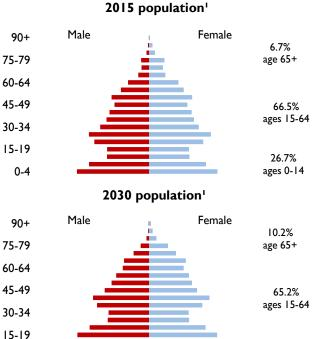


Prepared by M/CIO's Economic Analysis and Data Services (EADS) with data from the International Data and Economic Analysis website (https://idea.usaid.gov/). DISCLAIMER: The views expressed in this publication do not necessarily reflect the views of the United States Agency for International Development (USAID) or the United States Government.

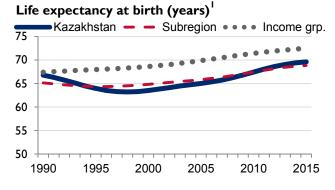
November 2016

24.6% ages 0-14

1,500,000

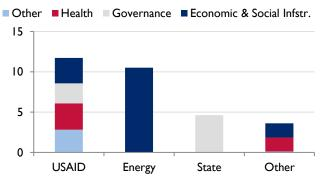


0-4



0

U.S. ODA by agency (US\$ millions, gross), 2014¹⁸



KAZAKHSTAN

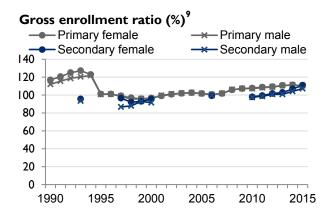
EDUCATION

Completion rate, primary gross ⁷	113.0%	(2015)
Female completion rate ⁷	113.0%	(2015)
Male completion rate ⁷	113.0%	(2015)
Pupil-teacher ratio, primary ⁹	16	(2015)
Pupil-teacher ratio, secondary ⁹	8	(2015)
Public education expenditure (% of GDP) ⁹	3.1%	(2009)
Youth literacy rate (ages 15-24) ⁷	100%	(2015)
Children out of school, primary ⁷	1,401	(2015)
Of which, female ⁷	32%	(2015)
Of which, male ⁷	68%	(2015)

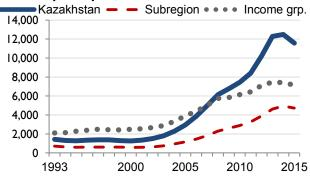
\$184,361	(2015)
1.2%	(2015)
5.4%	(2015)
\$35,952	(2015)
\$35,755	(2015)
0.0%	(2013)
9%	(2013)
8%	(2013)
38%	(2013)
42%	(2013)
3.5%	(2014)
6.5%	(2015)
	1.2% 5.4% \$35,952 \$35,755 0.0% 9% 8% 38% 42% 3.5%

HEALTH

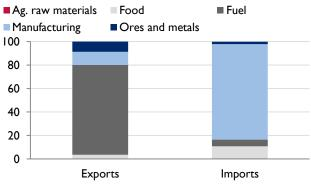
Prevalence of HIV (ages 15-49) ¹³	0.2%	(2015)
Antiretroviral coverage (% of adults 15+	27%	(2015)
meeting WHO guidelines) ⁷		
Prevalence of TB (per 100,000 population) ¹⁴	127	(2014)
Prevalence of stunting (% of children under 5) ¹⁵	n/a	
DPT3 immunization rate (children aged one) ¹⁵	n/a	
Fertility rate (children per woman) ¹⁵	n/a	
Modern contraceptive prevalence ¹⁵	n/a	
Births attended by skilled health worker ¹⁵	n/a	
Improved water source (% of population) ⁴	93%	(2015)
Public health expenditure (% of GDP) ¹⁶	2%	(2014)



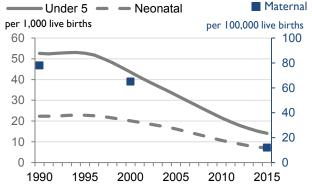
Income per capita, US\$⁷



Shares of merchandise trade (%), 2014⁷



Child and maternal mortality^{17,14}



SOURCES: ¹UN, World Population Prospects; ²UN, World Urbanization Prospects; ³UNDP, Human Development Report; ⁴UN, Millennium Development Goals Indicators; ⁵Transparency International, Corruption Perceptions Index and Bribe Payers Index; ⁶Mo Ibrahim Foundation, Index of African Governance; ⁷World Bank, World Development Indicators; ⁸OECD/DAC, Destination of Official Development Assistance and Official Aid - Disbursements (Table 2a); ⁹UNESCO Institute for Statistics (UIS) Database; ¹⁰IMF, Direction of Trade Statistics; ¹¹Population Reference Bureau, World Population Data Sheet; ¹²IMF, World Economic Outlook Database; ¹³UNAIDS, Report on the Global HIV/AIDS Epidemic; ¹⁴WHO, World Health Statistics; ¹⁵Demographic and Health Surveys, STATcompiler; ¹⁶WHO, Global Health Expenditure Database; ¹⁷UN Inter-agency Group for Child Mortality Estimation, Child Mortality Estimates; ¹⁸OECD/DAC, Creditor Reporting System (CRS++); ¹⁹CIA, World Factbook; World Bank, Country and Lending Groups.

November 2016