# **COUNTRY PROFILE**

PREPARED BY M/CIO ECONOMIC ANALYSIS AND DATA SERVICES (EADS)

# **KIRIBATI**

#### November 2016

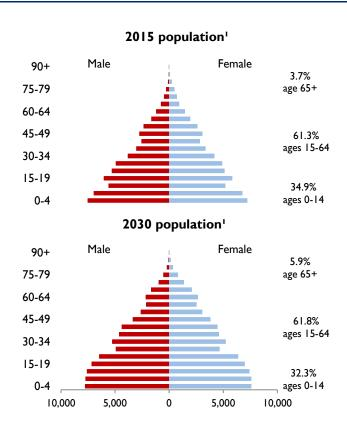
Subregion Income group	Oceania Lower middle income			
<b>†</b> †† PEOPLE				
Population (millions) <sup>1</sup>	0.11	(2015)	0.14	(2030)
Urban <sup>2</sup>	44%	(2015)	48%	(2030)
Rural <sup>2</sup>	56%	(2015)	52%	(2030)
Population growth <sup>1</sup> (annual)	1.8%	(2015)	1.3%	(2030)
Human Development Index rank <sup>3</sup>	137/188 Medium	3 n human dev	elopment	
Languages 19	I-Kiribati, English (official)			
Religion <sup>19</sup>	Roman Catholic 55.8%, Kempsville Presbyterian Church 33.5%, Mormon 4.7%, Baha'i 2.3%, Seventh Day Adventist 2%, other 1.5%, none 0.2%, unspecified 0.05% (2010 est.)			
Ethnic composition <sup>19</sup>	I-Kiribati 89.5%, I-Kiribati/mixed 9.7%, Tuvaluan 0.1%, other 0.8% (2010 est.)			

# **GOVERNMENT**

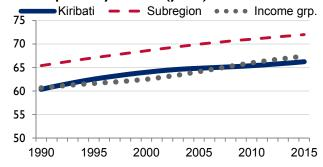
Capital <sup>19</sup>	Tarawa		
Government type <sup>19</sup>	Presidential republic		
Head of State/Govt <sup>19</sup>	President Taneti MAAMAU (since 11 March 2016)		
Legislature <sup>19</sup>	Unicameral House of Assembly or Maneaba Ni Maungatabu		
Females in Parliament <sup>4</sup>	9%	(2015)	
Corruption Perceptions Index rank <sup>5</sup>	n/a		
Land area (sq km) <sup>7</sup>	810	(1/4 the size of Rhode IsI)	

## OFFICIAL DEVELOPMENT ASSISTANCE

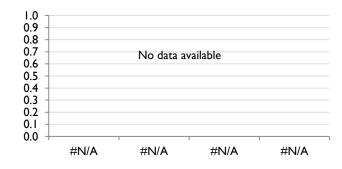
\$79.I	(2014)
	(/
23.02%	(2014)
\$716.1	(2014)
\$0.0	(2009)
9	5716.1



#### Life expectancy at birth (years)



# U.S. ODA by agency (US\$ millions, gross), 2014<sup>18</sup>





November 2016



KIRIBATI

#### **EDUCATION**

-		
Completion rate, primary gross <sup>7</sup>	112.4%	(2014)
Female completion rate <sup>7</sup>	119.8%	(2014)
Male completion rate <sup>7</sup>	105.5%	(2014)
Pupil-teacher ratio, primary <sup>9</sup>	26	(2014)
Pupil-teacher ratio, secondary <sup>9</sup>	17	(2008)
Public education expenditure (% of GDP) <sup>9</sup>	n/a	
Youth literacy rate (ages 15-24) <sup>7</sup>	n/a	
Children out of school, primary <sup>7</sup>	337	(2014)
Of which, female <sup>7</sup>	n/a	
Of which, male <sup>7</sup>	n/a	



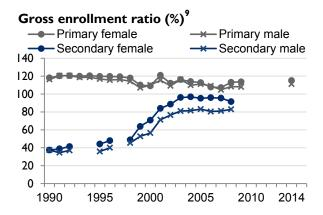
# **ECONOMY**

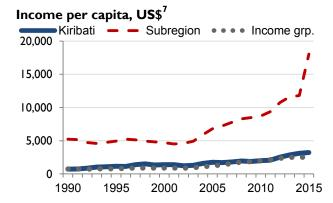
GDP (US\$ millions) <sup>7</sup>	\$145	(2015)
GDP growth (annual %) <sup>7</sup>	3.1%	(2015)
10-year average <sup>7</sup>	2.0%	(2015)
Merchandise exports (US\$ millions) <sup>10</sup>	n/a	
Merchandise imports (US\$ millions) <sup>10</sup>	n/a	
Percent of population living under \$1.90/day <sup>7</sup>	14.1%	(2006)
Share of income going to the poorest 20%11	n/a	
Share of income going to the richest 20%11	n/a	
Youth unemployment (ages 15-24) <sup>7</sup>	n/a	
Annual inflation <sup>12</sup>	0.6%	(2015)

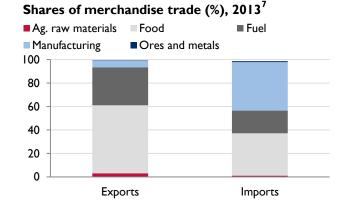


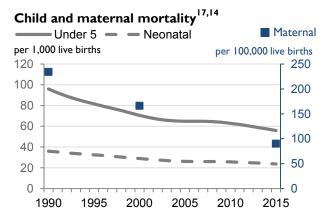
#### **HEALTH**

Prevalence of HIV (ages 15-49) <sup>13</sup>		
Antiretroviral coverage (% of adults 15+		
meeting WHO guidelines) <sup>7</sup>		
Prevalence of TB (per 100,000 population) <sup>14</sup>		(2014)
Prevalence of stunting (% of children under 5) <sup>15</sup>	n/a	
DPT3 immunization rate (children aged one) <sup>15</sup>		
Fertility rate (children per woman) <sup>15</sup>		
Modern contraceptive prevalence <sup>15</sup>		
Births attended by skilled health worker <sup>15</sup>	n/a	
Improved water source (% of population) <sup>4</sup>		(2015)
Public health expenditure (% of GDP) <sup>16</sup>		(2014)









SOURCES: <sup>1</sup>UN, World Population Prospects; <sup>2</sup>UN, World Urbanization Prospects; <sup>3</sup>UNDP, Human Development Report; <sup>4</sup>UN, Millennium Development Goals Indicators; <sup>5</sup>Transparency International, Corruption Perceptions Index and Bribe Payers Index; <sup>6</sup>Mo Ibrahim Foundation, Index of African Governance; <sup>7</sup>World Bank, World Development Indicators; <sup>8</sup>OECD/DAC, Destination of Official Development Assistance and Official Aid - Disbursements (Table 2a); <sup>9</sup>UNESCO Institute for Statistics (UIS) Database; <sup>10</sup>IMF, Direction of Trade Statistics; <sup>11</sup>Population Reference Bureau, World Population Data Sheet; <sup>12</sup>IMF, World Economic Outlook Database; <sup>13</sup>UNAIDS, Report on the Global HIV/AIDS Epidemic; <sup>14</sup>WHO, World Health Statistics; <sup>15</sup>Demographic and Health Surveys, STATcompiler; <sup>16</sup>WHO, Global Health Expenditure Database; <sup>17</sup>UN Inter-agency Group for Child Mortality Estimation, Child Mortality Estimates; <sup>18</sup>OECD/DAC, Creditor Reporting System (CRS++); <sup>19</sup>CIA, World Factbook; World Bank, Country and Lending Groups.