COUNTRY PROFILE

PREPARED BY M/CIO ECONOMIC ANALYSIS AND DATA SERVICES (EADS)

MADAGASCAR

November 2016

Subregion	Southern Africa
Income group	Low income

₩₩ PEOPLE

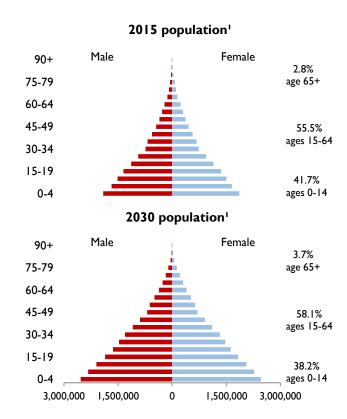
Population (millions) ¹	24.24	(2015)	35.96	(2030)
Urban²	35%	(2015)	44%	(2030)
Rural ²	65%	(2015)	56%	(2030)
Population growth ¹	2.8%	(2015)	2.4%	(2030)
(annual)				
Human Development	I54/I88 Low human development			
Index rank ³				
Languages 19	French (official), Malagasy (official), English			
Religion ¹⁹	Christian, indigenous believer, Muslim			
Ethnic composition ¹⁹	Malayo-Indonesian (Merina and related Betsileo); a mixture African, Malayo-Indonesian, and Arab ancestry - Betsimisaraka, Tsimihety, Antaisaka, Sakalava; French; Indian; Creole; Comoran			

GOVERNMENT

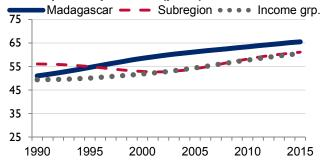
MIN GOVERNMEN	•		
Capital ¹⁹	Antananarivo		
Government type ¹⁹	Semi-presidential republic		
Head of State ¹⁹	President Hery Martial RAJAONARIMAMPIANINA Rakotoarimana (since 25 January 2014)		
Head of Govt ¹⁹	Prime Minister Olivier Mahafaly SOLONANDRASANA (since 13 April 2016)		
Legislature	Bicameral legislature consists of the National Assembly and the Senate		
Females in Parliament ⁴	21%	(2015)	
Corruption Perceptions Index rank ⁵	123/167	(2015)	
Ibrahim Index rank ⁶	33/54	(2015)	
Land area (sq km) ⁷	581,800	(2X the size of Nevada)	

OFFICIAL DEVELOPMENT ASSISTANCE

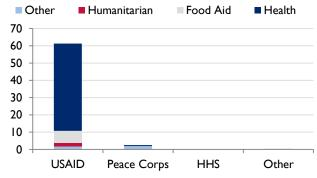
From all donors	\$583.I	(2014)
(US\$ millions, net) ⁸		
as % of income ⁷	5.53%	(2014)
per capita ¹⁸	\$24.7	(2014)
From U.S. (US\$ millions) ⁸	\$64.2	(2014)



Life expectancy at birth (years)



U.S. ODA by agency (US\$ millions, gross), 2014¹⁸





Prepared by M/CIO's Economic Analysis and Data Services (EADS) with data from the International Data and Economic Analysis website (https://idea.usaid.gov/). DISCLAIMER: The views expressed in this publication do not necessarily reflect the views of the United States Agency for International Development (USAID) or the United States Government.

MADAGASCAR



68.8%	(2014)
70.8%	(2014)
66.8%	(2014)
42	(2014)
23	(2014)
2.1%	(2013)
65%	(2015)
549,685	(2003)
50%	(2003)
50%	(2003)
	70.8% 66.8% 42 23 2.1% 65% 549,685 50%



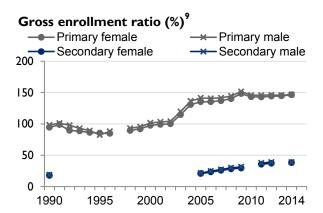
ECONOMY

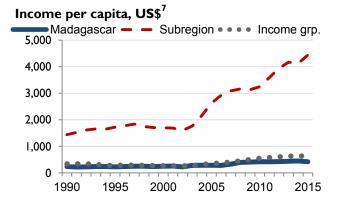
GDP (US\$ millions) ⁷	\$9,981	(2015)
GDP growth (annual %) ⁷	3.0%	(2015)
10-year average ⁷	2.7%	(2015)
Merchandise exports (US\$ millions) ¹⁰	\$2,279	(2015)
Merchandise imports (US\$ millions) ¹⁰	\$3,877	(2015)
Percent of population living under \$1.90/day ⁷	77.8%	(2012)
Share of income going to the poorest 20%11	5%	(2013)
OECD average ¹¹	8%	(2013)
Share of income going to the richest 20%11	50%	(2013)
OECD average ¹¹	42%	(2013)
Youth unemployment (ages 15-24) ⁷	5.2%	(2014)
Annual inflation ¹²	7.4%	(2015)

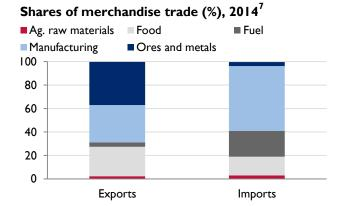


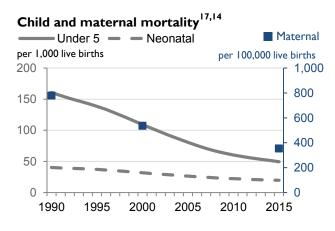
HEALTH

Prevalence of HIV (ages 15-49) ¹³	0.4%	(2015)
Antiretroviral coverage (% of adults 15+	3%	(2015)
meeting WHO guidelines) ⁷		
Prevalence of TB (per 100,000 population) ¹⁴	406	(2014)
Deaths from malaria (per 100,000 population) ¹⁴	14	(2013)
Prevalence of stunting (% of children under 5) ¹⁵	50%	(2008)
DPT3 immunization rate (children aged one) ¹⁵	73%	(2008)
Fertility rate (children per woman) ¹⁵	4.4	(2013)
Modern contraceptive prevalence ¹⁵	23%	(2008)
Births attended by skilled health worker ¹⁵	44%	(2008)
Improved water source (% of population) ⁴	52%	(2015)
Public health expenditure (% of GDP) ¹⁶	1%	(2014)









SOURCES: ¹UN, World Population Prospects; ²UN, World Urbanization Prospects; ³UNDP, Human Development Report; ⁴UN, Millennium Development Goals Indicators; ⁵Transparency International, Corruption Perceptions Index and Bribe Payers Index; ⁶Mo Ibrahim Foundation, Index of African Governance; ⁷World Bank, World Development Indicators; ⁸OECD/DAC, Destination of Official Development Assistance and Official Aid - Disbursements (Table 2a); ⁹UNESCO Institute for Statistics (UIS) Database; ¹⁰IMF, Direction of Trade Statistics; ¹¹Population Reference Bureau, World Population Data Sheet; ¹²IMF, World Economic Outlook Database; ¹³UNAIDS, Report on the Global HIV/AIDS Epidemic; ¹⁴WHO, World Health Statistics; ¹⁵Demographic and Health Surveys, STATcompiler; ¹⁶WHO, Global Health Expenditure Database; ¹⁷UN Inter-agency Group for Child Mortality Estimation, Child Mortality Estimates; ¹⁸OECD/DAC, Creditor Reporting System (CRS++); ¹⁹CIA, World Factbook; World Bank, Country and Lending Groups.