COUNTRY PROFILE

PREPARED BY M/CIO ECONOMIC ANALYSIS AND DATA SERVICES (EADS)

MALAYSIA

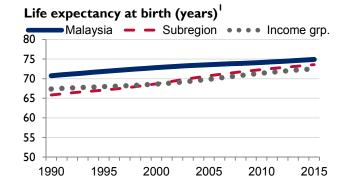
November 2016

Subregion	East Asia			
Income group	Upper middle income			
₩₩₩ PEOPLE				
Population (millions) ¹	30.33	(2015)	36.11	(2030)
Urban²	75%	(2015)	82%	(2030)
Rural ²	25%	(2015)	18%	(2030)
Population growth ¹ (annual)	1.4%	(2015)	0.9%	(2030)
Human Development	62/188			
Index rank ³	High human development			
Languages ¹⁹	Bahasa Malaysia (official), English, Chinese (Cantonese, Mandarin, Hokkien, Hakka, Hainan, Foochow), Tamil, Telugu, Malayalam, Panjabi, Thai			
Religion ¹⁹	Muslim (official) 61.3%, Buddhist 19.8%, Christian 9.2%, Hindu 6.3%, Confucianism, Taoism, other traditional Chinese religions 1.3%, other 0.4%, none 0.8%, unspecified 1% (2010 est.)			
Ethnic composition ¹⁹				ndigenous 11.8%, citizens 8.2% (2010

2015 population Male **Female** 90+ 5.9% 75-79 age 65+ 60-64 45-49 69.6% ages 15-64 30-34 15-19 24.5% 0-4 ages 0-14 2030 population Male Female 90+ 9.9% 75-79 age 65+ 60-64 45-49 68.4% ages 15-64 30-34 15-19 21.6% ages 0-14 2,000,000 1,000,000 1,000,000 2,000,000

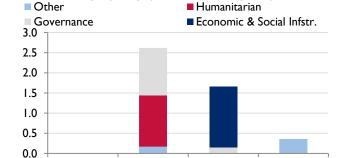
GOVERNMENT

Capital ¹⁹	Kuala Lumpur		
Government type ¹⁹	Federal constitutional monarchy		
Head of State ¹⁹	King Tuanku ABDUL HALIM Mu'adzam Shah (selected on 13 December 2011)		
Head of Govt ¹⁹	Prime Minister Mohamed NAJIB bin Abdul Najib Razak (since 3 April 2009)		
Legislature ¹⁹	Bicameral Parliament or Parlimen consists of the Senate or Dewan Negara and the House of Representatives or Dewan Rakyat		
Females in Parliament ⁴	10%	(2015)	
Corruption Perceptions Index rank ⁵	54/167	(2015)	
Land area (sq km) ⁷	328,550	(The size of New Mexico)	



OFFICIAL DEVELOPMENT ASSISTANCE

From all donors	\$11.9	(2014)
(US\$ millions, net) ⁸		
as % of income ⁷	0.00%	(2014)
per capita ¹⁸	\$0.4	(2014)
From U.S. (US\$ millions) ⁸	\$4.6	(2014)



DOD

Other

State

U.S. ODA by agency (US\$ millions, gross), 2014¹⁸



USAID





Completion rate, primary gross ⁷	102.4%	(2014)
Female completion rate ⁷	n/a	
Male completion rate ⁷	n/a	
Pupil-teacher ratio, primary ⁹	11	(2014)
Pupil-teacher ratio, secondary ⁹	12	(2014)
Public education expenditure (% of GDP) ⁹	5.2%	(2013)
Youth literacy rate (ages 15-24) ⁷	98%	(2015)
Children out of school, primary ⁷	168,637	(2012)
Of which, female ⁷	n/a	
Of which, male ⁷	n/a	

Ď

ECONOMY

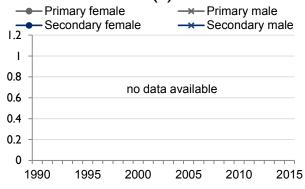
GDP (US\$ millions) ⁷	\$296,218	(2015)
GDP growth (annual %) ⁷	5.0%	(2015)
10-year average ⁷	4.9%	(2015)
Merchandise exports (US\$ millions) ¹⁰	\$225,245	(2015)
Merchandise imports (US\$ millions) ¹⁰	\$195,801	(2015)
Percent of population living under \$1.90/day ⁷	0.3%	(2009)
Share of income going to the poorest 20%11	5%	(2013)
OECD average ¹¹	8%	(2013)
Share of income going to the richest 20%11	51%	(2013)
OECD average ¹¹	42%	(2013)
Youth unemployment (ages 15-24) ⁷	6.7%	(2014)
Annual inflation ¹²	2.1%	(2015)



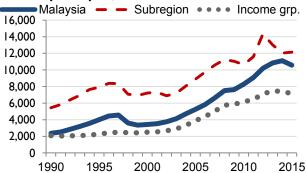
HEALTH

Prevalence of HIV (ages 15-49) ¹³	0.4%	(2015)
Antiretroviral coverage (% of adults 15+	28%	(2015)
meeting WHO guidelines) ⁷		
Prevalence of TB (per 100,000 population) ¹⁴	135	(2014)
Deaths from malaria (per 100,000 population) ¹⁴	0	(2013)
Prevalence of stunting (% of children under 5) ¹⁵	n/a	
DPT3 immunization rate (children aged one) ¹⁵	n/a	
Fertility rate (children per woman) ¹⁵	n/a	
Modern contraceptive prevalence ¹⁵	n/a	
Births attended by skilled health worker ¹⁵	n/a	
Improved water source (% of population) ⁴	98%	(2015)
Public health expenditure (% of GDP) ¹⁶	2%	(2014)

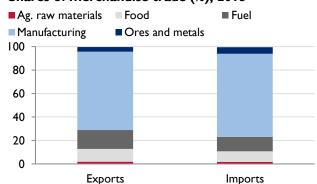
Gross enrollment ratio (%)9



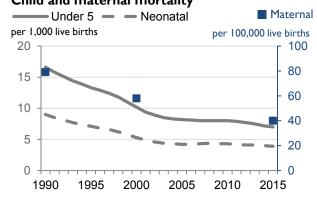
Income per capita, US\$⁷



Shares of merchandise trade (%), 2015⁷



Child and maternal mortality 17,14



SOURCES: ¹UN, World Population Prospects; ²UN, World Urbanization Prospects; ³UNDP, Human Development Report; ⁴UN, Millennium Development Goals Indicators; ⁵Transparency International, Corruption Perceptions Index and Bribe Payers Index; ⁶Mo Ibrahim Foundation, Index of African Governance; ⁷World Bank, World Development Indicators; ⁸OECD/DAC, Destination of Official Development Assistance and Official Aid - Disbursements (Table 2a); ⁹UNESCO Institute for Statistics (UIS) Database; ¹⁰IMF, Direction of Trade Statistics; ¹¹Population Reference Bureau, World Population Data Sheet; ¹²IMF, World Economic Outlook Database; ¹³UNAIDS, Report on the Global HIV/AIDS Epidemic; ¹⁴WHO, World Health Statistics; ¹⁵Demographic and Health Surveys, STATcompiler; ¹⁶WHO, Global Health Expenditure Database; ¹⁷UN Inter-agency Group for Child Mortality Estimation, Child Mortality Estimates; ¹⁸OECD/DAC, Creditor Reporting System (CRS++); ¹⁹CIA, World Factbook; World Bank, Country and Lending Groups.