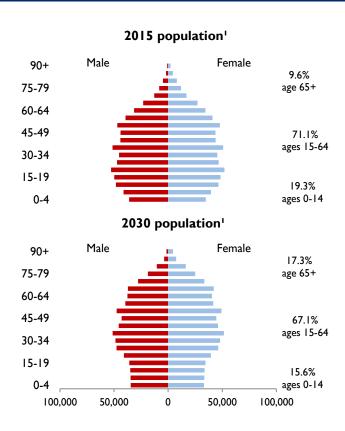
COUNTRY PROFILE

PREPARED BY M/CIO ECONOMIC ANALYSIS AND DATA SERVICES (EADS)

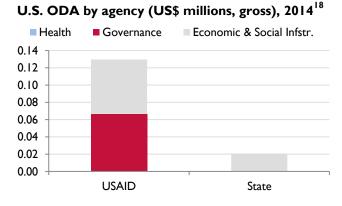
MAURITIUS

November 2016

Subregion	Southern Africa					
Income group	Upper middle income					
∰∰ PEOPLE						
Population (millions) ¹	1.27	(2015)	1.31	(2030)		
Urban²	40%	(2015)	40%	(2030)		
Rural ²	60%	(2015)	60%	(2030)		
Population growth ¹ (annual)	0.3%	(2015)	0.0%	(2030)		
Human Development	63/188					
Index rank ³	High human development					
Languages ¹⁹	Creole 86.5%, Bhojpuri 5.3%, French 4.1%, two languages 1.4%, other 2.6% (includes English, the official language, which is spoken by less than 1% of the population), unspecified 0.1% (2011 est.)					
Religion ¹⁹	Hindu 48.5%, Roman Catholic 26.3%, Muslim 17.3%, other Christian 6.4%, other 0.6%, none 0.7%, unspecified 0.1% (2011 est.)					
Ethnic composition ¹⁹	Indo-Ma	Indo-Mauritian 68%, Creole 27%, Sino-Mauritian 3%, Franco-Mauritian 2%				
GOVERNMEN	T					
Capital ¹⁹	Port Louis					
Government type ¹⁹	Parliamentary republic					
Head of State ¹⁹	President Ameenah GURIB-FAKIM (since 5 June 2015)					
Head of Govt ¹⁹	Prime Minister Sir Anerood JUGNAUTH (since 17 December 2014)					
Legislature ¹⁹		Unicameral National Assembly or Assemblee Nationale				
Females in Parliament ⁴	12%	(2015	5)			
Corruption Perceptions Index rank ⁵	45/167	(2015	5)			
Ibrahim Index rank ⁶	1/54	(2015	5)	_		
Land area (sq km) ⁷	2,030	(1/10	the size o	f Massachusetts)		
OFFICIAL DEV	ELOP	MENT A	SSIST	ANCE		
From all donors (US\$ millions, net) ⁸	\$48.9	(2014	1)			
as % of income ⁷	0.40%	(2014	!)			
per capita ¹⁸	\$38.6	(2014	1)			



Life expectancy at birth (years) Mauritius - Subregion • • • • Income grp. 85 75 65 55 45 35 25 1995 1990 2000 2005 2010 2015





From U.S. (US\$ millions)⁸

\$0.2

(2014)

MAURITIUS November 2016



Completion rate, primary gross ⁷	97.5%	(2014)
Female completion rate ⁷	98.6%	(2014)
Male completion rate ⁷	96.4%	(2014)
Pupil-teacher ratio, primary ⁹	19	(2014)
Pupil-teacher ratio, secondary ⁹	15	(2014)
Public education expenditure (% of GDP) ⁹	4.7%	(2014)
Youth literacy rate (ages 15-24) ⁷	99%	(2015)
Children out of school, primary ⁷	3,539	(2014)
Of which, female ⁷	34%	(2014)
Of which, male ⁷	66%	(2014)

Ď

ECONOMY

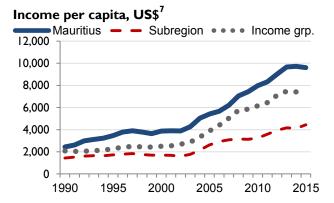
\$11,511	(2015)
3.5%	(2015)
4.0%	(2015)
\$2,457	(2015)
\$4,743	(2015)
0.5%	(2012)
n/a	
n/a	
21.2%	(2014)
1.3%	(2015)
	3.5% 4.0% \$2,457 \$4,743 0.5% n/a 21.2%

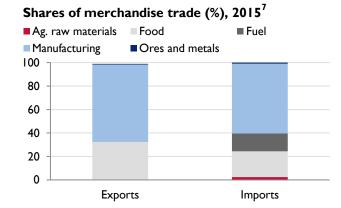


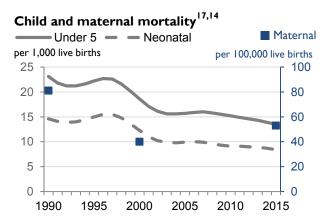
HEALTH

Prevalence of HIV (ages 15-49) ¹³	0.9%	(2015)
Antiretroviral coverage (% of adults 15+	31%	(2015)
meeting WHO guidelines) ⁷		
Prevalence of TB (per 100,000 population) ¹⁴	35	(2014)
Prevalence of stunting (% of children under 5) ¹⁵	n/a	
DPT3 immunization rate (children aged one) ¹⁵	n/a	
Fertility rate (children per woman) ¹⁵	n/a	
Modern contraceptive prevalence ¹⁵	n/a	
Births attended by skilled health worker ¹⁵	n/a	
Improved water source (% of population) ⁴	100%	(2015)
Public health expenditure (% of GDP) ¹⁶	2%	(2014)

Gross enrollment ratio (%) --- Primary female -Primary male Secondary female Secondary male 100 80 60 40 20 0 1990 1995 2000 2005 2014 2010







SOURCES: ¹UN, World Population Prospects; ²UN, World Urbanization Prospects; ³UNDP, Human Development Report; ⁴UN, Millennium Development Goals Indicators; ⁵Transparency International, Corruption Perceptions Index and Bribe Payers Index; ⁶Mo Ibrahim Foundation, Index of African Governance; ⁷World Bank, World Development Indicators; ⁸OECD/DAC, Destination of Official Development Assistance and Official Aid - Disbursements (Table 2a); ⁹UNESCO Institute for Statistics (UIS) Database; ¹⁰IMF, Direction of Trade Statistics; ¹¹Population Reference Bureau, World Population Data Sheet; ¹²IMF, World Economic Outlook Database; ¹³UNAIDS, Report on the Global HIV/AIDS Epidemic; ¹⁴WHO, World Health Statistics; ¹⁵Demographic and Health Surveys, STATcompiler; ¹⁶WHO, Global Health Expenditure Database; ¹⁷UN Inter-agency Group for Child Mortality Estimation, Child Mortality Estimates; ¹⁸OECD/DAC, Creditor Reporting System (CRS++); ¹⁹CIA, World Factbook; World Bank, Country and Lending Groups.