COUNTRY PROFILE

PREPARED BY M/CIO ECONOMIC ANALYSIS AND DATA SERVICES (EADS)

MONTENEGRO

Subregion Income group South-Eastern Europe Upper middle income

PEOPLE					
Population (millions) ¹	0.63	(2015)	0.62	(2030)	
Urban ²	64%	(2015)	67%	(2030)	
Rural ²	36%	(2015)	33%	(2030)	
Population growth ¹	0.1%	(2015)	-0.2%	(2030)	
(annual)					
Human Development	49/188				
Index rank ³	Very hi	Very high human development			
Languages ¹⁹	5.3%, A	Serbian 42.9%, Montenegrin (official) 37%, Bosnian 5.3%, Albanian 5.3%, Serbo-Croat 2%, other 3.5%, unspecified 4% (2011 est.)			
Religion ¹⁹	atheist	Orthodox 72.1%, Muslim 19.1%, Catholic 3.4%, atheist 1.2%, other 1.5%, unspecified 2.6% (2011 est.)			
	,	Montenegrin 45%, Serbian 28.7%, Bosniak 8.7%, Albanian 4.9%, Muslim 3.3%, Roma 1%, Croat 1%,			
Ethnic composition ¹⁹					
	other 2	other 2.6%, unspecified 4.9% (2011 est.)			

Capital ¹⁹	Podgorica		
Government type ¹⁹	Parliamentary republic		
Head of State ¹⁹	President Filip VUJANOVIC (since 6 April 2008)		
Head of Govt ¹⁹	Prime Minister Milo DJUKANOVIC (since 4 December 2012)		
Legislature ¹⁹	Unicameral Assembly or Skupstina		
Females in Parliament ⁴	17%	(2015)	
Corruption Perceptions Index rank ⁵	61/167	(2015)	
Land area (sq km) ⁷	13,450	(The size of Connecticut)	

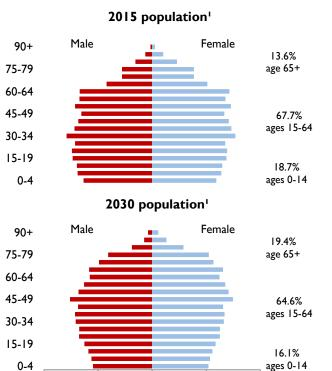
OFFICIAL DEVELOPMENT ASSISTANCE

From all donors	\$101.9	(2014)
(US\$ millions, net) ⁸		
as % of income ⁷	2.24%	(2014)
per capita ¹⁸	\$163.0	(2014)
From U.S. (US\$ millions) ⁸	\$3.7	(2014)



Prepared by M/CIO's Economic Analysis and Data Services (EADS) with data from the International Data and Economic Analysis website (https://idea.usaid.gov/). DISCLAIMER: The views expressed in this publication do not necessarily reflect the views of the United States Agency for International Development (USAID) or the United States Government.

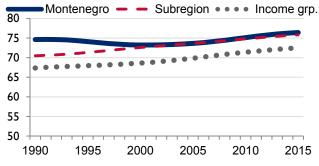
November 2016



Life expectancy at birth (years)¹

15,000

30,000



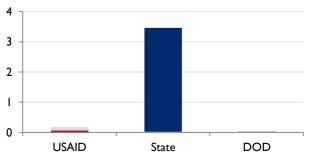
0

15,000

30,000

U.S. ODA by agency (US\$ millions, gross), 2014¹⁸

Other Multisector Economic & Social Infstr. Governance



MONTENEGRO

EDUCATION

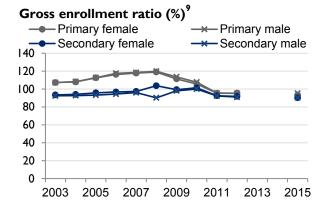
Completion rate, primary gross ⁷	92.6%	(2015)
Female completion rate ⁷	93.3%	(2015)
Male completion rate ⁷	91.9%	(2015)
Pupil-teacher ratio, primary ⁹	n/a	
Pupil-teacher ratio, secondary ⁹	n/a	
Public education expenditure (% of GDP) ⁹	n/a	
Youth literacy rate (ages 15-24) ⁷	99%	(2015)
Children out of school, primary ⁷	2,516	(2015)
Of which, female ⁷	52%	(2015)
Of which, male ⁷	48%	(2015)

S ECONOMY

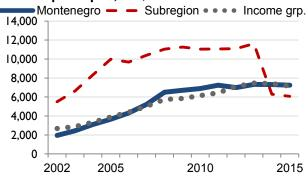
GDP (US\$ millions) ⁷	\$3,993	(2015)
GDP growth (annual %) ⁷	3.4%	(2015)
10-year average ⁷	3.1%	(2015)
Merchandise exports (US\$ millions) ¹⁰	\$643	(2015)
Merchandise imports (US\$ millions) ¹⁰	\$3,470	(2015)
Percent of population living under \$1.90/day ⁷	0.0%	(2014)
Share of income going to the poorest 20% ¹¹	9%	(2013)
OECD average ¹¹	8%	(2013)
Share of income going to the richest 20% ¹¹	37%	(2013)
OECD average ¹¹	42%	(2013)
Youth unemployment (ages 15-24) ⁷	39.5%	(2014)
Annual inflation ¹²	1.6%	(2015)

👗 HEALTH

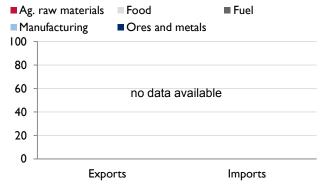
Prevalence of HIV (ages 15-49) ¹³	n/a	
Antiretroviral coverage (% of adults 15+	n/a	
meeting WHO guidelines) ⁷		
Prevalence of TB (per 100,000 population) ¹⁴	29	(2014)
Prevalence of stunting (% of children under 5) ¹⁵	n/a	
DPT3 immunization rate (children aged one) ¹⁵	n/a	
Fertility rate (children per woman) ¹⁵	n/a	
Modern contraceptive prevalence ¹⁵	n/a	
Births attended by skilled health worker ¹⁵	n/a	
Improved water source (% of population) ⁴	100%	(2015)
Public health expenditure (% of GDP) ¹⁶	4%	(2014)



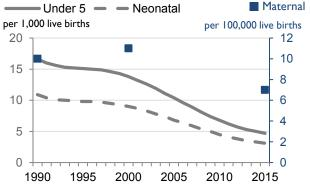
Income per capita, US\$⁷



Shares of merchandise trade (%)⁷



Child and maternal mortality^{17,14}



SOURCES: ¹UN, World Population Prospects; ²UN, World Urbanization Prospects; ³UNDP, Human Development Report; ⁴UN, Millennium Development Goals Indicators; ⁵Transparency International, Corruption Perceptions Index and Bribe Payers Index; ⁶Mo Ibrahim Foundation, Index of African Governance; ⁷World Bank, World Development Indicators; ⁸OECD/DAC, Destination of Official Development Assistance and Official Aid - Disbursements (Table 2a); ⁹UNESCO Institute for Statistics (UIS) Database; ¹⁰IMF, Direction of Trade Statistics; ¹¹Population Reference Bureau, World Population Data Sheet; ¹²IMF, World Economic Outlook Database; ¹³UNAIDS, Report on the Global HIV/AIDS Epidemic; ¹⁴WHO, World Health Statistics; ¹⁵Demographic and Health Surveys, STATcompiler; ¹⁶WHO, Global Health Expenditure Database; ¹⁷UN Inter-agency Group for Child Mortality Estimation, Child Mortality Estimates; ¹⁸OECD/DAC, Creditor Reporting System (CRS++); ¹⁹CIA, World Factbook; World Bank, Country and Lending Groups.

November 2016