COUNTRY PROFILE

PREPARED BY M/CIO ECONOMIC ANALYSIS AND DATA SERVICES (EADS)

MOZAMBIQUE

Subregion Income group		Southern Africa Low income			
¶¶¶ PEOPLE					
Population (millions) ¹	27.98	(2015)	41.44	(2030)	
Urban ²	32%	(2015)	38%	(2030)	
Rural ²	68%	(2015)	62%	(2030)	
Population growth ¹ (annual)	2.7%	(2015)	2.5%	(2030)	
Human Development Index rank ³		180/188 Low human development			
Languages ¹⁹	Xichang 5.1%, ot	Emakhuwa 25.3%, Portuguese (official) 10.7%, Xichangana 10.3%, Cisena 7.5%, Elomwe 7%, Echuwabo 5.1%, other Mozambican languages 30.1%, other 4% (1997 census)			
Religion ¹⁹	Christia Penteco	Roman Catholic 28.4%, Muslim 17.9%, Zionist Christian 15.5%, Protestant 12.2% (includes Pentecostal 10.9% and Anglican 1.3%), other 6.7%, none 18.7%, unspecified 0.7% (2007 est.)			
Ethnic composition ¹⁹		African 99.66% (Makhuwa, Tsonga, Lomwe, Sena, and others), Europeans 0.06%, Euro-Africans 0.2%, Indians 0.08%			

Capital ¹⁹	Maputo		
Government type ¹⁹	Presidential republic		
Head of State ¹⁹	President Filipe Jacinto NYUSI (since 15 January 2015)		
Head of Govt ¹⁹	Prime Minister Carlos Agostinho DO ROSARIO (since 17 January 2015)		
Legislature ¹⁹	Unicameral A Republica	ssembly of the Republic or Assembleia da	
Females in Parliament ⁴	40%	(2015)	
Corruption Perceptions Index rank ⁵	112/167	(2015)	
Ibrahim Index rank ⁶	21/54	(2015)	
Land area (sq km) ⁷	786,380	(2X the size of California)	

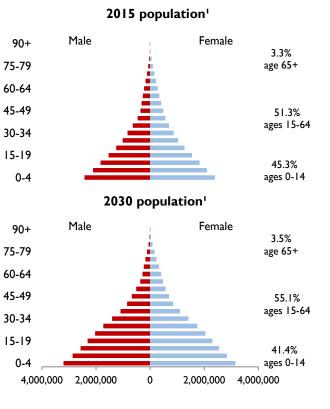
OFFICIAL DEVELOPMENT ASSISTANCE

•		
From all donors	\$2,103.4	(2014)
(US\$ millions, net) ⁸		
as % of income ⁷	12.52%	(2014)
per capita ¹⁸	\$77.3	(2014)
From U.S. (US\$ millions) ⁸	\$395.4	(2014)

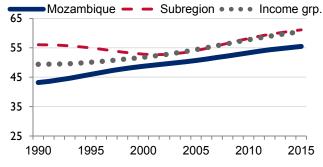


Prepared by M/CIO's Economic Analysis and Data Services (EADS) with data from the International Data and Economic Analysis website (https://idea.usaid.gov/). DISCLAIMER: The views expressed in this publication do not necessarily reflect the views of the United States Agency for International Development (USAID) or the United States Government.

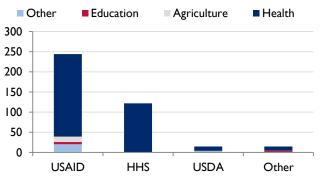
November 2016



Life expectancy at birth (years)



U.S. ODA by agency (US\$ millions, gross), 2014¹⁸



MOZAMBIQUE

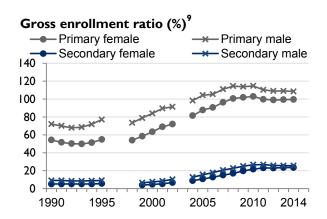
EDUCATION

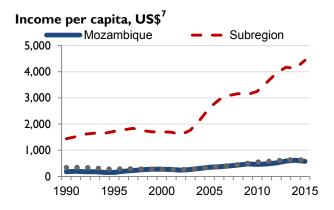
Completion rate, primary gross ⁷	47.6%	(2014)
Female completion rate ⁷	44.6%	(2014)
Male completion rate ⁷	50.5%	(2014)
Pupil-teacher ratio, primary ⁹	54	(2014)
Pupil-teacher ratio, secondary ⁹	31	(2013)
Public education expenditure (% of GDP) ⁹	6.5%	(2013)
Youth literacy rate (ages 15-24) ⁷	77%	(2015)
Children out of school, primary ⁷	677,573	(2014)
Of which, female ⁷	58%	(2014)
Of which, male ⁷	42%	(2014)

GDP (US\$ millions) ⁷	\$14,689	(2015)
GDP growth (annual %) ⁷	6.3%	(2015)
10-year average	7.2%	(2015)
Merchandise exports (US\$ millions) ¹⁰	\$4,049	(2015)
Merchandise imports (US\$ millions) ¹⁰	\$11,246	(2015)
Percent of population living under \$1.90/day ⁷	68.7%	(2008)
Share of income going to the poorest 20% ¹¹	5%	(2013)
OECD average ¹¹	8%	(2013)
Share of income going to the richest 20% ¹¹	51%	(2013)
OECD average ¹¹	42%	(2013)
Youth unemployment (ages 15-24) ⁷	40.7%	(2014)
Annual inflation ¹²	2.4%	(2015)

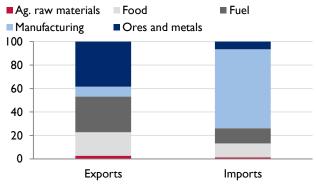
HEALTH

10.5%	(2015)
53%	(2015)
554	(2014)
60	(2013)
43%	(2011)
76%	(2011)
5.9	(2011)
12%	(2011)
54%	(2011)
51%	(2015)
4%	(2014)
	53% 554 60 43% 76% 5.9 12% 54% 51%

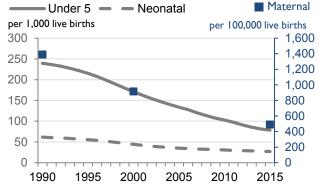




Shares of merchandise trade (%), 2015⁷



Child and maternal mortality^{17,14}



SOURCES: ¹UN, World Population Prospects; ²UN, World Urbanization Prospects; ³UNDP, Human Development Report; ⁴UN, Millennium Development Goals Indicators; ⁵Transparency International, Corruption Perceptions Index and Bribe Payers Index; ⁶Mo Ibrahim Foundation, Index of African Governance; ⁷World Bank, World Development Indicators; ⁸OECD/DAC, Destination of Official Development Assistance and Official Aid - Disbursements (Table 2a); ⁹UNESCO Institute for Statistics (UIS) Database; ¹⁰IMF, Direction of Trade Statistics; ¹¹Population Reference Bureau, World Population Data Sheet; ¹²IMF, World Economic Outlook Database; ¹³UNAIDS, Report on the Global HIV/AIDS Epidemic; ¹⁴WHO, World Health Statistics; ¹⁵Demographic and Health Surveys, STATcompiler; ¹⁶WHO, Global Health Expenditure Database; ¹⁷UN Inter-agency Group for Child Mortality Estimation, Child Mortality Estimates; ¹⁸OECD/DAC, Creditor Reporting System (CRS++); ¹⁹CIA, World Factbook; World Bank, Country and Lending Groups.

November 2016