# **COUNTRY PROFILE**

PREPARED BY M/CIO ECONOMIC ANALYSIS AND DATA SERVICES (EADS)

# **NAMIBIA**

November 2016

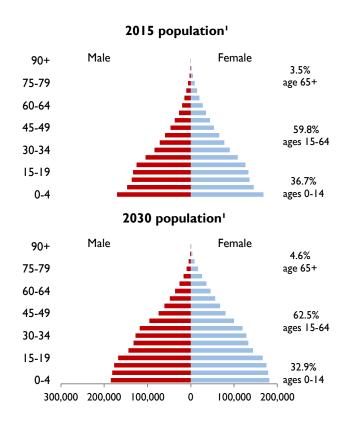
Subregion Income group	Southern Africa Upper middle income			
<b>ੵ</b>				
Population (millions) <sup>1</sup>	2.46	(2015)	3.27	(2030)
Urban²	47%	(2015)	59%	(2030)
Rural <sup>2</sup>	53%	(2015)	41%	(2030)
Population growth <sup>1</sup> (annual)	2.3%	(2015)	1.6%	(2030)
Human Development Index rank <sup>3</sup>	126/188 Mediun	8 n human dev	elopment	
Languages <sup>19</sup>	Oshiwambo languages 48.9%, Nama/Damara 11.3%, Afrikaans 10.4% (common language of most of the population and about 60% of the white population), Otjiherero languages 8.6%, Kavango languages 8.5%, Caprivi languages 4.8%, English (official) 3.4%, other African languages 2.3%, other 1.7%			
Religion <sup>19</sup>	Christian 80% to 90% (at least 50% Lutheran), indigenous beliefs 10% to 20%			
Ethnic composition <sup>19</sup>	Black 87.5%, white 6%, mixed 6.5%			

# **IIII** GOVERNMENT

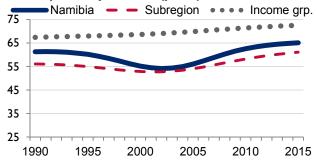
Capital <sup>19</sup>	Windhoek		
Government type <sup>19</sup>	Presidential republic		
Head of State/Govt <sup>19</sup>	President Hage GEINGOB (since 21 March 2015)		
Legislature <sup>19</sup>	Bicameral Parliament consists of the National Assembly and the National Council, which primarily reviews legislation passed and referred by the National Assembly		
Females in Parliament <sup>4</sup>	41%	(2015)	
Corruption Perceptions Index rank <sup>5</sup>	45/167	(2015)	
Ibrahim Index rank <sup>6</sup>	5/54	(2015)	
Land area (sq km) <sup>7</sup>	823,290	(2X the size of California)	

## OFFICIAL DEVELOPMENT ASSISTANCE

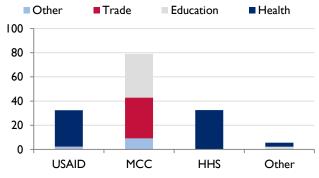
\$226.6	(2014)
1.66%	(2014)
\$94.3	(2014)
\$149.4	(2014)
	1.66%



#### Life expectancy at birth (years)



### U.S. ODA by agency (US\$ millions, gross), 2014<sup>18</sup>





November 2016





Completion rate, primary gross <sup>7</sup>	86.5%	(2013)
Female completion rate <sup>7</sup>	89.2%	(2013)
Male completion rate <sup>7</sup>	83.8%	(2013)
Pupil-teacher ratio, primary <sup>9</sup>	30	(2010)
Pupil-teacher ratio, secondary <sup>9</sup>	25	(2007)
Public education expenditure (% of GDP) <sup>9</sup>	7.6%	(2010)
Youth literacy rate (ages 15-24) <sup>7</sup>	95%	(2015)
Children out of school, primary <sup>7</sup>	35,662	(2013)
Of which, female <sup>7</sup>	42%	(2013)
Of which, male <sup>7</sup>	58%	(2013)

# Š

### **ECONOMY**

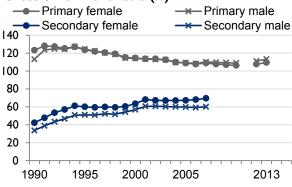
\$11,546	(2015)
5.7%	(2015)
5.0%	(2015)
n/a	
n/a	
22.6%	(2009)
3%	(2013)
8%	(2013)
69%	(2013)
42%	(2013)
38.7%	(2014)
3.4%	(2015)
	5.7% 5.0% n/a n/a 22.6% 3% 8% 69% 42% 38.7%



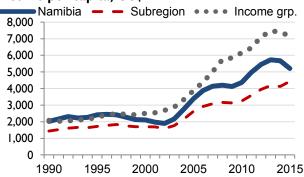
#### **HEALTH**

Prevalence of HIV (ages 15-49) <sup>13</sup>	13.3%	(2015)
Antiretroviral coverage (% of adults 15+	69%	(2015)
meeting WHO guidelines) <sup>7</sup>		
Prevalence of TB (per 100,000 population) <sup>14</sup>	627	(2014)
Deaths from malaria (per 100,000 population) <sup>14</sup>	2	(2013)
Prevalence of stunting (% of children under 5) <sup>15</sup>	24%	(2013)
DPT3 immunization rate (children aged one) <sup>15</sup>	84%	(2013)
Fertility rate (children per woman) <sup>15</sup>	3.6	(2013)
Modern contraceptive prevalence <sup>15</sup>	50%	(2013)
Births attended by skilled health worker <sup>15</sup>	88%	(2013)
Improved water source (% of population) <sup>4</sup>	91%	(2015)
Public health expenditure (% of GDP) <sup>16</sup>	5%	(2014)

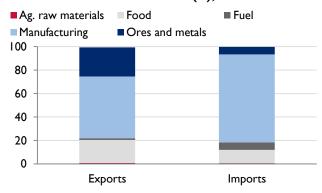




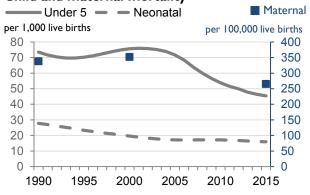
### Income per capita, US\$<sup>7</sup>



### Shares of merchandise trade (%), 2014<sup>7</sup>



## Child and maternal mortality 17,14



SOURCES: <sup>1</sup>UN, World Population Prospects; <sup>2</sup>UN, World Urbanization Prospects; <sup>3</sup>UNDP, Human Development Report; <sup>4</sup>UN, Millennium Development Goals Indicators; <sup>5</sup>Transparency International, Corruption Perceptions Index and Bribe Payers Index; <sup>6</sup>Mo Ibrahim Foundation, Index of African Governance; <sup>7</sup>World Bank, World Development Indicators; <sup>8</sup>OECD/DAC, Destination of Official Development Assistance and Official Aid - Disbursements (Table 2a); <sup>9</sup>UNESCO Institute for Statistics (UIS) Database; <sup>10</sup>IMF, Direction of Trade Statistics; <sup>11</sup>Population Reference Bureau, World Population Data Sheet; <sup>12</sup>IMF, World Economic Outlook Database; <sup>13</sup>UNAIDS, Report on the Global HIV/AIDS Epidemic; <sup>14</sup>WHO, World Health Statistics; <sup>15</sup>Demographic and Health Surveys, STATcompiler; <sup>16</sup>WHO, Global Health Expenditure Database; <sup>17</sup>UN Inter-agency Group for Child Mortality Estimation, Child Mortality Estimates; <sup>18</sup>OECD/DAC, Creditor Reporting System (CRS++); <sup>19</sup>CIA, World Factbook; World Bank, Country and Lending Groups.