COUNTRY PROFILE

PREPARED BY M/CIO ECONOMIC ANALYSIS AND DATA SERVICES (EADS)

SYRIA

Subregion Income group Middle East

Lower middle income

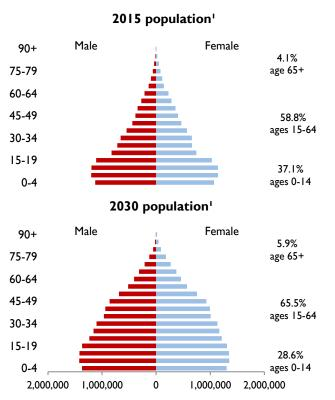
ÎÎÎ PEOPLE				
Population (millions) ¹	18.50	(2015)	28.65	(2030)
Urban ²	58%	(2015)	64%	(2030)
Rural ²	42%	(2015)	36%	(2030)
Population growth ¹ (annual)	-0.6%	(2015)	1.6%	(2030)
Human Development Index rank ³	134/188 Medium	human dev	elopment	
Languages ¹⁹		Arabic (official), Kurdish, Armenian, Aramaic, Circassian, French, English		
Religion ¹⁹	Ismaili, a Orthod	Muslim 87% (official; includes Sunni 74% and Alawi, Ismaili, and Shia 13%), Christian 10% (includes Orthodox, Uniate, and Nestorian), Druze 3%, Jewish (few remaining in Damascus and Aleppo)		
Ethnic composition ¹⁹	Arab 90	Arab 90.3%, Kurds, Armenians, and other 9.7%		

Capital ¹⁹	Damascus		
Government type ¹⁹	Presidential republic		
Head of State ¹⁹	President Bashar al-ASAD (since 17 July 2000)		
Head of Govt ¹⁹	Prime Minister Imad Muhammad Dib KHAMIS (since 22 June 2016)		
Legislature ¹⁹	Unicameral People's Assembly or Majlis al-Shaab		
Females in Parliament ⁴	12%	(2015)	
Corruption Perceptions Index rank ⁵	154/167	(2015)	
Land area (sq km) ⁷	183,630	(The size of North Dakota)	

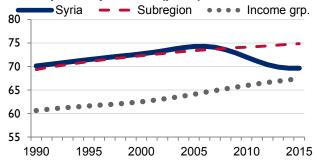
OFFICIAL DEVELOPMENT ASSISTANCE

From all donors (US\$ millions, net) ⁸	\$4,198.0	(2014)
as % of income ⁷	n/a	
per capita ¹⁸	n/a	
From U.S. (US\$ millions) ⁸	\$644.3	(2014)

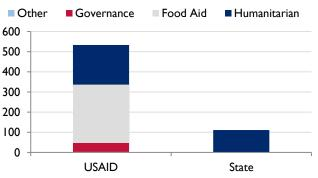
November 2016



Life expectancy at birth (years)



U.S. ODA by agency (US\$ millions, gross), 2014¹⁸





Prepared by M/CIO's Economic Analysis and Data Services (EADS) with data from the International Data and Economic Analysis website (https://idea.usaid.gov/). DISCLAIMER: The views expressed in this publication do not necessarily reflect the views of the United States Agency for International Development (USAID) or the United States Government.

SYRIA

EDUCATION

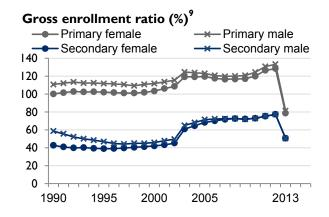
Completion rate, primary gross ⁷	68.9%	(2013)
Female completion rate ⁷	68.6%	(2013)
Male completion rate ⁷	69.3%	(2013)
Pupil-teacher ratio, primary ⁹	25	(2002)
Pupil-teacher ratio, secondary ⁹	18	(2002)
Public education expenditure (% of GDP) ⁹	4.9%	(2007)
Youth literacy rate (ages 15-24) ⁷	96%	(2015)
Children out of school, primary ⁷	562,763	(2013)
Of which, female ⁷	50%	(2013)
Of which, male ⁷	50%	(2013)

GDP (US\$ millions) ⁷	\$40,405	(2007)
GDP growth (annual %) ⁷	5.7%	(2007)
10-year average ⁷	n/a	
Merchandise exports (US\$ millions) ¹⁰	\$12,534	(2015)
Merchandise imports (US\$ millions) ¹⁰	\$18,633	(2015)
Percent of population living under \$1.90/day ⁷	n/a	
Share of income going to the poorest 20% ¹¹	8%	(2013)
OECD average ¹¹	8%	(2013)
Share of income going to the richest 20% ¹¹	44%	(2013)
OECD average ¹¹	42%	(2013)
Youth unemployment (ages 15-24) ⁷	30.1%	(2014)
Annual inflation ¹²	4.4%	(2010)

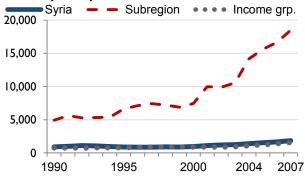
HEALTH

Prevalence of HIV (ages 15-49) ¹³	n/a	
Antiretroviral coverage (% of adults 15+	n/a	
meeting WHO guidelines) ⁷		
Prevalence of TB (per 100,000 population) ¹⁴	19	(2014)
Prevalence of stunting (% of children under 5) ¹⁵	n/a	
DPT3 immunization rate (children aged one) ¹⁵	n/a	
Fertility rate (children per woman) ¹⁵	n/a	
Modern contraceptive prevalence ¹⁵	n/a	
Births attended by skilled health worker ¹⁵	n/a	
Improved water source (% of population) ⁴	90%	(2015)
Public health expenditure (% of GDP) ¹⁶	2%	(2014)

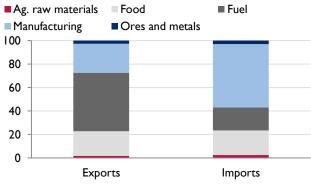




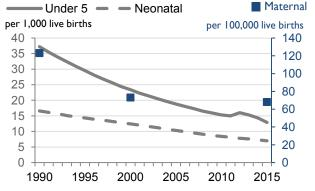
Income per capita, US\$⁷



Shares of merchandise trade (%), 2010⁷



Child and maternal mortality^{17,14}



SOURCES: ¹UN, World Population Prospects; ²UN, World Urbanization Prospects; ³UNDP, Human Development Report; ⁴UN, Millennium Development Goals Indicators; ⁵Transparency International, Corruption Perceptions Index and Bribe Payers Index; ⁶Mo Ibrahim Foundation, Index of African Governance; ⁷World Bank, World Development Indicators; ⁸OECD/DAC, Destination of Official Development Assistance and Official Aid - Disbursements (Table 2a); ⁹UNESCO Institute for Statistics (UIS) Database; ¹⁰IMF, Direction of Trade Statistics; ¹¹Population Reference Bureau, World Population Data Sheet; ¹²IMF, World Economic Outlook Database; ¹³UNAIDS, Report on the Global HIV/AIDS Epidemic; ¹⁴WHO, World Health Statistics; ¹⁵Demographic and Health Surveys, STATcompiler; ¹⁶WHO, Global Health Expenditure Database; ¹⁷UN Inter-agency Group for Child Mortality Estimation, Child Mortality Estimates; ¹⁸OECD/DAC, Creditor Reporting System (CRS++); ¹⁹CIA, World Factbook; World Bank, Country and Lending Groups.