COUNTRY PROFILE

PREPARED BY M/CIO ECONOMIC ANALYSIS AND DATA SERVICES (EADS)

THAILAND

November 2016

Subregion Income group	East Asia Upper middle income			
¶ ¶ ¶ PEOPLE				
Population (millions) ¹	67.96	(2015)	68.25	(2030)
Urban ²	50%	(2015)	64%	(2030)
Rural ²	50%	(2015)	36%	(2030)
Population growth (annual)	0.3%	(2015)	-0.2%	(2030)
Human Development Index rank ³	93/188 High hur	man develop	oment	
Languages ¹⁹	Thai (official) 90.7%, Burmese 1.3%, other 8%			
Religion ¹⁹	Buddhist (official) 93.6%, Muslim 4.9%, Christian 1.2%, other 0.2%, none 0.1% (2010 est.)			
Ethnic composition ¹⁹	Thai 95.9%, Burmese 2%, other 1.3%, unspecified 0.9% (2010 est.)			

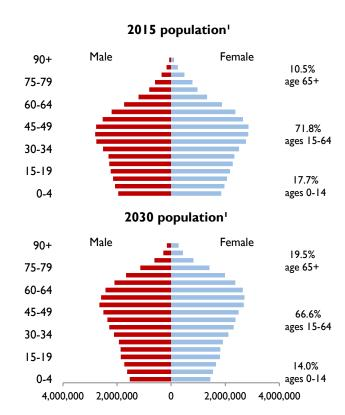
GOVERNMENT

Capital ¹⁹	Bangkok		
Government type ¹⁹	Constitutional monarchy		
Head of State ¹⁹	Privy Council President PREM Tinsulanonda serves as Regent (since 13 October 2016)		
Legislature ¹⁹	In transition; following the May 2014 military coup, a National Legislative Assembly or Sapha Nitibanyat of no more than 220 members replaced the bicameral National Assembly; elections for a permanent legislative body are currently unscheduled and may not occur until mid-2017		
Females in Parliament⁴	6%	(2015)	
Corruption Perceptions Index rank ⁵	76/167	(2015)	
Land area (sq km) ⁷	510,890	(2X the size of Nevada)	

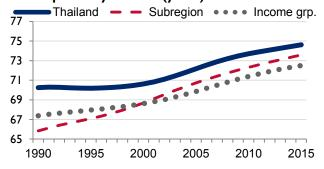


OFFICIAL DEVELOPMENT ASSISTANCE

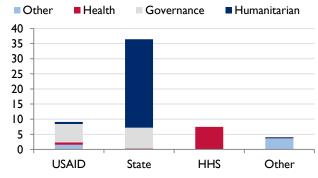
From all donors	\$-5.3	(2014)
(US\$ millions, net) ⁸		
as % of income ⁷	\$351.2	(2014)
per capita ¹⁸	0.09%	(2014)
From U.S. (US\$ millions) ⁸	\$5.2	(2014)



Life expectancy at birth (years)



U.S. ODA by agency (US\$ millions, gross), 2014¹⁸





Prepared by M/CIO's Economic Analysis and Data Services (EADS) with data from the International Data and Economic Analysis website (https://idea.usaid.gov/). DISCLAIMER: The views expressed in this publication do not necessarily reflect the views of the United States Agency for International Development (USAID) or the United States Government.

November 2016





Completion rate, primary gross ⁷	93.6%	(2014)
Female completion rate ⁷	92.9%	(2014)
Male completion rate ⁷	94.2%	(2014)
Pupil-teacher ratio, primary ⁹	15	(2014)
Pupil-teacher ratio, secondary ⁹	20	(2011)
Public education expenditure (% of GDP) ⁹	4.1%	(2013)
Youth literacy rate (ages 15-24) ⁷	99%	(2015)
Children out of school, primary ⁷	380,231	(2014)
Of which, female ⁷	52%	(2014)
Of which, male ⁷	48%	(2014)



ECONOMY

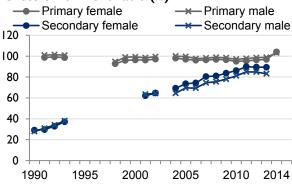
GDP (US\$ millions) ⁷	\$395,282	(2015)
GDP growth (annual %) ⁷	2.8%	(2015)
10-year average ⁷	3.3%	(2015)
Merchandise exports (US\$ millions) ¹⁰	\$211,054	(2015)
Merchandise imports (US\$ millions) ¹⁰	\$201,977	(2015)
Percent of population living under \$1.90/day ⁷	0.0%	(2013)
Share of income going to the poorest 20%11	7%	(2013)
OECD average ¹¹	8%	(2013)
Share of income going to the richest 20%11	47%	(2013)
OECD average ¹¹	42%	(2013)
Youth unemployment (ages 15-24) ⁷	3.9%	(2014)
Annual inflation ¹²	-0.9%	(2015)



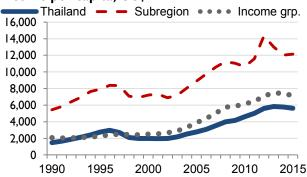
HEALTH

Prevalence of HIV (ages 15-49) ¹³	1.1%	(2015)
Antiretroviral coverage (% of adults 15+	65%	(2015)
meeting WHO guidelines) ⁷		
Prevalence of TB (per 100,000 population) ¹⁴	236	(2014)
Deaths from malaria (per 100,000 population) ¹⁴	0	(2013)
Prevalence of stunting (% of children under 5) ¹⁵	n/a	
DPT3 immunization rate (children aged one) ¹⁵	n/a	
Fertility rate (children per woman) ¹⁵	n/a	
Modern contraceptive prevalence ¹⁵	n/a	
Births attended by skilled health worker ¹⁵	n/a	
Improved water source (% of population) ⁴	98%	(2015)
Public health expenditure (% of GDP) ¹⁶	6%	(2014)

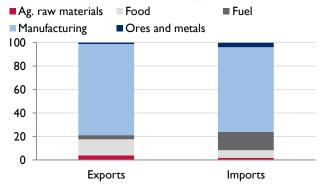
Gross enrollment ratio (%)9



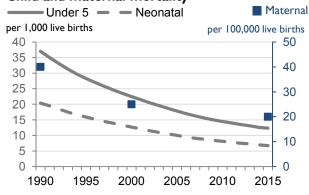
Income per capita, US\$⁷



Shares of merchandise trade (%), 2015 ⁷



Child and maternal mortality 17,14



SOURCES: ¹UN, World Population Prospects; ²UN, World Urbanization Prospects; ³UNDP, Human Development Report; ⁴UN, Millennium Development Goals Indicators; ⁵Transparency International, Corruption Perceptions Index and Bribe Payers Index; ⁶Mo Ibrahim Foundation, Index of African Governance; ⁷World Bank, World Development Indicators; ⁸OECD/DAC, Destination of Official Development Assistance and Official Aid - Disbursements (Table 2a); ⁹UNESCO Institute for Statistics (UIS) Database; ¹⁰IMF, Direction of Trade Statistics; ¹¹Population Reference Bureau, World Population Data Sheet; ¹²IMF, World Economic Outlook Database; ¹³UNAIDS, Report on the Global HIV/AIDS Epidemic; ¹⁴WHO, World Health Statistics; ¹⁵Demographic and Health Surveys, STATcompiler; ¹⁶WHO, Global Health Expenditure Database; ¹⁷UN Inter-agency Group for Child Mortality Estimation, Child Mortality Estimates; ¹⁸OECD/DAC, Creditor Reporting System (CRS++); ¹⁹CIA, World Factbook; World Bank, Country and Lending Groups.