COUNTRY PROFILE

PREPARED BY M/CIO ECONOMIC ANALYSIS AND DATA SERVICES (EADS)

TONGA

November 2016

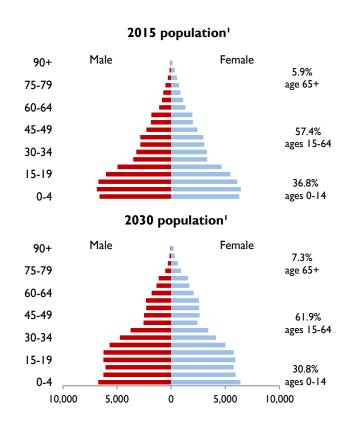
Subregion Income group	Oceania Lower middle income			
∰∰ PEOPLE				
Population (millions)	0.11	(2015)	0.12	(2030)
Urban²	24%	(2015)	26%	(2030)
Rural ²	76%	(2015)	74%	(2030)
Population growth ¹ (annual)	0.6%	(2015)	0.9%	(2030)
Human Development	100/188 High human development			
Index rank ³				
Languages ¹⁹	English and Tongan 87%, Tongan (official) 10.7%, English (official) 1.2%, other 1.1%, unspecified 0.03% (2006 est.)			
Religion ¹⁹	Protestant 64.9% (includes Free Wesleyan Church 37.3%, Free Church of Tonga 11.4%, Church of Tonga 7.2%, Tokaikolo Christian Church 2.6%, Assembly of God 2.3%, Seventh Day Adventist 2.2%, Constitutional Church of Tonga 0.9%, Anglican 0.8% and Full Gospel Church 0.2%), Mormon 16.8%, Roman Catholic 15.6%, other 1.1%, none 0.03%, unspecified 1.7% (2006 est.) Tongan 96.6%, part-Tongan 1.7%, other 1.7%,			
Ethnic composition ¹⁹		fied 0.03% (2	•	7 /0, OUIEI 1.7 /0,

GOVERNMENT

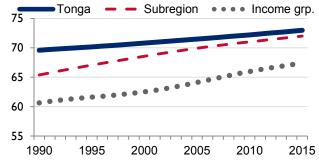
Capital ¹⁹	Nuku'alofa 25,000		
Government type ¹⁹	Constitutional monarchy		
Head of State ¹⁹	King TUPOU VI (since 18 March 2012)		
Head of Govt ¹⁹	Prime Minister 'Akilisi POHIVA (since 30 December 2014)		
Legislature ¹⁹	Unicameral Legislative Assembly or Fale Ale	a	
Females in Parliament ⁴	0% (2015)		
Corruption Perceptions Index rank ⁵	n/a		
Land area (sq km) ⁷	720 (1/4 the size of Rhode Isl)		

OFFICIAL DEVELOPMENT ASSISTANCE

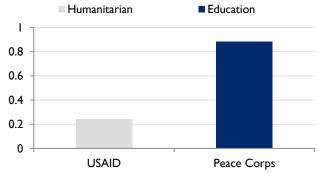
From all donors	\$79.9	(2014)
(US\$ millions, net) ⁸		
as % of income ⁷	17.78%	(2014)
per capita ¹⁸	\$756.7	(2014)
From U.S. (US\$ millions) ⁸	\$1.1	(2014)



Life expectancy at birth (years)



U.S. ODA by agency (US\$ millions, gross), 2014¹⁸





Prepared by M/CIO's Economic Analysis and Data Services (EADS) with data from the International Data and Economic Analysis website (https://idea.usaid.gov/). DISCLAIMER: The views expressed in this publication do not necessarily reflect the views of the United States Agency for International Development (USAID) or the United States Government.





Completion rate, primary gross ⁷	110.9%	(2013)
Female completion rate ⁷	106.4%	(2013)
Male completion rate ⁷	115.1%	(2013)
Pupil-teacher ratio, primary ⁹	22	(2014)
Pupil-teacher ratio, secondary ⁹	11	(2014)
Public education expenditure (% of GDP) ⁹	3.6%	(2004)
Youth literacy rate (ages 15-24) ⁷	99%	(2015)
Children out of school, primary ⁷	220	(2014)
Of which, female ⁷	47%	(2014)
Of which, male ⁷	53%	(2014)

Ď

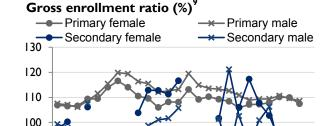
ECONOMY

GDP (US\$ millions) ⁷	\$434	(2014)
GDP growth (annual %) ⁷	2.1%	(2014)
10-year average ⁷	0.5%	(2014)
Merchandise exports (US\$ millions) ¹⁰	\$15	(2015)
Merchandise imports (US\$ millions) ¹⁰	\$236	(2015)
Percent of population living under \$1.90/day ⁷	1.1%	(2009)
Share of income going to the poorest 20%11	n/a	
Share of income going to the richest 20%11	n/a	
Youth unemployment (ages 15-24) ⁷	n/a	
Annual inflation ¹²	-0.1%	(2015)

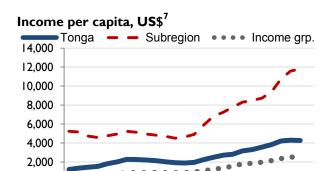


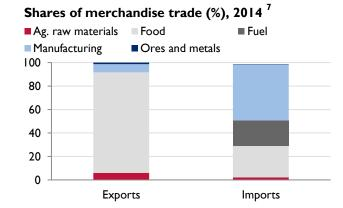
HEALTH

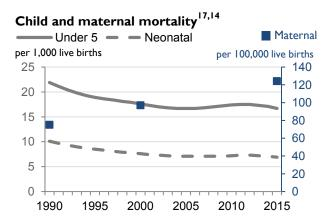
n/a	
n/a	
21	(2014)
n/a	
100%	(2015)
4%	(2014)
	n/a 21 n/a n/a n/a n/a n/a n/a 100%



2010 2014







SOURCES: ¹UN, World Population Prospects; ²UN, World Urbanization Prospects; ³UNDP, Human Development Report; ⁴UN, Millennium Development Goals Indicators; ⁵Transparency International, Corruption Perceptions Index and Bribe Payers Index; ⁶Mo Ibrahim Foundation, Index of African Governance; ⁷World Bank, World Development Indicators; ⁸OECD/DAC, Destination of Official Development Assistance and Official Aid - Disbursements (Table 2a); ⁹UNESCO Institute for Statistics (UIS) Database; ¹⁰IMF, Direction of Trade Statistics; ¹¹Population Reference Bureau, World Population Data Sheet; ¹²IMF, World Economic Outlook Database; ¹³UNAIDS, Report on the Global HIV/AIDS Epidemic; ¹⁴WHO, World Health Statistics; ¹⁵Demographic and Health Surveys, STATcompiler; ¹⁶WHO, Global Health Expenditure Database; ¹⁷UN Inter-agency Group for Child Mortality Estimation, Child Mortality Estimates; ¹⁸OECD/DAC, Creditor Reporting System (CRS++); ¹⁹CIA, World Factbook; World Bank, Country and Lending Groups.