COUNTRY PROFILE

PREPARED BY M/CIO ECONOMIC ANALYSIS AND DATA SERVICES (EADS)

UKRAINE

November 2016

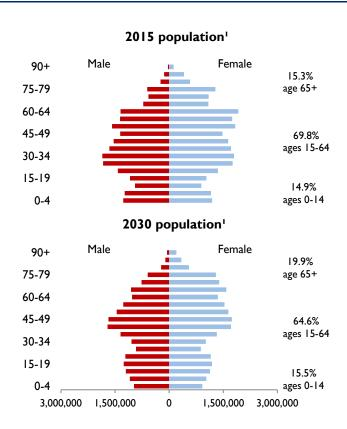
Subregion Income group	Eurasia Lower middle income			
¶¶¶ PEOPLE				
Population (millions) ¹	44.82	(2015)	40.89	(2030)
Urban ²	70%	(2015)	73%	(2030)
Rural ²	30%	(2015)	27%	(2030)
Population growth ¹ (annual)	-0.4%	(2015)	-0.8%	(2030)
Human Development	81/188			
Index rank ³	High human development			
Languages 19	Ukrainian (official) 67.5%, Russian (regional language) 29.6%, other 2.9% (2001 est.)			
Religion ¹⁹	Orthodox (includes Ukrainian Autocephalous Orthodox (UAOC), Ukrainian Orthodox - Kyiv Patriarchate (UOC-KP), Ukrainian Orthodox - Moscow Patriarchate (UOC-MP), Ukrainian Greek Catholic, Roman Catholic, Protestant, Muslim, Jewish			
Ethnic composition ¹⁹	Ukrainian 77.8%, Russian 17.3%, Belarusian 0.6%, Moldovan 0.5%, Crimean Tatar 0.5%, Bulgarian 0.4%, Hungarian 0.3%, Romanian 0.3%, Polish 0.3%, Jewish 0.2%, other 1.8% (2001 est.)			

IIII GOVERNMENT

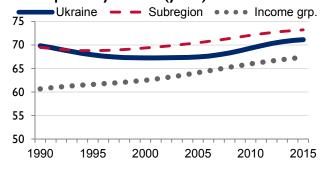
			
Capital ¹⁹	Kyiv		
Government type ¹⁹	Semi-presidential republic		
Head of State ¹⁹	President Petro POROSHENKO (since 7 June 2014)		
Head of Govt ¹⁹	Prime Minister Volodymyr HROISMAN (since 14 April 2016)		
Legislature ¹⁹	Unicameral Supreme Council or Verkhovna Rada		
Females in Parliament ⁴	12%	(2015)	
Corruption Perceptions	130/167	(2015)	
Index rank⁵			
Land area (sq km) ⁷	579,320	(2X the size of Nevada)	

OFFICIAL DEVELOPMENT ASSISTANCE

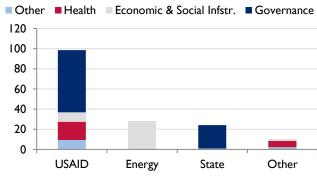
From all donors	\$1,403.7	(2014)
(US\$ millions, net) ⁸		
as % of income ⁷	0.92%	(2014)
per capita ¹⁸	\$31.2	(2014)
From U.S. (US\$ millions) ⁸	\$159.0	(2014)



Life expectancy at birth (years)



U.S. ODA by agency (US\$ millions, gross), 2014¹⁸





November 2016

UKRAINE



EDUCATION

Completion rate, primary gross ⁷	110.4%	(2014)
Female completion rate ⁷	111.6%	(2014)
Male completion rate ⁷	109.4%	(2014)
Pupil-teacher ratio, primary ⁹	17	(2014)
Pupil-teacher ratio, secondary ⁹	12	(2014)
Public education expenditure (% of GDP) ⁹	6.7%	(2013)
Youth literacy rate (ages 15-24) ⁷	100%	(2015)
Children out of school, primary ⁷	56,464	(2014)
Of which, female ⁷	34%	(2014)
Of which, male ⁷	66%	(2014)



ECONOMY

<u> </u>		
GDP (US\$ millions) ⁷	\$90,615	(2015)
GDP growth (annual %) ⁷	-9.9%	(2015)
10-year average ⁷	-0.7%	(2015)
Merchandise exports (US\$ millions) ¹⁰	\$38,673	(2015)
Merchandise imports (US\$ millions) ¹⁰	\$38,131	(2015)
Percent of population living under \$1.90/day ⁷	0.0%	(2014)
Share of income going to the poorest 20%11	10%	(2013)
OECD average ¹¹	8%	(2013)
Share of income going to the richest 20%11	36%	(2013)
OECD average ¹¹	42%	(2013)
Youth unemployment (ages 15-24) ⁷	16.9%	(2014)
Annual inflation ¹²	48.7%	(2015)



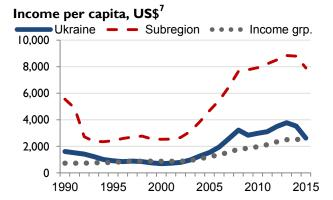
HEALTH

Prevalence of HIV (ages 15-49) ¹³	0.9%	(2015)
Antiretroviral coverage (% of adults 15+	28%	(2015)
meeting WHO guidelines) ⁷		. ,
Prevalence of TB (per 100,000 population) ¹⁴	114	(2014)
Prevalence of stunting (% of children under 5) ¹⁵	n/a	
DPT3 immunization rate (children aged one) ¹⁵	n/a	
Fertility rate (children per woman) ¹⁵	1.2	(2007)
Modern contraceptive prevalence ¹⁵	38%	(2007)
Births attended by skilled health worker ¹⁵	99%	(2007)
Improved water source (% of population) ⁴	96%	(2015)
Public health expenditure (% of GDP) ¹⁶	4%	(2014)

Gross enrollment ratio (%) Primary female Secondary female Secondary male Secondary male 120 100 80 60 40 20

2000

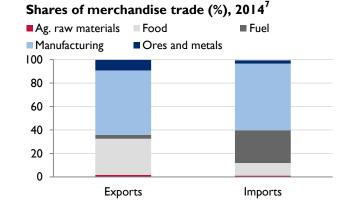
0 +--

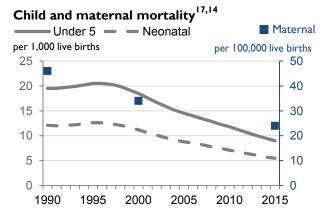


2005

2010

2014





SOURCES: ¹UN, World Population Prospects; ²UN, World Urbanization Prospects; ³UNDP, Human Development Report; ⁴UN, Millennium Development Goals Indicators; ⁵Transparency International, Corruption Perceptions Index and Bribe Payers Index; ⁶Mo Ibrahim Foundation, Index of African Governance; ⁷World Bank, World Development Indicators; ⁸OECD/DAC, Destination of Official Development Assistance and Official Aid - Disbursements (Table 2a); ⁹UNESCO Institute for Statistics (UIS) Database; ¹⁰IMF, Direction of Trade Statistics; ¹¹Population Reference Bureau, World Population Data Sheet; ¹²IMF, World Economic Outlook Database; ¹³UNAIDS, Report on the Global HIV/AIDS Epidemic; ¹⁴WHO, World Health Statistics; ¹⁵Demographic and Health Surveys, STATcompiler; ¹⁶WHO, Global Health Expenditure Database; ¹⁷UN Inter-agency Group for Child Mortality Estimation, Child Mortality Estimates; ¹⁸OECD/DAC, Creditor Reporting System (CRS++); ¹⁹CIA, World Factbook; World Bank, Country and Lending Groups.