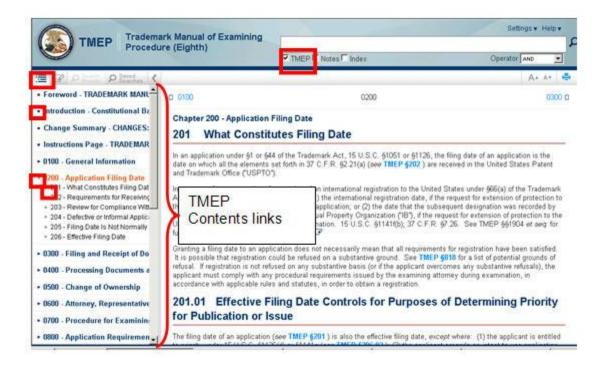
## MarkLogic - Browsing the Table of Contents

## **Browsing:**

Ensure that the TMEP box is checked and the TMEP Contents tab has been selected as the active tab on the left pane.

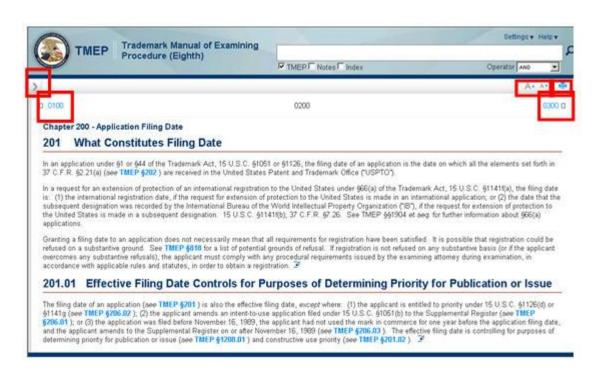
Click a specific chapter/subsection.

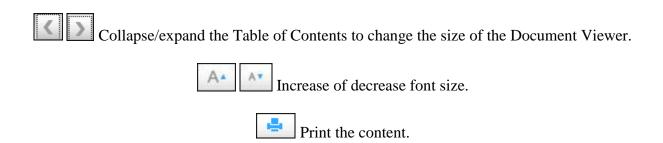
Click the triangle bullet to expand the list of corresponding subsections.



	TOC Legend
•	A square bullet denotes the lowest section.
•	A side triangle bullet denotes a further subdivision.
•	A down triangle bullet lists the subdivisions.

## **Document Viewer:**





□ 0100 □ 300 □ Access preceding and subsequent sections and/or chapters.