# 1999 Juvenile Program Findings

# Birmingham, Alabama



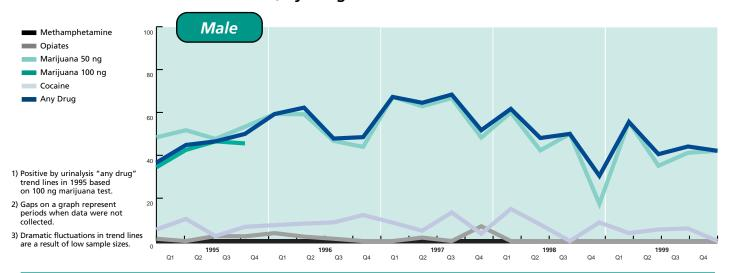
CATCHMENT A JEFFFERSON		Age	of Booked	Arrestees	s (%)	Race	of Booked	d Arrestees	(%)
	Sample Size	9-12	13-14	15-16	17-18	Black	White	Hispanic	Other
Males	117	1.7	18.8	47.0	32.5	80.0	20.0	0.0	0.0

#### Percent Positive for Drugs, by Sex, Age, and Race

MALE		Perce	ent Positive		Perd	cent Pos	itive by	Age	Perc	ent Posi	itive by F	Race	Percent Po	ositive by	School Status
	0 2	I I 20 40	<b>I</b> 60	80 100	9-12	13-14	15-16	17-18	Black	White	Hispanic	Other	Graduated	In School	Not In School
ANY DRUG				45.3	0.0	18.2	49.1	57.9	45.7	47.8	-	-	100.0	35.4	66.7
COCAINE				4.3	0.0	0.0	7.3	2.6	3.3	8.7	-	-	0.0	2.4	9.1
MARIJUANA				42.7	0.0	18.2	45.5	55.3	43.5	43.5	-	-	100.0	34.1	60.6
OPIATES	I .			0.0	0.0	0.0	0.0	0.0	0.0	0.0	-	-	0.0	0.0	0.0
METHAM- PHETAMINES	I			0.0	0.0	0.0	0.0	0.0	0.0	0.0	-	-	0.0	0.0	0.0
PCP	I .			0.0	0.0	0.0	0.0	0.0	0.0	0.0	-	-	0.0	0.0	0.0
MULTIPLE DRUGS	•			1.7	0.0	0.0	3.6	0.0	1.1	4.3	-	-	0.0	1.2	3.0
			Tota	al Males (N)	2	22	55	38	92	23	0	0	2	82	33

#### Percent Positive for Drugs, by Offense Category

	N by Sex	Cocaine	Marijuana	Methamphetamine	PCP	Any Drug
VIOLENT OFFENSE	34	2.9	44.1	0.0	0.0	44.1
Robbery	2	0.0	50.0	0.0	0.0	50.0
Assault	17	0.0	29.4	0.0	0.0	29.4
Weapons	8	12.5	62.5	0.0	0.0	62.5
Other Violent	8	0.0	50.0	0.0	0.0	50.0
PROPERTY OFFENSE	26	11.5	46.2	0.0	0.0	53.8
Larceny/Theft	3	33.3	66.7	0.0	0.0	100.0
Burglary	15	13.3	60.0	0.0	0.0	66.7
Stolen Vehicle	4	0.0	0.0	0.0	0.0	0.0
Other Property	4	0.0	25.0	0.0	0.0	25.0
DRUG OFFENSE	10	0.0	70.0	0.0	0.0	70.0
Drug Sales	0	-	-	-	-	-
Drug Possession	10	0.0	70.0	0.0	0.0	70.0
OTHER OFFENSE	48	2.1	33.3	0.0	0.0	35.4
Public Peace	14	0.0	50.0	0.0	0.0	50.0
Probation/Parole Violation	18	5.6	27.8	0.0	0.0	33.3
ALL OTHERS	16	0.0	25.0	0.0	0.0	25.0



### Cleveland, Ohio



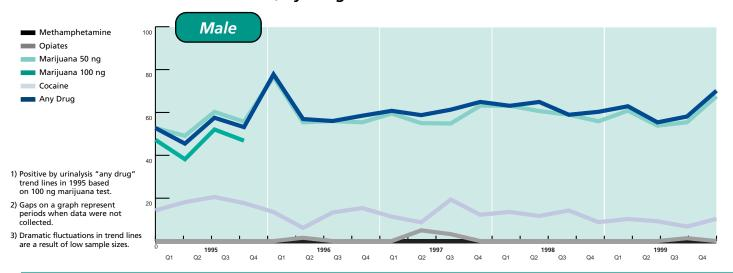
CATCHMENT A CUYAHOGA		Age	of Booked	l Arrestees	s (%)	Race	of Booke	d Arrestees	5 (%)
	Sample Size	9-12	13-14	15-16	17-18	Black	White	Hispanic	Other
Males	313	2.6	22.2	47.6	27.7	69.3	24.0	5.8	1.0

#### Percent Positive for Drugs, by Sex, Age, and Race

MALE		Percent P	Positive		Pero	ent Pos	itive by	Age	Perc	ent Pos	itive by F	Race	Percent Po	ositive by	School Status
	0 20	<b>I</b> 40	I I	100	9-12	13-14	15-16	17-18	Black	White	Hispanic	Other	Graduated	In School	Not In School
ANY DRUG				62.0	0.0	49.3	64.2	73.3	67.3	54.7	38.9	0.0	83.3	61.9	59.3
COCAINE				9.3	0.0	4.3	12.8	8.1	11.1	4.0	11.1	0.0	0.0	9.5	7.4
MARIJUANA				59.7	0.0	47.8	60.8	72.1	64.1	54.7	38.9	0.0	83.3	59.5	59.3
OPIATES	I .			0.3	0.0	0.0	0.7	0.0	0.5	0.0	0.0	0.0	0.0	0.4	0.0
METHAM- PHETAMINES	L			0.0	0.0	0.0	0.0	0.0	0.0	0.0	0.0	0.0	0.0	0.0	0.0
PCP	_			6.4	0.0	1.4	5.4	12.8	8.8	1.3	0.0	0.0	0.0	6.3	7.4
MULTIPLE DRUGS				12.5	0.0	2.9	14.2	18.6	15.7	4.0	11.1	0.0	0.0	13.1	11.1
			Total	Males (N)	8	69	148	86	217	75	18	3	6	252	54

#### Percent Positive for Drugs, by Offense Category

	N by Sex	Cocaine	Marijuana	Methamphetamine	PCP	Any Drug
VIOLENT OFFENSE	111	4.5	40.5	0.0	4.5	44.1
Robbery	29	6.9	55.2	0.0	6.9	55.2
Assault	70	4.3	34.3	0.0	2.9	38.6
Weapons	11	0.0	36.4	0.0	9.1	45.5
Other Violent	3	0.0	66.7	0.0	0.0	66.7
PROPERTY OFFENSE	107	8.4	67.3	0.0	7.5	68.2
Larceny/Theft	25	0.0	72.0	0.0	0.0	72.0
Burglary	33	0.0	60.6	0.0	0.0	60.6
Stolen Vehicle	0	-	-	-	-	-
Other Property	56	16.1	71.4	0.0	14.3	73.2
DRUG OFFENSE	85	16.5	81.2	0.0	14.1	83.5
Drug Sales	1	0.0	100.0	0.0	0.0	100.0
Drug Possession	84	16.7	81.0	0.0	14.3	83.3
OTHER OFFENSE	30	6.7	46.7	0.0	0.0	46.7
Public Peace	11	9.1	54.5	0.0	0.0	54.5
Probation/Parole Violation	0	-	-	-	-	-
ALL OTHERS	20	5.0	45.0	0.0	0.0	45.0



### Denver, Colorado



CATCHMENT AR DENVER COU		Age	of Booked	l Arrestees	5 (%)	Race	of Booke	d Arrestee:	s (%)
	Sample Size	9-12	13-14	15-16	17-18	Black	White	Hispanic	Other
Males	291	1.4	20.1	48.9	29.6	33.0	13.2	48.3	5.6
Females	49	0.0	32.7	36.7	30.6	18.4	26.5	42.9	12.2


#### Percent Positive for Drugs, by Sex, Age, and Race

MALE FEMALE		Percent	Positive		Per	cent Pos	itive by	Age	Perc	ent Posi	itive by F	Race	Percent Po	ositive by	School Status
	0 20	<b>I</b> 40	<b>6</b> 0	80 100	9-12	13-14	15-16	17-18	Black	White	Hispanic	Other	Graduated	In School	Not In School
ANY DRUG				62.2 46.9	25.0 -	52.6 25.0	67.6 66.7	63.1 46.7	62.1 55.6	52.6 46.2	65.5 52.4	62.5 16.7	57.1 100.0	58.2 25.0	71.0 73.7
COCAINE				9.3 6.1	0.0	5.3 0.0	7.9 5.6	14.3 13.3	6.3 0.0	2.6 15.4	13.7 4.8	6.3 0.0	0.0 0.0	6.6 7.1	15.0 5.3
MARIJUANA				58.8 40.8	25.0 -	47.4 25.0	66.2 61.1	58.3 33.3	60.0 55.6	52.6 30.8	59.7 47.6	62.5 16.7	57.1 100.0	54.9 17.9	67.0 68.4
OPIATES	1			0.3 0.0	0.0 -	0.0 0.0	0.0 0.0	1.2 0.0	0.0 0.0	2.6 0.0	0.0 0.0	0.0 0.0	0.0 0.0	0.0 0.0	1.0 0.0
METHAM- PHETAMINE				0.3 2.0	0.0 -	1.8 0.0	0.0 5.6	0.0 0.0	0.0 0.0	0.0 7.7	0.7 0.0	0.0 0.0	0.0 0.0	0.5 0.0	0.0 5.3
PCP	1			0.0 0.0	0.0 -	0.0 0.0	0.0 0.0	0.0 0.0							
MULTIPLE DRUGS	-			6.5 2.0	0.0 -	1.8 0.0	6.5 5.6	10.7 0.0	4.2 0.0	5.3 7.7	8.6 0.0	6.3 0.0	0.0 0.0	3.8 0.0	12.0 5.3
				Males (N) emales (N)	4 0	57 16	139 18	84 15	95 9	38 13	139 21	16 6	7 1	182 28	100 19

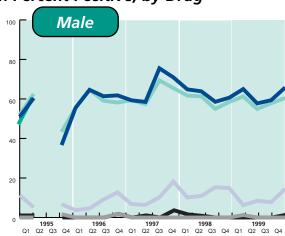
#### Percent Positive for Drugs, by Offense Category

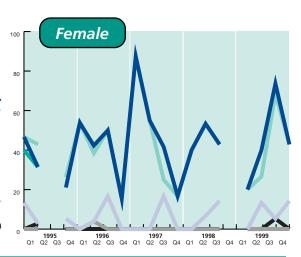
	N by	/ Sex	Coc	aine	Mari	juana	Methamp	hetamine	PC	:P	Any	Drug
Offense	М	F	М	F	М	F	М	F	М	F	М	F
VIOLENT OFFENSE	55	8	7.3	0.0	47.3	25.0	0.0	0.0	0.0	0.0	47.3	25.0
Robbery	10	1	10.0	0.0	60.0	0.0	0.0	0.0	0.0	0.0	60.0	0.0
Assault	20	6	0.0	0.0	25.0	33.3	0.0	0.0	0.0	0.0	25.0	33.3
Weapons	20	1	15.0	0.0	65.0	0.0	0.0	0.0	0.0	0.0	65.0	0.0
Other Violent	7	1	0.0	0.0	42.9	0.0	0.0	0.0	0.0	0.0	42.9	0.0
PROPERTY OFFENSE	52	7	5.8	14.3	53.8	14.3	0.0	0.0	0.0	0.0	53.8	28.6
Larceny/Theft	12	2	8.3	0.0	41.7	0.0	0.0	0.0	0.0	-	41.7	0.0
Burglary	8	2	0.0	0.0	50.0	0.0	0.0	0.0	0.0	0.0	50.0	0.0
Stolen Vehicle	24	3	4.2	33.3	58.3	33.3	0.0	0.0	0.0	0.0	58.3	66.7
Other Property	10	0	10.0	-	60.0	-	0.0	-	0.0	-	60.0	-
DRUG OFFENSE	21	3	14.3	33.3	66.7	33.3	0.0	0.0	0.0	0.0	71.4	66.7
Drug Sales	1	0	100.0	-	0.0	-	0.0	-	0.0	-	100.0	-
Drug Possession	20	3	10.0	33.3	70.0	33.3	0.0	0.0	0.0	0.0	70.0	66.7
OTHER OFFENSE	176	35	10.2	2.9	63.1	48.6	0.6	2.9	0.0	0.0	68.2	51.4
Public Peace	8	2	0.0	0.0	62.5	0.0	0.0	0.0	0.0	0.0	62.5	0.0
Probation/Parole Violation	20	6	10.0	0.0	70.0	0.0	0.0	0.0	0.0	0.0	70.0	0.0
ALL OTHERS	149	27	10.7	3.7	61.7	63.0	0.7	3.7	0.0	0.0	67.8	66.7

#### Historic Trends in Percent Positive, by Drug



3) Dramatic fluctuations in trend lines are a result of low sample sizes.





# Los Angeles, California



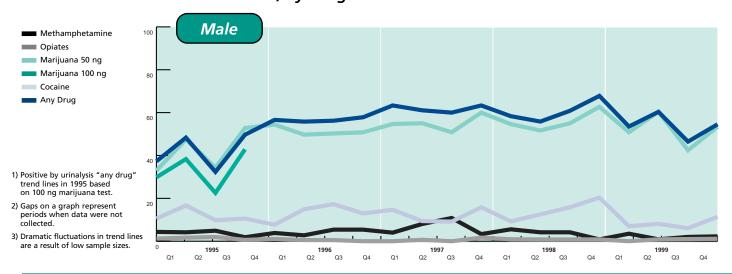
CATCHMENT AI LOS ANGELE		Age	of Booked	Arrestees	s (%)	Race	of Booke	d Arrestees	5 (%)
	Sample Size	9-12	13-14	15-16	17-18	Black	White	Hispanic	Other
Males	412	5.8	14.8	48.9	30.4	28.0	12.0	54.6	5.4

#### Percent Positive for Drugs, by Sex, Age, and Race

MALE		Percent .	Positive	$\overline{}$	Perc	cent Pos	itive by	Age	Perc	ent Posi	tive by F	Race	Percent Po	sitive by	School Status
	0 20	1 40	<b>I</b> 60	80 100	9-12	13-14	15-16	17-18	Black	White	Hispanic	Other	Graduated	In School	Not In School
ANY DRUG				53.9	12.5	42.6	56.7	62.4	58.3	46.9	52.7	54.5	44.4	51.7	72.1
COCAINE				8.0	0.0	4.9	10.0	8.0	0.0	4.1	13.4	0.0	11.1	5.6	25.6
MARIJUANA				51.9	12.5	42.6	55.7	57.6	58.3	42.9	50.0	54.5	33.3	50.8	62.8
OPIATES	1			0.7	4.2	0.0	1.0	0.0	0.9	0.0	0.9	0.0	0.0	0.8	0.0
METHAM- PHETAMINES	•			2.2	0.0	0.0	1.0	5.6	0.9	2.0	3.1	0.0	0.0	1.7	2.3
PCP	1			1.0	0.0	1.6	0.5	1.6	0.9	0.0	1.3	0.0	11.1	0.6	2.3
MULTIPLE DRUGS				9.2	4.2	6.6	10.9	8.8	2.6	2.0	14.7	0.0	11.1	7.3	20.9
			Tota	l Males (N)	24	61	201	125	115	49	224	22	9	358	43

#### Percent Positive for Drugs, by Offense Category

	N by Sex	Cocaine	Marijuana	Methamphetamine	PCP	Any Drug
VIOLENT OFFENSE	118	8.5	44.9	3.4	0.8	48.3
Robbery	36	8.3	36.1	2.8	2.8	41.7
Assault	47	6.4	38.3	0.0	0.0	42.6
Weapons	19	10.5	68.4	15.8	0.0	68.4
Other Violent	17	11.8	52.9	0.0	0.0	52.9
PROPERTY OFFENSE	88	12.5	55.7	1.1	1.1	58.0
Larceny/Theft	11	9.1	63.6	0.0	0.0	63.6
Burglary	27	25.9	66.7	0.0	3.7	74.1
Stolen Vehicle	32	9.4	40.6	3.1	0.0	40.6
Other Property	19	0.0	57.9	0.0	0.0	57.9
DRUG OFFENSE	28	14.3	75.0	3.6	0.0	75.0
Drug Sales	6	16.7	83.3	0.0	0.0	83.3
Drug Possession	22	13.6	72.7	4.5	0.0	72.7
OTHER OFFENSE	193	5.7	51.8	2.1	1.6	52.8
Public Peace	2	0.0	50.0	50.0	0.0	50.0
Probation/Parole Violation	118	5.1	52.5	0.8	1.7	53.4
ALL OTHERS	76	7.9	50.0	2.6	1.3	51.3



### Phoenix, Arizona



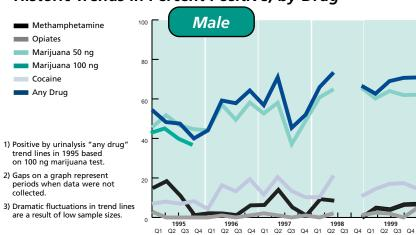
CATCHMENT AREA MARICOPA CO		Age	of Booked	l Arrestees	: (%)	Race	of Booke	d Arrestees	5 (%)
	Sample Size	9-12	13-14	15-16	17-18	Black	White	Hispanic	Other
Males	378	2.7	22.9	43.5	30.9	13.3	36.7	46.8	3.2
Females	emales 88		29.5	46.6	18.2	17.2	40.2	37.9	4.6

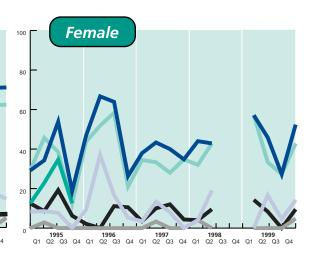
#### Percent Positive for Drugs, by Sex, Age, and Race

MALE FEMALE		Percent	Positive		P	ercent Po	sitive by	Age	Perc	ent Pos	itive by I	Race	Percent P	ositive by	School Status
	0 20	<b>I</b> 40	60	80 10	9-12	13-14	15-16	17-18	Black	White	Hispanic	Other	Graduated	In School	Not In School
ANY DRUG				68.5 45.5			65.0 46.3	81.0 62.5	74.0 33.3	66.7 54.3	68.8 39.4	75.0 50.0	84.6 0.0	57.4 35.6	79.9 70.4
COCAINE				15.9 9.1	10.0 0.0		16.0 9.8	21.6 12.5	10.0 0.0	8.7 5.7	22.2 15.2	33.3 25.0	15.4 0.0	10.9 3.4	22.1 22.2
MARIJUANA				62.2 39.8			57.1 39.0	71.6 62.5	70.0 33.3	60.9 42.9	61.9 36.4	58.3 50.0	76.9 0.0	53.0 32.2	72.1 59.3
OPIATES	:			2.4 1.1	0.0		3.1 2.4	2.6 0.0	2.0 0.0	2.9 2.9	1.7 0.0	8.3 0.0	0.0 0.0	3.0 0.0	1.3 3.7
METHAM- PHETAMINE				5.6 8.0			6.1 5.0	8.6 25.0	2.0 0.0	8.0 14.7	5.1 6.1	0.0 0.0	7.7 0.0	1.5 5.2	11.0 14.8
PCP				2.1 0.0	0.0 0.0		3.1 0.0	1.7 0.0	12.0 0.0	0.7 0.0	0.6 0.0	0.0 0.0	7.7 0.0	2.0 0.0	1.9 0.0
MULTIPLE DRUGS				18.5 11.4			17.8 9.8	25.0 31.3	16.0 0.0	14.5 11.4	22.2 15.2	25.0 25.0	15.4 0.0	12.9 5.1	26.6 25.9
				al Males (N) Females (N)	10 !		163 41	116 16	50 15	138 35	176 33	12 4	13 2	202 59	154 27

#### Percent Positive for Drugs, by Offense Category

	N by	/ Sex	Coc	aine	Mari	juana	Methamp	ohetamine	PC	.P	Any	Drug
Offense	М	F	М	F	М	F	М	F	М	F	М	F
VIOLENT OFFENSE	116	26	12.1	0.0	51.7	34.6	5.2	12.0	2.6	0.0	57.8	34.6
Robbery	15	0	6.7	-	66.7	-	6.7	-	0.0	-	66.7	-
Assault	75	26	10.7	0.0	50.7	34.6	5.3	12.0	1.3	0.0	57.3	34.6
Weapons	22	0	27.3	-	50.0	-	4.5	-	9.1	-	63.6	-
Other Violent	18	0	16.7	-	38.9	-	0.0	-	0.0	-	50.0	-
PROPERTY OFFENSE	121	14	15.7	0.0	63.6	35.7	4.1	0.0	4.1	0.0	69.4	35.7
Larceny/Theft	45	6	11.1	0.0	68.9	50.0	0.0	0.0	4.4	-	73.3	50.0
Burglary	32	1	18.8	0.0	62.5	0.0	3.1	0.0	9.4	0.0	68.8	0.0
Stolen Vehicle	22	6	13.6	0.0	72.7	33.3	13.6	0.0	0.0	0.0	86.4	33.3
Other Property	58	2	17.2	0.0	55.2	0.0	5.2	0.0	1.7	0.0	62.1	0.0
DRUG OFFENSE	62	10	32.3	40.0	75.8	60.0	6.5	10.0	4.8	0.0	87.1	80.0
Drug Sales	13	1	69.2	0.0	53.8	0.0	0.0	0.0	15.4	0.0	92.3	0.0
Drug Possession	57	10	28.1	40.0	75.4	60.0	7.0	10.0	3.5	0.0	86.0	80.0
OTHER OFFENSE	182	54	15.9	7.4	61.5	40.7	6.0	9.4	2.2	0.0	69.2	46.3
Public Peace	27	10	25.9	0.0	48.1	40.0	0.0	22.2	11.1	0.0	63.0	50.0
Probation/Parole Violation	119	28	16.8	10.7	64.7	39.3	6.7	3.6	1.7	0.0	71.4	46.4
ALL OTHERS	56	22	8.9	4.5	60.7	40.9	7.1	13.6	5.4	0.0	69.6	45.5



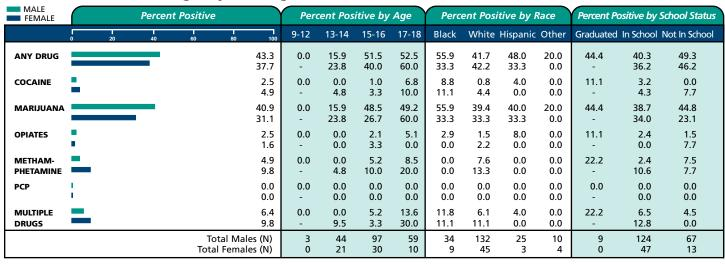


# Portland, Oregon



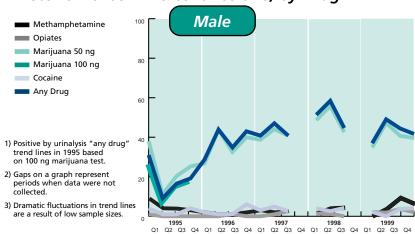
CATCHMENT ARE MULTNOMAH		Age	of Booked	l Arrestees	s (%)	Race	of Booke	d Arrestees	5 (%)
	Sample Size	9-12	13-14	15-16	17-18	Black	White	Hispanic	Other
Males	203	1.5	21.7	47.8	29.1	16.9	65.7	12.4	5.0
Females	61	0.0	34.4	49.2	16.4	14.8	73.8	4.9	6.6

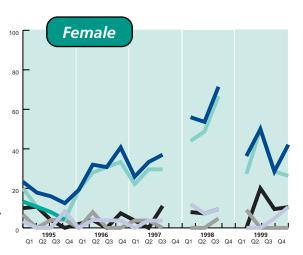
#### Percent Positive for Drugs, by Sex, Age, and Race



#### Percent Positive for Drugs, by Offense Category

	N by	/ Sex	Cod	caine	Mar	ijuana	Metham	phetamine	PC	CP CP	Any	Drug
Offense	М	F	М	F	М	F	М	F	М	F	М	F
VIOLENT OFFENSE	15	6	0.0	16.7	46.7	33.3	0.0	16.7	0.0	0.0	46.7	33.3
Robbery	1	1	0.0	100.0	100.0	100.0	0.0	0.0	0.0	0.0	100.0	100.0
Assault	6	5	0.0	0.0	33.3	20.0	0.0	20.0	0.0	0.0	33.3	20.0
Weapons	7	0	0.0	-	71.4	-	0.0	-	0.0	-	71.4	-
Other Violent	3	1	0.0	0.0	0.0	0.0	0.0	0.0	0.0	0.0	0.0	0.0
PROPERTY OFFENSE	14	1	0.0	0.0	42.9	100.0	0.0	0.0	0.0	0.0	42.9	100.0
Larceny/Theft	7	0	0.0	-	28.6	-	0.0	-	0.0	-	28.6	-
Burglary	4	1	0.0	0.0	50.0	100.0	0.0	0.0	0.0	0.0	50.0	100.0
Stolen Vehicle	5	0	0.0	-	60.0	-	0.0	-	0.0	-	60.0	-
Other Property	3	0	0.0	-	33.3	-	0.0	-	0.0	-	33.3	-
DRUG OFFENSE	7	1	14.3	0.0	85.7	100.0	0.0	100.0	0.0	0.0	100.0	100.0
Drug Sales	4	0	25.0	-	100.0	-	0.0	-	0.0	-	100.0	-
Drug Possession	7	1	14.3	0.0	85.7	100.0	0.0	100.0	0.0	0.0	100.0	100.0
OTHER OFFENSE	38	15	0.0	0.0	47.4	53.3	5.3	6.7	0.0	0.0	50.0	53.3
Public Peace	6	1	0.0	0.0	33.3	100.0	0.0	0.0	0.0	0.0	33.3	100.0
Probation/Parole Violation	18	6	0.0	0.0	27.8	33.3	11.1	0.0	0.0	0.0	33.3	33.3
ALL OTHERS	16	9	0.0	0.0	68.8	66.7	0.0	11.1	0.0	0.0	68.8	66.7





# San Antonio, Texas



CATCHMENT AREA: BEXAR COUNTY		Age	of Booked	Arrestees	s (%)	Race	of Booked	d Arrestees	5 (%)
	Sample Size	9-12	13-14	15-16	17-18	Black	White	Hispanic	Other
Males	228	9.6	37.3	50.9	2.2	8.4	10.6	78.9	2.2
Females	109	11.9	40.4	44.0	3.7	5.6	19.4	75.0	0.0


#### Percent Positive for Drugs, by Sex, Age, and Race

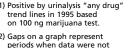
MALE FEMALE			Percent	Positive			Perc	ent Posi	itive by	Age	Perce	ent Posi	tive by F	Race	Percent Po	sitive by	School Status
	0	<b>I</b> 20	<b>I</b> 40	<b>I</b> 60	<b>1</b> 80	100	9-12	13-14	15-16	17-18	Black	White	Hispanic	Other	Graduated	In School	Not In School
ANY DRUG				-		56.1 24.8	27.3 23.1	47.1 22.7	67.2 25.0	80.0 50.0	57.9 33.3	54.2 38.1	57.0 21.0	40.0	100.0	53.2 22.7	80.0 41.7
COCAINE	Ī					7.0 6.4	0.0 0.0	5.9 4.5	8.6 6.3	20.0 50.0	10.5 0.0	4.2 9.5	7.3 6.2	0.0	0.0	5.4 4.1	25.0 25.0
MARIJUANA				ı		53.1 23.9	27.3 23.1	45.9 20.5	62.9 25.0	60.0 50.0	57.9 33.3	50.0 38.1	53.6 19.8	40.0	100.0	50.2 21.6	75.0 41.7
OPIATES	1					2.6 2.8	0.0 0.0	2.4 0.0	3.4 2.1	0.0 50.0	0.0 0.0	0.0 0.0	3.4 3.7	0.0	0.0 -	2.4 1.0	5.0 16.7
METHAM- PHETAMINE						0.4 0.0	0.0 0.0	0.0 0.0	0.9 0.0	0.0 0.0	0.0 0.0	0.0 0.0	0.6 0.0	0.0	0.0 -	0.0 0.0	5.0 0.0
PCP						0.0 0.0	0.0 0.0	0.0 0.0	0.0	0.0 0.0	0.0 0.0	0.0	0.0 0.0	0.0	0.0 -	0.0 0.0	0.0 0.0
MULTIPLE DRUGS						6.6 5.5	0.0 0.0	7.1 2.3	7.8 6.3	0.0 50.0	10.5 0.0	0.0 9.5	7.3 4.9	0.0	0.0 -	4.9 3.1	25.0 25.0
					al Male Female		22 13	85 44	116 48	5 4	19 6	24 21	179 81	5 0	2 0	205 97	20 12

#### Percent Positive for Drugs, by Offense Category

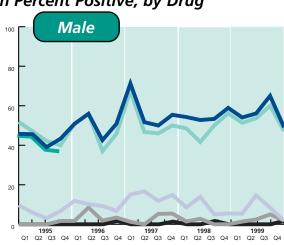
	N b	/ Sex	Cod	caine	Mar	ijuana	Methamp	hetamine	PC	.P	Any	Drug
Offense	М	F	М	F	М	F	М	F	М	F	М	F
VIOLENT OFFENSE	30	28	0.0	3.6	30.0	14.3	0.0	0.0	0.0	0.0	33.3	14.3
Robbery	0	1	-	0.0	-	0.0	-	0.0	-	0.0	-	0.0
Assault	18	21	0.0	4.8	27.8	19.0	0.0	0.0	0.0	0.0	33.3	19.0
Weapons	4	1	0.0	0.0	25.0	0.0	0.0	0.0	0.0	0.0	25.0	0.0
Other Violent	8	5	0.0	0.0	37.5	0.0	0.0	0.0	0.0	0.0	37.5	0.0
PROPERTY OFFENSE	69	43	7.2	7.0	46.4	27.9	1.4	0.0	0.0	0.0	46.4	27.9
Larceny/Theft	27	41	0.0	4.9	29.6	26.8	3.7	0.0	0.0	-	29.6	26.8
Burglary	19	1	15.8	100.0	52.6	100.0	0.0	0.0	0.0	0.0	52.6	100.0
Stolen Vehicle	10	0	20.0	-	80.0	-	0.0	-	0.0	-	80.0	-
Other Property	14	1	0.0	0.0	50.0	0.0	0.0	0.0	0.0	0.0	50.0	0.0
DRUG OFFENSE	54	8	11.1	0.0	68.5	37.5	0.0	0.0	0.0	0.0	74.1	37.5
Drug Sales	2	0	50.0	-	100.0	-	0.0	-	0.0	-	100.0	-
Drug Possession	52	8	9.6	0.0	67.3	37.5	0.0	0.0	0.0	0.0	73.1	37.5
OTHER OFFENSE	80	31	7.5	9.7	57.5	25.8	0.0	0.0	0.0	0.0	61.3	29.0
Public Peace	55	3	1.8	0.0	58.2	33.3	0.0	0.0	0.0	0.0	60.0	33.3
Probation/Parole Violation	5	4	40.0	50.0	60.0	50.0	0.0	0.0	0.0	0.0	80.0	75.0
ALL OTHERS	22	24	13.6	4.2	59.1	20.8	0.0	0.0	0.0	0.0	63.6	20.8

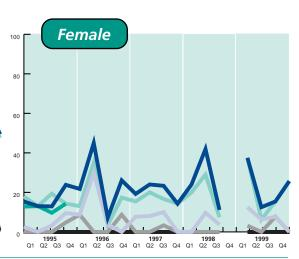
#### Historic Trends in Percent Positive, by Drug





3) Dramatic fluctuations in trend lines are a result of low sample sizes.





# San Diego, California



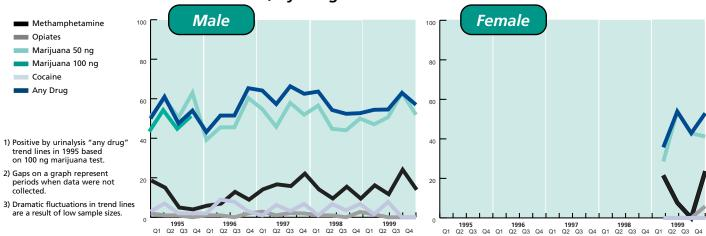
SAN DIEGO C		Age	of Booked	l Arrestees	(%)	Race	of Booke	d Arrestees	5 (%)
	Sample Size	9-12	13-14	15-16	17-18	Black	White	Hispanic	Other
Males	278	1.1	17.3	46.8	34.9	17.4	25.0	49.3	8.3
Females	emales 44		36.4	34.1	27.3	13.6	34.1	40.9	11.4

#### Percent Positive for Drugs, by Sex, Age, and Race

MALE FEMALE			Percent	Positive			Perc	ent Pos	itive by	Age	Perce	ent Posi	itive by F	lace	Percent Po	sitive by	School Status
	0	20	<b>1</b> 40	60	80	100	9-12	13-14	15-16	17-18	Black	White	Hispanic	Other	Graduated	In School	Not In School
ANY DRUG				-		56.8 47.7	0.0 0.0	37.5 31.3	66.2 53.3	55.7 66.7	56.3 33.3	63.8 60.0	56.6 50.0	39.1 20.0	0.0	53.5 42.9	68.9 56.3
COCAINE						2.5 0.0	0.0 0.0	4.2 0.0	3.1 0.0	1.0 0.0	2.1 0.0	2.9 0.0	2.9 0.0	0.0 0.0	0.0 -	2.3 0.0	3.3 0.0
MARIJUANA						52.5 40.9	0.0 0.0	35.4 25.0	62.3 40.0	49.5 66.7	56.3 33.3	60.9 53.3	50.7 38.9	30.4 20.0	0.0	48.4 39.3	67.2 43.8
OPIATES						0.4 2.3	0.0 0.0	0.0 6.3	0.0 0.0	1.0 0.0	0.0 0.0	0.0 6.7	0.7 0.0	0.0 0.0	0.0 -	0.5 3.6	0.0 0.0
METHAM- PHETAMINE						15.8 18.2	0.0 0.0	10.4 6.3	21.5 26.7	11.3 25.0	4.2 0.0	14.5 26.7	22.1 16.7	8.7 20.0	0.0 -	12.1 10.7	27.9 31.3
PCP	l .					0.7 0.0	0.0 0.0	2.1 0.0	0.8 0.0	0.0 0.0	2.1 0.0	0.0 0.0	0.7 0.0	0.0 0.0	0.0 -	0.5 0.0	1.6 0.0
MULTIPLE DRUGS						14.0 13.6	0.0 0.0	12.5 6.3	20.0 13.3	7.2 25.0	8.3 0.0	13.0 26.7	19.1 5.6	0.0 20.0	0.0	8.8 10.7	31.1 18.8
					al Male Female		3 1	48 16	130 15	97 12	48 6	69 15	136 18	23 5	1 0	215 28	61 16

#### Percent Positive for Drugs, by Offense Category

	N b	/ Sex	Coca	aine	Mar	ijuana	Metham	ohetamine	PC	:P	Any	Drug
Offense	М	F	М	F	М	F	М	F	М	F	М	F
VIOLENT OFFENSE	84	17	1.2	0.0	41.7	41.2	6.0	17.6	2.4	0.0	41.7	41.2
Robbery	25	3	0.0	0.0	48.0	100.0	4.0	33.3	4.0	0.0	48.0	100.0
Assault	43	14	2.3	0.0	44.2	35.7	7.0	14.3	2.3	0.0	44.2	35.7
Weapons	17	2	0.0	0.0	17.6	50.0	5.9	50.0	0.0	0.0	17.6	50.0
Other Violent	10	3	0.0	0.0	60.0	0.0	10.0	0.0	0.0	0.0	60.0	0.0
PROPERTY OFFENSE	69	8	1.4	0.0	62.3	50.0	20.3	12.5	0.0	0.0	65.2	50.0
Larceny/Theft	10	5	0.0	0.0	60.0	40.0	20.0	20.0	0.0	-	60.0	40.0
Burglary	26	2	0.0	0.0	76.9	0.0	23.1	0.0	0.0	0.0	76.9	0.0
Stolen Vehicle	19	0	5.3	-	52.6	-	36.8	-	0.0	-	63.2	-
Other Property	25	2	0.0	0.0	60.0	100.0	16.0	0.0	0.0	0.0	60.0	100.0
DRUG OFFENSE	26	3	15.4	0.0	50.0	33.3	26.9	33.3	0.0	0.0	61.5	33.3
Drug Sales	12	1	16.7	0.0	50.0	0.0	8.3	0.0	0.0	0.0	66.7	0.0
Drug Possession	18	2	11.1	0.0	50.0	50.0	38.9	50.0	0.0	0.0	61.1	50.0
OTHER OFFENSE	128	21	1.6	0.0	57.0	47.6	20.3	19.0	0.0	0.0	63.3	61.9
Public Peace	16	2	0.0	0.0	62.5	100.0	6.3	0.0	0.0	0.0	68.8	100.0
Probation/Parole Violation	62	9	1.6	0.0	56.5	33.3	22.6	22.2	0.0	0.0	62.9	55.6
ALL OTHERS	55	11	1.8	0.0	52.7	54.5	20.0	18.2	0.0	0.0	58.2	63.6

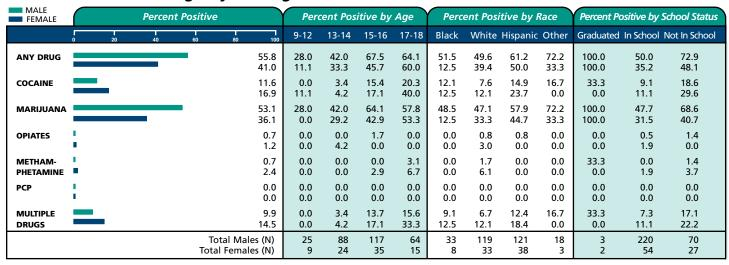


#### Tucson, Arizona



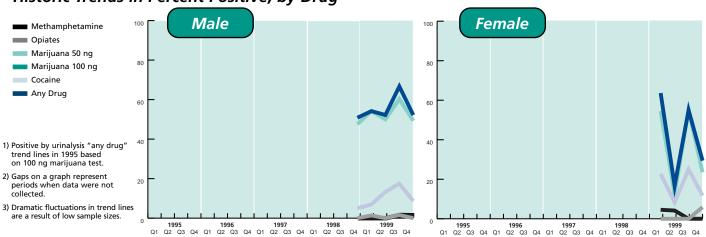
CATCHMENT AREA: PIMA COUNTY		Age	of Booked	l Arrestees	s (%)	Race	of Booke	d Arrestees	5 (%)
	Sample Size	9-12	13-14	15-16	17-18	Black	White	Hispanic	Other
Males	294	8.5	29.9	39.8	21.8	11.3	40.9	41.6	6.2
Females	83	10.8	28.9	42.2	18.1	9.8	40.2	46.3	3.7

#### Percent Positive for Drugs, by Sex, Age, and Race



#### Percent Positive for Drugs, by Offense Category

	N b	/ Sex	Coc	aine	Mari	juana	Methamp	hetamine	PC	.P	Any	Drug
Offense	М	F	М	F	М	F	М	F	М	F	М	F
VIOLENT OFFENSE	83	22	8.4	4.5	43.4	9.1	1.2	0.0	0.0	0.0	47.0	18.2
Robbery	2	0	50.0	-	0.0	-	50.0	-	0.0	-	50.0	-
Assault	53	19	7.5	5.3	49.1	10.5	0.0	0.0	0.0	0.0	52.8	21.1
Weapons	13	0	15.4	-	46.2	-	0.0	-	0.0	-	46.2	-
Other Violent	16	3	0.0	0.0	25.0	0.0	0.0	0.0	0.0	0.0	25.0	0.0
PROPERTY OFFENSE	60	16	10.0	6.3	40.0	31.3	0.0	6.3	0.0	0.0	43.3	31.3
Larceny/Theft	15	6	13.3	0.0	40.0	16.7	0.0	0.0	0.0	-	46.7	16.7
Burglary	15	0	13.3	-	40.0	-	0.0	-	0.0	-	40.0	-
Stolen Vehicle	11	3	18.2	33.3	36.4	66.7	0.0	0.0	0.0	0.0	45.5	66.7
Other Property	38	7	2.6	0.0	42.1	28.6	0.0	14.3	0.0	0.0	42.1	28.6
DRUG OFFENSE	70	18	17.1	27.8	74.3	50.0	0.0	5.6	0.0	0.0	78.6	61.1
Drug Sales	4	2	75.0	50.0	50.0	50.0	0.0	0.0	0.0	0.0	100.0	50.0
Drug Possession	68	18	14.7	27.8	76.5	50.0	0.0	5.6	0.0	0.0	77.9	61.1
OTHER OFFENSE	169	53	11.8	18.9	55.0	45.3	0.6	1.9	0.0	0.0	57.4	47.2
Public Peace	47	14	17.0	21.4	42.6	28.6	0.0	0.0	0.0	0.0	48.9	28.6
Probation/Parole Violation	69	18	7.2	11.1	53.6	50.0	1.4	0.0	0.0	0.0	53.6	50.0
ALL OTHERS	65	28	15.4	25.0	67.7	53.6	0.0	3.6	0.0	0.0	69.2	57.1



### About the National Institute of Justice

The National Institute of Justice (NIJ), a component of the Office of Justice Programs, is the research agency of the U.S. Department of Justice. Created by the Omnibus Crime Control and Safe Streets Act of 1968, as amended, NIJ is authorized to support research, evaluation, and demonstration programs, development of technology, and both national and international information dissemination. Specific mandates of the Act direct NIJ to:

- Sponsor special projects, and research and development programs, that will improve and strengthen the criminal justice system and reduce or prevent crime.
- Conduct national demonstration projects that employ innovative or promising approaches for improving criminal justice.
- Develop new technologies to fight crime and improve criminal justice.
- Evaluate the effectiveness of criminal justice programs and identify programs that promise to be successful if continued or repeated.
- Recommend actions that can be taken by Federal, State, and local governments as well as by private organizations to improve criminal justice.
- Carry out research on criminal behavior.
- Develop new methods of crime prevention and reduction of crime and delinquency.

In recent years, NIJ has greatly expanded its initiatives, the result of the Violent Crime Control and Law Enforcement Act of 1994 (the Crime Act), partnerships with other Federal agencies and private foundations, advances in technology, and a new international focus. Some examples of these new initiatives:

- New research and evaluation are exploring key issues in community policing, violence against women, sentencing reforms, and specialized courts such as drug courts.
- Dual-use technologies are being developed to support national defense and local law enforcement needs.
- Four regional National Law Enforcement and Corrections Technology Centers and a Border Research and Technology Center have joined the National Center in Rockville, Maryland.
- The causes, treatment, and prevention of violence against women and violence within the family are being investigated in cooperation with several agencies of the U.S. Department of Health and Human Services.

- NIJ's links with the international community are being strengthened through membership in the United Nations network of criminological institutes; participation in developing the U.N. Criminal Justice Information Network; initiation of UNOJUST (U.N. Online Justice Clearinghouse), which electronically links the institutes to the U.N. network; and establishment of an NIJ International Center.
- The NIJ-administered criminal justice information clearinghouse, the world's largest, has improved its online capability.
- The Institute's Drug Use Forecasting (DUF) program
  has been expanded and enhanced. Renamed ADAM
  (Arrestee Drug Abuse Monitoring), the program will
  increase the number of drug-testing sites, and its role as
  a "platform" for studying drug-related crime will grow.
- NIJ's new Crime Mapping Research Center will provide training in computer mapping technology, collect and archive geocoded crime data, and develop analytic software.
- The Institute's program of intramural research has been expanded and enhanced.

You can learn more about ADAM and other NIJ research programs by calling the National Criminal Justice Reference Service (NCJRS) at 800-851-3420 or e-mailing askncjrs@ncjrs.org. To view or obtain an electronic version of this document from the NCJRS Justice Information Center World Wide WebSite, go to http://www.ncjrs.org.

The Institute Director, who is appointed by the President and confirmed by the Senate, establishes the Institute's objectives, guided by the priorities of the Office of Justice Programs, the Department of Justice, and the needs of the criminal justice field. The Institute actively solicits the views of criminal justice professionals and researchers in the continuing search for answers that inform public policymaking in crime and justice.