Highlights

- Clemson defeated North Carolina, Virginia and Duke in winning the 1996 Atlantic Coast Conference Championship on March 1-3, 1996. The Lady Tigers defeated North Carolina in the quarterfinals 67-49. In the semifinals, Clemson defeated Virginia for the third time in 1995-96, 75-67. In the championship game, Clemson defeated Duke 71-54. This is the first time in Clemson women's basketball history that the Lady Tigers have won the ACC Championship.
- Clemson finished the season with a 23-8 record overall.
- The Lady Tigers advanced to postseason play for the ninth consecutive time.
- Stephanie Ridgeway was named First-Team All-ACC.
- Amy Geren was named to the ACC All-Freshman Team.
- Clemson won the Texas-Arlington Championship at Arlington, TX.
- The Lady Tigers were ranked 14th in the final AP poll and 17th in the final USA Today rankings.
- Head Coach Jim Davis won his 200th career game at the NCAA Division I level on February 3, with a 70-53 win over Florida State.
- Davis also won his 175th game at Clemson with the 85-72 win over Texas-Arlington on December 19.
- Laura Cottrell was named ACC Tournament MVP.



**Great Teams** 

**Updated April 2016** 



#### <u>Highlights</u>

• Clemson defeated N.C. State, Duke and North Carolina in winning the 1999 Atlantic Coast Conference Championship on February 27-March 1. The Lady Tigers defeated N.C. State in the quarterfinals 52-51. In the semifinals, Clemson defeated Duke, 76-71. In the championship game, Clemson defeated North Carolina, 87-72. It was the second ACC Championship for the Lady Tigers in school history.

Third time a charm for Lady Tigers in ACC finals • Clemson finished the season with a 26-6 record overall. The 26 wins is a school record for most victories in a single season.

• The Lady Tigers advanced to the NCAA Tournament's Final 16.

• The Lady Tigers were ranked 10th in the final AP poll and were listed 13th in the final USA Today rankings.

- · Amy Geren and Itoro Umoh were both named First-Team All-ACC.
- · Amy Geren won the women's three-point shooting contest at St. Petersburg, FL on March 25, 1999.
- Itoro Umoh had 12 points, 11 rebounds, and 10 assists in recording a triple double as she led Clemson to a 78-38 win over Wake Forest on January 17. This was only the fifth time a player in the history of the Atlantic Coast Conference has recorded a triple double and the second time in Clemson history.
- The 11-0 start for Clemson tied the school record for consecutive wins at the beginning of the season.
- Coach Jim Davis was named Coach-of-the-Year and Itoro Umoh was named all-region in the Women's Basketball Coaches Association (WBCA) District II.
- Clemson had three 1,000-point scorers on the 1998-99 squad - Itoro Umoh (1,409), Amy Geren (1,402), and Natasha Anderson (1,033).
- · The senior class of Itoro Umoh, Amy Geren, Natasha Anderson, and Nikki Blassingame became the winningest class in Clemson history with a record of 93-33 for a .738 percentage.





#### ACC Champs; Tigers rally to topple North Carolina





- Kodak Region III All-American
- ACC Tournament MVP





BOBBIE MIMS 1976-1980 Guard Bowman, SC

- Four-Year Starter from 1976-1980
- · 2nd-Team All-ACC Selection in 1978
- Inducted into Clemson Athletic Hall of Fame in 2001
- 1,448 points (9th in CU history), 630 rebounds (11th), 617 assists (1st), 224 steals (6th), 121 games started (1st)
- Played on teams that won 87 games, the 2nd-most in any four-year period in Clemson history
- 2014 ACC Tournament Legend



DONNA FORESTER

1976-1978

Forward

Carnesville, GA

- 13th on the Clemson all-time scoring list with 1,270 points, even though she played just two years
- Sixth on the Clemson career list for most rebounds with 766
- Ninth on the school's career list for most field goals made (535)
- Fourth on the Clemson career list for best free throw percentage with a .769 figure
- First on the ACC and Clemson career lists for best rebounding average with 12.2 rpg
- Second on the Clemson scoring list with a 20.2 average
- First-Team All-Atlantic Coast Conference in 1978
- Named to the ACC All-tournament team in 1978
- Named to the All-State team in 1977 and 1978
- A member of the Carolina Christmas Classic All-tournament team 1977
- Tied the Clemson record for best field goal percentage in a game (1.000) as she hit 12-12 against Claflin on December 7, 1977
- Tied the Lady Tiger record for the most rebounds in a game with 25 on February 12,1977.



MARY ANNE
CUBELIC
1979-1983
Guard
Columbia, SC

- Honorable Mention All-American 1983
- First-Team All-Atlantic Coast Conference 1982, 1983
- All-ACC tournament team, 1982
- Seventh on the All-time Clemson career scoring list with 1,501 points
- Fourth on the Clemson career list for most field goals attempted with 1,491
- Fifth on the Clemson career list for most field goals made with 651
- Led Clemson in scoring in 1982-83 with 14.4 ppg.
- Led Clemson in free throw percentage in 1979-80 with a .764 mark
- · All-State in 1983
- All-Tournament team for 1982 Lady Tiger Invitational and voted best defensive player on the 1982 team
- Voted the team's best playmaker in 1981
- Named team MVP in 1982 and 1983
- Selected to the Clemson Athletic Hall-of-Fame in 2002.



PEGGY CAPLE 1981-1985 Center Maxton, NC

- 14th on the Clemson career list for most points with 1,173
- Second all-time Clemson career rebounder with 1,087
- Sixth on the school's career list for best rebounding average with a 9.1 rpg. mark
- Holds the Clemson career records for most blocked shots (298) and blocked shots per game (2.50)
- Finished career ninth on the school's career list for most steals with 160
- One of only two Clemson players to have over 1,000 points and over 1,000 rebounds in a career
- First Lady Tiger to record a triple double, she accomplished the feat against Kansas State in 1983.

Tiger Legends







JANET KNIGHT 1982-1986 Forward Albany, GA

- Clemson's second all-time career scorer with 1,795 points
- 14th on the all-time Clemson career list for rebounds with 565
- Fifth on the Clemson list for field goals attempted with 1,393 and second for field goals made with 731
- Also ranks fourth for field goal percentage with .525, fourth for free throws made (333) and sixth for free throws attempted (410)
- Tied for second on the Clemson career list for free throw percentage with a .812 mark, (333-410)
- Clemson's fifth leading career scorer with a 15.7 average
- Led Clemson in scoring in 1983-84 and 1984-85
- Led Clemson in free throw percentage all four years of her career
- A third-team All-American in 1985
- First-Team All-Atlantic Coast Conference in 1985
- Second-Team All-Atlantic Coast Conference in 1984
- Named to six all-tournament teams during her career
- Named Clemson's MVP for the 1985 season
- Inducted into the Clemson Athletic Hall of Fame in 1999.



LOUISE GREENWOOD 1985-1989 Center Beech Island, SC

- Second-Team All-ACC in 1989
- 1989 American Women's Sports Federation All-American in 1989 (Honorable Mention)
- Fourth on the Clemson career list for most rebounds with 859
- 14th on the all-time Clemson career scoring list with 1,268 points
- Tied for 10th on the school's all-time list for career field goals made (532)
- Finished career sixth on the school's career list for most blocked shots with 81
- Fifth on the school's list for best free throw percentage (.765)
- 10th on the school's list for best career rebounding average (7.7)
- Named Most Valuable Player of the 1987 Georgia Southern Invitational
- Finished careeer tied with Mary Ann Cubelic for Clemson's best career free throw percentage in the ACC Tournament (.857)
- Led Clemson in rebounding in 1986-87 and 1987-88.



KAREN JENKINS 1985-1989 Forward Greenville, SC

- Second-Team All-ACC in 1988
- 1988 American Women's Sports Federation All-American (Honorable Mention)
- Sixth on the school's career list for most points scored with 1,514 points
- 10th on the Clemson career scoring average list (13.6)
- Second on Clemson's all-time list for best field goal percentage (.538)
- Sixth on the Clemson career list for most field goals made (647) and eighth on the career list for most field goals attempted with 1202
- Ninth on the Lady Tiger career list for rebounds with 687
- · Led Clemson in scoring in 1986-87 and 1987-88.



SHANDY BRYAN 1989-1993 Forward Morristown, TN

- First-Team All-ACC in 1993
- 1993 American Women's Sports Federation All-American (Second Team)
- Fourth on the school's career list for most points scored with 1,631 points
- Fourth on the Clemson career list for most field goals made (661) and fourth on the career list for most field goals attempted with 1328
- Third on the Lady Tiger career list for most rebounds with 874
- Fifth on the Clemson all-time list for most free throws attempted (417) and fifth on the career list for most free throws made (309)
- Led Clemson in scoring (18.7 ppg.), rebounding (8.6 rpg.), field goal pct. (.545), free throw pct. (.743) and blocked shots (28) in 1992-93
- Inducted into the Clemson Athletic Hall of Fame in 2006.



KERRY BOYATT 1989-1993 Guard/Forward Oneida, TN

- Second-Team All-ACC in 1990
- ACC Rookie-of-the-Year in 1990
- 1993 American Women's Sports Federation All-American (Honorable Mention)
- 1990 American Women's Sports Federation All-Freshman Team
- Tenth on the school's career list for most points scored with 1,422 points • Third on the Clemson career list for most three point goals made (178)
- · Third on Clemson's all-time list for best three-point field goal percentage (.396)
- Seventh on the Clemson career list for most free throws made (294) and fourth on the school's career list for most free throws attempted (406).



JACKIE FARMER 1989-1991 Center Philadelphia, PA

- Second-Team All-ACC 1991
- 1991 American Women's Sports Federation All-American (Fourth Team)
- Third on Clemson's career list for blocked shots with 129
- · Led ACC in blocked shots in 1990 and 1991
- Third on the school's list for career rebound average (9.8)
- $\bullet$  Led ACC in rebounding and was ranked 16th nationally with 285 rebounds in
- Eighth on Clemson's career list for best field goal percentage (.505)
- 13th on Clemson's career list for most rebounds with 570
- Holds Clemson record for most rebounds in an NCAA Tournament game with 19 versus Providence on March 16, 1991
- · A member of two all-tournament teams during her career
- Recorded a double-double against Alabama State scoring 27 points while pulling down 20 rebounds on 11-24-90
- Fourth on Clemson's single-season blocked shot list with 69 (1989-90).



**CHERON WELLS** 1990-1992 Guard Dayton, OH

- 1992 Second-Team All-ACC
- In 1991, she became first Clemson player to be named to an NCAA Tournament All-Region Team when she was named to the NCAA East Regional Team
- Participated in the 1992 U.S. Olympic Trials
- 1992 American Women's Federation All-American, Third-Team
- Finished career 20th on the Clemson career list for most points with 930 in only two years of play
- 1991 ACC All-Tournament Team
- 1991 American Women's Sports Federation All-American (Honorable
- Clemson's leading scorer in 1990-91 and 1991-92
- Clemson's MVP in 1991 and 1992.



JESSICA BARR 1992-1994 Forward Batesburg, SC

- 1993-94 Kodak All-American
- 1993-94 Basketball America All-American
- 1994 ACC Player-of-the-Year and the first player in Clemson history to win this honor.
- First-Team All-ACC in 1994
- ACC All-Tournament Team 1993-1994
- District III Kodak All-American Team
- ACC All-Tournament Team (First-Team)
- State of South Carolina's Female Amateur Athlete-of-the-Year
- Scored 594 points in 1993-94, the sixth most in a single season in Clemson history
- Led the team and the ACC in scoring (19.8 ppg.)
- Second in the ACC in field goal pct. (237-429) .552
- Named to the All-Tournament team at the UNLV Tournament in 1993-94
- Named MVP of the Hilton Head Tournament in Hilton Head, SC even though Clemson finished second in the tournament
- Became only the third player in Clemson history to lead the Lady Tigers in scoring, rebounding and field goal percentage in a single season; The other two players that accomplished this feat are Barbara Kennedy (1982) and Shandy Brvan (1993)
- Selected to the ACC 50-Year Anniversary Team in 2002.





TARA SAUNOOKE 1991-1995 Guard/Forward Asheville, NC

- First-Team All-Atlantic Coast Conference in 1995
- Holds the Clemson record for most three-point goals in a career (252)
- Eighth on the school's career list for most points scored with 1,462
- Finished career 10th on the Clemson career list for most field goals made with 497
- First on the school's career list for most three-point goals per game (2.08), most three-point goals attempted (586) and best three point field goal pct. (.430)
- Tied for second on the school's career record list for best free throw pct. (.812).



LAURA COTTRELL 1993-1997 Forward Hayesville, NC



- Named MVP at the 1996 ACC Tournament, Clemson's first-ever ACC Basketball Championship
- Named MVP at the 1996-97 Boise State Tournament
- Became the 15th Clemson player to reach the 1,000-point plateau in a career. She accomplished this feat against Texas on 2-1-97
- The fifth player to reach the 1,000 point, 800 rebound club in Clemson history
- Fifth all-time Clemson rebounder with 808
- 16th on the Clemson career list for most points with 1,108
- Finished career fifth on the Clemson career list for most three-point field goals with 51



STEPHANIE RIDGEWAY 1994-1996 Guard

Monroe, GA

- First-Team All-Atlantic Coast Conference in 1996
- 1996 District III All-American
- Finished career 23rd on the school's career list for most points scored with 872
- Ninth on the Clemson career list for best scoring average, 14.1
- 1996 All-ACC Tournament Team
- Co-Captain of Clemson's first Atlantic Coast Conference Championship team in 1996
- MVP at the Texas-Arlington Tournament in the 1995-96 season.



AMY GEREN 1995-1999 Guard Cleveland, TN

- First-Team All-ACC in 1998 and 1999
- National Three-Point Shooting Contest Champion
- Participant in the WBCA All-Star Game
- 12th on the Clemson career list for most points with 1,402
- First on the Clemson career list for best free throw pct. with an .848 mark
- Led the ACC in free throw pct. in 1998-99
- Led the team in scoring in 1998 and 1999
- Led the team in free throw shooting 1996, 1998, and 1999
- Starter on two ACC Championship teams
- Inducted into the Clemson Athletic Hall of Fame in 2007.



ERIN BATTH 1997-2001 Center

Marietta, GA

- Second-Team All-ACC in 2001
- Defensive All-American, Second-Team in 2000 and 2001
- Drafted by the Cleveland Rockers of the WNBA
- She was the 59th pick overall, the 11th selection in the fourth round
- First Clemson player to be drafted in the WNBA draft
- Member of the ACC's All-Defensive Team in 2000 and 2001
- 25th all-time leading scorer in Clemson history with 972 points
- Clemson's eighth all-time leading rebounder with 722
- Seventh all-time leading shot blocker with 111 blocked shots.



ITORO UMOH 1995-1999 Guard Hephzibah, GA

- First-Team All-ACC in 1999
- Unanimous ACC Tourney MVP (1999)
- Kodak District II All-American
- 1999 Honorable Mention All-American by the Associated Press
- 11th on the Clemson career list for most points with 1,409
- 16th on the Clemson career list for most rebounds with 543
- Third on the school's career list for most assists with 459
- Fourth on Clemson's career list for most steals with 265
- Had a triple-double vs. Wake Forest on January 17, as she had 12 points, 10 assists and 11 rebounds
- Participant in the WBCA All-Star Game in 1999
- Scored 54 points in the 1999 ACC Tournament, 26 points in the Championship game vs. North Carolina on 3-1-99
- Selected to the ACC 50-Year Anniversary Team in 2002
- Participated in the 2004 Olympic Games and the 2006 FIBA World Championships as a member of the Nigerian national team
- Inducted into the Clemson Athletic Hall of Fame in 2008.
- Named Head Coach in 2010



CHRISSY FLOYD 1999-2003 Guard Laurens, SC

- Finished her career with 1,937 points, second on the Clemson career list
- Named first team All-ACC in 2002 and 2003 and was a second-team selection in 2000 and 2001
- Became only the fourth person in ACC history to be named All-ACC for four seasons
- Finished 25th on the ACC Career list for most points scored with 1,937
- Finished her career with 218 steals, seventh on the Clemson career list
- Led Clemson in scoring for four straight seasons
- Became only the second player in Clemson history to lead the team in scoring for four seasons
- Finished her career in eighth place for most three-point field goals made with 124
- Named to the Atlantic Coast Conference's 50th Anniversary Team, one of only two active Clemson athletes to be named to the ACC's 50th Anniversary team at the time
- · Named Kodak District II All-American in 2001, 2002 and 2003.



2000-2004 Guard/Forward Covington, GA

- Named First-Team All-ACC in 2004
- Named Kodak Region All-America for the 2003-04 season
- $\bullet$  Led the team in scoring (17.0 ppg.) and rebounding (7.0) in 2004
- Lead the team in assists with 104 in 2004
- · Led the team in steals with 70 in 2004
- Named to the All-Tournament Team at the Great Alaska Shootout in 2004
- Clemson's 24th careeer scorer with 974 points
- First Clemson player ever to lead the team in scoring, rebounding, and assists in the same season.



2006-2010 Guard/Forward Spartanburg, SC

- •Ranked as the 5th leading scorer in Clemson's history with 1,571 points
- •Three time Lady Tiger MVP, two-time All ACC, and two-time ACC All-Defensive Team
- •23rd in NCAA history for career steals at 398
- •Member of the 1400 points and 200 assist club
- Listed as first in school's history for career steals (398) and first in steals per game (3.24)
- •The Lady Tigers' third highest rebounder at 933.
- •Finished eighth in field goals made (577), and third in field goals attempted (1534), ninth in 3 point field goals made (116)
- •Sixth in free throws made (301) and third in free throws attempted (465)
- •All ACC Freshman Team
- •Tied for first in games started with 121/123



NIKKI DIXON 2011-2015 Guard Alpharetta, GA

- •Ranked as the 5th leading scorer in Clemson's history with 1,598 points
- •Played in 118 career games, starting 90 of them
- •Recorded 1,598 points, 532 rebounds, 276 assists and 235 steals
- •One of four Tigers in Clemson history with 1,500 points, 500 rebounds, 250 assists
- •1st in school history in free throws made (441) and free throws attempted (627)
- •6th in school history in steals (234) and steals per game (1.99)
- •7th in school history in field goals attempted (1309) and 9th in field goals made (537)
- •21st in school history in career rebounds (532)
- •Led the Tigers in scoring and steals for four straight seasons

## CLEMSON ALL-TIME GREAT BARBARA KENNEDY




BARBARA KENNEDY 1978-1982 Forward Rome, GA

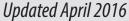
- First-Team All-ACC 1980, 1981, 1982
- ACC Tournament MVP 1981, 1982
- Still NCAA record holder for most field goals in a season with 392 in 1981-82
- •Her 908 point season of 1981-82 is still tied for 11th best in NCAA history; Her 29.3 scoring average is still 14th best in NCAA history
- ACC and Clemson all-time leader in scoring with 3,113 career points
- The ACC and Clemson's all-time leader in rebounding with 1,252
- •The ACC and Clemson's all-time career leader for most field goals (1,349), and field goal attempts (2,688)
- •Holds ACC and Clemson's single season records for most points (908), points per game (29.3), most field goals (392), field goals attempts (760), rebounds (400), and most rebounds per game (12.9)
- Led the nation in scoring in 1981-82 with a 29.2 points per game average
- For her career, had 93 20-point games, 28 30-point games, and six 40-point games
- Scored the first points in the inaugural NCAA tournament
- •SecondinNCAAtournamenthistorywithmostfieldgoalsmadeinasinglegame (20) and attempted (32)
- •Scored the first ever Women's NCAA tournament points against Penn State
- $\bullet Currently fifth on the NCAA's list for most points in a tournament game with 43 \\$
- $\bullet Member of the Clemson University Athletic Hall of Fame and Ring of Honor$
- · A member of the U.S. national team, 1982
- Played professionally in 1982
- Named to the ACC 50-Year Anniversary Team in 2002.

"BarbaraKennedyisagreatplayer.What makesBarbaradifficulttodefendisher abilitytoplaywithherbacktothebasket, orfacingup,shecanscoreineithersituation.Thebottomlineis,alotcanshoot theballbutshecanscoreandscoreand score."

- Pat Summitt, University of Tennessee



Coaches







#### Mary King 1975-1976

Mary Kennerty King served as the first head coach of the Clemson women's basketball and women's tennis teams after Athletic Director Bill McLellan announced that the university would begin women's programs in both for the 1975-

76 season. King earned a Bachelor's of Arts in secondary education from Clemson in 1973. She spent the next year teaching history and coaching girls' basketball at Russell High School in Atlanta, GA before returning to Clemson as a graduate student. The women's basketball team compiled a 14-11 record in its inaugural season under King, while the women's tennis team went 10-6 in its first year. King continued to coach the tennis team for the next six years but handed over the reins to the basketball team to Annie Tribble.



#### Annie Tribble 1976-1987

Annie Tribble was named the head coach of the Lady Tiger basketball program on May 28, 1976 and held the position until February 28, 1987. She compiled an impressive 200-135 ledger at Clemson with a 348-

147 record in 19 years of collegiate coaching. Seven times her teams collected 20 or more victories, and she guided the Lady Tigers to seven post-season tournaments.

Prior to her arrival at Clemson, Tribble spent nine seasons at Anderson Junior College, where she directed the Trojans to three National Junior College Championships and one runner-up finish. She won over 82 percent of her games at Anderson, finishing with a 155-33 record

Player honors during Tribble's reign include five All-Americans and eight all-conference players. In addition, Tribble was named the South Carolina Coach-of-the-Year in 1977 and served as the coach of the South Team for the National Sports Festival III games in 1981. A member of many collegiate steering committees, Tribble was a guiding force on the United States Olympic Committee that was instrumental in selecting the 1976 U.S. Silver Medal team.



#### Jim Davis 1987-2005

Jim Davis spent 18 seasons at the helm of the Lady Tiger basketball program, guiding Clemson to 355 victories in 552 games. He brought the program into national prominence and left as the winningest basketball coach

in Clemson history, men or women. He led the Lady Tigers to 14 NCAA Tournament appearances and 11 final national rankings.

Davis is the only Clemson basketball coach to win the ACC Championship, leading the Lady Tigers to the tournament title in 1996 and 1999. He finished with 51 wins over top 25 teams, and his teams won at least 20 games in 11 of his 18 seasons with Clemson.

Under Davis' direction, 16 former Lady Tigers achieved All-ACC status. Included in the list was Jessica Barr, the 1994 ACC Player-of-the-Year. Davis coached Itoro Umoh, a former assistant coach under him, to three All-ACC seasons and former great Chrissy Floyd to four All-ACC seasons.

Davis also coached two ACC Tournament MVPs in Laura Cottrell and Umoh. Cottrell claimed the honors in 1996 when Davis led the Lady Tigers to their first ever ACC Championship. Umoh was named MVP in 1999 when Davis and the Lady Tigers claimed their second conference ittle. Clemson had four selections to the ACC's 50-Year Anniversary team in 2002, and three of the four played under Davis.

In 2002-03, Davis' team did not make postseason play for the first time in 16 years under his direction. That is quite an accomplishment when you consider the duration of his tenure with the Lady Tigers. The 2001-02 season saw Davis win his 300th game at Clemson. The Lady Tigers finished the year with a 17-12 record overall, and another NCAA appearance.

In the 2000-01 season, Clemson advanced to the NCAA Tournament's second round, and the Lady Tigers finished the season with a 21-10 record overall. Clemson was ranked 22nd in both the USA Today and Associated Press final polls. The Lady Tigers also had four wins over top 25 teams. The 1999-2000 season Clemson finished with a 19-12 record overall and advanced to the NCAA Tournament's second round.

The 1998-99 season was a record-breaking year as the Lady Tigers finished with a 26-6 record overall and the school's second ACC Championship in four years. His team also advanced to the NCAA's Final 16, his fourth visit to this level in his Clemson career. Clemson was also seeded second in the Mideast Region, the highest seed in the school's history. The Lady Tigers also were ranked 10th in the final Associated Press poll, the highest finish for the Lady Tigers ever in that poll.

The 1997-98 season was a record-breaking year as the Lady Tigers set the school record for most ACC wins (12) in a single season as Clemson finished with a 25-8 record overall. The Lady Tigers also went undefeated at home (13-0) for the first time in school history. The Lady Tigers finished 14th in the Associated Press poll and 21st in the USA Today listing.

In 1996-97, Davis became the school's winningest coach. He also guided the Lady Tigers to another NCAA Tournament appearance. The 1996-97 Lady Tigers finished ranked 21st in the Associated Press poll and 25th in the USA Today listing.

At the 1996 ACC Tournament, Davis led his fourthseeded Lady Tigers to the championship with victories over North Carolina, Virginia, and Duke, the school's first ACC Championship.

Clemson finished the magical 1995-96 season with a 23-8 record overall, then tied for the second most victories in a season by a Clemson team. Clemson was seeded third in the 1996 NCAA Midwest region. The Lady Tigers also finished 14th in the 1996 final Associated Press poll.

In 1991, Davis led the Lady Tigers to the NCAA Tournament's Elite Eight, before Clemson lost in the finals of the East Regional. It was the farthest Clemson ever advanced in a women's postseason national tournament.

The Lady Tigers concluded the 1990-91 season with a 22-11 record overall, and ranked 21st in the final Associated Press poll, and eighth in the final USA Today poll. The eighth-place ranking is the highest the Lady Tigers have ever been ranked in any poll at any time.

In 1989 and 1990, the Lady Tigers advanced to the NCAA Tournament's Final 16. In 1990, he was named ACC Coach-of-the-Year, the first of two selections (1994 the other) for Davis.

In 1987-88, his rookie campaign at Clemson, Davis put his stamp on the Lady Tiger program in unprecedented fashion. In one short year, he tripled the number of wins of the 1986-87 team by turning a 7-21 club into a 21-9 squad in 1987-88, and it was also the best turnaround season in the history of the ACC.

Davis became the third women's basketball coach in Clemson history on April 1, 1987, another illustrious step in a career that saw him excel on every level of coaching from junior high school to head coaching at a major college.

Davis graduated from Tennessee Wesleyan in 1970 with a B.S. degree in health and physical education. After doing graduate work at East Tennessee State, he received his master's degree in supervision and administration from Tennessee Tech in 1975.

In 1996, Davis was inducted into the Tennessee Junior and Community College Athletic Association (TJCCAA) Hall-of-Fame. In the fall of 1996, he was inducted into Tiger Brotherhood, an honorary fraternity

that promotes high standards of social and ethical conduct while recognizing in its members an earnest devotion to Clemson, coupled with the integrity of character commensurate with a typical Clemson gentleman or lady. Davis was also inducted into the Clemson Athletic Hall of Fame in the fall of 2008.

He is currently the head coach at his alma mater, Tennessee Tech.



#### Cristy McKinney 2005-2010

Cristy McKinney served as head coach of the program for five seasons from 2005-06 until 2009-10. McKinney coached one of Clemson's best players in Lele Hardy.

McKinney coached Hardy to two All-ACC seasons and two ACC All-Defensive team selections. Hardy ended her career ranked fith in Clemson history in scoring, third in rebounding, and first in steals. Her 398 steals ranked 23rd in NCAA Division-I history when she ended her career in 2009-10.

McKinney improved on the win totals in three of her five seasons, and led Clemson to its first home winning mark in ACC play since the 2002-03 season in 2009-10 when the Tigers went 4-3 in league play and 9-5 at home overall.

Prior to her time at Clemson, McKinney spent nine seasons at Rice, where her teams won 20 or more games six times. McKinney attended NC State where she played under Kay Yow. McKinney still holds freshman scoring records for the Wolfpack, and she ended her career with more than 1000 points and 500 rebounds.



#### Itoro Coleman 2010-12

Itoro Coleman spent three seasons as the head coach of the program. She compiled a career record of 25-63 in three seasons as Clemson's head coach, and a 10-38 record against ACC teams.

38 record against ACC teams. She led Clemson to an

historic win at No. 21 North Carolina, the first signature win as a head coach, during the 2011-12 season. It was Clemson's first win against a ranked team on the road since the 2003-04 season, and the Lady Tigers held the Heels to their fewest points in school history at home in the 52-47 win.

Defensively, Coleman's team took 23 charges in 2011-12, and set a school record for shot-blocking with 168, which ranked fourth-best in the nation.

As a player at Clemson, she led the Lady Tigers to a pair of ACC Tournament championships as the team's point guard. Clemson won the conference title her freshman year, 1995-96, and her senior year, 1998-99. She was the tournament's MVP as a senior, in addition to a first-team All-ACC selection.

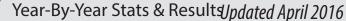
That same season, she was an honorable mention AP All-American. She was selected to the ACC's 50-Year Anniversary team in 2002, one of just four Clemson players honored by the conference. Coleman still ranks 11th in Clemson history in scoring (1,409 points), fourth in games played (127), second in free throws made, third in assists, and first in assist-to-turnover ratio (1.73).

Clemson had a record of 93-33 in her four years as a player, the most wins in Clemson history for a senior class. Her senior class won the only two ACC Championships in school history, played in four NCAA Tournaments, including one Sweet 16 season, and all four of her teams were ranked in the final top-25, including a final #10 AP rank in 1999. She was inducted into the Clemson Athletic Hall of Fame as a player in 2008.



/ /													
Voor		G	EC ECA	Det	SEC ECA	Pct.	FT-FTA	Det	Pob /Ava	Mar	AS-TO	BS-ST	Pts/Avg.
<u>Year</u> 1975-76	Clemson Opponent	24 24	FG-FGA 705-1743 656-1737	Pct. .404 .378	3FG-FGA NA NA	NA NA	280-478 334-527	Pct. .588 .634	Reb./Avg. 1296-54.0 1213-50.5	<u>Mar.</u> +3.5	380-NA 285-NA	NA-NA NA-NA	1690-70.4 1648-68.7
1976-77	Clemson Opponent	31 31	1068-2416 834-2227	.442 .374	NA NA	NA NA	397-618 384-645	.642 .595	1692-54.6 1429-46.1	+8.5	658-NA 374-NA	NA-354 NA-294	2533-81.7 2052-66.2
1977-78	Clemson Opponent	32 32	1160-2433 913-2323	.477 .393	NA NA	NA NA	403-618 475-768	.652 .618	1650-51.6 1397-43.7	+7.9	549-NA 406-NA	NA-378 NA-296	2723-85.1 2301-71.9
1978-79	Clemson Opponent	30 30	1003-2216 821-1967	.453 .417	NA NA	NA NA	363-546 409-647	.665 .632	1331-44.4 1284-42.8	+1.6	545-620 395-752	101-385 69-287	2369-79.0 2051-68.1
1979-80	Clemson Opponent	36 36	1257-2685 1072-2385	.468 .449	NA NA	NA NA	416-661 680-1026	.629 .663	1634-45.4 1489-41.4	+4.0	719-807 602-811	112-410 102-407	2932-81.4 2825-78.5
1980-81	Clemson Opponent	31 31	975-2273 847-1979	.428 .428	NA NA	NA NA	414-639 487-706	.648 .690	1415-45.6 1312-42.3	+3.3	565-568 463-271	84-341 69-276	2381-76.8 2164-69.8
1981-82	Clemson Opponent	32 32	1093-2402 935-2136	.455 .438	NA NA	NA NA	330-487 463-692	.678 .669	1440-45.0 1296-40.5	+4.5	649-629 446-711	122-296 60-322	2516-78.6 2313-72.3
1982-83	Clemson Opponent	29 29	895-2085 876-1919	.429 .456	NA NA	NA NA	369-553 548-774	.666 .708	1170-40.3 1328-45.8	-5.5	538-547 500-579	126-242 73-233	2159-74.4 2300-79.3
1983-84	Clemson Opponent	31 31	993-2118 920-2105	.469 .437	NA NA	NA NA	505-754 443-669	.670 .662	1344-43.4 1252-40.4	+3.0	604-579 467-583	130-298 86-257	2491-80.4 2283-73.6
1984-85	Clemson Opponent	27 27	890-1827 784-1842	.487 .426	NA NA	NA NA	383-596 391-545	.643 .717	1193-44.3 1036-38.4	+5.9	558-589 433-549	135-283 72-245	2163-80.1 1959-72.6
1985-86	Clemson Opponent	28 28	883-1833 864-1928	.482 .448	NA NA	NA NA	447-643 412-631	.695 .653	1174-41.9 1106-39.5	+2.4	495-570 499-489	88-210 80-275	2213-79.0 2140-76.4
1986-87	Clemson Opponent	28 28	846-1890 885-1794	.448 .493	NA NA	NA NA	338-545 404-588	.620 .687	1063-38.0 1141-40.8	-2.8	509-518 527-572	69-298 72-275	2030-72.5 2174-77.6
1987-88	Clemson Opponent	30 30	884-1936 716-1629	.457 .440	41-117 50-175	.350 .286	427-622 473-675	.686 .701	1191-39.7 1032-34.4	+5.3	523-563 435-686	52-339 77-236	2236-74.5 1955-65.2
1988-89	Clemson Opponent	31 31	909-2051 797-1852	.443 .430	41-117 71-223	.350 .318	433-624 399-578	.694 .690	1243-40.1 1184-38.2	+1.9	532-512 462-669	48-365 82-277	2292-73.9 2064-66.6
1989-90	Clemson Opponent	32 32	857-1963 763-1889	.437 .404	55-129 63-224	.426 .281	495-788 519-771	.628 .673	1378-43.1 1209-37.8	+5.3	491-617 444-642	162-345 69-270	2264-70.8 2108-65.9
1990-91	Clemson Opponent	33 33	895-2141 775-1937	.418 .400	98-264 81-264	.371 .307	463-689 516-748	.672 .690	1380-41.8 1313-39.8	+2.0	438-601 427-704	127-355 78-253	2351-71.2 2147-65.1
1991-92	Clemson Opponent	31 31	912-2066 740-1705	.441 .434	159-395 80-241	.403 .332	398-619 511-732	.643 .698	1229-39.6 1174-37.9	+1.7	491-490 428-684	44-346 53-242	2381-76.8 2071-66.8
1992-93	Clemson Opponent	30 30	827-1868 756-1751	.443 .432	159-457 92-302	.348 .305	408-608 399-590	.671 .676	1142-38.1 1142-38.1	0.0	462-520 449-621	62-333 53-270	2221-74.0 2003-66.8
1993-94	Clemson Opponent	30 30	836-1829 631-1616	.457 .390	113-308 99-330	.367 .300	361-545 481-744	.662 .647	1163-38.8 1116-37.2	+1.6	440-495 378-621	100-334 61-238	2146-71.5 1842-61.4
1994-95	Clemson Opponent	32 32	895-1970 715-1901	.454 .376	100-267 134-424	.375 .376	535-747 504-750	.716 .672	1381-43.2 1163-36.3	+6.9	465-594 453-620	117-328 73-267	2425-75.8 2068-64.6
1995-96	Clemson Opponent	31 31	840-1892 674-1766	.444 .382	99-282 115-405	.351 .284	487-739 470-759	.659 .619	1316-42.5 1191-38.4	+4.1	427-592 403-671	107-326 80-265	2266-73.1 1933-62.4
1996-97	Clemson Opponent	30 30	726-1769 634-1584	.410 .400	74-274 132-454	.270 .291	454-651 492-712	.697 .691	1198-39.9 1088-36.3	+3.6	355-544 359-577	69-273 81-260	1980-66.0 1892-63.1
1997-98	Clemson Opponent	33 33	886-2092 697-1770	.424 .394	107-307 145-436	.349 .333	492-703 481-747	.700 .644	1359-41.2 1177-35.7	+5.5	446-558 427-691	103-347 67-238	2371-71.8 2020-61.2
1998-99	Clemson Opponent	32 32	848-2012 636-1760	.421 .361	105-338 112-423	.311 .265	533-764 487-732	.689 .665	1364-42.6 1177-36.8	+5.8	449-477 361-632	112-312 79-205	2334-72.9 1871-58.5
1999-00	Clemson Opponent	31 31	690-1768 666-1709	.390 .390	99-339 146-543	.292 .269	465-663 392-592	.701 .662	1132-36.5 1202-38.8	-2.3	369-482 434-620	94-292 73-228	1944-62.7 1870-60.3
2000-01	Clemson Opponent	31 31	782-1871 725-1753	.418 .414	144-417 148-459	.345 .322	481-676 397-605	.712 .656	1142-36.8 1196-38.6	-1.8	466-534 448-671	62-309 80-259	2189-70.6 1995-64.4
2001-02	Clemson Opponent	29 29	685-1723 661-1585	.398 .417	125-391 141-404	.320 .349	432-623 347-578	.693 .600	1056-36.4 1123-38.7	-2.3	354-438 416-576	85-272 74-214	1927-66.4 1810-62.4
_2002-03	Clemson Opponent	29 29	702-1735 642-1666	.405 .385	109-345 125-426	.316 .293	380-540 442-670	.704 .660	1096-37.8 1163-40.1	-2.3	412-504 369-545	131-254 66-257	1893-65.3 1851-63.8
2003-04	Clemson Opponent	29 29	673-1682 697-1790	.400 .389	132-426 178-584	.310 .305	431-618 362-568	.697 .637	1124-38.8 1168-40.3	-1.5	358-481 452-475	122-198 81-264	1909-65.8 1934-66.7

## WOMEN'S BASKETBALL Year-By-Year Stats & Results Jpdated April 2016





Year		G	FG-FGA	Pct.	3FG-FGA	Pct.	FT-FTA	Pct.	Reb./Avg.	Mar.	AS-TO	BS-ST	Pts/Avg.
2004-05	Clemson Opponent	28 28	638-1710 689-1710	.373 .403	155-504 170-536	.308 .317	305-430 401-620	.709 .647	1121-40.0 1140-40.7	-0.7	359-569 441-480	100-222 66-291	1736-62.0 1949-69.6
2005-06	Clemson Opponent	29 29	733-1739 771-1831	.422 .421	154-443 161-453	.348 .355	301-451 497-745	.667 .667	1079/37.2 1203/41.5	-4.3	482-599 433-492	147-233 52-318	1921/66.2 2200/75.9
2006-07	Clemson Opponent	30 30	808-1945 764-1809	.415 .422	147-431 162-508	.341 .319	309-501 492-709	.617 .694	1132/37.7 1257/41.9	-4.2	447-531 444-580	122-329 96-258	2072/69.1 2182/72.7
2007-08	Clemson Opponent	31 31	752-1992 787-1857	.378 .424	109-414 157-497	.263 .316	306-467 466-685	.655 .680	1180/38.1 1326/42.8	-4.7	410-580 463-628	100-340 124-283	1919/61.9 2197/70.9
2008-09	Clemson Opponent	31 31	763-1938 720-1788	.394 .403	141-487 111-389	.290 .285	329-466 541-756	.706 .716	1173/37.8 1259/40.6	-2.8	420-546 382-579	137-308 99-205	1996/64.4 2092/67.5
2009-10	Clemson Opponent	31 31	735-1933 752-1803	.380 .417	135-478 129-381	.282 .339	362-561 499-713	.645 .700	1217/39.3 1258/40.6	-1.3	445-617 370-615	156-316 114-318	1967/63.5 2132/68.8
2010-11	Clemson Opponent	30 30	666-1741 760-1885	.383 .403	191-568 179-539	.336 .332	273-434 378-581	.629 .651	1174/39.1 1218/40.6	-1.5	407-646 424-501	139-231 108-308	1796/59.9 2077/69.2
2011-12	Clemson Opponent	28 28	579-1555 655-1716	.372 .382	87-315 154-504	.276 .306	274-450 360-587	.609 .613	1079/38.5 1189/42.5	-4.0	359-599 412-492	169-227 117-330	1519/54.2 1824/65.1
2012-13	Clemson Opponent	30 30	608-1642 693-1778	.370 .390	78-308 150-506	.253 .296	337-513 363-545	.657 .666	1074/35.8 1216/40.5	-4.7	336-581 415-526	143-257 101-300	1631/54.4 1899/63.3
2013-14	Clemson Opponent	32 32	712-1723 751-1841	.413 .408	113-354 194-587	.319 .330	351-550 418-598	.638 .699	1071/33.5 1236/38.6	-5.2	394-500 433-470	122-221 117-243	1888/59.0 2114/66.1
2014-15	Clemson Opponent	30 30	620-1666 751-1764	.372 .426	160-549 184-504	.291 .365	368-494 447-646	.745 .692	962/32.1 1286/42.9	-10.8	306-493 428-492		88/58.9 33/71.1
2015-16	Clemson Opponent	30 30	591-1677 693-1650	.352 .420	99-395 194-555	.251 .350	287-465 444-635	.617 .699	1005/33.5 1196/39.9	-6.4	299-520 413-496	106-241 100-246	1568/52.3 2024/67.5

				Year-	By-Year Result	s						
		Conf. Games		ACC Trn.	Non-Conf Games	Home	Away	Neut	Final Po	olls USA	Overall	
Year	Coach	W-L	Pct.	W-L	W-L	W-L	W-L	W-L	AP To		W-L	Pct.
1975-76	Mary King	VV-L	— FCL.			6-2	4-4	4-5	- AF IC	uay	14-11	.560
1976-77	Annie Tribble					9-3	9-2	4-5 4-4			22-9	.709
1977-78	Annie Tribble	4-4 (4th)	.500	1-1	16-6	16-1	4-7	1-3	_	_	21-11	.656
1978-79	Annie Tribble	6-2 (3rd)	.750	1-1	13-7	13-3	5-5	2-2	_	_	-20-10	.667
1979-80	Annie Tribble	6-3 (3rd)	.667	1-1	17-8	13-1	6-8	5-3	_	_	24-12	.667
1980-81	Annie Tribble	6-1 (1st)	.857	1-1	16-6	15-2	5-5	3-1	20	_	23-8	.742
1981-82	Annie Tribble	6-3 (4th)	.667	2-1	12-8	10-3	3-7	7-2	-	_	20-12	.625
1982-83	Annie Tribble	5-8 (5th)	.385	1-1	6-8	7-8	3-7	2-2	_	_	12-17	.413
1983-84	Annie Tribble	9-5 (3rd)	.643	0-1	12-4	9-2	8-5	4-3	_	_	21-10	.677
1984-85	Annie Tribble	8-6 (4th)	.571	0-1	10-2	9-4	6-3	3-2	_	_	18-9	.667
1985-86	Annie Tribble	4-10 (6th)	.286	0-1	8-5	8-6	3-8	1-2	_	_	12-16	.429
1986-87	Annie Tribble	3-11 (7th)	.214	0-1	4-9	4-8	2-11	1-2	_	_	7-21	.250
1987-88	Jim Davis	8-6 (4th)	.571	1-1	12-2	12-2	7-6	2-1	_	20	21-9	.700
1988-89	Jim Davis	9-5 (3rd)	.643	1-1	10-5	9-3	7-7	4-1	_	13	20-11	.645
1989-90	Jim Davis	10-4 (3rd)	.714	1-1	11-5	12-4	7-4	3-2	_	19	22-10	.688
1990-91	Jim Davis	8-6 (4th)	.571	2-1	12-4	11-3	5-6	6-2	21	8	22-11	.667
1991-92	Jim Davis	9-7 (3rd)	.563	1-1	11-2	12-2	6-7	3-1	20	19	21-10	.677
1992-93	Jim Davis	8-8 (T4th)	.500	1-1	10-2	11-2	5-8	3-1	-	-	19-11	.633
1993-94	Jim Davis	11-5 (3rd)	.688	1-1	8-4	11-2	6-6	3-2	_	22	20-10	.667
1994-95	Jim Davis	9-7 (5th)	.561	0-1	12-3	11-3	5-5	5-3	_	-	21-11	.656
1995-96	Jim Davis	9-7 (4th)	.561	3-0	11-1	12-3	7-5	4-0	14	17	23-8	.742
1996-97	Jim Davis	8-8 (6th)	.500	2-1	9-2	9-3	4-5	6-3	21	25	19-11	.633
1997-98	Jim Davis	12-4 (2nd)	.750	2-1	11-3	13-0	6-6	6-2	14	21	25-8	.758
1998-99	Jim Davis	11-5 (T3rd)	.688	3-0	12-1	14-2	8-3	4-1	10	13	26-6	.813
1999-00	Jim Davis	9-7 (4th)	.563	0-1	10-5	9-3	8-6	2-3	-	-	19-12	.613
2000-01	Jim Davis	10-6 (2nd)	.625	1-1	11-4	10-3	7-5	4-2	22	22	21-10	.677
2001-02	Jim Davis	9-7 (T3rd)	.562	0-1	8-5	12-2	4-8	1-2			17-12	.586
2002-03	Jim Davis	5-11 (7th)	.312	1-1	9-4	8-5	3-8	3-2	_	_	14-15	.483
2003-04	Jim Davis	7-9 (T5th)	.438	0-1	10-3	9-5	7-6	1-1	_	_	17-12	.586
2004-05	Jim Davis	2-12 (11th)	.143	0-1	6-8	6-7	2-10	0-3	_	_	8-20	.286
2005-06	Cristy McKinney	2-12 (12th)	.143	0-1	6-8	6-9	2-8	0-4	-	_	8-21	.276
2006-07	Cristy McKinney	4-10 (9th)	.286	0-1	8-7	7-8	4-9	1-1	_	_	12-18	.400
2007-08	Cristy McKinney	4-10 (9th)	.286	1-1	7-8	5-9	4-9	3-1	_	_	12-19	.378
2008-09	Cristy McKinney	2-12 (t-10)	.143	1-1	12-5	7-9	5-7	2-1	_	_	14-17	.455
2009-10	Cristy McKinney	4-10 (11th)	.286	0-1	9-8	9-5	3-11	1-2	_	-	13-18	.419
2010-11	Itoro Coleman	3-11 (11th)	.214	0-1	7-9	8-8	2-9	0-3	-	-	10-20	.333
2011-12	Itoro Coleman	2-14 (12th)	.125	0-1	4-8	3-12	3-10	0-1	-	-	6-22	.214
2012-13	Itoro Coleman	5-13 (t-9th)	.278	0-1	4-8	5-10	3-8	1-3	-	-	9-21	.300
2013-14	Audra Smith	4-12 (t-12th)	.250	1-1	9-7	7-9	4-8	2-2	-	-	13-21	.406
2014-15	Audra Smith	1-15 (t-15th)	.063	0-1	8-6	9-7	0-10	0-4	-	-	9-21	.300
2015-16	Audra Smith	0-16 (15th)	.000	0-1	4-10	3-12	1-11	0-3			4-26	.133
King Totals		_	_			6-2	4-4	4-5	-	-	14-11	.560
Tribble Total	S	57-53	.518	7-10	114-63	113-41	54-68	33-26			200-135	.597
Davis Totals		154-124	.554	20-16	183-63		104-111	60-32			355-197	.643
McKinney To	otals	16-54	.229	2-5	42-36	34-40	18-44	7-9			59-93	.388
Coleman Tot		10-38	.208	0-3	15-25	16-30	8-27	1-7	-	-	25-63	.284
Smith Totals		5-43	.104	1-3	21-23	19-28	5-29	2-9	-	-	26-68	.277
Overall Total		242-302	.445	30-36	367-204	370-188		107-81			680-565	.546

							I			
Scoring Leaders Year Name, Class FG	3FG FT	Pts. Avg.	1999-00 Erin Batth, JR	230		7.4	1993-94 Tara Saunooke, JR	67	163	.411
1975-76 Janet Forester, FR 234	79	547 22.8	2000-01 Erin Batth, SR 2001-02 Maggie Slosser, SO	260 150		8.7 5.2	1994-95 Tara Saunooke, SR 1995-96 Laura Cottrell, JR	73 29	180 68	.406 .426
1976-77 Donna Forester, JR 245	121	611 19.7	2001-02 Maggie Slossel, 30 2002-03 Amanda White, FR	176		6.1	1996-97 Laura Cottrell, SR	15	46	.326
1977-78 Donna Forester, SR 290	79	659 20.6	2003-04 Lakeia Stokes, SR	202		7.0	1997-98 Amy Geren, JR	70	176	.398
1978-79 Barbara Kennedy, FR	227	87 541 <b>18</b>	2004-05 Amanda White, JR	174		6.2	1998-99 Amy Geren, SR	54	157	.344
1979-80 Barbara Kennedy, SO	382	89 853 <b>2</b> 8	2005-06 Maxienne White, SO	192		6.6	1999-00 Angie Cossey, SR	33	98	.337
1980-81 Barbara Kennedy, JR	348	115 81122	2006-07 Lele Hardy, FR	202		7.0	2000-01 Nuria Forns, SR	37	99	.374
1981-82 Barbara Kennedy, SR	392	124 908 <b>29</b>	2007-08 Lele Hardy, SO	220		7.1	2001-02 Marci Glenney, SR	27	59	.458
1982-83 M.A. Cubelic, SR 183 1983-84 Janet Knight, SO 213	53 86	419 14.4 512 17.1	2008-09 Lele Hardy, JR	261		8.4	2002-03 Julie Aderhold, JR	26	69	.377
1984-85 Janet Knight, SO 232	80	544 20.1	2009-10 Lele Hardy, SR 2010-11 Jasmine Tate, SR	246 210		7.9 7.0	2003-04 Julie Talley, SO 2004-05 Julie Talley, JR	43 37	114 101	.377 .366
1985-86 M. Ashworth, SR 143	127	413 15.3	2011-12 Quinyotta Pettaway, SO	202		7.0	2005-06 Julie Talley, SR	58	143	.406
1986-87 K.A. Jenkins, SO 214	75	503 18.0	2012-13 Quinyotta Pettaway, JR	258		8.9	2006-07 Tasha Taylor, JR	26	67	.388
1987-88 K.A. Jenkins, JR 177	0 63	417 13.9	2013-14 Quinyotta Pettaway, SR	165		6.3	2007-08 Kirstyn Wright, FR	32	108	.296
1988-89 L. Greenwood, SR 152	2 78	384 14.8	2014-15 Nikki Dixon, SR	165		5.5	2008-09 Bryelle Smith, FR	22	58	.379
1989-90 Kerry Boyatt, FR 159	40 132	490 15.3	2015-16 Aliyah Collier, FR	179		6.0	2009-10 Sthefany Thomas, JR	31	91	.341
1990-91 Cheron Wells, JR 186 1991-92 Cheron Wells, SR 182	17 75 25 78	464 14.1 466 15.0	Field Cool Demonstrate London				2010-11 Kirstyn Wright, SR	65	166	.392
1991-92 Chefort Wells, 3K 162	0 113	561 18.7	Field Goal Percentage Leaders  Year Name, Class	FG	FGA	Pct.	2011-12 Kelly Gramlich, FR 2012-13 Kelly Gramlich, SO	33 31	113 90	.292 .344
1993-94 Jessica Barr, SR 237	16 104	594 19.8	1975-76 Vicky Burton, JR	116	256	.453	2013-14 Kelly Gramlich, JR	66	186	.355
1994-95 Tara Saunooke, SR 194	73 110	571 17.8	1976-77 Bobbie Mims, FR	148	280	.529	2014-15 Fran. Tagliapietra, FR	14	36	.389
1995-96 S. Ridgeway, SR 181	14 84	460 15.3	1977-78 Gretchen Becker, FR	164	301	.545	2015-16 Victoria Cardaci, SO	52	179	.291
1996-97 Itoro Umoh, SO 142	9 98	391 13.0	1978-79 Cissy Bristol, SO	112	222	.505				
1997-98 Amy Geren, JR 142	70 92	446 13.5	1979-80 Barbara Kennedy, SO	382	729	.524	Free Throw Percentage Leaders			
1998-99 Amy Geren, SR 130	54 118	432 13.5	1980-81 Barbara Schmauch, SR	75	152	.493	(Min. 35 Attempts)			
1999-00 Chrissy Floyd, FR 162 2000-01 Chrissy Floyd, SO 200	7 49 42 81	380 12.3 523 16.9	1981-82 Barbara Kennedy, SR	392	760	.516	Year Name, Class	FT 70	FTA 07	Pct.
2001-02 Chrissy Floyd, JR 208	35 78	529 18.2	1982-83 Janet Knight, FR 1983-84 Julie Brickley, FR	127 89	249 155	.510 .574	1975-76 Janet Forester, FR 1976-77 Donna Forester, JR	79 121	97 161	.814 .751
2002-03 Chrissy Floyd, SR 208	40 49	505 17.4	1984-85 Janet Knight, JR	232	425	.546	1977-78 Donna Forester, SR	79	99	.798
2003-04 Lakeia Stokes, SR 162	22 147	493 17.0	1985-86 Julie Brickley, JR	157	282	.557	1978-79 Cissy Bristol, FR	48	57	.842
2004-05 Reggie Maddox, JR 94	32 47	267 9.5	1986-87 Karen Ann Jenkins, SO	214	399	.536	1979-80 Mary Anne Cubelic, FR	42	55	.764
2005-06 Maxienne White, SO	136 18	30 32010	1987-88 Karen Ann Jenkins, JR	177	315	.562	1980-81 Barbara Schmauch, SR	37	50	.740
2006-07 D'Lesha Lloyd, JR 178	0 53	409 14.1	1988-89 Michelle Bryant, SR	142	291	.488	1981-82 Cissy Bristol, SR	28	37	.757
2007-08 D'Lesha Lloyd, SR 112	2 26 40 91	252 9.0	1989-90 Jackie Farmer, JR	144	293	.491	1982-83 Janet Knight, FR	78	94	.830
2008-09 Lele Hardy, JR 186 2009-10 Lele Hardy, SR 158	40 91	503 16.2 447 14.4	1990-91 Jackie Farmer, SR	150	289	.519	1983-84 Janet Knight, SO	86	107	.804
2010-11 Kirstyn Wright, SR 126	65 50	367 12.2	1991-92 Rhonda Jackson, JR 1992-93 Shandy Bryan, SR	79 224	145 411	.545 .545	1984-85 Janet Knight, JR 1985-86 Janet Knight, SR	80 89	100 109	.800 .817
2011-12 Nikki Dixon, FR 117	32 82	348 12.4	1993-94 Jessica Barr, SR	237	429	.552	1986-87 Cheryl Nix,JR	72	87	.828
2012-13 Nikki Dixon, SO 131	15 92	369 12.7	1994-95 Laura Cottrell, SO	141	272	.518	1987-88 Louise Greenwood, JR	57	70	.814
2013-14 Nikki Dixon, JR 142	22 118	424 13.7	1995-96 Jaci Stimson, JR	106	211	.502	1988-89 Louise Greenwood, SR	78	97	.804
2014-15 Nikki Dixon, SR 147	14 149	457 15.2	1996-97 Jaci Stimson, SR	96	218	.440	1989-90 Shandy Bryan, FR	59	72	.819
2015-16 Nelly Perry, SO 131	25 86	373 14.3	1997-98 Nikki Blassingame, JR	102	198	.515	1990-91 Shandy Bryan, SO	78	98	.796
Rebound Leaders			1998-99 Nikki Blassingame, SR	140	261	.536	1991-92 Kerry Boyatt, JR	52	75 152	.693
Year Name, Class	Rebound	ls Avg.	1999-00 Chrissy Floyd, FR 2000-01 Chrissy Floyd, SO	162 200	352 446	.460 .448	1992-93 Shandy Bryan, SR 1993-94 Jessica Barr, SR	113 104	152 151	.743 .689
1975-76 Janet Forester, FR	301	12.5	2001-02 Chrissy Floyd, JR	208	459	.453	1994-95 Tara Saunooke, SR	110	130	.846
1976-77 Donna Forester, JR	400	12.9	2002-03 Maggie Slosser, JR	51	97	.526	1995-96 Amy Geren, FR	84	97	.866
1977-78 Donna Forester, SR	366	11.4	2003-04 Maggie Slosser, SR	106	212	.500	1996-97 Jaci Stimson, SR	75	90	.833
1978-79 Barbara Kennedy, FR	248	8.6	2004-05 Amanda White, JR	79	163	.485	1997-98 Amy Geren, JR	92	105	.876
1979-80 Sheila Cobb, FR	371	10.3	2005-06 Amanda Frist, SR	121	215	.563	1998-99 Amy Geren, SR	118	138	.855
1980-81 Barbara Kennedy, JR 1981-82 Barbara Kennedy, SR	306 400	9.9 12.9	2006-07 Tasha Taylor, JR	139	292	.476	1999-00 Angie Cossey,SR	68	83	.819
1982-83 Peggy Caple, SO	257	8.9	2007-08 Morganne Campbell, SO 2008-09 Whitney Hood, SO	97 94	223 203	.435 .463	2000-01 Chrissy Floyd, SO 2001-02 Chrissy Floyd, JR	81 78	99 102	.818 .765
1983-84 Peggy Caple, JR	276	8.9	2009-10 Shaniqua Pauldo, SO	144	302	.477	2002-03 Amanda White, FR	78	104	.750
1984-85 Sandy Bishop, SR	293	10.9	2010-11 Lindsey Mason, JR	72	158	.456	2003-04 Lakeia Stokes, SR	147	197	.746
1985-86 Julie Brickley, JR	191	6.8	2011-12 Quinyotta Pettaway, SO	108	231	.468	2004-05 D'Lesha Lloyd, FR	30	40	.750
1986-87 Louise Greenwood, SO	246	8.8	2012-13 Nyilah Jamison-Myers, FR	48	87	.552	2005-06 Julie Talley, SR	35	46	.761
1987-88 Louise Greenwood, JR	216	7.2	2013-14 Nyilah Jamison-Myers, SO	83	158	.525	2006-07 D'Lesha Lloyd, JR	53	71	.746
1988-89 Michelle Bryant, SR	253	9.0	2014-15 MaKayla Johnson, FR	32	72	.444	2007-08 Sthefany Thomas, FR	43	54	.796
1989-90 Jackie Farmer, SO 1990-91 Jackie Farmer, SR	285 258	8.9 11.0	2015-16 Gadson Lefft	19	41	.463	2008-09 Whitney Hood, SO	29	39 45	.744
1990-91 Jackie Farmer, Sk 1991-92 Shandy Bryan, JR	236 246	7.9	3-Point Field Goal Percentage Lead	ers			2009-10 Sthefany Thomas, JR 2010-11 Kirstyn Wright, SR	36 50	45 63	.800 .794
1992-93 Shandy Bryan, SR	258	8.6	Year Name, Class	FG FG	FGA	Pct.	2010-11 Kirstyn Wright, SK 2011-12 Shaniqua Pauldo, SR	34	63 46	.794 .739
1993-94 Jessica Barr, SR	256	8.5	1987-88 Cheryl Nix, SR	31	84	.369	2012-13 Nikki Dixon, SO	92	124	.742
1994-95 Laura Cottrell, SO	263	8.5	1988-89 Renee Bowman, FR	18	44	.409	2013-14 Chancie Dunn, SR	30	38	.789
1995-96 Laura Cottrell, JR	270	8.7	1989-90 Kerry Boyatt, FR	40	85	.471	2014-15 Shelbie Davenport, FR	38	46	.826
1996-97 Laura Cottrell, SR	205	6.8	1990-91 Kerry Boyatt, SO	64	156	.410	2015-16 Danielle Edwards, FR	57	77	.740
1997-98 Nikki Blassingame, JR	165 254	5.0	1991-92 Tara Saunooke, FR	53	113	.469				
1998-99 Nikki Blassingame, SR	254	7.9	1992-93 Tara Saunooke, SO	59	130	.454				

# WOMEN'S BASKETBALL arly Leaders Updated April 2016

**Yearly Leaders** 

\		

Name Class	Assist Lea	aders		1998-99	Itoro Umoh, SR		63	1987-88 Susan Fehling, SR	889	29.6
1975-76   Veloy Burton, FR			Assists							34.0
1967-77   Bobble Mins, FR		•			, ,					29.3
1977-78   Drema Genes, R.   195   2002 of Driversy Floyd, SR   49   1991-92 Cheron Wilsi, SR   932   1979-89   Bobble Milms, SR   195   2004-05   Regisel Maddow, JR   48   1993-94 Jescica Bars, SR   902   1981-92   Jennie Lyerly, SR   182   2006-07   Lele Hardy, FR   95   1993-94 Jescica Bars, SR   903   1981-92   Jennie Lyerly, SR   182   2006-07   Lele Hardy, FR   95   1995-95 Stephalme floghewy, SR   868   2008-283   Mellends, Arbworth, JR   108   2007-09   Lele Hardy, SR   100   1997-98 Intoo limch, JR   988-98   Mellends, Arbworth, JR   119   2010-11   Instrument Markey, SR   100   1997-98 Intoo limch, JR   988-98   Mellends, Arbworth, JR   119   2010-11   Mish Doko, HR   979-99 Entroo limch, SR   100   1998-99   Poppy SR   JR   100   1998-99   Popp								, , ,		27.1
1978-79   Drema Genec, SR   204   2003-59   Lakela Stokes, SR   70   799-29 S Shamply Byran, SR   992   1980-81   Mary Anne Cubelle, SO   119   2005-66   Tasha Taylor, SO   53   1994-65 Tas Saunocke, SR   990   2018-82   Jannel, buyerly, SR   812   2007-82   Lakela Stokes, SR   900   2018-82   Jannel, buyerly, SR   812   2007-82   Lakela Stokes, SR   900   2018-82   Jannel, buyerly, SR   812   2007-82   Lakela Stokes, SR   900   2018-82   Jannel, buyerly, SR   812   2007-82   Lakela Hurty, SR   51   51   2018-82   Jannel, buyerly, SR   812   2017-82   Lakela Hurty, SR   51   51   2018-82   Lakela Hurty, SR								· · · · · · · · · · · · · · · · · · ·		29.0
1979-98   Bobble Mirro, SR   195   2004-05   Reogle Meddou, JR   493-94 Assics Barr, SR   992   992   992   992   993-94 Assics Barr, SR   992   992   992   992   993-94 Assics Barr, SR   992   99								•		31.1
1980-81   Mary Anne Cubelic, SO		,			· · · · · · · · · · · · · · · · · · ·					30.1
1981 82   Jennie Lyerly, SR   192   2000 07   Lele Hardy, FR   59   1995 95 Stephane Ridgewys, SR   88   1982 88   Melinda Affworth, FR   108   2000 09   Lele Hardy, SR   101   1995 95 Stephane Ridgewys, SR   88   1983 89   1983 89   1995 95 Stephane Ridgewys, SR   88   1983 89   1995 95 Stephane Ridgewys, SR   198   1983 89   1995 95 Stephane Ridgewys, SR   198   1983 89   1983 89   1995 95 Stephane Ridgewys, SR   198   1983 89   1995 95 Stephane Ridgewys, SR   198   1995 95 Stephane Ridgewys, SR								· · · · · · · · · · · · · · · · · · ·		30.9
1982.83   Mellanda Ashworth, FR   108   2007-08   Lele Hardy, B   106   1997-98 Iton Umroh, 50   88.98   1988-85   Mellanda Ashworth, SR   119   1098-98   100   1099-98 Iton Umroh, SR   102   1098-98   100   1099-98 Iton Umroh, SR   100   1098-98   100   1099-98   100   1099-98   100   1099-98   100   1099-98   100   1099-98   100   1099-99   100   1099-99   100   1099-99   100   1099-99   100   1099-99   100   1099-99   100   1099-99   100   1099-99   100   1099-99   100   1099-99   100   1099-99   100		•			•			· ·		29.5
1983-84   Susar Felhing, S0										28.7
1984-85   Susan Febling, SO								· · · · · · · · · · · · · · · · · · ·		30.2
1985-86   Melinda Ashworth, SR   19   2010-11   Kirstyn Wright, SR   51   1999-00 Chrissy Floyd, SD   1052   1987-88   Susan Felting, SR   190   2012-13   Nikki Dxon, SR   47   2000 o1 Chrissy Floyd, SR   969   1988-88   Ramon Ol Neal, SR   194   2012-13   Nikki Dxon, SR   59   2000 o1 Chrissy Floyd, SR   1053   1989-99   2012-14   Nikki Dxon, SR   59   2003 o1 Chrissy Floyd, SR   1053   1999-99   2012-14   Nikki Dxon, SR   59   2003 o1 Chrissy Floyd, SR   1053   1999-99   2012-14   Nikki Dxon, SR   59   2003 o1 Chrissy Floyd, SR   1050   2014-15   Nikki Dxon, SR   50   2003 o1 Chrissy Floyd, SR   96   2014-15   Nikki Dxon, SR   50   2003 o1 Chrissy Floyd, SR   96   2004-05 Reggie Modro, SR   2014-15   Nikki Dxon, SR   50   2003 o1 Chrissy Floyd, SR   96   2004-05 Reggie Modro, SR   2014-15   Nikki Dxon, SR   2014-15		· · · · · · · · · · · · · · · · · · ·			<b>,</b> ,			· ·		31.9
1986 #87   Cheryl Nix.   R		3-			•			· · · · · · · · · · · · · · · · · · ·		29.1
1987-88   Susan Fehling, SR   190   2012-13   Nikki Dxon, SR   47   2002-03 Chrissy Floyd, JR   969   1988-89   Ramono Noal, SR   154   2014-15   Nikki Dxon, SR   47   2002-03 Chrissy Floyd, SR   966   1999-99   Abek Matres, SR   90   1991-92   Cheron Wells, SR   129   1991-92   Cheron Wells, SR   156   1993-94   Dana Puckett, SR   97   Year   Name, Class   Blacks   1993-99   Dana Puckett, SR   97   Year   Name, Class   Blacks   1993-99   Dana Puckett, SR   97   Year   Name, Class   Blacks   1993-99   Dana Puckett, SR   97   Year   Name, Class   1993-99   Dana Puckett, SR   91   Name, Puckett, SR   92   Name, Puckett, SR   91   Name, Puckett, SR										33.9
1988-99   Ramona O'Neal, SR		•								33.4
1989-09-  Peggy Sells, R		3-								36.3
1999-99-90   Jackie Mattress, SR   99   2015-16   Danielle Edwards, FR   69   2004-06 Regule Maddow, JR   877										33.3
1991-9-9-9-10-  Paper   Pape					•			l		31.3
1993-94   Dana Puckett, R		,		2013 10	Danielle Lawards, i it		0,5			29.3
1993-94   Dana Puckett, SR				Rlocked 9	Shot Laadars					29.8
1994-96 Dory Kidd, SR							Blocks	, ,		32.4
1995-90   Itoro Umoh, FR										31.1
1995-97   Itoro Umoh., SO										29.8
1997-98   Itoro Umoh. JR   136   1981-82   Peggy Caple, FR   68   2011-12 Chelsea Lindsay, FR   913   1998-99   Itoro Umoh. SR   182   1992-98   1999-90   Krystal Scott, SO   106   1983-84   Peggy Caple, JR   76   2013-14 Chelsea Lindsay, JR   1103   1998-96   1004-96   1998-96   1004-96   1998-96   1004-96   1998-96   1004-96   1004-96   1998-96   1004-96   1004-96   1998-96   1004-96   1004-96   1998-96   1004-96   1004-96   1998-96   1004-96   1004-96   1998-96   1004-96   1004-96   1998-96   1004-96   1004-96   1998-96   1004-96   1004-96   1998-96   1004-96   1004-96   1998-96   1004-96   100								•		
1999-90   Itoro Umoh. SR					•			, , ,		30.5
1999-00   Krystal Scott, SO										32.6
2000-01         Krystal Scott, JR         115         1984-85         Peggy Caple, SR         70         2014-15 Chelsea Lindsay, SR         868           2001-02         Krystal Scott, JR         199         1985-86         Julie Brickley, JR         28         2015-16 Danielle Edwards, FR         991           2002-03         Kanetra Queen, JR         97         1986-87         Louise Greenwood, SR         19           2002-04         Lakeja Stokes, SR         104         1987-88         Louise Greenwood, SR         22           2005-06         Tasha Taylor, SO         123         1989-90         Jackie Farmer, JR         69           2006-07         Christy Brown, FR         135         1990-91         Jackie Farmer, JR         18           2006-07         Christy Brown, SO         110         1991-92         Shandy Bryan, JR         18           2006-07         Christy Brown, SR         95         1992-93         Shandy Bryan, JR         18           2006-07         Christy Brown, FR         136         1993-99         Jaci Stimson, JR         28           2001-10         Keyrta Gliepie, FR         138         1993-99         Jaci Stimson, JR         32           2011-12         Chebea Lindsay, SR         67         1994-99 <td></td> <td></td> <td></td> <td></td> <td>337</td> <td></td> <td></td> <td></td> <td></td> <td>33.1</td>					337					33.1
2002-03   Kanetra Queen, R   97   1986-87   Louise Greenwood, S   22   2015-16 Danielle Edwards, FR   991   992   992   993										34.5
2002-03         Kanetra Queen, JR         97         1986-87         Louise Greenwood, SO         22         Note: Bold indicates a current player.           2003-04         Lakeia Stokes, SR         104         1988-89         Louise Greenwood, SR         22           2004-05         Reggie Maddox, JR         86         1988-89         Louise Greenwood, SR         22           2004-06         Tasha Taylor, SO         113         1999-90         Jackie Farmer, JR         69           2007-08         Christy Brown, SO         110         1991-92         Shandy Bryan, JR         18           2008-09         Tasha Taylor, SR         95         1992-93         Shandy Bryan, JR         18           2009-10         Keyrra Gillespie, FR         138         1993-94         Jaci Stimson, FR         33           2011-12         Chelsea Lindsay, FR         102         1995-95         Jaci Stimson, JR         22           2013-14         Chelsea Lindsay, JR         16         1998-99         Jaci Stimson, JR         25           2013-15         Chelsea Lindsay, SR         67         1998-99         Parksth, FR         21           2013-16         Chelsea Lindsay, SR         67         1998-99         Parksth, FR         29										28.9
2003-04         Lakeia Stokes, SR         104         1987-88         Louise Greenwood, JR         19           2004-05         Reggie Maddox, JR         86         1988-89         Louise Greenwood, SR         22           2006-06         Tasha Taylor, SO         123         1989-99         Jackie Farmer, JR         69           2007-07         Christy Brown, SO         110         1991-99         Jackie Farmer, SR         60           2008-09         Tasha Taylor, SR         95         1992-93         Shandy Bryan, JR         18           2009-10         Keyrra Gillespie, FR         138         1993-94         Jackie Stimson, FR         33           2010-11         Bryelle Smith, JR         99         1994-95         Kerri Thomas, FR         36           2011-12         Chelsea Lindsay, FR         102         1995-96         Jackie Stimson, JR         32           2013-13         Chelsea Lindsay, JR         122         1997-98         Krin Batth, FR         21           2013-14         Chelsea Lindsay, JR         122         1999-99         Natasha Anderson, SR         29           2013-15         Chaile Edwards, FR         84         1999-99         Natasha Anderson, SR         29           2015-16         Danie									991	33.0
2005-06   Tasha Taylor, SO   123   1989-99   Jackie Farmer, JR   69   2007-08   Christy Brown, FR   135   1999-91   Jackie Farmer, JR   69   2007-08   Christy Brown, SO   110   1991-92   Shandy Bryan, JR   18   2008-07   Tasha Taylor, SR   95   1992-93   Shandy Bryan, JR   18   2008-07   Tasha Taylor, SR   95   1992-93   Shandy Bryan, JR   18   2009-10   Keytra Gillespie, FR   138   1993-94   Jaci Stimson, FR   33   2010-11   Bryelle Smith, JR   99   1994-95   Kerr Thomas, FR   36   2011-12   Chelesa Lindsay, FR   105   1996-97   Jaci Stimson, JR   32   2012-13   Aisha Turmer, FR   105   1996-97   Jaci Stimson, JR   25   2012-13   Aisha Turmer, FR   105   1996-97   Jaci Stimson, JR   25   2013-14   Chelsea Lindsay, JR   122   1997-98   Erin Batth, FR   29   2013-15   Danielle Edwards, FR   84   1999-00   Erin Batth, FR   39   2015-16   Danielle Edwards, FR   84   1999-00   Erin Batth, FR   39   2016-17   Donna Forester, JR   76   2004-05   Amanda Histe, JR   29   2017-78   Donna Forester, JR   76   2004-05   Amanda Histe, JR   27   2017-79   Donna Forester, JR   70   2006-06   Amanda Frits, JR   27   2017-80   Barbara Kennedy, SR   92   2009-10   Lindsey Mason, JR   45   2018-81   Barbara Kennedy, JR   77   2008-0   Jamine Tate, SO   36   2018-83   Pegny Caple, SO   43   2011-11   Lindsey Mason, JR   45   2018-88   Ramona O'Neal, JR   72   2011-12   Lindsey Mason, JR   45   2018-89   Pales Marshall, SR   71   2011-12   Lindsey Mason, JR   45   2019-90   Chern Wells, JR   72   2011-12   MaKayla Johnson, FR   28   2019-91   Chern Wells, JR   51   1998-81   Barbara Kennedy, JR   39   2019-91   Chern Wells, JR   52   2018-18   Barbara Kennedy, SO   37   2019-93   Jansei Ramando O'Neal, SO   67   1998-93   Jansei Marshall, SR   71   2011-12   Lindsey Mason, JR   17   2019-93   Jansei Ramando O'Neal, SO   67   1998-98   Barbara Kennedy, SO   37   2019-93   Jansei Ramando O'Neal, SO   67   1998-98   Barbara Kennedy, SO   1160   32.2   2019-93   Jansei Ramando O'Neal, SO   67   1998-88   Barbara Kennedy, SO   1160								Note: Bold indicates a current player.		
Double   Christy Brown, FR   135   1990-91   Jackie Farmer, JR   69   1900-90   Christy Brown, SO   110   1991-92   Shandy Bryan, JR   18   18   18   18   1900-91   Jackie Farmer, SR   60   18   1900-91   Jackie Farmer, SR   60   1900-90   Tasha Taylor, SR   95   1992-93   Shandy Bryan, JR   18   18   18   18   19   19   19   18   18										
Decide   Christy Brown, FR   135   1990-91   Jackie Farmer, SR   60					,					
2007-80         Christy Brown, SO         110         1991-92         Shandy Bryan, JR         18           2008-10         Keyra Gillespie, FR         138         1992-93         Shandy Bryan, SR         28           2010-11         Bryelle Smith, JR         99         1993-94         Jack Stimson, FR         33           2011-12         Chelsea Lindsay, FR         102         1995-96         Jaci Stimson, JR         32           2013-14         Chelsea Lindsay, JR         122         1997-98         Erin Batth, FR         21           2013-15         Chelsea Lindsay, JR         122         1997-98         Erin Batth, FR         21           2013-16         Chelsea Lindsay, JR         122         1999-99         Erin Batth, FR         21           2013-16         Chelsea Lindsay, SR         67         1998-99         Poll Batth, FR         29           2014-16         Chelsea Lindsay, SR         67         1999-90         Erin Batth, FR         29           2014-16         Chelsea Lindsay, SR         67         1999-90         Erin Batth, FR         29           2014-16         Chelsea Lindsay, SR         67         1999-90         Erin Batth, SR         29           2014-17         Mandaria         Anda		• •			,					
2008-09         Tasha Taylor, SR         95         1992-93         Shandy Bryan, SR         28           2009-10         Keyrra Gillespie, FR         138         1993-94         Jacl Stimson, FR         36           2011-12         Chelsea Lindsay, FR         102         1995-96         Jacl Stimson, JR         32           2012-13         Alshā Tumer, FR         105         1996-97         Jacl Stimson, JR         25           2013-14         Chelsea Lindsay, JR         122         1997-98         Erin Batth, FR         21           2014-15         Chelsea Lindsay, SR         67         1998-99         Natasha Anderson, SR         29           2015-16         Danielle Edwards, FR         84         1999-00         Erin Batth, JR         39           976-77         Donna Forester, JR         76         2000-01         Erin Batth, SR         29           1978-79         Donna Forester, JR         76         2001-02         Mandad White, JR         27           1977-78         Donna Forester, SR         70         2005-05         Amandad White, JR         27           1978-79         Debra Bufford, SO         65         2004-05         Amandad White, JR         27           1978-89         Barbara Kennedy, SO										
2009-10         keyrra Gillespie, FR         138         1993-94         Jaci Stimson, FR         33           2010-11         Bryelle Smith, JR         99         1994-95         Kerri Thomas, FR         36           2011-12         Chelsea Lindsay, FR         102         1995-96         Jaci Stimson, JR         25           2013-14         Chelsea Lindsay, JR         122         1996-97         Jaci Stimson, JR         25           2014-15         Chelsea Lindsay, SR         67         1998-99         Natasha Anderson, SR         29           2015-16         Danielle Edwards, FR         84         1999-00         Erin Batth, JR         39           2015-16         Danielle Edwards, FR         84         1999-00         Erin Batth, JR         39           2015-16         Danielle Edwards, FR         84         1999-00         Erin Batth, JR         39           2016-17         Donna Forester, JR         76         2000-01         Erin Batth, JR         39           1976-77         Donna Forester, JR         76         2000-02         Khaili Sanders, FR         31           1977-78         Donna Forester, JR         70         2000-03         Khaili Sanders, FR         47           1978-79         Barbara Kennedy,		•								
2010-11   Bryelle Smith, JR   99   1994-95   Kerri Thomas, FR   36   2011-12   Chelsea Lindsay, FR   102   1995-96   Jac. Stimson, JR   32   2013-14   Chelsea Lindsay, JR   122   1997-98   Erin Batth, FR   21   2014-15   Chelsea Lindsay, SR   67   1998-99   Natasha Anderson, SR   29   2015-16   Danielle Edwards, FR   84   1999-00   Erin Batth, FR   39   2015-16   Danielle Edwards, FR   84   2000-01   Erin Batth, FR   39   2000-01   Erin Batth, JR   39   2000-01   Erin Batth, JR   39   2000-01   Erin Batth, JR   39   2000-01   Erin Batth, SR   29   2001-02   Ta Andrew, JR   24   2016-07   Donna Forester, JR   76   2003-04   Khaili Sanders, FR   31   2017-78   Donna Forester, SR   70   2004-05   Amanda White, JR   27   2017-80   Donna Forester, SR   70   2005-06   Amanda White, JR   27   2017-80   Barbara Kennedy, SO   95   2007-08   April Parker, SO   19   2018-18-28   Barbara Kennedy, JR   77   2008-09   Jasmine Tate, SO   36   2018-18-28   Peggy Caple, SO   43   2010-11   Lindsey Mason, SC   38   2018-48-85   Sandy Bishop, SR   55   2012-13   Quinyotta Pettaway, JR   39   2018-78   Ramona O'Neal, JR   72   2011-12   Lindsey Mason, SR   72   2018-78   Ramona O'Neal, JR   72   2011-13   Alindsey Mason, SR   72   2018-79   Courtney Johnson, SO   67   Playing Time Leaders   Year Name Class   Minutes   Avg.   2019-99-90   Cheron Wells, JR   53   2014-15   Maka/ayla Johnson, FR   28   2019-99-90   Cheron Wells, JR   53   2018-01   Sander Kennedy, SR   119   36.1   2019-99-90   Tara Saunooke, SR   52   1982-83   Mary Anne Cubelic, SR   929   32.0   2019-69-91   Totor Umoh, FR   59   1988-84 Sharet Kennedy, SR   920   36.4										
2011-12   Chelsea Lindsay, FR										
2012-13   Aisha Turner, FR   105   1996-97   Jaci Stimson, JR   25   2013-14   Chelsea Lindsay, JR   122   1997-98   Erin Batth, FR   21   2013-14   Chelsea Lindsay, SR   67   1998-99   Matasha Anderson, SR   29   2015-16   Danielle Edwards, FR   84   1999-00   Erin Batth, JR   39   2000-01   Erin Batth, JR   39   2000-01   Erin Batth, JR   29   2001-02   Ta Andrew, JR   24   2001-03   Khaili Sanders, FR   31   2002-03   Khaili Sanders, FR   31   2002-03   Khaili Sanders, FR   31   2003-04   Khaili Sanders, SO   39   2004-05   Amanda White, JR   27   2007-06   Amanda White, JR   27   2007-07   Pobra Buford, SO   65   2006-07   Moreemi Davis, SO   36   2008-07   Moreemi Davis, SO   36   2008-08   Barbara Kennedy, SR   92   2009-10   Lindsey Mason, SO   38   2008-09   Sandra Kennedy, SR   92   2009-10   Lindsey Mason, SO   38   2008-09   Sandra Kennedy, SR   71   2011-12   Lindsey Mason, SR   72   2008-09   Jamine Tate, SO   36   2008-09   Jamine Tate, SO   38   2008-09   Jam			99	1994-95			36			
2013-14   Chelsea Lindsay, JR   122   1997-98   Erin Batth, FR   21   2014-15   Chelsea Lindsay, SR   67   1998-99   Natasha Anderson, SR   29   2005-16   Danielle Edwards, FR   84   1999-00   Erin Batth, JR   29   2000-10   Erin Batth, JR   2000-10					,					
2014-15   Chelsea Lindsay, SR   67   1998-99   Natasha Anderson, SR   29	2012-13	,	105				25			
2015-16   Danielle Edwards, FR	2013-14	,,	122	1997-98			21			
Steal Leaders         2000-01         Erin Batth, SR         29           Year         Name         Steals         2001-02         Tia Andrew, JR         24           1976-77         Donna Forester, JR         76         2003-04         Khalili Sanders, SO         39           1977-78         Donna Forester, SR         76         2004-05         Amanda White, JR         27           1978-79         Debra Buford, SO         65         2006-07         Moreemi Davis, SO         36           1979-80         Barbara Kennedy, SO         95         2007-08         April Parker, SO         36           1980-81         Barbara Kennedy, JR         77         2008-09         Jasmine Tate, SO         36           1981-82         Barbara Kennedy, SR         92         2009-10         Lindsey Mason, SO         38           1982-83         Peggy Caple, SO         43         2010-11         Lindsey Mason, SR         72           1983-84         Denise Marshall, SR         71         2011-12         Lindsey Mason, SR         72           1984-85         Sandy Bishop, SR         55         2012-13         Quinyotta Pettaway, JR         39           1987-88         Ramona O'Neal, SR         45         2013-14         Nyilah										
Steal Leaders         Name         Steals         2001-02         Tia Andrew, JR         24           Year         Name         Steals         2002-03         Khaili Sanders, FR         31           1976-77         Donna Forester, JR         76         2004-05         Amanda White, JR         27           1977-78         Donna Forester, SR         70         2005-06         Amanda White, JR         27           1978-79         Debra Buford, SO         65         2006-07         Moreami Davis, SO         36           1978-80         Barbara Kennedy, SO         95         2007-08         April Parker, SO         19           1980-81         Barbara Kennedy, JR         77         2008-09         Jasmine Tate, SO         36           1981-82         Barbara Kennedy, SR         92         2009-10         Lindsey Mason, SO         38           1981-84         Denise Marshall, SR         71         2011-12         Lindsey Mason, SR         72           1984-85         Sandy Bishop, SR         55         2012-13         Quiryotta Pettaway, JR         39           1985-86         Melinda Ashworth, SR         45         2013-14         Myilah Jamison-Myers, SO         37           1988-89         Ramona O'Neal, SR	2015-16	Danielle Edwards, FR	84							
Year         Name         Steals         2002-03         Khaili Sanders, FR         31           1976-77         Donna Forester, JR         76         2003-04         Khaili Sanders, SO         39           1977-78         Donna Forester, SR         70         2004-05         Amanda White, JR         27           1978-79         Debra Buford, SO         65         2006-07         Moreemi Davis, SO         36           1979-80         Barbara Kennedy, SO         95         2007-08         April Parker, SO         19           1980-81         Barbara Kennedy, JR         77         2008-09         Jasmine Tate, SO         36           1981-82         Barbara Kennedy, SR         92         2009-10         Lindsey Mason, SO         38           1982-83         Peggy Caple, SO         43         2010-11         Lindsey Mason, SR         72           1984-85         Sandy Bishop, SR         55         2012-13         Quinyotta Pettaway, JR         39           1986-87         Ramona O'Neal, SR         45         2013-14         Milade Makayla Johnson, FR         28           1987-88         Ramona O'Neal, JR         72         2014-15         Makayla Johnson, FR         28           1990-91         Cherron Wells, JR				2000-01	Erin Batth, SR		29			
1976-77         Donna Forester, JR Doll Eadon, SR         76         2003-04         Khaili Sanders, SO         39 Doll Eadon, SR         76         2004-05         Amanda White, JR         27           1977-78         Donna Forester, SR         70         2005-06         Amanda Frist, SR         47           1978-79         Debra Buford, SO         65         2006-07         Moreemi Davis, SO         36           1979-80         Barbara Kennedy, SO         95         2007-08         April Parker, SO         19           1980-81         Barbara Kennedy, JR         77         2008-09         Jasmine Tate, SO         36           1981-82         Barbara Kennedy, SR         92         2009-10         Lindsey Mason, SO         38           1981-83         Berdy Caple, SO         43         2010-11         Lindsey Mason, SR         45           1983-84         Denise Marshall, SR         71         2011-12         Lindsey Mason, SR         72           1984-85         Sandy Bishop, SR         55         2012-13         Quinyotta Pettaway, JR         39           1985-86         Melinda Ashworth, SR         45         2013-14         Myllah Jamison-Myers, SO         37           1986-87         Ramona O'Neal, JSR         72         2015	Steal Lead	ders		2001-02			24			
Doll Eadon, SR	<u>Year</u>		<u>Steals</u>		Khaili Sanders, FR					
1977-78         Donna Forester, SR         70         2005-06         Amanda Frist, SR         47           1978-79         Debra Buford, SO         65         2006-07         Moreemi Davis, SO         36           1978-80         Barbara Kennedy, SO         95         2007-08         April Parker, SO         19           1980-81         Barbara Kennedy, JR         77         2008-09         Jasmine Tate, SO         36           1981-82         Barbara Kennedy, SR         92         2009-10         Lindsey Mason, SO         38           1982-83         Peggy Caple, SO         43         2010-11         Lindsey Mason, JR         45           1983-84         Denise Marshall, SR         71         2011-12         Lindsey Mason, SR         72           1984-85         Sandy Bishop, SR         55         2012-13         Quinyotta Pettaway, JR         39           1988-86         Melinda Ashworth, SR         45         2013-14         Nyilah Jamison-Myers, SO         37           1987-88         Ramona O'Neal, SO         63         2014-15         MaKayla Johnson, FR         28           1987-89         Ramona O'Neal, SR         72         2015-16         Paige Mosley, JR         17           1988-89         Ramona O'Ne	1976-77	Donna Forester, JR	76	2003-04			39			
1978-79         Debra Buford, SO         65         2006-07         Moreemi Davis, SO         36           1979-80         Barbara Kennedy, SO         95         2007-08         April Parker, SO         19           1980-81         Barbara Kennedy, JR         77         2008-09         Jasmine Tate, SO         36           1981-82         Barbara Kennedy, SR         92         2009-10         Lindsey Mason, SO         38           1982-83         Peggy Caple, SO         43         2010-11         Lindsey Mason, JR         45           1983-84         Denise Marshall, SR         71         2011-12         Lindsey Mason, SR         72           1984-85         Sandy Bishop, SR         55         2012-13         Quinyotta Pettaway, JR         39           1985-86         Melinda Ashworth, SR         45         2013-14         Nyilah Jamison-Myers, SO         37           1986-87         Ramona O'Neal, SO         63         2014-15         MaKayla Johnson, FR         28           1987-88         Ramona O'Neal, JR         72         2015-16         Paige Mosley, JR         17           1988-99         Ramona O'Neal, SR         123         1989-90         Courtney Johnson, SO         67         Playing Time Leaders			76		Amanda White, JR		27			
1979-80       Barbara Kennedy, SO       95       2007-08       April Parker, SO       19         1980-81       Barbara Kennedy, JR       77       2008-09       Jasmine Tate, SO       36         1981-82       Barbara Kennedy, SR       92       2009-10       Lindsey Mason, SO       38         1982-83       Peggy Caple, SO       43       2010-11       Lindsey Mason, JR       45         1984-85       Sandy Bishop, SR       71       2011-12       Lindsey Mason, SR       72         1985-86       Melinda Ashworth, SR       55       2012-13       Quinyotta Pettaway, JR       39         1986-87       Ramona O'Neal, SO       63       2014-15       Malamison-Myers, SO       37         1988-89       Ramona O'Neal, SR       123       2015-16       Paige Mosley, JR       17         1988-89       Ramona O'Neal, SR       123       123       17         1990-91       Cheron Wells, JR       53       Year       Name, Class       Minutes       Avg.         1991-92       Courtney Johnson, SR       58       1979-80 Barbara Kennedy, SO       1160       32.2         1992-93       Dana Puckett, JR       55       1980-81 Barbara Kennedy, SR       1119       36.1         1										
1980-81       Barbara Kennedy, JR       77       2008-09       Jasmine Tate, SO       36         1981-82       Barbara Kennedy, SR       92       2009-10       Lindsey Mason, SO       38         1982-83       Peggy Caple, SO       43       2010-11       Lindsey Mason, JR       45         1983-84       Denise Marshall, SR       71       2011-12       Lindsey Mason, SR       72         1984-85       Sandy Bishop, SR       55       2012-13       Quinyotta Pettaway, JR       39         1985-86       Melinda Ashworth, SR       45       2013-14       Nyilah Jamison-Myers, SO       37         1986-87       Ramona O'Neal, SO       63       2014-15       MaKayla Johnson, FR       28         1987-88       Ramona O'Neal, SR       123         1989-90       Courtney Johnson, SO       67       Playing Time Leaders         1990-91       Cheron Wells, JR       53       Year       Name, Class       Minutes       Avg.         1992-93       Dana Puckett, JR       55       1980-81 Barbara Kennedy, SR       1160       32.2         1993-94       Jessica Barr, SR       65       1981-82 Barbara Kennedy, SR       1119       36.1         1994-95       Tara Saunooke, SR       52										
1981-82       Barbara Kennedy, SR       92       2009-10       Lindsey Mason, SO       38         1982-83       Peggy Caple, SO       43       2010-11       Lindsey Mason, JR       45         1983-84       Denise Marshall, SR       71       2011-12       Lindsey Mason, SR       72         1984-85       Sandy Bishop, SR       55       2012-13       Quinyotta Pettaway, JR       39         1985-86       Melinda Ashworth, SR       45       2013-14       Nyilah Jamison-Myers, SO       37         1986-87       Ramona O'Neal, SO       63       2014-15       Makayla Johnson, FR       28         1987-88       Ramona O'Neal, SR       123         1989-90       Courtney Johnson, SO       67       Playing Time Leaders         1990-91       Cheron Wells, JR       53       Year Name, Class       Minutes       Avg.         1991-92       Courtney Johnson, SR       58       1979-80 Barbara Kennedy, SO       1160       32.2         1992-93       Dana Puckett, JR       55       1980-81 Barbara Kennedy, SR       1119       36.1         1994-95       Tara Saunooke, SR       52       1982-83 Mary Anne Cubelic, SR       929       32.0         1995-96       Itoro Umoh, FR       59		•			•					
1982-83         Peggy Caple, SO         43         2010-11         Lindsey Mason, JR         45           1983-84         Denise Marshall, SR         71         2011-12         Lindsey Mason, SR         72           1984-85         Sandy Bishop, SR         55         2012-13         Quinyotta Pettaway, JR         39           1985-86         Melinda Ashworth, SR         45         2013-14         Nyilah Jamison-Myers, SO         37           1986-87         Ramona O'Neal, SO         63         2014-15         MaKayla Johnson, FR         28           1987-88         Ramona O'Neal, JR         72         2015-16         Paige Mosley, JR         17           1988-89         Ramona O'Neal, SR         123         123           1989-90         Courtney Johnson, SO         67         Playing Time Leaders         17           1990-91         Cheron Wells, JR         53         Year Name, Class         Minutes Avg.           1991-92         Courtney Johnson, SR         58         1979-80 Barbara Kennedy, SO         1160         32.2           1992-93         Dana Puckett, JR         55         1980-81 Barbara Kennedy, SR         1119         36.1           1994-95         Tara Saunooke, SR         52         1982-83 Mary Anne Cubelic, SR <td></td>										
1983-84       Denise Marshall, SR       71       2011-12       Lindsey Mason, SR       72         1984-85       Sandy Bishop, SR       55       2012-13       Quinyotta Pettaway, JR       39         1985-86       Melinda Ashworth, SR       45       2013-14       Nyilah Jamison-Myers, SO       37         1986-87       Ramona O'Neal, SO       63       2014-15       MaKayla Johnson, FR       28         1987-88       Ramona O'Neal, JR       72       2015-16       Paige Mosley, JR       17         1988-89       Ramona O'Neal, SR       123         1989-90       Courtney Johnson, SO       67       Playing Time Leaders         1990-91       Cheron Wells, JR       53       Year Name, Class       Minutes Avg.         1991-92       Courtney Johnson, SR       58       1979-80 Barbara Kennedy, SO       1160       32.2         1992-93       Dana Puckett, JR       55       1980-81 Barbara Kennedy, JR       1094       35.3         1993-94       Jessica Barr, SR       65       1981-82 Barbara Kennedy, SR       1119       36.1         1994-95       Tara Saunooke, SR       52       1982-83 Mary Anne Cubelic, SR       929       32.0         1995-96       Itoro Umoh, FR       59       1983-84		•	92	2009-10	•		38			
1984-85       Sandy Bishop, SR       55       2012-13       Quinyotta Pettaway, JR       39         1985-86       Melinda Ashworth, SR       45       2013-14       Nyilah Jamison-Myers, SO       37         1986-87       Ramona O'Neal, SO       63       2014-15       MaKayla Johnson, FR       28         1987-88       Ramona O'Neal, JR       72       2015-16       Paige Mosley, JR       17         1988-89       Ramona O'Neal, SR       123         1989-90       Courtney Johnson, SO       67       Playing Time Leaders         1990-91       Cheron Wells, JR       53       Year Name, Class       Minutes Avg.         1991-92       Courtney Johnson, SR       58       1979-80 Barbara Kennedy, SO       1160       32.2         1992-93       Dana Puckett, JR       55       1980-81 Barbara Kennedy, JR       1094       35.3         1993-94       Jessica Barr, SR       65       1981-82 Barbara Kennedy, SR       1119       36.1         1994-95       Tara Saunooke, SR       52       1982-83 Mary Anne Cubelic, SR       929       32.0         1995-96       Itoro Umoh, FR       59       1983-84 Denise Marshall, SR       959       30.9         1996-97       Itoro Umoh, SO       69       1984-		337 1 7	43	2010-11			45			
1985-86       Melinda Ashworth, SR       45       2013-14       Nyilah Jamison-Myers, SO       37         1986-87       Ramona O'Neal, SO       63       2014-15       MaKayla Johnson, FR       28         1987-88       Ramona O'Neal, JR       72       2015-16       Paige Mosley, JR       17         1988-89       Ramona O'Neal, SR       123         1989-90       Courtney Johnson, SO       67       Playing Time Leaders         1990-91       Cheron Wells, JR       53       Year Name, Class Minutes Avg.         1991-92       Courtney Johnson, SR       58       1979-80 Barbara Kennedy, SO       1160       32.2         1992-93       Dana Puckett, JR       55       1980-81 Barbara Kennedy, JR       1094       35.3         1993-94       Jessica Barr, SR       65       1981-82 Barbara Kennedy, SR       1119       36.1         1994-95       Tara Saunooke, SR       52       1982-83 Mary Anne Cubelic, SR       929       32.0         1995-96       Itoro Umoh, FR       59       1983-84 Denise Marshall, SR       959       30.9         1996-97       Itoro Umoh, SO       69       1984-85 Janet Knight, JR       982       36.4	1983-84	Denise Marshall, SR	71	2011-12	Lindsey Mason, SR		72			
1986-87       Ramona O'Neal, SO       63       2014-15       MaKayla Johnson, FR       28         1987-88       Ramona O'Neal, JR       72       2015-16       Paige Mosley, JR       17         1988-89       Ramona O'Neal, SR       123         1989-90       Courtney Johnson, SO       67       Playing Time Leaders         1990-91       Cheron Wells, JR       53       Year Name, Class Minutes Avg.         1991-92       Courtney Johnson, SR       58       1979-80 Barbara Kennedy, SO       1160       32.2         1992-93       Dana Puckett, JR       55       1980-81 Barbara Kennedy, JR       1094       35.3         1993-94       Jessica Barr, SR       65       1981-82 Barbara Kennedy, SR       1119       36.1         1994-95       Tara Saunooke, SR       52       1982-83 Mary Anne Cubelic, SR       929       32.0         1995-96       Itoro Umoh, FR       59       1983-84 Denise Marshall, SR       959       30.9         1996-97       Itoro Umoh, SO       69       1984-85 Janet Knight, JR       982       36.4	1984-85	Sandy Bishop, SR	55	2012-13	Quinyotta Pettaway, JR		39			
1987-88       Ramona O'Neal, JR       72       2015-16       Paige Mosley, JR       17         1988-89       Ramona O'Neal, SR       123         1989-90       Courtney Johnson, SO       67       Playing Time Leaders         1990-91       Cheron Wells, JR       53       Year Name, Class Minutes Avg.         1991-92       Courtney Johnson, SR       58       1979-80 Barbara Kennedy, SO       1160       32.2         1992-93       Dana Puckett, JR       55       1980-81 Barbara Kennedy, JR       1094       35.3         1993-94       Jessica Barr, SR       65       1981-82 Barbara Kennedy, SR       1119       36.1         1994-95       Tara Saunooke, SR       52       1982-83 Mary Anne Cubelic, SR       929       32.0         1995-96       Itoro Umoh, FR       59       1983-84 Denise Marshall, SR       959       30.9         1996-97       Itoro Umoh, SO       69       1984-85 Janet Knight, JR       982       36.4	1985-86	Melinda Ashworth, SR	45	2013-14	Nyilah Jamison-Myers, SO		37			
1988-89       Ramona O'Neal, SR       123         1989-90       Courtney Johnson, SO       67         1990-91       Cheron Wells, JR       53         1991-92       Courtney Johnson, SR       58         1992-93       Dana Puckett, JR       55         1993-94       Jessica Barr, SR       65         1994-95       Tara Saunooke, SR       52         1995-96       Itoro Umoh, FR       59         1996-97       Itoro Umoh, SO       69         1984-85 Janet Knight, JR       982         36.4	1986-87	Ramona O'Neal, SO	63	2014-15	MaKayla Johnson, FR		28			
1989-90         Courtney Johnson, SO         67         Playing Time Leaders           1990-91         Cheron Wells, JR         53         Year         Name, Class         Minutes         Avg.           1991-92         Courtney Johnson, SR         58         1979-80 Barbara Kennedy, SO         1160         32.2           1992-93         Dana Puckett, JR         55         1980-81 Barbara Kennedy, JR         1094         35.3           1993-94         Jessica Barr, SR         65         1981-82 Barbara Kennedy, SR         1119         36.1           1994-95         Tara Saunooke, SR         52         1982-83 Mary Anne Cubelic, SR         929         32.0           1995-96         Itoro Umoh, FR         59         1983-84 Denise Marshall, SR         959         30.9           1996-97         Itoro Umoh, SO         69         1984-85 Janet Knight, JR         982         36.4	1987-88	Ramona O'Neal, JR	72	2015-16	Paige Mosley, JR		17			
1989-90         Courtney Johnson, SO         67         Playing Time Leaders           1990-91         Cheron Wells, JR         53         Year         Name, Class         Minutes         Avg.           1991-92         Courtney Johnson, SR         58         1979-80 Barbara Kennedy, SO         1160         32.2           1992-93         Dana Puckett, JR         55         1980-81 Barbara Kennedy, JR         1094         35.3           1993-94         Jessica Barr, SR         65         1981-82 Barbara Kennedy, SR         1119         36.1           1994-95         Tara Saunooke, SR         52         1982-83 Mary Anne Cubelic, SR         929         32.0           1995-96         Itoro Umoh, FR         59         1983-84 Denise Marshall, SR         959         30.9           1996-97         Itoro Umoh, SO         69         1984-85 Janet Knight, JR         982         36.4	1988-89	Ramona O'Neal, SR	123		•					
1990-91         Cheron Wells, JR         53         Year         Name, Class         Minutes         Avg.           1991-92         Courtney Johnson, SR         58         1979-80 Barbara Kennedy, SO         1160         32.2           1992-93         Dana Puckett, JR         55         1980-81 Barbara Kennedy, JR         1094         35.3           1993-94         Jessica Barr, SR         65         1981-82 Barbara Kennedy, SR         1119         36.1           1994-95         Tara Saunooke, SR         52         1982-83 Mary Anne Cubelic, SR         929         32.0           1995-96         Itoro Umoh, FR         59         1983-84 Denise Marshall, SR         959         30.9           1996-97         Itoro Umoh, SO         69         1984-85 Janet Knight, JR         982         36.4				Playing T	ime Leaders					
1991-92       Courtney Johnson, SR       58       1979-80 Barbara Kennedy, SO       1160       32.2         1992-93       Dana Puckett, JR       55       1980-81 Barbara Kennedy, JR       1094       35.3         1993-94       Jessica Barr, SR       65       1981-82 Barbara Kennedy, SR       1119       36.1         1994-95       Tara Saunooke, SR       52       1982-83 Mary Anne Cubelic, SR       929       32.0         1995-96       Itoro Umoh, FR       59       1983-84 Denise Marshall, SR       959       30.9         1996-97       Itoro Umoh, SO       69       1984-85 Janet Knight, JR       982       36.4	1990-91	Cheron Wells, JR	53			Minutes	Avg.			
1992-93     Dana Puckett, JR     55     1980-81 Barbara Kennedy, JR     1094     35.3       1993-94     Jessica Barr, SR     65     1981-82 Barbara Kennedy, SR     1119     36.1       1994-95     Tara Saunooke, SR     52     1982-83 Mary Anne Cubelic, SR     929     32.0       1995-96     Itoro Umoh, FR     59     1983-84 Denise Marshall, SR     959     30.9       1996-97     Itoro Umoh, SO     69     1984-85 Janet Knight, JR     982     36.4						1160				
1993-94     Jessica Barr, SR     65     1981-82 Barbara Kennedy, SR     1119     36.1       1994-95     Tara Saunooke, SR     52     1982-83 Mary Anne Cubelic, SR     929     32.0       1995-96     Itoro Umoh, FR     59     1983-84 Denise Marshall, SR     959     30.9       1996-97     Itoro Umoh, SO     69     1984-85 Janet Knight, JR     982     36.4		•								
1994-95       Tara Saunooke, SR       52       1982-83 Mary Anne Cubelic, SR       929       32.0         1995-96       Itoro Umoh, FR       59       1983-84 Denise Marshall, SR       959       30.9         1996-97       Itoro Umoh, SO       69       1984-85 Janet Knight, JR       982       36.4										
1995-96       Itoro Umoh, FR       59       1983-84 Denise Marshall, SR       959       30.9         1996-97       Itoro Umoh, SO       69       1984-85 Janet Knight, JR       982       36.4					•					
1996-97 Itoro Umoh, SO 69 1984-85 Janet Knight, JR 982 36.4										
ב.ע אל אוואווא אין אוואווא אין די אל אוואווא אין אוואווא אין אוואווא אין אוואווא אין אוואווא אין אוואווא אין אין אוואווא אין אוואווא אין אין אוואווא אין אין אוואווא אין אין אין אוואווא אין אין אין אין אין אין אין אין אין אי	1997-98	Itoro Umoh, JR	74		•	854	30.5			
1986-87 Karen Ann Jenkins, SO 962 34.4		, -	. 1		3			•		



# WOMEN'S BASKETBALL podated April 2016 All-Time Line-Ups

Updated April 2016

1975-76 (14-11)			
AIAW Region II Tournament F Janice Flatt	5-11	FR	7.4 ppg (13)
F Doll Eadon	5-9	JR	11.9 ppg (24)
C Janet Forester	5-11	FR	22.8 ppg (24)
G Vicki Burton	5-6	JR	11.9 ppg (24)
G Sandy Ruff	5-7	SO	3.8 ppg (6)
1976-77 (22-9)			
AIAW Region II Tournament F Donna Forester	5-9	JR	19.7 ppg (31)
F Janet Forester	5-11	SO	14.9 ppg (28)
C Kathy Wilson	6-0	FR	6.9 ppg (16)
G Doll Eadon	5-9	SR	5.9 ppg (29)
G Bobbie Mims	5-6	FR	11.1 ppg (26)
1077 70 (21 11)			
1977-78 (21-11) AIAW Region II Tournament			
F Donna Forester	5-9	SR	20.6 ppg (32)
F Cissy Bristol	5-9	FR	14.2 ppg (32)
C Gretchen Becker	6-0	FR	12.7 ppg (30)
G Bobbie Mims	5-6	SO	12.7 ppg (32)
G Drema Greer	5-4	JR	6.6 ppg (31)
Top Subs: Kathy Wilson	6-0	SO	6 3 nna
Debra Buford	5-10	FR	6.3 ppg 6.3 ppg
262.424.6.4	5 .0		0.0 ppg
1978-79 (20-10)			
Lady Tiger Invitational Cham	pions		
AIAW Region II Tournament F Debra Buford	5 10	SO	0.4 nna /20\
F Debra Buford F Annette Wise	5-10 5-10	SO FR	8.4 ppg (20) 8.7 ppg (17)
C Barbara Kennedy	6-0	FR	18.7 ppg (17)
G Drema Greer	5-4	SR	6.2 ppg (30)
G Bobbie Mims	5-6	JR	13.5 ppg (30)
Top Sub:			
Cissy Bristol	5-9	SO	15.1 ppg
1979-80 (24-12)			
Carolina Christmas Classic Ch	nampions		
Lady Tiger Invitational Cham			
AIAW Region II Tournament	-		
National Women's Invitation			
F Barbara Kennedy	6-0	SO	23.7 ppg (36)
F Annette Wise C Sheila Cobb	5-10 6-0	SO FR	5.3 ppg (19) 11.6 ppg (36)
G Bobbie Mims	5-6	SR	8.9 ppg (33)
G Mary Anne Cubelic	5-9	FR	9.9 ppg (21)
Top Subs:			113.
Cissy Bristol	5-9	JR	8.1 ppg
Debra Buford	5-10	JR	5.5 ppg
1980-81 (23-8)			
Associated Press Final Rankir	na-20th		
Lady Tiger Invitational Cham	pions		
6-1 ACC, Regular Season Cha	mpions		
AIAW Region II Tournament		10	262 (24)
F Barbara Kennedy	6-0 - 10	JR	26.2 ppg (31)
F Annette Wise C Gretchen Becker	5-10 6-0	JR SR	8.9 ppg (28) 5.2 ppg. (15)
G Debra Buford	5-10	SR	8.6 ppg (26)
G Mary Anne Cubelic	5-9	SO	8.5 ppg (17)
Top Subs:			
Barbara Schmauch	6-0	SR	6.2 ppg
Jennie Lyerly	5-5	JR	5.5 ppg
<u>1981-82 (21-12)</u>			
ACC Tournament Finalist			
NCAA Tournament Participa	nt		
South Florida Invitational Ch			
F Barbara Kennedy	6-0	SR	29.3 ppg (31)
F Cissy Bristol	5-9	SR	10.2 ppg (21)
C Peggy Caple G Mary Anne Cubelic	6-4 5-9	FR JR	6.0 ppg (27)
G Jennie Lyerly	5-9 5-5	SR	17.1 ppg (32) 3.7 ppg (24)
Top Subs:	5 5	5.1	2 PP3 (5-1)
Celia Slater	5-9	SO	3.7 ppg
Denise Marshall	5-5	SO	3.9 ppg
Donna Cannady	6-2	JR	2.8 ppg
<u>1982-83 (12-17)</u> F Jacqui Jones	6-2	FR	12.1 ppg /27\
F Jacqui Jones F Janet Knight	6-2 5-11	FR	12.1 ppg (27) 11.4 ppg (18)
C Peggy Caple	6-4	SO	12.7 ppg (10)
G Mary Anne Cubelic	5-9	SR	14.4 ppg (29)

	1		
G Melinda Ashworth Top Subs:	5-7	FR	4.4 ppg. (16)
Cynthia Austin Denise Marshall	5-8 5-5	JR JR	6.9 ppg 5.1 ppg
1983-84 (21-10)			
Queen's Classic Champions			
National Women's Invitation		ment- 3	rd Place
F Janet Knight	5-11	SO	17.1 ppg (30)
F Sandy Bishop	6-2	JR	12.1 ppg (10)
C Peggy Caple	6-4	JR	10.2 ppg (30)
G Denise Marshall G Melinda Ashworth	5-5 5-7	SR SO	10.9 ppg (31)
Top Subs:	3-7	30	4.1 ppg (26)
Julie Brickley	6-3	FR	7.3 ppg
Jacqui Jones	6-0	SO	15.7 ppg
1004 05 (10 0)			
1984-85 (18-9) Nebraska Invitational Cham	nions		
F Janet Knight	5-11	JR	20.1 ppg (27)
F Sandy Bishop	6-2	SR	16.8 ppg (27)
C Peggy Caple	6-4	SR	11.0 ppg (27)
G Melinda Ashworth	5-7	JR	13.6 ppg (27)
G Susan Fehling	5-11	SO	3.0 ppg (27)
Top Subs: Julie Brickley	6-3	SO	0 F nna
Cheryl Nix	5-7	FR	8.5 ppg 1.9 ppg
Cheryi wix	5-7	111	1.5 ppg
1985-86 (12-16)			
F Janet Knight	5-11	SR	14.5 ppg (24)
F Julie Brickley	6-3	JR	13.8 ppg (23)
C Louise Greenwood	6-3	FR	7.4 ppg (24)
G Melinda Ashworth	5-7	SR	15.3 ppg (25)
G Nickey Lynch	5-9	JR	5.1 ppg (15)
Top Subs: Cheryl Nix	5-7	SO	3.4 ppg
Karen Ann Jenkins	6-0	FR	11.5 ppg
			۲۲۰
<u>1986-87 (7-21)</u>			
F Karen Ann Jenkins	6-0	SO	18.0 ppg (26)
F Nickey Lynch	5-8	SR	14.8 ppg (27)
C Louise Greenwood G Cheryl Nix	6-3 5-7	SO JR	11.2 ppg (26)
G Renee Williams	5-7 5-5	JR	10.8 ppg (28) 3.9 ppg (17)
Top Subs:	3 3	311	3.5 ppg (17)
Ramona O'Neal	5-8	SO	6.8 ppg
Jena Barnett	6-0	SO	2.4 ppg.
1007.00 (21.0)			
1987-88 (21-9) #20 Final USA Today Rankin	ıa		
Georgia Southern Invitation		ions	
NCAA Tournament Participa		10113	
F Karen Ann Jenkins	6-0	JR	13.9 ppg (29)
F Ramona O'Neal	5-8	JR	9.8 ppg (28)
C Louise Greenwood	6-3	JR	12.1 ppg (18)
G Cheryl Nix	5-7	SR	10.6 ppg (20)
G Susan Fehling Top Subs:	5-10	SR	3.0 ppg (28)
Michelle Bryant	6-1	JR	12.3 ppg
Renee Williams	5-5	SR	3.0 ppg
1988-89 (20-11)	_		
#13 Final USA Today Rankin			
St. Peter's Tournament Char NCAA Tournament Final 16	npions		
F Karen Ann Jenkins	6-0	SR	10.8 ppg (13)
F Michelle Bryant	6-1	SR	13.6 ppg (24)
C Louise Greenwood	6-3	SR	14.8 ppg (24)
G Ramona O'Neal	5-8	SR	12.5 ppg (31)
G Becky Hollaway	5-7	SR	9.1 ppg (28)
Top Subs:	F 10	FD.	40
Courtney Johnson Peggy Sells	5-10 5-6	FR SO	4.0 ppg 2.6 ppg
Lisa Brown	5-0 5-11	JR	4.6 ppg
1989-90 (22-10)			۲۲9
#19 Final USA Today Rankin			
Brigham Young Invitational	Champior	ıs	
NCAA Tournament Final 16			0.7
F Shandy Bryan	6-2	FR	9.7 ppg (13)
F Courtney Johnson C Jackie Farmer	5-10 6-4	SO JR	8.3 ppg (22)
G Peggy Sells	5-6	JR	10.7 ppg (24) 4.4 ppg (25)
G Kerry Boyatt	5-10	FR	15.3 ppg (22)
Top Subs:	· · -		
l			

	Imani Wilson Lisa Brown	6-2 5-11	FR SR	6.9 ppg 4.6 ppg
1990	0-91 (22-11)			
#9 Fi	inal USA Today Ranking			
Kans	Final Associated Press I sas State Tournament C .A Tournament Final 8			
	Tournament Finalist	F 10	ın	5 2 ······ (10)
F F	Courtney Johnson Kerry Boyatt	5-10 5-10	JR SO	5.3 ppg (19) 11.7 ppg (20)
Ċ	Jackie Farmer	6-4	SR	13.4 ppg (25)
G	Cheron Wells	5-6	JR	14.1 ppg (27)
G Ton	Jackie Mattress Subs:	5-6	SR	3.7 ppg (22)
юр	Melissa Miller	6-1	SR	3.6 ppg
	Peggy Sells	5-6	SR	3.0 ppg
	Shandy Bryan	6-2	SO	10.7 ppg
#19 #20 Sout	I-92 (21-10) Final USA Today Rankir Final Associated Press I th Florida Tournament	Ranking Champion:	s	
F	A Tournament Particip Kerry Boyatt	anı 5-10	JR	10.5 ppg (22)
F	Rhonda Jackson	6-1	JR	6.0 ppg (15)
C	Shandy Bryan	6-2	JR	13.1 ppg (29)
G G	Courtney Johnson Cheron Wells	5-10 5-6	SR SR	7.5 ppg (31) 15.0 ppg (31)
	Subs:	30	311	13.0 ppg (31)
	Dana Puckett	5-7	SO	6.3 ppg
	Tara Saunooke	5-6	FR	8.4 ppg
1992	2-93 (19-11)			
	ama Tournament Char			
	gers/ Bell-Atlantic Chan A Tournament Particip			
F	Shandy Bryan	6-2	SR	18.7 ppg (30)
F	Kerry Boyatt	5-10	SR	9.1 ppg (24)
C G	Rhonda Jackson Dana Puckett	6-1 5-7	SR JR	6.3 ppg (17)
G	Rema Miller	5-7 5-7	SR	6.8 ppg (27) 7.9 ppg (18)
Top	Sub:			1115( -)
	Tara Saunooke	5-6	SO	10.2 ppg
1993	3-94 (20-10)			
#22	Final USA Today Rankir			
	A Tournament Particip		ID	F.O. mm ar (21)
F F	Renee Rayton Dawn Stewart	6-0 6-1	JR FR	5.9 ppg (21) 8.3 ppg (21)
C	Jessica Barr	6-2	SR	19.8 ppg (30)
G	Dana Puckett	5-7	SR	6.0 ppg (30)
G Ton	Tara Saunooke Subs:	5-6	JR	11.4 ppg (28)
ю	Calesha Corder	5-7	SO	5.3 ppg
	Laura Cottrell	6-1	FR	4.0 ppg
	Jaci Stimson	6-3	FR	6.3 ppg
1994	1-95 (21-11)			
	hern Lights Invitationa			
	onal Women's Invitatio solation Champions	nai iourna	ment	
F	Tara Saunooke	5-6	SR	17.8 ppg (32)
F	Laura Cottrell	6-1	SO	12.4 ppg (25)
C G	Jaci Stimson Stephanie Ridgeway	6-3 5-8	SO JR	7.2 ppg (19) 12.9 ppg (19)
G	Angie Salyer	5-9	SO	4.6 ppg (23)
Top	Subs:			
	Jeanette Davis Dory Kidd	6-2 5-10	FR JR,	5.8 ppg 5.4 ppg
	Kerri Thomas	6-3	FR	3.4 ppg 3.8 ppg
	5-96 (23-8)	Damleim a		
	Final Associated Press I ntic Coast Conference (		5	
Texa	s-Arlington Tournamer	nt Champio		
	A Tournament Particip		CD	E 2 mm = /20\
F F	Dory Kidd Laura Cottrell	5-10 6-1	SR JR	5.2 ppg (28) 10.9 ppg (26)
C	Jaci Stimson	6-3	JR	8.7 ppg (24)
G	Stephanie Ridgeway	5-8	SR	15.3 ppg (30)
G	Angie Salyer	5-9	JR	1.9 ppg (20)
iop.	Subs: Jeanette Davis	6-2	SO	6.0 ppg
	Amy Geren	5-11	FR	10.0 ppg
	Itoro Umoh	5-7	FR	7.2 ppg

All-Time Line-Ups

Updated April 2016



Clemson's Four-Year S	Starters
Melinda (Hall) Ashworth Kerry Boyatt Peggy Caple Mary Anne Cubelic Amanda (White) Frist Louise Greenwood Lele Hardy Barbara Kennedy Janet Knight Bobbie Mims	1990-1993 1982-1985 1979-1993 2002-2006 1986-1989 2006-2010 1978-1982
1996-97 (19-11) #21 Final Associated Press Ranking #25 Final USA Today Ranking Boise State Tournament Champions Dartmouth Tournament Champions	

_	obbie Mims			1977-1980					
	6-97 (19-11)	ankina							
	Final Associated Press R Final USA Today Rankin								
Bois	e State Tournament Cha	ampions							
Dartmouth Tournament Champions									
NCA F	AA Tournament Participa Jeanette Davis	ant 6-2	JR	6.6 ppg (23)					
F	Laura Cottrell	6-1	SR	6.6 ppg (23) 9.3 ppg (21)					
Ċ	Jaci Stimson	6-3	SR	8.9 ppg (20)					
G	Angie Salyer	5-9	SR	0.7 ppg (15)					
G Ton	Itoro Umoh Subs:	5-7	SO	13.0 ppg (28)					
iop	Natasha Anderson	6-0	SO	6.6 ppg					
	Calesha Corder	5-7	SR	4.5 ppg					
	Amy Geren	5-11	SO	7.3 ppg					
199	7-98 (25-8)								
#14	Final Associated Press R	Ranking							
	Final USA Today Rankin amas Shootout Tournan		nione						
	AA Tournament Participa		נווטוקו						
F	Jeanette Davis	6-2	SR	5.6 ppg (27)					
F C G	Nikki Blassingame	6-3	JR	7.4 ppg (14)					
G	Kerri Thomas Amy Geren	6-4 5-11	SR JR	6.2 ppg (29) 13.5 ppg (29)					
G	Itoro Umoh	5-7	JR	12.0 ppg (33)					
Top	Subs:	6.0	ID						
	Natasha Anderson Erin Batth	6-0 6-2	JR FR	9.9 ppg 3.4 ppg					
	Jennifer Davis	6-1	SR	3.1 ppg					
	Andrea Gaines	5-8	FR	3.5 ppg					
100	8-00 (26-6)								
#10	8-99 (26-6) Final Associated Press R	lanking		_					
#13	Final USA Today Rankin	q -							
Atla	ntic Coast Conference C	.hampions							
F F	AA Tournament Final 16 Natasha Anderson	6-0	SR	13.0 ppg (32)					
F C	Nikki Blassingame	6-3	SR	10.2 ppg (32)					
C	Erin Batth	6-4	SO	7.6 ppg (19)					
G G	Amy Geren Itoro Umoh	5-11 5-7	SR SR	13.5 ppg (32) 12.5 ppg (32)					
	Subs:	J-1	JII	12.5 ppg (32)					
	Joanie Mungro	6-2	JR	4.6 ppg					
	Amirah Leonard Nuria Forns	5-8 6-1	JR SO	2.8 ppg 3.2 ppg					
	Angie Cossey	5-7	JR	2.4 ppg					
100	- ,			5					
	9-2000 (19-12) AA Tournament Participa	ant							
	Erin Batth	6-4	JR	9.3 ppg (20)					
F	Nuria Forns	6-1	JR	7.2 ppg (30)					
C G	Joanie Mungro	6-2 5-7	SR	6.0 ppg (24)					
G	Angie Cossey Krystal Scott	5-7 5-8	SR SO	9.2 ppg (21) 9.0 ppg (29)					
	Subs:								
•	Datishella Byrd	6-1	SR	5.4 ppg					
	Chrissy Floyd Amirah Leonard	5-9 5-8	FR SR	12.3 ppg 4.2 ppg					
	Adman Leonalu	J-0	JΝ	<del>1</del> .∠ ppg					
	0-01 (21-10)								
	A Tournament Participa								
#22	Final Associated Press R Final USA Today Rankin	anking a							
F	Marci Glenney	5-11	JR	9.6 ppg (29)					
F	Nuria Forns	6-1	SR	8.2 ppg (29)					
C G	Erin Batth Chrissy Floyd	6-4 5-9	SR SO	12.1 ppg (30) 16.9 ppg (31)					
G	Chrissy Floyd Krystal Scott	5-9 5-8	JR	9.8 ppg (31)					
	Subs:								
	Andrea Gaines	5-9 5-11	SR	2.3 ppg					
	Julie Aderhold Maggie Slosser	5-11 6-2	FR FR	5.5 ppg 2.8 ppg					
		J _		o ppg					
	1-02 (17-12)								
NCA F	AA Tournament Participa Marci Glenney	ant 5-11	SR	9.7 nna (26)					
Ę	Julie Aderhold	5-11 5-11	SO	9.7 ppg (26) 6.5 ppg (15)					
C	Maggie Slosser	6-2	SO	6.4 ppg (22)					
G	Chrissy Floyd	5-9	JR	18.2 ppg (29)					
G Ton	Krystal Scott Subs:	5-8	SR	10.4 ppg (28)					
·υρ	Leah Roper	5-11	JR	5.5 ppg					
_	•								

_				
	Lakeia Stokes Kanetra Queen	6-0 5-8	SO SO	5.8 ppg 1.5 ppg
	2002-03 (14-15) WNIT Participant F Maggie Slosser F Julie Aderhold	6-2 5-11	JR JR	5.5 ppg (14) 8.0 ppg (13)
	C Amanda White G Chrissy Floyd G Kanetra Queen Top Subs:	6-4 5-9 5-8	FR SR JR	7.0 ppg (28) 17.4 ppg (29) 3.3 ppg (26)
	Leah Roper Lakeia Stokes Khaili Sanders	5-11 6-0 6-3	SR JR FR	4.7 ppg 8.3 ppg 5.8 ppg
	2003-04 (17-12) F Lakeia Stokes F Maggie Slosser C Amanda White G Julie Aderhold G Julie Talley Top Subs:	6-0 6-2 6-4 5-11 5-6	SR SR SO SR SO	17.0 ppg (29) 9.1 ppg (29) 6.2 ppg (24) 9.4 ppg (29) 7.6 ppg (20)
	Khaili Sanders Kanetra Queen Carrie Whitehurst	6-3 5-8 6-0	SO SR FR	6.4 ppg 4.2 ppg 4.1 ppg
ı	2004-05 (8-20)			
	F Lauren Allen C Amanda White G Reggie Maddox G Julie Talley	6-2 6-4 5-9 5-6	JR JR JR JR	2.1 ppg (12) 7.7 ppg (25) 9.5 ppg (26) 6.7 ppg (20)
	G Tasha Taylor Top Subs:	5-9	FR	4.6 ppg (13)
	D'Lesha Lloyd Tasha Phillips Maxienne White	6-0 5-9 6-1	FR JR FR	8.6 ppg 8.0 ppg 4.3 ppg
ı	2005-06 (8-21) F Maxienne White	6-1	SO	11.0 ppg (20)
ı	C Amanda Frist	6-4	SR	10.7 ppg (29)
ı	G Tasha Phillips	5-9	SR	9.3 ppg (14)
	G Julie Talley G Tasha Taylor	5-6 7.6	SR SO	8.6 ppg (25) 7.6 ppg (29)
	Top Subs: Adrianne Bradshaw D'Lesha Lloyd Susan Yenser	6-4 6-0 5-11	SO SO FR	5.6 ppg 5.3 ppg 5.1 ppg
	2006-07 (12-18) F D'Lesha Lloyd F Lele Hardy	6-0 5-10	JR FR	14.4 ppg (29) 11.6 ppg (30)
	C Moreemi Davis G Tasha Taylor	6-3 5-9	SO JR FR	5.6 ppg (25) 11.9 ppg (29)
	G Christy Brown Top Subs: Susan Yenser	5-6 5-11	SO	7.8 ppg (29) 5.7 ppg
	Adrianne Bradshaw Carrie Whitehurst	6-4 6-0 5-8	JR SR FR	4.0 ppg 5.0 ppg
l	Morganne Campbell	5-0	111	4.5 ppg
ı	2007-08 (12-19) Coors Classic Tournament Cl	namnions		
ı	F D'Lesha Lloyd	6-0	SR	9.0 ppg (23)
ı	F Lele Hardy	5-10	SO	8.8 ppg (29)
ı	C Moreemi Davis	6-3	JR	4.1 ppg (23) 8-7 (28)
l	G Christy Brown G Morganne Campbell Top Subs:	5-6 5-8	SO SO	8.5 (28)
l	Sthefany Thomas Whitney Hood	5-9 6-2	FR FR	8.0 ppg 5.7 ppg
l	Kirstyn Wright	5-11	FR	5.0 ppg
1	2008-09 (14-17) Washington Husky Classic C	hamnions		
1	F Lele Hardy	5-10	JR	16.2 ppg (31)
1	F Jasmine Tate	6-1	SO	3.6 ppg (17)
1	C April Parker	6-2	JR	5.8 ppg (27)
	G Christy Brown G Tasha Taylor Top Subs:	5-6 5-9	JR SR	3.7 ppg (16) 4.9 ppg (22)
1	Sthefany Thomas	5-9	SO	8.1 ppg
	Whitney Hood Kirstyn Wright 2009-10 (13-18)	6-2 5-11	SO SO	7.2 ppg 4.4 ppg
1	F Lele Hardy	5-10	SR	14.4 ppg (31)
1	F April Parker	6-2	SR	3.6 ppg (20)
1	C Shaniqua Pauldo	6-2	SO	11.4 ppg (31)
1	G Christy Brown G Keyrra Gillespie	5-6 5-7	SR FR	3.5 ppg (13) 4.4 ppg (27)
	Top Subs:			
	Sthefany Thomas Lindsey Mason	5-9 6-3	JR SO	8.4 ppg 4.7 ppg
	Jasmine Tate	6-2	JR	5.3 rpg
1				

	0-11 (10-20)			
F	Jasmine Tate	6-2	SR	6.9 ppg (29)
C	Shaniqua Pauldo	6-2 5-10	JR SR	8.7 ppg (17)
G G	Kirstyn Wright Sthefany Thomas	5-10	SR	12.2 ppg (23) 11.8 ppg (30)
Ğ	Bryelle Śmith	5-8	JR	4.4 ppg (26)
Top	Subs:	6.1	ID	6 0 nna
	Lindsey Mason Kelia Shelton	6-4 5-8	JR FR	6.0 ppg 4.9 ppg
	Chancie Dunn	5-10	FR	3.3 ppg
201	1.12 (6.22)			
F	I-12 (6-22) Quinyotta Pettaway	6-2	SO	9.1 ppg (24)
C	Lindsey Mason	6-4	SR	6.4 ppg (26)
G G	Nikki Dixon	5-10	FR FR	12.4 ppg (27)
*G	Chelsea Lindsay Kelly Gramlich	5-7 5-10	FR	3.8 ppg (26) 6.9 ppg (15)
*G	Chancie Dunn	5-10	SO	5.1 ppg (15)
lop	Subs: Dunn/Gramlich			
	Shaniqua Pauldo	6-3	SR	8.0 ppg
	Natiece Ford	6-2	FR	2.8 ppg
2011	2-13 (9-21)			
F	Quinyotta Pettaway	6-2	JR	10.8 ppg (29)
F	Natiece Ford	6-3	SO	4.4 ppg (22)
G G	Nikki Dixon Aisha Turner	5-10 5-8	SO FR	12.7 ppg (29) 6.7 ppg (23)
Ğ	Charmaine Tay	5-10	sö	3.7 ppg (18)
Top	Subs:	F 10	60	
	Kelly Gramlich Chancie Dunn	5-10 5-10	SO JR	5.1 ppg 4.0 ppg
	Nyilah Jamison-Myers	6-3	FR	4.6 ppg
201	. 14/12 10\			
<u>2013</u>	3-14 (13-19) Chancie Dunn	5-10	SR	7.7 (28)
	Nikki Dixon	5-10	JR	13.7 ppg (19)
G C G	Nyilah Jamison-Myers	6-3	SO	6.4 ppg (20)
G	Chelsea Lindsay Jordan Gaillard	5-6 5-8	JR JR	5.0 ppg (32) 1.6 ppg (17)
	Subs:			
	Quinyotta Pettaway	6-2 5-10	SR JR	9.8 ppg
	Charmaine Tay Kelly Gramlich	5-10 5-10	JR	8.2 ppg 7.6 ppg
201				5
<u>201</u> 4	4-15 (9-21) Shelbie Davenport	6-0	FR	8.6 ppg (20)
G	Cha'Nelle Perry	5-10	FR	6.7 ppg (23)
	MaKayla Johnson			
F	Tiffany Lowis	6-4	FR	2.7 ppg (18)
G	Tiffany Lewis	6-4 5-8	FR	2.7 ppg (18) 8.4 ppg (17)
G G	Tiffany Lewis Chelsea Lindsay Subs:	6-4 5-8 5-6	FR SR	2.7 ppg (18) 8.4 ppg (17) 5.2 ppg (30)
G G	Tiffany Lewis Chelsea Lindsay Subs: Nikki Dixon	6-4 5-8 5-6 5-10	FR SR SR	2.7 ppg (18) 8.4 ppg (17) 5.2 ppg (30) 15.2 ppg
G G	Tiffany Lewis Chelsea Lindsay Subs: Nikki Dixon Fran. Tagliapietra	6-4 5-8 5-6	FR SR	2.7 ppg (18) 8.4 ppg (17) 5.2 ppg (30) 15.2 ppg 5.4 ppg 2.5 ppg
G G Top	Tiffany Lewis Chelsea Lindsay Subs: Nikki Dixon Fran. Tagliapietra Ivy Atkism Paige Mosley	6-4 5-8 5-6 5-10 5-9	FR SR SR FR	2.7 ppg (18) 8.4 ppg (17) 5.2 ppg (30) 15.2 ppg
G G Top	Tiffany Lewis Chelsea Lindsay Subs: Nikki Dixon Fran. Tagliapietra Ivy Atkism Paige Mosley 4-15 (9-21)	6-4 5-8 5-6 5-10 5-9 6-2 5-11	FR SR SR FR FR SO	2.7 ppg (18) 8.4 ppg (17) 5.2 ppg (30) 15.2 ppg 5.4 ppg 2.5 ppg 1.7 ppg
G G Top	Tiffany Lewis Chelsea Lindsay Subs: Nikki Dixon Fran. Tagliapietra Ivy Atkism Paige Mosley	6-4 5-8 5-6 5-10 5-9 6-2	FR SR SR FR FR	2.7 ppg (18) 8.4 ppg (17) 5.2 ppg (30) 15.2 ppg 5.4 ppg 2.5 ppg 1.7 ppg
G G Top	Tiffany Lewis Chelsea Lindsay Subs: Nikki Dixon Fran. Tagliapietra Ivy Atkism Paige Mosley 4-15 (9-21) Shelbie Davenport Cha'Nelle Perry MaKayla Johnson	6-4 5-8 5-6 5-10 5-9 6-2 5-11 6-0 5-10 6-4	FR SR FR FR SO FR FR FR	2.7 ppg (18) 8.4 ppg (17) 5.2 ppg (30) 15.2 ppg 5.4 ppg 2.5 ppg 1.7 ppg — 8.6 ppg (20) 6.7 ppg (23) 2.7 ppg (18)
G G Top	Tiffany Lewis Chelsea Lindsay Subs: Nikki Dixon Fran. Tagliapietra Ivy Atkism Paige Mosley 4-15 (9-21) Shelbie Davenport Cha'Nelle Perry MaKayla Johnson Tiffany Lewis	6-4 5-8 5-6 5-10 5-9 6-2 5-11 6-0 5-10 6-4 5-8	FR SR FR FR SO FR FR FR FR FR	2.7 ppg (18) 8.4 ppg (17) 5.2 ppg (30) 15.2 ppg 5.4 ppg 2.5 ppg 1.7 ppg — 8.6 ppg (20) 6.7 ppg (23) 2.7 ppg (18) 8.4 ppg (17)
G G Top	Tiffany Lewis Chelsea Lindsay Subs: Nikki Dixon Fran. Tagliapietra Ivy Atkism Paige Mosley 4-15 (9-21) Shelbie Davenport Cha'Nelle Perry MaKayla Johnson	6-4 5-8 5-6 5-10 5-9 6-2 5-11 6-0 5-10 6-4	FR SR FR FR SO FR FR FR	2.7 ppg (18) 8.4 ppg (17) 5.2 ppg (30) 15.2 ppg 5.4 ppg 2.5 ppg 1.7 ppg 
G G Top	Tiffany Lewis Chelsea Lindsay Subs: Nikki Dixon Fran. Tagliapietra Ivy Atkism Paige Mosley 4-15 (9-21) Shelbie Davenport Cha'Nelle Perry MaKayla Johnson Tiffany Lewis Chelsea Lindsay Subs: Nikki Dixon	6-4 5-8 5-6 5-10 5-9 6-2 5-11 6-0 5-10 6-4 5-8 5-6	FR SR SR FR FR SO FR FR FR FR SR	2.7 ppg (18) 8.4 ppg (17) 5.2 ppg (30) 15.2 ppg 5.4 ppg 2.5 ppg 1.7 ppg — 8.6 ppg (20) 6.7 ppg (23) 2.7 ppg (18) 8.4 ppg (17) 5.2 ppg (30)
G G Top	Tiffany Lewis Chelsea Lindsay Subs: Nikki Dixon Fran. Tagliapietra Ivy Atkism Paige Mosley 4-15 (9-21) Shelbie Davenport Cha'Nelle Perry MaKayla Johnson Tiffany Lewis Chelsea Lindsay Subs: Nikki Dixon Fran. Tagliapietra	6-4 5-8 5-6 5-10 5-9 6-2 5-11 6-0 5-10 6-4 5-8 5-6 5-10 5-9	FR SR SR FR FR SO FR FR FR FR FR FR FR FR	2.7 ppg (18) 8.4 ppg (17) 5.2 ppg (30) 15.2 ppg 5.4 ppg 2.5 ppg 1.7 ppg 8.6 ppg (20) 6.7 ppg (23) 2.7 ppg (18) 8.4 ppg (17) 5.2 ppg (30) 15.2 ppg 5.4 ppg
G G Top	Tiffany Lewis Chelsea Lindsay Subs: Nikki Dixon Fran. Tagliapietra Ivy Atkism Paige Mosley 4-15 (9-21) Shelbie Davenport Cha'Nelle Perry MaKayla Johnson Tiffany Lewis Chelsea Lindsay Subs: Nikki Dixon	6-4 5-8 5-6 5-10 5-9 6-2 5-11 6-0 5-10 6-4 5-8 5-6	FR SR SR FR FR SO FR FR FR FR SR	2.7 ppg (18) 8.4 ppg (17) 5.2 ppg (30) 15.2 ppg 5.4 ppg 2.5 ppg 1.7 ppg — 8.6 ppg (20) 6.7 ppg (23) 2.7 ppg (18) 8.4 ppg (17) 5.2 ppg (30)
G Top	Tiffany Lewis Chelsea Lindsay Subs: Nikki Dixon Fran. Tagliapietra Ivy Atkism Paige Mosley 4-15 (9-21) Shelbie Davenport Cha'Nelle Perry MaKayla Johnson Tiffany Lewis Chelsea Lindsay Subs: Nikki Dixon Fran. Tagliapietra Ivy Atkism Paige Mosley	6-4 5-8 5-6 5-10 5-9 6-2 5-11 6-0 5-10 6-4 5-8 5-6 5-10 5-9 6-2	FR SR SR FR FR SO FR FR FR FR FR FR FR FR FR FR FR FR FR	2.7 ppg (18) 8.4 ppg (17) 5.2 ppg (30) 15.2 ppg 5.4 ppg 2.5 ppg 1.7 ppg 
G Top 201- G G F G Top	Tiffany Lewis Chelsea Lindsay Subs: Nikki Dixon Fran. Tagliapietra Ivy Atkism Paige Mosley 4-15 (9-21) Shelbie Davenport Cha'Nelle Perry MaKayla Johnson Tiffany Lewis Chelsea Lindsay Subs: Nikki Dixon Fran. Tagliapietra Ivy Atkism Paige Mosley	6-4 5-8 5-6 5-10 5-9 6-2 5-11 6-0 5-10 6-4 5-8 5-6 5-10 5-9 6-2	FR SR SR FR FR SO FR FR FR FR FR FR FR FR FR FR FR FR FR	2.7 ppg (18) 8.4 ppg (17) 5.2 ppg (30) 15.2 ppg 5.4 ppg 2.5 ppg 1.7 ppg 8.6 ppg (20) 6.7 ppg (23) 2.7 ppg (18) 8.4 ppg (17) 5.2 ppg (30) 15.2 ppg 5.4 ppg 2.5 ppg 1.7 ppg
G G Top	Tiffany Lewis Chelsea Lindsay Subs: Nikki Dixon Fran. Tagliapietra Ivy Atkism Paige Mosley 4-15 (9-21) Shelbie Davenport Cha'Nelle Perry MaKayla Johnson Tiffany Lewis Chelsea Lindsay Subs: Nikki Dixon Fran. Tagliapietra Ivy Atkism Paige Mosley 5-16 (4-26) Aliyah Collier Nelly Perry	6-4 5-8 5-6 5-10 5-9 6-2 5-11 6-0 5-10 6-4 5-8 5-6 5-9 6-2 5-11	FR SR FR FR SO FR FR SR FR FR SO FR FR SO	2.7 ppg (18) 8.4 ppg (17) 5.2 ppg (30) 15.2 ppg 5.4 ppg 2.5 ppg 1.7 ppg 8.6 ppg (20) 6.7 ppg (33) 2.7 ppg (18) 8.4 ppg (17) 5.2 ppg 3.5 ppg 2.5 ppg 1.7 ppg 1.7 ppg
G G Top	Tiffany Lewis Chelsea Lindsay Subs: Nikki Dixon Fran. Tagliapietra Ivy Atkism Paige Mosley 4-15 (9-21) Shelbie Davenport Cha'Nelle Perry MaKayla Johnson Tiffany Lewis Chelsea Lindsay Subs: Nikki Dixon Fran. Tagliapietra Ivy Atkism Paige Mosley 5-16 (4-26) Aliyah Collier Nelly Perry Sirah Diarra	6-4 5-8 5-10 5-9 6-2 5-11 6-0 5-10 6-4 5-6 5-10 5-9 6-2 5-11	FR SR FR FR SO FR FR FR SO FR	2.7 ppg (18) 8.4 ppg (17) 5.2 ppg (30) 15.2 ppg 5.4 ppg 2.5 ppg 1.7 ppg 8.6 ppg (20) 6.7 ppg (23) 2.7 ppg (18) 8.4 ppg (17) 5.2 ppg (30) 15.2 ppg 5.4 ppg 2.5 ppg 1.7 ppg 7.3 ppg (20) 14.3 ppg (24) 3.0 ppg (14)
G Top 201- G G F G Top	Tiffany Lewis Chelsea Lindsay Subs: Nikki Dixon Fran. Tagliapietra Ivy Atkism Paige Mosley 4-15 (9-21) Shelbie Davenport Cha'Nelle Perry MaKayla Johnson Tiffany Lewis Chelsea Lindsay Subs: Nikki Dixon Fran. Tagliapietra Ivy Atkism Paige Mosley 5-16 (4-26) Aliyah Collier Nelly Perry Sirah Diarra Victoria Cardaci	6-4 5-8 5-6 5-10 5-9 6-2 5-11 6-0 5-10 6-4 5-8 5-6 5-9 6-2 5-11	FR SR FR FR SO FR FR SR FR FR SO FR FR SO	2.7 ppg (18) 8.4 ppg (17) 5.2 ppg (30) 15.2 ppg 5.4 ppg 2.5 ppg 1.7 ppg 8.6 ppg (20) 6.7 ppg (23) 2.7 ppg (18) 8.4 ppg (17) 5.2 ppg 2.5 ppg 2.5 ppg 1.7 ppg 2.5 ppg 1.7 ppg 4.4 ppg (24) 3.0 ppg (24) 3.0 ppg (14) 6.1 ppg (24)
G G Top	Tiffany Lewis Chelsea Lindsay Subs: Nikki Dixon Fran. Tagliapietra Ivy Atkism Paige Mosley 4-15 (9-21) Shelbie Davenport Cha'Nelle Perry MaKayla Johnson Tiffany Lewis Chelsea Lindsay Subs: Nikki Dixon Fran. Tagliapietra Ivy Atkism Paige Mosley 5-16 (4-26) Aliyah Collier Nelly Perry Sirah Diarra Victoria Cardaci Danielle Edwards Subs:	6-4 5-8 5-10 5-9 6-2 5-11 6-0 5-10 6-4 5-6 5-10 5-9 6-2 5-11	FR SR FR FR SO FR SO FR SO FR	2.7 ppg (18) 8.4 ppg (17) 5.2 ppg (30) 15.2 ppg 5.4 ppg 2.5 ppg 1.7 ppg (18) 8.4 ppg (20) 6.7 ppg (23) 2.7 ppg (18) 8.4 ppg (17) 5.2 ppg 3.5 ppg 5.4 ppg 2.5 ppg 1.7 ppg 15.2 ppg 3.4 ppg 2.5 ppg 1.7 ppg 4.3 ppg (20) 14.3 ppg (24) 3.0 ppg (14) 6.1 ppg (24) 8.7 ppg (30)
G G Top	Tiffany Lewis Chelsea Lindsay Subs: Nikki Dixon Fran. Tagliapietra Ivy Atkism Paige Mosley 4-15 (9-21) Shelbie Davenport Cha'Nelle Perry MaKayla Johnson Tiffany Lewis Chelsea Lindsay Subs: Nikki Dixon Fran. Tagliapietra Ivy Atkism Paige Mosley 5-16 (4-26) Aliyah Collier Nelly Perry Sirah Diarra Victoria Cardaci Danielle Edwards Subs: Paige Mosley	6-4 5-8 5-10 5-9 6-2 5-11 6-0 5-10 6-4 5-8 5-6 5-10 5-9 5-10 6-2 5-11	FR SR FR FR SO FR	2.7 ppg (18) 8.4 ppg (17) 5.2 ppg (30) 15.2 ppg 5.4 ppg 2.5 ppg 1.7 ppg 8.6 ppg (20) 6.7 ppg (23) 2.7 ppg (18) 8.4 ppg (17) 5.2 ppg 2.5 ppg 2.5 ppg 1.7 ppg 2.5 ppg 1.7 ppg 4.3 ppg (24) 3.0 ppg (14) 6.1 ppg (24) 8.7 ppg (30) 4.8 ppg
G G Top	Tiffany Lewis Chelsea Lindsay Subs: Nikki Dixon Fran. Tagliapietra Ivy Atkism Paige Mosley 4-15 (9-21) Shelbie Davenport Cha'Nelle Perry MaKayla Johnson Tiffany Lewis Chelsea Lindsay Subs: Nikki Dixon Fran. Tagliapietra Ivy Atkism Paige Mosley 5-16 (4-26) Aliyah Collier Nelly Perry Sirah Diarra Victoria Cardaci Danielle Edwards Subs:	6-4 5-8 5-10 5-9 6-2 5-11 6-0 5-10 6-4 5-6 5-10 5-9 6-2 5-11	FR SR FR FR SO FR SO FR SO FR SO FR SO FR	2.7 ppg (18) 8.4 ppg (17) 5.2 ppg (30)  15.2 ppg 5.4 ppg 2.5 ppg 1.7 ppg 8.6 ppg (20) 6.7 ppg (23) 2.7 ppg (18) 8.4 ppg (17) 5.2 ppg (30)  15.2 ppg 2.5 ppg 1.7 ppg 2.5 ppg 1.7 ppg (30)  15.2 ppg 2.5 ppg 1.7 ppg 2.5 ppg 1.7 ppg 4.8 ppg 4.8 ppg 4.8 ppg 4.8 ppg 2.2 ppg
G G Top	Tiffany Lewis Chelsea Lindsay Subs: Nikki Dixon Fran. Tagliapietra Ivy Atkism Paige Mosley 4-15 (9-21) Shelbie Davenport Cha'Nelle Perry MaKayla Johnson Tiffany Lewis Chelsea Lindsay Subs: Nikki Dixon Fran. Tagliapietra Ivy Atkism Paige Mosley 5-16 (4-26) Aliyah Collier Nelly Perry Sirah Diarra Victoria Cardaci Danielle Edwards Subs: Paige Mosley Frange Mosley Paige Mosley Paige Mosley Alexis Carter	6-4 5-8 5-6 5-10 5-9 6-2 5-11 6-0 5-10 6-4 5-8 5-6 5-10 5-9 6-2 5-11 5-9 5-10 6-4 5-7	FR SR SREER SO FR	2.7 ppg (18) 8.4 ppg (17) 5.2 ppg (30)  15.2 ppg 5.4 ppg 2.5 ppg 1.7 ppg 8.6 ppg (20) 6.7 ppg (23) 2.7 ppg (18) 8.4 ppg (17) 5.2 ppg 3.4 ppg 2.5 ppg 1.7 ppg 2.5 ppg 1.7 ppg 2.5 ppg 1.7 ppg 4.8 ppg (24) 3.0 ppg (14) 6.1 ppg (24) 8.7 ppg (30)  4.8 ppg
G G Top	Tiffany Lewis Chelsea Lindsay Subs: Nikki Dixon Fran. Tagliapietra Ivy Atkism Paige Mosley 4-15 (9-21) Shelbie Davenport Cha'Nelle Perry MaKayla Johnson Tiffany Lewis Chelsea Lindsay Subs: Nikki Dixon Fran. Tagliapietra Ivy Atkism Paige Mosley 5-16 (4-26) Aliyah Collier Nelly Perry Sirah Diarra Victoria Cardaci Danielle Edwards Subs: Paige Mosley Subs: Solosi	6-4 5-8 5-10 5-9 6-2 5-11 6-0 5-10 6-4 5-8 5-6 5-10 5-9 6-2 5-11 5-7 6-4 5-7	FR SR FR FR SO FR SO FR SO FR SO FR SO FR	2.7 ppg (18) 8.4 ppg (17) 5.2 ppg (30)  15.2 ppg 5.4 ppg 2.5 ppg 1.7 ppg 8.6 ppg (20) 6.7 ppg (23) 2.7 ppg (18) 8.4 ppg (17) 5.2 ppg (30)  15.2 ppg 2.5 ppg 1.7 ppg 2.5 ppg 1.7 ppg (30)  15.2 ppg 2.5 ppg 1.7 ppg 2.5 ppg 4.8 ppg 4.8 ppg 4.8 ppg 4.8 ppg 2.2 ppg
G G Top	Tiffany Lewis Chelsea Lindsay Subs: Nikki Dixon Fran. Tagliapietra Ivy Atkism Paige Mosley 4-15 (9-21) Shelbie Davenport Cha'Nelle Perry MaKayla Johnson Tiffany Lewis Chelsea Lindsay Subs: Nikki Dixon Fran. Tagliapietra Ivy Atkism Paige Mosley 5-16 (4-26) Aliyah Collier Nelly Perry Sirah Diarra Victoria Cardaci Danielle Edwards Subs: Paige Mosley Subs: Solosi	6-4 5-8 5-10 5-9 6-2 5-11 6-0 5-10 6-4 5-8 5-6 5-10 5-9 6-2 5-11 5-7 6-4 5-7	FR SR FR FR SO FR SO FR SO FR SO FR SO FR	2.7 ppg (18) 8.4 ppg (17) 5.2 ppg (30) 15.2 ppg 5.4 ppg 2.5 ppg 1.7 ppg 8.6 ppg (20) 6.7 ppg (23) 2.7 ppg (18) 8.4 ppg (17) 5.2 ppg 3.0 ppg (30) 15.2 ppg 2.5 ppg 1.7 ppg 2.5 ppg 1.7 ppg (30) 4.8 ppg 4.8 ppg 4.8 ppg 2.2 ppg



Letterwinners

, , ,	
•	
A dankald bilia	00.01.01.02.02.02.02.04
Aderhold, Julie	00-01, 01-02, 02-03, 03-04
Allen, Lauren	02-03, 03-04, 04-05, 05-06
Allen, Yoneko	99-00
Anderson, Natasha	95-96, 96-97, 97-98, 98-99
Andrew, Tia	01-02, 02-03
Ashworth, Melinda (Hall)	82-83,83-84, 84-85, 85-86
Atkism, Ivy	14-15
Auffray, Alexis	2006-07
Austin, Amy	85-86
Austin, Cynthia	79-80,82-83,83-84
<u>B</u>	
Ballard, Rose	87-88
Barnett, Jena	85-86,86-87,87-88
Barr, Jessica	92-93, 93-94
Batth, Erin	97-98, 98-99, 99-00, 00-01
Bayer, Rose	81-82
Bean, Carol Ann	87-88
Becker, Gretchen	77-78,78-79,79-80,80-81
Bedenbaugh, Jan	75-76
Bentley, Lynnette	83-84,84-85
Bethea, Georgia	75-76
Bethea, Georgia Bishop, Sandy	83-84,84-85
Black, Sally	76-77
Blackmon, Monica	01-02, 02-03
Blackney, Cookie	75-76
Blassingame, Nikki	95-96, 96-97, 97-98, 98-99
Bowman, Renee	88-89
Boyatt, Kerry	89-90, 90-91, 91-92, 92-93
Bradshaw, Adrianne	04-05, 05-06, 06-07, 07-08
Brake, Stephanie	76-77
Brantley, Aja	04-05
Brickley, Julie (Larson)	83-84,84-85,85-86, 86-87
Bristol, Cissy	77-78,78-79,79-80,81-82
Brown, Christy	06-07, 07-08, 08-09, 09-10
Brown, DeShawn	91-92
Brown, Lisa	87-88,88-89, 89-90
Brunson, April	01-02
Bryan, Shandy	89-90, 90-91, 91-92, 92-93
Bryant, Michelle	87-88,88-89,90-91
Buford, Debra	77-78,78-79,79-80,80-81
Burton, Vickie	75-76,76-77
Byars, Maria	79-80
Byrd, Datishella	98-99, 99-00
•	
<u>C</u>	
Campbell, Morganne	06-07, 07-08, 08-09, 09-10
Cannady, Donna	81-82
Caple, Peggy	81-82,82-83,83-84,84-85
Cardaci, Victoria	14-15, 15-16 14-15, 15-16
Carter, Alexis	14-15, 15-16
Chatman, Sade	13-14
Clark, Serena	10-11
Clark, Serena Cobb, Sheila	79-80,80-81,81-82
Collier, Aliyah	15-16
Compton, Catherine	99-00
Corder, Calesha	92-93, 93-94, 94-95, 96-97
Cossey, Angela	98-99, 99-00
Costin, Karla	91-92
Cottrell, Laura	93-94, 94-95, 95-96, 96-97
Couch, Lauren	11-12
Cowart, Donna	78-79
Cranshaw, Kaitlyn	10-11
Crowe, Heather	99-00, 00-01
Cubelic, Mary Anne	79-80,80-81,81-82,82-83
•	•
D	
Daniels, Pam	82-83,83-84
Davenport, Shelbie	14-15
Davis, Jeanette	94-95, 95-96, 96-97, 97-98
Davis, Jennifer	94-95, 95-96, 96-97, 97-98 04-05, 06-07, 07-08
Davis, Moreemi	04-05, 06-07, 07-08
Diarra, Sirah	15-16
Dixon, Nikki	11-12, 12-13, 13-14, 14-15
Drew, Elizabeth	85-86
Dunn, Chancie	10-11, 11-12, 12-13, 13-14
-	
E Fadan Dall	75 77 77
Eadon, Doll	75-76,76-77
Edwards, Danielle	15-16
Ellenburg, Mary Nan	84-85
F	
F Farmer Jackie	00 00 00 01
Farmer, Jackie	89-90, 90-91
Fehling, Susan	83-84,84-85,87-88
Fitzsimmons, Peggy	83-84
Flatt, Janice	75-76,76-77
Floyd, Chrissy	99-00, 00-01, 01-02, 02-03
Ford, Natiece	11_17 17_13
	76 77 77 77
Forester, Donna	11-12, 12-13 76-77,77-78
Forester, Donna Forester, Janet	75-76,76-77
Forester, Donna Forester, Janet Forns, Marta	75-76,76-77 96-97, 97-98
Forester, Donna Forester, Janet Forns, Marta Forns, Nuria	75-76,76-77 96-97, 97-98 97-98, 98-99, 99-00, 00-01
Forester, Donna Forester, Janet Forns, Marta Forns, Nuria Forrest, Donna	75-76,76-77 96-97, 97-98 97-98, 98-99, 99-00, 00-01 89-90, 90-91
Forester, Donna Forester, Janet Forns, Marta Forns, Nuria	75-76,76-77 96-97, 97-98 97-98, 98-99, 99-00, 00-01
Forester, Donna Forester, Janet Forns, Marta Forns, Nuria Forrest, Donna Frist, Amanda (White)	75-76,76-77 96-97, 97-98 97-98, 98-99, 99-00, 00-01 89-90, 90-91
Forester, Donna Forester, Janet Forns, Marta Forns, Nuria Forrest, Donna	75-76,76-77 96-97, 97-98 97-98, 98-99, 99-00, 00-01 89-90, 90-91

Letterwinner	5 \
Greenwood, Louise	85-86,86-87,87-88, 88-89
Greer, Drema	77-78,78-79
Geist, Amy	84-85
Geren, Amy	95-96, 96-97, 97-98, 98-99
Gillespie, Keyrra	09-10
Glenney, Marci	00-01, 01-02
Goggans, Laurel	04-05
Gramlich, Kelly	11-12, 12-13, 13-14
H Hammett, Genevieve Hammond, Debbie Hardy, Lele	77-78,78-79 06-07, 07-08, 08-09, 09-10
Harris, Abrea	13-14
Hawkins, Deja	11-12, 12-13
Hollaway, Becky	85-86,86-87,87-88, 88-89
Hood, Whitney	07-08, 08-09
Howard, Shanna	88-89, 89-90, 90-91, 91-92
Hume, Kathy	75-76
Jackson, Rhonda	91-92
Jamison-Myers, Nyilah	12-13, 13-14
Jenkins, Ashley	06-07
Jenkins, Karen Ann	85-86,86-87,87-88, 88-89
Johnson, Courtney	88-89, 89-90, 90-91, 91-92
Johnson, MaKayla	14-15. 15-16
Jones, Jacqui	82-83
Justice, Jill	03-04
Kennedy, Barbara	78-79,79-80,80-81, 81-82
Kidd, Dory	92-93, 93-94, 94-95, 95-96
Knight, Janet	82-83,83-84,84-85,85-86
Korbutt, Tracy	84-85
Kwange, Ade	91-92, 92-93
Lee, Princella	76-77
Lee, Roxianne	77-78,80-81
Lefft, Gadson	15-16
Leonard, Amirah	98-99, 99-00
Lewis, Tiffany	14-15
Lloyd, D'Lesha	04-05, 05-06, 06-07, 07-08
Lindsay, Chelsea	11-12, 13-14, 14-15
Lyerly, Jenny	78-79,79-80,80-81,81-82
Lynch, Nickey	85-86,86-87
M Mason, Lindsey McInerney, Katie	08-09, 09-10, 10-11, 11-12 07-08
McMillian, Michelle	78-79,79-80
McMinn, Morgan	09-10, 10-11
McPherson, Gigi	81-82
McSwain, Maria	82-83
Maddox, Reggie	04-05
Marshall, Denise	80-81,81-82,82-83,83-84
Mattison, Miesha	98-99
Mattress, Jackie	89-90, 90-91
Miller, Melissa	87-88, 88-89, 89-90, 90-91
Miller, Rema	91-92, 92-93
Mims, Bobbie	76-77,77-78,78-79,79-80
Mosley, Paige	13-14, 14-15, 15-16
Moton, Jamine	99-00
Mungro, Joanie	98-99, 99-00
Nix, Cheryl	84-85,85-86,86-87,87-88
O'Neal, Ramona Oraczewski, Debbie P	85-86,86-87,87-88, 88-89 82-83,83-84
Papincak, Christynne	03-04
Parker, April	07-08, 08-09, 09-10
Parr, Evelyn	75-76
Pauldo, Shaniqua	08-09, 09-10, 10-11, 11-12
Paulling, Bette	76-77,77-78
Percy, Anette	96-97, 97-98
Permar, Stephanie	03-04
Perry, Nelly	14-15, 15-16
Perry, Laura	76-77
Peters, Angie Pettaway, Quinyotta Phillips, Tasha Bisketoff Chalcox	89-90, 90-91 10-11, 11-12, 12-13, 13-14 04-05, 05-06
Pinkstaff, Chelsey Poston, Terri Provo, Daneesha	08-09, 09-10 86-87,87-88 14-15
Puckett, Dana  Q Queen, Kanetra	00-01, 01-02, 02-03, 03-04
Rayton, Renee	93-94, 94-95
Reynolds, Susan	76-77,77-78
Rhoad, Alison	92-93, 93-94

Ridgeway, Stephanie Roos, Morgan Roper, Leah				
Roper, Leah		94-95,		
		01-02,	15-	
Ruff, Sandy		75-76		
•				
Salyer, Angie	93-94, 94-95,	95-96,	96-	97
Sam, Autumn		95-96,	96-	-97
Sanders, Khaili Saunooke, Tara	02-03, 91-92, 92-93,	03-04,		
Schmauch, Barbara	91-92, 92-93,	79-80		
Scott, Krystal	98-99, 99-00,	00-01,	01-	-02
Sells, Peggy	87-88,88-89,			
Shafer, Lacey Shedd, Susan	01-02, 02-03,	03-04,	75-	
Shelton, Kelia			10-	
Slater, Celia	00 01 01 02	80-81		
Slosser, Maggie Smith, Byelle	00-01, 01-02,	02-03,	10-	·04 ·11
Sommers, Cynthia	00 05,	05 10,	78-	.79
Spackman, Chris			86-	
pray, Emily Staebell, Brook			06- 94-	
Stephens, Kim	88-89, 89-90,	90-91,		
Stewart, Dawn			93-	-94
Stimson, Jaci	93-94, 94-95,	95-96,	96- 82-	
Stokes, Jennifer Stokes, Lakeia	00-01, 01-02,	02-03		
Stone, Penny	00 0 ., 0 . 02,	80-81		
Swygert, Ray			77-	-78
r				
Tagliapietra, Francesca			14-	-15
Talley, Julie	02-03, 03-04,		05-	-06
Tate, Jasmine	07-08, 08-09,	09-10,	10-	-11
Гау, Charmaine Гауlor, Tasha	04-05, 05-06,	12-13, 06-07	08-	-14 -09
Thomas, Kerri	94-95, 95-96,	96-97,	97-	-98
Thomas, Sthefany	07-08, 08-09,	09-10,	10-	-11
Tomlinson, Vicki			81- 12-	
Turner, Aisha			12	.13
J	05.06.06.07	07.00		
Jmoh, Itoro	95-96, 96-97,	97-98,	98-	.99
/		01.02	02	^-
/asilas, Tabitha		01-02,	02-	-03
N				
Wells, Cheron	00.00	90-91,		
Welker, Lindsay White, Maxienne	08-09,	09-10, 04-05,	05-	-11 -06
Whitehurst, Carrie	03-04, 04-05,			
Williams, Renee	83-84,84-85		87-	-88
Wilson, Ashlee Wilson, Imani			09- 89-	
Wilson, Kathy	76-77,77-78	.78-79.		
Wise, Annette	78-79,79-80			
Wittstruck, Courtney			99-	
Wright, Justice Wright, Kirstyn	07-08, 08-09,	09 <u>-</u> 10	14-	
wiigiit, Kiistyii	07-00, 00-09,	05-10,	10	
/arbaravah Caral			7.	76
∕arborough, Carol ∕enser, Susan		05-06,	75- 06-	
		05 00,	-	
•				0,