
2017 CHARLOTTE KNIGHTS MEDIA GUIDE



TRIPLE-A AFFILIATE OF THE CHICAGO WHITE SOX

A	bri	ls	201	17			1
2 U	3	4	5	NOR 7:05	7 NO 7:0!		NOR 7:05
9 NOR 2:05	10 dur 6:05	11 dur 7:05	12 dur 7:05	13 dur 7:05	14 no 7:0!		15 nor 7:05
16 nor 1:05	off	18 PAW 7:05	19 PAW 7:05	20 PAW 7:05	RO 7:0!		ROC 7:05
ROC 2:05	off	25 tol 6:35	26 tol 6:35	27 tol 10:35	28 CO 7:15	ı	29 COI 7:15
30 COI 2:05				ном	E	â	away

- Opening Night; Magnet Schedule to 4-6 first 7,500 fans courtesy of NC811
- **Griffin Brothers Night** 4-7
- Homer the Dragon's Birthday Celebration
- Negro League Tribute 4-18
- Luis Tiant appearance
- Irish Heritage Night 4-20
- Winthrop University Night
 Youth Baseball Day; Wiffle Bat & Ball to first
 1,500 kids courtesy of Kellogg's & Harris Teeter



M	a					
	² tf	NOR 7:05	NOR 11:05	4 NOR 7:05	5 GWN 7:05	6 GWN 7:05
7 GWN 2:05	8 ind 7:05	9 ind 11:05	10 ind 11:05	11 lou 7:05	12 lou 7:05	13 lou 6:35
14 lou 2:05	15 DUR 7:05	DUR 7:05	17 DUR 7:05	18 nor 6:35	19 nor 7:05	20 nor 7:05
21 nor 1:05	off	23 SYR 7:05	24 SYR 7:05	25 SYR 7:05	26 BUF 7:05	27 BUF 7:05
28 BUF 7:05	29 BUF 2:05	30 syr 6:35	31 Syr 6:35			

- Education Day presented by Duke Energy Star Wars Night; Homer the Dragon Bobblehead to first 3,000 fans courtesy of BB&T 5-4
- Pink Knights; Knights Pink Baseball to first 2,000 ladies courtesy of Charlotte Radiology & Belk
- **Princess & Pirates**
- 5-7 5-10 10th Annual Charlotte Knights Golf Classic
- Bark in the Ballpark
- Charlotte Hornets baseball legend Tony Oliva appearance; Hispanic Heritage Night 5-16
- \$1 Hot Dogs presented by Sahlen's; Memorial Day Baseball presented by 5-29 **Hendrick Lexus**

dur

paw 7:05

TOL

22

nor

7:05

DUR

paw

off

nor

7:05

DUR

NOR NOR

lhv

LHV

27

gwn

paw 7:05

TOL

23

nor

DUR

Ju	ıne		1 Syr 6:35	2 buf 7:05	3 buf 6:05	
buf 1:05	5 DUR 7:05	DUR 7:05	7 DUR 7:05	gwn _{7:05}	9 gwn 7:05	9wn _{6:05}
gwn _{1:05}	off	LOU 7:05	14 LOU 7:05	15 LOU 7:05	16 IND 7:05	17 IND 7:05
18 IND 2:05	19 gwn 7:05	20 gwn 7:05	21 gwn 7:05	gwn _{7:05}	23 dur 7:05	24 dur 6:35
25 dur 5:05	26 COL 7:05	COL 7:05	28 COL 7:05	29 COL 7:05	30 GWN 7:05	

- \$1 Hot Dogs presented by Sahlen's Jerry "The King" Lawler appearance Women in Baseball Night 6-5 6-7
- Brian Jordan appearance; First Aid Kit to first 2,000 fans courtesy of Carolinas 6-14 HealthCare System Griffin Brothers Night
- 6-16
- 6-18 Father's Day Pre-Game Catch on the Field
- Bark in the Ballpark Crockett Park/Griffith Park Replica Giveaway 6-27 to first 2,500 fans courtesy of BB&T
- Bucky Dent appearance

Aug & Sept

dur

lhv

TOL

24

nor

12:05

DUR

HOME

GWN GWN

lhv

6-35

LHV

26

gwn 6:05

NOR NOR

away

lhv

7:05

25

gwr 7:05

LISTEN TO KNIGHTS GAMES ON OUR FLAGSHIP RADIO			ям))
STATION		IARLO1	TĒ
TOS		13	
night Prom	ly otion	าร	7
SUNDAY			

Sunbelt Sundays with Kids Run the Bases after the game

IONDAY **All-American Mondays**

TUESDAY **Turnback Tuesdays**

THURSDAY Thirsty Thursdays™ presented by lnk N lvy

Friday Night Fireworks Friday Night Fireworks

Ju	de	Ly the second se							
2 GWN 2:05	30 GWN 7:05	4 dur 6:05	5 dur 7:05	6 dur 7:05	7 lou 7:05	8 lou 6:35			
9 lou 2:05	ALL-S	STAR (Y 12 - TACOMA	SAME	13 GWN 7:05	14 GWN 7:05	15 GWN 7:05			
GWN 5:05	17 POC 7:05	18 POC 11:05	19 POC 7:05	20 swb 7:05	21 swb 7:05	swb 6:35			
23 swb 1:05	COL 7:05	25 COL 7:05	26 COL 7:05	27 COL 7:05	28 SWB 7:05	29 SWB 7:05			
SWB 5:05	off		★ Po	st-Gar	ne Fire	works			

- Super Hero Day
- Independence Fireworks Celebration
 USA vs. Cuba baseball game (6:05pm);
 SkyShow 2017 presented by News Talk
 1110 WBT, 107.9 The Link and BB&T
 Griffin Brothers Night 7-4
- Carolina BBQ Battle Royale 7-15
- \$1 Hot Dogs presented by Sahlen's; First Responders Night Retro Knights Youth Jersey to first 1,500
- 7-25 kids courtesy of Carolinas HealthCare System
- Jewish Heritage Night Long Haul Bombers exhibition; Salute 7-30 to Softball Night
- 8-15 United for Schools Night presented by **United HealthCare**
- Jack Morris appearance; Mustache Bash presented by Shear Excellence 8-16
- 8-18
- AugtoberFest; German Heritage Night Back to School Night presented by Belk Faith and Family Night presented by 8-20 **Montreat Colleg**
- 8-28
- 8-30
- Bark in the Ballpark Queens University Night Greek Life Night; Greek Heritage Night 8-31
- **Crockett Foundation Night**

TABLE OF CONTENTS



2017 CHARLOTTE KNIGHTS OFFICIAL MEDIA GUIDE

STAFF DIRECTORY	4
2016 YEAR IN REVIEW	5-8
2016 PLAYER STATS	9-12
2017 Manager Mark Grudzielanek	14
2017 COACHES AND TRAINERS	15
2017 CHARLOTTE KNIGHTS PLAYERS	16-52
WHITE SOX ORGANIZATION	53-58
INTERNATIONAL LEAGUE	59-61
2016 IL TEAM RANKINGS	62-65
2017 IL UMPIRE CREWS/HOTELS	66-67
2017 International League Teams	68-80
CHARLOTTE BASEBALL HISTORY	81-83
KNIGHTS ALL-TIME POSITION PLAYERS	84-89
KNIGHTS ALL-TIME PITCHERS	90-94
CHARLOTTE BASEBALL ALL-STARS	95
CHARLOTTE ALL-CENTURY TEAM	96
CHARLOTTE BASEBALL CHAMPIONSHIPS	97
CHARLOTTE BASEBALL HOF MEMBERS .	98
ROUNDTABLE OF HONOR	. 99-100
CHARLOTTE O'S HISTORY	101-106
CHARLOTTE KNIGHTS HISTORY	107-112
KNIGHTS STADIUM LASTS	113-115
KNIGHTS STADIUM ALL-STAR TEAM	116
BB&T BALLPARK INFORMATION	117-118
BB&T BALLPARK FIRSTS	119-120
2016 TRIPLE-A ALL-STAR GAME RECAP.	121-124
MEDIA INFORMATION	125-127
KNIGHTS RADIO & TV BROADCAST	128-129
Notes	130-131



The 2017 Charlotte Knights Media Guide is an official publication of the Charlotte Knights. All information is current as of April 2, 2017. This publication was written, designed, and edited by Tommy Viola and Michael Guzman. Special thanks to the Chicago White Sox, International League, Birmingham Barons, Winston-Salem Dash, MiLB.com, MLB.com, Getty Images, Laura Wolff, Buren Foster, and Baseball America.

Copyright 2017 Charlotte Knights Baseball Club. All rights reserved.



STAFF DIRECTORY



Charlotte Knights Baseball Club 324 South Mint Street Charlotte, NC 28202


OWNERSHIP &	MANAGEMENT	
OWNER/PRESIDENT		Don Beaver
Owner		
EXECUTIVE VICE PRESIDENT/CHIEF OPERATIN		
GENERAL MANAGER, BASEBALL OPERATIONS.	•••••	ROB EGAN
FULL-TIME STAFF	FULL-SEASON A	SSOCIATES
VICE PRESIDENT OF SALESCHRIS SEMMENS	MEDIA RELATIONS	
VICE PRESIDENT OF MARKETINGMARK SMITH	SPECIAL EVENTS	NICOLE COPSIS
DIR., SPECIAL PROJECTSJulie CLARK	TICKET SALES/OPERATIONS	
BUSINESS MANAGERMICHAEL SANGER	TEAM STORE	
DIR., BROADCAST AND TEAM TRAVELMATT SWIERAD	VIDEO PRODUCTION	
RADIO ANNOUNCER	VIDEO PRODUCTION	
DIR., MEDIA RELATIONSTOMMY VIOLA	VIDEO PRODUCTION	
DIR., COMMUNITY & TEAM RELATIONSRACHEL MARK	VIDEO PRODUCTION	
DIR., OF TICKET SALES/OPERATIONSMATT MILLWARD		
DIR., SEASON TICKET SALESBRETT BUTLER	VIDEO PRODUCTION	ALLISON YORK
DIR., GROUP SALESSAMANTHA DAVIS	CLUBHOUSE & PRESS	BOX PERSONNEL
DIR., CREATIVE/ITBILL WALKER	MGR., HOME CLUBHOUSE	CHASE BAUMGARDNER
DIR., VIDEO PRODUCTIONDAVID RUCKMAN	Mgr., Visiting Clubhouse	
ASST. DIR., VIDEO PRODUCTIONDREW DEMARCANTONIO	BAM GAMEDAY OPERATOR	
HEAD GROUNDSKEEPERMATT PARROTT	SCOREBOARD OPERATOR	
DIRECTOR OF STADIUM OPERATIONSTOM GORTER	PITCH CLOCK OPERATOR	
STADIUM OPERATIONS MANAGERNICK BRAUN	PITCH CLOCK OPERATOR	
MGR., PROMOTIONSCOURTNEY WRIGHT	Official Scorer	
Mgr., MerchandiseRyan Petrere	OFFICIAL SCORER	
MGR., SPECIAL EVENTSCHELSEA CRUMLEY	OFFICIAL SCORER	MYCHAL FROST
MGR., PREMIUM SERVICESBESS LAMAY	OFFICIAL SCORER	JACK FROST
MGR., TICKET OPERATIONSJONATHAN ENGLISH	OFFICIAL SCORER	RICHARD WALKER
ENTERTAINMENT SPECIALISTBRITTANY EGAN	P.A. Announcer	KEN CONRAD
BUSINESS/COMMUNITY COORDINATORMEGAN SMITHERS	D C	
PARTNERSHIP SERVICES COORDINATOR ASHLEY WARSHAUER	Pro Sports C General Manager	atering
CORPORATE SALES EXECUTIVEMARK DACKO	ASSISTANT DIR., OPERATIONS	
TICKET SALES REPRESENTATIVEJOSE (JJ) BRICENO		
TICKET SALES REPRESENTATIVEKEVIN HUGHES	EXECUTIVE CHEF	
TICKET SALES REPRESENTATIVEOTTO LOOR	Sous Chef	
TICKET SALES REPRESENTATIVESHEA MAPLE	CONCESSIONS SUPERVISOR	
TICKET SALES REPRESENTATIVEETHAN SAMERAL	Catering Manager	
TICKET SALES REPRESENTATIVEYOGI BREWINGTON	CATERING SUPERVISOR	
TICKET SALES REPRESENTATIVEDAVID WOODARD	OFFICE MANAGER	Courtney McDonald
TICKET SALES/BUSINESS OPS ANALYSTNATHAN TESSLER		



FRONT DESK RECEPTIONIST......AMANDA BULLARD

2016 YEAR IN REVIEW





2016 GAME-BY-GAME RESULTS



Agent 7 & DUR W, 8-6 1-1 1-360 Sect. (1-0) Carson. (1-1) 7,710 244 39 Agents 8 DUR W, 8-6 1-1 1-360 Sect. (1-0) Monez (0-1) September (1-1) September (1	DATE OPPONENT	SCORE (INN.) RECORD	POS	WINNER	LOSER	SAVE	ATT.	TIME
Agen 19 @ DUR	April 7 @ DUR	L, 7-3 0-1	T-3 _{RD}	SNELL (1-0)	CARROLL (0-1)		7,710	2:49 (:26)
Asset 10 @ DUR				` ,				
Asset 11 @ NOR						` ,		
Aprel 12 @ NOR				` ,	` '	()	-	
Aprel 13 @ NOR			4 тн	Rodriguez (1-0)	WEBB (1-1)	Drake (1)	2,594	2:56
Aprel 14 \(\text{SDLR} \)	_							
Asset 15 vs DUR	_			` ,	` ,			
Aprell 17 to DUR					,	` '		
Aprel 17 vs DUR W, 2-1 4-6 380 Gonzalez (1-0) Shell (1-1) Weiss (1) 0,218 2-42 2-34 Aprel 19 vs NOR L, 20-4 4-8 T-3ep Apronos (1-1) Mens (0-2)				` ,	` '		-	
Aprell 19 % NOR				` ,	` ,	\ /		
APRIL 20 vs NOR					, ,	` '		
APRIL 20 vs NOM APRIL 20 vs GWN APRIL 21 vs GWN APRIL 22 vs GWN APRIL 23 ws GWN APRIL 24 ws GWN APRIL 25 ws G				` '	` '	` '		
Aprell 21 vs GWNN				` ,			-	
Aprell 22 \(APRIL 22 \text{ APRIL 22 \text{ APRIL 23 \text{ APRIL 23 \text{ APRIL 24 \text{ APRIL 24 \text{ APRIL 27 \text{ APRIL 24 \text{ APRIL 27 \text{ APRIL 2				` ,			-	
APRIL 24 @ TOL		. ,		` ,			-	
APRIL 28 @ TOL		. ,		, ,				
APABLE 25		· ·		` ,				
April 28 @ COL		*		` ,	` ,	` '	-	
April L27 @ COL L, 7-6 9-11 380 Coopers (1-0) Yuox (0-2) 6,008 3:30 April L29 vs TOL L, 9-6 (11) 9-12 380 ADMS (2-0) GOLDBERG (1-1) 5,336 2:37 April L30 vs TOL L, 9-6 (11) 9-13 380 ADMS (2-0) CONDERS (1-1) FERREL (1-0) 10,365 4.09 Mar 1 vs TOL L, 6-4 (10) 10-14 380 Jensel (1-1) Noreits (0-2) 8,143 3-17 May 1 vs TOL L, 7-1 10-14 380 Turser (2-0) House (2-1) 8,131 3-25 May 3 vs COL L, 8-3 11-15 380 Meent (2-0) Volume (1-2) 8,131 3-22 May 4 vs COL L, 8-3 11-15 380 Meent (1-2) Volume (1-2) 10,315 3-30 May 6 GWN U, 2-16 2 ND BECK (2-2) January (1-2) No. 10,315 3-22				• •	` '	` ,	-	
APPRIL 28 @ COL L 5.4 9-12 380 ADAMS (2-0) GOLDBERG (0-1) 5.836 2:37 APPRIL 28 @ COL L 9.6 (11) 9-13 380 BARNETE (1-1) NORMIS (0-2) YNO. (1) 9.257 1:59 (43) MAY 1 vs TOL L 7-1 10-14 380 WEBER (3-1) BECK (1-2) 5.845 3:05 APPRIL 20 vs TOL W, 6-4 (6) 10-13 380 WEBER (3-1) BECK (1-2) 5.845 3:05 APPRIL 20 vs COL W, 10-4 11-14 380 WEBER (3-1) BECK (1-2) 5.845 3:05 APPRIL 20 vs COL W, 10-4 11-15 380 MERRIT (2-2) VOLSTAG (1-1) 5.845 3:05 APPRIL 20 vs COL W, 3-2 (10) 12-15 2ND KAMER (1-0) HOUSE (2-1) 5.845 3:05 APPRIL 20 VS COL W, 3-2 (10) 12-15 2ND KAMER (1-0) ADAMS (2-1) 10.315 3:02 APPRIL 20 AP				` ,		` '	-	
APRIL 29 vs TOL				• •				
APHEL 30 vs TOL				` ,	` '			
MM 1 Var TOL		, ,		` ,	` ,	 Vuo. (1)		
MAY 2		. ,		` '	` ,	` '	-	
May 3		*					-	
MAY 4 VS COL W, 3-2 (10) 12-15 2no Kahles (1-0) ADMS (2-1) — 10,315 3.02 MAY 7 © GWN W, 12-2 13-16 2no BECK (2-2) JENKINS (2-2) — 8,023 3.01 MAY 8 © GWN W, 12-2 13-17 3r0 GANT (2-0) TURNER (2-1) KROL (1) 2,021 2.32 MAY 9 Ø NOR W, 5-3 14-17 2no JOHNSON (2-2) MIRADA (1-2) KAPNER (2-1) 2.510 2.3179 2:50 MAY 10 Ø NOR W, 4-3 (7) 15-17 2no JOHNSON (2-1) DERAKE (0-1) — 2.510 2:03 MAY 11 Ø NOR W, 3-2 (7) 16-17 T-1st LAMD (1-0) DERAKE (0-1) — 2.510 2:03 MAY 12 Ø NOR W, 7-4 17-17 1st SECX (2-2) GUNRER (0-2) — 10,585 3:16 MAY 12 Ø NOR W, 12-3 19-17 1st TURNER (2-1) Wilk (1-3)				` '			-	
MAY 7				` ,			-	
May 7 @ GWN		, ,		` '	` '		,	
MAY 8	•			` '	, ,			
May 9 @ NOR W, 5-3 14-17 2ND VOLSTAD (2-2) MIRANDA (1-2) KAHNLE (2) 3,179 2:50 May 10 @ NOR W, 4-3 (7) 15-17 2ND JOHNSON (2-1) DRAKE (0-1) C. 2,510 2:03 May 10 @ NOR W, 3-2 (7) 16-17 T-151 LMB (1-0) DESPAIGNE (0-5) GOLDBERG (2) ""DH"* 2:09 May 11 @ NOR W, 7-4 17-17 151 MARIN (2-3) ADDITION (1-3) YNOA (2) 3,377 2:49 May 11 @ NOR W, 12-3 18-17 151 BECK (3-2) GOURNEL (0-2) 4,872 3:16 May 13 VS DUR W, 8-3 19-17 151 TURNER (3-1) WILK (1-3) 10,523 2:40 May 14 VS DUR W, 5-4 (12) 20-18 151 MARIN (3-3) MARKEL (0-1) 10,523 2:40 May 14 VS DUR W, 5-4 (12) 20-18 151 MARIN (3-3) MARKEL (0-1) 10,222 4:20 May 16 VS ROC W, 3-2 (11) 21-18 151 LMB (2-0) WALDEN (1-1) 6,733 3:07 May 16 VS ROC L, 9-3 21-19 151 ALBERG (2-0) WALDEN (1-1) 6,733 3:07 May 19 @ GWN W, 8-6 22-20 151 VOLSTAD (3-3) WEBER (0-2) WALDEN (0-1) 4,435 3:11 May 21 VS GWN L, 4-1 22-21 151 RABIREZ (1-1) GOLDBERG (0-2) WALDEN (3-4) 2:334 2:19 May 20 @ GWN L, 4-1 22-21 151 RABIREZ (1-1) MARINEZ (1-1) MARINEZ (1-1) MAY 22 VS GWN L, 9-3 22-22 T-151 LAMB (3-0) MARINEZ (1-1) MARINEZ (2-1) 1,820 3:00 May 25 @ SYR L, 10-6 23-23 151 ESPINO (2-4) TURNIER (3-2) 1,820 3:00 May 25 @ SYR L, 8-3 23-24 2ND COLE (4-2) VOLSTAD (3-4) 1,820 3:00 May 25 @ SYR W, 6-5 24-24 T-151 MITH (2-0) MASSET (0-3) GOLDBERG (3) 6,222 2:55 May 27 @ ROC L, 5-3 25-26 151 NARNEZ (3-1) MARINEZ (1-2) MASSET (0-3) GOLDBERG (3) 6,222 2:55 May 27 @ ROC L, 5-3 25-26 151 NARNEZ (3-1) MARINEZ (3-2) 1,820 3:00 May 25 @ ROC L, 5-3 25-26 151 NARNEZ (3-1) MARINEZ (3-2) MARINEZ (3-2) MARINEZ (3-2) MAY 28 @ ROC L, 5-3 25-26 151 NARNEZ (3-1) MARINEZ (3-2) MARINEZ (3-2) MARINEZ (3-2)	_			` ,		 Kno. (1)	-	
May 10	_			, ,		, ,		
May 10 @ NOR	•			` '	` '	IVARINLE (Z)	-	
MAY 11		, , ,		` ,	` '	GOLDBERG (2)		
May 12	•	, , ,		• •	` '	` ,		
May 13 VS DUR W, 8-3 19-17 1ST TURNER (3-1) Wilk (1-3) 10,523 2:40 May 14 vS DUR L, 7-4 19-18 1ST MARKS (1-3) VOLSTAD (2-3) 10,585 3:19 May 15 vS DUR W, 5-4 (12) 20-18 1ST MARKS (1-3) MARKE (0-1) 10,222 4:20 May 16 vS ROC W, 3-2 (11) 21-18 1ST LAMB (2-0) WALDEN (1-1) 6,733 3:07 May 17 vS ROC L, 9-3 21-19 1ST ALBERS (2-0) BECK (3-3) 7,679 2:52 May 18 vS ROC L, 7-6 (10) 21-20 1ST O'ROURKE (1-0) GOLDERER (0-2) WALDEN (3) 8,237 2:57 May 19 @ GWN W, 8-6 22-20 1ST VOLSTAD (3-3) WEBER (0-2) YNOA (3) 2,372 3:19 May 20 @ GWN L, 4-1 22-21 1ST RAMIREZ (1-1) RAMAUDO (0-1) 4,435 3:11 May 21 vS GWN L, 9-3 22-22 T-1ST HARRELL (1-0) MARIN (3-4) 10,206 3:34 (2-16) May 22 vS GWN W, 9-8 (11) 23-22 1ST LAMB (3-0) CUNNIFF (2-2) 1,820 3:00 May 25 @ SYR L, 10-6 23-23 1ST ESPINO (2-4) TURNER (3-2) 1,820 3:00 May 25 @ SYR W, 6-5 24-24 T-1ST SMITH (2-0) MASSET (0-3) GOLDBERG (3) 6,222 2:55 May 27 @ ROC L, 5-0 24-25 T-1ST DARNELL (5-4) CARROLL (0-2) 6,454 2:29 May 29 @ ROC L, 5-3 25-26 1ST ALBERS (3-1) TURNER (3-3) WIMMERS (2) 6,348 2:43 May 30 vS SYR W, 6-5 (24-24) T-1ST SAMITH (2-0) GARGE (1-2) 8,761 3:11 May 31 vS SYR W, 6-5 24-24 T-1ST DARNELL (5-4) CARROLL (0-2) 6,454 2:29 May 29 @ ROC L, 5-3 25-26 1ST ALBERS (3-1) TURNER (3-3) WIMMERS (2) 6,348 2:43 May 30 vS SYR W, 6-5 (10) 26-26 1ST ALBERS (3-1) TURNER (3-3) WIMMERS (2) 6,348 2:43 May 30 vS SYR W, 6-5 24-24 T-1ST SAMITH (1-0) GRACE (1-2) 8,761 3:11 May 31 vS SYR W, 6-5 24-25 1ST ALBERS (3-1) TURNER (3-3) WIMMERS (2) 6,348 2:43 May 30 vS SYR W, 6-5 24-25 1ST ALBERS (3-1) TURNER (3-3) WIMMERS (2) 6,348 2:43 May 30 vS SYR W,	•	*		` ,	`′	` '		
May 14 vs DUR	_			• •	, ,			
May 15 vs DUR W, 5-4 (12) 20-18 1st Marin (3-3) Markel (0-1) - 10,222 4:20 May 16 vs ROC W, 3-2 (11) 21-18 1st Lame (2-0) Walden (1-1) - 6,733 3:07 May 17 vs ROC L, 9-3 21-19 1st Albers (2-0) Beck (3-3) - 7,679 2:52 May 18 vs ROC L, 7-6 (10) 21-20 1st O'Rourke (1-0) Goldberg (0-2) Walden (3) 8,237 2:57 May 19 @ GWN W, 8-6 22-20 1st Volstad (3-3) Weber (0-2) Ynoa (3) 2,372 3:19 May 20 @ GWN L, 4-1 22-21 1st Ramirez (1-1) Ranaudo (0-1) - 4,435 3:11 May 21 vs GWN L, 9-3 22-22 1st Lame (3-0) Cunnier (2-2) - 9,501 3:46 May 22 vs GWN W, 9-8 (11) 23-22 1st Lame (3-0) Cunnier (2-2) - 1,820 3:00 May 25 @ SYR L, 8-3 23-24 2nd Cole (4-2) Volstad (3-4) - 1,848 2:34 May 26 @ SYR W, 6-5 24-24 T-1st Sm/th (2-0) Masser (0-3) Goldberg (3) 6,222 2:55 May 27 @ ROC L, 5-0 24-25 T-1st Darnell (5-4) Carroll (0-2) - 6,454 2:29 May 28 @ ROC W, 4-3 25-25 1st Lame (4-0) Masser (0-3) Winmers (1-1) Goldberg (4) 6,979 2:49 May 29 @ ROC L, 5-3 25-26 1st Albers (3-1) Turner (3-2) - 8,761 3:11 May 31 vs SYR W, 6-5 (10) 26-26 1st Lame (4-0) Grace (1-2) - 8,761 3:11 May 31 vs SYR W, 5-3 28-26 1st Beck (4-3) Martin (1-2) Ynoa (1) 7,309 2:47 June 1 vs SYR W, 5-3 28-26 1st Garcia (3-1) Hill (2-4) Kahnle (3) 7,317 2:40 June 1 vs SYR W, 5-3 28-26 1st Hermann (1-1) Martin (1-2) Ynoa (1-2) - 8,265 2:38 June 4 vs LHV L, 4-2 28-27 1st Garcia (3-1) Hermann (1-2) Ynoa (1-3) Mulica (14) 8,304 2:35 June 5 vs LHV L, 4-2 28-27 1st Garcia (3-1) Ynoa (1-2) Francia (3-4) - 10,267 2:44 June 5 vs LHV L, 11-3 29-29 1st Thompson (4-5) Ranaudo (1-2) - 8,285 2:38 June 6 @ SWB L, 11-10 30-30 1st Montgomery (1-0) Goldberg (0-3) - 3,312 3:53 June 8 @ SWB L, 11-10 30-30 1st Montgomery (1-0) Goldberg (0-3) - 3,322 3:73 June 8 @ SWB L, 6-0 30-31 1st Severino (1-0) Turner (3-4) - 10,206 2:14				` '	` '			
MAY 16 vs ROC				, ,	, ,			
MAY 17 vs ROC L, 9-3 21-19 1st Albers (2-0) Beck (3-3) 7,679 2:52 MAY 18 vs ROC L, 7-6 (10) 21-20 1st O'Rourke (1-0) Goldberg (0-2) Walden (3) 8,237 2:57 MAY 19 @ GWN W, 8-6 22-20 1st Volstra (3-3) Weber (0-2) Ynoa (3) 2,372 3:19 MAY 20 @ GWN L, 4-1 22-21 1st Ramrez (1-1) Ranaudo (0-1) 4,435 3:11 MAY 21 vs GWN L, 9-3 22-22 1-5t Harrell (1-0) Marin (3-4) 10,206 3:34 (2-16) MAY 22 vs GWN W, 9-8 (11) 23-22 1st Lamb (3-0) Cunnier (2-2) 9,501 3:46 MAY 25 @ SYR L, 10-6 23-23 1st Espino (2-4) Turnier (3-2) 1,820 3:00 MAY 26 @ SYR L, 6-5 24-24 T-1st Smith (2-0) Masset (0-3)					` '			
May 18 vs ROC L, 7-6 (10) 21-20 1st O'Rourke (1-0) Goldberg (0-2) Walden (3) 8,237 2:57 May 19 @ GWN W, 8-6 22-20 1st Volstad (3-3) Weber (0-2) Ynoa (3) 2,372 3:19 May 20 @ GWN L, 4-1 22-21 1st Ramirez (1-1) Ranaudo (0-1) 4,435 3:11 May 21 vs GWN L, 9-3 22-22 T-1st Harrell (1-0) Marin (3-4) 10,206 3:34 (2-16) May 22 vs GWN W, 9-8 (11) 23-22 1st Lamb (3-0) Cunnife (2-2) 9,501 3:46 May 24 @ SYR L, 10-6 23-23 1st Espino (2-4) Turner (3-2) 1,820 3:00 May 25 @ SYR W, 6-5 24-24 T-1st Smith (2-0) Masset (0-3) Goldberg (3) 6,222 2:55 May 27 @ ROC L, 5-0 24-25 T-1st Darnell (5-4) Carroll (0-2) 6,454 2:29 May 28 @ ROC W, 4-3 25-25 1st Ynoa (1-2) Wimmers (1-1) Goldberg (4) 6,979 2:49 May 30 vs SYR W, 6-5 (10) 26-26 1st Lamb (4-0) Grace (1-2) 8,761 3:11 May 31 vs SYR W, 5-3 28-26 1st Beck (4-3) Martin (1-2) Ynoa (1-3) Mujica (14) 8,304 2:35 June 3 vs LHV L, 4-2 28-27 1st Garcia (3-1) Ynoa (1-3) Mujica (14) 8,304 2:35 June 3 vs LHV L, 6-4 28-28 1st Herrmann (1-1) Marin (3-5) Ramos (1) 10,517 3:37 June 4 vs LHV W, 8-4 29-28 1st Carroll (1-2) Green (4-5) 8,285 2:38 June 6 @ SWB W, 8-1 30-29 1st Thompson (4-5) Green (4-5) 4,275 3:00 June 7 @ SWB U, 3-2 31-31 1st Severino (1-0) Turner (3-4) 8,285 2:37 June 8 @ SWB L, 11-10 30-30 1st Montgomery (1-0) Goldberg (0-3) 3,312 3:53 June 8 @ SWB L, 11-10 30-31 1st Severino (1-0) Turner (3-4) 4,275 3:00 June 1 @ SWB W, 3-2 31-31 1st Severino (1-0) Turner (3-4) 4,275 3:00 June 9 @ SWB W, 3-2 31-31 1st Severino (1-0) Turner (3-4) 4,275 3:00 June 1 @ SWB W, 3-2 31-31 1st Ranaudo (2-2) Leroux (4-4) 10,206 2:14		. ,			` '			
May 19 @ GWN W, 8-6		· ·		, ,		WALDEN (3)		
MAY 20 @ GWN		. ,		` ,		` '		
MAY 21 VS GWN L, 9-3 22-22 T-1ST HARRELL (1-0) MARIN (3-4) 10,206 3:34 (2:16) MAY 22 VS GWN W, 9-8 (11) 23-22 1ST LAMB (3-0) CUNNIFF (2-2) 9,501 3:46 MAY 24 @ SYR L, 10-6 23-23 1ST ESPINO (2-4) TURNER (3-2) 1,820 3:00 MAY 25 @ SYR L, 8-3 23-24 2ND COLE (4-2) VOLSTAD (3-4) 1,848 2:34 MAY 25 @ SYR W, 6-5 24-24 T-1ST SMITH (2-0) MASSET (0-3) GOLDBERG (3) 6,222 2:55 MAY 27 @ ROC L, 5-0 24-25 T-1ST DARNELL (5-4) CARROLL (0-2) 6,454 2:29 MAY 28 @ ROC W, 4-3 25-26 1ST ALBERS (3-1) TURNER (3-3) WIMMERS (1-1) GOLDBERG (4) 6,979 2:49 MAY 30 VS SYR W, 6-5 (10) 26-26 1ST ALBERS (3-1)		*		` ,	` '	` '		
MAY 22 VS GWN W, 9-8 (11) 23-22 1st LAMB (3-0) Cunniff (2-2) 9,501 3:46 MAY 24 @ SYR L, 10-6 23-23 1st Espino (2-4) Turner (3-2) 1,820 3:00 MAY 25 @ SYR L, 8-3 23-24 2nd Cole (4-2) Volstad (3-4) 1,848 2:34 MAY 26 @ SYR W, 6-5 24-24 T-1st Smith (2-0) Masset (0-3) Goldberg (3) 6,222 2:55 MAY 27 @ ROC L, 5-0 24-25 T-1st Darniell (5-4) Carroll (0-2) 6,454 2:29 May 28 @ ROC W, 4-3 25-25 1st Ynoa (1-2) Wimmers (1-1) Goldberg (4) 6,979 2:49 May 29 @ ROC L, 5-3 25-26 1st Albers (3-1) Turner (3-3) Wimmers (2) 6,348 2:43 May 30 vs SYR W, 6-5 (10) 26-26 1st Lamb (4-0) Grace (1-2)	•			, ,	` ,		-	
May 24 @ SYR		*		` ,	` '		,	
May 25 @ SYR								
May 26 @ SYR W, 6-5 24-24 T-1st Smith (2-0) Masset (0-3) Goldberg (3) 6,222 2:55 May 27 @ ROC L, 5-0 24-25 T-1st Darnell (5-4) Carroll (0-2) 6,454 2:29 May 28 @ ROC W, 4-3 25-25 1st Ynoa (1-2) Wimmers (1-1) Goldberg (4) 6,979 2:49 May 29 @ ROC L, 5-3 25-26 1st Albers (3-1) Turner (3-3) Wimmers (2) 6,348 2:43 May 30 vs SYR W, 6-5 (10) 26-26 1st Lamb (4-0) Grace (1-2) 8,761 3:11 May 31 vs SYR W, 7-4 27-26 1st Ranaudo (1-1) Hill (2-4) Kahnle (3) 7,317 2:40 June 1 vs SYR W, 5-3 28-26 1st Beck (4-3) Martin (1-2) Ynoa (4) 7,309 2:47 June 2 vs LHV L, 4-2 28-27 1st Garcia (3-1) Ynoa (1-3) Mujica (14) 8,304 2:35 June 3 vs LHV L, 6-4 28-28 1st Herrmann (1-1) Marin (3-5) Ramos (1) 10,517 3:37 June 4 vs LHV W, 8-4 29-28 1st Volstad (4-4) Buchanan (3-4) 10,267 2:44 June 5 vs LHV L, 11-3 29-29 1st Thompson (4-5) Ranaudo (1-2) 8,285 2:38 June 6 @ SWB W, 8-1 30-29 1st Montgomery (1-0) Goldberg (0-3) 4,275 3:00 June 7 @ SWB L, 11-10 30-30 1st Montgomery (1-0) Goldberg (0-3) 3,312 3:53 June 9 @ SWB W, 3-2 31-31 1st Volstad (5-4) Lail (2-2) Kahnle (4) 3,943 2:37 June 11 @ BUF W, 9-1 (7) 32-31 1st Ranaudo (2-2) Leroux (4-4) 10,206 2:14	•			` ,	` '			
May 27 @ ROC	•			` ,	` '	GOLDBERG (3)		
May 28 @ ROC W, 4-3 25-25 1st Ynoa (1-2) Wimmers (1-1) Goldberg (4) 6,979 2:49 May 29 @ ROC L, 5-3 25-26 1st Albers (3-1) Turner (3-3) Wimmers (2) 6,348 2:43 May 30 vs SYR W, 6-5 (10) 26-26 1st Lamb (4-0) Grace (1-2) 8,761 3:11 May 31 vs SYR W, 7-4 27-26 1st Ranaudo (1-1) Hill (2-4) Kahnle (3) 7,317 2:40 June 1 vs SYR W, 5-3 28-26 1st Beck (4-3) Martin (1-2) Ynoa (4) 7,309 2:47 June 2 vs LHV L, 4-2 28-27 1st Garcia (3-1) Ynoa (1-3) Mujica (14) 8,304 2:35 June 3 vs LHV L, 6-4 28-28 1st Herrmann (1-1) Marin (3-5) Ramos (1) 10,517 3:37 June 4 vs LHV W, 8-4 29-28 1st Volstad (4-4) Buchanan (3-4) 10,267 2:44 June 5 vs LHV L, 11-3 29-29 1st Thompson (4-5) Ranaudo (1-2) 8,285 2:38 June 6 @ SWB W, 8-1 30-29 1st Carroll (1-2) Green (4-5) 4,275 3:00 June 7 @ SWB L, 11-10 30-30 1st Montgomery (1-0) Goldberg (0-3) 3,312 3:53 June 8 @ SWB L, 6-0 30-31 1st Severino (1-0) Turner (3-4) 3,207 2:37 June 9 @ SWB W, 3-2 31-31 1st Volstad (5-4) Lail (2-2) Kahnle (4) 3,943 2:37 June 11 @ BUF W, 9-1 (7) 32-31 1st Ranaudo (2-2) Leroux (4-4) 10,206 2:14	_			, ,	, ,	` '		
MAY 29 @ ROC	•				` '	GOLDBERG (4)		
May 30 vs SYR W, 6-5 (10) 26-26 1st Lamb (4-0) Grace (1-2) 8,761 3:11 May 31 vs SYR W, 7-4 27-26 1st Ranaudo (1-1) Hill (2-4) Kahnle (3) 7,317 2:40 June 1 vs SYR W, 5-3 28-26 1st Beck (4-3) Martin (1-2) Ynoa (4) 7,309 2:47 June 2 vs LHV L, 4-2 28-27 1st Garcia (3-1) Ynoa (1-3) Mujica (14) 8,304 2:35 June 3 vs LHV L, 6-4 28-28 1st Herrmann (1-1) Marin (3-5) Ramos (1) 10,517 3:37 June 4 vs LHV W, 8-4 29-28 1st Volstad (4-4) Buchann (3-4) 10,267 2:44 June 5 vs LHV L, 11-3 29-29 1st Thompson (4-5) Ranaudo (1-2) 8,285 2:38 June 6 @ SWB W, 8-1 30-29 1st Carroll (1-2) Green (4-5) 4,275 3:00 June 7 @ SWB L, 11-10 30-30 1st Montgomery (1-0) Goldberg (0-3) 3,312 3:53 June 8 @ SWB L, 6-0 30-31 1st Severino (1-0) Turner (3-4) 3,207 2:37 June 9 @ SWB W, 3-2 31-31 1st Volstad (5-4) Lail (2-2) Kahnle (4) 3,943 2:37 June 11 @ BUF W, 9-1 (7) 32-31 1st Ranaudo (2-2) Leroux (4-4) 10,206 2:14					, ,	WIMMERS (2)		
May 31 vs SYR W, 7-4 27-26 1st Ranaudo (1-1) HILL (2-4) Kahnle (3) 7,317 2:40 June 1 vs SYR W, 5-3 28-26 1st Beck (4-3) Martin (1-2) Ynoa (4) 7,309 2:47 June 2 vs LHV L, 4-2 28-27 1st Garcia (3-1) Ynoa (1-3) Mujica (14) 8,304 2:35 June 3 vs LHV L, 6-4 28-28 1st Herrmann (1-1) Marin (3-5) Ramos (1) 10,517 3:37 June 4 vs LHV W, 8-4 29-28 1st Volstad (4-4) Buchanan (3-4) 10,267 2:44 June 5 vs LHV L, 11-3 29-29 1st Thompson (4-5) Ranaudo (1-2) 8,285 2:38 June 6 © SWB W, 8-1 30-29 1st Carroll (1-2) Green (4-5) 4,275 3:00 June 7 © SWB L, 11-10 30-30 1st Montgomery (1-0) Goldberg (0-3) 3,312 3:53 June 8 © SWB L, 6-0 30-31 1st Severino (1-0) Turner (3-4) 3,207 2:37 June 9 © SWB W, 3-2 31-31 1st Volstad (5-4) Lail (2-2) Kahnle (4) 3,943 2:37 June 11 © BUF W, 9-1 (7) 32-31 1st Ranaudo (2-2) Leroux (4-4) 10,206 2:14					, ,			
June 1 vs SYR W, 5-3 28-26 1st Beck (4-3) Martin (1-2) Ynoa (4) 7,309 2:47 June 2 vs LHV L, 4-2 28-27 1st Garcia (3-1) Ynoa (1-3) Mujica (14) 8,304 2:35 June 3 vs LHV L, 6-4 28-28 1st Herrmann (1-1) Marin (3-5) Ramos (1) 10,517 3:37 June 4 vs LHV W, 8-4 29-28 1st Volstad (4-4) Buchanan (3-4) 10,267 2:44 June 5 vs LHV L, 11-3 29-29 1st Thompson (4-5) Ranaudo (1-2) 8,285 2:38 June 6 @ SWB W, 8-1 30-29 1st Carroll (1-2) Green (4-5) 4,275 3:00 June 7 @ SWB L, 11-10 30-30 1st Montgomery (1-0) Golberg (0-3) 3,312 3:53 June 8 @ SWB L, 6-0 30-31 1st Volstad (5-4) Lail (2-2)				` ,		KAHNLE (3)		
June 2 vs LHV L, 4-2 28-27 1st Garcia (3-1) Ynoa (1-3) Mujica (14) 8,304 2:35 June 3 vs LHV L, 6-4 28-28 1st Herrmann (1-1) Marin (3-5) Ramos (1) 10,517 3:37 June 4 vs LHV W, 8-4 29-28 1st Volstad (4-4) Buchanan (3-4) 10,267 2:44 June 5 vs LHV L, 11-3 29-29 1st Thompson (4-5) Ranaudo (1-2) 8,285 2:38 June 6 @ SWB W, 8-1 30-29 1st Carroll (1-2) Green (4-5) 4,275 3:00 June 7 @ SWB L, 11-10 30-30 1st Montgomery (1-0) Goldberg (0-3) 3,312 3:53 June 8 @ SWB L, 6-0 30-31 1st Severino (1-0) Turner (3-4) 3,207 2:37 June 9 @ SWB W, 3-2 31-31 1st Volstad (5-4) Lail (2-2) <t< td=""><td></td><td></td><td></td><td>` ,</td><td>, ,</td><td>` '</td><td></td><td></td></t<>				` ,	, ,	` '		
June 3 vs LHV L, 6-4 28-28 1st Herrmann (1-1) Marin (3-5) Ramos (1) 10,517 3:37 June 4 vs LHV W, 8-4 29-28 1st Volstad (4-4) Buchanan (3-4) 10,267 2:44 June 5 vs LHV L, 11-3 29-29 1st Thompson (4-5) Ranaudo (1-2) 8,285 2:38 June 6 @ SWB W, 8-1 30-29 1st Carroll (1-2) Green (4-5) 4,275 3:00 June 7 @ SWB L, 11-10 30-30 1st Montgomery (1-0) Goldberg (0-3) 3,312 3:53 June 8 @ SWB L, 6-0 30-31 1st Severino (1-0) Turner (3-4) 3,207 2:37 June 9 @ SWB W, 3-2 31-31 1st Volstad (5-4) Lail (2-2) Kahnle (4) 3,943 2:37 June 11 @ BUF W, 9-1 (7) 32-31 1st Ranaudo (2-2) Leroux (4-4)					, ,			
June 4 vs LHV W, 8-4 29-28 1st Volstad (4-4) Buchanan (3-4) 10,267 2:44 June 5 vs LHV L, 11-3 29-29 1st Thompson (4-5) Ranaudo (1-2) 8,285 2:38 June 6 @ SWB W, 8-1 30-29 1st Carroll (1-2) Green (4-5) 4,275 3:00 June 7 @ SWB L, 11-10 30-30 1st Montgomery (1-0) Goldberg (0-3) 3,312 3:53 June 8 @ SWB L, 6-0 30-31 1st Severino (1-0) Turner (3-4) 3,207 2:37 June 9 @ SWB W, 3-2 31-31 1st Volstad (5-4) Lail (2-2) Kahnle (4) 3,943 2:37 June 11 @ BUF W, 9-1 (7) 32-31 1st Ranaudo (2-2) Leroux (4-4) 10,206 2:14				• •	, ,		-	
June 5 vs LHV L, 11-3 29-29 1st Thompson (4-5) Ranaudo (1-2) 8,285 2:38 June 6 @ SWB W, 8-1 30-29 1st Carroll (1-2) Green (4-5) 4,275 3:00 June 7 @ SWB L, 11-10 30-30 1st Montgomery (1-0) Goldberg (0-3) 3,312 3:53 June 8 @ SWB L, 6-0 30-31 1st Severino (1-0) Turner (3-4) 3,207 2:37 June 9 @ SWB W, 3-2 31-31 1st Volstad (5-4) Lail (2-2) Kahnle (4) 3,943 2:37 June 11 @ BUF W, 9-1 (7) 32-31 1st Ranaudo (2-2) Leroux (4-4) 10,206 2:14				` ,	` '	` '		
June 6 @ SWB W, 8-1 30-29 1st CARROLL (1-2) GREEN (4-5) 4,275 3:00 June 7 @ SWB L, 11-10 30-30 1st Montgomery (1-0) Goldberg (0-3) 3,312 3:53 June 8 @ SWB L, 6-0 30-31 1st Severino (1-0) Turner (3-4) 3,207 2:37 June 9 @ SWB W, 3-2 31-31 1st Volstad (5-4) Lail (2-2) Kahnle (4) 3,943 2:37 June 11 @ BUF W, 9-1 (7) 32-31 1st Ranaudo (2-2) Leroux (4-4) 10,206 2:14				` ,				
June 7 @ SWB L, 11-10 30-30 1st Montgomery (1-0) Goldberg (0-3) 3,312 3:53 June 8 @ SWB L, 6-0 30-31 1st Severino (1-0) Turner (3-4) 3,207 2:37 June 9 @ SWB W, 3-2 31-31 1st Volstad (5-4) Lail (2-2) Kahnle (4) 3,943 2:37 June 11 @ BUF W, 9-1 (7) 32-31 1st Ranaudo (2-2) Leroux (4-4) 10,206 2:14				• ,				
June 8 @ SWB L, 6-0 30-31 1st Severino (1-0) Turner (3-4) 3,207 2:37 June 9 @ SWB W, 3-2 31-31 1st Volstad (5-4) Lail (2-2) Kahnle (4) 3,943 2:37 June 11 @ BUF W, 9-1 (7) 32-31 1st Ranaudo (2-2) Leroux (4-4) 10,206 2:14				` ,	·			
June 9 @ SWB W, 3-2 31-31 1st Volstad (5-4) Lail (2-2) Kahnle (4) 3,943 2:37 June 11 @ BUF W, 9-1 (7) 32-31 1st Ranaudo (2-2) Leroux (4-4) 10,206 2:14	_			, ,	, ,			
JUNE 11 @ BUF W, 9-1 (7) 32-31 1ST RANAUDO (2-2) LEROUX (4-4) 10,206 2:14	_			` '	` ,	KAHNLE (4)		
				` ,	` '	` '	-	
	June 11 @ BUF	W, 5-1 (7) 33-31	1 st	Sмітн (3-0)	JENKINS (3-3)		**DH**	2:11

2016 GAME-BY-GAME RESULTS



DATE OPPONENT	SCORE	RECORD	POSITION	WINNER	LOSER	SAVE	ATT.	TIME
JUNE 12 @ BUF	L, 5-2	33-32	1 sт	Hutchison (3-3)	Carroll (1-3)	Tepera (7)	7,684	2:40
June 13 vs NOR	L, 4-1	33-33	1sт	Phillips (4-2)	TURNER (3-5)	Drake (7)	8,176	2:32
JUNE 14 VS NOR	L, 4-1	33-34	1sт	GUNKEL (3-4)	Volstad (5-5)	DRAKE (8)	8,236	2:26 (:25)
JUNE 15 VS NOR	W, 1-0	34-34	1 st	Marin (4-5)	Addition (1-7)	KAHNLE (5)	8,132	2:30
JUNE 17 VS IND	W, 4-0	35-34	1st	RANAUDO (3-2)	MARTE (2-2)		10,593	2:26
JUNE 18 VS IND	L, 5-4	35-35	1sт	WILLIAMS (1-3)	CARROLL (1-4)	Neverauskas (1	,	3:10
JUNE 19 VS IND	L, 6-3	35-36	1sт	Duncan (4-2)	TURNER (3-6)	Haley (5)	10, 223	2:44
JUNE 20 @ DUR	L, 3-2 (10)	35-37	1st	FLORO (1-1)	KAHNLE (1-1)	 (4)	5,822	2:53
JUNE 21 @ DUR	L, 3-1	35-38	1st	Markel (2-1)	Danish (0-1)	FARQUHAR (1)	5,722	2:17
JUNE 22 @ DUR	L, 6-4	35-39	1st	EVELAND (1-0)	SMITH (3-1)	Floro (6)	7,855	2:49
June 23 @ DUR	L, 9-1 (5)	35-40 36-40	1st	PRUITT (6-4)	CARROLL (1-5)		9,866	1:48 (:40)
JUNE 24 @ GWN JUNE 25 @ GWN	W, 5-0 W, 8-6	36-40 37-40	1sт 1sт	Turner (4-6) Goldberg (1-3)	De La Cruz (1-3) Kelly (2-4)	 Lollis (1)	5,538 5,882	2:03 2:57
JUNE 26 @ GWN	L, 6-0	37- 4 0 37-41	1st 1st	HARRELL (3-1)	Danish (0-2)	LOLLIS (1)	1,833	2:47
JUNE 27 VS DUR	**POSTPONED		151	TIARRELL (3-1)	DANISH (U-Z)		1,000	2.47
JUNE 28 VS DUR	W, 5-4 (7)	38-41	1sт	Ranaudo (4-2)	PRUITT (6-5)	KAHNLE (6)	8,563	2:02
JUNE 28 VS DUR	L, 7-2 (7)	38-42	1st	GAMBOA (3-2)	CARROLL (1-6)	TOATINEE (O)	**DH**	2:17
JUNE 29 VS DUR	L, 3-2 (10)	38-43	1st	SAPPINGTON (1-1)	LAMB (4-1)	Geltz (3)	8,819	3:08
JUNE 30 @ LHV	L, 2-1	38-44	1st	VASQUEZ (2-0)	Volstad (6-5)	Mujica (20)	8,199	2:07
July 1 @ LHV	L, 3-2	38-45	1st	HINOJOSA (1-0)	MINAYA (0-1)	MUJICA (21)	9,550	2:36
JULY 2 @ LHV	W, 10-3	39-45	1st	CARROLL (2-6)	LIVELY (3-2)		10,100	2:49
JULY 3 @ LHV	L, 8-7	39-46	1st	Stassi (1-0)	CLARK (0-1)		10, 100	4:24
July 4 vs PAW	L, 7-4	39-47	1sт	ELIAS (6-3)	TURNER (4-7)	Martin (5)	10, 752	2:41
July 5 vs PAW	L, 8-4	39-48	1sт	Cuevas (5-3)	Volstad (5-7)		7,298	3:07
July 6 vs PAW	W, 8-6	40-48	1sт	Lollis (1-0)	WRIGHT (0-2)	KAHNLE (7)	7,632	2:44
July 7 vs GWN	L, 15-3	40-49	2 _{ND}	RONEY (2-0)	CARROLL (2-7)		8,319	3:03
July 8 vs GWN	L, 6-0 (5)	40-50	2 _{ND}	ELLIS (1-3)	RANAUDO (4-3)		10,241	1:23 (1:17)
July 9 vs GWN	W, 6-4	41-50	2 _{ND}	Minaya (1-1)	CUNNIFF (2-3)	GOLDBERG (5)	10,272	3:03
July 10 vs GWN	W, 5-4	42-50	1sт	Volstad (6-7)	WOOTEN (2-2)	GOLDBERG (6)	7,347	2:29
JULY 14 @ PAW	W, 4-0	43-50	1 st	Ranaudo (5-3)	HALEY (2-3)		4,803	2:32
JULY 15 @ PAW	L, 2-0	43-51	1st	Соисн (1-2)	LOE (0-1)	KELLY (1)	9,069	2:18
JULY 16 @ PAW	L, 6-4	43-52	1 st	Owens (6-5)	Volstad (6-8)		9,082	2:21
JULY 17 @ PAW	L, 6-0	43-53	1sт	ELIAS (7-4)	Carroll (2-8)		6,083	2:52
July 18 vs SWB	W, 5-1	44-53	1sт	Danish (1-2)	Haynes (3-4)		8,320	2:29
July 19 vs SWB	W, 4-3	45-53	1ѕт	Minaya (2-1)	Yates (0-1)		8,937	2:45
July 20 vs SWB	L, 14-2	45-54	1sт	Severino (7-1)	Loe (0-2)	Barbato (3)	9,488	3:06
JULY 21 @ IND	L, 1-0	45-55	T-1 sT	WILLIAMS (6-4)	Volstad (6-9)	Lobstein (1)	7,911	1:57
JULY 22 @ IND	L, 3-1	45-56	Т-1sт	Neverauskas (2-2)	HOLMBERG (0-1)	Rondon (8)	11,447	2:28
JULY 23 @ IND	L, 5-2	45-57	T-2 _{ND}	HALEY (2-4)	Goldberg (1-4)	Rondon (9)	13, 338	2:41
JULY 24 @ IND	L, 2-1	45-58	T-2 _{ND}	Boscan (6-7)	Lollis (1-1)	Neverauskas (4	, ,	2:24
JULY 25 @ LOU	L, 6-2	45-59	3 _{RD}	RODON (0-1)	WRIGHT (3-3)		5,348	2:46
JULY 26 @ LOU	L, 4-3 (10)	45-60	3RD	PERALTA (4-1)	BECK (4-4)		7,090	2:49 (:17)
JULY 27 @ LOU JULY 29 VS COL	L, 4-0	45-61	3RD	LAMB (2-2)	HOLMBERG (0-2)	Λ(Γ)	5,880	2:24 (:16)
July 30 vs COL	L, 1-0	45-62 45-63	3RD	CLEVINGER (11-1)	Danish (1-3)	ARMSTRONG (5)		2:45
JULY 31 VS COL	L, 11-2 W, 3-2	45-63 46-63	3 _{RD}	Merritt (7-7) Minaya (3-1)	Loe (0-3) Martin (1-4)	 	8,326 8,955	2:58 2:47
August 1@ GWN	L, 4-3	46-64	3RD	CUNNIFF (3-3)	LAMB (4-2)		937	2:35
August 2 @ GWN	W, 3-0	47-64	3RD	RANAUDO (6-3)	Wisler (0-1)	Goldberg (7)	1,322	2:18
August 3 @ GWN	W, 4-2	48-64	3 _{RD}	Marin (5-5)	MATEO (0-1)	GOLDBERG (8)	1,188	2:44
August 4@ GWN	W, 9-4	49-64	3 _{RD}	Loe (1-3)	TEXEIRA (1-6)		1,253	3:08
August 5 vs NOR	L, 6-0	49-65	3 _{RD}	OLIVER (2-1)	Volstad (6-10)		10,214	2:55 (1:32)
August 6 vs NOR	W, 6-5	50-65	3 _{RD}	Веск (5-4)	Drake (0-3)	Minaya (1)	10,335	2:47
August 7 vs NOR	L, 4-0	50-66	3 _{RD}	Gunkel (7-9)	RANAUDO (6-4)		8,201	2:33 (:32)
August 9 vs LOU	W, 2-0	51-66	3 _{RD}	Marin (6-5)	GARRETT (2-4)		8, 198	1:59
August 10 vs LOU	L, 3-2	51-67	3 _{RD}	WRIGHT (4-5)	Minaya (3-2)	Peralta (3)	8,039	2:49
August 11 vs LOU	L, 7-3	51-68	3 _{RD}	Hoover (4-1)	Goldberg (1-5)		9,206	2:42
August 12 @ DUR	L, 10-2	51-69	3 _{RD}	Marks (6-10)	Ranaudo (6-5)		8,737	2:46
August 13 @ DUR	W, 5-1	52-69	3 _{RD}	Burdi (1-0)	STURDEVANT (1-1)		8,976	2:31
August 14 @ DUR	W, 4-3 (13)	53-69	3 _{RD}	GOLDBERG (2-5)	STANEK (1-3)	Purke (1)	7,769	3:59
August 15 vs GWN	W, 8-4	54-69	T-2 _{ND}	LOE (2-3)	Gant (3-3)		7,315	2:58
August 16 vs GWN	W, 9-5	55-69	1sт	Volstad (7-10)	Janas (2-1)	Burdi (1)	7,403	3:02
August 17 vs GWN	L, 9-4	55-70	2 _{ND}	ELLIS (4-4)	MINAYA (3-3)		7,867	2:51 (:44)
August 18 @ GWN	**POSTPONED	**						
August 19 @ GWN	L, 7-5 (7)	55-71	2 _{ND}	WISLER (2-1)	FULMER (0-1)		3,658	2:04 (:19)
August 19 @ GWN	W, 5-1 (7)	56-71	2 _{ND}	HOLMBERG (2-1)	BLAIR (4-4)		**DH**	2:06

2016 GAME-BY-GAME RESULTS



DATE OPPONENT	SCORE	RECORD	POSITION	WINNER	LOSER	SAVE	ATT.	TIME
August 20 vs BUF	L, 8-3	56-72	T-2 _{ND}	COPELAND (3-1)	Marin (6-6)		10,283	3:10
August 21 vs BUF	W, 8-5	57-72	2 _{ND}	Loe (3-3)	DIAMOND (8-13)	GOLDBERG (9)	8,706	2:48
August 22 vs BUF	W, 3-0	58-72	1st	Volstad (8-10)	LEROUX (8-10)	Sмітн (1)	7,889	2:23
August 23 vs DUR	W, 3-2 (10)	59-72	1st	Goldberg (3-5)	Wagner (1-2)		9,472	3:20
August 24 vs DUR	W, 6-5	60-72	1st	Minaya (4-3)	STANEK (1-4)	Purke (2)	9,464	2:45
August 25 vs DUR	W, 12-7	61-72	1st	Marin (7-6)	SCHULTZ (5-6)		9,607	3:04
August 26 @ NOR	L, 7-6 (14)	61-73	2 _{ND}	Drake (1-4)	BARNETTE (1-2)		7,058	4:27
August 27 @ NOR	L, 9-5	61-74	2 _{ND}	Aquino (2-0)	Volstad (8-11)		13,902	2:54
August 28 @ NOR	W, 14-4	62-74	1st	FULMER (1-1)	DESPAIGNE (1-8)		10,082	3:06
August 29 @ LOU	L, 7-2	62-75	2 _{ND}	DIAZ (6-1)	HOLMBERG (1-3)		6,210	2:39
August 30 @ LOU	L, 5-3	62-76	2 _{ND}	WRIGHT (6-5)	Marin (7-7)	SHACKELFORD (6	6) 6,271	2:30
August 31 @ LOU	L, 2-1	62-77	2 _{ND}	STEPHENSON (8-9)	Loe (3-4)	SHACKELFORD (7	7) 5,981	2:40 (:25)
SEPTEMBER 1 VS NOR	L, 13-9	62-78	2 _{ND}	HALE (4-7)	GONZALEZ (1-1)		7,463	3:26
SEPTEMBER 2 VS NOR	**POSTPONED*	**						
SEPTEMBER 3 VS NOR	W, 3-0 (7)	63-78	2 _{ND}	FULMER (2-1)	DESPAIGNE (1-9)	GOLDBERG (10)	10,557	2:03
SEPTEMBER 3 VS NOR	W, 7-2 (7)	64-78	2 _{ND}	HOLMBERG (2-3)	OLIVER (3-2)		**DH**	2:03
SEPTEMBER 4 VS GWN	W, 7-1	65-78	1st	Marin (8-7)	WOOTEN (3-5)		10,708	2:49 (:04)
SEPTEMBER 5 VS GWN	L, 6-2	65-79	2 _{ND}	JENKINS (9-3)	LOE (3-5)	Janas (1)	9,568	2:50



BATTERS AVG ALVAREZ, EDDY .286 ANDERSON, TIM .304 AVILA, ALEX .333 BOURGEOIS, JASON .272 CAMPANA, TONY .205 COATS, JASON .330 DAVIDSON, MATT .268 DELMONICO, NICKY .246 ENGEL, ADAM .242 FIELDS, DANIEL .216 GARCIA, AVISAIL .385 GARCIA, LEURY .313 GONZALEZ, ALFREDO .000 HAYES, DANNY .250 HEATHCOTT, SLADE .258 ISHIKAWA, TRAVIS .201 LEMON, MARCUS .118 LEONARDS, RYAN .200 MAY, JACOB .266	12 55 9 2 89 2 89 7 78 7 75 7 72 2 41 3 32 3 84 1 1 3 5 55 8 40 1 17 4 83	35 247 24 345 83 297 284 260 149 116 13 310 3 40 184 93 154 51	R 7 39 4 36 10 44 35 32 19 14 2 45 0 9 28 19	H 10 75 8 94 17 98 76 64 36 25 5 97 0	2B 2 10 1 20 1 22 20 16 6 1 1 9	0 (2 2 2 0 0 0 7 2 1 0 0 7 1 0 0 0 7 1 0 0 0 0 0 0 0 0 0 0	0 3 4 2 1 3 3 3 0 6 10 3 7 3 1 1	20 1 3 1 38 1 6 1 38 1 46 1	2 01 2 27 8 54 26 01 5	4 8 6 23 2 25 25 32 29	0 0 0 1 0 0 2	7 58 7 32 15 69 86 74	2 11 0 14 5 1 0 2	0 4 0 3 4 3 0	359 325 .467 .317 .241 .394 .349 .320	343 .409 .500 .368 .217 .519 .444	.702 .734 .967 .685 .458 .912 .792	1 10 0 2 0 2 8
Anderson, Tim Avila, Alex Bourgeois, Jason Campana, Tony Coats, Jason Davidson, Matt Delmonico, Nicky Engel, Adam Fields, Daniel Garcia, Avisail Garcia, Leury Gonzalez, Alfredo Hayes, Brett Hayes, Danny Heathcott, Slade Ishikawa, Travis Lemon, Marcus Lena	55 9 89 29 78 75 72 41 32 3 84 1 13 5 5 40 17 4 83	247 24 345 83 297 284 260 116 13 310 3 40 184 93 154	39 4 36 10 44 35 32 19 14 2 45 0 9 28 19	75 8 94 17 98 76 64 36 25 5 97 0	10 1 20 1 22 20 16 6 1 1 9	2 2 3 0 0 2 3 0 0 2 3 1 0	4 2 1 3 3 3 0 6 10 3 10 4 7 3 1 1	20 1 3 1 38 1 6 1 38 1 46 1 30 1 16 5	01 2 27 8 54 26 01 5	8 6 23 2 25 32 29	0 0 1 0 0 2	58 7 32 15 69 86 74	11 0 14 5 1 0 2	4 0 3 4 3 0	.325 .467 .317 .241 .394 .349 .320	.409 .500 .368 .217 .519 .444	.734 .967 .685 .458 .912 .792	10 0 2 0 2
Mendick, Danny .2000 Mendick, Danny .2010 Morneau, Justin .118 Muno, Danny .211 Narvaez, Omar .245 O'Connell, Sean .111 O'Dowd, Chris .000 Parrino, Andy .213 Peter, Jake .259 Rottino, Vinny .208 Sanchez, Carlos .255 Sanchez, Hector .143 Sands, Jerry .255 Shuck, J.B299 Silverio, Louis .238 Smith, Kevan .219	6 6 33 6 41 4 1 8 52 8 78 6 61 8 73 37 8 8	10 301 2 17 109 143 9 1 174 228 226 235 28 270 154 21 183	24 4 0 38 1 1 9 14 0 0 8 30 23 31 2 20 0 18	46 24 31 6 2 8 0 2 23 35 1 0 37 59 47 60 4 64 65 40 54 54 54 54 54 54 54 54 54 54 54 54 54	5 12 2 4 2 0 19 0 0 8 6 0 0 6 11 11 12 9 2 9	0 1 1 0 0 0 0 0 0 0 0 0 0 0 0 0 0 0 0 0	0 0 0 0 0 0 0 0 0 0 0 0 0 0 0 0 0 0 0	0 0 0 2 1 42 9 7 3 18 5 5 8 5 2 24 1 0 0 1 4 14 3 11 4 11 1 10 0 19 4 224 7 225 6 29 9 3 1 337 1	32 7 0 4 3 06 4 7 8 8 8 8 3 9 1 1 06 5	116 1 24 0 7 3 1 3 22 1 4 5 1 1 15 0 1 1 14 9 0 3 1 14 1 7 3 2 1 7 1 1 2 1 1 1 1 1 1 1 1 1 1 1 1 1 1 1 1 1	030001111000000000100100120	50 51 3 64 3 19 51 53 54 72 4 28 72 1 57 44 58 55 6 61 3 36	8 4 0 18 0 0 0 1 0 0 0 0 1 0 0 0 0 2 3 0 1 0 0 0 4 0 0	500800011018001000111401200	.298 .311 .429 .367 .000 .354 .358 .407 .277 .211 .273 .309 .000 .211 .306 .292 .200 .750 .270 .317 .321 .309 .200 .318 .339 .200 .318 .339 .200	369 267 .692 .426 .000 .425 .489 .366 .344 .157 .200 .352 .000 .235 .312 .329 .111 .000 .276 .342 .279 .421 .393 .493 .393 .422 .333 .399	.667 .578 1.121 .793 .000 .779 .847 .772 .622 .367 .473 .662 .000 .446 .618 .621 .311 .750 .546 .659 .600 .730 .593 .710 .761 .571 .690	6 1 0
TEAM TOTAL .256	144	4799	598	1230	237	24	103 5	57 1	824	436	14	1146	105	49	.323	.380	.703	106
Aumont, Phillippe 0 Barnette, Tyler 1 Beck, Chris 5 Burdi, Zack 1 Carroll, Scott 2 Clark, Brian 0 Danish, Tyler 1 Fulmer, Carson 2 Goldberg, Brad 3 Gonzalez, Miguel 1 Holmberg, David 2 Huntzinger, Brock 0 Johnson, Erik 2 Kahnle, Tommy 1 Lamb, Will 4 Loe, Kameron 3 Lollis, Matt 1 Marin, Terance 8 Minaya, Juan 4 Purke, Matt 0 Ranauddo, Anthony 6 Rodon, Carlos 0 Shirek, Charles 0 Smith, Blake 3 Turner, Jacob 4 Volstad, Chris 8	L ERA 2 12.2 8 .07 4 4.21 0 2.25 8 5.55 1 5.00 3 5.83 1 3.94 5 2.84 1 4.64 3 4.14 0 *** 1 2.94 1 3.00 2 5.47 5 4.63 7 4.63 3 3.38 0 3.52 5 3.35 1 4.91 0 18.00 1 7 4.71 1 3.38	7 10 18 22 9 16 6 7 4 43 5 9 1 8 23 39 15 26 16 16 10 1 39 18 29	0 2 7 0 12 0 5 4 0 5 9 0 8 0 1 12 0 16 0 16 1 0 16 16 16 16 16 16 16 16 16 16 16 16 16	CG 0 0 0 0 0 0 0 0 0 0 0 0 0	SHO 0 0 0 0 0 0 0 0 0 0 0 0 0 0 0 0 0 0 0	9 SV 0 0 0 0 1 0 0 0 0 1 0 0 0 0 0 1 0 0 0 0	SVO 2 0 1 2 1 0 0 0 0 11 0 0 0 0 10 1 0 0 0 5 0 0 0 0 0 0 0 0 0 0 0 0 0	11.0 32.1 66.1 16.0 9.0 29.1 16.0 50.2 21.1 54.1 0.0 49.0 27.0 54.1 68.0 22.2 110. 26.2 38.1 96.2 3.2 1.0 71.1 107. 107. 107.	0	H 143 177 19 19 19 19 19 19 19 19 19 19 19 19 19	15 29 32 5 48 6 21 7 18 9 33 42 16 58 11 20 38 3 2 28 60 100 5 4 7 7	15 29 31 4 37 5 19 7 16 11 25 2 16 9 33 35 14 57 10 15 36 2 2 2 8 8 8 8 8 8 8 8 8 8 8 9 8 8 8 8 8	HF 1 6 5 0 8 0 0 1 1 3 5 5 6 0 0 7 0 9 9 5 5 13 2 4 15 1 0 6 10 16 1 0 0 2	1 2 3 0 3 0 1 0 2 1 4 0 0 0 1 1 1 1 1 1 1 1 3 0 0 0 0 0 0 0 0	B BB 11 15 25 11 25 3 10 5 23 4 14 1 17 12 27 15 16 34 10 23 11 2 0 24 29 34 0 1 3 12	\$0 14 21 50 22 31 6 21 14 44 25 33 0 35 36 42 40 16 59 28 38 65 3 0 75 85 84 5 1 4 20 1	WHIP 2.64 1.79 1.54 1.25 1.72 1.33 1.67 1.19 1.28 1.45 1.20 - 1.24 1.07 1.51 1.53 1.50 1.38 1.07 1.91 3.00 1.23 1.44 1.28 1.13 2.25 2.12 1.56	AVG

2016 GAME HIGHS



2016 TEAM HIGHS

	KNIGHTS	OPPONENT
Most Runs	14 (8/28 @ Norfolk)	20 (4/19 vs Norfolk)
Margin of Victory	10 (2x: last, 8/28 @ Norfolk)	16 (4/19 vs Durham)
Most Runs (Inning)	7 (1st Inning, 5/2 vs Columbus)	12 (6th Inning, 7/20 vs Scranton/WB)
Most Hits	19 (5/12 @ Norfolk)	21 (4/19 vs Norfolk)
Fewest Hits	0 (4/23 @ Toledo)	1 (7/21 @ Indianapolis)
Most 2B	9 (8/25 vs Durham)	7 (5/24 @ Syracuse)
Most 3B	2 (5/22 vs Gwinnett)	2 (4x: last,7/9 vs Gwinnett)
Most HR	3 (4x: last, 8/4 @ Gwinnett)	5 (6/5 vs Lehigh Valley)
Most HR (Inning)	2 (10x: last, 3rd Inning, 8/26 @ Norfolk)	2 (4x: last, 4th Inning, 8/20 vs Buffalo)
Most SB	5 (8/14 @ Durham)	4 (2x: last, 8/15 vs Gwinnett)
Most BB (Batters)	8 (2x: last, 6/17 vs Indianapolis)	8 (8/5 vs Norfolk)
Most K (Batters)	16 (5/15 vs Durham)	14 (5/21 vs Gwinnett)
Most DP Turned	4 (3x: last, 7/27 @ Louisville)	3 (8x: last, 8/20 vs Buffalo)
Most Team Left on Base	35 (5/14 vs Durham)	32 (4/19 vs Norfolk)
Most Errors	4 (2x: last, 7/3 @ Lehigh Valley)	3 (5x: last, 9/1 vs Norfolk)

2016 INDIVIDUAL GAME HIGHS

	KNIGHTS	OPPONENT
AB	6 (9x: last, Nicky Delmonico 9/1 vs Norfolk)	7 (2x: last, Corban Joseph 8/26 @ Norfolk)
Hits	4 (8x: last, Jake Peter 9/1 vs Norfolk)	4 (7x: last, Chris Marrero 7/5 vs Pawtucket)
Total Bases	9 (2x: last, Jason Coats 5/29 @ Rochester)	10 (2x: last, Mel Rojas Jr. 7/7 vs Gwinnett)
2B	3 (2x: last, Matt Davidson 5/13 vs Durham)	2 (9x: last, Trea Turner 5/30 vs Syracuse)
HR	2 (2x: last, Jerry Sands 6/22 @ Durham)	2 (5x: last, Ronnier Mustelier 7/8 vs Gwinnett)
RBI	6 (Leury Garcia 8/25 vs Durham)	5 (3x: last, Chance Sisco 9/1 vs Norfolk)
Runs Scored	4 (2x: last, J.B. Shuck 5/22 vs Gwinnett)	4 (2x: last, Cameron Maybin 4/29 vs Toledo)
SB	3 (2x: last, Adam Engel 814 @ Durham)	2 (Taylor Motter 5/13 vs Durham)
ВВ	3 (4x: last, Slade Heathcott 9/1 vs Norfolk)	3 (4x: last, Dan Gamache 6/19 vs Indianapolis)
K	4 (4x: last, Matt Davidson 6/11 @ Buffalo)	4 (Matt Tuiasosopo 5/19 @ Gwinnett)
IP (Starter)	9.0 (2x: last, Terance Marin 8/9 vs Louisville)	9.0 (2x: last, Logan Darnell 5/27 @ Rochester)
IP (Reliever)	4.2 (3x: last, Chris Volstad 9/1 vs Norfolk)	4.0 (Toru Murata 5/2 vs Columbus)
Hits	13 (2x: last, Jacob Turner 7/4 vs Pawtucket)	12 (Scott Diamond 8/21 vs Buffalo)
Runs	9 (2x: last, Chris Volstad 8/27 @ Norfolk)	9 (Joe Gunkel 5/12 @ Norfolk)
Earned Runs	9 (2x: last, Chris Volstad 8/27 @ Norfolk)	9 (Joe Gunkel 5/12 @ Norfolk)
BB (Start)	5 (2x: last, Jacob Turner 4/27 @ Columbus)	6 (Tyler Glasnow 6/17 vs Indianapolis)
BB (Relief)	4 (2x: last, Brad Goldberg 6/7 @ Scranton/WB)	4 (Andy Oliver 8/5 vs Norfolk)
K (Start)	8 (5x: last, Terance Marin 8/9 vs Louisville)	11 (3x: last, Jaime Schultz 8/13 @ Durham)
K (Relief)	5 (3x: last, Zack Burdi 8/20 vs Buffalo)	6 (2x: last, Bradley Roney 7/7 vs Gwinnett)



2016 Knights Knotes



KNIGHT LIGHTS: The Charlotte Knights (Triple-A affiliate of the Chicago White Sox) wrapped up the 2016 season on Monday, September 5 with a 6-2 loss to the Gwinnett Braves. If the Knights would have won the game, the team would have won the International League South Division and clinched a spot in the Governors' Cup playoffs for the first time since 2012. Instead, it was Gwinnett who went on to postseason play. Charlotte's second place finish was their highest finish in the IL South Division since 2012. They finished third in 2013, fourth in 2014, and third in 2015. Since the franchise became the Knights (1988), they have finished second or higher 10 times.

FIRST-YEAR MANAGER: The 2016 season marked the first for Julio Vinas at the helm of the team. Vinas replaced manager Joel Skinner, who left to take over High-A Winston-Salem. Skinner, who managed the Knights from 2012 to 2015, is the all-time winningest manager in Knights franchise history with 285 career Knights victories. Vinas, who entered his sixth season in the White Sox organization in 2016, guided the Knights to a 65-79 record in his first campaign.

400 CAREER VICTORIES: On September 3, 2016, manager Julio Vinas earned his 400th career victory. The Miami, FL native began the season with 336 career wins as a minor league manager (five seasoms) and added to his total with the Knights in 2016. His last win of 2016 came on September 4th at BB&T, which was his 401st of his minor

league managerial career





ALL-STAR WEEK: BB&T Ballpark was the host of the 2016 Sonic Automotive Triple-A Baseball All-Star Game presented by Gildan on Wednesday, July 13th. The All-Star Game was the first-ever hosted by the Triple-A Charlotte Knights. The Double-A Knights hosted the Double-A All-Star Game at Knights Stadium in Fort Mill, SC in 1992. That was the team's final season as a Double-A affiliate. They became a Triple-A franchise in 1993. BB&T Ballpark welcomed 10,386 fans for the 2016 All-Star Game. On Monday, July 11, the Knights hosted the 2016 Triple-A Baseball Home Run Derby presented by Clariant (with a total of 9,228 fans).

ALL-STAR KNIGHTS: The Knights had three players announced to the 2016 IL All-Star team, however, just one of the three players participated. Charlotte 3B Matt Davidson and INF/Leury Garcia were selected to the team. Neither player was able to participate (Davidson due to a promotion to Chicago, while Garcia was injured). RHP Brad Goldberg was later named to the team and was Charlotte's lone player representative in Uptown Charlotte for All-Star week (July 11-13). Hitting coach Andy Tomberlin and head athletic trainer Scott Johnson also took part in the game.



tional League's Batter of the Week after a remarkable week (May 9-15). Over that eight-game span, he hit .432 (16-for-37) with three home runs and six RBIs.



2016 Knights Knotes





GRAND SLAM KNIGHTS: For a second-straight season, the Knights led the IL in grand slams with seven. OF Adam Engel, 1B Danny Hayes, OF Daniel Fields, 3B Matt Davidson, SS Jake Peter, INF/OF Leury Garcia and 1B Jerry Sands were the players with grand slams this season. The one that Hayes hit on April 22 at BB&T Ballpark against the Gwinnett Braves, was a walk-off grand slam in the bottom of the 10th inning. Hayes, who entered that game in the top of the 10th inning to replace Leury Garcia (who pinch ran for Travis Ishikawa in the ninth), crushed a 0-1 pitch from Gwinnett reliever David Peterson (0-2, 8.53) deep over the right field fence for the game-winner. The shot by Hayes -- his first of the season -- hit the top of the right field roof of BB&T Ballpark. It was his first career Triple-A home run. In 2015, Matt Tuiasosopo had three grand slams, while 1B Dan Black, C George Kottaras, INF Tyler Saladino, and OF Chris Marrero had one each.

DAVIDSON DELIVERS: 3B Matt Davidson returned to the Knights in 2016 for his third-straight season with the team. For his Knights career, which began in 2014, Davidson has compiled 53 career home runs -- which is ranked fourth all-time in Charlotte Knights franchise history. Davidson hit 10 home runs with Charlotte in 2016 (three-way tie for most on the team in 2016 with Danny Hayes and Jason Coats).

ATTENDANCE LEADERS: With a total of 8,974 fans per game over 70 home dates in 2016, the Charlotte Knights led all of Minor League Baseball in average attendance per game for the third consecutive season. Two years after debuting BB&T Ballpark in Uptown Charlotte to rave reviews, the Knights once again packed the ballpark consistently in 2016, welcoming 25 sell-out crowds over the course of the regular season. In all, the Knights welcomed 628,173 fans through the gates for 70 regular season home dates this season. The 2016 campaign at BB&T Ballpark also featured five collegiate games, as well as the 2016 Sonic Automotive Triple-A Baseball All-Star Game and 2016 Harris Teeter and Tide+ Triple-A Baseball Home Run Derby. On April 13, BB&T Ballpark welcomed a sell-out crowd of 10,205 fans for a collegiate baseball game between the UNC Tar Heels against the USC Gamecocks. In July, fans flocked to Uptown Charlotte from around the country to see the best Triple-A Baseball players compete in the mid-summer classic. The ballpark's two key events (All-Star Game and Home Run Derby) brought in 19,614 fans to the most visited venue in Minor League Baseball. Over the course of 77 baseball dates in 2016, the Knights welcomed a total of 675,745 baseball fans to BB&T Ballpark. In three years combined at BB&T Ballpark, the team has welcomed over 1.9 million fans (1,985,286 over 212 regular season home dates). A total of 87 regular season sell-out crowds have been amassed in three seasons in Uptown Charlotte.





GOOD AS GOLDBERG: RHP Brad Goldberg (3-5, 2.84) led the Knights in saves with 10 and did not allow a run over his last eight appearances (10.0 IP) dating back to August 14.

<u>LEURY LEGEND:</u> INF/OF Leury Garcia hit .313 (97-for-310) in 84 games with the Knights. His 18 SB were second on the team behind Jacob May's 19. In parts of three seasons with Charlotte, Garcia's 51 steals are tied w/ Willie Harris for fourth all-time.

FUL SPEED AHEAD: RHP Carson Fulmer (2-1, 3.94) started four games for the Knights in 2016 after his promotion from Double-A Birmingham on August 17. Fulmer entered the 2016 season rated as the number two prospect in the White Sox organization by Baseball America. Fulmer, who was the Chicago Whites Sox first round pick in the 2015 First-Year-Player Draft, allowed just one run over his last three starts (15.0 IP) after his Triple-A debut on 8/19 at Gwinnett.

<u>OLYMPIC HERO:</u> SS Eddy Alvarez was promoted to Charlotte on August 17 from Double-A Birmingham and hit .286 in 12 games with the Knights. An All-Conference shortstop at Salt Lake Community College in 2011, Alvarez represented Team USA at the 2014 Sochi Olympics. He went on to win an Olympic Silver Medal in the 5000m relay (speed skating).

2017 CHARLOTTE KNIGHTS





MARK GRUDZIELANEK





Born: June 30, 1970, Milwaukee, Wis.

Years with White Sox organization: 1

Year with Charlotte: 1st Managerial/Coaching Highlights: Begins his first season in the White Sox organization as the manager at Class AAA Charlotte ... worked the previous two seasons in the Arizona system, including as an assistant coordinator in player development in 2016 ... managed Class A Kane County to an 84-54 record and postseason berth in 2015 ... the 84 victories were third-most in Cougars history ... recorded a franchise-best 48 second-half wins with the Cougars.

Managerial/Coaching Career: 2015 - Manager, Kane County (Diamondbacks); 2016 - Assistant Coordinator, Minor Leagues (Diamondbacks). Playing Career: Played 15 major-league seasons with Montreal (1995-98), the Dodgers (1998-2002), Cubs (2003-04), St. Louis (2005), Kansas City (2006-08) and Cleveland (2010), batting .289 (2,040-7,052) with 391 doubles, 36 triples, 90 home runs, 640 RBI, 133 stolen bases, 364 walks and 946 runs scored ... was a 1996 National League All-Star and a 2006 Rawlings Gold Glove Award winner for American League second basemen ... his 54 doubles in 1997 are tied for the 10th-highest total in the major leagues since 1950 ... was selected by Montreal in the 11th round of the 1991 draft.

Miscellaneous/Personal: Has two sons: Bryce and Brody ... has coached his sons' travel ball teams since retiring as a player ... attended Trinidad State (Colo.) Junior College.

			CAREE	R MANAGEI	RIAL RE	CORD	
YEAR	CLUB	LEAGUE	CLASS	W-L	PCT	POS.	NOTES
2015	Kane County	Midwest	Α	84-54	.609	2nd/1st	Advanced to ML postseason

The Grudzielanek File: Fast Facts on the Knights New Manager

- The 2017 season marks Grudzielanek's first in the White Sox organization as well as his first year at the helm of a Triple-A team. It is Grudzielanek's 23rd season in professional baseball after being drafted in 1991.
- Grudzielanek's major stint in Triple-A as a player came during the 1995 season when he appeared in 49 games for the Ottawa Lynx of the International League. He also appeared in 10 total games for the Iowa Cubs in 2003-04. The Lynx relocated and became the Lehigh Valley IronPigs ahead of the 2008 season.
- The Milwaukee, WI native has appeared in 1,802 MLB games. That is the most major league experience for a Knights manager since 2009-10 skipper Chris Chambliss, a veteran of 2,075 major league tilts.
- Grudzielanek's lone season as a manager resulted in an 84-54 record, as well as a Class A Midwest League second half title. Three of his players (Oscar Hernandez, Zac Curtis, and Steve Hathaway) have already gone on to play in the major leagues.
- Grudzielanek made a cameo during a 1997 episode of Saturday Night Live, appearing alongside actors Will Ferrell and Chris Kattan, as well as fellow players such as Cliff Floyd and Scott Rolen in a sketch called "Baseball Dreams".





2016 FIELD STAFF



Resides: Oxford, Mich.

Resides: Monroe, N.C

Years with Charlotte: 5th

Resides: Columbus, Ga.

Years with Charlotte: 1st

Resides: Charlotte, N.C.

Years with Charlotte: 1st



STEVE MCCATTY — PITCHING COACH

Born: March 20, 1954, Detroit, Mich.

Years with White Sox organization: 1

Managerial/Coaching Highlights: Makes his White Sox debut as the pitching coach for Class AAA Charlotte... spent the 2016 season as the pitching coach for Class A Lake County in the Cleveland system ... served as Washington's pitching coach from 2009-15 ... during his seven-year tenure, the Nationals owned the fifth-lowest ERA (3.75) in the NL ... in 2014, the Nationals' staff led the majors in ERA (3.03), fewest home runs allowed (110), fewest walks (352) and best strikeout-to-walk ratio (3.66) ... joined Washington's major league staff on 6/2/09, after working in the same role with Class AAA Syracuse ... worked in the Detroit organization from 1996-98 and 2002-05, including serving as the Tigers pitching coach in 2002.

Managerial/Coaching Career: 1996 - Pitching Coach, Visalia (Tigers); 1997-98 - Pitching Coach, West Michigan (Tigers); 2002 - Pitching Coach, Erie (Tigers); Pitching Coach (Tigers); 2003-05 - Pitching Coach, Ottawa (Tigers); 2006 - Pitching Coach, New Orleans (Nationals); 2008 - Pitching Coach, Columbus (Nationals); 2009 - Pitching Coach, Syracuse (Nationals); 2009-15 - Pitching Coach (Nationals); 2016 - Pitching Coach, Lake County (Indians). Playing Career: Played for nine seasons with Oakland (1977-1985), going 63-63 with a 3.99 ERA and five saves over 221 games (161 starts) ... finished second to Milwaukee's Rollie Fingers in the 1981 AL Cy Young Award balloting, after going 14-7 with a 2.33 ERA and 16 complete games in 22 starts ... the 14 wins in 1981 tied for the MLB lead ... earned the win in Game 2 of the ALDS at Kansas City ... signed with Oakland as an amateur free agent in 1973. Misc/Personal: Married Audrey ... has two sons: Luke and Shane ... Luke played baseball at Oakland (Mich.) University and Shane played in the Washington system for five seasons ... graduated from Troy (Mich.) High School in 1972 ... attended Macomb (Mich.) Community College ... served as a

ANDY TOMBERLIN — HITTING COACH

technical consultant for the Disney movie, "Angels in the Outfield."

Born: November 7, 1966, Monroe, N.C.

Years with White Sox organization: 15

Managerial/Coaching Highlights: Begins his 15th season with the White Sox and his fifth at Class AAA Charlotte ... Charlotte ranked among the International League leaders in on-base percentage (4th, .323), runs scored (5th, 598), home runs (6th, 103) and total bases (6th, 1,824) in 2016 ... the Knights led the IL in home runs (134), total bases (1,919) and slugging percentage (.399) in 2015 ... spent 2013 at Class A Kannapolis after working at Charlotte in 2012, Class AA Birmingham in 2006 and 2009-11 and Kannapolis in 2007-08 ... under his direction, Class A Winston-Salem led the Carolina League in hits (1,354), runs scored (809) and home runs (178) in 2005 ... worked as an area scout for Milwaukee in 2001-02, covering North and South Carolina.

Managerial/Coaching Career: 2003 - Hitting Coach, High Desert (Brewers); 2004-05 - Hitting Coach, Winston-Salem (White Sox); 2006 - Hitting Coach, Birmingham (White Sox); 2007-08 - Hitting Coach, Kannapolis (White Sox); 2009-2011 - Hitting Coach, Birmingham (White Sox); 2012 - Hitting Coach, Charlotte (White Sox); 2013 - Hitting Coach, Kannapolis (White Sox); 2014-current - Hitting Coach, Charlotte (White Sox).

Playing Career: Played professionally for 15 seasons from 1986-2000 ... batted .233 with 11 home runs and 38 RBI in 192 major-league games with Pittsburgh (1993), Boston (1994), Oakland (1995), New York-NL (1996-97) and Detroit (1998) ... originally was signed as a free agent by Atlanta as a pitcher in 1986 after attending a tryout camp.

Miscellaneous/Personal: Married Jamie ... has three children: Carter, Katie and Emma ... graduated in 1985 from Piedmont (N.C.) High School ... for more than a decade, has run a winter baseball school in Sydney, Australia.



GAREY INGRAM — BENCH COACH

Born: July 25, 1970, Columbus, Ga.

Years with White Sox organization: 1

Managerial/Coaching Highlights: Makes his White Sox coaching debut with Class AAA Charlotte ... spent the previous seven seasons as a hitting coach in the Atlanta Braves organization (2010-2016), including six with Class AA Mississippi and one with Class AAA Gwinnett ... served as hitting coach with Class AA Connecticut in the San Francisco organization in 2009 ... spent seven seasons from 2002-2008 as a minor-league hitting coach in the Los Angeles Dodgers organization ... began his coaching career with the Gulf Coast League Dodgers in 2002 following his retirement as a player.

Managerial/Coaching Career: 2002 - Hitting Coach, Gulf Coast League Dodgers (Dodgers); 2003-06 - Hitting Coach, Columbus/South Georgia (Dodgers); 2007-08 - Hitting Coach, Great Lakes (Dodgers); 2009 - Hitting Coach, Connecticut (Giants); 2010-13 - Hitting Coach, Mississippi (Braves); 2014 - Hitting Coach, Gwinnett (Braves); 2015-16 - Hitting Coach, Mississippi (Braves).

Playing Career: Played professionally from 1990-2000 and 2002, including three seasons with the Dodgers (1994-95 and 1997) ... appeared in 82 major-league games, hitting .261 (37-142) with three home runs and 12 RBI ... became the 67th player in major-league history to homer in his first career plate appearance on 5/19/94 at Colorado (pinch hitter) ... also played in the independent Mexican League and Northern League ... was selected by the Dodgers in the 44th round of the 1990 amateur draft.

Miscellaneous/Personal: Single ... has one son: Richard ... Richard plays basketball at Kennesaw State (Ga.) University ... is a 1988 graduate of Columbus (Ga.) High School, where was a teammate of Hall-of-Famer and former White Sox Frank Thomas on the baseball team ... attended Middle Georgia Junior College from 1989-90.



SCOTT JOHNSON — HEAD ATHLETIC TRAINER

Born: August 7, 1960, Bismarck, N.D.
Sox Acquisition: Hired as an Athletic Trainer with Class A South Bend prior to the 1989 season.

College: North Dakota State University (B.S. in Athletic Training).

Professional Career: Begins his 29th season as a trainer in the White Sox organization and his 15th at Class AAA Charlotte (also 1999-2010) ... served at Class AA Birmingham from 2013-14 and 1995-97 ... worked at Class A Kannapolis in 2011-12 ... named the 2015 International League Trainer of the Year by PBATS ... was the Head Trainer for the 2006 and 2009 WBC Taiwanese National Team ... was selected as a trainer for the 2003 Triple-A All-Star Game . was named International League Athletic Trainer of the Year in 2001-02 ... served as trainer for Class A Sarasota in 1992-93 ... was selected as the All-Star Trainer for the Florida State League in 1992 and the Midwest League in 1989 ... spent his first three seasons with Class A South Bend of the Midwest League . served as a trainer for the Venezuelan team in the 2000 Caribbean World Series ... is a certified member of the National Athletic Trainers' Association. Miscellaneous/Personal: Married Susan



SHAWN POWELL — STRENGTH & CONDITIONING COACH

Born: May 29, 1964, Brighton, III.

Sox Acquisition: Hired as a Conditioning Coach at Class A Winston-Salem in 2011.

College: Western Illinois University (B.S. in Exercise Science).

Professional Career: Enters his sixth season in the White Sox organization and second with Class AAA Charlotte ... worked at Class A Winston-Salem in 2015 and 2012 worked at Class AA Birmingham from 2013-14 ... served as a strength and conditioning consultant for the Toronto Raptors from 2005-06 ... spent 13 years working in the New York Yankees organization as a strength and conditioning coach (1989-99) and assistant to the front office (2004-05) ... worked in the New Jersey Nets front office from 1999-2003.

Miscellaneous/Personal: Single ... has three children: Alayna, Derek and Autumn.



Resides: Tampa, Fla.

EDDY ALVAREZ - INF





Given Name: Eduardo Cortes Alvarez

Bats: Switch Height: 5-9

Opening Day Age: 27 (January 30, 1990) Birthplace/Residence: Miami Fla./Miami Fla.

First Pro Contract: White Sox

Sox Acquisition: Signed as a free agent, June 10, 2014.

Major League Service: None.

Throws: Right Weight: 180

2016 SEASON

- Combined to hit .265 (114-430) with 19 doubles, three triples, six home runs, 65 RBI, 11 stolen bases and 58 runs scored over 116 games between Class AA Birmingham and Class AAA Charlotte.
- Ranked seventh among White Sox organizational leaders in walks (50) and 10th in runs scored.
- Led the Barons with 62 RBIs.

2015 SEASON

- Batted a combined .296 (133-450) with 29 doubles, seven triples, five home runs, 53 RBI, 88 runs scored and 53 stolen bases over 123 games between Class A Kannapolis and Class A Winston-Salem. Was successful on 77.9 percent (53-68) of his stolen base attempts.
- Ranked second in the South Atlantic League in on-base percentage (.408), third in walks (69) and sixth in stolen bases (42).
- Was named a SAL midseason All-Star.
- Led Kannapolis in walks, runs (64), steals (42), doubles (23), on-base percentage and batting average (.285).
- Recorded a 17-game on-base streak from 5/21-6/6 (17 H/13 BB).

2014 SEASON

■ Combined to hit .346 (63-182) with 11 doubles, five home runs, 26 RBI, 32 runs scored and nine stolen bases over 45 games between Arizona Rookie League White Sox and Kannapolis.

- Won an Olympic Silver Medal in the 5000m relay (speed skating) with Team USA at the Sochi Olympics in 2014.
- Was an All-Conference shortstop at Salt Lake Community College in 2011.

						С	AREE	R PL	AYIN	G RE	CORI)									
YEAR	CLUB	AVG	G	AB	R	Н	ТВ	2B	3B	HR	RBI	SH	SF	НВ	ВВ	so	SB	CS	OBP	SLG	E
2014	AZL White Sox	.291	27	110	20	32	45	5	1	2	12	0	0	0	20	24	5	6	.400	.409	9
	Kannapolis	.431	18	72	12	31	46	6	0	3	14	0	0	1	7	10	4	4	.488	.639	5
2015	Kannapolis	.285	89	330	64	94	135	23	6	2	39	6	3	2	69	68	42	8	.408	.409	25
	Winston-Salem	.325	34	120	24	39	56	6	1	3	14	2	2	0	19	17	11	7	.411	.467	5
2016	Birmingham	.263	104	395	51	104	145	17	3	6	62	15	5	2	46	76	9	6	.339	.367	26
-	Charlotte	.286	12	35	7	10	12	2	0	0	3	0	0	0	4	7	2	0	.359	.343	1
MINOR	RTOTALS	.292	284	1062	178	310	439	59	11	16	144	23	10	5	165	202	73	31	.386	.413	64





CHRIS BECK - RHP





Given Name: Christopher Michael Beck

Bats: Right
Height: 6-3
Weight: 230

Opening Day Age: 26 (September 4, 1990)
Birthplace/Residence: Commerce, Ga./Buford, Ga.

First Pro Contract: White Sox.

Sox Acquisition: Selected in second round, June 2012 First-Year Player Draft.

Major League Service: 74 days.

Contract Status: Signed through 2017.

2016 SEASON

- Split the season between the White Sox and Class AAA Charlotte ... made 25 relief appearances with the Sox, including 13 from 9/1 through the end of the season.
- Limited first batters faced to a .182 average (4-22) ... did not allow any of his nine inherited runners to score ... 17 of his outings were 1.0-plus IP.
- Was recalled from Charlotte on 6/21. Made his season debut on 6/23 at Boston, allowing one run on one hit and two walks over 1.0 IP.
- Made his first career appearance at U.S. Cellular Field on 6/25 vs. Toronto, working 1.2 scoreless IP with two strikeouts.
- Was optioned back to Charlotte on 7/10 and recalled on 8/12. Earned his first major-league win on 8/13 at Miami (1.1 perfect IP).
- Appeared in 22 G (7 GS) w/ Charlotte ... was 3-2 with a 4.54 ERA (19 ER/37.2 IP) as a starter and 2-2 with a 3.77 mark (12 ER/28.2 IP) and 28 strikeouts in relief.
- All seven of his starts were within his first eight outings.
- Limited left-handers to a .208 average (20-96) and one homer, compared to a .343 mark (57-166) with four homers vs. righties.
- Posted a 2.50 ERA (10 ER/36.0 IP) in 12 road appearances (4 GS), compared to a 6.23 mark (21 ER/30.1 IP) & five HR allowed in 10 G (3 GS) at BB&T Ballpark.
- Earned his first win on 4/20 vs. Norfolk (2 ER/6.0 IP) ... won back-to-back starts from 5/7-12 (1 ER/13.0 IP).
- Made his final start with the Knights on 5/17 vs. Rochester (L; 5 ER/3.0 IP) before pitching in relief for the rest of 2016.
- Made six straight scoreless appearances (10.2 IP) from 6/12-7/22, allowing seven hits with four walks and eight strikeouts.
- Entered the season ranked by MLB.com as the No. 10 Prospect in the White Sox organization.

2015 SEASON

- Was limited to 10 starts due to a right elbow injury.
- Had contract purchased from Charlotte on 5/9; was the 26th man for Game 2 of a doubleheader vs. CIN. Did not pitch & was returned to the Knights after the game.
- Was recalled from Charlotte on 5/28 and made his major-league debut as the starter in Game 2 of a doubleheader at Baltimore ... suffered the loss, allowing five runs (four earned) on 10 hits with four walks and three strikeouts over 6.0 IP ... was optioned to Charlotte after the game.
- Went 3-0 with a 3.49 ERA (11 ER/28.1 IP) in five home starts and 0-2 with a 2.77 mark (8 ER/26.0 IP) in five road outings with the Knights.
- Limited left-handers to a .202 (18-89) average.
- Won three straight starts from 5/2-17 (3 ER/19.0 IP) and worked 7.0 IP in consecutive outings from 5/17-22.
- Was placed on the disabled list on 6/18 with right elbow inflammation and missed the remainder of the season.
- Underwent a right elbow ulnar nerve transposition on 11/3 in Chicago in a procedure performed by team physicians Dr. Mark Cohen and Dr. Charles Bush-Joseph.
- Entered the season cited by Baseball America as Possessing the Best Changeup in the White Sox organization.

2014 SEASON

- Combined to go 6-11 with a 3.54 ERA (59 ER/150.0 IP) in 27 starts between Class AA Birmingham and Charlotte.
- Ranked among the White Sox minor league leaders in shutouts (T1st, 1), ERA (4th) and IP (4th).
- Made 20 starts with Birmingham before being promoted to Charlotte on 6/26 ... was optioned back to the Barons on 6/27 and transferred back to Charlotte on 7/28.
- Went 3-5 with a 2.92 ERA (29 ER/89.1 IP) over his final 15 starts with the Barons.
- Entered the season rated by Baseball America as the No. 9 Prospect and Possessing the Best Changeup in the system.

- Married Mimi ... Twitter: @WatchurBeck.
- Attended Georgia Southern University from 2010-12. Went 9-5 w/ a 3.23 ERA as a sophomore; was Most Outstanding Player of the Southern Conference Tournament.
- Was named a Baseball America preseason All-American entering his junior season.
- Was selected by Cleveland in the 35th round of the 2009 First-Year Player Draft, but did not sign.
- Is a 2009 graduate of Jefferson (Ga.) High School.

								CA	REE	R PLAYII	NG REC	ORD								
YEAR	CLUB	W-L	PCT	ERA	G	GS	CG	SHO	sv	IP	Н	R	ER	HR	НВ	BB-I	so	WP	BK	AVG
2012	Great Falls	4-3	.571	4.69	15	6	0	0	0	40.1	51	27	21	3	0	12-0	36	3	1	.319
2013	Winston-Salem	n 11-8	.579	3.11	21	21	1	1	0	118.2	117	51	41	11	4	42-0	57	3	0	.262
	Birmingham	2-2	.500	2.89	5	5	0	0	0	28.0	26	10	9	0	2	3-0	22	0	0	.250
2014	Birmingham	5-8	.385	3.39	20	20	1	1	0	116.2	116	50	44	7	5	31-1	57	4	0	.258
	Charlotte	1-3	.250	4.05	7	7	0	0	0	33.1	36	16	15	1	2	13-0	28	1	1	.265
2015	Charlotte	3-2	.600	3.15	10	10	0	0	0	54.1	50	20	19	3	2	14-0	40	3	0	.239
	WHITE SOX	0-1	.000	6.00	1	1	0	0	0	6.0	10	5	4	0	0	4-0	3	0	0	.385
2016	Charlotte	5-4	.556	4.21	22	7	0	0	0	66.1	77	32	31	5	3	25-4	50	1	1	.294
	WHITE SOX	2-2	.500	6.39	25	0	0	0	0	25.1	31	18	18	3	2	17-1	20	0	0	.301
MINOR T	OTALS	31-30	.508	3.54	100	76	2	2	0	457.2	473	206	180	30	18	140-5	290	15	3	.268
MLB TO	TALS	2-3	.400	6.32	26	1	0	0	0	31.1	41	23	22	3	2	21-1	23	0	0	.318



CARSON BLAIR - C





Given Name: Carson Reynolds Blair

Bats: Right
Height: 6-2
Weight: 210

Opening Day Age: 27 (October 18, 1989)

Birthplace/Residence: Carrollton, Texas/ Argyle, Texas

First Pro Contract: Boston Red Sox, selected in the 35th round of the 2008 MLB June Amateur Draft.

Sox Acquisition: Signed as a free agent, January 11, 2017.

Major League Service: 34 Days.

2016 SEASON

■ Batted a combined .250 (39-156) with seven doubles, four home runs, 21 RBI and 25 runs scored over 45 games between Class A Vermont, Class AA Midland and Class AAA Nashville in the Oakland organization and Class AA Frisco and Class AAA Round Rock in the Texas system.

■ Was released by the A's on 7/15 and signed a minor-league deal with the Rangers on 8/5.

2015 SEASON

- Made his major-league debut as a defensive replacement in the eighth inning on 9/6 vs. Seattle.
- Recorded his first career hit, a solo home run off Andrew Faulkner, on 9/13 at Texas.
- Also split time between Midland and Nashville, hitting .252 (72-286) with 18 doubles, four triples, nine home runs, 37 RBI and 33 runs scored over 88 games.

2014 SEASON

- Combined to hit .266 (79-297) with 25 doubles, three triples, 11 home runs, 49 RBI and 51 runs scored between Class A Salem and Class AA Portland.
- Ranked second on Salem in home runs (9), third in walks (48) and fourth in on-base percentage (.385) and OPS (.855).

PREVIOUS SEASONS

- 2013: Spent the majority of the season with Salem while making three rehab appearances with Class A Lowell.
- 2013: Was on the disabled twice from 4/15-22 (laceration on left hand) and 6/13-7/24 (contusion on right hand).
- 2012: Batted .263 (21-80) in the first half of the season, compared to .153 (13-85) in the second.
- 2011: Was on the disabled list from 5/9-6/17 with a fractured left hand ... made three rehab starts at Lowell.
- 2010: Appeared in 12 games between the GCL Red Sox and Class A Lowell, hitting a combined .237 (9-38) with one double, one home run and three RBI.
- 2008: Made his professional debut with the GCL Red Sox ... was drafted by Boston in the 35th round of the First-Year Player Draft.

MISCELLANEOUS/PERSONAL

■ Graduated from Liberty Christian High School in Argyle, Texas.

2009 GCL Red Sox .210 39 124 15 26 40 8 0 2 20 0 7 0 16 46 0 1 .286 .323 5 Lowell .500 1 2 0 1 2 1 0 0 0 0 0 1 1 0 0 .667 1.000 1 2010 GCL Red Sox .269 8 26 7 7 11 1 0 1 3 0 0 4 10 0 .367 .423 1 Lowell .167 4 12 0 2 2 0 0 0 1 5 0 0 .231 .167 0 2011 Greenville .190 33 100 12 19 36 8 0 3 9 0 1 0 1 231 .360							С	AREE	R PL	AYIN	G RE	CORI)										
Company Comp	YEAR	CLUB	AVG	G	AB	R	Н	ТВ	2B	3B	HR	RBI	SH	SF	НВ	ВВ	so	SB	cs	OBP	SLG	Е	
Lowell Solo 1 2 0 1 2 1 0 0 0 0 0 0 1 1 0 0	2008	GCL Red Sox	.409	6	22	2	9	13	1	0	1	9	0	1	0	0	5	0	0	.391	.591	1	
Company Comp	2009	GCL Red Sox	.210	39	124	15	26	40	8	0	2	20	0	7	0	16	46	0	1	.286	.323	5	
Lowell .167 4 12 0 2 2 0 0 0 1 0 0 0 1 5 0 0 .231 .167 0		Lowell	.500	1	2	0	1	2	1	0	0	0	0	0	0	1	1	0	0	.667	1.000	1	
2011 Greenville	2010	GCL Red Sox	.269	8	26	7	7	11	1	0	1	3	0	0	0	4	10	0	0	.367	.423	1	
Lowell		Lowell	.167	4	12	0	2	2	0	0	0	1	0	0	0	1	5	0	0	.231	.167	0	
2012 Salem	2011	Greenville	.190	33	100	12	19	36	8	0	3	9	0	1	0	14	40	0	0	.287	.360	1	
2013 Salem		Lowell	.231	3	13	1	3	4	1	0	0	0	0	0	0	0	6	0	0	.231	.308	0	
Lowell	2012	Salem	.206	51	165	25	34	60	11	3	3	24	0	3	2	21	48	2	3	.298	.364	4	
2014 Salem	2013	Salem	.250	41	124	21	31	56	9	2	4	13	0	0	1	23	39	2	1	.372	.452	1	
Portland .288 17 59 11 17 31 6 1 2 8 0 1 1 10 19 0 0 .394 .525 0 2015 Midland .272 55 173 24 47 88 15 4 6 29 1 1 1 33 62 1 0 .389 .509 5 Nashville .221 33 113 9 25 37 3 0 3 8 0 2 1 9 34 0 0 .280 .327 4 OAKLAND .129 11 31 3 4 7 0 0 1 3 0 0 4 18 0 0 .229 .226 4 2016 Vermont .375 4 16 2 6 8 2 0 0 1 0 <th< td=""><td></td><td>Lowell</td><td>.250</td><td>3</td><td>8</td><td>1</td><td>2</td><td>3</td><td>1</td><td>0</td><td>0</td><td>1</td><td>0</td><td>1</td><td>0</td><td>4</td><td>2</td><td>0</td><td>0</td><td>.462</td><td>.375</td><td>0</td><td></td></th<>		Lowell	.250	3	8	1	2	3	1	0	0	1	0	1	0	4	2	0	0	.462	.375	0	
2015 Midland	2014	Salem	.261	67	238	40	62	112	19	2	9	41	0	3	2	48	88	0	0	.385	.471	9	
Nashville .221 33 113 9 25 37 3 0 3 8 0 2 1 9 34 0 0 .280 .327 4 OAKLAND .129 11 31 3 4 7 0 0 1 3 0 0 0 4 18 0 0 .229 .226 4 2016 Vermont .375 4 16 2 6 8 2 0 0 1 0 0 0 6 0 0 .375 .500 0 Frisco .164 19 67 8 11 18 4 0 1 7 0 0 2 9 26 1 1 .282 .269 1 Midland .339 16 56 13 19 29 1 0 3 12 0 0 1		Portland	.288	17	59	11	17	31	6	1	2	8	0	1	1	10	19	0	0	.394	.525	0	
OAKLAND 129 11 31 3 4 7 0 0 1 3 0 0 0 4 18 0 0 .229 .226 4 2016 Vermont .375 4 16 2 6 8 2 0 0 1 0 0 0 0 6 0 0 .375 .500 0 Frisco .164 19 67 8 11 18 4 0 1 7 0 0 2 9 26 1 1 .282 .269 1 Midland .339 16 56 13 19 29 1 0 3 12 0 0 1 8 17 0 0 .431 .518 0 Nashville .222 3 9 2 2 2 0 0 0 1 0 0 0 0 1 3 0 0 0 .300 .222 0 Round Rock .125 3 8 0 1 1 0 0 0 0 0 0 0 0 0 0 0 0 0 0 0 .229 .226 2 Minor Totals .243 406 1335 193 324 553 91 12 38 187 1 20 11 202 463 6 6 .342 .414 35	2015	Midland	.272	55	173	24	47	88	15	4	6	29	1	1	1	33	62	1	0	.389	.509	5	
2016 Vermont .375 4 16 2 6 8 2 0 0 1 0 0 0 6 0 0 .375 .500 0 Frisco .164 19 67 8 11 18 4 0 1 7 0 0 2 9 26 1 1 .282 .269 1 Midland .339 16 56 13 19 29 1 0 3 12 0 0 1 8 17 0 0 .431 .518 0 Nashville .222 3 9 2 2 2 0 0 0 0 0 0 .300 .222 0 Round Rock .125 3 8 0 1 1 0 0 0 0 0 0 0 0 1.125 125 2		Nashville	.221	33	113	9	25	37	3	0	3	8	0	2	1	9	34	0	0	.280	.327	4	
Frisco .164 19 67 8 11 18 4 0 1 7 0 0 2 9 26 1 1 .282 .269 1 Midland .339 16 56 13 19 29 1 0 3 12 0 0 1 8 17 0 0 .431 .518 0 Nashville .222 3 9 2 2 2 0 0 0 0 0 1 3 0 0 .300 .222 0 Round Rock .125 3 8 0 1 1 0		OAKLAND	.129	11	31	3	4	7	0	0	1	3	0	0	0	4	18	0	0	.229	.226	4	
Midland .339 16 56 13 19 29 1 0 3 12 0 0 1 8 17 0 0 .431 .518 0 Nashville .222 3 9 2 2 2 0 0 0 1 0 0 0 1 3 0 0 .300 .222 0 Round Rock .125 3 8 0 1 1 0 0 0 0 0 0 0 0 0 0 125 .125 2 Minor Totals .243 406 1335 193 324 553 91 12 38 187 1 20 11 202 463 6 6 .342 .414 35	2016	Vermont	.375	4	16	2	6	8	2	0	0	1	0	0	0	0	6	0	0	.375	.500	0	
Nashville .222 3 9 2 2 2 2 2 0 0 0 1 0 0 1 3 0 0 .300 .222 0 Round Rock .125 3 8 0 1 1 0 <td< td=""><td></td><td>Frisco</td><td>.164</td><td>19</td><td>67</td><td>8</td><td>11</td><td>18</td><td>4</td><td>0</td><td>1</td><td>7</td><td>0</td><td>0</td><td>2</td><td>9</td><td>26</td><td>1</td><td>1</td><td>.282</td><td>.269</td><td>1</td><td></td></td<>		Frisco	.164	19	67	8	11	18	4	0	1	7	0	0	2	9	26	1	1	.282	.269	1	
Round Rock .125 3 8 0 1 1 0 <		Midland	.339	16	56	13	19	29	1	0	3	12	0	0	1	8	17	0	0	.431	.518	0	
Minor Totals .243 406 1335 193 324 553 91 12 38 187 1 20 11 202 463 6 6 .342 .414 35		Nashville	.222	3	9	2	2	2	0	0	0	1	0	0	0	1	3	0	0	.300	.222	0	
		Round Rock	.125	3	8	0	1	1	0	0	0	0	0	0	0	0	6	0	0	.125	.125	2	
MLB TOTALS .129 11 31 3 4 7 0 0 1 3 0 0 0 4 18 0 0 .229 .226 4	Minor	Totals	.243	406	1335	193	324	553	91	12	38	187	1	20	11	202	463	6	6	.342	.414	35	
	MLB T	OTALS	.129	11	31	3	4	7	0	0	1	3	0	0	0	4	18	0	0	.229	.226	4	



JASON BOURGEOIS - OF





Given Name: Jason Jerrod Bourgeois

Bats: Right
Height: 5-9
Weight: 195

Opening Day Age: 35 (January 4, 1982)

Birthplace/Residence: Houston, Texas/ Studio City, Calif.

First Pro Contract: Texas Rangers

Sox Acquisition: Signed as a free agent, January 7, 2017.

Major League Service: Three years, 121 Days.

2016 SEASON

■ Combined to hit .292 (131-449) with 25 doubles, four triples, three home runs, 47 RBI, 19 stolen bases and 49 runs scored over 122 games between Class AAA Reno and Class AAA Charlotte. Was traded by Arizona to the White Sox in exchange for cash on 5/16.

2015 SEASON

- Signed by Arizona as a free agent on 12/11.
- Appeared in 68 MLB games for Cincinnatti; Hit .240 with three HR and 14 RBIs while playing all three outfield positions.
- Hit ,309 in 14 games for AAA Louisville. Notched seven RBIs. Struck out just five times in 55 at-bats.

2014 SEASON

■ Played in a team-high 136 games for Class AAA Louisville. Was named Most Valuable Player on Louisville. Led the Bats in hits (153), triples (3), BB (40) & SB (24)

MAJOR LEAGUE HIGHLIGHTS

2011: Recorded career-high marks w/ 70 hits, 16 RBI, 31 stolen bases and games played (93) w/ Houston. Earned the Astros' Darryl Kile & Heart and Hustle Awards.
2009: Collected first major-league RBI in his first career start on 8/14 vs. Houston. Connected on his first MLB home run, a solo-shot off Zach Duke, on 8/28 vs. PIT.
2008: Made his MLB debut with the White Sox as a defensive sub on 9/9 vs. Toronto. Recorded his first career hit, a double off Chris Britton, on 9/18 at New York-AL.

MISCELLANEOUS/PERSONAL

Is a 2010 graduate of Forest Brook High School in Houston, Texas. Played little league baseball in East Houston with major-leaguers Michael Bourn and Carl Crawford.

						C	AREE	R PL	AYIN	G RE	CORE)									
YEAR	CLUB	AVG	G	AB	R	Н	ТВ	2B	3B	HR	RBI	SH	SF	НВ	ВВ	SO	SB	CS	OBP	SLG	E
2000	GCL Rangers	.239	24	88	18	21	25	4	0	0	6	2	0	2	14	15	9	2	.356	.284	3
2001	Pulaski	.311	62	251	60	78	115	12	2	7	34	0	1	6	26	47	21	7	.387	.458	18
2002	Port Charlotte	.185	9	27	5	5	61	0	0	4	2	8	1	0	2	4	1	1	.233	.222	4
	Savannah	.255	127	522	72	133	188	21	5	8	49	0	5	11	40	66	22	11	.318	.360	39
2003	Frisco	.252	55	202	28	51	76	5	4	4	21	4	4	2	16	45	3	1	.308	.376	9
	Stockton	.329	69	277	75	91	131	22	3	4	34	3	2	7	36	33	16	3	.416	.473	20
2004	Frisco	.255	138	530	73	135	174	19	7	2	58	2	4	3	44	81	30	10	.313	.328	16
2005	Richmond	.240	119	388	33	93	123	20	2	2	16	3	2	4	31	57	8	5	.301	.317	17
2006	San Antonio	.277	107	411	65	114	162	22	7	4	38	4	5	3	37	66	23	7	.338	.394	5
2007	Charlotte	.311	84	338	51	105	150	18	3	7	34	3	1	3	29	49	23	6	.369	.444	9
	Birmingham	.296	43	162	25	48	70	10	3	2	20	2	3	1	16	20	15	3	.357	.432	5
2008	WHITE SOX	.333	6	3	0	1	2	1	0	0	0	0	0	0	0	0	0	0	.333	.667	0
	Charlotte	.286	127	510	83	146	206	23	5	9	48	9	2	5	33	65	30	11	.335	.404	6
2009	MILWAUKEE	.189	24	37	6	7	10	0	0	1	3	0	0	0	3	7	3	0	.250	.270	0
	Nashville	.316	105	424	61	134	170	18	6	2	41	2	2	4	22	40	36	7	.354	.401	8
2010	Round Rock	.345	65	235	37	81	112	10	3	5	28	2	0	3	21	28	18	6	.405	.477	3
	HOUSTON	.220	69	123	16	27	33	4	1	0	3	0	0	0	13	16	12	4	.294	.268	0
2011	Oklahoma City	.444	4	18	4	8	13	3	1	0	1	0	0	0	1	1	0	1	.474	.722	1
	Corpus Christi	.200	2	10	1	2	2	0	0	0	0	0	0	0	0	0	1	0	.200	.200	0
	GCL Astros	.300	3	10	1	3	3	0	0	0	4	0	0	0	1	2	0	0	.364	.300	0
	HOUSTON	.294	93	238	30	70	85	8	2	1	16	4	0	0	10	24	31	6	.323	.357	1
2012	Omaha	.243	60	222	41	54	72	7	1	3	8	2	0	2	21	24	7	5	.314	.324	0
	KANSAS CITY	.258	30	62	10	16	20	2	1	0	5	0	0	0	4	4	5	4	.303	.323	3
2013	Durham	.290	90	348	52	101	128	15	3	2	61	6	6	0	31	38	22	6	.343	.368	5
	TAMPA BAY	.188	9	16	2	3	6	0	0	1	2	0	0	0	2	4	0	0	.278	.375	0
2014	Louisville	.278	136	551	76	153	200	29	3	4	43	3	3	3	40	51	24	9	.328	.363	3
	CINCINNATI	.242	18	33	5	8	10	0	1	0	1	0	0	0	1	6	0	0	.265	.303	1
2015	Louisville	.309	14	55	8	17	21	2	1	0	7	1	0	1	3	5	1	1	.356	.382	1
	CINCINNATI	.240	68	196	28	47	65	5	2	3	14	1	0	1	14	33	3	1	.294	.332	2
2016	Reno	.356	33	104	13	37	46	5	2	0	9	0	0	0	5	13	5	2	.385	.442	0
	Charlotte	.272	89	345	36	94	127	20	2	3	38	2	3	1	23	32	14	3	.317	.368	4
Minor	Totals	.283	1565	6028	918	1704	2320	286	63	68	602	58	44	61	492	782	329	107	.341	.385	176
A.L. T	OTALS	.247	45	81	12	20	28	3	1	1	7	0	0	0	6	8	5	4	.305	.455	3
N.L. T	OTALS	.254	272	627	85	159	203	17	6	5	37	5	0	1	41	86	49	11	.285	.306	4
MLB T	OTALS	.253	317	708	97	179	231	20	7	6	44	5	0	1	47	94	54	15	.300	.326	7

ZACK BURDI - RHP





Given Name: Zachary Michael Burdi

Bats: Right
Height: 6-3
Weight: 210

Opening Day Age: 22 (March 9, 1995)
Birthplace/Residence: Downers Grove, III.
First Pro Contract: White Sox.

Sox Acquisition: Selected in the first round (26th overall), June 2016 First-Year Player Draft.

Major League Service: None.

Contract Status: Signed through 2017.

2017 SEASON


- Enters the season ranked by Baseball America as the No. 6 Prospect and possessing the Best Slider in the White Sox organization.
- Is rated by MLB.com as the No. 8 Prospect in the Sox system.

2016 SEASON

- Combined to go 1-0 with a 3.32 ERA (14 ER/38.0 IP) and 51 strikeouts in 26 relief appearances over four stops in the White Sox system.
- Averaged 12.1 strikeouts per 9.0 IP and held opponents to a .174 (23-132) average.
- Threw 2.0 IP in 12 of his 26 outings and struck out five batters on four occasions. 18 of his 26 appearances were scoreless and did not allow a hit in 12 of the 26.
- Made his pro debut w/ the AZL White Sox on 6/22. Was promoted to Class A Winston-Salem on 6/24, Class AA Birmingham on 7/5 & Class AAA Charlotte on 8/11.
- Posted a 7.11 ERA (10 ER/12.2 IP) over his first 11 games from 6/22-7/20 ... rebounded to make 11 consecutive scoreless appearances from 7/23-8/23, allowing just five hits with 29 strikeouts over 18.1 IP.
- Threw 9.1 scoreless IP over his final six outings with Birmingham and 9.0 scoreless IP over his first five with Charlotte.
- Threw 2.0 scoreless IP over four consecutive outings from 8/13-23, earning his first professional victory on 8/13 at Durham, striking out five batters on 8/16 vs. Gwinnett (first save) and 8/20 vs. Buffalo and four on 8/23 vs. Durham.
- Among players from the White Sox draft class, was cited by Baseball America as possessing the Best Fastball, Closest To the Majors and Most Intriguing Background.
- Was recommended/signed by Phil Gulley.

- Single ... Twitter: @idrubkcaz15 U.
- Attended the University of Louisville, where he went 8-4 with a 2.44 ERA (19 ER/69.2 IP), 20 saves and 83 strikeouts in 60 relief appearances over three seasons (2014-16) ... was named First Team All-ACC in 2015-16.
- Went 1-3 with a 3.30 ERA (11 ER/30.0 IP), 11 saves and 47 strikeouts over 27 appearances as a junior in 2016, where he helped the Cardinals go 50-14 and reach the NCAA Super Regionals ... averaged 14.1 strikeouts per 9.0 IP and limited opponents to a .167 (17-102) average.
- Graduated in 2013 from Downers Grove South (III.) High School ... his brother, Nick, was selected by the Minnesota Twins in the second round of the 2014 draft ... pitched for Chatham in the Cape Cod League in 2014-15.

								CA	REE	R PLAYIN	IG REC	ORD								
YEAR	CLUB	W-L	PCT	ERA	G	GS	CG	SHO	SV	IP	Н	R	ER	HR	НВ	BB-I	SO	WP	BK	AVG
2016	AZL White Sox	0-0	.000	0.00	1	0	0	0	0	1.0	1	0	0	0	0	0-0	1	0	0	.250
	Winston-Salem	0-0	.000	5.40	4	0	0	0	0	5.0	6	3	3	1	0	0-0	4	0	0	.316
	Birmingham	0-0	.000	3.94	12	0	0	0	0	16.0	7	8	7	2	1	9-0	24	1	0	.132
	Charlotte	1-0	1.000	2.25	9	0	0	0	1	16.0	9	5	4	0	0	11-1	22	1	0	.161
MINOR T	OTALS	1-0	1.000	3.32	26	0	0	0	1	38.0	23	16	14	3	1	20-1	51	2	0	.174





EVERTH CABRERA - INF





Given Name: Everth Cabrera

Bats: Switch Throws: Right
Height: 5-10 Weight: 195

Opening Day Age: 30 (November 17, 1986)

Birthplace/Residence: Nandaime, Nicaragua/Jinotepe, Nicaragua **First Pro Contract:** Colorado Rockies, signed as a free agent, June 11, 2004.

Sox Acquisition: Signed as a free agent, January 7, 2017.

Major League Service: Five years, 42 days. Contract Status: Signed through 2017.

2016 SEASON

Played professionally in his native Nicaragua.

2015 SEASON

- Appeared in 29 games with Baltimore after signing as a free agent on 2/25.
- Was designated for assignment by the Orioles on 6/5 & granted his unconditional release on 6/15. Signed by San Francisco to a minor-league contract on 7/15.
- Combined to hit .230 (31-135) with four doubles, nine RBI, 20 runs scored and seven stolen bases in 23 games between Norfolk in the Orioles system and Class AAA Sacramento and the Arizona Rookie League Giants in the Giants organization.
- Was released by San Francisco on 9/1.

2014 SEASON

- Spent his sixth season with San Diego, leading the team with 18 stolen bases.
- Batted .261 (62-238) in 58 games in the leadoff spot.
- Hit a game-ending single in the 10th inning on 8/3 vs. Atlanta. Placed on DL 8/12 (retro to 8/10) with a left hamstring strain and missed the remainder of the season.

2013 SEASON

- Ranked fifth in the National League with 37 steals ... set career highs in average (.283), hits (108) and home runs (4) and tied a career high in RBI (31, also 2009).
- Was named to his first NL All-Star Team, becoming the third Nicaraguan-born player (first position player) to receive the honor ... joined pitchers Dennis Martinez (1990-93, '95) and Vicente Padilla (2002).
- Was the fourth shortstop in Padres history to be named an All-Star, joining Ozzie Smith (1981), Garry Templeton (1985) and Tony Fernandez (1992).
- Started the first 69 games of the season at shortstop, the third-longest streak in San Diego history behind Smith (110 in 1981) and Fernandez (73 in 1991).
- Recorded his 100th career SB in his 344th career game 5/25 at Arizona; second-fastest Padre to 100 steals in terms of games played behind Alan Wiggins (228).
- Collected his 30th SB 6/12 vs. ATL (team's 66th game), becoming the second-fastest player in club single-season history to reach 30 (Wiggins in 1984, 59 games).
- Was suspended for 50 games on 8/5 after violating the MLB Joint Drug Prevention and Treatment Program and missed the remainder of the season.

- Married: Connie ... has three children: Everth, Elian and Erika ... Twitter: @CabreraEverth.
- Attended the Instituto Autonoma Jose Estrada.
- Was named the Professional Athlete of the Year in Nicaragua in 2009 and 2012.

						С	AREE	R PL	AYIN	G RE	CORI)									
YEAR	CLUB	AVG	G	AB	R	Н	ТВ	2B	3B	HR	RBI	SH	SF	НВ	ВВ	so	SB	cs	OBP	SLG	Е
2004	DSL Rockies	.200	50	170	23	34	44	2	4	0	11	9	0	2	20	41	8	10	.292	.259	_
2005	DSL Rockies	.309	69	249	51	77	102	16	3	1	23	5	1	7	39	44	43	16	.416	.410	_
2006	Casper Rockies	.254	54	185	30	47	55	4	2	0	14	3	1	2	37	45	18	7	.382	.297	6
2007	Modesto	.267	4	15	3	4	6	0	1	0	2	1	0	2	2	7	1	0	.421	.400	0
	Tri-City	.300	42	150	29	45	62	8	3	1	23	1	0	8	27	24	12	5	.432	.413	7
2008	Asheville	.284	121	479	80	136	191	25	6	6	38	10	2	8	51	101	73	16	.361	.399	26
2009	Lake Elsinore	.391	7	23	7	9	12	1	1	0	4	0	0	0	5	2	4	3	.500	.522	2
	Portland	.333	7	27	5	9	11	2	0	0	0	0	0	1	1	6	1	0	.379	.407	1
	San Diego	.255	103	377	59	96	136	18	8	2	31	8	2	5	46	88	25	8	.342	.361	23
2010	Lake Elsinore	.300	3	10	1	3	3	0	0	0	1	0	0	0	2	4	1	0	.417	.300	0
	Portland	.258	8	31	7	8	9	1	0	0	3	0	0	0	6	13	3	0	.378	.290	1
	San Diego	.208	76	212	22	44	59	6	3	1	22	8	0	2	19	54	10	6	.279	.278	7
2011	San Diego	.125	2	8	1	1	1	0	0	0	0	0	0	0	1	3	2	0	.222	.125	0
	Tucson	.297	58	246	52	73	99	12	4	2	15	2	1	0	29	40	29	8	.370	.402	14
2012	Tucson	.333	34	144	27	48	59	9	1	0	15	2	0	1	12	28	15	0	.389	.410	5
	San Diego	.246	115	398	49	98	129	19	3	2	24	5	0	3	43	110	44	4	.324	.324	16
2013	Fort Wayne	.000	2	7	1	0	0	0	0	0	0	0	0	0	1	5	0	0	.125	.000	0
	San Diego	.283	95	381	54	108	145	15	5	4	31	10	1	2	41	69	37	12	.355	.381	6
2014	El Paso	.350	7	20	4	7	8	1	0	0	1	0	0	0	4	3	1	0	.458	.400	2
	San Diego	.232	90	357	36	83	107	13	1	3	20	9	4	1	20	86	18	8	.272	.300	13
2015	AZL Giants	.333	2	3	3	1	1	0	0	0	1	0	0	0	3	1	0	1	.667	.333	0
	Sacramento	.231	27	108	14	25	28	3	0	0	7	1	0	1	9	16	7	2	.297	.259	7
	Norfolk	.208	6	24	3	5	6	1	0	0	1	0	0	0	1	7	0	0	.240	.250	0
	BALTIMORE	.208	29	96	7	20	22	2	0	0	4	1	2	1	5	22	2	0	.250	.229	3
MINOR	RTOTALS	.281	501	1891	340	531	696	85	25	10	159	34	5	32	249	387	216	68	.373	.368	71
A.L. TO	OTALS	.208	29	96	7	20	22	2	0	0	4	1	2	1	5	22	2	0	.250	.229	3
N.L. TO	OTALS	.248	481	1733	221	430	577	71	20	12	128	40	7	13	170	410	136	38	.319	.333	65
MLB T	OTALS	.246	510	1829	228	450	599	73	20	12	132	41	9	14	175	432	138	38	.315	.328	68

MIGUEL CHALAS - RHP





Given Name: Miguel Angel Gomez Chalas

Bats: Right
Height: 5-11
Weight: 155

Opening Day Age: 24 (June 27, 1992)

Birthplace/Residence: Seibo, Dominican Republic/Seibo, Dominican Republic **First Pro Contract:** Baltimore Orioles, signed as amateur free agent, 2010

Sox Acquisition: Obtained from Baltimore in Alejandro De Aza trade, August 30, 2014

Major League Service: None.

2016 SEASON

■ Missed the entire season after undergoing right knee surgery.

2015 SEASON

■ Combined to go 4-6 with a 4.73 ERA (37 ER/70.1 IP) and 54 strikeouts in 37 games with Class AA Birmingham and Class AAA Charlotte.

2014 SEASON

- Combined to go 3-4 with a 4.48 ERA (38 ER/76.1 IP) and 54 strikeouts in 30 games with Class A Frederick and Class AAA Norfolk in the Baltimore organization
- Did not make an appearance after being traded by the Orioles with pitcher Mark Blackmar to the White Sox in exchange for outfielder Alejandro De Aza on 8/30.

PREVIOUS SEASONS

- 2013: Split the season between Class A Delmarva and Frederick, going 2-4 with a 3.48 ERA (34 ER/88.0 IP) and 58 strikeouts in 35 appearances.
- 2012: Led Delmarva in wins (9) and ranked third in IP (113.0), starts (21) and strikeouts (76).
- 2011: Went 5-4 with a 3.24 ERA (18 ER/50.0 IP) and 48 strikeouts in 12 appearances (eight starts) between the Gulf Coast Orioles and Class A Aberdeen.

								CA	REE	R PLAYI	NG REC	ORD								
YEAR	CLUB	W-L	PCT	ERA	G	GS	CG	SHO	sv	IP	Н	R	ER	HR	НВ	BB-I	SO	WP	BK	AVG
2010	DSL Orioles	5-1	.833	1.72	14	13	2	0	0	78.1	56	21	15	1	6	16-0	64	2	0	.196
2011	GCL Orioles	5-3	.625	2.93	11	7	0	0	0	46.0	46	17	15	1	4	8-0	42	2	1	.266
	Aberdeen	0-1	.000	6.75	1	1	0	0	0	4.0	7	5	3	0	0	0-0	6	2	0	.368
2012	Delmarva	9-8	.529	5.02	24	21	0	0	0	113.0	128	76	63	11	8	43-0	76	6	1	.293
2013	Delmarva	1-1	.500	3.24	13	0	0	0	0	33.1	28	14	12	2	2	11-0	29	1	1	.231
	Frederick	1-3	.250	3.62	22	0	0	0	2	54.2	59	23	22	6	5	10-0	29	1	0	.284
2014	Frederick	2-3	.400	4.80	28	0	0	0	0	69.1	76	41	37	7	0	20-0	49	5	1	.276
	Norfolk	1-1	.500	1.29	2	0	0	0	0	7.0	2	1	1	1	0	6-0	5	0	0	.091
2015	Birmingham	3-0	1.000	2.03	14	0	0	0	0	26.2	15	6	6	0	0	4-0	19	0	0	.163
	Charlotte	1-6	.143	6.39	23	4	0	0	0	43.2	53	31	31	5	2	15-1	35	0	1	.298
2016									DID NO	T PLAY DU	JE TO INJI	JRY								
MINOR T	OTALS	28-27	.509	3.88	152	46	2	0	2	476.0	470	235	205	34	27	133-1	354	19	5	.260



BRIAN CLARK - LHP





Given Name: Brian Richard Clark

Bats: Right Throws: Left Weight: 230

Opening Day Age: 23 (April 27, 1993)

Birthplace/Residence: Akron, Ohio/Munroe Falls, Ohio

First Pro Contract: White Sox.

Sox Acquisition: Selected in the ninth round, June 2014 First-Year Player Draft.

Major League Service: None.

Contract Status: Signed through 2017.

2016 SEASON

- Spent the majority of the season with Class AA Birmingham, where he was named the Barons Pitcher of the Year.
- Named to the Southern League midseason All-Star Team after recording a 0.96 ERA (3 ER/28.0 IP) and 25 strikeouts over 17 relief appearances in the first half.
- Threw 7.1 scoreless IP over his first four outings of the season and made seven straight scoreless appearances from 4/23-5/12 (10.0 IP).
- Was promoted to Class AAA Charlotte on 6/8, posting a 5.00 ERA (5 ER/9.0 IP) over six relief appearances, before being assigned back to Birmingham on 7/5.
- Posted a 0.69 ERA (1 ER/13.0 IP) over nine appearances from 7/18-8/18.
- Was on the seven-day disabled list from 8/27-9/3 with a left triceps strain.
- Made eight relief appearances for Glendale in the Arizona Fall League, posting a 2.08 ERA (3 ER/13.0 IP) with 13 strikeouts.

2015 SEASON

- Tied for fifth in the Carolina League with 10 wins at Class A Winston-Salem.
- Went 8-2 with a 2.51 ERA (18 ER/64.2 IP) and 62 strikeouts over 24 relief appearances and 2-2 with a 1.85 ERA (5 ER/24.1 IP) and 23 strikeouts over five starts.
- Threw 5.0 IP or more six times in relief.
- Was 7-0 with a 0.70 ERA (3 ER/38.1 IP) and 33 strikeouts over his last seven outings (one start).
- Earned the win in Game 1 of the CL semifinals vs. Myrtle Beach, allowing one run on three hits over 5.0 IP in relief.

2014 SEASON

- Ranked second on Advanced Rookie Great Falls in strikeouts (52) and tied for third in IP (48.1) ... averaged 9.7 strikeouts and 0.19 home runs (1 HR) per 9.0 IP.
- Began the season in the bullpen, going 2-0 with a 1.38 ERA (2 ER/13.0 IP) before being moved in the rotation.
- Went 1-4 with a 4.08 ERA (16 ER/35.1 IP) over nine starts.
- Was recommended/signed by Phil Gulley.

- Married Mackenzie ... Twitter: @bclark30.
- Attended Kent State University, where he ranks fifth in school history with 14 saves.
- Also ranks fourth in single-season appearances (1.38 in 2013), seventh in saves (10 in 2013) and eighth in appearances (25 in 2013).
- Was First-Team All-MAC in 2013-14. Was a Louisville Slugger Freshman All-American in 2012 when he helped the Golden Flashes reach the College World Series.
- Is a 2011 graduate of Stow-Munroe Falls High School in Stow, Ohio.

								CA	REE	R PLAYIN	IG REC	ORD								
YEAR	CLUB	W-L	PCT	ERA	G	GS	CG	SHO	SV	IP	Н	R	ER	HR	НВ	BB-I	SO	WP	BK	AVG
2014	Great Falls	3-4	.429	3.35	15	9	0	0	0	48.1	47	27	18	1	3	14-0	52	3	0	.251
2015	Winston-Salen	10-4	.714	2.33	29	5	0	0	0	89.0	78	29	23	0	1	38-0	85	7	0	.239
2016	Birmingham	0-4	.000	2.27	31	0	0	0	4	47.2	52	14	12	1	0	9-0	42	0	0	.284
	Charlotte	0-1	.000	5.00	6	0	0	0	0	9.0	9	6	5	0	0	3-0	6	1	0	.265
MINOR 1	OTALS	13-13	.500	2.69	81	14	0	0	4	194.0	186	76	58	2	4	64-0	185	11	0	.254



TYLER DANISH - RHP





Given Name: Tyler Michael Danish

Throws: Right Bats: Right Height: 6-0 Weight: 200

Opening Day Age: 22 (September 12, 1994) Birthplace/Residence: Brandon, Fla./Riverview, Fla.

First Pro Contract: White Sox

Sox Acquisition: Selected in second round, June 2013 First-Year Player Draft.

Major League Service: Five Days Contract Status: Signed through 2017.

2017 SEASON

■ Enters the season rated by Baseball America as possessing the Best Changeup in the White Sox organization.

2016 SEASON

- Split most of the season between Class AA Birmingham and Class AAA Charlotte but also made three appearances with the White Sox.
- His contract purchased from Birmingham on 6/9. Made his MLB debut 6/11 vs. KC, allowing one run over 0.2 IP. Worked 0.2 scoreless IP on 6/12 vs. the Royals.
- Was optioned to Charlotte for the remainder of the season following his third appearance on 6/13 vs. Detroit (1 ER/0.1 IP).
- Opened the season with the Barons and made 12 starts ... limited right-handers to a .213 average (34-160).
- Went 2-2 in April before losing five of his six decisions in May and June (went 1-4 in May).
- Earned his first win on 4/17 at Jacksonville (2 ER/6.0 IP). Threw a three-hit shutout on 4/28 vs. Pensacola. Gave up 1 R, 4 H over 8.0 IP in a W on 5/14 at Tennessee.
- Went 1-3 with a 4.32 ERA (12 ER/25.0 IP) in five starts and 0-0 with a 14.54 mark (7 ER/4.1 IP) in two relief appearances with Charlotte.
- Was winless over his first four starts from 6/21-7/7 before earning his only victory on 7/18 vs. Scranton-Wilkes/Barre.
- Made his final start on 7/29 vs. Columbus before undergoing season-ending surgery on his right knee on 8/18.
- Entered the season rated by Baseball America as the No. 6 Prospect and Possessing the Best Changeup in the White Sox organization.
- Also tabbed by MLB.com as the fifth-best prospect in the Sox system.

- Spent the entire season with Birmingham. Led the Barons w/ two complete games & ranked among the organizational leaders in CG (1st), IP (5th) and wins (T10th).
- Allowed just 0.82 homers per 9.0 IP (13 HR/142.0 IP) ... held opponents to a .182 average (12-66) with RISP/two outs.
- Recorded a 3.32 ERA (29 ER/78.2 IP) at home, compared to a 5.97 mark (42 ER/63.1 IP) on the road.
- Went 4-0 with a 2.75 ERA (10 ER/32.2 IP) and 34 strikeouts over his first six starts of the season from 4/11-5/10.
- Suffered a five-game losing streak over his next eight starts from 5/15-6/27 ... also lost five consecutive decisions from 7/21-8/18 (six starts total).
- Was the losing pitcher in both of his complete games: 5/25 at Biloxi (4 ER/4.0 IP) and 7/21 at Tennessee (3 ER/6.1 IP).
- Won three consecutive starts from 7/5-15, allowing three earned runs or less in each outing ... allowed just two runs in a season-high tying 7.0 IP on 7/10 at Jackson.
- Entered the season ranked by Baseball America as the No. 7 Prospect in the White Sox organization.

2014 SEASON

- Combined to go 8-3 w/ a 2.08 ERA (30 ER/129.2 IP), .237 (115-485) OPP BA & 103 K's over 25 starts between Class A Kannapolis and Class A Winston-Salem. ■ Ranked among the organizational leaders in ERA (1st), wins (T4th), strikeouts (6th) and IP (9th).
- Was named South Atlantic League Pitcher of the Week (4/28-5/4) and Carolina League Pitcher of the Week (8/4-10).
- Began the season with Kannapolis ... did not allow an earned run in four of the his seven starts.
- Tossed 22.0 consecutive scoreless IP over his last four starts with the Intimidators from 4/23-5/11 (opponents hit .177).
- Was promoted to Winston-Salem on 5/15 ... went 1-1 with a 5.68 ERA (16 ER/25.1 IP) in his first six starts with the Dash.
- Was sidelined with shoulder inflammation from 6/23-7/2.
- Went 4-2 with a 1.49 ERA (11 ER/66.1 IP) over the remainder of the season (12 starts).
- Was 3-0 with a 0.93 ERA (3 ER/29.0 IP) and 29 strikeouts over five starts from 7/23-8/15, including a streak of 25.0 consecutive scoreless IP in one stretch.
- Did not allow a hit in 6.0 scoreless IP on 8/9 at Lynchburg.
- Donated \$1 to cancer research for each new follower to his Instagram account (@tdanish7) in honor of his father, Michael, who succumb to the disease in 2011.

- Single ... Twitter: @danish_Tyler7.
- Graduated in 2013 from Durant High School in Plant City, Fla.
- Was named 2013 Louisville Slugger National High School Player of the Year after going 15-1 with a 0.00 ERA (94.0 IP) and 156 strikeouts in 17 games (15 starts).
- Was honored as Florida's "Mr. Baseball" and the Class 8A Player of the Year as a senior.

								CA	REEF	RPLAYIN	IG REC	ORD								
YEAR	CLUB	W-L	PCT	ERA	G	GS	CG	SHO	SV	IP	Н	R	ER	HR	НВ	BB-I	SO	WP	BK	AVG
2013	Bristol	1-0	1.000	1.38	13	1	0	0	0	26.0	15	6	4	1	0	5-0	22	0	0	.165
	Kannapolis	0-0	.000	0.00	2	0	0	0	0	4.0	2	0	0	0	0	0-0	6	0	0	.143
2014	Kannapolis	3-0	1.000	0.71	7	7	0	0	0	38.0	28	8	3	0	0	10-0	25	1	0	.206
	Winston-Salem	5-3	.635	2.65	18	18	0	0	0	91.2	87	35	27	7	4	23-0	78	2	1	.248
2015	Birmingham	8-12	.400	4.50	26	26	2	0	0	142.0	175	82	71	13	5	60-0	90	3	0	.311
2016	Birmingham	3-7	.300	4.42	12	12	0	0	0	75.1	71	38	37	3	0	16-0	47	2	0	.246
	Charlotte	1-3	.250	5.83	7	5	0	0	0	29.1	39	21	19	0	1	10-0	21	2	0	.320
	WHITE SOX	0-0	.000	10.80	3	0	0	0	0	1.2	6	2	2	0	0	3-1	0	0	0	.667
MINOR TO	TALS	21-25	.457	3.57	85	69	3	1	0	406.1	417	191	161	24	10	124-0	289	10	1	.267
MLB TOTA	ALS	0-0	.000	10.80	3	0	0	0	0	1.2	6	2	2	0	0	3-1	0	0	0	.667

NICKY DELMONICO - INF





Given Name: Nicholas John Delmonico

Bats: Left Throws: Right Height: 6-3 Weight: 230

Opening Day Age: 24 (July 12, 1992)

Birthplace/Residence: Knoxville, Tenn./Surprise, Ariz.

First Pro Contract: Baltimore Orioles, selected in the sixth round, June 2011 First-Year Player Draft.

Sox Acquisition: Signed as a free agent, February 11, 2015.

Major League Service: None

Contract Status: Signed through 2017.

2016 SEASON

- Split the season between Class AA Birmingham and Class AAA Charlotte. Combined to hit .279 (112-402) w/ 30 doubles, 17 home runs and 61 RBI over 110 games.
- Set career highs in every offensive category ... appeared in 46 games at first base, 42 at third and 17 in right field.
- Began the season on the Barons disabled list with a left quadriceps strain ... went 4-6 with two doubles and two RBI on 4/17 at Jacksonville.
- Reached base safely in 25 straight games from 4/23-5/19, batting .358 (32-95) with nine doubles, seven homers, 21 RBI and 10 walks.
- Was 3-6 with a triple and a HR on 4/24 at Chattanooga. Homered twice 4/25 at the Lookouts. Recorded his second multi-homer game on 5/23 vs. Montgomery.
- Was promoted to Charlotte on 5/24 ... led the Barons with a .338 average, 14 doubles, 10 home runs and 31 RBI at the time of his promotion.
- Was on the Knights DL from 6/30-7/25 with a right rotator cuff strain. Combined to hit .294 (35-119) in August/September.
- Homered and posted a career-high five RBI on 8/28 at Norfolk.

2015 SEASON

- Combined to hit .251 (61-243) with 25 doubles between Class A Kannapolis and Birmingham ... hit 24 of his 25 doubles over 62 games with Birmingham.
- Went 4-5 with a double, triple and four RBI for Kannapolis on 6/18 vs. Hagerstown.
- Played in 18 games with Glendale in the Arizona Fall League ... Sox acquisition was recommended by Chris Lein.

2014 SEASON e organization.

- Was limited to 37 games with Class A Brevard County in the Milwaukee organization.
- Was placed on Minor League Baseball's restricted list on 7/28 and missed the remainder of the season ... his final game came on 7/7 vs. Clearwater.

PREVIOUS SEASONS

- 2013: Combined to hit .231 (69-298) with 16 doubles, 13 home runs and 39 RBI in 82 games between Class A Frederick and Brevard County.
- 2013: Was traded by Baltimore to Milwaukee in exchange for pitcher Francisco Rodriguez on 7/23 ... led Frederick with 12 homers at the time of the trade.
- 2013: Entered the season rated by Baseball America as the No. 4 Prospect in the Baltimore organization.
- 2012: Tied for the Class A Delmarva lead in home runs (11) and ranked second in RBI (54) ... was named to the South Atlantic midseason All-Star Team.
- 2011: Was selected by Baltimore in the sixth round of the First-Year Player Draft.

- Single ... Twitter: @Nicky_Delmonico ... graduated in 2011 from Farragut High School in Knoxville, Tenn.
- Played on four state championship teams and hit a walkoff home run in the championship game as a junior in 2010.
- Played three years for Team USA (2008-10) and won two gold medals (2008-09).
- Became the first player in USA baseball history to earn a "C" for captain on his jersey ... committed to the University of Georgia prior to signing with Baltimore.
- His brother, Tony, was a catcher in the Dodgers organization from 2008-12 ... brother, Joey, was a catcher at Georgia ... father, Rod, served as head baseball coach at the University of Tennessee for 18 seasons (1990-2007) and was the manager of the Netherlands in the 2009 World Baseball Classic.

						С	AREE	R PL	AYIN	G RE	CORI	כ										
YEAR	CLUB	AVG	G	AB	R	Н	ТВ	2B	3B	HR	RBI	SH	SF	НВ	ВВ	so	SB	CS	OBP	SLG	Е	
2012	Delmarva	.249	95	338	49	84	139	22	0	11	54	0	1	7	47	73	8	1	.351	.411	22	
2013	Frederick	.243	61	226	33	55	106	12	0	13	30	0	0	1	36	59	5	1	.350	.469	15	
	Brevard County .194 21 72 8 14 20 4 1 0 9 0 0 3 12 21 2 1 .333 .278 4																					
2014	,																					
2015	Kannapolis	.400	5	20	4	8	14	1	1	1	8	0	1	0	1	4	0	0	.409	.700	0	
	Birmingham	.238	62	223	26	53	86	24	0	3	26	1	3	1	25	52	2	1	.313	.386	14	
2016	Birmingham	.338	38	142	25	48	101	14	2	10	31	3	0	1	13	33	1	0	.397	.676	3	
	Charlotte	.246	72	260	32	64	96	16	0	7	30	1	4	1	29	74	2	0	.320	.388	4	
MINOR	TOTALS	.255	391	1422	188	363	619	101	4	49	203	5	10	15	170	350	22	6	.339	.435	64	



JAKE DUNNING - RHP





Given Name: Jake Austin Dunning

Bats: Right Throws: Right Weight: 190

Opening Day Age: 28 (August 12, 1988)

Birthplace/Residence: Fort Stewart, GA/Fleming Island Fla.

First Pro Contract: San Francisco Giants

Sox Acquisition: Signed as a free agent March 2, 2017.

Major League Service: 73 Days.

2016 SEASON

- Made 49 relief appearances for the Sacramento River Cats (AAA) as a part of the San Francisco Giants organization.
- Recorded a 3-4 record with a 4.85 ERA in 59.1 Innings Pitched. Struck out 43 batters and allowed 29 walks.
- Elected free agency November

2015 **SEASON**

- Split time between the Arizona Rookie League Giants (Rk), San Jose Giants (A), and Sacramento River Cats (AAA).
- Was placed on the Disabled List twice: From May 5 to June 2, and June 8 to August 9 (groin injury). Completed rehab assignment with AZL Giants and San Jose.
- Complied a 4-2 record with a 6.85 ERA in 13 games (seven starts) with Sacramento. Allowed 67 hits in 46 innings pitched.

2014 SEASON

- Spent a majority of the season with Triple-A Fresno. Compiled an 0-3 record with a 4.57 ERA (four games started).
- Made one appearance with the San Fransisco Giants; threw 0.2 scoreless innings May 5. Was optioned to Fresno May 6.

PREVIOUS SEASONS

- 2013: Made two appearances on SF's roster and posted a 0-2 record with a 2.84 ERA (8 ER, 25.1IP) over 29 outings in his first taste of the big leagues.
- 2013: Made his ML debut on June 16 at Atlanta ... tossed one scoreless inning, allowing one hit. Left-handed batters were just 6-for-35 (.171) with 1 XBH off him.
- 2012: Pitched at the AA level for the first time in his career, appearing in a career-best 44 games with the Richmond Flying Squirrels.
- 2012: Went 5-2 with a 4.10 ERA (31 ER, 68.0 IP) in 44 relief appearances, tops on the team
- 2011: Went 6-3 with 10 saves and 4.74 ERA (40 ER, 76.0 IP) in 34 relief appearances and 7 starts for San Jose.
- 2010: Appeared in only 18 games with short-season Salem-Keizer, going 1-0 w/ a 2.95 ERA (12 ER, 36.2 IP). Posted 5.75 K/BB ratio (46 SO/8 BB)
- 2009: Made only one appearance in his professional debut, allowing one earned run on two hits, one walk and two strikeouts for Arizona League Giants.

- Graduated from Clay (FL) High School. Was named first-team All-Conference and first-team All-County in each of his final two high school seasons.
- Attended Florida Community College of Jacksonville and Indiana University. Played shortstop and pitcher for FCCJ.
- Transferred to Indiana for his junior season and batted .308 with five HRs and 45 RBI in 57 games with the Hoosiers in 2009.
- Helped Indiana capture its second Big Ten Tournament championship and was named to the All-Tournament team as a shortstop.

								CA	REEF	R PLAYIN	IG REC	ORD								
YEAR	CLUB	W-L	PCT	ERA	G	GS	CG	SHO	SV	IP	Н	R	ER	HR	НВ	BB-I	SO	WP	BK	AVG
2009	AZL Giants	0-0	.500	9.00	1	0	0	0	0	1.0	2	1	1	0	0	1-0	2	0	0	.400
2010	Salem-Keizer	1-0	1.000	2.95	18	0	0	0	2	36.2	30	15	12	2	2	8-0	46	4	0	.221
2011	San Jose	6-3	.667	4.74	41	7	0	0	10	76.0	86	42	40	7	6	24-0	71	5	0	.294
2012	Richmond	5-2	.714	4.10	44	0	0	0	0	68.0	74	36	31	2	4	22-2	53	6	0	.285
2013	Fresno	2-2	.500	1.49	34	0	0	0	1	48.1	47	14	8	3	5	14-1	44	4	0	.263
	SAN FRANCISCO	0-2	.000	2.84	29	0	0	0	0	25.1	20	8	8	2	3	11-1	16	1	0	.225
2014	Fresno	0-3	.000	4.57	38	4	0	0	1	65.0	65	35	33	5	3	26-2	51	7	0	.264
	SAN FRANCISCO	0-0	.000	0.00	1	0	0	0	0	0.2	0	0	0	0	0	1-0	0	2	0	
2015	San Jose	0-0	.000	2.25	2	2	0	0	0	12.0	11	6	3	1	0	0-0	12	0	0	.229
	Sacramento	4-2	.667	6.85	13	7	0	0	0	46.0	67	42	35	9	4	21-0	35	4	0	.337
	AZL Giants	1-0	1.000	2.70	4	2	0	0	0	10.0	10	4	3	0	0	1-0	14	1	0	.270
2016	Sacramento	3-4	.429	4.85	49	0	0	0	2	59.1	61	37	32	4	5	29-0	43	4	0	.266
MINOR TO	OTALS	22-16	.579	4.22	244	22	0	0	16	422.1	453	232	198	33	29	146-5	371	35	0	.278
MLB TOT	ALS	0-2	.000	2.77	30	0	0	0	0	26.0	20	8	8	2	3	12-1	16	3	0	.225



ADAM ENGEL - OF





Given Name: Adam Trevor Engel

Bats: Right Throws: Right Height: 6-2 Weight: 210

Opening Day Age: 25 (December 9, 1991)

Birthplace/Residence: Cincinnati, Ohio/Loveland, Ohio

First Pro Contract: White Sox

Sox Acquisition: Selected in 19th round, June 2013 First-Year Player Draft.

Major League Service: None

Contract Status: Signed through 2017.

2017 SEASON

- Enters the season ranked by MLB.com as the No. 12 Prospect in the White Sox system. Tabbed by Baseball America as the Best Defensive OF in the Sox system.
- Attended a player symposium in Washington D.C. in January hosted by Major League Baseball and the MLBPA.

2016 SEASON

- Combined to hit .259/.344/.406 with 30 doubles, 12 triples, seven home runs, 46 RBI, 90 runs scored, 45 stolen bases and 56 walks over 129 games between Class A Winston-Salem, Class AA Birmingham and Class AAA Charlotte.
- His 45 steals tied for fifth-most in the minor leagues, and his 12 triples tied for sixth.
- Among Sox organization leaders in: 3B (1st), runs scored (1st), SB (1st), extra-base hits (T1st, 49), TB (3rd), BB (3rd), 2B (T4th), and hits (T5th).
- Opened the season with Birmingham; transferred to Winston-Salem on 5/9. Recorded eight multi-hit games w/ the Dash before promotion back to Barons on 5/24.
- Compiled a 12-game hitting streak with the Barons from 7/5-16 (.426, 23-54) ... was transferred to the Knights on 7/18 for the remainder of 2016.
- Entered the season rated by Baseball America as the No. 7 Prospect, Fastest Baserunner and Best Defensive Outfielder in the White Sox organization.

2015 SEASON

- Ranked third in MiLB w/ 65 SB at Winston-Salem. Led the Carolina League in runs (90) & steals. Ranked second in hits (133) & triples (9); third in total bases (195).
- Was named to CL postseason All-Star team. Rated by Baseball America as the No. 14 Prospect, Best Baserunner, & Fastest Baserunner in the CL after the year.
- Successful on 85.5 percent (65-76) of his stolen-base attempts, including 17 in a row from 8/1-9/3. 11 CS were the lowest among players with 60-plus attempts.
- Reached base safely in 19 straight home games from 7/4-8/9, tied for the fifth-longest streak in the CL.
- Was named the Arizona Fall League MVP after hitting .403 (27-67) w/ nine doubles, two triples, one HR, nine RBIs, 10 steals & 16 runs scored in 19 G w/ Glendale.

2014 SEASON

- Hit .264 (113-428) w/ 17 doubles, 10 triples, seven homers, 38 RBI, 71 runs, & 39 steals in 103 games for AZL White Sox, Class A Kannapolis & Winston-Salem.
- Ranked among the org. leaders in stolen bases (1st), triples (T1st) and runs scored (5th) ... led Kannapolis with 28 steals and tied for the lead with seven triples.
- Played in 46 games with Melbourne of the Australian Baseball League, hitting .250 (48-192).

2013 SEASON

- Spent his first professional season with Advanced Rookie Great Falls ... led the Pioneer League in stolen bases (31).
- Ranked third in the organization in stolen bases, sixth in average (.301) and 10th in on-base percentage (.379).
- Was cited by Baseball America as the Best Late-Round Pick, Best Defensive Player and Fastest Runner (with Jacob May) in the White Sox draft class.
- Was recommended/signed by White Sox scout Phil Gulley.

- Married Jaime ... Twitter: @ManOfSteal_10.
- Attended the University of Louisville ... was named Third Team All-Big East in 2013 and Second Team in 2012.
- Is a 2010 graduate of Loveland (Ohio) High School ... played baseball, basketball and football.

						С	AREE	R PL	AYIN	G RE	CORI)										
YEAR	CLUB	AVG	G	AB	R	Н	ТВ	2B	3B	HR	RBI	SH	SF	НВ	ВВ	so	SB	cs	OBP	SLG	Е	
2013	Great Falls	.301	56	239	44	72	99	12	3	3	30	2	2	10	21	34	*31	8	.379	.414	2	
2014	AZL White Sox	.364	8	33	6	12	24	3	3	1	3	0	0	2	3	6	2	0	.447	.727	0	
	Kannapolis	.261	74	307	54	80	126	14	7	6	30	0	0	5	29	86	28	11	.334	.410	3	
	Winston-Salem	.239	21	88	11	21	21	0	0	0	5	2	2	2	6	21	9	1	.296	.239	1	
2015	Winston-Salem	.251	136	529	*90	133	195	23	9	7	43	8	3	6	62	132	65	11	.335	.369	4	
2016	Winston-Salem	.327	14	55	15	18	26	6	1	0	5	1	0	1	7	11	6	0	.413	.473	0	
	Birmingham	.255	74	306	56	78	126	18	9	4	25	5	0	7	39	70	31	9	.352	.412	2	
	Charlotte	.242	41	149	19	36	55	6	2	3	16	0	0	2	10	50	8	5	.298	.369	1	
MINOR	TOTALS	.264	424	1706	295	450	672	82	34	24	157	18	7	35	177	410	179	45	.344	.394	13	



CARSON FULMER - RHP





Given Name: Carson Springer Fulmer

Bats: Right Throws: Right Height: 6-0 Weight: 195

Opening Day Age: 23 (December 13, 1993)
Birthplace/Residence: Lakeland, Fla.
First Pro Contract: White Sox.

Sox Acquisition: Selected in the first round (eighth overall), June 2015 First-Year Player Draft.

Major League Service: 33 days.

Contract Status: Signed through 2017.

2017 SEASON

■ Enters the season ranked by Baseball America as the No. 7 Prospect & by MLB.com as the No. 5 Prospect in the Sox system. MLB.com's No. 58 Prospect overall.

2016 SEASON

- Spent most of the season in the minor leagues but made eight relief appearances in his first season with the White Sox.
- His contract was purchased from Birmingham on 7/15. Made his major-league debut on 7/17 at the Angels, working 2.0 scoreless IP with two strikeouts.
- Recorded his first career strikeout (Albert Pujols) to open his first inning.
- Threw 2.1 scoreless IP on 8/7 vs. Baltimore.
- Was optioned to Charlotte on 8/16.
- Went 6-10 with a 4.63 ERA (53 ER/103.0 IP), 104 strikeouts and a 1.48 WHIP in 21 starts between Birmingham and Charlotte.
- Opened the season in the Barons rotation and made 17 starts (seven Quality Starts). Limited left-handers to a .212 average (31-146).
- Earned his first win on 4/23 at Chattanooga (6.0 scoreless IP). Struck out 10 batters on 6/9 vs. Mobile and 7/6 at Chattanooga.
- Was 2-1 with a 0.95 ERA (2 ER/19.0 IP) and 22 strikeouts over his final three starts with Birmingham (two scoreless outings).
- Went 2-0 with a 0.60 ERA (1 ER/15.0 IP) and 14 strikeouts over his final three outings with the Knights.
- Worked 5.0 perfect IP with five strikeouts on 8/28 at Norfolk. Allowed seven hits in 6.0 scoreless IP on 9/3 vs. Norfolk.
- Entered the season ranked by Baseball America as the No. 2 Prospect and Possessing the Best Curveball in the Sox system.
- Also was tabbed by MLB.com as the No. 2 Prospect in the Sox system, the No. 42 in baseball and ninth-best RHP prospect.

2015 SEASON

- Went 0-0 w/ a 2.05 ERA (5 ER/23.0 IP) & 26 strikeouts in nine GS between the AZL White Sox (one) and Class A Winston-Salem (eight) in his first pro season.
- Limited right-handers to a .180 (9-50) average with Winston-Salem. Opponents went just 1-18 (.056) with eight strikeouts w/ RISP & 1-10 (.100) w/ RISP/two outs.
- Made his professional debut on 7/18 vs. the AZL Angels, allowing one hit with one strikeout over 1.0 scoreless IP.
- Worked 2.0 scoreless IP in his Dash debut on 7/23 vs. Carolina ... gave up three runs over 2.0 IP on 7/29 vs. Wilmington.
- Posted a 1.00 ERA (2 ER/18.0 IP) over his final six starts, allowing 11 hits w/ 19 K's. Four of the outings were scoreless; allowed one run in the other two.
- Threw 3.0 scoreless IP 8/9 vs. Salem and 8/15 at Salem. Tossed 3.0 scoreless IP w/ four K's in both his final two starts 8/28 vs. Frederick and 9/3 at Wilmington.
- Entered the draft rated by Baseball America as the No. 2 RHP prospect and the No. 6 prospect overall.
- Also was ranked by MLB.com as the No. 3 overall prospect and top pitching prospect.
- Was recommended/signed by Phil Gulley (White Sox).

COMMUNITY INVOLVEMENT

- Hosted a baseball camp in Lakeland, Fla. in January 2017.
- After signing with the Sox on 7/3/15, donated \$10,000 to Chicago White Sox Charities to support five players from the club's Amateur City Elite program.
- Ronell Coleman, his teammate at Vanderbilt, played in the ACE program.

- Engaged to Sabina ... Twitter: @Carson_Fulmer.
- Attended Vanderbilt University, where he went 23-3 with a 1.99 ERA (57 ER/258.0 IP), four complete games and 298 strikeouts over three seasons (2013-15).
- Was named Southeastern Conference Pitcher of the Year and one of four finalists for the USA Baseball Golden Spikes Award as a junior in 2015 after going 13-2 with a 1.82 ERA (23 ER/114.0 IP), two shutouts, three complete games, 152 strikeouts and a .186 opponents average over 17 starts.
- Led Division I pitchers in wins and ranked among the leaders in SO (2nd), GS (3rd), SO/9.0 IP (3rd, 12.00) and ERA (25th).
- Became just the 4th SEC pitcher and first since Tennessee's Luke Hochevar in 2005 to win the pitching triple crown, leading the league in wins, ERA and strikeouts.
- Helped lead the Commodores to their third College World Series berth in 2015, where they were runner-up to Virginia.
- Won Game 1 of the CWS final, holding Virginia to one run on two hits with eight strikeouts over 7.2 IP.
- Led Vanderbilt to the 2014 CWS title. Started the deciding Game 3 of the finals against Virginia on three days rest, allowing 2 R (1 ER) on 5 H over 5.1 IP of a ND.
- Also won the following honors at Vanderbilt: First Team All-American by *Baseball America* and Louisville Slugger (2014), All-SEC Second-Team and All-Defensive Team (2014), All-American by Collegiate Baseball and All-SEC Freshman (2013) and SEC Academic Honor Roll selection (2013-14).
- 2012 graduate of All Saints Academy in Lakeland, Fla. From the same hometown as Chris Sale. Drafted by Boston in the 15th rd. of the 2012 draft but did not sign.

							CA	REEI	R PLAYIN	IG REC	ORD								
CLUB	W-L	PCT	ERA	G	GS	CG	SHO	SV	IP	Н	R	ER	HR	HB	BB-I	SO	WP	BK	AVG
AZL White Sox	0-0	.000	0.00	1	1	0	0	0	1.0	1	0	0	0	0	0-0	1	0	0	.333
Winston-Salem	0-0	.000	2.05	8	8	0	0	0	22.0	16	5	5	2	2	9-0	25	3	0	.205
Birmingham	4-9	.308	4.76	17	17	0	0	0	87.0	82	51	46	7	3	51-0	90	7	1	.248
WHITE SOX	0-2	.000	8.49	8	0	0	0	0	11.2	12	11	11	2	2	7-0	10	2	0	.273
Charlotte	2-1	.667	3.94	4	4	0	0	0	16.0	14	7	7	1	0	5-0	14	0	0	.233
LS TALS	0-2 6-10	.000 375	8.49 4.14	8 30	0 30	0	0	0	11.2 126.0	12 113	11 63	11 58	2 10	2	7-0 65-0	10 130	2 10	0	.273 .239
	AZL White Sox Winston-Salem Birmingham WHITE SOX Charlotte	AZL White Sox 0-0 Winston-Salem 0-0 Birmingham 4-9 WHITE SOX 0-2 Charlotte 2-1 LS 0-2	AZL White Sox 0-0 .000 Winston-Salem 0-0 .000 Birmingham 4-9 .308 WHITE SOX 0-2 .000 Charlotte 2-1 .667 LS 0-2 .000	AZL White Sox 0-0 .000 0.00 Winston-Salem 0-0 .000 2.05 Birmingham 4-9 .308 4.76 WHITE SOX 0-2 .000 8.49 Charlotte 2-1 .667 3.94 LS 0-2 .000 8.49	AZL White Sox 0-0 .000 0.00 1 Winston-Salem 0-0 .000 2.05 8 Birmingham 4-9 .308 4.76 17 WHITE SOX 0-2 .000 8.49 8 Charlotte 2-1 .667 3.94 4 LS 0-2 .000 8.49 8	AZL White Sox 0-0 .000 0.00 1 1 Winston-Salem 0-0 .000 2.05 8 8 Birmingham 4-9 .308 4.76 17 17 WHITE SOX 0-2 .000 8.49 8 0 Charlotte 2-1 .667 3.94 4 4 LS 0-2 .000 8.49 8 0	AZL White Sox 0-0 .000 0.00 1 1 0 Winston-Salem 0-0 .000 2.05 8 8 0 Birmingham 4-9 .308 4.76 17 17 0 WHITE SOX 0-2 .000 8.49 8 0 0 Charlotte 2-1 .667 3.94 4 4 0 LS 0-2 .000 8.49 8 0 0	CLUB W-L PCT ERA G GS CG SHO AZL White Sox Winston-Salem Winston-Salem Birmingham 0-0 .000 2.05 8 8 0 0 VHITE SOX 0-2 .000 8.49 8 0 0 0 Charlotte 2-1 .667 3.94 4 4 0 0 LS 0-2 .000 8.49 8 0 0 0	CLUB W-L PCT ERA G GS CG SHO SV AZL White Sox Winston-Salem Winston-Salem Birmingham 0-0 .000 2.05 8 8 0	CLUB W-L PCT ERA G GS CG SHO SV IP AZL White Sox Winston-Salem Uminston-Salem Birmingham 0-0 .000 2.05 8 8 0 0 0 22.0 Birmingham 4-9 .308 4.76 17 17 0 0 0 87.0 WHITE SOX 0-2 .000 8.49 8 0 0 0 0 11.2 Charlotte 2-1 .667 3.94 4 4 0 0 0 16.0 LS 0-2 .000 8.49 8 0 0 0 11.2	CLUB W-L PCT ERA G GS CG SHO SV IP H AZL White Sox United Sox Winston-Salem United Simingham 0-0 .000 0.00 1 1 0 0 0 1.0 1 Birmingham United Sox United Simingham 4-9 .308 4.76 17 17 0 0 0 87.0 82 WHITE SOX United Sox	CLUB W-L PCT ERA G GS CG SHO SV IP H R AZL White Sox Winston-Salem O-0 0-0 0.00 1 1 0 0 1.0 1 0 Winston-Salem O-0 0.00 2.05 8 8 0 0 0 22.0 16 5 Birmingham A-9 3.08 4.76 17 17 0 0 0 87.0 82 51 WHITE SOX 0-2 .000 8.49 8 0 0 0 11.2 12 11 Charlotte 2-1 .667 3.94 4 4 0 0 0 16.0 14 7 LS 0-2 .000 8.49 8 0 0 0 0 11.2 12 11	CLUB W-L PCT ERA G GS CG SHO SV IP H R ER AZL White Sox U-0 0-0 0.000 1 1 0 0 1.0 1 0 0 Winston-Salem U-0 0-0 2.05 8 8 0 0 0 22.0 16 5 5 Birmingham U-9 3.08 4.76 17 17 0 0 0 87.0 82 51 46 WHITE SOX 0-2 .000 8.49 8 0 0 0 11.2 12 11 11 Charlotte 2-1 .667 3.94 4 4 0 0 0 16.0 14 7 7 LS 0-2 .000 8.49 8 0 0 0 16.0 14 7 7	CLUB W-L PCT ERA G GS CG SHO SV IP H R ER HR AZL White Sox 0-0 .000 0.00 1 1 0 0 1.0 1 0 0 0 Winston-Salem 0-0 .000 2.05 8 8 0 0 22.0 16 5 5 2 Birmingham 4-9 .308 4.76 17 17 0 0 0 87.0 82 51 46 7 WHITE SOX 0-2 .000 8.49 8 0 0 0 11.2 12 11 11 2 Charlotte 2-1 .667 3.94 4 4 0 0 0 16.0 14 7 7 1 LS 0-2 .000 8.49 8 0 0 0 11.2 12 11 11 <	CLUB W-L PCT ERA G GS CG SHO SV IP H R ER HR HB AZL White Sox U-0 0-0 0.000 0.000 1 1 0 0 1.0 1 0 22.0 16 5 5 5 2 2 2 Birmingham 4-9 .308 4.76 17 17 0 0 0 87.0 82 51 46 7 3 WHITE SOX 0-2 .000 8.49 8 0 0 0 11.2 12 11 11 2 2 Charlotte 2-1 .667 3.94 4 4 0 0 0 16.0 14 7 7 1 0	CLUB W-L PCT ERA G GS CG SHO SV IP H R ER HR HB BB-I AZL White Sox U-0 0-0 0.000 0.000 1 1 0 0 1 0 11 2 1 1 1 0 0 0 0 0 1 0 <td< td=""><td>AZL White Sox 0-0 .000 0.00 1 1 1 0 0 0 1.0 1 0 0 0 0 0</td><td>CLUB W-L PCT ERA G GS CG SHO SV IP H R ER HR HB BB-I SO WP AZL White Sox 0-0 0-0 0.000 0.000 1 1 0 0 0 0 0 0 0-0 1 0 Winston-Salem 0-0 0.00 2.05 8 8 0 0 0 22.0 16 5 5 2 2 9-0 25 3 Birmingham 4-9 .308 4.76 17 17 0 0 0 82 51 46 7 3 51-0 90 7 WHITE SOX 0-2 .000 8.49 8 0 0 0 11.2 12 11 11 2 2 7-0 10 2 Charlotte 2-1 .667 3.94 4 4 0 0 0 16.0 14</td><td>CLUB W-L PCT ERA G GS CG SHO SV IP H R ER HR HB BB-I SO WP BK AZL White Sox 0-0 0.00 0 0.00 0 1 1 0 0 0 0 0 0 0 0 0 0 0 1 0 0 0 0 0 0</td></td<>	AZL White Sox 0-0 .000 0.00 1 1 1 0 0 0 1.0 1 0 0 0 0 0	CLUB W-L PCT ERA G GS CG SHO SV IP H R ER HR HB BB-I SO WP AZL White Sox 0-0 0-0 0.000 0.000 1 1 0 0 0 0 0 0 0-0 1 0 Winston-Salem 0-0 0.00 2.05 8 8 0 0 0 22.0 16 5 5 2 2 9-0 25 3 Birmingham 4-9 .308 4.76 17 17 0 0 0 82 51 46 7 3 51-0 90 7 WHITE SOX 0-2 .000 8.49 8 0 0 0 11.2 12 11 11 2 2 7-0 10 2 Charlotte 2-1 .667 3.94 4 4 0 0 0 16.0 14	CLUB W-L PCT ERA G GS CG SHO SV IP H R ER HR HB BB-I SO WP BK AZL White Sox 0-0 0.00 0 0.00 0 1 1 0 0 0 0 0 0 0 0 0 0 0 1 0 0 0 0 0 0

WILLY GARCIA - OF





Given Name: Willy Camilo García Archivol

Bats: Right Throws: Right Height: 6-2 Weight: 215

Opening Day Age: 24 (September 4, 1992)

Birthplace/Residence: Santo Domingo, Dominican Republic

First Pro Contract: Pittsburgh Pirates, signed as a free agent, April 26, 2010. **Sox Acquisition:** Claimed off waivers from Pittsburgh, January 6, 2017.

Major League Service: None.

Contract Status: Signed through 2017.

2016 SEASON

- Spent the entire season with Class AAA Indianapolis and was named the Indians' Defensive Player of the Year.
- Led International League outfielders with a career-high 128 games played and 17 assists.
- Compiled a .970 fielding percentage ... made all 128 defensive appearances (124 starts) in right field.
- Hit .316 with nine doubles and 12 RBI over 27 June games. Compiled a 12-game hitting streak from 6/3-15, going 21-48 (.438) with seven doubles and eight RBI.
- Homered just once in his first 81 games (4/16 at Durham) before homering in back-to-back games from 7/8-9.
- Entered the season rated by Baseball America as Possessing the Best Outfield Arm in the Pittsburgh system.
- Appeared in 23 games for Estrellas de Oriente in the Dominican Winter League.

2015 SEASON

- Split the season between Class AA Altoona and Indianapolis, hitting .275 (132-480) with 18 doubles, six triples, 15 home runs and 67 RBI in 124 games.
- Ranked second among Pittsburgh minor leaguers in homers.
- Registered a total of 18 assists between the two teams: nine in left, seven in right and two in center.
- Began the season with Altoona, making 38 appearances in left field, 11 in center and six in right.
- Compiled a team-best, 19-game hitting streak after he was promoted to Indianapolis on 6/15. Hit .377 (30-81) w/ five homers, 16 RBI, 12 runs, and three walks.
- Hit 10 home runs in the second half, tied for third-most in the IL. Psted a .281 (32-114) average w/ six doubles, eight home runs, 24 RBI & 21 runs scored in August.
- Played with Aguilas in the DWL.
- Entered the season rated by Baseball America as Possessing the Best Outfield Arm in the Pittsburgh system.

2014 SEASON

- Spent the entire season with Altoona ... was named to the Eastern League midseason All-Star Team.
- Participated in "Ghostman Games & Hitting Challenge" on 7/15 and helped lead the West Division to a victory after scoring 13 runs (22-21 West).
- Made 103 appearances (100 starts) in right field, 19 (18) in left and two (one) in center.
- Established a club record with 19 outfield assists (previous mark of 18 was set by Starling Marte in 2011). Recorded 15 assists from right field & four from left field.
- Hit a game-ending home run on 4/8 vs. Akron ... fell a homer shy of the cycle on 4/24 vs. Harrisburg.
- Tied a career high with five RBI on 6/3 vs. Binghamton.
- Was the starting left fielder in the EL All-Star Game.
- Recorded a 13-game hitting streak from 7/21 to 8/2, going 24-52 (.462).
- Played for Aguilas of the DWL, hitting .269 (35-130) with 13 doubles, four home runs and 18 RBI in 38 games.
- Entered the season ranked by Baseball America as the No. 14 Prospect and Possessing the Best Outfield Arm in the system

PREVIOUS SEASONS

- 2013: Spent the entire season with Class A Bradenton, where he made 113 starts in right field and two in center.
- 2013: His 20 outfield assists (19 RF/1 CF) led the Florida State League ... ranked fifth among Pittsburgh minor leaguers in homers (16).
- 2013: Entered the season ranked by Baseball America as the Pirates' No. 18 Prospect and possessing the Best Outfield Arm.
- 2012: Spent the entire season with Class A West Virginia, making 58 appearances (57 starts) in left field and 56 (55) in right.
- 2012: Led all Pirates farmhands in home runs (18) and ranked fourth in RBI (77).
- 2011: Hit a combined .266 (49-184) with nine doubles, four triples, five home runs, 35 RBI and 27 runs scored between the GCL Pirates and Rookie State College.
- 2010: Began his professional career with the DSL Pirates, making 24 starts in left field, 21 in right & two in center. Recorded 11 assists (seven in left, four in right).

- Has three children: Willy Jr., Mila and Gabriel.
- Attended Cenapec High School in Santo Domingo, D.R.

						C	AREE	R PL	AYIN	G RE	CORI)									
YEAR	CLUB	AVG	G	AB	R	Н	ТВ	2B	3B	HR	RBI	SH	SF	НВ	ВВ	so	SB	cs	OBP	SLG	Е
2010	DSL Pirates	.250	51	168	27	42	56	11	0	1	22	3	4	9	14	29	8	5	.333	.333	5
2011	GCL Pirates	.266	47	177	26	47	79	9	4	5	35	3	4	6	11	49	7	5	.323	.446	5
	State College	.286	3	7	1	2	2	0	0	0	0	0	0	0	0	0	0	0	.286	.286	0
2012	West Virginia	.240	122	459	57	110	185	17	2	18	77	1	5	0	32	131	10	8	.286	.403	6
2013	Bradenton	.256	118	449	51	115	196	21	6	16	60	3	3	2	23	154	13	6	.294	.437	8
2014	Altoona	.271	126	439	59	119	210	27	5	18	63	4	4	3	24	145	8	4	.311	.478	13
2015	Altoona	.314	53	204	26	64	90	7	2	5	29	3	3	3	11	47	3	2	.353	.441	4
	Indianapolis	.246	71	276	36	68	117	11	4	10	38	0	0	3	12	76	1	4	.285	.424	1
2016	Indianapolis	.245	129	462	53	113	169	30	4	6	43	1	3	2	31	131	5	9	.293	.366	7
MINOF	RTOTALS	.257	720	2641	336	680	1104	133	27	79	367	18	26	28	158	762	55	43	.304	.418	24

LUCAS GIOLITO - RHP





Given Name: Lucas Frost Giolito

Bats: Right Throws: Right Height: 6-6 Weight: 255

Opening Day Age: 22 (July 14, 1994) Birthplace/Residence: Santa Monica, Calif.

First Pro Contract: Washington Nationals, selected in the first round (16th overall)

of the June 2012 First-Year Player Draft.

Sox Acquisition: Obtained from Washington with RHP Reynaldo Lopez and Dane Dunning

in exchange for OF Adam Eaton, December 7, 2016.

Major League Service: 39 days. Contract Status: Signed through 2017.

2017 SEASON

- Is ranked by MLB.com as the No. 12 Prospect in baseball, No. 3 right-handed pitching prospect and No. 2 Prospect in the White Sox organization.
- Enters the season rated by Baseball America as the No. 25 Prospect in baseball and No. 2 in the Sox organization.
- Also tabbed by the same publication as possessing the Best Curveball in the White Sox system.

2016 SEASON

- Appeared in six games (four starts) over four stints with Washington in his first major-league season.
- Made a combined 21 starts between Class A Hagerstown, Class AA Harrisburg and Class AAA Syracuse.
- His contract was purchased from Harrisburg on 6/28 and made his major-league debut that day as the starter vs. New York-NL.
- Went a combined 6-5 with a 2.97 ERA (38 ER/115.1 IP), 116 strikeouts and a .239 (104-435) opponents average over his three minor-league stops.
- Averaged 9.1 strikeouts per 9.0 IP and led all Nationals minor-leaguers in ERA.
- Struck out a minor-league, career-high 12 over 7.0 IP on 6/10 vs. Akron.
- Entered the season rated as the No. 1 Prospect in the Washington organization and the No. 5 Prospect in baseball by Baseball America.
- Was ranked by MLB.com as the No. 3 Prospect in MLB in their preseason rankings.
- Following the season, was rated by Baseball America as the No. 5 Prospect and Best Pitcher in the Eastern League.

2015 SEASON

- Combined to go 7-7 w/ a 3.15 ERA (41 ER/117.0 IP), 131 strikeouts & a .253 (113-447) opponents average in 21 G (19 GS) between Class A Potomac and Harrisburg.
- Averaged 10.1 strikeouts per 9.0 IP and posted a 3.54 strikeout-to-walk ratio (37 BB).
- Ranked second among Nationals farmhands in strikeouts and fourth in ERA ... was named a MiLB.com organizational All-Star.
- Went 6-7 with a 3.55 ERA (41 ER/104.0 IP) in 19 starts, and 1-0 with 0.00 ERA (0 ER/13.0 IP) over two relief appearances.
- Was named to Team USA in the SiriusXM All-Star Futures Game in Cincinnati ... started the game, allowing two hits with one strikeout over 2.0 scoreless IP.
- Entered the season ranked as the No. 1 Prospect in the Washington system by Baseball America and MLB.com.
- Was also rated by Baseball America as the No. 7 Prospect in baseball and Possessing the Best Fastball and Best Curveball in the Nationals organization.
- Following the season, was rated by Baseball America as the No. 1 Prospect in the EL and Carolina League.

2014 SEASON

- Was named Nationals Minor League Pitcher of the Year after spending the entire season with Hagerstown.
- Held opponents to a .197 (70-356) average ... right-handers batted .175 (32-182) while lefties hit .220 (38-173).
- Limited opponents to a .130 (9-69) average with RISP and a .138 (4-29) mark with RISP/two outs.
- Averaged 10.1 strikeouts per 9.0 IP (110 SO/98.0 IP) and recorded a 3.93 strikeout-to-walk ratio (28 BB).
- Was selected to Team USA for the SiriusXM All-Star Futures Game in Minnesota ... suffered a blown save, allowing two runs on two hits over 0.2 IP in relief.
- Went 8-0 with a 1.82 ERA (10 ER/49.1 IP) over his last nine starts of the season.
- Following the season, was rated the No. 1 Prospect in the SAL and named an All-Star by Baseball America ... was named an organizational All-Star by MiLB.com
- Entered the season rated as the No. 1 Prospect and Possessing the Best Fastball and Best Curveball in the Nationals system by Baseball America.

PREVIOUS SEASONS

- 2013: Went 2-1 w/ a 2.21 ERA (8 ER/36.2 IP), 39 strikeouts & a .217 (28-129) opponents average over 11 starts between the GCL Nationals & Class A Auburn.
- 2013: Entered the season ranked by Baseball America as the No. 2 Prospect and Possessing the Best Fastball and Best Curveball in the Washington organization.
- 2012: Made just one start with the GCL Nationals before undergoing Tommy John surgery on 9/13 ... the surgery was performed by Dr. Lewis Yocum.
- 2012: Was ranked by Baseball America as the No. 9 prospect in the draft ... was signed by Mark Baca (Nationals)

- Single ... Twitter: @LGio27.
- Is a 2012 graduate of Harvard Westlake High School in Los Angeles.
- Went 9-1 with a 1.00 ERA and 78 strikeouts in his senior season, tossing four complete games and three shutouts.
- Parents Rick Giolito and Lindsay Frost are Hollywood actors.

								CA	REEF	R PLAYIN	IG REC	ORD								
YEAR	CLUB	W-L	PCT	ERA	G	GS	CG	SHO	SV	IP	Н	R	ER	HR	HB	BB-I	so	WP	BK	AVG
2012	GCL Nationals	0-0	_	4.50	1	1	0	0	0	2.0	2	1	1	0	0	0-0	1	0	0	.286
2013	GCL Nationals	1-1	.500	2.78	8	8	0	0	0	22.2	19	8	7	0	0	10-0	25	4	0	.232
	Auburn	1-0	1.000	0.64	3	3	0	0	0	14.0	9	1	1	1	2	4-0	14	1	0	.191
2014	Hagerstown	10-2	.833	2.20	20	20	0	0	0	98.0	70	28	24	7	1	28-0	110	1	0	.197
2015	Potomac	3-5	.375	2.71	13	11	0	0	0	69.2	65	24	21	1	3	20-0	86	7	1	.244
	Harrisburg	4-2	.667	3.80	8	8	0	0	0	47.1	48	21	20	2	3	17-0	45	2	0	.265
2016	Harrisburg	5-3	.625	3.17	14	14	0	0	0	71.0	67	37	25	2	4	34-0	72	2	0	.247
	Hagerstown	0-0	_	5.14	1	1	0	0	0	7.0	6	4	4	2	0	0-0	4	0	0	.231
	Syracuse	1-2	.333	2.17	7	7	0	0	0	37.1	31	11	9	3	1	10-0	40	1	0	.225
	Washington	0-1	.000	6.75	6	4	0	0	0	21.1	26	18	16	7	1	12-0	11	1	1	.295
MINOR TO	OTALS	25-15	.625	2.73	75	73	0	0	0	369.0	317	135	112	18	14	123-0	397	18	1	.231
MLB TOTA	ALS	0-1	.000	6.75	6	4	0	0	0	21.1	26	18	16	7	1	12-0	11	1	1	.295



BRAD GOLDBERG - RHP





Given Name: Bradley Andrew Goldberg

Bats: Right Throws: Right Height: 6-4 Weight: 230

Opening Day Age: 27 (February 21, 1990)

Birthplace/Residence: Cleveland, Ohio/Columbus, Ohio

First Pro Contract: White Sox.

Sox Acquisition: Selected in the 10th round, June 2013 First-Year Player Draft.

Major League Service: None.

Contract Status: Signed through 2017.

2016 SEASON

- Combined to go 3-5 with a 2.70 ERA (17 ER/56.2 IP), 10 saves and 51 strikeouts over 47 relief appearances between Class AA Birmingham and Triple-A Charlotte.
- His 10 saves ranked second among Sox farmhands.
- Was named an International League midseason All-Star.
- Opened the season with Birmingnam, appearing in four games before being promoted to Charlotte on 4/23.
- Limited right-handers to a .171 mark (19-111) and opponents overall to a .170 average with RISP (9-53) with the Knights.
- Went 1-3 with a 2.15 ERA (7 ER/29.1 IP), four saves and 29 strikeouts in 24 appearances from 4/23-7/1.
- Posted a 1-1 record with a 0.93 ERA (1 ER/9.2 IP) and 11 strikeouts over eight June appearances.
- Did not allow a run over his last eight appearances from 8/14-9/5, going 2-0 with two saves and 10 strikeouts in 10.0 IP.
- Pitched in two games for Team Israel in the World Baseball Classic qualifier in September, going 0-0 with a 0.00 ERA (2.0 IP), two saves and three strikeouts.

2015 SEASON

- Spent his second straight season with Class A Winston-Salem ... tied for fourth in the Carolina League in saves (11).
- Converted 11-12 (91.7 percent) save opportunities, including his first nine chances from 6/11-8/27.
- Recorded a season-low 1.76 ERA (3 ER/15.1 IP) in eight May games.
- Limited righties to a .236 (29-144) average compared to lefties batting .322 (28-102).
- Went 5-5 in save chances over a span of nine appearances from 7/19-8/14 ... made seven straight scoreless appearances from 7/26-8/14 (10.2 IP).
- Earned the save in Game 1 of the CL semifinals, tossing a 1-2-3 ninth inning.

2014 SEASON

- Spent the entire season with Winston Salem ... went 4-4 with a 5.23 ERA (44 ER/75.2 IP) with 46 walks and 62 strikeouts in 35 games (seven starts).
- Posted a 5.24 ERA (26 ER/44.2 IP) and 34 strikeouts in 28 relief appearances.
- Went 1-0 with a 2.25 ERA (4 ER/16.0 IP) over his final nine games of the season.

2013 SEASON

- Combined to go 3-0 with a 1.54 ERA (6 ER/35.0 IP), 49 strikeouts and a .143 (17-119) opponents average in 14 relief appearances between Advanced Rookie Great Falls, Class A Kannapolis, and Winston-Salem.
- Averaged 12.6 strikeouts per 9.0 IP and owned a 5.4 strikeout-to-walk ratio (9 BB).
- Struck out four or more batters six times, including eight over 3.2 scoreless IP on 7/21 at West Virginia and five over 2.0 scoreless IP on 6/21 at Billings.
- Was named by Baseball America as Closest to the Majors (with Tyler Danish) and Possessing the Best Fastball in the White Sox draft class.
- Was recommended/signed by Phil Gulley.

- Single ... Twitter: @B_Gumbo30
- Attended Ohio State University ... earned All-Big Ten honors in 2013.
- Is a 2008 graduate of Beachwood (Ohio) High School ... was named All-Chagrin Valley Conference all four years and conference MVP in 2008.

								CA	REEF	R PLAYIN	IG REC	ORD								
YEAR	CLUB	W-L	PCT	ERA	G	GS	CG	SHO	SV	IP	Н	R	ER	HR	HB	BB-I	so	WP	BK	AVG
2013	Great Falls	0-0	.000	0.00	2	0	0	0	0	4.0	2	0	0	0	0	0-0	7	0	0	.133
2013	Kannapolis	3-0	1.000	1.42	12	0	0	0	2	25.1	10	6	4	0	1	6-0	37	3	0	.120
	Winston-Salem	0-0	.000	3.18	2	0	0	0	1	5.2	5	2	2	1	0	3-0	5	1	0	.238
2014	Winston-Salem	4-4	.500	5.23	35	7	0	0	2	75.2	90	59	44	2	7	46-0	62	10	0	.300
2015	Winston-Salem	1-4	.200	2.97	39	0	0	0	11	57.2	57	25	19	4	2	25-0	58	1	0	.271
2016	Birmingham	0-0	.000	1.50	4	0	0	0	0	6.0	4	3	1	0	1	3-0	7	2	0	.190
	Charlotte	3-5	.375	2.84	43	0	0	0	10	50.2	42	18	16	3	2	23-1	44	4	0	.227
MINOR T	OTALS	11-13	.458	3.44	137	7	0	0	26	225.0	210	113	86	10	13	106-1	220	21	0	.251



ALFREDO GONZALEZ - C





Given Name: Alfredo Rene Gonzalez Flores

Bats: Right
Height: 6-1
Weight: 230

Opening Day Age: 24 (July 13, 1992)

Birthplace/Residence: Santa Teresa del Tuy, Ven./Charallave del Tuy, Ven.

First Pro Contract: Houston Astros, signed as a non-drafted free agent, July 23, 2008.

Sox Acquisition: Obtained from the Houston Astros in exchange for cash considerations, July 2, 2016.

Major League Service: None

Contract Status: Signed through 2017.

2016 SEASON

- Split the season between Class AA Corpus Christi in the Houston organization and Class AA Birmingham in the White Sox system.
- Also appeared in one game with Class AAA Charlotte.
- Threw out 33.8 percent (22-65) of attempted baserunners between the three stops.
- Was designated for assignment on 6/25 and traded to the Sox on 7/2 for cash considerations.
- Was assigned to Class AA Birmingham and hit safely in his first five games (8-17, .471).
- Batted .359 (23-64) with a .419 on-base percentage and eight multihit games in July.

2015 SEASON

- Split the season between Class A Quad Cities, Class A Lancaster and Class AA Corpus Christi ... batted .321 (80-249) with 37 RBI and a .409 on-base percentage.
- Threw out 47.1 percent (24-53) of attempted baserunners ...
- Began the season with Quad Cities, where he batted .326 (14-43) with a .483 on-base percentage and threw out 10-16 (.625) attempted baserunners.
- Was promoted to Lancaster on 5/7, where he hit .340 (36-106) with a .388 on-base percentage in 27 games ... hit two home runs on 5/31 at High Desert.
- Was promoted to Corpus Christi on 6/30 and batted .300 (30-100) with a .395 on-base percentage in 32 games.
- Made his pitching debut on 8/9 vs. Midland (hit batter and strikeout).
- Was added to the Astros 40-man roster on 11/20.

2014 SEASON

- Spent the season at Advanced Rookie Tri-City ... posted a .348 on-base percentage.
- Threw out 45.5 percent (15-33) of attempted baserunners.

PREVIOUS SEASONS

- 2013: Played in 33 games at Advanced Rookie Greeneville ... compiled a .342 on-base percentage.
- 2013: Threw out 41.7 percent (10-24) of attempted baserunners.
- 2012: Spent his second straight season with the Gulf Coast League Astros ... threw out 37.0 percent (10-27) of attempted baserunners.
- 2011: Appeared in 30 games with the GCL Astros ... threw out 33.3 percent (12-36) of attempted baserunners.
- 2010: Missed the entire season after undergoing surgery on his right wrist.
- 2009: Made his professional debut with the DSL Astros, appearing in 31 games.
- 2009: Was signed by the Astros as a 16-year-old, non-drafted free agent on 7/23/08 ... was signed by Felix Francisco, Luimac Quero and Rafael Cariel.

MISCELLANEOUS/PERSONAL

■ Married Kelly ... attended U.E. Valles del Tuy High School ... is an avid fan of the Los Angeles Lakers ... Shaquille O'Neal was his favorite player.

						C	AREE	R PL	AYIN	G RE	CORI)									
YEAR	CLUB	AVG	G	AB	R	Н	ТВ	2B	3B	HR	RBI	SH	SF	НВ	BB	SO	SB	CS	OBP	SLG	E
2009	DSL Astros	.167	31	90	12	15	20	3	1	0	9	0	0	1	13	21	5	3	.279	.222	6
2010						D	ID NO	T PLA	Y DU	E TO	INJUF	RY									
2011	GCL Astros	.172	30	93	8	16	25	3	3	0	9	3	2	1	3	20	3	3	.202	.269	7
2012	GCL Astros	.244	27	90	13	22	27	3	1	0	6	1	0	4	3	10	5	0	.299	.300	1
2013	Greeneville	.240	33	104	19	25	37	4	1	2	10	0	0	2	14	24	5	1	.342	.356	3
2014	Tri-City	.246	46	122	19	30	45	4	1	3	9	5	0	4	15	24	5	5	.348	.369	9
2015	Quad Cities	.326	13	43	7	14	32	1	1	0	8	1	0	2	11	8	2	0	.482	.395	0
	Lancaster	.340	27	106	20	36	45	3	0	2	15	0	1	0	9	22	3	1	.388	.425	5
	Corpus Christi	.300	32	100	14	30	17	2	0	0	12	2	2	0	17	21	0	0	.395	.320	1
2016	Corpus Christi	.158	44	146	14	23	30	5	1	0	7	1	0	1	14	40	0	0	.236	.205	3
	Birmingham	.296	39	135	13	40	46	6	0	0	8	1	2	4	10	22	2	0	.358	.341	7
	Charlotte	.000	1	3	0	0	0	0	0	0	0	0	0	0	0	3	0	0	.000	.000	0
MINOR	TOTALS	.243	323	1032	139	251	324	34	9	7	93	14	7	19	109	215	30	13	.325	.314	42



DANNY HAYES - INF





Given Name: Daniel David-Phillip Hayes

Bats: Left Throws: Right Height: 6-4 Weight: 200

Opening Day Age: 26 (September 21, 1990)

Birthplace/Residence: Sacramento, Calif./Rancho Murieta, Calif.

First Pro Contract: White Sox.

Sox Acquisition: Selected in the 13th round, June 2013 First-Year Player Draft.

Major League Service: None.

Contract Status: Signed through 2017.

2017 SEASON

■ Participated in a hitters mini-camp in Glendale in January.

2016 SEASON

- Was limited to 55 games due to a groin injury in his first season with Class AAA Charlotte ... tied for the team lead with 10 home runs.
- Seven of his home runs were off right-handers, six came at home, eight as the first baseman and six in May.
- Hit .321 (18-56) with three homers and 31 RBI with RISP and .407 (11-27) with RISP/two outs.
- Opened the season hitless over his first 24 at-bats but hit .288 (46-184) over the remainder of the season.
- Snapped his hitless stretch on 4/19 vs. Norfolk ... recorded a game-ending grand slam in the 10th inning on 4/22 vs. Gwinnett.
- Compiled a seven-game RBI streak from 4/28-5/3 (10 RBI). Registered three straight three-hit efforts from 5/1-3 vs. Columbus.
- Posted a seven-game hitting streak from 6/6-12, going .385 (10-26) with two homers, 10 RBI and five runs scored.
- Was placed on the disabled list on 6/19 with a strained left groin and missed the remainder of the season.
- Appeared in 18 games with Glendale in the Arizona Fall League, hitting .161 (10-62) with one homer and three RBI.

2015 SEASON

- Led the Southern League in walks (98) in his first season at Class AA Birmingham.
- Batted .303/.418/.431 vs. lefties, compared to .230/.378/.335 vs. right-handers.
- Hit a season-high .291 (32-110) in May and recorded 17 RBI in August.
- Recorded a .310 average (35-113) with RISP and .500 mark (5-10) with the bases loaded.
- Registered two homers and five RBI on 8/15 vs. Montgomery.
- Following the season, was rated by Baseball America as the Best Defensive First Baseman in the SL.

2014 SEASON

- Spent the entire season with Class A Kannapolis.
- Led the South Atlantic League in walks (73), tied for fourth in doubles (33) and ranked fifth in RBI (75) and on-base percentage (.381).
- Led Kannapolis in average (.283), hits (134), home runs (11), RBI, walks, slugging (.440) and on-base percentage.
- Ranked among the White Sox organizational leaders in walks (1st), on-base percentage (4th), RBI (T4th), hits (5th), doubles (6th), total bases (6th) & AVG (T10th).
- Collected a nine-game hitting streak from 4/16-29 and 5/18-27 and recorded three hits 11 times.
- Hit .329 (25-76) with five doubles, one triple, three home runs, 15 RBI and 19 runs scored over 22 games in June.
- Homered in back-to-back games from 7/27-28.

2013 SEASON

- Made his professional debut with Advanced Rookie Great Falls, leading the team in RBI.
- Helped lead the Voyagers to the best record in the Pioneer League (48-28) and a spot in the playoffs.
- Recorded 17 multi-hit efforts and recorded at least one RBI in 31 games.
- Was recommended/signed by J.J. Lally (White Sox).

- Engaged to Carrie.
- Twitter: @Danny_Hayes9
- Attended Oregon State University from 2010-12 ... ranks fifth in school history with 45 career doubles..
- Is a 2009 graduate of Jesuit (La.) High School, where he lettered on the baseball team three times.

						С	AREE	R PL	AYIN	G RE	CORI)										
YEAR	CLUB	AVG	G	AB	R	Н	TB	2B	3B	HR	RBI	SH	SF	НВ	BB	so	SB	cs	OBP	SLG	Е	
2013	Great Falls	.267	58	232	39	62	100	19	2	5	51	2	5	0	34	51	0	1	.354	.431	3	
2014	Kannapolis	.283	130	473	65	134	208	33	4	11	75	5	4	4	*73	119	1	1	.381	.440	10	
2015	Birmingham	.248	129	431	53	107	155	21	3	7	58	2	4	3	*98	109	0	2	.388	.360	6	
2016	Charlotte	.250	55	184	28	46	90	12	1	10	42	2	0	0	31	51	0	0	.358	.489	1	
MINOR	RTOTALS	.264	372	1320	185	349	553	85	10	33	226	11	13	7	236	330	1	4	.376	.419	20	



COURTNEY HAWKINS - OF





Given Name: Courtney James Hawkins

Bats: Right Throws: Right Weight: 245

Opening Day Age: 23 (November 12, 1993)

Birthplace/Residence: Corpus Christi, Texas/Austin, Texas.

First Pro Contract: White Sox.

Sox Acquisition: Selected in the first round (13th overall), June 2012 First-Year Player Draft.

Major League Service: None.

Contract Status: Signed through 2017.

2017 SEASON

- Enters the season ranked by MLB.com as the No. 20 Prospect in the White Sox organization.
- Participated in a hitters mini-camp in Glendale in January.

2016 SEASON

- Spent his second straight season with Class AA Birmingham, leading the team in doubles (25) and home runs (12).
- Ranked among the White Sox organizational leaders in home runs (T4th), RBI (T6th, 60), doubles (8th) and extra-base hits (8th, 37).
- Appeared in 81 games in left field and eight in right ... was 13-62 (.210) with three homers and 12 RBI as the DH.
- Hit 10 of his home runs vs. right-handers.
- Was on the disabled list from 4/12-5/11 with a strained left oblique ... drove in four runs on 5/12 vs. Jacksonville and hit three doubles on 5/25 at Pensacola.
- Was named Southern League Batter of the Week for 6/20-26, going 9-18 (.500) with two doubles, two home runs and nine RBI.
- Reached base safely in 17 consecutive road games from 8/12/15-4/22/16, going 23-63 (.425) with a double, triple, 11 RBI and eight walks.
- Recorded nine RBI over a two-game stretch from 6/26-27 at Mobile ... drove in five runs on 6/26.
- Homered in back-to-back games on 8/5-6 at Jackson. Drove in a run in six consecutive games from 8/3-9 (10 RBI total).
- Appeared in 20 games with Glendale in the Arizona Fall League, hitting .219 (16-73) with five doubles, one homer, nine RBI, five walks and seven runs scored.
- Entered the season rated by Baseball America as the No. 9 Prospect, Best Power Hitter and Possessing the Best Outfield Arm in the White Sox organization.

2015 SEASON

- Was limited to just 78 games with Class AA Birmingham due to injuries to his left hand and left foot.
- Hit eight home runs with 38 RBI off right-handers ... batted .252 (61-242) with eight homers and 37 RBI as the left fielder.
- Recorded monthly highs in average (.269), RBI (18), runs scored (16) and walks (10) in May.
- Homered and drove in four runs on 4/18 at Chattanooga ... connected on a grand slam on 5/8 at Montgomery.
- Hit safely in six straight games from 5/7-5/11 (.435, 10-23; 2 HR, 8 RBI) and eight straight from 5/16-23 (.382, 13-34).
- Was on the disabled list from 5/30-6/18 with an injured left hand and from 7/31-rest of the season with plantar fasciitis.
- Entered the season rated by Baseball America as the No. 9 Prospect in the White Sox organization ... BA's Best Power Hitter in the system.

2014 SEASON

- Led Carolina League in RBI; ranked second in HR, third in total bases (202), fourth in slugginh % (.450) and fifth in extra-base hits (48) at Class A Winston-Salem.
- Was named to the CL mid and postseason All-Star Teams.
- Ranked among the organizational leaders in RBI (2nd), homers (T4th), XBH (T6th), walks (T7th) and total bases (8th).
- Was rated by Baseball America as the No. 8 Prospect in the CL following the season.
- Hit .289 (73-245) w/ seven home runs & 27 RBIs in 23 April games. Drove in five on 4/8 and 4/26 at Salem and 6/25 at Frederick.
- Entered the season rated by Baseball America as the No. 7 Prospect in the White Sox organization

PREVIOUS SEASONS

- 2013: His 19 home runs at Winston-Salem ranked third in the CL.
- 2013: Was named CL Batter of the Week for 6/3-9 after hitting .346 (9-26) with four home runs and 11 RBI.
- 2013: Entered the season ranked by Baseball America as the No. 1 Prospect, Best Power Hitter and Best Athlete in the system.
- 2012: Combined to hit .284 (65-229) with 15 doubles, three triples, eight home runs, 33 RBI and 11 stolen bases in 59 games between Advanced Rookie Bristol, Class A Kannapolis and Winston-Salem in first professional debut.
- 2012: Spent most of 2012 w/ Bristol; promoted to Kannapolis on 8/13. Hit safely in 12 of his 16 games with the Intimidators; transferred to Winston-Salem on 8/29.
- 2012: Went 5-26 (.192) with two home runs and five RBI with the Dash in the Carolina League playoffs.
- 2012: Was ranked by Baseball America as the Best Athlete, Best Power Hitter (also Keon Barnum) and having the Best Professional Debut in the Sox draft class.

- Single ... Twitter: @CHawkins10.
- Is a 2012 graduate of Mary Carroll (Texas) High School.
- Was named a First-Team All-American by Baseball America and the Texas Gatorade Player of the Year as a senior in 2012 after hitting .412 with a 0.92 ERA.
- Signed a letter of intent to play baseball at the University of Texas before being drafted by the White Sox.

						С	AREE	R PL	AYIN	G RE	CORI)										
YEAR	CLUB	AVG	G	AB	R	Н	TB	2B	3B	HR	RBI	SH	SF	НВ	BB	SO	SB	CS	OBP	SLG	Е	
2012	Bristol	.272	38	147	25	40	59	8	1	3	16	0	2	3	7	37	8	2	.314	.401	2	
	Kannapolis	.308	16	65	11	20	41	5	2	4	15	1	1	1	4	17	3	2	.352	.631	0	
	Winston-Salem	.294	5	17	3	5	10	2	0	1	2	1	0	0	0	2	0	1	.294	.588	0	
2013	Winston-Salem	.178	103	383	48	68	147	16	3	19	62	0	4	9	29	160	10	5	.249	.384	11	
2014	Winston-Salem	.249	122	449	65	112	202	25	4	19	84	1	7	5	53	143	11	3	.331	.450	14	
2015	Birmingham	.243	78	300	39	73	123	19	2	9	41	3	2	5	20	100	1	4	.300	.410	5	
2016	Birmingham	.203	106	418	35	85	146	25	0	12	60	0	6	3	28	137	0	3	.255	.349	7	
MINOR	TOTALS	.227	468	1779	226	403	728	100	12	67	280	6	22	26	141	596	33	20	.290	.409	39	



DAVID HOLMBERG - LHP





Given Name: David A. Holmberg

Bats: Right Throws: Left Weight: 245

Opening Day Age: 25 (July 19, 1991)

Birthplace/Residence: Houston, Texas/Port Charlotte, Fla.

First Pro Contract: White Sox, selected in the second round, June 2009 First-Year Player Draft.

Sox Acquisition: Signed as a free agent, March 31, 2016.

Major League Service: 64 days.

Contract Status: Signed through 2017.

2016 SEASON

- Combined to go 8-9 with a 3.84 ERA (72 ER/168.2 IP) and 107 strikeouts over 28 starts between Class AA Birmingham and Class AAA Charlotte.
- Signed a minor-league contract with the White Sox on 3/31.
- Ranked eighth among Sox farmhands in strikeouts.
- Limited lefties to a .247 (48-174) average, compared to a .260 mark (120-461) vs. right-handers.
- Went 4-0 with a 3.35 ERA (19 ER/51.0 IP) over eight starts with the Barons from 5/22-7/2.
- Earned the win in a complete-game two-hitter on 8/19-2 at Gwinnett ... allowed one run over 7.0 IP while striking out five.

2015 SEASON

- Began the season with Triple-A Louisville before being recalled by the Reds on 7/30. (Started six games for Cincinnati)
- Was one of nine rookie pitchers to make a combined 110 starts for the Reds, both single-season modern club records.
- Limited lefties to a .148 (4-27) average (righties hit .376).
- Recorded his first major-league hit on 7/30 vs. Pittsburgh (single off A.J. Burnett).
- Tossed a career-high 6.2 IP on 8/10 at San Diego, suffering the loss after allowing two runs on six hits.
- Led the Bats in ERA (4.34), IP (120.1) and strikeouts (71) and tied for the team lead in wins (7).
- Combined with Tony Cingrani (4.0 IP) and Sam LeCure (2.0 IP) on the first nine-inning no-hitter in Louisville history ... tossed 3.0 IP in the game.
- Was signed by Atlanta to a minor-league contract on 12/3.

2014 SEASON

- Spent most of the season with Louisville while making seven appearances (five starts) over three stints with Cincinnati.
- Recorded his first career strikeout (Wellington Castillo) on 7/8 vs. the Cubs.
- Tossed 5.2 scoreless IP in his first career relief appearance on 9/8 vs. St. Louis, striking out a career-high five ... it was the longest outing by a Reds reliever since Carlos Fisher on 5/25/11 at Philadelphia (also 5.2 IP).
- Earned his first major-league victory on 9/13 at Milwaukee (1 ER/6.0 IP).

PREVIOUS SEASONS

- 2013: Played for Class AA Mobile but also made one start with Arizona. Among SL leaders in IP (3rd, 157.1), ERA (4th, 2.75), starts (T4th, 26) & WHIP (5th, 1.19).
- 2013: Made his major-league debut as the starting pitcher on 8/27 vs. San Diego (ND; 3 ER/3.2 IP).
- 2013: Was traded by Arizona to Cincinnati as part of a three-team trading involving Tampa Bay on 12/3.
- 2012: Went 11-8 with a 3.32 ERA (64 ER/173.1 IP) and 153 strikeouts in 27 starts between Class A Visalia and Mobile.
- 2012: His 173.1 IP were tied for the second-most in all of minor-league baseball.
- 2011: Went a combined 12-9 with a 3.44 ERA (59 ER/154.1 IP) and 157 strikeouts over 27 starts between Class A South Bend and Visalia in the Arizona organization.
- 2010: Combined to go 2-5 with a 4.17 ERA (36 ER/77.2 IP) and 76 strikeouts in 15 starts between Advanced Rookie Great Falls and Advanced Rookie Missoula.
- 2010: Was traded by the White Sox with RHP Daniel Hudson to Arizona in exchange for RHP Edwin Jackson.
- **2010:** Entered the season rated by *Baseball America* as the No. 8 prospect in the White Sox organization.
- 2009: Made his professional debut with White Sox Advanced Rookie affiliate Bristol, making 14 appearances (seven starts)

- Single ... Twitter: @David_Holmberg.
- Graduated in 2009 from Port Charlotte (Fla.) High School.
- Was 7-0 with a 0.22 ERA (2 ER/64.2 IP) and 132 strikeouts in his senior season ... also batted .377 (29-77) with seven home runs and 21 RBI.

								CA	REE	R PLAYII	NG REC	ORD								
YEAR	CLUB	W-L	PCT	ERA	G	GS	CG	SHO	sv	IP	Н	R	ER	HR	НВ	BB-I	SO	WP	BK	AVG
2009	Bristol	2-2	.500	4.73	14	7	0	0	0	40.0	40	26	21	5	2	18-0	37	4	0	.256
2010	Great Falls	1-1	.500	4.46	8	8	0	0	0	40.1	52	23	20	2	2	9-0	29	0	0	.315
	Missoula	1-4	.200	3.86	7	7	0	0	0	37.1	47	26	16	2	4	7-0	47	3	1	.294
2011	South Bend	8-3	.727	2.39	14	14	1	1	0	83.0	65	27	22	3	7	13-0	81	3	0	.212
	Visalia	4-6	.400	4.67	13	13	0	0	0	71.1	73	44	37	5	3	35-0	76	3	0	.263
2012	Visalia	6-3	.667	2.99	12	12	0	0	0	78.1	62	31	26	6	0	14-0	86	0	0	.214
	Mobile	5-5	.500	3.60	15	15	0	0	0	95.0	104	45	38	8	2	23-0	67	4	1	.281
2013	Arizona	0-0	_	7.36	1	1	0	0	0	3.2	6	3	3	0	0	3-0	0	0	0	.375
	Mobile	5-8	.385	2.75	26	26	1	0	0	157.1	138	59	48	12	7	50-2	116	3	0	.239
2014	Louisville	2-6	.250	4.66	18	18	0	0	0	92.2	119	53	48	4	1	33-3	56	3	0	.316
	Cincinnati	2-2	.500	4.80	7	5	0	0	0	30.0	27	16	16	8	6	16-1	18	2	0	.243
2015	Cincinnati	1-4	.200	7.62	6	6	0	0	0	28.1	36	24	24	10	2	16-0	15	1	0	.321
	Louisville	7-7	.500	4.34	21	19	0	0	0	120.1	142	63	58	14	3	41-0	71	4	0	.299
2016	Birmingham	6-6	.500	3.70	19	19	0	0	0	114.1	112	57	47	7	4	28-0	74	3	0	.258
	Charlotte	2-3	.400	4.14	9	9	1	0	0	54.1	51	26	25	6	4	14-0	33	1	0	.254
MINOR T	OTALS	49-54	.476	3.71	176	167	3	1	0	984.1	1005	480	406	74	39	285-5	773	31	2	.265
MLB TO	TALS	3-6	.333	6.24	14	12	0	0	0	62.0	69	43	43	18	8	35-1	33	3	0	.289



GREGORY INFANTE - RHP





Given Name: Gregory Alexander Infante

Bats: Right Throws: Right Height: 6-1 Weight: 190

Opening Day Age: 29 (July 10, 1987)

Birthplace/Residence: Caracas, Venezuela/Caracas, Venezuela

First Pro Contract: White Sox, signed as an international free agent May 5, 2006. **Sox Acquisition:** Signed as a minor league free agent January 20, 2017.

Maior Learner Complete 22 Days

Major League Service: 33 Days.

2016 SEASON

■ Combined to go 6-3 with a 5.11 ERA (35 ER/61.2 IP) and 65 strikeouts in 39 games (two starts) between Class AA Reading and Class AAA Lehigh Valley.

2015 SEASON

- Went 1-3 with a 3.18 ERA (20 ER/56.2 IP) and 50 strikeouts in 51 outings between Class AA New Hampshire and Class AAA Buffalo.
- Was named an International League midseason All-Star.

2014 SEASON

- Went a combined 2-2 with a 1.94 ERA (10 ER/46.1 IP) and 44 strikeouts in 41 appearances between New Hampshire and Buffalo.
- Ranked second in the Eastern League with 22 saves.

PREVIOUS SEASONS

- 2013: Went 1-1 with a 3.35 ERA in 27 relief appearances for AA Chattanooga (37.2 IP). Made one appearance for Triple-A Albuquerque.
- 2013: Released by the Los Angeles Dodgers July 9, 2013.
- 2012: Combined to go 4-1 with a 4.91 ERA (13 ER/33.0 IP), one save in 21 games between Class AA Birmingham and Class AAA Charlotte.
- 2012: Endured three stints on the disabled list: 4/5-23 (left oblique strain), 7/6-8/14 (right elbow strain) and 8/17-9/1 (right elbow inflammation).
- 2012: Released by the White Sox August 30. Signed as a free agent with the Los Angeles Dodgers November 16.
- 2011: Went 3-4 with a 2.54 ERA (18 ER/63.2 IP) and 54 strikeouts in 46 outings between Birmingham and Charlotte.
- 2011: Selected to the World Team in the All-Star Futures Game.
- 2010: Earned Carolina League midseason All-Star honors.
- 2010: Made his major-league debut with the White Sox on 9/7 at Detroit (0.2 scoreless IP), recording his first career strikeout (Ryan Raburn).
- 2009: Was named South Atlantic League Pitcher of the Week (4/8-19) after striking out 11 over 6.0 scoreless IP.
- 2008: Ranked among Appalachian League leaders in IP (T2nd, 74.1) and ERA (5th, 2.66) ... earned APPY Pitcher of the Week honors (7/28-8/3).
- 2007: Went 2-3 with a 4.01 ERA across 10 games (eight starts) with the White Sox rookie affiliate in Bristol.
- 2006: Began his pro career with the Venezuelan Summer League White Sox. Made two starts in 10 games (23.0 IP).

MISCELLANEOUS/PERSONAL

■ Married to Elizabeth Garcia, sister of former White Sox pitcher Freddy Garcia

								CA	REE	R PLAYIN	IG REC	ORD								
YEAR	CLUB	W-L	PCT	ERA	G	GS	CG	SHO	SV	IP	Н	R	ER	HR	HB	BB-I	so	WP	BK	AVG
2006	VSL White Sox	0-0	.000	8.61	10	2	0	0	0	23.0	25	28	22	2	5	26-0	17	6	0	.291
2007	Bristol	2-3	.400	4.01	10	8	0	0	0	33.2	25	17	15	1	2	23-0	33	9	1	.207
2008	Kannapolis	1-2	.333	6.59	4	3	0	0	0	13.2	16	12	10	0	1	12-0	11	1	0	.286
	Bristol	4-3	.571	2.66	13	12	0	0	0	74.1	63	26	22	4	8	19-0	57	4	1	.232
2009	Kannapolis	3-5	.375	3.26	15	15	0	0	0	88.1	76	37	32	4	9	37-0	75	7	0	.239
	Winston-Salem	1-2	.333	7.84	6	5	0	0	0	20.2	18	20	18	3	5	23-0	10	5	0	.243
2010	Winston-Salem	1-2	.333	3.48	31	0	0	0	9	33.2	32	15	13	0	2	15-0	35	4	0	.250
	Birmingham	2-2	.500	3.42	24	0	0	0	3	26.1	23	11	10	0	1	12-1	34	3	0	.235
	WHITE SOX	0-0	.000	0.00	5	0	0	0	0	4.2	2	0	0	0	0	4-0	5	0	0	.133
2011	Birmingham	2-0	1.000	0.00	12	0	0	0	7	15.1	7	1	0	0	1	7-0	14	1	0	.132
	Charlotte	1-4	.200	3.35	34	0	0	0	4	48.1	50	20	18	5	2	21-1	40	5	0	.263
2012	Birmingham	0-0	.000	0.00	1	0	0	0	0	1.0	0	0	0	0	0	0-0	1	0	0	.000
	Charlotte	4-1	.800	3.66	20	0	0	0	1	32.0	30	18	13	1	0	16-0	20	7	0	.254
2013	Chattanooga	1-1	.500	3.35	27	0	0	0	0	37.2	33	14	14	2	0	25-2	36	7	0	.250
	Albuquerque	0-0	.000	13.50	1	0	0	0	0	2.0	2	3	3	0	1	3-0	2	0	0	.286
2014	New Hampshire	0-1	.000	1.86	36	0	0	0	22	28.2	28	8	8	0	3	16-0	34	0	0	.207
	Buffalo	2-1	.667	2.35	5	0	0	0	0	7.2	2	2	2	0	0	2-0	10	0	0	.080
2015	New Hampshire	0-1	.000	5.63	6	0	0	0	1	8.0	12	10	5	0	0	7-0	9	3	0	.324
	Buffalo	1-2	.333	2.77	45	0	0	0	7	48.2	43	15	15	3	0	32-0	41	4	0	.238
2016	Reading	4-2	.667	4.84	30	1	0	0	0	44.2	49	25	24	4	1	23-3	53	5	0	.283
	Lehigh Valley	2-1	.667	5.82	9	1	0	0	0	17.0	17	11	11	3	2	12-0	12	0	0	.279
MINOR TO	OTALS	31-33	.484	3.73	339	47	0	0	54	614.2	551	293	255	32	43	331-7	544	71	2	.243
MLB TOT	ALS	0-0	.000	0.00	5	0	0	0	0	4.2	2	0	0	0	0	4-0	5	0	0	.133



TOMMY KAHNLE - RHP





Given Name: Thomas Robert Kahnle (CAIN-lee)

Bats: Right Throws: Right Height: 6-1 Weight: 235

Opening Day Age: 27 (August 7, 1989)

Birthplace/Residence: Latham, N.Y./Albany, N.Y.

First Pro Contract: New York Yankees, selected in the fifth round, June 2010 First-Year Player Draft.

Sox Acquisition: Obtained from the Colorado Rockies in exchange for RHP Yency Almonte, November 24, 2015.

Major League Service: Two years, 15 days.

Contract Status: Signed through 2017.

2016 SEASON

- Split the season between Class AAA Charlotte and the White Sox, his first with the organization.
- Twenty-four of his 29 outings with the Sox were scoreless ... worked 1.0-plus IP 22 times.
- Allowed 33.3 percent (3-9) of inherited runners to score... first batters faced went 2-22 (.091).
- Pitched five times on zero rest, recording a 1.69 ERA (1 ER/5.1 IP) with five strikeouts.
- Limited left-handers to a .143 average (5-35), and opponents to a .154 average (2-13) with RISP/two outs.
- Posted a 0.51 ERA (1 ER/17.2 IP), with three holds and 18 strikeouts over his final 17 appearances with the White Sox from 8/7-9/30.
- Recorded a career-high 9.1 scoreless IP streak in his final 10 outings from 9/3-30, allowing just four hits with nine strikeouts.
- Pitched out of a bases-loaded jam in the 12th inning on 9/4 at Minnesota for first save with the Sox ... posted holds on 9/24 at Cleveland and 9/26 vs. Tampa Bay.
- Opened the season in Charlotte's bullpen, converting seven of his 10 save opportunities.
- Limited right-handers to a .136 average (9-66) ... opponents went 5-25 (.200) with RISP.
- Struck out a season-high five batters on 4/24 at Toledo and recorded his only win on 5/4 vs. Columbus (1.0 scoreless IP).
- Converted his last five save opportunities with Charlotte from 5/31-7/6.

2015 SEASON

- Appeared in 36 games with Colorado after beginning the season with Class AAA Albuquerque.
- Held right-handers to a .203 average (15-74) with Colorado... posted a 1.13 ERA (1 ER/8.0 IP) over 10 games when pitching on zero days rest.
- Recorded his first career save on 8/7 at Washington, tossing a scoreless ninth inning.

2014 SEASON

- Spent the entire season with Colorado after being selected from New York-NL in the 2013 Rule 5 Draft.
- Was the first Rockies Rule 5 selection to make the team and remain with the club through the entire season since Luis Gonzalez in 2003.
- Ranked fifth among National League rookies with 54 appearances ... left-handers hit just .185 (23-124), sixth-lowest among NL pitchers with at least 60.0 IP.
- Was 2-1 with a 2.68 ERA (15 ER/50.1 IP) over 35 games in the first half.
- Made his major-league debut on 4/3 at Miami, posting his first career hold (1 ER/1.2 IP).
- Recorded his first career strikeout in the sixth inning (Reed Johnson) ... earned his first major-league win on 4/5 vs. Arizona, tossing 1.2 scoreless IP.
- Recorded a career-high five strikeouts over 2.0 IP on 4/21 vs. S.F. Became just the sixth reliever in Rockies history to strike out five batters in 2.0 or fewer IP.
- Threw a career-high 3.0 IP with a career-high tying five strikeouts on 6/13 at San Francisco.

PREVIOUS SEASONS

- 2013: Led the Yankees farm system with 15 saves with Class AA Trenton. Limited lefties to a .159 average (13-82) and right-handers to a .197 mark (25-127).
- 2013: Was 10-10 in save opportunities from 4/13-6/29.
- 2012: Went a combined 2-1 with a 2.37 ERA (15 ER/57.0 IP) and 74 strikeouts over 31 appearances between Class A Tampa and Class AA Trenton.
- 2012: Made three postseason appearances with Trenton, tossing 3.0 scoreless IP in relief.
- 2011: His 112 strikeouts led Class A Charleston relievers and ranked fifth among Yankees farmhands.
- 2010: Made 11 relief appearances with Class A Staten Island in his professional debut.

- Engaged to Veronica.
- Attended Lynn University in Boca Raton, Fla. ... tossed the third no-hitter in school history on 3/13/10.
- Was part of the school's NCAA Division II Championship team in 2009, tossing 12.2 scoreless innings in the postseason as a freshman.
- Graduated from Shaker High School in Latham, N.Y. ... lettered in baseball, basketball and football.

								CA	REE	R PLAYIN	IG REC	ORD								
YEAR	CLUB	W-L	PCT	ERA	G	GS	CG	SHO	sv	IP	Н	R	ER	HR	НВ	BB-I	SO	WP	BK	AVG
2010	Staten Island	0-0	.000	0.56	11	0	0	0	3	16.0	3	1	1	0	3	5-0	25	2	0	.061
2011	Charleston	3-5	.375	4.22	40	0	0	0	2	81.0	69	50	38	1	1	49-0	112	11	1	.223
2012	Tampa	2-1	.667	2.45	30	0	0	0	6	55.0	30	16	15	3	2	24-1	72	4	1	.158
	Trenton	0-0	.000	0.00	1	0	0	0	0	2.0	2	0	0	0	0	0-0	2	0	0	.250
2013	Trenton	1-3	.250	2.85	46	0	0	0	15	60.0	38	20	19	4	0	45-0	74	7	0	.182
2014	Colorado	2-1	.667	4.19	54	0	0	0	0	68.2	51	39	32	7	1	31-2	63	7	0	.206
2015	Colorado	0-1	.000	4.86	36	0	0	0	2	33.1	31	22	18	3	0	28-1	39	3	0	.250
	Albuquerque	1-3	.250	4.67	21	0	0	0	6	27.0	19	14	14	3	1	12-0	28	5	0	.196
2016	Charlotte	1-1	.500	3.00	23	0	0	0	7	27.0	17	9	9	0	1	12-2	36	2	0	.177
	WHITE SOX	0-1	.000	2.63	29	0	0	0	1	27.1	21	8	8	2	0	20-3	25	3	0	.212
MINOR TO	OTALS	8-13	.381	3.22	172	0	0	0	39	268.0	178	110	96	11	8	147-3	349	31	2	.206
N.L. TOTA	ALS	2-2	.500	4.41	90	0	0	0	2	102.0	82	61	50	10	1	59-3	102	10	0	.220
MLB TOTA	ALS	2-3	.400	4.04	119	0	0	0	3	129.1	103	69	58	12	1	79-6	127	13	0	.219



TYLER LADENDORF - INF





Given Name: Tyler James Ladendorf (LADD-en-dorf)

Bats: Right

Height: 5-11

Weight: 195

Opening Day Age: 29 (March 7, 1988)

Birthplace/Residence: Park Ridge, IL/Des Plaines, IL

First Pro Contract: Minnesota Twins, drafted in the second round of the 2008 MLB Amateur Draft.

Sox Acquisition: Signed as a minor league free agent February 27, 2017.

Major League Service: One year, 93 days.

2016 SEASON

- Appeared in 45 games for the Oakland Athletics. Played five different defensive positions as well as designated hitter. Pitched one inning June 3 @ Houston.
- Hit .234 in 35 games with Triple-A Nashville.
- Was on the 15-day disabled list with a sprained left wrist August 17.
- Granted free agency November 7.

2015 SEASON

- Spent most of the season on the disabled list and combined to play in just 33 games between the A's and the minors.
- Batted .235 with a triple and two RBI in nine games over two stints w/ Oakland in his MLB debut. Hit .260 with a home run and eight RBI in 24 minor league games.
- Saw action at five different positions with the A's and six different positions in the minors, appearing everywhere but pitcher, catcher and first base.
- Did not commit an error with the A's and made just one in the minors (at shortstop with Nashville).
- Was on the A's Opening Day roster and made his ML debut April 8 against Texas…tripled in his first at bat off Ross Detwiler in the third inning to become the second player in Oakland history with a triple in his first ML game (Steve Kiefer on Sept. 3, 1984 vs. Chicago).
- Had two RBI and is one of five players in Oakland history with two or more RBI in his debut...also scored two runs and joins Ben Grieve (2 runs, 5 RBI on Sept. 3, 1997 vs. San Francisco) as the only players in Oakland history with at least two runs and two RBI in their debut.

2014 SEASON

- Batted .297 with two home runs and 43 RBI in 78 games with Sacramento in his first full season at the Triple-A level.
- Finished the season with a 37-game errorless streak as a second baseman...57-game errorless streak overall ended August 27.
- Was suspended for 50 games June 25 for a violation of the Minor League Drug Testing Program...was reinstated from the restricted list Aug.18.
- Went 10-for-40 (.250) over his final 10 games...was placed on the disabled list Aug. 30 with a strained right hamstring and missed the remainder of the season.

PREVIOUS SEASONS

- 2013: Spent most of the season at Double-A Midland where he batted .263 with six home runs and 40 RBI in 83 games.
- 2013: Also went 3-for-28 (.107) with two RBI during an eight-game stint with Triple-A Sacramento in April.
- 2012: Spent the entire season at Double-A Midland where he batted .240 with nine home runs and 54 RBI in 104 games.
- 2012: Hit .333 with a .565 slugging percentages against left-handed pitching, .208 with a .286 slugging percentage against right-handers.
- 2011: Spent all but the final week of the season at Double-A Midland where he hit .225 with six home runs and 35 RBI in 125 games.
- 2011: Was transferred to Triple-A Sacramento Sept. 2 and went 4-for-19 (.211)in four games.
- 2010: Spent the entire season at Single-A Stockton with the exception of four games over two stints with Triple-A Sacramento.
- 2010: Batted .274 with five home runs, 41 RBI and 20 stolen bases in 126 games with the Ports...hit .270 in 130 games overall.
- 2009: Began the season in extended spring training with Minnesota. Traded July 31 to Oakland for Orlando Cabrera and cash.
- 2009: Played for Rookie Elizabethton and Single-A Beloit in the Twins farm system and Single-A Kane County with the A's.
- 2009: Combined to hit .274 with six home runs and 36 RBI in 67 games.
- 2008: Made his professional debut with the Twins affiliate in the Gulf Coast Rookie League and hit .204 with a home run and 13 RBI in 45 games.

MISCELLANEOUS/PERSONAL

■ Signed by Minnesota scout Marty Esposito...graduated from Maine West HS (IL)...attended Howard CC (TX).

						С	AREE	R PL	AYIN	G RE	CORI)										
YEAR	CLUB	AVG	G	AB	R	Н	ТВ	2B	3B	HR	RBI	SH	SF	НВ	ВВ	so	SB	CS	OBP	SLG	Е	
2008	GCL Twins	.204	45	147	17	30	43	8	1	1	13	3	2	6	17	29	6	0	.308	.293	7	
2009	Elizabethton	.410	17	61	18	25	44	7	0	4	17	0	1	1	11	7	1	0	.500	.721	4	
	Beloit	.233	15	60	7	14	16	2	0	0	4	0	0	1	4	13	2	1	.292	.267	2	
	Kane County	.231	35	130	13	30	44	4	2	2	15	2	0	3	10	19	2	2	.301	.338	10	
2010	Sacramento	.100	4	10	0	1	2	1	0	0	0	0	0	0	1	2	0	0	.182	.200	0	
	Stockton	.274	126	478	60	131	184	30	4	5	41	5	3	3	35	110	20	4	.326	.385	20	
2011	Midland	.225	125	432	55	97	138	17	3	6	35	7	2	6	47	87	6	5	.308	.319	21	
	Sacramento	.211	4	19	2	4	5	1	0	0	1	1	0	0	1	6	0	0	.250	.263	0	
2012	Midland	.240	104	416	59	100	149	20	1	9	54	4	3	11	42	89	7	4	.324	.358	11	
2013	Midland	.263	83	266	34	70	106	16	1	6	40	2	2	5	27	45	2	0	.340	.398	10	
	Sacramento	.107	8	28	0	3	4	1	0	0	2	0	0	0	4	3	0	0	.219	.143	0	
2014	Sacramento	.297	78	273	44	81	111	18	3	2	43	0	4	2	35	56	3	1	.376	.407	9	
2015	OAKLAND	.235	9	17	3	4	6	0	1	0	2	0	0	0	1	2	0	0	.278	.353	0	
	Nashville	.265	20	83	3	22	29	2	1	1	8	0	1	1	5	23	0	1	.311	.349	1	
	AZL Athletics	.750	2	4	2	3	3	0	0	0	0	0	0	1	1	0	0	0	.833	.750	0	
	Stockton	.000	2	9	0	0	0	0	0	0	0	0	0	0	0	2	0	0	.000	.000	0	
2016	OAKLAND	.083	44	48	6	4	4	0	0	0	1	2	1	0	1	13	2	0	.102	.083	1	
	Nashville	.234	35	128	17	30	38	5	0	1	6	2	0	0	7	26	0	0	.274	.297	8	
MINOR	TOTALS	.252	703	2544	331	641	916	132	16	37	279	26	18	55	247	517	49	18	.326	.360	103	
MLB T	OTALS	.123	53	65	9	8	10	0	1	0	3	1	0	0	2	15	2	0	.149	.154	1	

WILL LAMB - LHP





Given Name: William Bradley Lamb

Bats: Left Throws: Left Weight: 180

Opening Day Age: 26 (September 9, 1990)

Birthplace/Residence: Newport News, Va./Orlando, Fla.

First Pro Contract: Texas Rangers, selected in the 2nd round, June 2011 First-Year Player Draft. **Sox Acquisition:** Obtained from Texas in exchange for RHP Myles Jaye, December 10, 2015.

Major League Service: None.

2016 SEASON

- Spent the entire season with Class AAA Charlotte.
- Held lefties to a .161 (9-56) average.
- Went 4-0 with a 2.45 ERA (4 ER/14.2 IP) in 10 games in May.

2015 SEASON

- Went 3-4 with a 4.89 ERA (28 ER/57.0 IP) and 51 strikeouts in 47 relief appearances between Class AA Frisco and Class AAA Round Rock in the Texas organization.
- Opened the season with Frisco, where he recorded a 3.12 ERA (9 ER/26.0 IP) and limited left-handers to a .195 (8-41) average.
- Opponents went 6-32 (.188) with RISP.
- Surrendered just one earned run while striking out 11 over his first 10.0 IP.
- Was promoted to Round Rock on 6/13, where he held lefties to a .225 (9-40) average ... each of his first seven appearances (7.2 IP) were scoreless.
- Was acquired by the White Sox from Texas in exchange for pitcher Myles Jaye on 12/10.

2014 SEASON

- Combined to go 5-3 with a 1.58 ERA (9 ER/51.1 IP), five saves and 59 strikeouts over 40 relief appearances between Class A Myrtle Beach and Frisco.
- Limited left-handers to a .175 average (10-57) ... averaged 10.3 strikeouts per 9.0 IP and surrendered just one homer.
- Opened the season in extended spring before joining Myrtle Beach on 4/18 ... 12 of his 14 appearances were scoreless.
- Recorded a 0.70 ERA (3 ER/38.2 IP) with 45 strikeouts over a 30-game stretch from 5/26-8/27.
- Was promoted to Frisco on 6/16, where he recorded a 1.09 ERA (4 ER/33.0 IP) over 26 relief outings.
- Surrendered just one earned run over 14.0 IP in July (0.64 ERA) and one over 14.1 IP in August (0.63 mark).
- Recorded scoreless streaks of nine games (12.0 IP) from 7/2-23 and 10 games (11.2 IP) from 8/1-27.
- Made 12 appearances with Lara in the Venezuelan Winter League, going 1-1 with a 4.00 ERA (4 ER/9.0 IP).

PREVIOUS SEASONS

- 2013: Made 38 relief appearances and one start with Myrtle Beach ... limited left-handers to a .195 average (15-77).
- 2013: Made his only start on 8/29 at Wilmington, allowing one run on four hits over 5.0 IP.
- 2013: Pitched for Surprise in the Arizona Fall League.
- 2012: Spent the season with Class A Hickory, appearing in 27 games (21 starts).
- 2012: Went 6-6 with a 4.23 ERA (45 ER/95.2 IP) as a starter and 0-2 with a 3.55 ERA as a reliever.
- 2012: Limited right-handed hitters to a .228 (68-298) average.
- 2011: Made his professional debut with Class A Spokane and Hickory, going 3-1 with a 2.75 ERA (17 ER/55.2 IP) and 62 strikeouts over 16 appearances (11 starts).
- 2011: Limited opponents to a .220 average (45-205), while right-handers hit .188 (28-149) ... struck out 10.0 batters per 9.0 IP.
- 2011: Was named the 18th-best prospect in the Northwest League by Baseball America.

- Played for Clemson University from 2009-11 ... was a two-way player during his three seasons with the Tigers.
- Appeared in 10 games (four starts) as a pitcher and 59 games in the field.
- Was the Tigers starting center fielder as a junior, hitting .348 (79-227) with three homers and 39 RBI ... did not commit an error over 161 total chances.
- Is a 2008 graduate of York (Va.) High School ...was a First-Team All-State outfielder as a senior.

								CA	REE	R PLAYIN	IG REC	ORD								
YEAR	CLUB	W-L	PCT	ERA	G	GS	CG	SHO	SV	IP	Н	R	ER	HR	НВ	BB-I	SO	WP	BK	AVG
2011	Spokane	1-1	.500	3.89	12	7	0	0	0	37.0	35	17	16	3	2	23-0	42	3	0	.248
	Hickory	2-0	1.000	0.48	4	4	0	0	0	18.2	10	2	1	0	1	8-0	20	3	0	.156
2012	Hickory	6-8	.429	4.15	27	21	0	0	0	108.1	95	63	50	13	6	57-0	80	13	0	.234
2013	Myrtle Beach	5-3	.625	5.17	39	1	0	0	1	69.2	60	42	40	8	7	39-1	62	6	0	.234
2014	Myrtle Beach	1-1	.500	2.41	14	0	0	0	2	18.2	17	5	5	0	0	9-0	25	0	0	.236
	Frisco	4-2	.667	1.09	26	0	0	0	3	33.0	18	5	4	1	1	26-1	34	4	0	.168
2015	Frisco	1-1	.500	3.12	22	0	0	0	0	26.0	27	11	9	0	3	11-0	24	1	.0	.260
	Round Rock	2-3	.400	5.52	25	0	0	0	0	31.0	32	20	19	3	2	15-0	27	2	0	.260
2016	Charlotte	4-2	.667	5.47	39	1	0	0	0	54.1	55	33	33	9	2	27-0	42	5	0	.259
MINOR T	OTALS	26-21	.553	4.02	208	34	0	0	6	396.2	349	198	177	37	24	215-2	356	37	0	.235



RYMER LIRIANO - OF





Given Name: Rymer Omar Liriano

Bats: Right Throws: Right Height: 6-0 Weight: 210

Opening Day Age: 25 (June 20, 1991)

Birthplace/Residence: Santo Domingo, D.R./Santo Domingo, D.R. **First Pro Contract:** San Diego Padres, signed as a free agent, July 3, 2007. **Sox Acquisition:** Claimed off waivers from Milwaukee, October 28, 2016.

Major League Service: One year, 49 days. Contract Status: Signed through 2017.

2016 SEASON

- Was traded by San Diego to Milwaukee in exchange for left-hander Trevor Seidenberger on 1/28
- Missed the entire season due to multiple facial fractures suffered after being hit in the face by a pitch in the Brewers spring training game on 3/20 vs. L.A.-NL.
- Was placed on the disabled list on 3/25 and transferred to the 60-day disabled list on 4/2.
- Played in 37 games for Licey in the Dominican Winter League, hitting .258 (31-120) with three doubles, two triples, one home run, 14 RBI and 18 runs scored

2015 SEASON

- Batted .292 (138-472) with 14 homers, 64 RBI, 85 runs scored and 18 stolen bases in 131 games with Class AAA El Paso.
- Was named a MiLB.com Organizational All-Star.
- Played in 34 games Licey in the DWL

2014 SEASON

- Appeared in 38 games with the Padres, including 29 starts in right field.
- Was recalled from EL Paso on 8/11 and made his major-league debut that night vs. Colorado, going 0-2 with a sacrifice fly.
- Recorded his first career hit on 8/12 vs. Rockies, an infield single off Yohan Flande; hit his first home run on 8/13 vs. Colorado, a two-run shot off Tyler Matzek.
- Combined to hit .291 (126-433) with 32 doubles, three triples, 14 home runs, 66 RBI & 69 runs scored over 115 games between Class AA San Antonio and El Paso.
- Opened the season with San Antonio and was named a Texas League All-Star ... was promoted to El Paso on 7/23, batting .452 (28-62) with 13 RBI in 16 games.
- Was named MiLB.com Organizational All-Star and Mid-Season All-Star.
- Played for Licey in the DWL, hitting .265 with four homers and 12 RBI over 36 games.

PREVIOUS SEASONS

- 2013: Missed the entire season after undergoing Tommy John surgery on his right elbow.
- 2013: Played in four games for Licey in the Dominican Winter League ... went 1-9 (.111) with a home run and RBI.
- 2012: Batted a combined .280 (130-465) with eight home runs, 61 RBI and 32 stolen bases in 127 games between Class A Lake Elsinore and Class AA San Antonio.
- 2012: Was selected to the World Team for the Futures Game at Kauffman Stadium in Kansas City.
- 2012: Was named by Baseball America as the sixth-best prospect in the CL and 10th-best in the Texas League following the season.
- 2012: Played with Peoria in the Arizona Fall League, hitting .319 (29-101) with four homers and 15 RBI in 22 games.
- 2012: Entered the season rated by Baseball America as the No. 3 Prospect in the Padres organization.
- 2011: Hit .298/.365/.465 with 31 doubles, nine triples, 12 home runs, 68 RBI and 66 stolen bases over 131 games between Fort Wayne and Lake Elsinore.
- 2011: Was named Midwest League Most Valuable Player with Fort Wayne after batting .319/.383/.499 with 12 homers, 62 RBI and 65 stolen bases over 116 games.
- 2010: Hit .231 (102-441) with three home runs, 38 RBI & 31 stolen bases in 117 games with Fort Wayne (50 games), Class A Eugene (53) & Lake Elsinore (14).
- 2010: Was rated by Baseball America following the season as having the Best Outfield Arm in the Padres system.
- 2009: Was named to the AZL postseason All-Star team.
- 2008: Made his professional debut with the Dominican Summer League Padres, appearing in 67 games.

Marriad	laneidy	,	Twitter:	@ P\	ymerliriano.
Marrieu	Janeiu		i willei.	(W/K)	yiiieiiiiaiio.

						C	AREE	R PL	AYIN	G RE	CORI)									
YEAR	CLUB	AVG	G	AB	R	Н	ТВ	2B	3B	HR	RBI	SH	SF	НВ	ВВ	SO	SB	CS	OBP	SLG	Е
2008	DSL Padres	.198	67	232	34	46	88	13	1	9	37	0	2	5	28	106	9	5	.296	.379	3
2009	AZL Padres	.350	50	197	44	69	103	8	1	8	44	0	2	2	15	52	14	5	.398	.523	8
2010	Fort Wayne	.191	50	188	21	36	55	11	1	2	20	0	2	1	10	54	11	6	.234	.293	5
	Eugene	.271	53	203	35	55	80	13	6	0	12	1	1	3	17	53	17	7	.335	.394	5
	Lake Elsinore	.220	14	50	3	11	16	2	0	1	6	0	0	0	5	12	3	0	.291	.320	3
2011	Lake Elsinore	.127	15	55	8	7	10	1	1	0	6	0	0	0	6	13	1	1	.213	.182	1
	Fort Wayne	.319	116	455	81	145	227	30	8	12	62	2	9	6	47	95	65	20	.383	.499	11
2012	Lake Elsinore	.298	74	282	41	84	125	22	2	5	41	0	3	8	21	69	22	7	.360	.443	3
	San Antonio	.251	53	183	24	46	69	10	2	3	20	0	0	3	20	50	10	1	.335	.377	4
	Licey	.067	6	15	1	1	1	0	0	0	0	1	0	0	1	3	0	0	.125	.067	0
2013							DID NO	T PLA	Y DU	E TO	INJUF	RY									
2014	San Antonio	.264	99	371	55	98	164	20	2	14	53	0	3	6	35	102	17	7	.335	.442	3
	El Paso	.452	16	62	14	28	41	11	1	0	13	0	0	1	8	14	3	1	.521	.661	2
	SAN DIEGO	.220	38	109	13	24	29	2	0	1	6	0	1	2	9	39	4	1	.289	.266	4
	Licey	.265	36	117	13	31	47	2	1	4	12	0	1	0	8	29	1	1	.310	.402	1
2015	El Paso	.292	131	472	85	138	217	31	3	14	64	1	4	8	64	132	18	8	.383	.460	7
	Licey	.196	34	102	18	20	33	4	0	3	13	0	0	2	16	34	6	1	.317	.324	1
2016							DID NO	T PLA	Y DU	E TO	INJUF	RY									
MINOR	RTOTALS	.277	738	2750	445	763	1195	172	28	68	378	4	26	43	276	752	190	68	.350	.435	19
MLB T	OTALS	.220	38	109	13	24	29	2	0	1	6	0	1	2	9	39	4	1	.289	.266	4

REYNALDO LOPEZ - RHP





Given Name: Reynaldo Starling López

Bats: Right Throws: Right Weight: 210

Opening Day Age: 23 (January 4, 1994)

Birthplace/Residence: San Pedro de Macoris, Dominican Republic

First Pro Contract: Washington Nationals, signed as a non-drafted free agent, June 21, 2012.

Sox Acquisition: Obtained from the Washington Nationals with RHP Dane Dunning and RHP Lucas Giolito

in exchange for OF Adam Eaton, December 7, 2016.

Major League Service: 44 days.

Contract Status: Signed through 2017.

2017 SEASON

- Enters the season ranked by Baseball America as the No. 3 Prospect in the White Sox organization and No. 31 in baseball.
- Is rated by MLB.com as the No. 4 Prospect in the Sox system, No. 38 in baseball and the No. 9 right-handed pitching prospect.

2016 SEASON

- Combined to go 5-7 with a 3.21 ERA (39 ER/109.1 IP) and 126 strikeouts over 19 starts between Class AA Harrisburg and Class AAA Syracuse.
- Averaged 10.4 strikeouts per 9.0 IP while holding opponents to a .220 (90-410) average.
- Began the season with Harrisburg, where he went 2-1 with a 1.60 ERA (6 ER/33.2 IP) and 56 strikeouts over his last six starts.
- Struck out 10-plus batters in four of the six starts, including a career-high 13 each on 6/8 vs. Hartford and 6/19 vs. Reading.
- Threw 8.0 scoreless IP with 10 strikeouts on 6/25 at New Hampshire to earn a promotion to Syracuse.
- Made his Chiefs debut on 6/30 at Rochester, allowing one run on three hits over 6.0 IP.
- His contract was purchased from Syracuse on 7/19. Made his MLB debut that night vs. the Dodgers, allowing six runs on 10 hits with nine strikeouts over 4.2 IP.
- The nine strikeouts were the second-most by a pitcher in his Nationals debut behind Stephen Strasburg's 14 on 6/8/10 vs. Pittsburgh.
- Was optioned back to Syracuse following the start and recalled again on 7/30 ... made his second start that night at San Francisco (ND, 3 ER/4.0 IP).
- Was optioned back to the Chiefs following the start and recalled a third time on 8/13.
- Earned his first major-league victory on 8/13 vs. Atlanta, allowing one run on five hits over 7.0 IP.
- Struck out 11 batters over 7.0 IP on 8/18 at Atlanta, becoming just the fourth rookie in Nationals history to fan 10-plus in a game.
- Was optioned to Syracuse on 8/30 and recalled for the fourth and final time on 9/4.
- His final five outings came out of the bullpen ... threw 3.0 scoreless IP in relief on 9/12 vs. the Mets and 5.1 scoreless IP on 9/24 at Pittsburgh.
- Entered the season rated by Baseball America as the No. 5 Prospect in the Nationals system and No. 93 in baseball.
- Sox acquisition was recommended by John Tumminia.

2015 SEASON

- Spent the entire season with Class A Potomac ... averaged 8.5 strikeouts and 0.45 home runs (5 HR) per 9.0 IP.
- Opened the season w/ a streak of 13.0 consecutive scoreless IP over his first three starts. Posted a 0.56 ERA (1 ER/16.0 IP) with 21 strikeouts over his final three.
- Named Carolina League Pitcher of the Week for 8/10-16 after striking out 11 over 7.0 scoreless IP on 8/12 vs. Winston-Salem.
- Was ranked by Baseball America as the No. 4 Prospect in the Carolina League following the season.

2014 SEASON

- Combined to go 7-3 with a 1.08 ERA (10 ER/83.1 IP), 70 strikeouts and a .149 (42-281) opponents average over 16 starts between Advanced Rookie Auburn and Class A Hagerstown.
- Recorded a 0.27 ERA (2 ER/66.2 IP) over his final 12 starts of the season ... did not allow an earned run over eight straight starts from 7/9-8/19 (48.1 IP).
- Went 4-0 with a 0.23 ERA (1 ER/39.2 IP) over seven starts in the second half and 3-0 with a 0.00 ERA (23.0 IP) over four home starts, allowing six hits.
- Was named the New York-Penn League Pitcher of the Week for 6/23-29 after throwing 5.2 scoreless with eight strikeouts on 6/23 vs. Batavia.
- Following the season, was rated by Baseball America as the No. 3 Prospect in the South Atlantic League and the No. 2 Prospect in the New York-Penn League.

PREVIOUS SEASONS

- Made one start each at Auburn and Hagerstown.
- Made his professional debut with five relief appearances in the Dominican Summer League.

- Single ... Instagram: rlopez 40.
- Graduated in 2012 from Pedro Luis Santana Coromina High School in San Pedro de Macoris, Dominican Republic ... enjoys Christian music and dancing.

								CA	REE	R PLAYIN	IG REC	ORD								
YEAR	CLUB	W-L	PCT	ERA	G	GS	CG	SHO	sv	IP	Н	R	ER	HR	НВ	BB-I	SO	WP	BK	AVG
2012	DSL Nationals	1-1	.500	3.38	5	0	0	0	1	10.2	12	5	4	1	1	5-0	9	2	0	.333
2013	Hagerstown	0-0	.000	6.75	1	1	0	0	0	4.0	8	3	3	1	0	1-0	4	0	0	.444
	Auburn	0-1	.000	47.25	1	1	0	0	0	1.1	7	7	7	0	1	0-0	0	0	0	.700
2014	Auburn	3-2	.600	0.75	7	7	0	0	0	36.0	15	5	3	0	2	15-0	31	2	1	.125
	Hagerstown	4-1	.800	1.33	9	9	0	0	0	47.1	27	7	7	1	0	11-0	39	1	0	.167
2015	Potomac	6-7	.462	4.09	19	19	1	0	0	99.0	93	47	45	5	3	28-0	94	9	0	.252
2016	Harrisburg	3-5	.375	3.18	14	14	0	0	0	76.1	69	35	27	7	3	25-0	100	5	1	.235
	Syracuse	2-2	.500	3.27	5	5	1	1	0	33.0	21	12	12	6	1	10-1	26	0	0	.179
	WASHINGTON	J 5-3	.625	4.91	11	6	0	0	0	44.0	47	27	24	4	0	22-2	42	5	0	.272
MINOR T	OTALS	24-22	.522	3.38	72	62	2	1	1	351.2	299	148	132	25	11	117-3	345	23	2	.224
MLB TOT	TALS	5-3	.625	4.91	11	6	0	0	0	44.0	47	27	24	4	0	22-2	42	5	0	.272

CORY LUEBKE - LHP





Given Name: Cory Robert Luebke

Bats: Right Throws: Left Height: 6-3 Weight: 215

Opening Day Age: 32 (March 4, 1985)

Birthplace/Residence: Maria Stein, Ohio/College Grove, Tenn.

First Pro Contract: San Diego Padres, selected with a supplemental pick between the first and second

rounds, June 2007 First-Year Player Draft.

Sox Acquisition: Signed as a free agent, January 17, 2017.

Major League Service: Five years, 118 days. Contract Status: Signed through 2017.

2016 SEASON

- Began the season in the Pittsburgh bullpen after coming to spring training as a non-roster invitee ... his contract was purchased on 4/3.
- Made his season debut on 4/6 vs. St. Louis, throwing 0.2 scoreless IP in his first MLB appearance since 4/27/12 with S.D.
- Was on the disabled list from 4/14-5/14 with right hamstring tightness, which included seven appearances with Class AAA Indianapolis on a rehab assignment.
- Gave up three runs over 0.1 IP on 5/16 vs. Atlanta and was optioned back to Indianapolis on 5/18 ... was recalled on 6/8 and designated for assignment on 6/18.
- Was released on 6/26 and signed by Miami on 7/6, where he made four appearances across three minor-league stops.
- His last outing came on 7/16 with Class AAA New Orleans ... missed the rest of the season with left shoulder soreness.

2015 SEASON

- Was limited to seven relief appearances in the minor leagues while recovering from Tommy John surgery.
- Began the season on San Diego's disabled list before being assigned to Class A Lake Elsinore on a rehab assignment on 6/13.
- Retired all three batters he faced in a start on 6/13 vs. Lancaster in his first game action since 4/27/12.
- Made two more starts of 1.0 IP each for the Storm before his rehab assignment was transferred to Class AA San Antonio on 6/23.
- Made three relief appearances with San Antonio before being transferred to Class AAA El Paso. Threw 1.0 IP of relief on 6/30, his last outing of the season

PREVIOUS SEASONS

- 2014: Missed his second consecutive season after undergoing his second Tommy John surgery on 2/18.
- 2013: Missed the entire season while recovering from Tommy John surgery performed on 5/23/12.
- 2012: Agreed to a four-year extension with two club options on 3/30. Began the season in the San Diego rotation.
- 2012: Made five starts before undergoing season-ending surgery. Went 3-0 with a 1.37 ERA (4 ER/26.1 IP) and just 17 hits allowed over his final four outings.
- 2012: Was placed on the disabled list on 5/2 with a strained left elbow. Underwent Tommy John surgery on 5/23 in a procedure performed by Dr. Lewis Yocum.
- 2011: Made 46 appearances (17 starts) with San Diego. His 154 strikeouts were the second-highest total in Padres history by a rookie. Averaged 9.9 K/9.0 IP.
- 2011: Limited opponents to a .209 (105-502) AVG, the best mark in Padres history by a rookie and fifth-best overall by a San Diego pitcher with at least 100.0 IP.
- 2011: Threw 5.0 scoreless IP with one hit allowed in his first start on 6/26 vs. Atlanta and 6.0 scoreless IP in his second on 7/2 at Seattle.
- 2010: Combined to go 10-1 with a 2.68 ERA (34 ER/114.0 IP) in 19 games (17 starts) between San Antonio and Class AAA Portland.
- 2010: His contract was purchased by San Diego on 9/1. Made his major-league debut on 9/3 vs. Colorado, allowing four runs over 5.0 IP in a losing effort.
- 2010: Earned his first victory in his next start on 9/8 vs. the Dodgers after throwing 6.0 scoreless IP and retiring 18 of 21 batters faced.
- 2009: Combined to go 11-4 with a 2.78 ERA (40 ER/129.2 IP) and 112 strikeouts over 23 starts between Class A Lake Elsinore and Class AA San Antonio.
- 2008: Made 10 starts with Class A Fort Wayne and 15 with Lake Elsinore in his second pro season.
- 2007: Made his pro debut, going 5-3 with a 3.07 ERA (20 ER/58.2 IP) & 61 strikeouts over 15 G (9 GS) w/ Advanced Rookie Eugene, Fort Wayne, & Lake Elsinore.

 MISCELLANEOUS/PERSONAL
- Married Hayley... Attended Ohio State University. Was 20-9 w/ a 2.86 ERA from 2005-07. Is a 2004 graduate of Marion Local High School in Maria Stein, Ohio.
 Was selected by Pittsburgh in the 18th round in 2004 and Texas in the 22nd round in 2006, but did not sign.

								CA	REE	R PLAYIN	IG REC	ORD								
YEAR	CLUB	W-L	PCT	ERA	G	GS	CG	SHO	sv	IP	Н	R	ER	HR	НВ	BB-I	SO	WP	BK	AVG
2007	Eugene	3-0	1.000	1.46	8	3	0	0	0	24.2	18	6	4	2	0	2-0	26	0	0	.194
	Fort Wayne	1-2	.333	3.33	5	5	0	0	0	27.0	29	13	10	2	2	5-0	30	0	0	.269
	Lake Elsinore	1-1	.500	7.71	2	1	0	0	0	7.0	10	6	6	1	1	1-0	5	0	0	.357
2008	Lake Elsinore	3-6	.333	6.84	17	15	0	0	0	72.1	97	61	55	8	0	23-0	60	2	0	.323
	Fort Wayne	3-3	.500	2.89	10	10	0	0	0	56.0	52	19	18	6	3	9-0	40	2	0	.265
2009	Lake Elsinore	8-2	.800	2.34	14	14	1	0	0	88.1	73	24	23	3	5	17-0	80	2	1	.241
	San Antonio	3-2	.600	3.70	9	9	0	0	0	41.1	38	21	17	3	2	15-1	32	2	0	.227
2010	San Antonio	5-1	.833	2.40	10	8	1	0	0	56.1	41	18	15	2	2	12-0	44	2	1	.200
	Portland	5-0	1.000	2.97	9	9	0	0	0	57.2	42	22	19	6	0	17-0	44	0	0	.201
	San Diego	1-1	.500	4.08	4	3	0	0	0	17.2	17	8	8	3	1	6-0	18	0	0	.246
2011	San Diego	6-10	.375	3.29	46	17	0	0	0	139.2	105	54	51	12	2	44-3	154	5	2	.209
2012	San Diego	3-1	.750	2.61	5	5	0	0	0	31.0	28	10	9	1	0	8-0	23	0	0	.233
2013									DID NO	T PITCH D	UE TO IN	JURY								
2014									DID NO	T PITCH D	UE TO IN	JURY								
2015	Lake Elsinore	0-0	.000	3.00	3	3	0	0	0	3.0	1	1	1	0	0	0-0	1	0	0	.125
	San Antonio	0-0	.000	6.00	3	0	0	0	0	3.0	1	2	2	1	1	3-0	2	0	0	.111
	El Paso	0-0	.000	0.00	1	0	0	0	0	1.0	1	0	0	0	0	1-0	1	0	0	.259
2016	PITTSBURGH	0-1	.000	9.35	9	0	0	0	0	8.2	15	9	9	2	1	11-2	9	0	0	.385
	Indianapolis	1-0	1.000	2.45	11	0	0	0	1	18.1	17	5	5	2	2	3-0	29	1	0	.233
	Jupiter		.000	0.00	1	1	0	0	0	1.0	0	0	0	0	0	0-0	2	0	0	.000
	Jacksonville		.000	0.00	2	0	0	0	0	4.0	5	0	0	0	1	0-0	3	0	0	.294
	New Orleans	0-0	.000	0.00	1	0	0	0	0	1.0	0	0	0	0	0	0-0	1	0	0	.000
MINOR T	OTALS	33-17	.660	3.41	106	78	2	0	1	462.0	425	198	175	36	19	108-1	400	11	2	.245
MLB TO	TALS	10-13	.435	3.52	64	25	0	0	0	197.0	165	81	77	18	4	69-5	204	5	2	.226

JUAN MINAYA - RHP





Given Name: Juan Gustavo Minaya

Bats: Right Throws: Right Height: 6-4 Weight: 210

Opening Day Age: 26 (September 18, 1990)

Birthplace/Residence: Imbert, Puerto Plata, D.R./Maimon, D.R.

First Pro Contract: Houston Astros, signed as a non-drafted free agent, September 3, 2008.

Sox Acquisition: Claimed off waivers from Houston Astros, June 22, 2016.

Major League Service: 32 days.

Contract Status: Signed through 2017.

2016 SEASON

- Started the season in the Houston Astros organization before being claimed off waivers by the White Sox on 6/22.
- Finished the season in the White Sox bullpen, making 11 appearances in his major-league debut.
- Opened his career by making seven consecutive scoreless appearances from 9/1-20 (7.2 IP).
- Became the first White Sox reliever to begin his career with seven-plus straight scoreless outings since Sergio Santos made 12 straight (11.1 IP) in 2010.
- Was recalled from Charlotte on 9/1 and made his major league debut that night at Minnesota (1.0 scoreless IP).
- Worked 0.2 scoreless IP in his U.S. Cellular Field debut on 9/10 vs. Kansas City.
- Combined to go 5-6 with a 4.50 ERA (21 ER/52.0 IP), one save and 47 strikeouts over 34 games between Charlotte and Triple-A Fresno in the Astros system.
- Opened the 2016 season with Fresno and made 17 appearances (seven scoreless) ... struck out four on 4/22 vs. Salt Lake City and 5/20 at Memphis.
- Was designated for assignment by the Astros on 6/20 and claimed off waivers by the Sox on 6/22.
- Was assigned to the Knights, where he limited right-handers to a .159 average (10-63) over 17 appearances.
- Won three consecutive decisions over a five-game span from 7/9-31 ... earned his only save on 8/6 vs. Norfolk.
- Worked at least 2.0 IP in each of his final three outings with Charlotte ... earned his final win on 8/24 vs. Durham (2.0 IP).
- Appeared in 12 games with Cibao in the Dominican Winter League, posting a 2.16 ERA (2 ER/8.1 IP) and 10 strikeouts.

2015 SEASON

- Combined to go 1-0 with a 2.80 ERA (17 ER/54.2 IP) and 59 strikeouts in 35 games between Triple A Fresno (6 G) and Double A Corpus Christi (29 G).
- Began the year with Corpus Christi, going 1-0 with a 3.25 ERA (16 ER/44.1 IP) and 48 strikeouts...made his Triple A debut on Aug. 22 with Fresno.
- Ended up tossing 10.1 innings at Triple A, allowing just one run (0.87 ERA) with 11 strikeouts and a .188 opponent batting average at the level.
- Following a rough May (6.00 ERA), posted a 2.17 ERA (11 ER/45.2 IP) with 51 strikeouts over his last 26 games of the season.
- Was added to the Astros 40-man roster on Nov. 20...pitched for Gigantes del Cibao in the Dominican Winter League during the offseason.

2014 SEASO

- Made 35 appearances between two levels in the Astros system, going 2-3 with a 4.22 ERA (25 ER/53.1 IP) and 64 strikeouts.
- Began the year at Class A Advanced Lancaster where he posted a 4.40 ERA (22 ER/45 IP) and 53 strikeouts in 29 games (1 start).
- Was named the JetHawks Pitcher of the Month for June after posting a 0.96 ERA (1 ER/9.1 IP) with 10 strikeouts and a .176 OPP BA in six June outings.
- Moved up to Double A Corpus Christi on Aug. 13...pitched to a 3.12 ERA (3 ER/8.2 IP) and 11 punchouts in six games with the Hooks.

PREVIOUS SEASONS

- 2013: Spent the entire year at Class A Quad Cities, going 3-6 with eight saves, a 4.77 ERA (29 ER/54.2 IP) and 57 strikeouts in 24 games (5 starts).
- 2012: Made 17 appearances for Class A Short Season Tri-City, going 2-2 with a 4.66 ERA (19 ER/36.2 IP) and 31 strikeouts.
- 2011: Pitched at Class A Lexington for the second straight season, going 1-5 with a 6.90 ERA (59 ER/77 IP) and 76 strikeouts in 28 games (9 starts).
- 2010: Made his full-season debut, starting 26 games at Class A Lexington...posted a 4-12 record with a 4.79 ERA (68 ER/127.2 IP) and 96 strikeouts.
- 2009: In his professional debut, made 12 starts for the Rookie Level GCL Astros, going 3-3 with a 4.27 ERA (25 ER/52.2 IP).

MISCELLANEOUS/PERSONAL

■ Single ... Graduated from Anacaona Maimón High School in 2008.

								CA	REE	R PLAYIN	IG REC	ORD								
YEAR	CLUB	W-L	PCT	ERA	G	GS	CG	SHO	SV	IP	Н	R	ER	HR	НВ	BB-I	so	WP	BK	AVG
2009	GCL Astros	3-3	.500	4.27	12	12	0	0	0	52.2	45	30	25	1	6	18-0	30	0	9	.231
2010	Lexington	4-12	.250	4.79	26	26	0	0	0	127.2	111	80	68	7	21	73-0	96	0	22	.236
2011	Lexington	1-5	.167	6.90	28	9	0	0	1	77.0	89	66	59	6	5	57-0	76	1	10	.299
2012	Tri-City	2-2	.500	4.66	17	2	0	0	0	36.2	34	21	19	0	4	17-0	31	0	3	.238
2013	Quad Cities	3-6	.333	4.77	24	5	0	0	8	54.2	63	34	29	5	4	23-1	57	0	3	.285
2014	Corpus Christi	0-0	.000	3.24	6	0	0	0	0	8.1	9	3	3	1	0	4-0	11	0	1	.265
	Lancaster	2-3	.400	4.40	29	1	0	0	1	45.0	43	25	22	6	0	22-1	53	1	5	.247
2015	Fresno	0-0	.000	0.87	6	0	0	0	0	10.1	6	1	1	0	1	5-0	11	0	1	.188
	Corpus Christi	1-0	1.000	3.25	29	0	0	0	1	44.1	43	16	16	2	5	16-0	48	0	9	.259
2016	WHITE SOX	1-0	1.000	4.35	11	0	0	0	0	10.1	10	6	5	0	2	5-0	6	0	0	.250
	Charlotte	4-3	.571	3.38	17	0	0	0	1	26.2	23	11	10	2	1	10-2	28	0	0	.266
	Fresno	1-3	.250	3.91	17	0	0	0	0	25.1	25	15	11	1	1	10-1	19	0	0	.225
MINOR T	OTALS	21-37	.362	4.65	211	55	0	0	12	508.2	491	302	263	31	48	255-5	460	2	63	.254
MLB TOT	ALS	1-0	1.000	4.35	11	0	0	0	0	10.1	10	6	5	0	2	5-0	6	0	0	.250



YOAN MONCADA - INF





Given Name: Yoan Moncada (yoe-AHN mon-KAH-duh)
Bats: Switch
Height: 6-2
Weight: 220

Opening Day Age: 21 (May 27, 1995)

Birthplace/Residence: Cienfuegos Cuba/Gulfport, Fla.

First Pro Contract: Boston Red Sox, signed as a free agent, March 12, 2015.

Sox Acquisition: Obtained from the Boston Red Sox with OF Luis Alexander Basabe, RHP Victor Diaz and

RHP Michael Kopech in exchange for LHP Chris Sale, December 6, 2016.

Major League Service: 31 days.

Contract Status: Signed through 2017.

2017 SEASON

- Enters the season ranked by Baseball America and MLB.com as the No. 2 Prospect in baseball.
- Also is rated by Baseball America as the Sox Best Hitter for Average, Fastest Baserunner, Best Athlete and Best Infield Arm.
- Attended a player symposium hosted by Major League Baseball and the MLBPA in Washington D.C. in January.
- Participated in a hitters mini-camp in Glendale, Ariz. in January.

2016 SEASON

- Was named *Baseball America*'s Minor League Player of the Year after combining to hit .294/.407/.511 with 31 doubles, six triples, 15 home runs, 62 RBI, 72 walks, 94 runs scored and 45 stolen bases over 106 games between Class A Salem and Class AA Portland in the Red Sox organization.
- Tied for fifth in the minor leagues in steals and tied for 11th in runs scored.
- Made his major-league debut with Boston in September ... appeared in eight games with the Red Sox, including four starts at third base.
- His contract was purchased from Class AA Portland on 9/2 and debuted that night at Oakland as a defensive replacement at third base in the seventh.
- Made his first start on 9/3 at the A's, going 2-5 with a double, RBI and two runs scored ... collected his first hit and RBI off Daniel Mengden.
- First player to earn Baseball America's top minor-league honor as a member of the Red Sox, as well as the first Cuban native to win the award in its 36-year history.
- Led Red Sox farmhands in steals; ranked among the organizational leaders in runs scored (2nd) and extra-base hits (T2nd, 52), homers (4th) and average (6th).
- Opened the season with Salem and was named to the Carolina League mid and postseason All-Star teams.
- Reached base safely in each of his first 20 games, including a 15-game hitting streak from 4/10-26 (.351, 20-57)
- Was promoted to Portland on 6/21 ... batted .307 (27-88) with seven home runs, 18 RBI and 21 runs scored over 18 games in July for the Sea Dogs.
- Was named MVP of the All-Star Futures Game on 7/10 in San Diego ... started at second base for the World Team and hit a go-ahead, two-run homer in the eighth.
- Played for Surprise in the Arizona Fall League, hitting .292 (7-24) with one homer, three RBI & six runs over six games before suffering a sprained left thumb.
- Following the season, was ranked by Baseball America as the No. 2 Prospect, Fastest Baserunner and Best Athlete in the Red Sox organization.
- Entered the season rated by MLB.com as the No. 1 Prospect

2015 SEASON

- Made his professional debut with Class A Greenville after signing with the Red Sox as an international free agent.
- Was named the Red Sox Minor League Base Runner of the Year after leading the organization with 49 stolen bases in 52 attempts (94.2 percent).
- Was named to the South Atlantic League postseason All-Star team.
- Led Greenville in OPS (.817), steals, and walks (42) and ranked among team leaders in runs scored (3rd, 61), triples (T2nd, 3) and home runs (4th, 8).
- Batted .310/.415/.500 as a leadoff hitter, recording 16 doubles, two triples, seven home runs, 34 walks and seven hit-by-pitches.
- Hit .310 (31-100) with a .381 on-base and .570 slugging percentage vs. left-handed pitchers.
- Was named the Red Sox Minor League Base Stealer of the Month for July (13-14) and August/September (27-29).
- Reached base safely in 24 consecutive games from 7/12-8/15, hitting .340 (32-94) with eight doubles, five homers and a .585 slugging percentage.
- Hit an inside-the-park home run on 7/15 vs. Augusta.
- Scored a run in 17 of his first 21 games after the All-Star break (25 total).
- Recorded multiple hits and scored multiple runs in four consecutive games from 7/12-16 (homered in first three).
- Scored at least one run in seven consecutive games from 8/18-28 (11 total) ... stole three bases on 8/27 vs. Greensboro.
- Following the season, was ranked by Baseball America as the Best Prospect in the Red Sox organization and the SAL.
- Was rated by the publication as the Best Athlete, Fastest Baserunner and Possessing the Best Infield Arm in the Boston system.

2012-13 SEASONS

- Played two seasons for Cienfuegos in Cuba's Serie Nacional ... was exclusively a second baseman for Cienfuegos; was a teammate of Jose Abreu in 2012-13.

 MISCELLANEOUS/PERSONAL
- Single ... has one son: Robinson ... named his son after his favorite baseball player, Seattle's Robinson Cano...Twitter: @ymoncada19.
- Received a record \$31.5-million signing bonus from Boston.
- Represented Cuba in the following international tournaments: 18U World Championships in Taiwan (September 2013), World Port Tournament in the Netherlands (July 2013), 16U World Championships in Mexico (August 2011) and the COPABE Pan American 16U Championship in Mexico in October 2010.

CAREER PLAYING RECORD																						
YEAR	CLUB	AVG	G	AB	R	Н	TB	2B	3B	HR	RBI	SH	SF	НВ	ВВ	SO	SB	CS	OBP	SLG	Е	
2012	Cienfuegos	.283	56	138	26	39	48	4	1	1	15	3	0	11	20	35	13	5	.414	.348	9	
2013	Cienfuegos	.273	45	165	32	45	67	7	3	3	13	6	0	4	20	34	8	6	.365	.406	7	
2015	Greeneville	.278	81	306	61	85	134	19	3	8	38	2	3	10	42	83	49	3	.380	.438	23	
2016	Salem	.307	61	228	57	70	113	25	3	4	34	3	3	5	45	60	36	8	.427	.496	11	
	Portland	.277	45	177	37	49	94	6	3	11	28	1	0	2	27	64	9	4	.379	.531	9	
	BOSTON	.211	8	19	3	4	5	1	0	0	1	0	0	0	1	12	0	0	.250	.263	1	
CUBAN	I LEAGUE TOTALS	.277	101	303	58	84	115	11	4	4	28	9	0	15	40	69	21	11	.388	.380	16	
MINOR	TOTALS	.287	187	711	155	204	341	50	9	23	100	6	6	17	114	207	94	15	.395	.480	43	
MLB TO	DTALS	.211	8	19	3	4	5	1	0	0	1	0	0	0	1	12	0	0	.250	.263	1	
*Italics	Italics indicates independent or foreign league.																					

EL'HAJJ MUHAMMAD - RHP





Given Name: El'Hajj M. Muhammad

Bats: Right Throws: Right Height: 6-2 Weight: 235

Opening Day Age: 25 (July 7, 1991)

Birthplace/Residence: New Brunswick, N.J./Mesa, Ariz.

First Pro Contract: Cincinnati Reds, selected in the 49th round of the 2010 MLB Amateur Draft.

Sox Acquisition: Signed as a minor league free agent December 14, 2016.

Major League Service: None.

2016 SEASON

■ Went a combined 3-1 with a 4.27 ERA (28 ER/59.0 IP) and 44 strikeouts over 40 appearances (three starts) between Class A Daytona, Class AA Pensacola and Class AAA Louisville in the Cincinnati organization.

2015 SEASON

■ Ranked second in the Reds system and third in the Florida State League with 17 saves.

2014 SEASON

- Combined to go 0-3 w/ a 3.65 ERA (10 ER/24.2 IP) & 23 strikeouts in 20 appearances (two starts) between the Arizona Rookie League Reds and Class A Bakersfield.
- Missed a majority of the season due to a left knee injury.

PREVIOUS SEASONS

- 2013: Selected to the California League midseason All-Star team.
- 2012: Went 0-3 with a 3.23 ERA in 38 games (53.0 IP) for Class-A Dayton.
- 2011: Went 2-2 with a 4.70 ERA in 19 games (44.0 IP) for rookie affiliate Billings.
- 2010: Went a combined 1-0 with a 2.02 ERA (9 ER/40.0 IP) and 49 strikeouts over 16 outings (one start) between Advanced Rookie Billings and the AZL Reds in his first professional season.

- Attended Morris County Community College in Randolph, N.J. ... majored in business and marketing ... lettered in both baseball and basketball.
- Is a 2009 graduate of Franklin High School in Somerest, N.J. ... brother, Jeremiah, plays in the Dodgers organization.

								CA	REE	R PLAYIN	IG REC	ORD								
YEAR	CLUB	W-L	PCT	ERA	G	GS	CG	SHO	sv	IP	Н	R	ER	HR	НВ	BB-I	SO	WP	BK	AVG
2010	Billings	0-0	_	4.91	2	1	0	0	0	7.1	9	5	4	1	2	4-0	5	0	1	.310
	AZL Reds	1-0	1.000	1.38	14	0	0	0	0	32.2	24	9	5	1	2	16-0	44	4	1	.205
2011	Billings	2-2	.500	4.70	19	0	0	0	0	44.0	46	23	23	1	3	18-0	45	9	1	.267
2012	Dayton	0-3	.000	3.23	38	0	0	0	2	53.0	47	20	19	6	0	27-1	48	3	0	.246
2013	Bakersfield	1-0	1.000	1.82	22	0	0	0	5	24.2	10	5	5	2	3	19-1	34	2	1	.133
2014	Bakersfield	0-2	.000	3.68	17	1	0	0	0	22.0	22	11	9	1	1	18-0	20	1	0	.275
	AZL Reds	0-1	.000	3.38	3	1	0	0	0	2.2	2	1	1	0	0	1-0	3	0	0	.250
2015	Daytona	6-6	.500	2.96	52	0	0	0	17	54.2	43	23	18	1	3	43-2	42	8	1	.214
2016	Louisville	0-0	_	6.00	1	1	0	0	0	3.0	6	2	2	0	0	4-0	2	0	0	.500
	Pensacola	2-1	.667	3.94	33	2	0	0	0	48.0	47	27	21	4	2	19	35	0	0	.254
	Daytona		1.000	5.63	6	0	0	0	0	8.0	10	5	5	2	0	2-0	7	0	0	.303
MINOR TO	OTALS	13-15	.464	3.36	207	6	0	0	24	300.0	266	131	112	19	16	171-4	285	27	51	.241



ROBERTO PENA - C





Given Name: Roberto Alexander Peña

Bats: Right Throws: Right Height: 6-0 Weight: 225

Opening Day Age: 24 (June 8, 1992)
Birthplace/Residence: Caguas, Puerto Rico.

First Pro Contract: Houston Astros, selected in the seventh round, June 2010 First-Year Player Draft.

Sox Acquisition: Signed as a free agent, December 1, 2016.

Major League Service: None.

Contract Status: Signed through 2017.

2016 SEASON

- Spent most of the season with Class AA Corpus Christi (59 games) but also played with Class AAA Fresno (15).
- Combined to hit .235 (60-255) with 12 doubles, eight home runs and 25 RBI. Threw out 42.3 percent (22-52) of attempted basestealers.
- Opened the season with Fresno and hit .226 (12-53) before being transferred to the Hooks on 5/16.
- Started at second base in his Corpus Christi debut on 5/16 vs. San Antonio ... his remaining appearances were at catcher.
- Recorded a multihomer game on 6/13 vs. San Antonio; hit .225 (20-89) with six doubles & four RBI over 27 games with Santurce in the Puerto Rican Winter League.

2015 SEASON

- Was named to the Texas League midseason All-Star team with Corpus Christi.
- Opened the season at extended spring training before joining Corpus Christi on 4/17.
- Recorded hits in 11 of his first 12 games, going 16-42 (.381) with six RBI and four walks.
- Posted a season-long, 10-game hitting streak from 4/21-5/9.
- Went 0-1 as a defensive replacement for the South Division team in the TL All-Star Game.
- Played for Team Puerto Rico in the Pan Am Games from 7/10-19.
- Appeared in 16 games with Caguas and eight with Santurce in the PWL following the season

2014 SEASON

- Appeared in 95 games (93 at catcher) with Lancaster, who went on to win the California League title.
- Led CL catchers in fielding percentage (.996, 3 E/842 TC), caught stealing % (56.5, 52-92), games caught, total chances, putouts (755) and double plays (9).
- Was tabbed by Baseball America as the Best Defensive Catcher in the CL.
- Was named a mid and postseason CL All-Star.
- Batted .345 (19-55) with four doubles, a .424 on-base percentage, .473 slugging percentage and .897 OPS in June.
- Appeared in eight CL postseason games.
- Played for Caguas in the PWL following the season.
- Following the season, was named a MiLB.com Organizational All-Star and Rawlings Gold Glove winner.

PREVIOUS SEASONS

- 2013: Spent the season with Midwest League champion Class A Quad Cities ... led the MWL by throwing out 51.8 percent (43-83) of attempted basestealers.
- 2013: Recorded a club season-high 12-game hitting streak from 4/16-5/6, going 17-46 (.370) with a homer and seven RBI.
- 2012: Combined to hit .237 (70-295) with 16 doubles, three homers and 33 RBI in 82 games with Lexington and Class AA Lancaster.
- 2012: Threw out 34-107 (31.8 percent) of attempted base-stealers between the two clubs.
- 2012: Batted .329 (25-76) over 20 June games before being promoted to Lancaster on 7/16.
- 2012: Hit .188 (9-48) with one home run and eight RBI in 18 games with Caguas of the PWL.
- 2012: Entered the season rated by Baseball America as the Best Defensive Catcher in the Houston system.
- 2011: Spent the entire season with Class A Lexington. Threw out 38.6 percent of attempted base-stealers.
- 2011: Entered the season rated by Baseball America as the Best Defensive Catcher in the Astros system.
- 2010: Combined to hit .227 (32-141) with six doubles, one triple and 17 RBI over 39 combined games between the Gulf Coast League Astros, Rookie League Greeneville and Lexington in his first professional season. Threw out 44.2 percent (23-52) of attempted base-stealers.
- 2010: Was rated by Baseball America as the Best Defensive Catcher in the Houston organization.
- 2010: Appeared in his first game one day after turning 18.

- Single ... Twitter: @RobPen10.
- Is a 2010 graduate of Eloisa Pascual High School in Caguas, Puerto Rico ... was converted from a shortstop to a catcher while in high school.
- Father, Bert, played six major-league seasons with the Houston Astros from 1981-87.

	CAREER PLAYING RECORD																					
YEAR	CLUB	AVG	G	AB	R	Н	TB	2B	3B	HR	RBI	SH	SF	НВ	BB	SO	SB	CS	OBP	SLG	E	
2010	GCL Astros	.256	23	78	5	20	26	4	1	0	11	1	2	0	5	10	0	0	.294	.333	3	
	Greeneville	.191	12	47	4	9	10	1	0	0	5	0	0	1	1	10	0	0	.224	.213	1	
	Lexington	.188	4	16	1	3	4	1	0	0	1	0	0	0	0	4	0	1	.188	.250	0	
2011	Lexington	.217	82	281	31	61	87	11	0	5	33	4	3	2	18	58	0	0	.266	.310	8	
2012	Lexington	.245	61	220	21	54	72	12	0	2	22	5	3	1	10	43	1	2	.278	.327	4	
	Lancaster	.213	21	75	10	16	23	4	0	1	11	2	1	0	5	15	0	0	.259	.307	5	
2013	Quad Cities	.249	86	325	43	81	115	19	0	5	32	4	2	1	22	52	2	0	.297	.354	6	
2014	Lancaster	.249	93	350	48	87	145	19	0	13	54	1	5	6	25	63	1	2	.306	.414	3	
2015	Corpus Christi	.237	74	257	25	61	74	10	0	1	22	5	1	1	16	37	1	0	.284	.288	4	
2016	Corpus Christi	.238	59	202	29	48	83	11	0	8	20	5	2	2	6	34	0	0	.264	.411	2	
	Fresno	.226	15	53	4	12	13	1	0	0	5	1	0	1	5	8	0	0	.305	.245	7	
MINOR	TOTALS	.228	530	1904	221	452	652	93	1	35	216	28	19	15	113	334	5	5	.270	.313	43	



JAKE PETER - INF





Given Name: Jacob Winfield Peter

Bats: Left Throws: Right Height: 6-0 Weight: 200

Opening Day Age: 24 (April 5, 1993)

Birthplace/Residence: Mason City, Iowa/Mason City, Iowa.

First Pro Contract: White Sox.

Sox Acquisition: Drafted in the 7th round of the 2014 MLB June Amateur Draft from Creighton University.

Major League Service: None.

2016 SEASON

- Batted a combined .283 (136-481) with 27 doubles, six home runs, 53 RBI, eight stolen bases and 57 runs scored over 130 games between Class AA Birmingham and Class AAA Charlotte.
- Named a Southern League midseason All-Star. Entered the season rated by Baseball America as having the Best Strike-Zone Discipline in the White Sox organization.
- Participated in the White Sox hitters minicamp at Camelback Ranch in Glendale, Ariz. from 1/4-7.

2015 SEASON

- Tied for third in the Carolina League in hits (129) and ranked fourth in runs (76) at Class A Winston-Salem ... was named to CL postseason All-Star team.
- Went 1-11 (.091) with a walk and two runs scored over three games in the CL playoffs.
- Batted .309 (17-55) with three doubles and four RBI in 15 games for Glendale in the Arizona Fall League.

2014 SEASON

- Hit .332 (80-241) w/ 15 doubles, seven triples, two home runs, 26 RBI & 34 runs scored over 60 G between Advanced Rookie Great Falls and Winston-Salem.
- Tied for third in the Pioneer League with six triples.
- Led Great Falls in average (.368), triples and on-base percentage (.444).
- Was named to the PL postseason All-Star Team ... collected a 13-game hitting streak from 6/27-7/12 (.423, 22-52).
- Recorded six hits on 8/1 vs. Billings (17 innings), establishing a team record. Was rated by Baseball America as the Best Pure Hitter in the White Sox draft class.

- Attended Creighton University ... earned MVC Second-Team All-Conference and Big East First-Team All-Conference.
- Graduated from Mason City (Iowa) High School in 2011 ... lettered in baseball, basketball, football and track.

	CAREER PLAYING RECORD																					
YEAR	CLUB	AVG	G	AB	R	Н	TB	2B	3B	HR	RBI	SH	SF	НВ	BB	so	SB	cs	OBP	SLG	E	
2014	Great Falls	.388	37	152	26	59	88	11	6	2	21	0	2	4	13	13	1	1	.444	.579	7	
	Winston-Salem	.236	23	89	8	21	27	4	1	0	5	0	0	1	4	13	1	0	.277	.303	1	
2015	Winston-Salem	.260	130	497	76	129	173	25	5	3	57	4	6	2	53	89	23	3	.330	.348	14	
2016	Birmingham	.304	68	253	27	77	103	14	0	4	29	0	5	2	31	52	5	1	.378	.407	1	
	Charlotte	.259	62	228	30	59	78	13	0	2	24	1	1	3	17	44	3	1	.317	.342	8	
MINOR	RTOTALS	.283	320	1219	167	345	469	67	12	11	136	14	5	12	118	211	33	6	.348	.385	31	





MATT PURKE - LHP





Given Name: Matthew Taylor Purke

Bats: Left Throws: Left Weight: 215

Opening Day Age: 26 (July 17, 1990)

Birthplace/Residence: Nacogdoches, Texas/Houston, Texas

First Pro Contract: Washington Nationals, selected in the third round, June 2011 First-Year Player Draft.

Sox Acquisition: Signed as a free agent, November 21, 2015

Major League Service: 114 days.

Contract Status: Signed through 2017.

2016 SEASON

- Made 26 relief appearances with Class AAA Charlotte and 12 with the White Sox in his major-league debut.
- Recorded a 2.70 ERA (4 ER/13.1 IP) with 10 strikeouts at home for the Sox, compared to 13.50 (7 ER/4.2 IP) on the road.
- Limited left-handers to a .167 average (2-12), compared to a .300 (18-60) mark vs. right-handers.
- His contract purchased from Charlotte on 5/13 ... made his major-league debut on 5/20 vs. Kansas City, working 1.1 scoreless IP.
- Surrendered three earned runs on four hits over 2.2 IP on 6/14 vs. Detroit. Runs were his first allowed at home after working 9.0 scoreless IP to start the season.
- Faced two batters without recording an out on 6/29 vs. Minnesota ... was optioned to Charlotte following the game for the remainder of the season.
- Limited opponents to a .210 average (30-143) with the Knights, including a .105 mark (4-38) vs. left-handers.
- Owned a sub-2.00 ERA in May (1.80, 1 ER/5.0 IP) and August (1.38, 2 ER/13.0 IP).
- Lowered his ERA from 4.34 (9 ER/18.2 IP) in the first half to 2.75 (6 ER/19.2 IP) after the break.
- Opponents hit just .100 (2-20) with RISP/two outs.

2015 SEASON

- Went 3-6 with a 4.36 ERA (31 ER/64.0 IP) over 20 appearances (15 starts) between Class A Hagerstown, Class A Potomac and Class AA Harrisburg.
- Opened the season on the disabled list to continue his recovery from Tommy John surgery in 2014.
- Made his season debut with Hagerstown on 5/28 vs. Kannapolis, working 4.0 IP.
- Was transferred to Potomac and made two starts before finishing the season with Harrisburg (eight starts).
- Each of his first five appearances with the Senators came as a starter ... allowed just two home runs in 24.1 IP.
- Was on the Harrisburg disabled list from 8/19-28 with a sprained left ankle.

2014 SEASON

- Was limited to just eight starts with Harrisburg due to Tommy John surgery on his left elbow.
- Was placed on the disabled list on 5/19 with a strained left elbow and missed the remainder of the season.
- Underwent Tommy John surgery on 6/13 ... the operation was performed by Dr. James Andrews ... was transferred to Washington's 60-day disabled list on 7/25.

PREVIOUS SEASONS

- 2013: Went 6-4 with a 4.50 ERA (38 ER/90.0 IP) and 82 strikeouts over 18 combined starts between Hagerstown and Potomac.
- 2013: Began the season on the disabled list with left shoulder bursitis ... made his season debut on 5/29 and did not miss a start over the remainder of the season.
- 2013: Made six starts with Mesa in the Arizona Fall League.
- 2012: Made just three appearances in his full-season professional debut ... started the season on the Potomac disabled list with a strained left shoulder.
- 2012: Appeared in 3 G from 5/30-6/10 before being placed on the disabled list on 6/11. Missed the rest of the season, underwent left shoulder surgery on 8/22.
- 2011: Appeared in seven games with Scottsdale in the AFL ... five of his appearances were scoreless.

COMMUNITY INVOLVEMENT

■ In 2017, participated in a home run derby with patients at the Ronald McDonald House

- Married Sophie ... has one daughter: Finley... Twitter: @mattpurke47.
- Attended Texas Christian University from 2010-11, where he went 21-1 with a 2.61 ERA in 31 games (29 starts).
- Was selected as the consensus national Freshman of the Year in 2010. Went 16-0 w/ a 3.02 ERA in 20 games, helping TCU reach the College World Series.
- Also was named Louisville Slugger Second-Team All-American and Freshman Pitcher of the Year, and Baseball America National Freshman of the Year.
- Is a 2009 graduate of Klein (Texas) High School, where he went 4-2 with a 1.18 ERA as a senior.
- Was 12-1 with a 0.37 ERA (76.2 IP) and 147 strikeouts in his junior season.
- Was selected by Texas in the first round (14th overall) of the 2009 draft but did not sign.

								CA	REEF	R PLAYIN	IG REC	ORD								
YEAR	CLUB	W-L	PCT	ERA	G	GS	CG	SHO	SV	IP	Н	R	ER	HR	HB	BB-I	SO	WP	BK	AVG
2012	Hagerstown	0-2	.000	5.87	3	3	0	0	0	15.1	15	11	10	1	1	12-0	14	3	0	.263
2013	Hagerstown	1-1	.500	2.48	6	6	0	0	0	29.0	25	9	8	3	1	7-0	41	1	0	.229
	Potomac	5-3	.625	4.43	12	12	0	0	0	61.0	67	36	30	3	4	18-0	41	9	1	.284
2014	Harrisburg	1-6	.143	8.04	8	8	0	0	0	31.1	42	32	28	5	1	18-0	22	2	1	.331
2015	Hagerstown	2-3	.400	3.03	8	8	0	0	0	32.2	34	16	11	1	1	9-0	21	1	1	.272
	Potomac	0-0	.000	3.86	2	2	0	0	0	7.0	5	3	3	1	0	1-0	3	0	0	.200
	Harrisburg	1-3	.250	6.29	10	5	0	0	0	24.1	33	21	17	2	1	7-0	19	1	0	.330
2016	Charlotte	0-0	.000	3.52	26	1	0	0	2	38.1	30	20	15	4	1	23-0	38	10	0	.210
	WHITE SOX	0-1	.000	5.50	12	0	0	0	0	18.0	20	12	11	0	0	12-0	15	2	0	.278
MINOR T	OTALS	10-18	.357	4.59	75	45	0	0	2	239.0	251	148	122	20	10	95-0	199	27	3	.272
MLB TO	TALS	0-1	.000	5.50	12	0	0	0	0	18.0	20	12	11	0	0	12-0	15	2	0	.278



KEVAN SMITH - C





Given Name: Kevan Alan Smith

Bats: Right Throws: Right Weight: 230

Opening Day Age: 28 (June 28, 1988) Birthplace/Residence: Pittsburgh, Pa. First Pro Contract: White Sox.

Sox Acquisition: Selected in seventh round, June 2011 First-Year Player Draft.

Major League Service: 61 days.

Contract Status: Signed through 2017.

2016 SEASON

- Spent most of the season with Class AAA Charlotte before finishing with the White Sox
- Appeared in seven games (four starts) with the Sox ... threw out 1-2 attempted base-stealers ...
- White Sox pitchers owned a 4.82 ERA (15 ER/28.0 IP) when he was behind the plate.
- Was recalled from Class AAA Charlotte on 4/24, replacing Alex Avila on the 25-man roster.
- Was scratched from his scheduled major-league debut on 4/25 at Toronto and placed on the 15-day disabled list on 4/26 (retro to 4/24) with sacroiliac joint dysfunction ... was reinstated from the disabled list and optioned to Charlotte on 5/22.
- Was recalled by the Sox on 9/1 and made his major-league debut that night at Minnesota. Entered the game as a defensive replacement at catcher and went 0-1.
- Made his first start on 9/3 at the Twins, going 0-4 as the designated hitter ... started at catcher on 9/4 at Target Field, going 0-3 with a run scored.
- Recorded his first major-league hit on 9/17 at Kansas City, a single off Dillon Gee.
- Spent most of the season as Charlotte's starting catcher ... threw out 39.5 percent (15-38) of attempted base-stealers.
- Did not play from 5/25-7/9 due to hip and knee injuries ... appeared in two games with the Arizona League White Sox from 7/10-11 before rejoining Charlotte.
- Hit safely in four of his last six games from 8/25-31 before joining the White Sox in September.

2015 SEASON

- Spent his fifth season in the White Sox organization at Class AAA Charlotte. Threw out 19.0 percent (19-82) of attempted base-stealers.
- Batted .296 (34-115) with four home runs and 19 RBI vs. left-handed pitchers (.240/2 HR/17 RBI against righties) ... posted a .299 (47-157) average on the road

2014 SEASON

- Ranked sixth in the organization in on-base percentage (.379) and seventh in average (.290) at Class AA Birmingham.
- Threw out 33.3 percent (35-105) of attempted base-stealers ... batted .342 (26-76) vs. left-handers.
- Reached base in a season-high 19 straight games from 5/5-30 ... compiled a season-high, 14-game hitting streak from 8/1-18 (.373, 19-51).
- Appeared in 12 games with Glendale of the Arizona Fall League, batting .244 (11-45) with four doubles and five RBI.
- Entered the season rated by Baseball America as the Best Defensive Catcher in the White Sox organization.

PREVIOUS SEASONS

- 2013: Spent the season with Class A Winston-Salem, appearing in 92 games at catcher and nine as the designated hitter.
- 2013: Ranked among the Sox organizational leaders in RBI (T7th, 73), runs scored (9th, 66), slugging (9th, .464), hits (10th, 110), and total bases (10th, 178).
- 2013: Batted .281 (98-349) at catcher, .317 (26-82) vs. left-handers, .314 (61-194) at home and .313 (62-198) in the second half.
- 2013: Hit safely in 11 of his final 12 games (seven multihit), batting .435 (20-46) with two homers, 10 RBI and seven runs scored.
- 2012: Appeared in 108 games between Class A Kannapolis and Winston-Salem, hitting .281 (117-417) with 30 doubles, 10 home runs, 83 RBI and 56 runs scored.
- 2012: Batted .301 (72-239) with six homers and 45 RBI at catcher ... threw out 33.3 percent (35-105) of attempted base-stealers.
- 2012: Was promoted to Winston-Salem on 7/25 ... collected five RBI in his Dash debut on 7/26 vs. Carolina.
- 2011: Split time between Advanced Rookie Bristol and Advanced Rookie Great Falls, hitting .355 (72-203) with nine homers and 48 RBI in 56 games.
- 2011: Was ranked by Baseball America as the No. 17 Prospect in the Pioneer League and No. 20 in the Appalachian League.
- 2011: Threw out 34.3 percent (23-67) of attempted base-stealers.
- 2011: Led Bristol with a .396 (38-96) average and .740 slugging percentage before being promoted.
- 2011: Named APPY Player of the Month for July & PL Batter of the Week for 7/18-24. Posted a 15-game hitting streak w/ Great Falls from 8/18-9/2 (.528, 28-53).

- Engaged to Jessica ... Twitter: @bass_slayer32.
- Graduated from the University of Pittsburgh ... batted .375 with 40 doubles, six triples, 19 home runs and 123 RBI at Pitt.
- Was named First-Team All-Big East in 2010 and 2011 ... led the league with a .396 average in 2011.
- Graduated in 2006 from Seneca Valley (Pa.) High School.

	CAREER PLAYING RECORD																				
YEAR	CLUB	AVG	G	AB	R	Н	ТВ	2B	3B	HR	RBI	SH	SF	НВ	ВВ	SO	SB	CS	OBP	SLG	E
2011	Bristol	.396	26	96	24	38	71	10	1	7	32	0	0	2	14	14	1	2	.482	.740	4
	Great Falls	.318	30	107	22	34	56	12	2	2	16	0	1	5	14	16	1	0	.417	.523	3
2012	Kannapolis	.282	86	340	48	96	143	26	0	7	60	1	4	9	25	62	0	1	.344	.421	7
	Winston-Salem	.273	22	77	8	21	38	4	2	3	23	0	3	1	5	17	0	0	.314	.494	2
2013	Winston-Salem	.286	101	384	66	110	178	26	3	12	73	2	3	15	38	66	4	1	.370	.464	9
2014	Birmingham	.290	106	389	45	113	170	21	3	10	48	2	3	9	46	68	1	1	.376	.437	10
2015	Charlotte	.260	97	319	41	83	118	13	2	6	36	5	2	5	29	66	0	1	.330	.370	7
2016	Charlotte	.219	49	183	18	40	73	9	0	8	24	2	1	3	16	36	0	0	.291	.399	2
	AZL White Sox	.200	2	5	2	1	4	0	0	1	2	0	0	0	2	2	0	0	.429	.800	0
	WHITE SOX	.125	7	16	2	2	2	0	0	0	0	0	0	0	0	6	0	0	.125	.125	0
MINOR	TOTALS	.282	519	1900	274	536	851	121	13	56	314	12	17	49	189	347	7	6	.359	.448	44
MLB T	OTALS	.125	7	16	2	2	2	0	0	0	0	0	0	0	0	6	0	0	.125	.125	0



GIOVANNI SOTO - LHP





Given Name: Giovanní Luis Soto

Bats: Left Throws: Left Weight: 210

Opening Day Age: 25 (May 18, 1991)
Birthplace/Residence: Carolina, Puerto Rico

First Pro Contract: Detroit Tigers, selected in the 21st round, June 2009 First-Year Player Draft.

Sox Acquisition: Claimed off waivers from Oakland, November 7, 2016.

Major League Service: 31 days.

Contract Status: Signed through 2017.

2016 SEASON

- Appeared in 33 games with Class AAA lowa in the Cubs organization, going 1-3 with a 5.14 ERA (28 ER/49.0 IP) and 55 strikeouts.
- Averaged 10.1 strikeouts per 9.0 IP.
- Opened the season in the Cleveland organization before being designated for assignment on 4/3.
- Was traded by the Indians to the Cubs in exchange for cash considerations on 4/11.
- His contract was purchased by the Cubs on 10/3 and was designated for assignment on 10/22.
- Was claimed off waivers by Oakland on 10/26 and claimed by the White Sox from the A's on 11/7.
- Appeared in nine games with Carolina in the Puerto Rican Winter League, going 4-3 with a 2.05 ERA (11 ER/48.1 IP).

2015 SEASON

- Spent most of the season w/ Class AAA Columbus, going 2-1 with a 2.68 ERA (16 ER/53.2 IP) & .187 (35-187) opponents average over a career-high 46 appearances.
- His contract was purchased from Columbus on 9/4 ... made his major-league debut on 9/5 at Detroit, working 0.1 scoreless IP.
- Retired all four batters in his second game on 9/8 at the White Sox.
- Limited right-handers to a .162 (18-111) average while lefties batted .224 (17-76) with no homers allowed with Columbus.
- Did not allow a run over his last nine games with the Clippers, tossed 8.2 IP with four hits allowed.
- Appeared in eight games for Carolina in the PRWL

2014 SEASON

- Spent the season with Class AA Akron, appearing in 37 games out of the bullpen.
- Limited left-handers to a .141 (10-71) average.
- Posted a 1.69 ERA (4 ER/21.1 IP) and 23 strikeouts over his last 15 appearances.
- Made 14 appearances (six starts) with Carolina in the PRWL, going 4-2 with a 2.20 ERA (11 ER/45.0 IP) and 45 strikeouts.

PREVIOUS SEASONS

- 2013: Was limited to nine appearances with Columbus due to lower back issues ... did not pitch after 5/23.
- 2012: Spent the entire season with Akron ... his two complete games tied for second in the Eastern League.
- 2012: Tossed a no-hitter on 7/15 vs. Altoona, the second in Aeros franchise history.
- 2012: Completed his season on 8/7 after reaching an IP limit.
- 2011: Missed a majority of the season due to left elbow inflammation ... was on Class A Kinston's disabled list from 6/6-8/23 with nerve irritation in the elbow.
- 2011: Owned a 3.02 ERA (19 ER/56.2 IP) prior to his elbow injury, including a 3-0 record with a 2.03 ERA (7 ER/31.0 IP) over six May starts.
- 2011: Appeared in three injury rehab assignment games with the Arizona Rookie League Indians in August.
- 2011: Played in 13 games with Carolina in the PRWL ... recorded a 3.95 ERA (6 ER/13.2 IP) with 12 strikeouts.
- 2010: Went 9-8 with a 2.93 ERA (37 ER/113.2 IP) and 107 strikeouts in 26 starts between Class A West Michigan in the Detroit organization and Class A Lake County in the Cleveland system.
- 2010: Was named to the MWL midseason All-Star team ... was named MWL Pitcher of the Week after tossing a shutout on 6/16 vs. Lake County.
- 2010: Was traded by the Tigers to the Indians on 7/28 in exchange for INF Jhonny Peralta ... finished the season with Lake County.
- 2010: Appeared in six games with Carolina in the PRWL ... went 1-0 with a 0.00 ERA (0 ER/6.2 IP) and four strikeouts.
- 2009: Was named "Tiger of the Year" after going 4-0 with a 1.18 ERA (6 ER/45.2 IP) over 13 appearances (six starts) in his professional debut with the GCLTigers.
- 2009: Appeared in three games in the PRWL ... owned a 2.25 ERA (1 ER/4.0 IP) and three strikeouts.

- Single ... has one son: Adrian.
- Attended Advanced Central College and Advanced Central College High School in Carolina, Puerto Rico.
- Was selected by Philadelphia in the 46th round of the 2008 First-Year Player Draft but did not sign.

	CAREER PLAYING RECORD																			
YEAR	CLUB	W-L	PCT	ERA	G	GS	CG	SHO	SV	IP	Н	R	ER	HR	HB	BB-I	SO	WP	BK	AVG
2009	GCL Tigers	4-0	1.000	1.18	13	6	0	0	1	45.2	33	7	6	0	0	20-0	37	2	0	.209
2010	West Michigan	6-6	.500	2.61	16	16	2	2	0	82.2	75	29	24	2	6	25-0	76	4	0	.248
	Lake County	3-2	.600	3.77	6	6	0	0	0	31.0	22	13	13	5	4	11-0	31	1	0	.208
2011	AZL Indians	0-0	.000	1.80	3	1	0	0	0	5.0	4	1	1	0	0	1-0	7	0	0	.200
	Kinston	4-4	.500	3.23	15	11	0	0	0	64.0	56	29	23	5	7	21-0	64	1	1	.234
2012	Akron	6-9	.400	3.93	22	22	2	0	0	121.1	111	62	53	10	8	49-0	100	6	0	.247
2013	Columbus	0-1	.000	5.19	9	1	0	0	0	8.2	8	5	5	0	0	9-0	8	0	0	.267
2014	Akron	0-2	.000	3.23	37	0	0	0	1	53.0	45	24	19	2	1	12-1	49	4	0	.230
2015	Columbus	2-1	.667	2.68	46	1	0	0	2	53.2	35	22	16	1	1	29-1	51	4	0	.187
	CLEVELAND	0-0	.000	0.00	6	0	0	0	0	3.1	3	0	0	0	0	0-0	0	0	0	.231
2016	Iowa	1-3	.250	5.14	33	0	0	0	0	49.0	51	32	28	3	5	31-0	55	4	1	.274
MINOR TO	DTALS	26-28	.481	3.29	200	64	4	2	4	514.0	440	224	188	28	32	208-22	478	26	2	.235
MLB TOT	ALS	0-0	.000	0-00	6	0	0	0	0	3.1	3	0	0	0	0	0	0	0	0	.231



JOSE VINICIO - INF





Given Name: Jose Vinicio

Bats: Switch Throws: Right Weight: 150

Opening Day Age: 23 (July 10, 1993)

Birthplace/Residence: Santo Domingo, Dominican Republic

First Pro Contract: Boston Red Sox, signed as a non-drafted free agent on July 13, 2009.

Sox Acquisition: Signed as a free agent, November 11, 2016.

Major League Service: None.

2016 SEASON

■ Combined to hit .259 (59-228) with four doubles, three triples, two homers and 23 runs scored over 70 games between Class AAA Pawtucket and Class AA Portland.

2015 SEASON

■ Spent the majority of the year at Class A Salem ... batted .301 (43-143) against righties at Salem ... made three appearances with Portland from 6/4-7.

2014 SEASON

- Split time between the Gulf Coast League Red Sox and Salem, hitting a combined .280 (40-143) with six doubles, two triples and 19 runs scored in 44 games.
- Entered the season rated by MLB.co as the No. 18 Prospect in the Red Sox system.

PREVIOUS SEASONS

- 2013: Spent the year w/ Class A Greenville, ranking among the team leaders in games (2nd, 107), at-bats (2nd, 391), stolen bases (2nd, 21), and runs (3rd, 44).
- 2013: Entered the season rated by MLB.com as the No. 19 Prospect in the Red Sox organization.
- 2012: Hit .277 across 70 games for Class A Greenville. Set a career-high with 32 RBIs, 13 walks, and 24 stolen bases.
- 2011: Spent the season with the GCL Red Sox, leading the team in games (50), stolen bases (19) and hits (52).
- 2011: Ranked among the GCL leaders in triples (T4th, 5) and stolen bases (T5th).
- 2011: Led GCL shortstops in chances (297), putouts (107), assists (161) and double plays (25).
- 2010: Made his professional debut with the GCL Red Sox.

	CAREER PLAYING RECORD																					
YEAR	CLUB	AVG	G	AB	R	Н	ТВ	2B	3B	HR	RBI	SH	SF	НВ	ВВ	so	SB	CS	OBP	SLG	E	
2010	GCL Red Sox	.253	43	158	23	40	59	4	6	1	22	1	2	2	7	26	13	1	.290	.373	23	
2011	GCL Red Sox	.291	50	179	22	52	75	7	5	2	18	1	1	6	7	33	19	10	.337	.419	29	
2012	Greenville	.277	70	256	37	71	95	9	3	3	32	3	2	4	13	56	24	11	.320	.371	25	
	Lowell	.000	2	8	0	0	0	0	0	0	0	0	0	0	0	2	0	0	.000	.000	0	
2013	Greenville	.192	107	391	44	75	100	14	4	1	26	9	1	5	12	108	21	9	.225	.256	31	
2014	Salem	.264	39	129	16	34	41	5	1	0	10	1	2	2	4	29	0	6	.292	.318	8	
	GCL Red Sox	.429	5	14	3	6	9	1	1	0	2	1	1	0	7	2	4	3	.591	.643	0	
2015	Portland	.273	3	11	1	3	3	0	0	0	0	0	0	0	0	1	0	0	.273	.273	1	
	Salem	.294	57	201	29	59	76	11	3	0	13	3	0	2	6	24	7	6	.321	.378	5	
2016	Pawtucket	.269	48	167	17	45	58	4	3	1	13	5	0	1	5	34	6	2	.295	.347	8	
	Portland	.230	22	61	6	14	17	0	0	1	4	4	1	0	3	9	1	2	.262	.279	6	
MINOR	RTOTALS	.253	446	1575	198	399	533	55	26	9	140	28	10	22	64	324	95	50	.290	.338	136	



CHRIS VOLSTAD - RHP





Given Name: Christopher Kenneth Volstad

Bats: Right
Height: 6-8
Weight: 235

Opening Day Age: 30 (September 23, 1986)

Birthplace/Residence: Palm Beach Gardens, FL/ Juno Beach, Fla.

First Pro Contract: Florida Marlins, selected in the 1st round, June 2005 First-Year Player Draft.

Sox Acquisition: Signed as a free agent, March 17, 2016.

Major League Service: Four years, 53 days

2016 SEASON

■ Spent the entire season with Class AAA Charlotte ... tied for the team lead with eight wins and two complete games and ranked second with 84 strikeouts.

2015 SEASON

■ Led Class AAA Indianapolis in wins (11), IP (155.2) and strikeouts (97).

2014 SEASON

Appeared in seven games with Class AAA Salt Lake ... made 17 starts with Doosan of the Korean Baseball Organization.

MAJOR LEAGUE HIGHLIGHTS

2010: Recorded his second career complete game on 5/1 vs. Washington (1 ER/9.0 IP) ... tossed his second career shutout and third complete game on 9/20 vs. St. Louis ... his two complete games ranked sixth in the National League ... went 6-0 with a 3.75 ERA (21 ER/50.1 IP) over his last eight starts.

2009: Recorded his first career complete-game shutout on 7/8 against San Francisco, giving up five hits while striking out six.

2008: Made his major-league debut with Florida on 7/6 at Colorado, earning his first win after tossing 2.0 scoreless IP in relief ... made his first career start on 7/11 at Los Angeles-NL (W; 1 ER/8.2 IP) ... recorded his first career strikeout (Matt Kemp) in the first inning ... was named Marlins Rookie of the Year.

MINOR LEAGUE HIGHLIGHTS

2013: Spent the majority of the season at Class AAA Colorado Springs, leading the team with seven wins. Made five starts with Licey of the Dominican Winter League.

2012: Was traded by Miami to the Cubs in exchange for Carlos Zambrano on 1/5.

2007: Combined to go 12-11 with 4.16 ERA (78 ER/168.2 IP) and 118 strikeouts over 28 appearances (27 starts) between Class A Carolina and Cass AA Jupiter.

2006: Led Class A Greensboro in wins (11), starts (26) and IP (152.0).

2005: Went a combined 4-3 with a 2.22 ERA (16 ER/65.0 IP) and 55 strikeouts in 13 starts between the Gulf Coast League Marlins and Class A Jamestown ... earned New York-Penn League midseason All-Star honors... Was selected by Florida in the first round (16th overall) of the First-Year Player Draft.

MISCELLANEOUS/PERSONAL

■ Graduated from Palm Beach Gardens (Fla.) High School in 2005.

								CA	REE	R PLAYII	NG REC	ORD								
YEAR	CLUB	W-L	PCT	ERA	G	GS	CG	SHO	sv	IP	Н	R	ER	HR	НВ	BB-I	SO	WP	ВК	AVG
2005	Jamestown	3-2	.600	2.13	7	7	0	0	0	38.0	43	19	9	0	3	11-0	29	2	1	.279
	GCL Marlins	1-1	.500	2.33	6	6	0	0	0	27.0	25	14	7	1	2	4-0	26	1	0	.243
2006	Greensboro	11-8	.579	3.08	26	26	0	0	0	152.0	161	73	52	12	6	36-1	99	6	0	.275
2007	Carolina	4-2	.667	3.16	7	7	0	0	0	42.2	41	19	15	4	1	10-0	25	3	0	.252
	Jupiter	8-9	.471	4.50	21	20	2	1	0	126.0	152	76	63	8	6	37-1	93	9	0	.293
2008	Carolina	4-4	.500	3.36	15	15	1	0	0	91.0	86	37	34	0	2	30-3	56	3	0	.251
	FLORIDA	6-4	.600	2.88	15	14	0	0	0	84.1	76	30	27	3	5	36-4	52	0	0	.240
2009	New Orleans	0-1	.000	6.75	1	1	0	0	0	4.0	5	3	3	2	0	2-0	7	0	0	.333
	FLORIDA	9-13	.409	5.21	29	29	1	1	0	159.0	169	100	92	29	3	59-3	107	8	0	.278
2010	New Orleans	1-0	1.000	3.18	3	3	0	0	0	17.0	13	6	6	1	0	9-0	13	0	0	.217
	FLORIDA	12-9	.571	4.58	30	30	2	1	0	175.0	187	94	89	17	8	60-5	102	8	1	.277
2011	New Orleans	1-1	.500	4.42	3	3	1	1	0	18.1	20	9	9	1	0	9-0	14	1	0	.290
	FLORIDA	5-13	.278	4.89	29	29	0	0	0	165.2	187	96	90	23	1	49-6	117	2	1	.289
2012	CHICAGO-NL	. 3-12	.200	6.31	21	21	0	0	0	111.1	137	81	78	16	3	43-4	61	2	1	.306
	Iowa	3-5	.375	5.17	12	12	0	0	0	71.1	86	48	41	7	4	19-0	52	0	2	.296
2013	COLORADO	0-0	.000	10.80	6	0	0	0	0	8.1	19	10	10	1	2	1-0	3	0	0	.432
	Colorado Spri	ngs 7-6	.538	4.58	23	22	2	0	0	127.2	156	68	65	12	2	44-1	57	7	0	.308
2014	Salt Lake	2-1	.667	6.18	7	7	0	0	0	39.1	48	28	27	7	1	12-0	24	0	0	.298
2015	Indianapolis	11-7	.611	3.18	27	25	0	0	0	155.2	159	61	55	3	9	43-3	97	6	0	.269
	PITTSBURGH	H 0-0	.000	0.00	1	0	0	0	0	2.0	2	0	0	0	0	0-0	0	0	0	.286
2016	Charlotte	8-11	.421	4.79	29	27	2	0	0	176.2	193	100	94	16	5	34-0	84	3	0	.279
MINOR T		64-58	.525	3.98	187	181	8	2	0	1086.2	1188	561	480	74	41	300-9	676	39	3	.279
MLB TOT	TALS	35-51	.407	4.92	131	123	3	2	0	705.2	777	411	386	89	22	248-22	442	20	3	.283

WHITE SOX ORGANIZATION





WHITE SOX DIRECTORY



Chicago White Sox 333 West 35th Street Chicago, Illinois 60616

Team Officers

Phone: (312) 674-1000 Fax: (312) 674-5116 www.whitesox.com

Chairman	Jerry Reinsdorf
Senior Executive Vice President	Hóward Pizer
Executive Vice President	Ken Williams
Sr. Vice President, General Manager	Rick Hahn
Sr. Vice President, Administration	Tim Buzard
Sr. Vice President, Stadium Operations	Terry Savarise
Vice President, Sales and Marketing	
Sr. Vice President, Communications	Scott Reifert
Vice President/Assistant General Manager	
Vice President, Human Resources and Risk Management	Moira Fov
Vice President, Community Relations/Executive Director, Chicago White Sox Charities	Christine O'Reilly-Riordan
Vice President, Finance	Bill Waters
Secretary	Adam Klein
Corporate Counsel	
Baseball Operations	
Assistant General Manager	Jeremy Haber
Senior Director of Baseball Operations	Dan Fabian
Director of Team Travel	Ed Cassin
Special Assistant to the Chairman	Dennis Gilbert
Special Assistants to the Senior VP/General Manager	er, Jim Thome, Dave Yoakum
Major League Advance Scout/Special Instructor	
Executive Assistant to the Senior VP/General Manager	Nancy Nesnidal
Director of Baseball Operations	Daniel Zien
Director of Baseball Analytics	
Technical Video Coordinator	Ross Mika
Baseball Video Coordinator	Bryan Johnson
Coordinator of Baseball Information	Dan Strittmatter
Director of Player Development	Chris Getz
Senior Director of Minor League Operations	Grace Guerrero Zwit
Director of Amateur Scouting	Nick Hostetler
Senior Advisor to Scouting Operations	Doug Laumann
Advisor to the Baseball Department	I arry Monroe
Director of Arizona Facilities	.loe I achcik
Field Coordinator	
Senior Coordinator of Minor League Administration	Kathy Potoski
Coordinator of Latin American Operations	Arturo Perez
Minor League Clubhouse and Equipment Manager	Dan Flood
Minor League Assistant Clubhouse Manager	Bryant Riasotti
Willion League Assistant Glabilouse Warlager	Di yant biasotti
Media Relations	
Senior Director of Media Relations	Bob Beahtol
Assistant Director of Media Relations	Ray Garcia
Manager of Spanish Communications/Translator	Rilly Russo
Coordinator of Media Relations	Ine Roti
Coordinator of Media Services	
Team Photographer	
Team i notographer	
Field Staff	
Manager	Rick Renteria
Pitching Coach	
Hitting Coach	
Assistant Hitting Coach	Todd Steverson
Assistant Hitting Coach	Todd SteversonGreg Sparks
Bench Coach	Todd SteversonGreg SparksJoe McEwing
Bench CoachFirst Base Coach	Todd SteversonGreg SparksJoe McEwingDaryl Boston
Bench Coach First Base Coach Third Base Coach	Todd Steverson Greg Sparks Joe McEwing Daryl Boston Nick Capra
Bench CoachFirst Base Coach	Todd Steverson Greg Sparks Joe McEwing Daryl Boston Nick Capra Curt Hasler



WHITE SOX 40-MAN ROSTER



As of March 31, 2017

				As c	of March 31, 2017
#	Pitchers	B-T	Ht	Wt	DOB
54	Chris Beck	R-R	6'3"	225	Sep 4, 1990
68	Dylan Covey	R-R	6'2"	195	Aug 14, 1991
60	Tyler Danish	R-R	6'0"	200	Sep 12, 1994
51	Carson Fulmer	R-R	6'0"	195	Dec 13, 1993
27	Lucas Giolito	R-R	6'6"	255	July 14, 1994
67	Brad Goldberg	R-R	6'4"	220	Feb 21, 1990
58	Miguel Gonzalez	R-R	6'1"	170	May 27, 1984
45	Derek Holland	S-L	6'2"	215	Oct 9, 1986
43	Dan Jennings	L-L	6'3"	210	Apr 17, 1987
65	Nate Jones	R-R	6'5"	220	Jan 28, 1986
48	Tommy Kahnle	R-R	6'1"	235	Aug 7, 1989
40	Reynaldo Lopez	R-R	6'0"	185	Jan 4, 1994
37	Juan Minaya	R-R	6'4"	210	Sep 18, 1990
52	Jake Petricka	R-R	6'5"	220	Jun 5, 1988
57	Zach Putnam	R-R	6'2"	220	July 3, 1987
62	Jose Quintana	R-L	6'1"	220	Jan 24, 1989
30	David Robertson	R-R	5'11"	195	Apr 9, 1985
55	Carlos Rodon	L-L	6'3"	235	Dec 10, 1992
33	James Shields	R-R	6'3"	215	Dec 20, 1981
34	Anthony Swarzak	R-R	6'4"	215	Sep 10, 1985
66	Michael Ynoa	R-R	6'7"	210	Sep 24, 1991
#	Catchers	B-T	Ht	Wt	DOB
70	Alfredo Gonzalez	R-R	6'1"	225	July 13, 1992
38	Omar Narvaez	L-R	5'11"	215	Feb 10, 1992
18	Geovany Soto	R-R	6'1"	225	Jan 20, 1983
#	Infielders	B-T	Ht	Wt	DOB
79	Jose Abreu	R-R	6'3"	255	Jan 29, 1987
7	Tim Anderson	R-R	6'1"	185	Jun 23, 1993
25	Cody Asche	L-R	6'1"	205	Jun 30, 1990
22	Matt Davidson	R-R	6'3"	230	Mar 26, 1991
21	Todd Frazier	R-R	6'3"	220	Feb 12, 1986
10	Yoan Moncada	S-R	6'2"	205	May 27, 1995
20	Tyler Saladino	R-R	6'0"	200	Jul 20, 1989
5	Yolmer Sanchez	S-R	5'11"	195	Jun 29, 1992
	Outfielders	B-T	Ht	Wt	DOB
53	Melky Cabrera	S-L	5'10"	210	Aug 11, 1984
63	Adam Engel	R-R	6'2"	210	Dec 9, 1991
26	Avisail Garcia	R-R	6'4"	240	Jun 12, 1991
28	Leury Garcia	S-R	5'8"	170	Mar 18, 1991
61	Willy Garcia	R-R	6'2"	215	Sep 4, 1992
64	Jacob May	S-R	5'10"	180	Jan 23, 1992
	The state of the s				
22	Charlie Tilson	L-L	5'11"	195	Dec 2, 1992

WHITE SOX TOP 30 PROSPECTS



Rank	Name	Position	2016 rank*	Notable
1.	Yoan Moncada	2B/3B	1st (BOS)	Futures Game MVP. Currently Baseball America's no. 2 overall prospect
2.	Lucas Giolito	RHP	1st (WAS)	2.17 ERA in 37.0 IP w/ AAA Syracuse last year. BA's no. 25 overall prospect
3.	Reynaldo Lopez	RHP	5th (WAS)	5-3, 4.91 ERA in 11 games (44.0 IP) w/ WAS last year. BA's no. 31 overall prospect
4.	Zack Collins	С	Drafted	Hit .258 w/ six HR's for Class-A Winston-Salem. BA's no. 56 overall prospect
5.	Michael Kopech	RHP	5th (BOS)	4-1 w/ a 2.25 ERA in 11 HiA starts last year. BA's no. 32 overall prospect
6.	Zack Burdi	RHP	Drafted	1-0 w/ a 2.25 ERA in 16.0 IP for AAA Charlotte last year. 12.4 K/9 with the Knights
7.	Carson Fulmer	RHP	2nd	2-1 w/ a 3.94 ERA for AAA Charlotte. Represented USA in the 2016 Futures Game
8.	Luis Alexander Basabe	OF	9th (BOS)	Hit .258 w/ 44 XBH and 25 SB in 105 games for LoA Greenville
9.	Spencer Adams	RHP	4th	Made his AA debut as a 20-year-old last year. Went 2-5 w/ a 3.90 ERA
10.	Alec Hansen	RHP	Drafted	Went 2-1 with a 1.32 ERA in 12 starts (55.0 IP) across three levels last season
11.	Dane Dunning	RHP	Drafted (WAS)	Went 3-2 w/ a 2.02 ERA across two levels as a rookie. Posted a 32/7 SO/BB ratio
12.	Jordan Stephens	RHP	15th	Posted a 7-10 record w/ a 3.45 ERA (141 IP) for Class-A Winston-Salem last year
13.	Trey Michalczewski	3B	6th	Made his AA debut as a 21-year-old last season, playing in 134 games
14.	Jameson Fisher	OF	Drafted	Slashed .342/.436/.487 in 50 games with Rookie League Great Falls
15.	Alex Call	OF	Drafted	Posted a .308 AVG w/ 17 doubles while playing for LoA Kannapolis last season
16.	Jake Peter	2B/OF	22nd	Hit .259 in 62 games w/ Charlotte last year. Played 2nd, 3rd, shortstop, and LF
17.	Charlie Tilson	OF	13 (STL)	Suffered a season-ending hamstring injury in his MLB debut 8/2/2016
18.	Tyler Danish	RHP	9th	Made MLB debut 6/11/2016. Went 1-3 w/ a 5.83 ERA in 7 G (5 GS) for Charlotte
19.	Adam Engel	OF	10th	Tied w/ Yoan Moncada for 5th in all of MiLB w/ 45 stolen bases last year (45-for-59)
20.	Jacob May	OF	7th	Hit .266 across 83 games w/ AAA Charlotte last year. Stole 19 bases.
21.	Aaron Bummer	LHP	NR	Threw 17 innings last year after undergoing Tommy John surgery in 2015
22.	Aaron Schnurbusch	OF	Drafted	Slashed .357/.471/.542 in 66 games w/ rookie affiliate Great Falls
23.	Bernardo Flores	LHP	NR	Posted a 6-1 record in 11 rookie league starts, including a 45/12 SO/BB ratio
24.	Micker Adolfo	OF	6th	Hit .219 w/ five HR and 21 RBI across 65 games at LoA Kannapolis
25.	Zach Thompson	RHP	NR	Went 3-5 w/ 5.60 ERA in 10 starts after a promotion to HiA Winston-Salem last year
26.	Victor Diaz	RHP	NR (BOS)	Posted a 3.88 ERA & 10 saves in 37 relief appearances (60 IP) for LoA Greenville
27.	Connor Walsh	RHP	NR	Went 2-2 w/ a 3.40 ERA in 25 relief appearances at HiA Winston-Salem
28.	lan Hamilton	RHP	NR	Went 1-1 w/ eight saves and a 3.69 ERA in 21 relief outings at LoA Kannapolis
29.	Dylan Covey	RHP	NR (OAK)	Selected by the Chicago White Sox in the 2016 Rule 5 Draft 12/8/2016
30.	Omar Narvaez	С	NR	Began his MLB career with an eight-game hitting streak

^{*} Rankings by Baseball America



MISC. PROSPECT RANKINGS



Top Prospects of the Decade

YEAR	PLAYER, POS	2016 ORG.
2007	Ryan Sweeney, OF	Did Not Play
2008	Aaron Poreda, LHP	Yomiuri (Japan)
2009	Gordon Beckham, SS	S.F. Giants
2010	Jared Mitchell, OF	N.Y. Yankees
2011	Chris Sale, LHP	White Sox
2012	Addison Reed, RHP	N.Y. Mets
2013	Courtney Hawkins, OF	White Sox
2014	Jose Abreu, 1B	White Sox
2015	Carlos Rodon, LHP	White Sox
2016	Tim Anderson, SS	White Sox

Top Draft Picks of the Decade

YEAR	PLAYER, POS	2016 ORG.
2007	Aaron Poreda, LHP	Yomiuri (Japan)
2008	Gordon Beckham, SS	S.F. Giants
2009	Jared Mitchell, OF	L.A. Angels
2010	Chris Sale, LHP	White Sox
2011	Keenyn Walker, OF	White Sox
2012	Courtney Hawkins, OF	White Sox
2013	Tim Anderson, SS	White Sox
2014	Carlos Rodon, LHP	White Sox
2015	Carson Fulmer, RHP	White Sox
2016	Zack Collins, C	White Sox

I Top 10 Draft Selections in 2016

Rd (ov.)	PLAYER, POS	School
1 (10)	Zack Collins, C	Miami (FL)
1 (26)	Zack Burdi, RHP	Louisville
2 (49)	Alec Hansen, RHP	Oklahoma
3 (86)	Alex Call, OF	Ball State
4 (116)	Jameson Fisher, OF	Southeastern (LA)
5 (146)	Jimmy Lambert, RHP	Fresno State
6 (176)	Luis Curbelo, SS	Cocoa HS (FL)
7 (206)	Bernardo Flores, LHP	USC (CA)
8 (236)	Nate Nolan, C	Saint Mary (CA)
9 (266)	Max Dutto, SS	Menlo College (CA)

2017 Best Tools

ZUTT DESCTOOLS	
Best Hitter for Average	Yoan Moncada*
Best Power Hitter	Zack Collins
Best Strike-Zone Discipline	Zack Collins
Fastest Baserunner	Yoan Moncada*
Best Athlete	Yoan Moncada*
Best Fastball	Michael Kopech*
Best Curveball	Lucas Giolito*
Best Slider	Zack Burdi
Best Changeup	Tyler Danish
Best Control	Spencer Adams
Best Defensive Catcher	Omar Narvaez
Best Defensive Infielder	Mitch Roman
Best Infield Arm	Yoan Moncada*
Best Defensive Outfielder	Adam Engel
Best Outfield Arm	Micker Adolfo

*Offseason Acquisition Rankings by Baseball America



WHITE SOX FARM SYSTEM





Birmingham Barons

1401 1st Avenue South, Birmingham, AL 35233

2016 Record	49-91
Manager	Julio Vinas
Pitching Coach	
Hitting Coach	Cole Armstrong
Trainer	
Strength & Conditioning	Tim Rodmaker
General Manager	Jonathan Nelson
Media Relations	Jesse Feldman
E-Mail Address	media@barons.com
Stadium (Capacity)	Regions Field (8,500)
Sox Affiliation since	1986
PR Telephone	(205) 988-3200
Website	www.barons.com



Kannapolis Intimidators

P.O. Box 64, Kannapolis, NC 28082

	58-82
Manager	Justin Jirschele
	Matt Zaleski
	Jamie Dismuke
	Joe Geck
Strength & Conditionin	gGoldy Simmons
General Manager	Randy Long
Director of Communica	itions/SalesJosh Feldman
E-Mail Address jfeldr	man@intimidatorsbaseball.com
Stadium (Capacity)	Intimidators Stadium
	2001
Telephone	(704)932-3267
	.www.intimidatorsbaseball.com

Arizona Rookie League

2016 Record	21-35
Manager	
Pitching Coach	Felipe Lira
Hitting Coach	Gary Ward
Trainer	Cory Barton
Strength & Conditioning	Ibrahim Rivera



Winston-Salem Dash

926 Brookstown Avenue, Winston-Salem, NC 27101

2016 Record	56-83
Manager	Willie Harris
Pitching Coach	Brian Drahman
Hitting Coach	Charlie Poe
Trainer	
Strength & Conditioning	George Timke
VP of Baseball Operations	Ryan Manuel
Director of Media Relations	Brian Boesch
E-Mail Addressbr	ian.boesch@wsdash.com
Stadium (Capacity)	BB&T Ballpark (5,500)
Sox Affiliation since	1997
PR Telephone	(336) 714-6874
Website	



Great Falls Voyagers

1015 25th Street North, Great Falls, MT 59401

2016 Record	47-28
Manager	Tim Esmay
Pitching Coach	John Ely
Hitting Coach	Eric Richardson
Trainer	Margaret Rall
Strength & Conditioning	Tyler Gniadek
General Manager	Scott Reasoner
PR Contact	Scott Reasoner
E-Mail Address	scott@gfvoyagers.com
Stadium (Capacity)	Centene Stadium (4,201)
Sox Affiliation since	2003
PR Telephone	(406) 452-5311
Website	

Dominican Academy

Academy Supervisor Manager	
Pitching Coach	
Hitting Coach	Angel Gonzalez
Field Coordinator	Guillermo Reyes
Catching Coach	Angel Rosario
Outfield Coach	Julio Ramirez
Trainer	Jose Del Villar
Conditioning	Pedro Gomez



INTERNATIONAL LEAGUE





INTERNATIONAL LEAGUE INFO





INTERNATIONAL LEAGUE OFFICE

55 SOUTH HIGH STREET SUITE 202 DUBLIN, OH 43017 PHONE: (614) 791-9300

FAX: (614) 791-9009 www.ILBaseball.com

HISTORY

Professional baseball was still in its early stages when the International League was founded in 1884 and despite numerous name changes, the IL has gone on to achieve the longest continual history of any minor league. "International League" was first used during the circuit's third year of operation. Although other titles were tried in later seasons, the league returned again and again to "International League," which has remained the official title since 1920. The Charlotte Knights have been a member of the International League since 1993. The franchise has won two Governors' Championships (1993,1999). PRESIDENT/TREASURER: Randy A. Mobley VICE PRESIDENT Dave Rosenfield LEAGUE ADMINISTRATOR Chris Sprague CORPORATE SECRETARY Max Schumacher OFFICE MANAGER Gretchen Addison YEARS ACTIVE 1884-Present NUMBER OF GAMES 144 **ROSTER LIMIT** 25

2017 TRIPLE-A ALL-STAR GAME July 12, 2017

Cheney Stadium | Tacoma, WA 2017 GILDAN TRIPLE-A September 20, 2016

NATIONAL CHAMPIONSHIP GAME Autozone Park; Memphis, TN

2016 INTERNATIONAL LEAGUE STANDINGS

SOUTH					<u>NORTH</u>				<u>WEST</u>		
# Gwinnett	65	78	-	# Scranton/WB	91	52	-	# Columbus	82	62	-
Charlotte	65	79	0.5	& Lehigh Valley	85	68	6.0	Louisville	71	73	11.0
Durham	64	80	1.5	Rochester	81	63	10.5	Indianapolis	70	74	12.0
Norfolk	62	82	3.5	Pawtucket	74	68	16.5	Toledo	68	76	14.0
				Buffalo	66	78	25.5				
				Syracuse	61	82	30.0	# Division Winne	er & Wi	ld Car	d Winner

2016 GOVERNORS' CUP PLAYOFFS

Round 1. South/West

G1: Gwinnett 5, Columbus, 4 G2: Columbus 6, Gwinnett 4

G3: Gwinnett 11, Columbus 1 G4: Gwinnett 5, Columbus 4

Gwinnett wins series 3-1

Round 1. North/Wild Card

G1: Scranton/WB 2, Lehigh Valley 0

G2: Scranton/WB 7, Lehigh Valley 0

G3: Scranton/WB 11, Lehigh Valley 3

Scranton/WB wins series 3-0

Championship Series (Best-of-Five)

G1: Gwinnett 7, Scranton/WB 4

G2: Scranton/WB 2, Gwinnett 1

G3: Scranton/WB 3, Gwinnett 0

G4: Scranton/WB 3, Gwinnett 0

Scranton/WB wins IL Governors' Cup Championship, 3-1



INTERNATIONAL LEAGUE INFO



2016 IL POSTSEASON ALL-STAR TEAM

<u>POSITION</u>	<u>PLAYER</u>	<u>TEAM</u>	2016 STATS
Catcher	Gary Sanchez	Scranton/WB	.282 AVG, 10 HR, 50 RBI in 93 G
First Base	Josh Bell	Indianapolis	.295 AVG, 14 HR, 60 RBI in 114 G
Second Base	Donovan Solano	Scranton/WB	.319 AVG, 7 HR, 67 RBI in 131 G
Shortstop	Trea Turner	Syracuse	.302 AVG, 6 HR, 33 RBI in 83 G
Third Base	Casey McGehee	Toledo	.317 AVG, 6 HR, 50 RBI in 116 G
Outfield	Ben Gamel	Scranton/WB	.308 AVG, 6 HR, 51 RBI in 116 G
Outfield	Aaron Judge	Scranton/WB	.270 AVG, 19 HR, 65 RBI in 93 G
Outfield	Chris Marrero	Pawtucket	.284 AVG, 23 HR, 71 RBI in 131 G
Designated Hitter	Jesus Montero	Buffalo	.317 AVG, 11 HR, 60 RBI in 126 G
Utility Player	Hernan Iribarren	Louisville	.327 AVG, 3 HR, 35 RBI in 101 G
Starting Pitcher	Jake Thompson	Lehigh Valley	11-5, 2.50 ERA in 21 GS
Relief Pitcher	Edward Mujica	Lehigh Valley/Rocheste	r 0-3, 3.35 ERA, 26 SV in 42 G

MOST VALUABLE PLAYER: Ben Gamel, SWB MOST VALUABLE PITCHER: Jake Thompson, LHV ROOKIE OF THE YEAR: Yandy Diaz, COL MANAGER OF THE YEAR: Al Pedrique, SWB

EXECUTIVE OF THE YEAR: Randy Lewandowski, IND

2016 IL PLAYERS-OF-THE-WEEK

	BATTERS-OF-THE-WEEK	PITCHERS-OF-THE-WEEK
APR 7-10	Richie Shaffer, DUR	Henry Owens, PAW
APR 11-17	Trea Turner, SYR	Zach Eflin, LHV
APR 18-24	Josh Bell, IND	Aaron Blair, GWN
APR 25-MAY 1	Giovanny Urshela, COL	Tyler Glasnow, IND
MAY 2-8	Steven Moya, TOL	Williams Perez, GWN
MAY 9-15	Tim Anderson, CHA	Andrew Albers, ROC
MAY 16-22	Adam Walker, ROC	Daniel Wright, LOU
MAY 23-29	Byron Buxton, ROC	Chad Bell, TOL
MAY 30-JUN 5	Danny Ortiz, IND	Blake Snell, DUR
JUN 6-12	Kyle Higashioka, SWB	Ben Lively, LHV
JUN 13-19	Scott Schebler, LOU	Oliver Drake, NOR
JUN 20-26	Aaron Judge, SWB	Sean O'Sullivan, PAW
JUN 27-JUL 3	Dixon Machado, TOL	Jose Berrios, ROC
JUL 4-10	Chris Marrero, PAW	Rafael Martin, SYR
JUL 11-17	J.P. Arencibia, DUR	Justin Marks, DUR
JUL 18-24	Yandy Diaz, COL	David Buchanan, LHV
JUL 25-31	Taylor Motter, DUR	Matt Crouse, TOL
AUG 1-7	Giovanny Urshela, COL	Adam Morgan, LHV
AUG 8-14	Beau Amaral, LOU	Phil Klein, LHV
AUG 15-21	Christian Walker, NOR	Adam Plutko, COL
AUG 22-28	Byron Buxton, ROC	Jonathan Holder, SWB
AUG 29-SEP 4	Jesus Aguilar, COL	Ben Lively, LHV

2016 ATTENDANCE

TOTAL OPE	NINGS	AVG
Charlotte	•	
628,173	70	8,974
Indianapoli	S	
636,888	71	8,970
Columbus 602,171	68	8,855
Lehigh Vall	-	
611,015	70	8,729
Buffalo 562,755	70	8,039
Toledo 532,008	68	7,824
Durham 547,156	72	7,599
Louisville 506,030	71	7,127
Rochester 434,897	68	6,396
Pawtucket 407,097	67	6,076
Scranton/W	_	
424,991	70	6,071
Norfolk 373,042	68	5,486
Syracuse 274,427	66	4,158
Gwinnett 225,259	70	3,218



IL TEAM RANKINGS



	201	6 INT	'ERNA	ATIO	NAL_	LEA <i>C</i>	AUE	TEA	МН	TTTU	VG_			
TEAM BATTING	AVG	G	AB	R	Н	TB	2B	3B	HR	RBI	ВВ	so	SB	CS
Scranton/WB	.266	143	4775	654	1272	1906	245	25	113	611	446	1073	86	28
Toledo	.261	144	4854	603	1269	1887	282	27	94	571	429	1057	98	41
Columbus	.260	144	4883	631	1270	1952	253	21	129	592	400	1088	62	27
Gwinnett	.259	143	4810	566	1247	1793	245	32	79	527	429	986	94	35
Louisville	.258	144	4822	539	1245	1743	240	21	72	489	411	987	54	34
Lehigh Valley	.257	143	4753	599	1223	1887	244	27	122	566	388	1046	64	40
Norfolk	.257	144	4921	535	1264	1820	232	21	94	498	439	1062	62	32
Charlotte	.256	144	4799	598	1230	1824	237	24	103	557	436	1146	105	49
Pawtucket	.254	142	4721	541	1198	1766	234	26	94	502	368	993	93	36
Buffalo	.250	144	4695	499	1172	1718	236	14	94	468	400	887	74	31
Indianapolis	.249	144	4738	548	1179	1791	235	40	99	517	476	1135	110	80
Rochester	.248	144	4750	589	1178	1853	220	34	129	557	452	1120	85	32
Durham	.238	144	4836	542	1149	1804	264	23	115	507	473	1218	90	37
Syracuse	.238	143	4643	508	1103	1615	211	29	81	475	444	1152	108	23
	2016	INT	ERNA	TIOI	NAL I	EAG	UE T	ΓΕΑΙ	M PI	TCHI	NG			
TEAM PITCHING	W-L	ER		G SH	O S	V Н	ı	R	ER	HR		ВВ	so	
Scranton/WB	91-52	2.9		24				469	413	86		387	119	
Lehigh Valley	85-58	3.1		18				494	438	105	<u>, </u>	349	100	
Indianapolis	70-74	3.3		19				528	469	79		456	105	
Pawtucket	74-68	3.3		17				512	465	115		447	110	
Rochester	81-63	3.4		14				540	481	87		349	101	
Columbus	82-62	3.6		16				572	518	105		453	103	
Durham	64-80	3.6		10				591	523	111		476	128	
Toledo	68-76	3.6		12				581	519	87		424	104	
Buffalo	66-78 62-82	3.7 3.7		13 14				586 585	519 538	97 102)	392 395	102 112	
Norfolk	61-82	3.7 3.7		8	33			566	536 516	102		368	101	
Syracuse Louisville	71-73	3.7		10				622	558	120		493	101	
Gwinnett	65-78	4.0		10				626	564	92	,	588	100	
Charlotte	65-79	4.5		8	29			680	628	131		414	913	
	2016	INT	ERNA	TIOIT	VAI.I	FAG	IJĘ.'	TF.A	M FI	FLDI	NG			
CLUD												D	DD	
CLUB Rochester	PCT 0.985	G 14	1	PO 3799		4 455		E 80		TC 5334		P 24	PB 14	
Norfolk	0.985	14		3846		432		83		5361		2 4 34	10	
Columbus	0.984	14		3835		439		86		5360		29	4	
Pawtucket	0.983	14		3742		208		84		5034		25 35	8	
Toledo	0.983	14		3811		467		92		5370		32	11	
Scranton/WB	0.982	14		3742		360		91		5193		35	21	
Syracuse	0.981	14		3680		426		97		5203		18	13	
Lehigh Valley	0.981	14		3787		408		99		5294		34	16	
Durham	0.981	14		3852		374		102		5328		36	37	
Gwinnett	0.981	14		3761		465		102		5328		60	20	
Indianapolis	0.981	14		3833		533		105		5471		41	9	
Charlotte	0.981	14	4	3767		633		106	į	5506	1	65	5	
Buffalo	0.98	14		3745		481		106		5332		37	4	
Louisville	0.979	14	4	3821	1	410		113	į	5344	1	34	14	

IL INDIVIDUAL RANKINGS



2016 IL TOP 10 BATTING LEADERS (min. 2.7 pa/team g)											
BATTER	CLUB	AVG	G	AB	R	Н	HR	RBI			
Iribarren, Hernan	LOU	.327	101	373	46	122	3	35			
Diaz, Yandy	COL	.325	95	360	53	117	7	44			
Solano, Donovan	SWB	.319	131	511	64	163	7	67			
McGehee, Casey	TOL	.317	116	438	56	139	6	50			
Montero, Jesus	BUF	.317	126	489	46	155	11	60			
Gamel, Ben	SWB	.308	116	483	80	149	6	51			
Winker, Jesse	LOU	.303	106	380	39	115	3	45			
Bonifacio, Emilio	GWN	.298	107	420	57	125	2	40			
Gonzalez, Erik	COL	.296	104	429	62	127	11	53			
Bell, Josh	IND	.295	114	421	57	124	14	606			
	2016 I	L INDI	VIDUAI	L BATTING	LEA	DERS					
Hits				RBI							
Solano, Donovan	SWB		163	Aguilar, Jesus		COL		92			
Montero, Jesus	BUF		155	Skole, Matt		SYR		78			
Alvarez, Dariel	NOR		151	Walker, Adam		ROC		75			
Gamel, Ben	SWB		149	Marrero, Chris		PAW		71			
	0 11 11 14			Huffman, Chad		TOL		70			
	2 others tied at 13	39.									
Home Runs				Runs Scored							
Aguilar, Jesus	COL		30	Gamel, Ben		SWB		80			
Walker, Adam	ROC		27	Huffman, Chad		TOL		78			
Skole, Matt	SYR PAW		24	Williams, Nick		LHV SYR		78 67			
Marrero, Chris	2 others tied at 2	0	23	Skole, Matt	2 0	thers tied at 64.		07			
	2 others tied at 2	0.			20	illers tied at 04.					
Doubles				Stolen Bases							
Alvarez, Dariel	NOR		38	Bonifacio, Emil	io	GWN		37			
McGehee, Casey	TOL		37	Hanson, Alen		IND		36			
Williams, Nick	LHV		33	Tovar, Wilfredo		ROC		29			
Solano, Donovan Huffman, Chad	SWB TOL		33 33	Turner, Trea den Dekker, Ma	att	SYR SYR		25 20			
riaiman, Onad	TOL		33	den bekker, me	<i>.</i>	OTIC		20			
Triples				Slugging Per	centag						
Schebler, Scott	LOU		8	Ruf, Darin		LHV		.529			
Turner, Trea	SYR		8 7	Huffman, Chad		TOL		.505			
Hanson, Alen	IND		/	Moya, Steven Marrero, Chris		TOL PAW		.501 .494			
	6 others tied at 6	3.		Judge, Aaron		SWB		.489			
Extra-Base Hits				On-Base Per	cantac	2					
Aguilar, Jesus	COL		56	Diaz, Yandy	centage	COL		.399			
Lluffer an Object	TOL			Malara Ira		1011		.000			

Winker, Jesse

Bell, Josh

Huffman, Chad

Iribarren, Hernan

55

55

54

52

LOU

TOL

IND

LOU

.397

.387

.382

.380

TOL

PAW

ROC

LHV

Huffman, Chad

Marrero, Chris

Walker, Adam

Williams, Nick

IL INDIVIDUAL RANKINGS (cont.)



				G LEADERS (1		team g)	
PITCHER	CLUB	W-L	ERA	IP	Н	BB	SO
Thompson, Jake	LHV	11-5	2.50	129.2	105	37	87
Lively, Ben	LHV	11-5	3.06	117.2	83	27	90
Voth, Austin	SYR	7-9	3.15	157.0	138	57	133
Espino, Paolo	SYR	8-11	3.30	152.2	146	29	133
Wheeler, Jason	ROC	11-6	3.53	145.1	137	37	113
Owens, Henry	PAW	10-7	3.53	137.2	107	81	135
Schultz, Jaime	DUR	5-7	3.58	130.2	113	68	163
Hutchison, Drew	IND	7-6	3.59	138.0	115	50	138
Elias, Roenis	PAW	10-5	3.60	125.0	115	57	113
Albers, Andrew	ROC	10-6	3.69	124.1	150	30	84
	2016	IL INDI'	VIDUAI	PITCHING I	LEADERS	S	
WINS				LOSSES			
Clevinger, Mike	COL		11	Diamond, Scott	BU	F	15
Lively, Ben	LHV		11	Hill, Taylor	SYI	R	13
Merritt, Ryan	COL		11	•			
Thompson, Jake	LHV		11	7 others tied at 11.			
Wheeler, Jason	ROC		11				
STRIKEOUTS				WALKS			
Schultz, Jaime	DUR		163	Owens, Henry	PA\	N	
Pruitt, Austin	DUR		149	Stephenson, Robe	ert LOI	U	-
Hutchison, Drew	IND		138	Schultz, Jaime	DU	R	
Owens, Henry	PAW		135	Glasnow, Tyler	IND)	
	3 others tied at	133.		, ,	2 others tie	d at 57.	
INNINGS PITCH	FD			SAVES			
Volstad, Chris	CHA		176.2	Mujica, Edward	RO	С	2
Buchanan, David	LHV		167.1	Martin, Rafael	SYI		2
Diamond, Scott	BUF		166.0	Tepera, Ryan	BU		1
Pruitt, Austin	DUR		162.2	Garcia, Luis	LH\		1
Voth, Austin	SYR		157.0		3 others tie		·

11 othe	rs tied	at 2.
---------	---------	-------

TOL

COMPLETE GAMES

Weber, Thad

12 others tied at 1.

ROC

AVG. AGAINST			WHIP		
Lively, Ben	LHV	.196	Lively, Ben	LHV	0.93
Owens, Henry	PAW	.217	Thompson, Jake	LHV	1.10
Hutchison, Drew	IND	.224	Espino, Paolo	SYR	1.15
Thompson, Jake	LHV	.225	Pruitt, Austin	DUR	1.19
Stephenson, Robert	LOU	.228	Hutchison, Drew	IND	1.20

SHUTOUTS
Darnell, Logan



IL GOVERNORS' CUP CHAMPIONS



YEAR	WINNER	MANAGER	YEAR	WINNER	MANAGER
1933	Buffalo	Ray Schalk	1985	Tidewater	Bob Schaefer
1933	Toronto	Ike Boone	1986	Richmond	Roy Majtyka
1934	Syracuse	Nemo Leibold	1987	Columbus	Bucky Dent
1936	Buffalo	Ray Schalk	1988	Rochester	Johnny Oates
1937	Newark	Oscar Vitt	1989	Richmond	Jim Beauchamp
1937	Newark	Johnny Neun	1999	Rochester	
1939	Rochester	Billy Southworth	1990	Columbus	Greg Biagini Rick Down
		•			
1940	Newark	Johnny Neun	1992	Columbus	Rick Down
1941	Montreal	Clyde Sukeforth	1993	Charlotte	Charlie Manuel
1942	Syracuse	Jewel Ens	1994	Richmond	Grady Little
1943	Syracuse	Jewel Ens	1995	Ottawa	Pete Mackanin
1944	Baltimore	Tommy Thomas	1996	Columbus	Stump Merrill
1945	Newark	Bill Meyer	1997	Rochester	Marv Foley
1946	Montreal	Clay Hopper	1998	Buffalo	Jeff Datz
1947	Syracuse	Jewel Ens	1999	Charlotte	Tom Spencer
1948	Montreal	Clay Hopper	2000	Indianapolis	Steve Smith
1949	Montreal	Clay Hopper	2001	Louisville	Dave Miley
1950	Baltimore	Nick Cullop	2002	Durham	Bill Evers
1951	Montreal	Clay Hopper	2003	Durham	Bill Evers
1952	Rochester	Harry Walker	2004	Buffalo	Marty Brown
1953	Montreal	Walter Alston	2005	Toledo	Larry Parrish
1954	Syracuse	Skeeter Newsome	2006	Toledo	Larry Parrish
1955	Rochester	Fred Walker	2007	Richmond	Dave Brundage
1956	Rochester	Fred Walker	2008	Scranton/WB	Dave Miley
1957	Buffalo	Phil Cavarretta	2009	Durham	Charlie Montoyo
1958	Montreal	Clay Bryant	2010	Columbus	Mike Sarbaugh
1959	Havana	Preston Gomez	2011	Columbus	Mike Sarbaugh
1960	Toronto	Mel McGaha	2012	Pawtucket	Arnie Beyeler
1961	Buffalo	Kirby Farrell	2013	Durham	Charlie Montoyo
1962	Atlanta	Jose Schultz	2014	Pawtucket	Kevin Boles
1963	Indianapolis	Rollie Hemsley	2015	Columbus	Chris Tremie
1964	Rochester	Darrell Johnson	2016	Scranton/WB	Al Pedrique
1965	Toronto	Dick Williams	· -		1
1965	Toronto	Dick Williams			



Pictured: The 1993 Knights celebrating their Governor's Cup Victory



Jack Tighe C. McCullogh

Frank Verdi

Frank Verdi

Joe Altobelli

Hank Bauer

Joe Altobelli

Joe Frazier

Bobby Cox

Darrell Johnson

Jim Beauchamp

Tommie Aaron Gene Michael

Joe Altobelli

Frank Verdi

Dave Johnson

Tony Torchia

Jack Aker

1967

1968

1969 1970

1971

1972

1973

1974

1975

1976

1977 1978

1979

1980

1981

1982

1983

1984

Toledo

Jacksonville Syracuse

Syracuse

Rochester

Tidewater

Pawtucket

Rochester

Tidewater

Syracuse

Charleston

Richmond

Columbus

Columbus

Columbus

Tidewater

Tidewater

Pawtucket

2017 IL UMPIRES & TRAVEL



2017 IL UMPIRE CREWS

CREW 1

Ryan Additon (CC) Jeremie Rehak Adam Beck

CREW 2

Alex Tosi (CC) Eric Gillam Brian Peterson

CREW 3

John Bacon (CC) Ryan Wills Brennan Miller

CREW 4

Jeremy Riggs (CC) Blake Carnahan Michael Wiseman

CREW 5

Shane Livensparger (CC Ryan Clark Scott Costello

CREW 6

Jansen Visconti (CC) James Rackley Charlie Ramos

CREW 7

Dan Merzel (CC) Robert Moreno Christopher Graham

ROVERS

Sean Barber Toby Basner Nic Lentz Roberto Ortiz Chris Segal Chad Whitson

INTERNATIONAL LEAGUE HOTELS

BUFFALO

Adam's Mark Hotel 120 Church Street Buffalo, NY 14202 Phone: (716) 845-5100

DURHAM

Hilton Durham - Duke University 3800 Hillsborough Rd Durham, NC 27705 Phone: (919) 564-2912

LEHIGH VALLEY

Staybridge Suites Allentown 1787-B Airport Rd. Allentown, PA 18019 Phone: (610) 686-5002

PAWTUCKET

Clarion Inn Providence / Seekonk 940 Fall River Avenue Seekonk, MA 02771 Phone: (508) 336-7300

SYRACUSE

Crowne Plaza 701 East Genesee Street Syracuse, NY 12310 Phone: (315) 703-1912

CHARLOTTE

DoubleTree by Hilton 895 W. Trade Street Charlotte, NC 28202 Phone: (704) 622-9784

GWINNETT

Courtyard by Marriott 1405 Mall of Georgia Buford, GA 30519 Phone: (678) 745-3380

LOUISVILLE

Galt House 140 North 4th St. Louisville, KY 40202 Phone: (502) 568-3497

ROCHESTER

Holiday Inn Rochester Downtown 70 State Street Rochester, NY 14614 Phone: (585) 546-3450

TOLEDO

Park Inn Toledo 101 North Summit Street Toledo, OH 43604 Phone: (419) 241-3000

COLUMBUS

Crowne Plaza 33 E. Nationwide Blvd. Columbus, OH 43215 Phone: (614) 461-2619

INDIANAPOLIS

Holiday Inn Indy Downtown 515 S. West Street Indianapolis, IN 46225 Phone: (317) 631-9000

NORFOLK

Sheraton Waterside Hotel 777 Waterside Drive Norfolk, VA 23510 Phone: (757) 640-2744

SCRANTON/WB

Radisson Lackawanna Station 138 Jefferson ave. Scranton, PA 18503 PHONE: (570) 558-3915



2017 OPPONENT PREGAME SCHEDULES



								,	
	_								
		BUFFALO B						RED WINGS	
GAME TIME	HOME INFIELD		VISITORS BP	VISITORS INFIELD		VISITORS CAGE		VISITORS BP	
1:05 PM	10:00 AM	10:15 AM	11:15 AM	12:00 PM	11:05 AM	-	8:30 AM	9:15 AM	
2:05 PM	11:00 AM	11:15 AM	12:15 AM	1:00 PM	1:35 PM	10:15 AM	10:45 AM	11:45 AM	
6:05 PM	3:00 PM	3:15 PM	4:15 PM	5:00 PM	6:05 PM	2:45 PM	3:15 PM	4:15 PM	
7:05 PM	4:00 PM	4:15 PM	5:15 PM	6:00 PM	6:35 PM	3:15 PM	3:45 PM	4:45 PM	
	0.0				7:05 PM	3:45 PM	4:15 PM	5:15 PM	
		LUMBUS C				CCDAN	ITONIAND		C
GAME TIME	HOME INFIELD		VISITORS BP	VISITORS INFIELD	0445 7145			RAILRIDER	
2:05 PM	11:20 AM	11:30 AM	12:15 PM	1:00 PM		HOME INFIELD	HOME BP	VISITORS BP	VISITORS INFIELD
4:05 PM	1:20 PM	1:30 PM	2:15 PM	3:00 PM	10:35 AM	7:50 AM	8:00 AM	8:45 AM	9:30 AM
6:35 PM	3:50 PM	4:00 PM	4:45 PM	5:30 PM	12:05 PM	9:20 AM	9:30 AM	10:15 AM	11:00 AM
7:05/7:15 PM	1 4:20 PM	4:30 PM	5:15 PM	6:00 PM	1:05 PM	10:20 AM	10:30 AM	11:15 AM	12:00 PM
					4:05 PM	1:20 PM	1:30 PM	2:15 PM	3:00 PM
		DURHAM E			5:35 PM	2:50 PM	3:00 PM	3:45 PM	4:30 PM
GAME TIME	HOME BP		HOME INFIELD	VISITORS INFIELD	6:35 PM	3:50 PM	4:00 PM	4:45 PM	5:30 PM
10:35 AM	7:45 AM	8:45 AM	9:35 AM	9:45 AM	7:05 PM	4:20 PM	4:30 PM	5:15 PM	6:00 PM
1:05 PM	10:15 AM	11:15 AM	12:05 PM	12:15 PM		0)	(D A OLIOE	OLUEE0	
5:05 PM	2:15 PM	3:15 PM	4:05 PM	4:15 PM			RACUSE		
6:05 PM	3:15 PM	4:15 PM	5:05 PM	5:15 PM		HOME INFIELD	HOME BP	VISITORS BP	VISITORS INFIELD
6:35 PM	3:45 PM	4:45 PM	5:35 PM	5:45 PM	1:05 PM	10:25 AM	10:35 PM	11:20 AM	12:05 PM
7:05 PM	4:15 PM	5:15 PM	6:05 PM	6:15 PM	2:05 PM	11:25 PM	11:35 PM	12:20 PM	1:05 PM
					6:35 PM	3:55 PM	4:05 PM	4:50 PM	5:35 PM
		WINNETT E			7:05 PM	4:25 PM	4:35 PM	5:20 PM	6:05 PM
			ISITORS INFIELD)		т.	I EDO MI	ID LIENC	
12:05 PM	10:15 AM	10:15 AM	11:05 AM		0445 7145		LEDO MU		VIOLED DO INICIEL D
1:05 PM	11:15 AM	11:15 AM	12:05 PM		GAME TIME			HOME INFIELD	VISITORS INFIELD
6:05 PM	4:15 PM	4:15 PM	5:05 PM		10:35 AM	8:00 AM	8:45 AM	9:30 AM	9:40 AM
7:05 PM	5:15 PM	5:15 PM	6:05 PM		12:05 PM	9:30 AM	10:15 AM	11:00 AM	11:10 AM
	IND	ANADOLIS	INIDIANO		1:35 PM	11:00 AM	11:45 AM	12:30 PM	12:40 PM
	ישווו	ANAPOLIS	INDIANS		2:05 PM	11:30 AM	12:15 PM	1:00 PM	1:10 PM
			ISITORS INFIELD)	5:35 PM	3:00 PM	3:45 PM	4:30 PM	4:40 PM
1:35 PM	11:30 AM	11:45 AM	12:35 PM		6:05 PM	3:30 PM	4:15 PM	5:00 PM	5:10 PM
6:05 PM	4:00 PM	4:15 PM	5:05 PM		6:35 PM	4:00 PM	4:45 PM	5:30 PM	5:40 PM
7:05 PM	5:00 PM	5:15 PM	6:05 PM		7:05 PM	4:30 PM	5:15 PM	6:00 PM	6:10 PM
7:15 PM	5:15 PM	5:30 PM	6:20 PM		_ ,				D " (DD0T
	I EUI		'IRONPIGS		,			•	g Practice at BB&T
GAME TIME	HOME BP		HOME INFIELD	VISITORS INFIELD	вапратк, ріез	ase contact the k	knignis iviedia	Relations Depart	ment.
1:35 PM	10:40 AM	11:25 AM	12:15 PM	12:30 PM					
	2:40 PM	3:25 PM		4:30 PM					
5:35 PM			4:15 PM						
6:35 PM	3:40 PM	4:25 PM	5:15 PM	5:30 PM					
7:05 PM	4:10 PM	4:55 PM	5:45 PM	6:00 PM					
	1	.OUISVILLE	BATS					THE PARTY OF THE P	
GAME TIME	HOME BP	VISITORS BP	HOME INFIELD	VISITORS INFIELD	A CONTRACTOR OF THE PARTY OF TH				
1:05 PM	10:00 AM	11:15 AM	12:05 PM	12:15 PM	1007/1000		XXXXXXXXXXXXXXXXXXXXXXXXXXXXXXXXXXXXXXX		
1.05 PM	10.00 AM	11.15 AW	12.05 PM	12.13 PW	1		XXXXX/////////////////////////////////		



2:05 PM

6:05 PM

7:05 PM

GAME TIME

12:05 PM

1:05 PM

4:05 PM

6:35 PM

7:05 PM

GAME TIME

1:35 PM

6:05 PM

6:15 PM

7:05 PM

11:00 AM

3:00 PM

4:00 PM

HOME INFIELD

9:20 AM

10:20 AM

1:20 PM

3:50 PM

4:20 PM

HOME BP

10:45 AM

3:15 PM

3:30 PM

4:15 PM

12:15 PM

4:15 PM

5:15 PM

NORFOLK TIDES

HOME BP

9:30 AM

10:30 AM

1:30 PM

4:00 PM

4:30 PM

VISITORS BP

11:45 AM

4:15 PM

4:30 PM

5:15 PM

PAWTUCKET RED SOX

1:05 PM

5:05 PM

6:05 PM

VISITORS BP

10:15 AM

11:15 AM

2:15 PM

4:45 PM

5:15 PM

1:15 PM

5:15 PM

6:15 PM

VISITORS INFIELD

11:00 AM

12:00 PM

3:00 PM

5:30 PM

6:00 PM





Вовву Меаснам

1st Season w/ BUF 5th Season w/ TOR: 27th Overall Last Year: 69-73 (AA) Triple-A Record: 58-83 (.411) Minors Record: 630-702 (.473)

Bobby Meacham enters his first season at the helm of the Buffalo Bisons. He has spent 10 years as a manager and 27 as a coach. Meacham is the 20th manager in the Bisons' modern era & the first African American to lead the Herd in the team's 133-year history.

BUFFALO BISONS

TRIPLE-A AFFILIATE OF THE TORONTO BLUE JAYS (5TH SEASON)

COCA-COLA FIELD

ONE JAMES D. GRIFFIN PLAZA Buffalo, NY 14203 PHONE: (716) 846-2000 Fax: (716) 852-6530 WWW.BISONS.COM

GM: MIKE BUCZKOWSKI MEDIA: BRAD BISBING RADIO: BEN WAGNER & DUKE MCGUIRE



Field Staff	Coca-Cola Field				
Manager: Bobby Meacham Opened: 4/18/88		38			
Pitching: Bob Stanley	Capacity: 17,600				
Hitting: Aaron Matthews	Dimensions:	Left - 325'			
Coach: Devon White		Right - 325'			
Trainer: Voon Chong		Center - 404'			
Strength: Jason Dowse					
Prior Names: Pilot Field, North Americare Park, Dunn Tire Park					

2017 BLUE JAYS TOP PROSPECTS (PER BASEBALL AMERICA)

Player	Pos.	2016 Notable
1. Vladamir Guerrero Jr.	3B	.359 OBP, 8 HR, 46 RBI with rookie-level Bluefield
2. Anthony Alford	OF	.344 OBP, 53 Runs and 18 SB in 92 High-A games
3. Lourdes Gurriel	OF/3B	Defected from Cuba Feb. 16, signed as a FAAug. 2016
4. Sean Reid-Foley	RHP	6-2, 2.67 ERA in 10 GS for HiA Dunedin
5. Conner Greene	RHP	6-5, 4.19 ERA in 12 GS for AA New Hampshire
6. Richard Urena	SS	Combined to hit .295 w/ 8 HR & 59 RBIs across HiA and AA
7. Rowdy Tellez	1B	Slashed .297/.387/.530 with 23 HRs for AA New Hampshire
8. T.J. Zeuch	RHP	Posted a 10.1 K/9 in his first professional season
9. Bo Bichette	SS/2B	Hit .427 with 4 HR and 36 RBI during his rookie campaign
10. Jon Harris	RHP	Went 3-2 with a 3.60 ERA in eight HiA starts

BISONS NOTES

The Bisons won the first ever Governors' Cup back in 1933 defeating Rochester. Former Knights manager Joel Skinner played for Buffalo in 1985 when the Bisons were the Triple-A affiliate for the White Sox. Skinner also managed the Herd in 2000 guiding the Bisons to an 86-59 record and a first-place finish. The Bisons have won the IL North Division four times since 1998 (2000, '01, '04 & '05). Buffalo hosted the first ever Triple-A All-Star Game (1988). The Knights won the series against Buffalo 36-28 at Knights Stadium.

NOTABLE ALUMNI

Moises Alou, Johnny Bench, Lou Boudreau, Milton Bradley, Dan Brouthers, Jim Bunning, Asdrubal Cabrera, Shin-Soo Choo, Brian Giles, Ferguson Jenkins Cliff Lee, Connie Mack, Joe McCarthy, Jim O'Rourke, Richie Sexson, Ray Schalk, Marco Scutaro, Joel Skinner, Tim Wakefield, Jake Westbrook

'17 SEASON SERIES Home: May 26 7:05 PM **May 27** 7:05 PM **May 28** 7:05 PM **May 29** 2:05 PM Road:

JUNE 2 7:05 PM JUNE 3 6:05 рм 1:05 PM JUNE 4

ALL-TIME SERIES

All-time series record: Knights lead 76-73 At BB&T Ballpark: Bisons lead 6-4 At Coca-Cola Field: Bisons lead 39-36 2016 season series: Knights won 4-2 Home: 2-1 Road: 2-1

BISONS INFO

Division: North Governors' Cups: 6 Last Title: 2004 Last Playoff App: 2005 MVPs*: 9 (M. Hague '15) ROYs: 2 (Bob Wine, '60) *MVPs include both most valuable players and pitchers







CHRIS TREMIE

5th Season w/ COL 12th Season w/ CLE; 12th Overall Last Year: 82-62 (AAA) Triple-A Record: 315-261 (.547) Minors Record: 708-671 (.513)

Back for a fifth season managing Columbus is Chris Tremie. The Clippers have won the IL-West three years in a row, and captured the Governor's Cup in 2015. The 2017 season will mark Tremie's 12th year with the Indians organization.

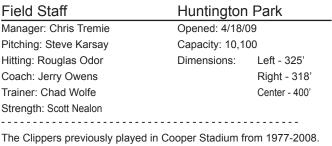
COLUMBUS CLIPPERS

TRIPLE-A AFFILIATE OF THE CLEVELAND INDIANS (9TH SEASON)

HUNTINGTON PARK

330 HUNTINGTON PARK LANE COLUMBUS, OHIO 43215 PHONE: (614) 462-5250 Fax: (614) 462-3271 WWW.CLIPPERSBASEBALL.COM

PRESIDENT & GM: KEN SCHNACKE MEDIA: JOE SANTRY RADIO: SCOTT LEO & RYAN MITCHELL



Manager: Chris Tremie Pitching: Steve Karsay

2017 INDIANS TOP PROSPECTS (PER BASEBALL AMERICA)

Player	Pos.	2016 Notable
1. Francisco Mejia	С	His 50-game hit streak was longest since 1963
2. Bradley Zimmer	OF	Hit .242 in 37 games w/ Columbus
3. Triston McKenzie	RHP	Notched a 49/6 SO/BB ratio in 34 LoA innings
4. Brady Aiken	LHP	2-1, 4.43 ERA in five Short Season starts
5. Bobby Bradley	1B	Hit .235 w/ 29 HR and 102 RBI for HiA Lynchburg
6. Yu-Cheng Chang	SS	Posted 51 XBH, more than doubling career total
7. Will Benson	OF	Hit .215 w/ 6 HR & 27 RBI in first pro season
8. Nolan Jones	3B	Posted a .388 OBP w/ AZL Indians
Erik Gonzalez	SS/2B	Made his MLB debut July 16, 2016
10. Greg Allen	OF	Recorded a .399 OBP in 37 AA games

CLIPPERS NOTES

The Clippers were the Triple-A affiliate for the New York Yankees for 28 years (1979-2006). On July 26, 2011, Justin Germano tossed the first perfect game in franchise history and just the fifth nine-inning perfect game in IL history. Columbus won back-to-back Triple-A National Championships in 2010 and 2011. Clippers skipper Chris Tremie made his MLB debut with the Statistics organized Columbus 65 60 at Knights Stadium won the series against Columbus 65-60 at Knights Stadium.

NOTABLE ALUMNI

Steve Balboni, Michael Brantley, Melky Cabrera, Robinson Cano, Carlos Carrasco, Bucky Dent, Drew Henson, Derek Jeter, Jason Kipnis, Francisco Lindor, Don Mattingly, Carlos Pena, Andy Pettitte, Jorge Posada, Jose Ramirez, Mariano Rivera, Deion Sanders, Alfonso Soriano, Bernie Williams.



Home:	
JUNE 26	7:05 PM
JUNE 27	7:05 PM
JUNE 28	7:05 PM
JUNE 29	7:05 PM
JULY 24	7:05 PM
JULY 25	7:05 PM
JULY 26	7:05 РМ
July 27	7:05 PM

Road:

April 28	/:15 PM
April 29	7:15 РМ
April 30	2:05 рм

ALL-TIME SERIES

All-time series record: Clippers lead 151-128 At BB&T Ballpark Series tied 7-7 At Huntington Park: Clippers lead 20-10 2016 season series: Clippers won 6-3 Home: 3-3 Road: 0-3

CLIPPERS INFO

Division: West Governors' Cups: 10 Last Title: 2015 Last Playoff App: 2016 MVPs*: 18 (F. Seguignol '03) ROYs: 7 (Yandy Diaz '16) *MVP's include both most valuable Players and Pitchers







JARED SANDBERG

2nd Season w/ DUR 10th Season w/ TB; 10th Overall Last Year: 64-80 (AAA) Triple-A Record: 138-150 (.479) Minors Record: 447-406 (.524)

Jared Sandberg returns to the helm for his third season with the Durham Bulls, having missed the playoffs by 1.5 games last season. 2017 marks Sandberg's ninth season as a manager in the Rays organization across five levels of Minor League baseball.

DURHAM BULLS

TRIPLE-A AFFILIATE OF THE TAMPA BAY RAYS (20TH SEASON)

DURHAM BULLS ATHLETIC PARK

409 BLACKWELL STREET DURHAM, NC 27701 PHONE: (919) 687-6500 FAX: (919) 687-6560 WWW.DURHAMBULLS.COM

GM: MIKE BIRLING MEDIA: MATT SUTOR RADIO: PATRICK KINAS





7:05 04

7:05 рм

7:05 PM

7:05 PM

7:05 PM

7:05 PM

Field Staff	DBAP Park			
Manager: Jared Sandberg	Opened: 4/6/95	5		
Pitching: Kyle Snyder	Capacity: 10,000			
Hitting: Ozzie Timmons				
Bench: Craig Albernaz	Dimensions:	Left - 305'		
Trainer: Mike Sandoval		Right - 327'		
Strength: Bryan King		Center - 400'		
DBAP features a 32' wall in left field dubbed the "Blue Monster" which includes a manual scoreboard.				

2017 RAYS TOP PROSPECTS (PER BASEBALL AMERICA)

Player	Pos.	2016 Notable
1. Willy Adames	SS	Southern League (AA) All-Star, appeared in Futures Game
2. Brent Honeywell	RHP	3-2, 2.28 ERA in 10 Double-A starts
Casey Gillaspie	1B	Hit .307 w/ 7 HR and 23 RBI in 47 Triple-A games
4. Jake Bauers	OF/1B	SL All-Star, hit .274 in 135 games Double-A games
5. Chih-Wei Hu	RHP	Led the SL in ERA (2.59), pitched in Futures Game
6. Josh Lowe	3B/OF	13th overall pick in the 2016 MLB Amateur Draft
7. Jesus Sanchez	OF	Slashed .329/.351/.549 across two Rookie affiliates
8. Jacob Faria	RHP	4-4, 3.72 ERA in 13 starts with Durham
9. Justin Williams	OF	Hit .250 w/ 6 HR and 28 RBI in 39 Double-A games
10. Garrett Whitley	OF	Hit .314/.394/.479 his last 30 Short Season games

BULLS NOTES

Durham won five straight IL South division titles from 2007-2011 and back-to-back division crowns in 2013-14. The Bulls had back-to-back MVP's in 2010 and '11 (Dan Johnson and Russ Canzler). Hall-of-Famer, Joe Morgan, played for the Bulls in 1963 when they were the double-A affiliate for the Houston, the Colt .45's. The Bulls won the series 76-68 at Knights Stadium.

NOTABLE ALUMNI

Rocco Baldelli, Carl Crawford, Jonny Gomes, Jose Guillen, Jeremy Hellickson, Edwin Jackson, John Jaso, Dan Johnson, Andruw Jones, Chipper Jones, David Justice, Evan Longoria, Joe Morgan, Wil Myers, David Price, B.J. Upton, Dan Wheeler, Delmon Young.

'17 SEASON SERIES

Home:

JULY 5 JULY 6

August 1

August 2

August 3

MAY 15 MAY 16 MAY 17 JUNE 5 JUNE 6	7:05 PM 7:05 PM 7:05 PM 7:05 PM 7:05 PM
June 7	7:05 рм
August 28	7:05 рм
August 29	7:05 рм
August 30	7:05 рм
August 31	7:05 рм
Road: APRIL 10 APRIL 11 APRIL 12 APRIL 13 JUNE 23 JUNE 24 JUNE 25 JULY 4	6:05 PM 7:05 PM 7:05 PM 7:05 PM 7:05 PM 6:35 PM 5:05 PM 6:05 PM

ALL-TIME SERIES
All-time series record:
Bulls lead 189-155
At BB&T Ballpark:
Knights lead 20-15
At DBA Park:
Bulls lead 108-67
2016 season series:
Bulls won 13-11
Home: 8-5
Road: 3-8

BULLS INFO

Division: South Governors' Cups: 4 Last Title: 2013 Last Playoff App: 2014 MVPs*: 7 (J.D. Martin, '13) ROYs: 2 (C. Crawford, '02)includes most valuable Players and Pitchers)







DAMON BERRYHILI

1st Season w/ GWN
1st Season w/ ATL; 15th Overall
Last Year: N/A
Triple-A Record: 149-137 (.521)
Minors Record: 418-387 (.519)

The 2017 season will mark Damon Berryhill's first year in the Braves organization. The 53-year-old spent seven seasons w/ the Los Angeles Dodgers (2009-15). He embarks on his ninth season as a minor league manager in, his third at the Triple-A level, and first in the International League.

GWINNETT BRAVES

TRIPLE-A AFFILIATE OF THE ATLANTA BRAVES (9TH SEASON)

COOLRAY FIELD

2500 Buford Drive Lawrenceville, GA 30043 Phone: (678) 277-0300 Fax: (678) 277-0338 WWW.GWINNETTBRAVES.COM

GM: NORTH JOHNSON MEDIA: DAVE LEZOTTE RADIO: TONY SCHIAVONE





7:05 DM

Field Staff	Coolray Field	
Manager: Damon Berryhill	Opened: 4/17/	09
Pitching: Reid Cornelius	Capacity: 10,4	27
Hitting: John Moses	Dimensions:	Left - 335'
Trainer: Nick Flynn		Right - 335'
Strength: Jason Curry		Center - 400'
Just two miles west of Coolray Field is the Mall of Georgia -		
the largest shopping mall in the state.		

2017 BRAVES TOP PROSPECTS (PER BASEBALL AMERICA)

Player	Pos.	2016 Notable
1. Dansby Swanson	SS	Southern League (AA) All-Star; made MLB debut 8/17/16
2. Ozzie Albies	2B/SS	Southern League batting champion (.321 AVG)
3. Kolby Allard	LHP	Went 5-3 w/ a 3.73 ERA in 11 starts for LoA Rome
4. Mike Soroka	RHP	Went 9-9 w/ a 3.02 ERA, 143 IP for LoA Rome
5. Ian Anderson	RHP	Drafted 13th overall out of Shenendehowa HS (NY)
6. Ronald Acuna	OF	Played in just 42 games due to a broken thumb
7. Kevin Maitan	SS	MLB.com's no. 1 foreign prospect, signed for \$4.25 mil
8. Sean Newcomb	LHP	8-7, 3.86 ERA in 27 Double-A starts (140 IP)
Patrick Weigel	RHP	Second in Braves org. in wins (11) and ERA (2.47)
10. Max Fried	LHP	Struck out 44 in his last 25.1 IP (incl. SAL playoffs)

G-BRAVES NOTES

Damon Berryhill takes over Gwinnett's managerial role after Brian Snitker was named manager of the Atlanta Braves. Before moving to Gwinnett, the Braves top affiliate played in Richmond, VA from 1966-2008. The G-Braves made their second IL playoff appearance last year. It was their first trip to the postseason since 2009. The Knights won the series against Gwinnett 29-25 at Knights Stadium.

NOTABLE ALUMNI

Brett Butler, Bobby Cox, Freddie Freeman, Tom Glavine, Marcus Giles, Chipper Jones, David Justice, Brad Komminsk, Tony LaRussa, Brent Lillibridge, Andy Marte, Dale Murphy, Martin Prado, John Smoltz.

'17 SEASON SERIES

HOME:

MAY 5	7:05 PM
MAY 6	7:05 PM
MAY 7	2:05 PM
JUNE 30	7:05 PM
JULY 1	7:05 PM
JULY 2	2:05 PM
JULY 3	7:05 PM
JULY 13	7:05 PM
JULY 14	7:05 PM
JULY 15	7:05 PM
JULY 16	5:05 PM
AUGUST 4	7:05 PM
AUGUST 5	7:05 PM
AUGUST 6	5:05 PM
ROAD: JUNE 8 JUNE 9 JUNE 10 JUNE 11 JUNE 19 JUNE 20 JUNE 21 JUNE 22 AUGUST 25 AUGUST 26 AUGUST 27	7:05 PM 7:05 PM 6:05 PM 1:05 PM 7:05 PM 7:05 PM 7:05 PM 7:05 PM 6:05 PM 1:05 PM

ALL-TIME SERIES All-time series record: Knights lead 92-88 At BB&T Ballpark: Knights lead 21-15

At Coolray Field:
G-Braves lead 48-42
2016 season series:
Knights won 16-11

Knights won 16-11 Home: 8-5 Road: 8-6 BRAVES INFO

Division: South Governors' Cups: 0 Last Title: --

Last Playoff App: 2016 MVPs: 1 (J. Teheran, '11) ROYs: 3 (Mejia, '12)







ANDY BARKETT

1st Season w/ IND 2nd Season w/ PIT; 11th Overall Last Year: N/A Triple-A Record: 0-0 Minors Record: 531-506 (.512)

Andy Barkett takes over for Dean Treanor in Indianapolis after spending this past year as Pittsburgh's Minor League assistant hitting coordinator. Barkett owns a 531-506 (.512) record in eight seasons as an MiLB manager. He won a Southern League (AA) title with Jacksonville in 2014.

INDIANAPOLIS INDIANS

TRIPLE-A AFFILIATE OF THE PITTSBURGH PIRATES (13TH SEASON)

VICTORY FIELD

501 WEST MARYLAND STREET INDIANAPOLIS, IN 46225 PHONE: (317) 269-3542 FAX: (317) 269-3541 WWW.INDYINDIANS.COM



PRESIDENT & GM: RANDY LEWANDOWSKI
MEDIA: CHEYNE REITER
RADIO: HOWARD KELLMAN & ANDREW KAPPES



Victory Fie	ld	
Opened: 7/11/9	96	
Capacity: 14,5	00	
Dimensions:	Left - 320'	
	Right - 320'	
	Center - 402'	
Victory Field has been named "Best Minor League Park in America"		
by Baseball America and Sports Illustrated.		
	Opened: 7/11/9 Capacity: 14,5 Dimensions:	

2017 PIRATES TOP PROSPECTS (PER BASEBALL AMERICA)

Player	Pos.	2016 Notable
1. Austin Meadows	OF	Selected to Futures Game, missed due to hamstring injury
2. Mitch Keller	RHP	8-5, 2.46 ERA in 23 GS w/ LoA West Virginia
3. Tyler Glasnow	RHP	Made MLB debut July 7, 2016. Made four starts
4. Josh Bell	1B/OF	Made MLB debut July 8, 2016. Hit .273 in 45 G
5. Kevin Newman	SS	Hit .288 in 61 games with Double-A Altoona
6. Ke'Bryan Hayes	3B	Hit .263 w/ 6 HR & 37 RBI for LoA West Virginia
7. Steven Brault	LHP	Made MLB debut July 5, 2016. Went 0-3 in 7 GS
8. Cole Tucker	SS	Posted a .312 OBP in 65 HiA games
9. Will Craig	3B	Drafted 22nd overall out of Wake Forest
10. Elias Diaz	С	Named Pirates Best Defensive Catcher by Baseball America

INDIANS NOTES

Founded in 1902, the Indians are the second-oldest minor league franchise in American professional baseball. Indianapolis has also been the top affiliate for Milwaukee, Cincinnati, and the White Sox ('63). Indianapolis won back-to-back IL West Division Championships in 2012-2013 and achieved the goal once again in 2015. The Knights won the series against the Indians 45-38 at Knights Stadium.

NOTABLE ALUMNI

Moises Alou, Aaron Boone, Sean Casey, Gerrit Cole, Dave Concepcion, Delino DeShields, Ken Griffey Sr., Gabby Harnett, Corey Hart, Jose Hernandez, Randy Johnson, Harmon Killebrew, Nap Lajoie, Al Lopez, Roger Maris, Rube Marquard, Starling Marte, Andrew McCutchen, Gregory Polanco, Frank Viola, Ty Wigginton.

'17 SEASON SERIES Home: June 16 7:05 PM

JUNE 16 7:05 PM JUNE 17 7:05 PM JUNE 18 2:05 PM

Road:

MAY 8 7:05 PM MAY 9 11:05 AM MAY 10 11:05 AM

ALL-TIME SERIES

All-time Series record:
 Indians lead 102-91
At BB&T Ballpark:
 Indians lead 8-6
At Victory Field:
 Indians lead 56-40
2016 Season Series:
 Indians won 6-1
 Home 1-2
 Road 0-4

INDIANS INFO

Division: West
Governors' cups: 2
Last Title: 2000
Last Playoff app: 2015
MVPs*: 5 (Z. Duke, '05)
ROYs: 1 (D. Buford, '63)
*MVP's include both most valuable players and Pitchers







DUSTY WATHAN

1st Season w/ LHV 10th Season w/ PHI; 10th Overall Last Year: 89-52 (AA) Triple-A Record: 0-0 Minors Record: 631-565 (.528)

After earning Eastern League (AA) Manager of the Year honors for the second consecutive season, Dusty Wathan was named manager of the Lehigh Valley IronPigs in Dec. 2016. Wathan went 373-335 with AA Reading, leading the team to postseason berths in 2012, 2015, and 2016.

LEHIGH VALLEY IRONPIGS

TRIPLE-A AFFILIATE OF THE PHILADELPHIA PHILLIES (10TH SEASON)

COCA-COLA PARK

1050 IRONPIGS WAY
ALLENTOWN, PA 18109
PHONE: (610) 841-7447
FAX: (610) 841-1509
WWW.IRONPIGSBASEBALL.COM

President/GM: Kurt Landes Media: Matt Provence Radio: Matt Provence & Jon Schaeffer



Field Staff	Coca-Cola	Park
Manager: Dusty Wathan	Opened: 3/30/0	8
Pitching: David Lundquist	Capacity: 10,10	00
Hitting: Sal Rende	Dimensions:	Left - 323'
Trainer: Jon May		Right - 325
Strength: Doug Lien		Center - 400'
Coca-Cola Park has meeting space available for rent, including a 10-		
30 person conference room named	the "BOAR"D Ro	om"
<u> </u>		-

2017 PHILLIES TOP PROSPECTS (PER BASEBALL AMERICA)

Player	Pos.	2016 Notable
1. J.P. Crawford	SS	Hit .244 in 87 games w/ Lehigh Valley
2. Mickey Moniak	OF	No. 1 overall pick from La Costa Canyon HS (CA)
3. Jorge Alfaro	С	Made his MLB debut Sept. 12, 2016
4. Nick Williams	OF	Tied for the second most runs in the IL (78)
5. Sixto Sanchez	RHP	Went 5-0 with a 0.50 ERA for GCL Phillies
6. Rhys Hoskins	1B	Second in EL (AA) in SLG % (.566) and HR (38)
7. Franklyn Kilome	RHP	Recorded 10.2 K/9 with LoA Lakewood
8. Roman Quinn	OF	Posted a .373 OBP in 15 MLB G (Debut 9/11/16)
9. Scott Kingery	2B	Stole 30 bases across two levels (131 games)
10. Dylan Cozens	OF	Led MiLB w/ 40 HR and 125 RBI. Hit 29 HR at home

IRONPIGS NOTES

The IronPigs name is a reference to pig iron, used in the manufacturing of steel, for which the Lehigh Valley region of Pennsylvania is world-renowned. In 2011, the IronPigs made it to the Governors' Cup finals, losing to Columbus three games to one. The Knights won the series against the Lehigh Valley 16-8 at Knights Stadium

NOTABLE ALUMNI

Phillippe Aumont, Josh Barfield, Antonio Bastardo, Andres Blanco, Domonic Brown, Carlos Carrasco, Jason Donald, Freddy Galvis, J.A. Happ, Kyle Kendrick, Lou Marson, John Mayberry Jr., Brandon Moss, Ryan Vogelsong, Vance Worley.

'17 SEASON SERIES

Home:	
August 18	7:05 РМ
August 19	7:05 РМ
August 20	5:05 РМ
Road:	
August 10	7:05 РМ
August 11	7:05 рм

August 12 August 13

ALL-TIME SERIES

6:35 PM

1:35 PM

All-time series record:
IronPigs lead 38-33
At BB&T Ballpark:
IronPigs lead 6-5
At Coca-Cola Park:
Ironpigs lead 24-12
2016 Season Series:
IronPigs won 6-2

Home: 1-3 Road: 1-3

IRONPIGS INFO

Division: North Governors' cups: 0

Titles: -

Last playoff app: 2016

MVPs*: 2 (Jake Thompson, '16)

ROYs: 0

*MVP's include both most valuable players and Pitchers







DELINO DESHIELDS

3rd Season w/ LOU
9th Season w/ CIN; 9th Overall
Last Year: 71-73 (AAA)
Triple-A Record: 135-153 (.469)
Minors Record: 435-484 (.473)

Delino DeShields, 48, will manage the Bats again in 2017 and has a 135-153 career record for Louisville. The Bats finished the 2016 season in second place in the IL West division at 71-73, their best finish in the division since they won it back in 2010.

LOUISVILLE BATS

TRIPLE-A AFFILIATE OF THE CINCINNATI REDS (18TH SEASON)

LOUISVILLE SLUGGER FIELD

401 EAST MAIN STREET LOUISVILLE, KY 40202 PHONE: (502)-614-4546 FAX: (502)-212-2590 WWW.BATSBASEBALL.COM

PRESIDENT: GARY ULMER MEDIA: RYAN RITCHEY RADIO: NICK CURRAN





Field Staff	Louisville S	Slugger Field
Manager: Delino DeShields	Opened: 4/12/0	00
Pitching: Jeff Fassero	Capacity: 13,13	31
Hitting: Jody Davis		
Bench: Darryl Brinkley	Dimensions:	Left - 325'
Trainer: Steve Gober		Right - 340'
Strength: Cole Durham		Center - 400'
One mile down Main Street from Louisville Slugger Field is The Louisville Slugger Museum and Factory.		

2017 REDS TOP PROSPECTS (PER BASEBALL AMERICA)

Player	Pos.	2016 Notable
 Nick Senzel 	3B	Drafted 2nd overall out of Tennessee. Attended Farragut HS
2. Cody Reed	LHP	0-7, 7.36 ERA in 10 MLB starts
3. Amir Garrett	LHP	7-8, 2.55 ERA in 144.2 IP across AA and AAA
4. Robert Stephenson	RHP	2-3, 6.08 ERA in eight MLB starts
5. Taylor Trammell	OF	Supplemental 1st rd. pick from Kennesaw (GA) HS
6. Jesse Winker	OF	Posted a .397 OBP in 106 Triple-A games
7. Aristides Aquino	OF	Hit .273 w/ 23 HR and 79 RBI at High-A Daytona
8. Sal Romano	RHP	144 SO, 34 BB in 156 IP for Double-A Pensacola
9. Vladamir Gutierrez	RHP	Signed Aug. 2016, defected from Cuba Feb. 2015
10. Tyler Stephenson	С	Played just 39 games for LoA Dayton due to injury

BATS NOTES

The Bats won their lone Governors' Cup title in 2001. The Bats were ahead 1-0 in the best-of-five series when the 9/11 attacks occurred. The league canceled the series and declared the Bats champions. Corky Miller played 548 games for Louisville across 10 years. He is now the Reds roving catching instructor. The Bats won the series against the Knights 45-39 at Knights Stadium.

NOTABLE ALUMNI

Homer Bailey, Tucker Barnhart, Jay Bruce, Vince Coleman, Adam Dunn, Edwin Encarnacion, Dwight Evans, Raul Gonzalez, Billy Hamilton, Lance Johnson, Brian Jordan, Felipe Lopez, Rafael Santana, Jose Uribe, Andy Van Slyke, Joey Votto.

Home:	
JUNE 13	7:05 рм
JUNE 14	7:05 PM
JUNE 15	7:05 рм

'17 SEASON SERIES

Road:	
May 11	7:05 РМ
May 12	7:05 РМ
May 13	6:35 рм
May 14	2:05 рм
JULY 7	7:05 РМ
JULY 8	6:35 рм
JULY 9	2:05 рм

ALL-TIME SERIES

All-time series Record:
Bats lead 107-86
At BB&T Ballpark:
Knights lead 6-5
At LS Field:
Bats lead 57-41
2016 Season Series:
Bats won 8-1
Home 1-2
Road 0-6

BATS INFO

Division: West
Governors' Cups: 1
Last title: 2001
Last playoff app: 2010
MVPs*: 4(J. Lehr, '09)
ROYs: 2(J. Votto, '07)
*MVP's include both most valuable players and Pitchers







RON JOHNSON

6th Season w/ NOR 6th Season w/ BAL; 26th Overall Last Year: 62-82 (AAA) Triple-A Record: 873-847 (.508) Minors Record:1,617-1,626 (.499)

The 2015 International League Manager of the Year, Ron Johnson returns to Norfolk after leading the Tides to a South Division title during the same season. The Tides missed the IL Playoffs by 3.5 games last season.

NORFOLK TIDES

TRIPLE-A AFFILIATE OF THE BALTIMORE ORIOLES (11TH SEASON)

HARBOR PARK

150 Park Avenue Norfolk, VA 23510 Phone: (757) 622-2222 Fax: (757) 624-9090 www.norfolktides.com

GM: JOE GREGORY MEDIA: IAN LOCKE RADIO: PETE MICHAUD

Harbor Park



Manager: Ron Johnson Pitching: Mike Griffin Capacity: 12,067 Hitting: Sean Berry Dimensions: Left - 333' Coach: Jose Hernandez Right - 318' Trainer: Mark Shires Center - 410' Strength: Trevor Howell Harbor Park's best kept secret is "Hits at the Park", a full service restaurant overlooking the diamond.

2017 ORIOLES TOP PROSPECTS (PER BASEBALL AMERICA)

Field Staff

Player	Pos.	2016 Notable
1. Chance Sisco	С	Posted a .405 OBP in 111 G with Double-A Bowie
2. Cody Sedlock	RHP	Selected no. 27 overall out of Illinois
3. Ryan Mountcastle	SS	11th best AVG (.281) in LoA South-Atlantic League
4. Hunter Harvey	RHP	Underwent Tommy John surgery July 26
5. Trey Mancini	1B	Hit .280 w/ 13 HR and 54 RBI for Triple-A Norfolk
6. Keegan Akin	LHP	Posted a 1.04 ERA across his first nine pro starts
7. Austin Hays	OF	Slashed .336/.386/.514 in his first 38 pro games
8. Jomar Reyes	3B	Was youngest player in the HiA Carolina League
9. Anthony Santander	OF	Hit .290 in 128 games w/ HiA Lynchburg
10. Chris Lee	LHP	5-0, 2.98 ERA w/ Bowie (AA) prior to injury

TIDES NOTES

Prior to the Tides affiliation with Baltimore in 2007, they had a 38-year affiliation (1969-2006) with the New York Mets (at the time it was the third longest in Triple-A behind only Atlanta and Richmond). When the Tides moved into Harbor Park, they replaced the "Tidewater" in their name with that of Norfolk. The Knights won the series against Norfolk 103-88 at Knights Stadium

NOTABLE ALUMNI

Billy Beane, Heath Bell, Zach Britton, Jeremy Burnitz, Octavio Dotel, Todd Hundley, Jason Isringhausen, Jim Johnson, Lastings Milledge, Melvin Mora, Tom O'Malley, Jose Reyes, Matt Wieters, Mookie Wilson, David Wright.

'17 SEASON SERIES

Home: APRIL 6 APRIL 7 APRIL 8 APRIL 9 MAY 2 MAY 3 MAY 4 SEPTEMBER 1 SEPTEMBER 2 SEPTEMBER 3 SEPTEMBER 4	7:05 PM 7:05 PM 7:05 PM 2:05 PM 7:05 PM 11:05 AM 7:05 PM 7:05 PM 1:05 PM 7:05 PM 2:05 PM
Road: April 14 April 15 April 16	7:05 рм 7:05 рм 1:05 рм

APRIL 15 7:05 PM APRIL 16 1:05 PM MAY 18 6:35 PM MAY 19 7:05 PM MAY 20 7:05 PM MAY 21 1:05 PM AUGUST 21 7:05 PM AUGUST 22 7:05 PM AUGUST 23 7:05 PM

ALL-TIME SERIES

All-time series record: Knights lead 226-213 At BB&T Ballpark:

Knights lead 18-16 At Harbor Park:

Tides lead 109-105 2016 Season Series:

Knights won 12-10 Home 5-7 Road 7-3

TIDES INFO

Division: South Governors' cups: 5 Last title: 1985 Last playoff app: 2015 Mvps*: 12 (R. Petagine, '97) Roys: 4 (J. Isringhausen '95) *MVP's include both most valuable players and Pitchers







4th Season w/ PAW
10th Season w/ BOS; 18th Overall
Last Year: 74-68 (AAA)
Triple-A Record: 212-218 (.493)
Minors Record: 1,009-1,004 (.501)

Kevin Boles is back for his fourth season at the helm of Pawtucket, his 10th season in the Boston Red Sox organization. Boles led the PawSox to a 74-68 mark in 2016, the fifth best record in the 14-team International League.

PAWTUCKET RED SOX

TRIPLE-A AFFILIATE OF THE BOSTON RED SOX (45TH SEASON)

MCCOY STADIUM ONE BEN MONDOR WAY PAWTUCKET, RI 02861 PHONE: (401) 724-7300 FAX: (401) 724-2140 WWW.PAWSOX.COM

SVP/GM: DAN REA III MEDIA: BILL WANLESS RADIO: JOSH MAURER & WILL FLEMING

McCoy Stadium
Opened: 7/4/42

Capacity: 10,031





Hitting: Rich Gedman Bench: Bruce Crabbe Trainer: Eric Velazquez Strength: Kirby Retzer McCoy Stadium is the oldest park in the International League by 46 years (Coca-Cola Field, 1988)

2017 RED SOX TOP PROSPECTS (PER BASEBALL AMERICA)

Field Staff

Manager: Kevin Boles Pitching: Bob Kipper

Player	Pos.	2016 Notable
1. Andrew Benintendi	OF	Slashed .295/.359/.476 in 34 MLB games
2. Rafael Devers	3B	.282 AVG, 11 HR, 71 RBI, 18 SB in 128 HiA games
3. Jason Groome	LHP	Drafted no. 12 overall in the 2016 MLB Draft
4. Sam Travis	1B	.272 AVG, 6 HR, 29 RBI in 47 G before torn ACL
Bobby Dalbec	3B	Slugged .674 in 34 Short Season games
6. Roniel Raudes	RHP	Went 11-6 w/ a 3.65 ERA in 24 LoA starts
7. Brian Johnson	LHP	Went 5-6 w/ a 4.09 ERA in 15 Triple-A starts
8. Marco Hernandez	SS/2B	Debuted April 17, 2016. Hit .294 in 40 MLB games
9. C.J. Catham	SS	Hit .242 in 35 games across two rookie levels
10. Josh Ockimey	1B	Posted 18 HR and 62 RBI in 117 LoA games

PAWSOX NOTES

Pawtucket has two of the five nine inning perfect games in IL history (Bronson Arroyo vs. Buffalo on 8/10/03 and Tomo Ohka vs. Charlotte on 6/1/00). The PawSox played in and won the longest game in professional baseball history, a 33-inning affair against the Red Wings at McCoy Stadium April 18,1981. The PawSox won the series at Knights Stadium 52-46

NOTABLE ALUMNI

Bronson Arroyo, Wade Boggs, Clay Bucholz, Roger Clemens, Dennis Eckersley, David Eckstein, Jacoby Ellsbury, Nomar Garciaparra, Jon Lester, Trot Nixon, Jonathan Papelbon, Carl Pavano, Dustin Pedroia, Jim Rice, Freddy Sanchez, Jason Varitek, Mo Vaughn, Kevin Youkilis.

'17 SEASON SERIES

Home:	
APRIL 18	7:05 рм
APRIL 19	7:05 рм
April 20	7:05 рм
Road:	

August 7 7:05 PM August 8 7:05 PM August 9 7:05 PM

ALL-TIME SERIES

All-time series record:
PawSox lead 110-108
At BB&T Ballpark:
PawSox lead 6-4
At McCoy Stadium:
Knights lead 57-52
2016 Season Series:
PawSox won 5-2
Home 1-2
Road 1-3

PawSox INFO

Division: North
Governors' cups: 4
Last title: 2014
Last Playoff app: 2014
MVPs*: 14 (A. Ranaudo, '14)
ROYs: 3 (B. Rose, '99)
*MVP's include both most valuable players and Pitchers







3rd Season w/ ROC
3rd Season w/ MIN; 27th Overall
Last Year: 81-63 (AAA)
Triple-A Record: 806-750 (.518)
Minors Record: 1,365-1,290 (.514)

Former Chicago Cubs skipper Mike Quade enters his third year managing the Red Wings. The 59-year-old Quade has a 158-130 (.549) record in his first two campaigns. 2017 will be his 20th season as a minor league manager and sixth in the International League.

ROCHESTER RED WINGS

TRIPLE-A AFFILIATE OF THE MINNESOTA TWINS (15TH SEASON)

FRONTIER FIELD

ONE MORRIE SILVER WAY ROCHESTER, NY 14608 PHONE: (585) 454-1001 FAX: (585) 454-1056 WWW.REDWINGSBASEBALL.COM

GM: Dan Mason

MEDIA: NATE ROWAN RADIO: JOSH WHETZEL





Field Staff	Frontier Field
Manager: Mike Quade	Opened: 7/11/96
Pitchina: Stu Clibum	Capacity: 13 500

Hitting: Chad Allen Dimensions: Left - 335'
Bench: Toby Gardenhire Right - 325'
Trainer: Larry Bennese Center - 402

Strength: Tyler Burks

While the Wings didn't move in until 1997, Frontier Field opened on

7/11/96 for a Beach Boys Concert.

2017 TWINS TOP PROSPECTS (PER BASEBALL AMERICA)

Player	Pos.	2016 Notable
1. Nick Gordon	SS	2016 Arizona Fall League All-Star
2. Stephen Gonsalves	LHP	Held AA hitters to a .171 AVG; posted a 1.82 ERA
3. Alex Kirilloff	OF/1B	Selected 15th overall in 2016 MLB Amateur Draft
4. Fernando Romero	RHP	9-3 w/ a 1.89 ERA in return from June '14 surgery
5. Tyler Jay	LHP	Started 15 of 18 games, threw 84 innings
6. Adalberto Mejia	LHP	Acquired from SF Giants org. for Eduardo Nunez
7. Kohl Stewart	RHP	Went 9-6 w/ a 3.03 ERA in 16 AA starts
8. Felix Jorge	RHP	3-5, 4.12 ERA after promotion to AA Chattanooga
9. Daniel Palka	OF	Finished 4th in MiLB w/ 34 HR and 3rd w/ 186 SO
10. Travis Blankenhorn	3B/2B	Slashed .286/.356/.418 in 25 LoA games

RED WINGS NOTES

According to Rochester sports historian Douglas Brei, Rochester is one of six franchises in North American professional sports history to play in the same city and league continuously and uninterrupted since the 19th century. The Knights won the series against Rochester 58-42 at Knights Stadium.

NOTABLE ALUMNI

Sammy Baugh, Dan Brouthers, Byron Buxton, Matt Garza, Bob Gibson, Jerry Hairston, Jr., Garrett Jones, Max Kepler, Joe Mauer, Justin Morneau, Eddie Murray, Stan Musial, Mike Mussina, Cal Ripken, Jr., Curt Schilling.

'17 SEASON SERIES

Home:	
April 21	7:05 рм
APRIL 22	7:05 рм
April 23	2:05 рм

Road:

JULY 17	7:05 рм
JULY 18	11:05 ам
Jury 19	7:05 PM

ALL-TIME SERIES

All-time series record:
Wings lead 111-106
At BB&T Ballpark:
Wings lead 7-3
At Frontier Field:
Wings lead 62-45
2016 Season Series:
Wings won 4-2
Home 1-2
Road 1-2

RED WINGS INFO

Division: North
Governors' cups: 10
Last Title: 1997
Last Playoff app: 2013
MVPs*: 19(C. Colabello, '13)
ROYs: 17 (C. Colabello, '13)
*MVP's include both most valuable players and Pitchers







AL PEDRIQUE

2nd Season w/ SWB 5th Season w/ NYY; 23rd Overall Last Year: 91-52 (AAA) Triple-A Record: 237-191 (.469) Minors Record: 435-484 (.473)

Manager Al Pedrique returns to the Scranton/WB RailRiders after piloting the team to a Governors' Cup in 2016. Pedrique, the reigning IL Manager of the Year, won 91 games and guided the Rail-Riders to their best win percentage (.636) in franchise history.

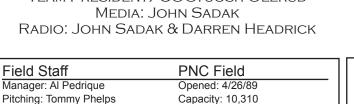
SCRANTON/WB RAILRIDERS

TRIPLE-A AFFILIATE OF THE NEW YORK YANKEES (11TH SEASON)

PNC FIELD

50 GLENMAURA NATIONAL BLVD. Suite 101, Moosic, PA 18507 PHONE: (570) 969-2255 Fax: (570) 963-6564 WWW.SWBRAILRIDERS.COM

TEAM PRESIDENT/COO: JOSH OLERUD MEDIA: JOHN SADAK



Capacity: 10,310

Hitting: P.J. Pilittere Dimensions: Left - 330' Right - 330' Coach: Doug Davis Trainer: Darren London Center- 408' Strength: Brad Hyde The RailRiders played the entire 2012 season on the road while PNC Field

was being renovated.

2017 YANKEES TOP PROSPECTS (PER BASEBALL AMERICA)

0040 N - 4 - I- I -

Player	Pos.	2016 Notable
 Gleyber Torres 	SS	Arizona Fall League MVP
2. Clint Frazier	OF	Combined for 3 HR and 7 RBI in 30 Triple-A G
3. Blake Rutherford	OF	No. 18 overall pick in 2016 MLB Draft
4. Jorge Mateo	SS/2B	.306 OBP, 8 HR 47 RBI w/ HiA Tampa
James Kaprielian	RHP	Recorded 27 IP (7 GS) in the Arizona Fall League
6. Aaron Judge	OF	Made MLB Debut August 13, 2016
7. Justus Sheffield	LHP	Acquired via Andrew Miller trade from CLE
8. Chance Adams	RHP	13-1, 2.33 ERA; held opponents to .169 AVG
9. Albert Abreu	RHP	Acquired via Brian McCann trade from HOU
10. Dustin Fowler	OF	Led the Eastern League (AA) with 15 triples (57 XBH)

RAILRIDERS NOTES

On Nov. 14, 2012, the Scranton/Wilkes-Barre RailRiders were announced as the team's permanent name. Scranton made history in 2010, becoming the first club in the IL's 126-year history to win five consecutive division championships. Scranton's 2016 team tied the franchise record with 91 wins, but has a better win % by virtue of playing one less game. The RailRiders won the series at Knights Stadium 53-45

NOTABLE ALUMNI

Marlon Anderson, John Axford, Dellin Betances, Shelley Duncan, Kosuke Fukudome, Brett Gardner, Ryan Howard, Phil Hughes, Austin Jackson, Ian Kennedy, Brandon Laird, Mike Lieberthal, Brett Myers, Scott Rolen, Jimmy Rollins, Gary Sanchez, Chase Utley, Randy Wolf, Shane Victorino.

'17 SEASON SERIES

Home:	
JULY 28	7:05 РМ
JULY 29	7:05 РМ
JULY 30	5:05 рм

Road:

JULY 20	7:05 PM
JULY 21	7:05 PM
JULY 22	6:35 PM
JULY 23	1:05 PM

ALL-TIME SERIES


All-time series record: Riders lead 117-100 At BB&T Ballpark: Knights lead 6-4 At PNC Field: Riders lead 59-53 2016 Season Series: Knights win 4-3 Home 2-1 Road 2-2

RAILRIDERS INFO

Division: North Governors' cups: 2 Last Title: 2016 Last Playoff app: 2016 MVPs*: 5 (B. Gamel,'16) ROYs: 4 (B. Gamel, '15)) *MVP's include both most valuable players and Pitchers







4th Season w/ SYR 4th Season w/ WAS; 28th Overall

Last Year: 61-82 (AAA) Triple-A Record: 208-222 (.484) Minors Record: 1,470-1,471 (.500)

The 2014 International League Manager of the Year, Billy Gardner, Jr., returns for his fourth season in Syracuse. Gardner joined the Washington organization in 2014 and promptly led the Chiefs to their first postseason appearance since 1998.

SYRACUSE CHIEFS

TRIPLE-A AFFILIATE OF THE WASHINGTON NATIONALS (9TH SEASON)

NBT BANK STADIUM

ONE TEX SIMONE DRIVE SYRACUSE, NY 13208 PHONE: (315) 474-7833 Fax: (315) 474-2658 WWW.SYRACUSECHIEFS.COM

GM: JASON SMOROL Media: Kevin Brown RADIO: KEVIN BROWN & ERIC GALLANTY





Field Staff **NBT Bank Stadium** Manager: Billy Gardner, Jr. Opened: 4/10/97

Pitching: Bob Milacki Capacity: 11,071 Left - 330' Hitting: Brian Daubach Dimensions:

Trainer: Jeff Allred Right - 330' Strength: Mike Warren Center - 400'

The last Astro Turf playing surface in the IL was replaced in 2008 when

their stadium went to natural grass.

2017 NATIONALS TOP PROSPECTS (PER BASEBALL AMERICA)

Player	Pos.	2016 Notable
1. Victor Robles	OF	Hit by a pitch 34 times
2. Erick Fedde	RHP	22 GS in first full year after Tommy John surgery
3. Juan Soto	OF	Gulf Coast League MVP; led the league in batting
4. Wilmer Difo	SS/2B	Posted a .364 OBP in 31 Major League games
5. Andrew Stevenson	OF	Led the Arizona Fall League w/ 30 hits
6. Koda Glover	RHP	Started in HiA, made MLB debut in July
7. Luis Garcia	SS	16, signed out of the Dominican Republic
8. Carter Kieboom	SS	28th overall pick in 2016 MLB Amateur Draft
9. Pedro Severino	С	.441 OBP in 16 MLB games
10. Austin Voth	RHP	Finished the year on a 16-inning scoreless streak

CHIEFS NOTES

The Chiefs' franchise dates back to 1934, when the IL's Jersey City Skeeters moved to Syracuse and were renamed the Chiefs. The franchise played in the IL through 1955 (winning five championships). The Chiefs have played in Syracuse without interruption since their rebirth in 1961. The Knights won the series against Syracuse 49-47 at Knights Stadium

NOTABLE ALUMNI

Danny Ainge, Chris Carpenter, Bobby Cox, Carlos Delgado, Tony Fernandez, Shawn Green, Roy Halladay, Adam Lind, Fred McGriff, Hank Sauer, Trea Turner, Chris Weinke, David Wells, Vernon Wells, Jayson Werth, Vic Willis.

'17 SEASON SERIES

Home: **May 23** 7:05 PM **May 24** 7:05 PM **May 25** 7:05 PM

Road:

May 30 6:35 PM **May 31** 6:35 рм JUNE 1 6:35 PM

ALL-TIME SERIES

All-time series record: Chiefs lead 111-100 At BB&T Ballpark Knights lead 7-3 At NBT Bank: Chiefs lead 61-44 2016 Season Series: Knights won 4-2 Home 3-0 Road 1-2

CHIEFS INFO

Division: North Governors' cups: 9 Last title: 2014 Last playoff app: 2014 MVPs*: 12 (S. Souza Jr. '14) ROYs: 7 (S. Souza Jr, '14) *MVP's include both most valuable players and Pitchers







2nd Season w/ TOL (2007) 11th Season w/ DET; 21st Overall Last Year: N/A Triple-A Record: 135-153 (.469) Minors Record: 651-643 (.503)

Mike Rojas returns to manage the Toledo Mud Hens in 2017, taking over for Lloyd McLendon, who was named the Tigers hitting coach. Rojas guided Toledo to an 82-61 record in 2007 before becoming the Tigers Minor League Field Coordinator.

TOLEDO MUD HENS

TRIPLE-A AFFILIATE OF THE DETROIT TIGERS (30TH SEASON)

FIFTH THIRD FIELD

406 Washington Street Toledo, OH 43604 Phone: (419) 725-4367 Fax: (419) 725-4368 WWW.MUDHENS.COM

EVP/GM: ERIK IBSEN MEDIA: ROB WIERCINSKI RADIO: JIM WEBER



Field Staff Fifth Third Field		ield
Manager: Mike Rojas	Opened: 4/9/02	
Pitching: Jeff Pico	Capacity: 10,300	
Hitting: Brian Harper		
Bench: Basilio Cabrera	Dimensions:	Left - 320'
Trainer: Chris McDonald		Right - 320'
Strength: Fred Murphy		Center - 400'
The Roost section of Fifth Third Field was named by ESPN.com as the		
best seats to watch a game in MiLB.		

2017 TIGERS TOP PROSPECTS (PER BASEBALL AMERICA

Player	Pos.	2016 Notable
1. Matt Manning	RHP	9th overall pick in the 2016 MLB Amateur Draft
2. Christin Stewart	OF	30 Home Runs ranked fifth in MiLB
3. Beau Burrows	RHP	6-4, 3.15 ERA in 20 LoA starts
4. Tyler Alexander	LHP	Allowed just 20 walks in 136 innings pitched
5. Kyle Funkhouser	RHP	Limited to 37 IP (rest), 2.65 ERA & 1.9 BB/9
6. Jacoby Jones	OF/3B	Hit .243 in 79 games with Toledo
7. Mike Gerber	OF	Posted a .349 OBP in 41 games with Erie (AA)
8. Adam Ravenelle	RHP	Appeared in 50 games, recorded four saves
9. Steven Moya	OF	.284 AVG, 20 HR, 66 RBI in 97 G w/ Triple-A Toledo
10. Derek Hill	OF	.312 OBP, 35 Stolen Bases in 93 LoA games

MUD HENS NOTES

Although the Tigers have been the predominant MLB parent of the IL Mud Hens (1967–73 and since 1987), the team has also been affiliated with the Philadelphia Phillies (1974–75), Cleveland Indians (1976–77), Minnesota Twins (1978–86) and the Yankees (1965–66). The Knights won the series against Toledo at Knights Stadium 77-52

NOTABLE ALUMNI

Phil Coke, Juan Encarnacion, Dave Engle, Curtis Granderson, Omar Infante, Brandon Inge, Jose Lima, Ryan Ludwick, Carlos Pena, Ryan Raburn, Fernando Rodney, Bill Terry, Hack Wilson.

'17 SEASON SERIES

7:05 РМ
7:05 РМ
7:05 РМ

Road:

Hama:

April 25	6:35 рм
April 26	6:35 рм
APRIL 27	6:35 рм

ALL-TIME SERIES

All-time series record:
Knights lead 160-128
At BB&T Ballpark
Knights lead 6-4
At Fifth Third Field:
Knights lead 77-72
2016 Season Series:
Knights tied 3-3
Home 1-2
Road 2-1


MUD HENS INFO

Division: West Governors' Cup: 3 Last title: 2006 Last playoff app: 2007 MVPs*: 6 (M. Hessman,'07) ROYs: 0

*MVP's include both most valuable players and Pitchers







YEAR-BY-YEAR RECORDS



YEAR	MANAGER	RECORD	DIV. FINISH	LEAGUE
1901	Ed Ashenback	50-55 (.476)	3rd	Virginia-N. Carolina
1902	Ed Ashenback	44-14 (.786)	1st	North Carolina (C)
1905	E.L. Kessler	40-42 (.488)	2nd	Virginia-N. Carolina
1908	Jess Reynolds	40-47 (.460)	5th	Carolina Association (D)
1909	D. Collins/L. Cross	46-63 (.422)	5th	Carolina Association (D)
1910	Lave Cross	56-50 (.528)	2nd	Carolina Association (D)
1911	Lave Cross	52-58 (.473)	3rd	Carolina Association (D)
1912	Jim Osteen	61-46 (.570)	3rd	Carolina Association (D)
1913	Burleigh Emery	47-67 (.412)	5th	North Carolina (D)
1914	Burleigh Emery	72-49 (.593)	2nd	North Carolina (D)
1915	B. Emery/M. Dudley	56-66 (.459)	4th	North Carolina (D)
1916	Martin Dudley	68-44 (.607)	1st	North Carolina (D)
1917	Earle Mack	20-16 (.556)	2nd	North Carolina (D)
1919	Ernest Burke	55-41 (.573)	2nd	South Atlantic (C)
1920	Herb Murphy	58-68 (.460)	4th	South Atlantic (C)
1921	Hooper/Day/Midkiff	52-93 (.359)	6th	South Atlantic (B)
1922	Dick Howblitzell	79-67 (.553)	2nd	South Atlantic (B)
1923	Dick Howblitzell	73-59 (.459)	1st	South Atlantic (B)
1924	Ray Kennedy	73-48 (.604)	2nd	South Atlantic (B)
1925	Ray Kennedy	79-50 (.613)	2nd	South Atlantic (B)
1926	Ray Kennedy	77-72 (.517)	4th	South Atlantic (B)
1927	Ray Kennedy	72-78 (.480)	6th	South Atlantic (B)
1928	H. Groh/A. Hood	60-86 (.411)	7th	South Atlantic (B)
1929	Dick Howblitzell	79-67 (.541)	3rd	South Atlantic (B)
1930	Dick Howblitzell	61-78 (.459)	5th	South Atlantic (B)
1931	Guy Lacey	100-37 (.730)	1st	Piedmont (C)
1932	Guy Lacey	80-53 (.602)	1st	Piedmont (B)
1933	J. Dobbs/G. Lacey	80-61 (.567)	2nd	Piedmont (B)
1934	Tommy Taylor	87-51 (.630)	2nd	Piedmont (B)
1935	Frank O'Rourke	62-75 (.453)	6th	Piedmont (B)
1937	Head/Rodgers/McColl	66-75 (.480)	7th	Piedmont (B)
1938	Calvin Griffith	84-52 (.613)	2nd	Piedmont (B)
1939	Calvin Griffith	68-74 (.479)	7th	Piedmont (B)
1940	Calvin Griffith	68-65 (.511)	5th	Piedmont (B)
1941	Calvin Griffith	65-60 (.481)	6th	Piedmont (B)
1942	Harry Smythe	70-62 (.530)	4th	Piedmont (B)
1946	Spencer Abbott	93-46 (.669)	1st	Tri-State (B)
1947	S. Abbott/C. Ermer	72-68 (.514)	1st	Tri-State (B)
1948	Joe Bowman	72-74 (.493)	5th	Tri-State (B)
1949	Clyde McDowell	62-80 (.437)	7th	Tri-State (B)
1950	McDowell/Bird	72-73 (.497)	5th	Tri-State (B)
1951	Cal Ermer	100-40 (.714)	1st	Tri-State (B)
1952	Ivan Kuester	87-51 (.630)	2nd	Tri-State (B)
1953	Pete Appleton	74-71 (.510)	3rd	Tri-State (B)
1954	Appleton/Clary	62-77 (.446)	6th	South Atlantic (A)
1955	Jim Bloodworth	54-86 (.386)	8th	South Atlantic (A)
1956	Rollie Hemsley	79-61 (.564)	2nd	South Atlantic (A)
1957	Gene Verble	89-67 (.562)	2nd	South Atlantic (A)
1958	Gene Verble	69-71 (.497)	4th	South Atlantic (A)
1959	Gene Verble	75-65 (.536)	2nd	South Atlantic (A)
1960	Gene Verble	79-61 (.564)	2nd	South Atlantic (A)
1961	Ellis Clary	61-79 (.436)	7th	South Atlantic (A)
1962	Spencer Robbins	54-86 (.386)	8th	South Atlantic (A)
1963	Alfred Evans	58-82 (.414)	7th	South Atlantic (AA)
1964	Alfred Evans	73-67 (.521)	4th	Southern (AA)
1965	Alfred Evans	72-68 (.518)	5th	Southern (AA)
1966	Harry Warner	64-74 (.464)	6th	Southern (AA)
1967	Harry Warner	75-65 (.536)	4th	Southern (AA)
1968	Harry Warner	72-68 (.514)	3rd	Southern (AA)
1969	Ralph Rowe	81-59 (.579)	1st	Southern (AA)

YEAR-BY-YEAR RECORDS



YEAR	MANAGER	RECORD	DIV. FINISH	LEAGUE
1970	Warner/Appleton	66-73 (.475)	6th	Southern (AA)
1971	Harry Warner	92-50 (.648)	1st	Southern (AA)
1972	John Goryl	70-70 (.500)	3rd	Southern (AA)
1976	Jim Schaffer	74-66 (.529)	2nd	Southern (AA)
1977	Jim Schaffer	69-71 (.493)	4th	Southern (AA)
1978	Lance Nichols	66-78 (.458)	5th	Southern (AA)
1979	Jimmy Williams	73-69 (.514)	2nd	Southern (AA)
1980	Jimmy Williams	72-72 (.500)	2nd	Southern (AA)
1981	Mark Wiley	74-69 (.517)	2nd	Southern (AA)
1982	Mark Wiley	66-77 (.462)	5th	Southern (AA)
1983	Grady Little	69-77 (.473)	3rd	Southern (AA)
1984	G. Little/J. Hart	75-72 (.510)	4th	Southern (AA)
1985	John Hart	78-65 (.545)	2nd	Southern (AA)
1986	Greg Biagini	71-73 (.493)	4th	Southern (AA)
1987	Greg Biagini	85-60 (.586)	2nd	Southern (AA)
1988	Greg Biagini	69-75 (.479)	4th	Southern (AA)
1989	Jim Essian	70-73 (.490)	4th	Southern (AA)
1990	T. Helms/J. Loviglio	65-79 (.451)	4th	Southern (AA)
1991	Jay Loviglio	74-70 (.514)	4th	Southern (AA)
1992	Marv Foley	70-73 (.490)	2nd	Southern (AA)
1993	Charlie Manuel	86-55 (.610)	1st	International (AAA)
1994	Brian Graham	77-65 (.542)	2nd	International (AAA)
1995	Sal Rende	59-81 (.421)	5th	International (AAA)
1996	Sal Rende	62-79 (.440)	4th	International (AAA)
1997	Carlos Tosca	76-65 (.539)	2nd	International (AAA)
1998	Fredi Gonzalez	70-73 (.490)	3rd	International (AAA)
1999	Tom Spencer	82-62 (.569)	2nd	International (AAA)
2000	Nick Leyva	78-65 (.545)	2nd	International (AAA)
2001	Nick Leyva	67-77 (.465)	4th	International (AAA)
2002	Nick Capra	55-88 (.385)	4th	International (AAA)
2003	Nick Capra	74-70 (.514)	2nd	International (AAA)
2004	Nick Capra	68-74 (.479)	4th	International (AAA)
2005	Nick Leyva / Manny Trillo	57-87 (.396)	3rd	International (AAA)
2006	Razor Shines	79-62 (.560)	1st	International (AAA)
2007	Marc Bombard	63-80 (.441)	4th	International (AAA)
2008	Marc Bombard	63-78 (.447)	4th	International (AAA)
2009	Chris Chambliss	67-76 (.469)	4th	International (AAA)
2010	Chris Chambliss	67-77 (.465)	4th	International (AAA)
2011	Joe McEwing	69-74 (.483)	3rd	International (AAA)
2012	Joel Skinner	83-61 (.576)	1st	International (AAA)
2013	Joel Skinner	65-78 (.455)	3rd	International (AAA)
2014	Joel Skinner	63-81 (.438)	4th	International (AAA)
2015	Joel Skinner	74-70 (.514)	3rd	International (AAA)
2016	Julio Vinas	65-79 (.451)	2nd	International (AAA)

^{*}Records include Charlotte Hornets (1901-1972), Charlotte O's (1976-1987) and Charlotte Knights (1988-present).

Royal Round-Up

WITH 285 CAREER VICTORIES AS MANAGER OF THE CHARLOTTE KNIGHTS FROM 2012 TO 2015, JOEL SKINNER CURRENTLY HAS THE MOST WINS OF ANY MANAGER IN FRANCHISE HISTORY. SKINNER LED THE 2012 KNIGHTS TO THE GOVERNORS' CUP FINALS AFTER AN 83-WIN REGULAR SEASON PERFORMANCE — THE SECOND MOST BY A KNIGHTS TEAM IN A SEASON (1993 TEAM WON 86 GAMES). HE MANAGED THE KNIGHTS DURING THEIR FINAL SEASON AT KNIGHTS STADIUM IN FORT MILL, SC AND THEIR FIRST SEASON AT BB&T BALLPARK IN UPTOWN CHARLOTTE (2014).



^{**} While Charlotte Hornets baseball dates back to 1892, records were unavailable for some of the earlier seasons.



A (31)

Abbott, Jeff 1999 Abbott, Kurt 1995-96 Aceves. Jon 2002-05 Ackerman, Dick 1953 Aderholt, Morris 1939, 1942 Alfaro, Jesus 1982-84 Alguacil, Jose 2000 Allen, Bernie 1961 Allen, Brandon 2009 Allison, Bob 1956 Allred, Beau 1993 Alomar Jr, Sandy 1993, 2002-03

Alvarez, Eddy 2016 Alvarez, Jose 1977 Alvarez, Ossie 1955 Alvarez, Tony 2005 Amaro, Ruben 1994 Anderson, Arnold 1931

Anderson, Brian 2005, 2007, 2009, 2013

Anderson, Garland 1953 Anderson, Lars 2013 Anderson, Rufus 1969 Anderson, Tim 2016 Antoine, Wendell 1961-62 Argee, Daniel 1978 Arias, Alex 1990-91 Armstrong, Cole 2008-09 Ashby, Chris 2001 Auten, James 1984 Avila, Alex 2016 Azpiazu, Justo 1951-52

B (102)

Bafia, Bob 1989-90 Baines, Harold 2001 Baisley, Jeff 2012 Baldwin, Jeff 1991 Barbary, Don 1942 Barbee, Allen 1955 Barclay, Don 1949 Bard, Paul 1984 Barkley, Jim 1947

Barmes, Bruce 1951-52, 1966 Barnes, Emile ("Red") 1933-35

Barrett, C. 1931 Barrios, Jose 1983 Barry, Jeff 2001

Barsotti, Vandalo 1938-39

Barth, Al 1963 Battersby, Eric 2002 Baughman, Justin 2002 Beal, Bob 1947-49 Beamesderfer, Kurt 1986-87

Beamon, Trey 1999

Becker, Brian 2005

Beckham, Gordon 2009, 2013

Beckner, Bob 1969 Belcastro, Joe 1949 Bell, David 1994 Bell, Fern 1931-32 Bell, Josh 2013 Bell, Lamar 1933, 1939 Bell, Lenny 1990 Bell, Mike 2004 Beltre, Engel 2015 Beltre, Esteban 1999

Benitez, Yamil 2000 Bennetch, Dale 1962 Bensmiller, Merv 1937 Benson, Steve 1978 Berg, Dave 1997 Bernhardt, Virgil 1963 Betemit, Wilson 2009 Bethea. Bill 1964-65 Biasucci, Joe 1991 Bikowski, Scott 2004-05 Bird, John 1951 Bistroff, Joe 1934 Black. Dan 2014-15 Blair, Paul 1991 Blakely, Darren, 2006

Bloodworth, Jimmy 1938, 1955 Boettcher, Tom 1972

Bogener, Terry 1985-86 Bokina, Joe 1935 Bolick, Milt 1950, 1952 Bolton, Cliff 1942 Bonds, Ken 1952 Bonifacio. Emilio 2015 Bonner, Robert 1978-79

Blasi, Nicholas 2008

Booty, Josh 1998 Borchard, Joe 2002-05 Borgmann, Glenn 1971 Bostock, Lyman 1972

Boston, Daryl 1995

Bourgeois, Jason 2007-08, 2016

Bourjos, Christopher 1982 Bowles, Charles 1940 Bowlin, Weldon 1969 Bowman, Donald 1981-82 Boyd, Clifton 1941 Bozich, Emil 1942 Bradshaw, George 1952-53 Brandenburg, Gary 1976

Brandes, Vern 1931 Brannan, Charles 1947-48

Brantly, Rob 2015 Bravo, Danny 2001 Braziel, Dennis 1949-50 Brett, Russell 1979-80 Brewer, Rod 1995 Briley, Greg 1994 Brito, Tilson 1999 Brooks, Jerry 1996 Broussard, Ben 2009 Brown, Herman 1956

Brown, Levi 1967 Brown, Roosevelt 2005 Brown, Stan 1937 Bruett, J.T. 1994 Brumbaugh, Cliff 2003

Brumfield, Jacob 1998, 2000 Brunson, Eddie 1982-83 Bryan, James 1976-77

Bryant, Scott 1992 Brye, Steve 1970 Buffamoyer, John 1979-80

Buford, Damon 2002 Bullinger, Jim 1989-91, 1995 Burke, Jamie 2003-05

Burkhart, Morgan 2004 Burns, Lon 1947-48

Butterfield, Chris 1994 Byers, Jack 1951

C (86)

Caffie, Joe 1961 Caldwell. David 1977-78 Calero, Jose 1965 Caliendo, Anthony 1948 Campana, Tony 2016 Campos, Frank 1950-51 Canale, George 1993 Canan, Dick 1990-91 Cannizaro, Andy 2009 Canseco, Jose 2002 Capra, Nick 1995 Caradonna, Brett 2002 Cariel. Rafael 1972 Carlin, Jim 1939 Carlson, Mark 1972 Carlyle, Roy 1934 Carr, Chuck 1995 Carrier, Bill 1931 Carter, Ezell 1969, 1971 Carter, Jeff 1995 Carter, Otis 1932 Carter. Steve 1995 Caruso. Mike 2000 Carver, Jim 1962 Casanova, Raul 2005 Casarotti, Rich 1992

Castillo, Gilberto 1947 Castillo, Javier 2007-10 Castillo, Luis 1997-98 Castro, Edgar 1985 Castro, Joe 1956 Castro, Jose 2012 Castro, Julian 1957 Castro, Ramon 2010 Ceci, Sam 1972 Cesar. Dionvs 2004 Chambers, Frank 1941, 1946

Castaldo, Vince 1995

Castellano, Pedro 1991-92

Chance, Tony 1994 Charouhas, Desmond 1950 Chavez, Ozzie 2011 Chism, Thomas 1977

Christensen, McKay 1999-2001

Christoff, Mike 1935 Christopher, Scott 1979-80 Christopherson, Eric 1999 Cichosz, Chester 1937 Cijntje, Sherwin 1987-88 Cimo, Matthew 1986-87 Clapinski, Chris 1996-98 Clark, Ron 1963-65 Clary, Douglas 1978 Clary, Ellis 1938-39 Click, Larry 1961 Cline, Bill 1961 Coates, John 1946

Coats. Buck 2010 Coats, Jason 2015-16 Cochlin, Dave 1933

Cockrell, Alan 1993

Colasinski, Frank 1951, 1953, 1955

Colbert, Craig 1994





Cole, Alex 1997 Coles, Chuck 1961-62 Colina, Javier 2008, 2010 Collaro. Thomas 2007-08 Colvin, Tyler 2015 Cook, David 2008-09 Conton, Alfredo 1959 Coquillette, Trace 2005 Corey, Mark 1977, 82 Coronado, Mike 1972 Cortez, Fernando 2008, 2010 Crawford, Jim Jr. 1955 Crawford, Wayne 1954 Crede, Joe 2001-02, 2008 Crespo, Alejandro 1955 Crockett, Rusty 1990-92 Crompton, Herb 1937 Cron. Chris 1994 Crouch. Willie 1961 Cruz, Luis 1989 Cuesta, John 1958 Culbreth, Emory 1931-32 Curley, Chris 2015 Cusack, David 1988

D (55) Daigle, Leo 2005 Dalesandro, Mark 2001-02 Damiano. Don 1959 Danks, Jordan 2010-14 Dantoni, Dan 1958-59 Dascenzo, Doug 1995 Daskalakis, Matt 1960-62 Daubach, Brian 1997-98 Dauphin, Phil 1992 Davalillo, Pompeyo ("Yoyo") 1953 Davidson, Mark 1993 Davidson, Matt 2014-16 Davis, Arnold 1954-55 Davis. Ben 2005 Davis, Butch 1988 Davis, Ed 1937 Davis, Gene 1958-60 Davison, Ron 1972 DaVanon, Jeff 2008 Dawkins, Gookie 2008-09 De Aza, Alejandro 2010-12 Deaton, Charles 1941 Dees, Gregory 1982 Dehner, Bob 1946 Delgado, Alex 1997 Dellaero, Jason 2001-02 Delmonico, Nicky 2016 Dempsey, Patrick 1983 Dempsey, Rick 1970-71 Denman, John 1980-83 Derryberry, Timothy 1979-82 Diaz, Mario 1950 Dietz. Emmett 1958 Dietzel, Leroy 1954-56 Difani, Clarence "(Jay") 1949-50 DiFresco, John 1954 Dimmel, Michael 1977 DiPace. Dan 1968

Dobbek, Dan 1956

Dodd, Tom 1985-87

Doerr, Jeffrey 1982, 86 Dotterer, Tom 1962 Dowdy, Jeremy 2013, 2015 Doyle, Blake 1976 Drake, Ron 1972 Dransfeldt, Kelly 2004 Drapp, Dave 1956 Driskill, Alec 1950 Dubiel, Christian 1946 Duffy, Darrin 1990, 1992 Dulin, Tim 1988 Dumouchelle, Patrick 1981, 1983-84 Dunwoody, Todd 1997-98 Durango, Luis 2013 Durham, Bob 1933-34

E (23)

Earley, Michael 2013 Early, Jake 1937-38, 1954 Eaton, Adam 2014 Eaton, Tom 1979-80 Ebright, Chris 1992 Echevarria, Orlando 1952 Eddie, Steve 1999 Edwards, Marshall 1977 Eldred, Brad 2008 Elkins, Jack 1954 Elliott, Al W. ("Buck") 1938 Engel, Adam 2016 Ermer, Cal 1947-48, 1951 Ernaga, Frank 1959 Erstad, Darin 2007 Escobar, Eduardo 2011 Espino, Damaso 2012-13 Espinoza, Carlos 1955 Estalella, Roberto 1937-38, 1951 Estrada, Osmani 1998 Evans, Al 1938-39 Evans, Lee 2002 Ezell. Glen 1970

F (41) Fabrizio, Kurt 1980-81 Fagley, Dan 1996 Falcone, David 1983-84, 1986-87 Falk. Tom 1954 Falls, Jack 1957-58 Famiglietti, Tom 1951 Farmar, Damon 1987-88 Ferguson, Charles 1949 Fernandez, Alberto 1972 Fernandez, Eduardo 1972 Ferrell, Beverly 1937-39 Fields, Josh 2006-09 Fields, Daniel 2016 Figueroa, Reyes 1960-61 Filo, Ed 1948 Finegan, Phil 1955 Finlator, Buck 1931 Finley, Steve 1988 Finn, Jim 1955 Firova, Danny 1989 Fischer, Lee 2009 Fitzgerald, Daniel 1977-78 Flender, Ron 1963-64 Flesh, Henry 1977-78

Fleshman, Levi 1952 Flint, Elbie 1946 Flores, Miguel 1994 Flowers, Tyler 2009-11 Floyd, Cliff 1997 Ford, Curt 1995 Fordyce, Brook 2000 Foster, Cliff 1970 Foster, Jim 1956 Foster, Jim 2000 Franco, Matt 1992 Freed. Ed 1950 Friedman, Stuart 1972 Frye, Johnny 1940, 1942 Fukudome, Kosuke 2012 Fulgencio, Jose 2009 Fuller, Justin 2009

G (65) Gallagher, Bob 1972 Gallagher, Jim 2011-13 Gallena, Carlos 1942 Garcia, Andrew 2011-12 Garcia, Amaury 2001 Garcia, Avisail 2013-14, 2016 Garcia, Butch 1989-90 Garcia, Drew 2013, 2015 Garcia, Leury 2013, 2015-16 Garone. Mike 1952 Gartrell, Stefan 2009-11 Gary, Bob 1941 Gedeon, Elmer 1940 Gergen, Robert 1986 Gerhart, Ken 1984-85, 1988 Gerst, Kent 2009 Getz, Chris 2008-09 Giambi, Jeremy 2005 Gibralter, Steve 2000 Giles, Brian 1994 Gillaspie. Conor 2014 Gillis, Grant 1933-35 Gimenez, Hector 2012-14 Ginter, Keith 2009 Gipp, Myron 1949-50 Gload, Ross 2003, 2005 Glossop, Al 1935 Glover, Jim 1967 Golson, Greg 2012 Gomez, Leo 1988 Gongola, Pete 1963 Gonzalez, Alberto 1961 Gonzalez, Alex 1998 Gonzalez, Alfredo 2016 Gonzalez, Andy 2006-07 Gonzalez, Enrique 1954 Gonzalez, Jose 1999 Gonzalez, Manny 1999-2000 Gonzalez, Miguel 2009, 2013-14 Gonzalez, Rene 1994 Gonzalez, Wiki 2007 Gove, George 1969 Grace, Mike 1991-92 Gramger, Lee 1984-86 Gravum. Richie 1990, 1992

Greene, Justin 2011-12

Greene, Steven 1979





Greene, Tyler 2013 Gregg, Tommy 1995-96 Grice, John 1954-57 Griffin. Tv 1989-91 Griffith, Calvin 1939-41 Grimes, Mike 1940-41 Griswold, Allen 1937 Groves, Ralph 1952 Gubanich, Creighton 2001 Guenther, Al 1961 Guerra, Fermin ("Mike") 1938, 1941 Guerrero, Wilton 2005 Guillen, Oney 2008 Guinn, Jim 1939-40 Gustaferris, Gus 1934 Guth, Charles ("Bucky") 1971 Gutierrez, Ricky 2005 Guyton, Dick 1949-52

H (73) Hagan, Dan 1964 Hahn, Bill 1970 Hahn, Dick 1940-41 Hall, Jimmie 1958 Hall, Noah 2008 Hall, Toby 2007 Halter, Shane 1996 Hamilton, Reggie 1962-63 Hampton, Gray 1953 Hankins, Ryan 2003-04 Hannon, Phil 1990 Hardaway, Curtis 1960-61 Hardtke, Jason 2001 Harris, Dick 1957-59 Harris, John 1954 Harris, Willie 2002-03, 2005 Hartsfield, Bob 1962 Hartung, Andy 1992 Hastings, Lionel 1998 Haus, Fran 1955 Hauser, Edward ("Mike") 1937 Hayes, Brett 2016 Hayes, Danny 2016 Hayworth, Lew 1946 Hazewood, Drungo 1979-82 Head, Lee 1937 Heathcott, Slade 2016 Heinbaugh, Clarence 1949 Heintz, Chris 2001 Heisler, Adam 2013 Hemsley, Rollie 1956 Henry, Ron 1963-64 Hernandez, Gorkys 2014 Hernandez, Kiki 1995 Hernandez, Leo 1982 Herrera, Roberto 1966 Herrick, Neal 1982 Hess. Bill 1964-66 Hicks, John 1934 Hill, Elmer ("Moe") 1971 Hill, Herman 1968 Hill, Orsino 1989 Hill, Sam 1957 Hintze. Adolf 1956 Hixson, Gene 1949

Hoberg, Carlton 1941

Hoblitzell, Dick 1930

Hodgin, Ralph 1937

Hoffman, Dave 1967 Hoffman, Ray 1940-41 Hogarty, Bill 1955, 1958 Holbrook, Ernest 1935 Holland, -- 1930 Hollins, David 1999 Holt, Goldie 1932-33 Holtz, Jerry 1986-88 Hood, Abe 1930 Hoppe, Jim 1971-72 Hopper, Norris 2009 Horn, Sam 1993 Horne, Bill 1949 Hoskins, Stuart 1941 Howerton, Carlson 1954 Hudgens, Jim 1931 Hudson. Orlando 2012 Hudson, Robert 2010 Hummel, Tim 2002-03, 2006 Hunnicutt, Wyman 1942 Huppert, David 1979-80, 82 Huffman, Royce 2008 Hurst, Fred 1941 Hyde, Brandon 2000 Hyers, Tim 1998

<u>l (7)</u>

Ilitch, Mike 1955 Inglin, Jeff 1999-2002 Ingram, Darron 2002 Ingram, Harry 1930 Ishikawa, Travis 2013, 2016 Ivie, Lonnie 1981 Izquierdo, Enrique 1964-66

J (24)

Jackson, Conor 2012 Jackson, Erskine 1977 Jackson, Len 1961 Jackson, Ryan 1998 Jacobs, Chris 2015 Jacobs, Lamar 1960, 1963 Jacobson, Jeff 1985 Jacobson, Kevin 1982 James, Norm 1934 Jarquin, Gersan 1977-78 Jarrell, Joseph 1987-88 Jenkins, Jim 1966, 1968 Jensen, John 1992 Jimenez, D'Angelo 2002 Jirschele, Justin 2014-15 Johnson, Dan 2012 Johnson, Erik 1996 Johnson, Micah 2014-15 Johnson, Michael 2014 Jones, Barry 1954 Jones, Jack 1951 Jones, Ricky 1981, 1985, 1987 Jones, Tim 1994 Junco, Manuel 1953

K (39)

Katzen, Julius 1937, 1939-40 Kearns, Bill 1954 Kelchner, Lawrence 1948 Keller, Hal 1948 Kelly, Jim 1948

Kelly, Kenny 2007 Kelly, Pat 1966 Kelly, Tom 1971 Kenaga, Jeffrey 1984-85 Kennedy, Kevin 1976-77 Kerestes, Mel 1952, 1955 Kershner, Ted 1934 Khoury, Scott 1987 Kiel. Herman 1950 Kieschnick, Brooks 2002 Killebrew, Harmon 1956 King, Nathaniel 1967 Kirby, Wayne 1993 Kmak, Joe 1997 Knapp, Mike 1991 Knoedler, Justin 2009 Knorr, Randy 1998 Koehl, Bob 1962 Konerko, Paul 2008 Koppa, Cy 1948 Korcheck, Steve 1954-55 Kordas, Tom 1956 Kottaras, George 2015 Krenchicki, Wayne 1977 Kroeger, Josh 2009-10 Krol, Jack 1963 Kropf, John 1957 Kubuski, Ed 1942, 1947 Kuhn. Tvler 2011-12 Kuilan, Hector 1997 Kunkel, Jeff 1993 Kushner, Gerry 1967 Kusick, Craig 1972 Kvasnak, Alex 1942, 1946

<u>L (48)</u>

Lacy, Guy Sr. 1931-33 Lacy, John 1931 Lajoie, Bill 1963-64 Landrum, Ced 1989 Lane, Wilmer 1946 LaNeave, Wayne 1959 Lankster, David 1978 LaPointe, George 1939-40 Latmore. Robert 1987 Lavalliere, Guy 1959, 1961 LaVegue, Francis 1935 Lavelle, John 1947 Lawrie, Joe 1937 Lee, Carlos 1999 Lehwald, Henry 1962 Lemon, Jim 1954 Lemon, Marcus 2016 Leon, Donny 2005 Leonards, Ryan Lerner, Maurice 1961 Levan, Jesse 1954-55 Levis. Jesse 1993-94 Lewis, John 1989 Lewis, Mark 1993-94 Liddi, Alex 2014 Liefer, Jeff 1999-2001, 2008 Lillibridge, Brent 2009-10 Lipscomb, Gerard 1933-34 Liranzo, Rafael 1976 Livingston, Thompson 1937 Lockwood, Richard 1984-86 Logan, Daniel 1979-80





Loman, Seth 2012-13
Long, -- 1932
Long, Ryan 2000
Lopez, Jose 2012
Lopez, Luis 1993
Lopez, Pedro 2005-07
Lucca, Lou 1996-98
Luckey, George ("Dick") 1933-34
Lucy, Donny 2007-11
Luebbe, Roy 1930
Luttrell, Lyle 1954
Lybrand, Craig 1946, 1948
Lydy, Scott 1999-2000
Lyle, Jim 1934
Lynn, Jerry 1938
Lyons, Ed 1941-42

M (117)

Mabry, Tom 1934 Machado, Robert 1999 Madjeski, Ed 1947 Magdaleno, Ricky 1999 Magi, Vince 1957-58 Magrann, Tom 1987-88 Makarewicz, Scott 1998 Malangone, John 1957 Mallory, Jim 1941 Maness, Bob 1957 Mann, Kelly 1989 Manuel, Chuck 1968 Manzella, Tommy 2012 Mariano, Robert 1983-85 Marinette, Frank 1937 Marino, Tom 1951-52, 1954 Marlotte, Bill 1930 Marpie, Daniel 1976 Marr, John 1956 Marrero, Chris 2015 Marsella, Charles 1939 Martell, Jim 1937 Martin, Archie 1938-39 Martin, Edwin 1939 Martinez, Carlos 1993 Martinez, Felix 2005 Martinez, Gabby 1999 Martinez, Orlando ("Marty") 1963 Martinez, Osvaldo 2012 Maruska, John 1935 Marzano, John 1993 Massarelli, John 1995 Mateja, Phil 1953, 1956-58 Matos, Pascual 2006 Mauney, Sam 1958-59 Maxcy, Russ 1933 May, Derrick 1989 May, Jacob 2016 Mayberry Jr., John 2015 McCabe. Joe 1964 McCall, Brian 1965 McCarter, Jim 1933 McCormick, John 1939 McCreight, Jim 1947-48 McDade, Mike 2013 McDonald, Jim 1970 McDonald, Leroy 1971

McDonald, Ron 1971-72

McEneny, Milt 1952-53

McGaughey, Clarence 1932-33 McKee, Rogers 1949, 1956 McKee. Scott 2002 McKeown, John 1953 McMillon, Billy 1996-97 McNair, Woody 1941 McNeal, Aaron 2004 McNulty, John 1952 McPherson, Dallas 2011-12 McQuillan, Charles 1942 McRaney, Ed 1942 Meachini. Pete 1951-52. 1954-55 Means. Dick 1961-62 Meeks, Sam 1947-48 Mellendick, Joe 1941-42 Mendoza, Minnie 1960-61, 63-68, 71-72 Mendick, Danny 2016 Mercado, Orlando 1993 Merklen, Glen 1962 Merullo, Matt 1994 Meyers, Otto 1937-38 Miles, Aaron 2003 Miley, Sam 1964 Millar, Kevin 1998 Milledge, Lastings 2011 Miller, Carl 1946, 1948 Miller, Corky 2009 Miller, Lemmie 1986 Millette. Joe 1995 Milliard, Ralph 1996-97 Mims, Larry 1988 Mincy, Russ 1947 Minster, Mike 1970 Mitchell, Jared 2012-15 Mitterwald, George 1967 Molina, Gustavo 2006-07 Money, Fred 1932-33 Monje, Guillermo 1939 Montague, James 1982 Montalvo, Jose 1956-58 Montgomery, Reggie 1988 Monzon, Dan 1970 Moody, Joe 1948-49 Moore, Brandon 1999-2000 Moore, Mike 2004 Mooring, Jim 1966 Mora, Jesus 1959 Morales, Luis 1955 Morales, Steve 2003 Morel, Brent 2010, 2012-13 Morem, Bob 1946 Morgan, Scott 2002-03 Morgan, Vern 1960 Morman, Russ 1995-97 Morneau, Justin 2016 Mort, Roy 1934 Moss, Joe 1946-47 Mota, Carlos 1993 Mottola. Chad 1999 Mouton, Al 1949 Muno, Danny 2016 Murff, Joe 1937 Murphy, Aloysius 1935 Murphy, Nate 2003 Murphy, Scott 1976 Murray, Eddie 1976 Myers, Rod 2000

Myrow, Brian 2009

N (27)

Nachand, Clarence 1939 Naehring, Mark 1981-82 Narvaez, Omar 2016 Nasif, Ralph 1972 Natal, Rob 1995, 1997-98 Neal. Edwin 1980-81 Negron, Miguel 2009 Nelson, Bry 2004 Netcher, John 1947-48 Nettles, Graig 1967 Nettles, Jim 1969 Nichols, Carl 1985-86 Nichols, Howard 1989 Nichols, Tom 1970-71 Nichols, Ty 1987-88 Nicholson, Tommy 2003-04 Niles, Drew 1998 Nix, George 1937, 1940-41 Nix, Jayson 2009 Nixon, Donell 1993 Nordberg, Alan 1969-70 Norman, Daniel 1985-86 Norton, Greg 2000, 2005 Nossek, Joe 1961-62 Nunez, Jorge 2003 Nunez, Vladimir 2007 Nunn. Bill 1970-71

O₍₂₂₎

O'Dell, Jim 1988 O'Connell, Sean 2015-16 O'Connell, Tom 1949-51 O'Dowd Chris 2016 O'Lari, John 1955-56 O'Neal, Waymond 1957 O'Neill, Joe 1942 O'Rear, John 1976 O'Reilly, Jack 1930 O'Rourke, Frank 1935 Okrie, Len 1948 Olander, Jim 1994 Oldis, Bob 1951, 1955 Oliva, Pedro ("Tony") 1962 Olivares, Ed 1965 Olmeda, Jose 1996-97 Olmedo, Ray 2012 Oquendo, Ismael 1984 Oravetz. Ernie 1962-63 Ortiz, Roberto 1939-41 Oster, John 1966 Owens, Jerry 2006-09

P (51)

Packard, Frank 1930-31, 1933
Pactwa, Joe 1971
Padget, Chris 1986
Padgett, Dean 1955
Padgett, Ernie 1930
Pappas, Erik 1989, 95
Pardo, Alberto 1983-84
Parrill, Martin 1976
Parrino, Andy 2016
Pascual, Carlos 1958





Paul, Josh 2000-03 Paula, Carlos 1954 Paulino, Elvin 1991-92 Pavne. Bob 1957 Paz, Rich 2004 Perez, Julio 1982

Perez. Kenny 2007 Perez, Tomas 2007 Perkins, Harold 1988

Perry, Herbert 1994

Perry, Melvin ("Bob") 1958, 1969 Perry, Parker 1933 Peter, Jake 2016 Pflasterer, Kent 1955 Phegley, Josh 2011-14 Phillips, Andy 2009 Phillips, J.R. 2000 Phillips. Paul 2008 Phipps, Denis 2014 Pierce, Bob 1972

Pierzynski, A.J. 2011 (R) Pittman, Claude 1939

Plant. Jim 1972

Podsednik, Scott 2005, 2007, 2009

Pond, Art 1931-32 Porter, Dan 1955, 1957 Posey, John 1988, 1990 Pough, Pork Chop 1994 Powell. Bill 1934 Powell, Dale 1953 Powell, Jack 1952 Powell, Paul Ray 1969 Powers, Jim 1972 Poydock, Dick 1941 Pratt, George 1939 Price, Jared 2008, 2011 Prichard, Bob 1938-39, 1941 Prieto, Rick 2001 Proctor, L.K. 1933

Purpura, Daniel 1984

Puckett, Cody 2013

Q (5) Quentin, Carlos 2009 Quilici. Frank 1962-64 Quinn, Mark 2006 Quimby, Chuck 1939-40 Quintero. Humberto 2002

R (77)

Raccuglia, Tony 1955 Rainey, Sam 1933 Rambo, Dick 1967-68 Ramirez, Dan 1999 Ramirez, Julio 2001 Ramirez, Manny 1993 Ramirez, Omar 1994 Ramos, Ken 1993 Ramsey, Fernando 1991 Ramsey, Jeffrey 1984 Ramsey, Michael 1985 Ratenski, Ted 1941 Rathje, Larry 1969-70 Ratliff, Paul 1963, 1965-66, 1969 Raven, Luis 1999

Reddish, Michael 1984-85

Redfield, Joseph 1986 Redmond, Mike 1997-98 Reed, Jeremy 2004, 2010 Reese. Nate 1998 Reese, Rich 1965

Renick, Rick 1966 Renteria, Edgar 1996

Restovich, Michael 2009, 2011

Retherford, C.J. 2010

Reves, Guillermo 2002, 2004-05

Reynolds, - 1930 Rhabe, Nick 1942 Richar, Danny 2007-08 Richardson, Timothy 1987 Richmond, Josh 2014 Rickman, Richard 1976

Ricks, Adam 2007, 2010-11

Ries. Bob 1957 Rigsby, Randy 1998 Riley, Marquis 1996 Rinehardt, George 1931-32 Rios, Armando 2003

Rios. Juan 1972 Ripken Jr, Cal 1979-80 Ripken, Billy 1985-86 Rivera, Mike 2003-04

Rivera, Pablo 1989-90 Rivera, Ruben 2006 Robbins, Spencer 1962 Roberson, Kevin 1990-91

Roberts, Charles E. ("Red") 1941-42

Roberts, Norm 1987-88 Robertson, Jason 1996 Robertson, Sherry 1939-40 Robinson, Jimmy 1992 Rodman, John 1954 Rodriguez, Liu 2000-01 Rodriguez, Luis 2010 Rodriguez, Maximo 1997

Rodriguez, Victor 1980-83 Roedershimer, Lou 1946 Rogers, Greg 1972

Rogowski, Casev 2006-07

Roig, Tony 1955 Rollins, Rich 1961 Rolls, Damian 2006 Ronan, Marc 1996 Rondon, Cleuluis 2015 Rosa, Wally 2005-2006 Rottino, Vinny 2016 Rouse, Mike 2008

Rowand, Aaron 2001, 2003

Roskos, John 1998 Rossv. Rico 1986-87 Rowe, Ralph 1958, 1961 Rowell, Alex 1969-70 Royster, Willie 1978-81 Ruddell, Preston 1970 Rudolph, Mason 1995 Rumfield, Toby 2001 Ryan, Craig 1976

S (96)

Sadek. Mike 1969 Sadler, Donnie 2004 Saladino, Tyler 2012, 2014-15

Salcedo, Ronnie 1984-87 Sanchez, Alex 2007 Sanchez, Angel 2013 Sanchez, Carlos 2012-16 Sanchez, David 1962 Sanchez, Hector 2016 Sanders, Anthony 2002-03 Sanders, Reginald 1978 Sandoval, Danny 2000 Sands, Jerry 2016 Sanford, Jack 1939-40 Sarbaugh, Mike 1994 Saunders, Chris 2001-02 Saylor, Dave 1972 Schacht, Art 1930 Schaefer, Jeff 1982-85, 1993 Schmeil, Harry 1948 Schmidt, Dave 1970-71 Schunk, Jerry 1995

Scott, Gary 1990 Seaone, Isaac 1949-50, 1954 Seitzer, Brad 2000

Sellers, Justin 2015 Semien, Marcus 2013-14 Sevcik, John 1966, 1968 Sheets, Larry 1980 Sheff, Chris 1996-97 Shelby, John 1980-81 Shelton, Kyle 2011-12 Shirley, Max 1937 Shoals, Leo ("Muscle") 1948

Shoemaker, Brady 2009 Short, Brandon 2012-13 Short, Glen 1935 Shoup, Ray 1970, 1972 Shuck, J.B. 2015-16 Siddall, Joe 1996 Sierra, Luis 2014 Sierra. Moises 2014 Silverio, Louis 2016 Simmons, Brian 1999 Simon, Alexander 2015 Simon, Tom 1972

Simonds, Dan 1991 Simons, Mitch 1999 Skaalen, James 1977-78 Skeete, Rafael 1987-88 Skinner, Joel 1994 Small, Jeff 1989 Smith, Bobby 2004-06 Smith, Dana 1987-88 Smith, Dave 1942 Smith, David 1986-87 Smith. Del 1942 Smith, Glen 1968 Smith, Greg 1989 Smith, Hugh 1953 Smith, James 1977 Smith, Jay 1932 Smith, Kevan 2015-16 Smith, Ryan 2007-08 Smith. Thomas 1980-81 Smithson, Tom 1972

Snyder, Earl 2007

Snyder, Harry 1932

Soderholm, Eric 1969

Snyder, G. 1930





Solters, Tom 1966 Soto, Neftali 2015 Sparra, Alex 1937 Spidale, Michael 2005 Springfield, Bill 1959 St. Peter, Bill 1991 Stafford, Don 1949-50 Stanicek, Pete 1987 Stefero, John 1982-85, 1990 Stein, Herb 1946 Steinfadt, Art 1937 Steppen, Bill 1941 Stewart, Chris 2004-06 Stillwell, Ron 1962 Stinnett, Kelly 1993 Stogoski, Ed 1960 Stone, Alan 1956 Storie, Burl 1954 Storm, Bob 1971-72 Stroecker, Arnold 1953 Suggs, Clyde 1933 Sugimoto, Roger 1968 Sullivan, Glenn 1989-90 Sullivan, Hal 1932 Susko, Pete 1937 Sweeney, Ryan 2006-07

T (57)

Tackett, Jeff 1987-88 Taliaferro, Clark 1933 Tallamante, Ricardo 1930 Tanner, Rudy 1956 Tano, Roberto 1959-61 Tappe, Ted 1961 Tarrolly, Bill 1965 Tavarez, Jesus 1995 Taylor, Ellis 1933 Taylor, Michael 2014 Taylor, Reggie 2004 Taylor, Robert 1977 Taylor, Scott 1991 Taylor, Tom 1934 Teahen, Mark 2010-11 Tekotte, Blake 2013-14 Terrell, Jerry 1971 Terrero, Luis 2007 Tevlin, Creighton 1976 Theobold. Ron 1965-66 Thielker, David 1985 Thomas, Frank 2005 Thomas, Jim 1953 Thomas, Vernon 1979 Thome, Jim 1993, 2007 Thompson, Bill 1962 Thompson, Danny 1969 Thompson, Lyle 1942 Thompson, Sam 1967 Thompson, Trayce 2012, 2015 Thurman, Bob 1961 Tiefenthaler. Dennis 1983 Timko, Andrew 1983 Timmons, Ozzie 1992 Tischinski, Tom 1972 Toca, Jorge 2005 Tolleson, Steve 2013

Tolson, Omar 1955 Tone, Lawrence 1938-39 Torcato, Tony 2006 Torres, Andres 2004 Torres, Eider 2009 Torres, Gil 1937-40, 1942 Torres. Jesus 1962 Torres, Tomas 1996 Torres, Tony 1997 Torve, Kevin 1985 Toth, David 1999-2000 Traber, Jim 1984 Trechock, Frank 1938-39 Trent, Cecil 1935 Tryon, Ned 1947 Tucker, Len 1959 Tuiasosopo, Matt 2014-15 Tutt. John 1982-85 Tyner, Matthew 1982-83 Tyner, Jason 2008

U (3)

Uhlaender, Ted 1963-64 Umphlett, Tom 1964-67 Uribe, Juan 2008

V (24)

Valdes, Rogelio ("Roy") 1946-47 Valdespino, Hilario ("Sandy") 1959 Valdes-Vila, Hernan 1959-61 Valdez, Mario 1999 Valdez, Wilson 2004 Valdivielso, Jose 1954-55 Valentin, Jose 2004 Valenzuela, Mario 2001, 2003-04 Valido, Robert 2008 Vandehey, Leonard 1957 Vanderhook, Randolph 1976-78 Varner, Glen 1954 Vasquez, Modesto 1955 Vasser Luke 1964-69 Velandia, Jorge 2006 Velazguez, Nestor 1961-62, 1967-69 Velsquez, Guillermo 1994 Veras. Quilvio 1996 Verble, Gene 1956-59 Verderber, Herman 1939 Viciedo, Dayan 2010-11, 2013, 2015 Videtich, Tom 1963 Vistuer, Juan 1953, 1955, 1960 Vizquel, Omar 1994

W (47)

Wachutka, Bruce 1972
Wagner, Dan 2014
Walbeck, Matt 1992
Waldrop, Ned 1949
Walker, Chico 1990
Walker, John 1953
Ward, Daryle 2009
Warner, Harry 1956-59
Waters, Steve 1969
Waterson, George 1939
Watts, Marvin 1930
Weatherspoon, Chuck 1963, 1967-68

Webster, Ray 1963 Weeks, Howard 1953 Wehner, John 1997-98 Welch, Doug 1991-92 Welch, Rodolfo 1968 Wentworth, Dick 1946 Westmoreland. - 1931 Weston, Ed 1932 Wheeler, Charles 1972 White, Billy 1991-92 Whitehouse, Harry 1933 Whitfield, Robert 1979-83 Whiting, Don 1976 Whitley, Bud 1972 Whitmore, Darrell 1996 Wibron, Thaddeus 1985 Wietecha, Ray 1953 Wilfong, Rob 1972 Wilkins, Andy 2013-14 Wilkins, Rick 1990 Williams, Dallas 1978-79 Williams, Dana 1990 Williams, Jeffrey 1983-84 Williams, Jerrone 1992 Williams, Leonard 1958 Wilson, Craig 2000 Wilson, Desi 2000 Wilson, Ethan 2015 Wise, Dewayne 2012-13 Wolfe, Tom 1933 Wollet, Bill 1953 Womack, Fred 1946 Wood, Ken 1941, 1956 Wright, Taft 1933 Wummell, Art 1941

Y (6)

Yeglinski, John 1978 Young, Art 1934-35 Young, Ernie 2006-07 Young, Michael 1981 Young, Tom 1930 Youngbauer, Jeffrey 1979

Z (6)

Zardon, Jose 1946, 1952 Zimmerman, Glen 1956-58 Zosky, Eddie 1995 Zunno, Sal 1948 Zupcic, Bob 1995 Zywica, Mike 2002





A (31)

Aardsma, David 2007 Abbot. Paul 1993 Abernathey, Ted 1959 Abreau, Jose 1972 Adamson, Joel 1995-96 Adkins, Jon 2002-03, 2005, 2010 Aguiar, Jose 1954 Albers, Matt 2015 Albury, Vic 1971 Alfonseca, Antonio 1996-97 Alicea, Miguel 1986-87 Allen, Wyatt 2002 Almonte, Ed 2002-03 Aloma, Luis 1947 Anderson, Allan 1993 Anderson, Arnold R. ("Red") 1938 Anderson, Lawrence 1980 Anderson, Matt 2008 Anderson, Mike 1937-38 Andujar, Luis 1999 Aquino, Greg 2010 Arena, Vince 1953 Arias, Juan 1981-83 Arnold, Tony 1982-85 Arrigo, Jerry 1961, 1963 Arroyo, Spencer 2013 Arruda, Tom 1970 Asencio, Jairo 2015 Asselin, Kevin 2009 Aumont, Phillippe 2016 Axelrod, Dylan 2011-12, 2014

B (82)

Babula, Shaun 2007-08 Bagby, Jim Jr. 1935 Bajenaru, Jeff 2004-05 Baldwin, James 2001 Ballard, Jeff 1986 Ballinger, Jimmy 2011-12 Baptist, Travis 2001 Barber, Steve 1972 Barcelo, Lorenzo 2000-02 Barefoot, Clyde 1934 Barkley, Bill 1953-55 Barnes, Brian 1994 Barnes, Dick 1971 Barnette, Tyler 2014, 2016 Barrios. Manuel 1998 Bastian, Jose 1977-79 Batista, Miguel 1995-96 Bayne, Cameron 2011 Beatty, Blaine 1987 Beck, Chris 2014-16 Beck, James ("Joe") 1941 Beifuss, Harry 1953 Beirne, Kevin 1999-2000 Bell, Eric 1986 Bell, Rob 2008 Bennett, - 1932 Bentz, Chad 2006 Berken, Jason 2013 Berling, Al 1951 Bernard, Dwight 1985 Biddle, Rocky 2002 Biercevicz, Greg 1985

Bird, George 1949-50 Bisenius, Joe 2011 Blair, Denny 1978 Blood, Steve 1972 Bloodworth, Ron 1957 Bloom, Art 1937 Boddicker, Mike 1978-79 Boerner, Larry 1930 Boggs, Mitchell 2014 Bokina, Joe 1937 Bonikowski, Joe 1964-65 Borland, Toby 1998 Boskie, Shawn 1989 Boswell, Dave 1964 Boudreau, Jim 1985-86 Bowden, Steve 1986 Bowen, Ryan 1995 Bowman, Joe 1948 Boyd, Randy 1981-82 Boyd, Thomas 1976 Boykin, Roma 1932 Bradey, Don 1966-67 Bradford, Chad 1999-2000 Bradford, Troy 1992 Bradley, Thomas 1983 Bratton, Jim 1937 Braun, Ryan 2010 Brewer, Forrest 1939-40 Brito. Jose 1985 Brito, Mario 1996 Broadway, Lance 2006-09 Brock, Paul 1949 Brown, - 1930 Brown, Al 1953 Brown, Bob 1954, 1956, 1958 Brown, Curt 1988 Brown, Keith 1995 Brown, Mark 1982, 1986 Bruce, - 1935 Bruckbauer, Fred 1960, 1962 Bruney, Brian 2011-12 Budner, Scott 1981 Bukvich, Rvan 2007 Bullard, Jim 2005 Bullinger, Jim 1989-91, 2005 Bullinger, Kirk 2001 Burdi, Zack 2016 Burgess, Charles 1935 Butters, Tom 1961

C (80)

Byrd, Paul 1993-94

Cabassa, Carlos 1982-83
Cain, George 1946
Cakora, Matt 1989
Caldwell, Rick 1985
Cales, David 2014
Callan, Bob 1947
Cameron, Don 1958
Campbell, Bill 1972
Campbell, John 1937
Campos, Francisco 2004
Canterbury, Jim 1942
Carey, Brooks 1979-80
Carithers, Jim 1933
Carrasco, D.J. 2008

Carriger, Ricky 1987 Carroll, Scott 2012, 2014-16 Cary, Scott 1948 Carter, Anthony 2011-12 Casey, Hugh 1933 Casey, Jarrett 2014-15 Casev. Jonathan 2011 Cassel, Justin 2009-11 Castellanos, Silvio 1957 Castiglione, Bob 1967 Castillo, Carlos 1999, 2003 Castillo, Frank 1989-90 Castro, Simon 2012-13 Castro, Tony 1997 Cathey, Hardin 1941 Celis, Lucio 1954 Chalas, Miguel 2015 Chamberlin, Craig 1988 Chandler, Royce 1952 Chantres, Carlos 2000, 2002 Charland, Colin 1993 Chergey, Dan 1996-97 Chevez, Tony 1976, 1979 Childers, Jason 2007-08 Chinique, Oscar 1957, 1962 Christman, Gerald 1970 Christopher, Mike 1993 Cimino, Pete 1963 Clapham, Brad 1954, 1957 Clark, - 1935 Clark, Brian 2016 Clark, Doug 1955-57 Clark, Mark 1993 Clark, Marty 1995 Clarke Vibert 1955-56 Cleary, Joe 1942 Cleto, Maikel 2014-15 Cofield, Kyle 2011 Coffman, Kevin 1989-90 Colon, Bartolo 2009 Concepcion, Carlos 1984-90 Consuerga, Sandy 1961 Contreras. Jose 2008-09 Cook, Dennis 1993 Cooper, Brian 2003 Cooper, Calvin 1948 Cooper, Durant 1970 Corbin, Archie 1998, 2000-01 Corbin, Ray 1970 Corley, Tyson 2010-11 Cornejo, Nate 2006 Cornelius, Reid 1997-98 Cote. Ron 1961 Couchee, Mike 1985 Crabbe, Tim 2015 Crain, Jesse 2012 Cratch, Richard 1984 Crider, Jerry 1966 Crisfield, Alex 1937 Crompton, Herb 1937 Crosby, Bob 1969 Cueto. Bert 1959-60 Culkar, Steve 1988 Cunningham, Sam 1940-42 Curtis, Jack 1967

Curtis, Mike 1993





D (45)

Damian, Len 1990 Danielson, Bob 1951-52 Danish, Tyler 2016 Danks, John 2011-13

Darensbourg, Vic 1996-97, 2004

Davidson, Jackie 1989

Davis. - 1951 Davis, Braz 1990 Davis, Doug 2011 Davis, Earl 1947-49 Davis, Ed 1950

Davis, George 1981 Davis, Mark 1995 Day, Dewon 2007-08 Dayne, Mike 1955

De Los Santos, Frank 2014 De Los Santos, Valerio 2006

Dean, Harry 1940

DeFoor, Brent 2009 Delgado, Tim 1992 DelMonte, Gasper 1946-47 Dempster, Ryan 1998

Diaz, Felix 2003-05 Diaz, Ray 1956

DiBartolomeo, Steve 1991 Dickson, Lance 1990 Dillard. Gordon 1987-88

Dipoto, Jerry 1993-94

Dixon, John C. ("Sonny") '41-42, '46-47, '59-60

Dixon, Ken 1982-84 Dizenzo, Sam 1932 Dobbs, Edgar 1933 Dobies, Andrew 2010 Dolsi, Freddy 2010-11 Donohue, Jim 1962-64 Dooner, Glen 1985

Doran, Bobby 2014 Dotter, Gary 1962 Doyle, Terry 2012

Dozier, William ("Buzz") 1948-49

Drabek, Kyle 2015 Drahman, Brian 1995 Duncan, Courtney 2004 Durham, Bob 1933-34 Dzingelowski, Mike 1952-53

E (12)

Eason, Clay 2002-03 Eckenroth, Bill 1942 Ecklund, Art 1946 Edwards, Allen 1980-81 Eiland, Dave 1993 Eldred, Cal 2000 Emerson, Neil 1972 Engle, Richard 1983 Enyart, Terry 1971-72 Epperson, Paul 1968 Evans, Bill 1942 Eyre, Scott 1999-2000

F (29)

Falk. Chet 1930 Farnsworth, Jeff 2006 Farrell, John 1994 Feimster, Dwight 1956 Felker, Bill 1960, 1962-63

Felton, Eric 1948 Ferrell, Bill 1967-68 Fieber, Clarence 1937 Fields, Josh 2005

Finafrock, Carl 1965, 1967-69 Fleshman, Levi 1951-52, 1955

Fletcher, Dick 1958 Flinn, John 1976, 1985 Flohr, Mort 1935 Floyd, Gavin 2007 Fogg, Josh 2001 Fontenot, Joe 1998 Ford, Dan 1972

Ford, Dave 1976 Fordham, Tom 1999

Fosnow, Jerry 1963, 1966

Fowlkes, Alan 1986 Francisco, Frank 2014 Frazier, Parker 2014

Frebel, Roger 1955 Freeman, Kai 2002

Fuentes, Nelson 2014 Fulmer, Carson 2016

Furlow, Earl 1958-60

G (41)

Galli, Lon 1972 Garcia, Angel 2010 Garcia, Antonio 1953 Garcia, Freddy 2009 Garcia, Onelki 2015 Gardiner, Mike 1998 Garland, Jon 2000-01

Garmon, Chuck 1959 Garnell, Gene 1965-66 Garner, Bob 1939

German, Franklyn 2008 Gill, Ken 1969-70

Gillespie, Russ 1934-35, 1937

Ginter, Matt 2001-03 Glover, Gary 2001 Gobble, Jimmy 2009 Goforth, - 1935 Goldberg, Brad 2016 Goltz, Dave 1970 Gonzalez, Miguel 2016 Gordev. Alex 1958

Gotovac, Bob 1956 Graven, Timothy 1981 Gray, Jeff 2013 Green, Chris 1987

Green, Guy 1934 Gregson, Don 1964, 1967-68

Griffith, Dick 1960 Griggs, Hal 1952-54, 1960

Grilli, Jason 2004 Grimsley, Jason 1993-94 Grossman, Harley 1951

Groves, Ralph 1952, 1955, 1957

Grundt, Ken 1998 Guenther, Al 1961 Guerra, Javy 2104-15 Guerra, Julio 1963 Guerra, Junior 2015 Guerrier, Matt 2001

Gutierrez, Joaquin 1947 Gwaltney, Efird 1953

H (66) Habyan, John 1984-85 Haeger, Charlie 2006-08 Hagan, Sean 2015 Hagen, Dick 1950, 1953 Hall. Tom 1968 Hamm, Pete 1970 Hammond, Chris 1995-96, 98 Hancock, Chris 1995 Hanson, Tommy 2014 Hanzlik, Joe 1972 Harkey, Mike 1992 Harnisch, Pete 1988 Harrell, Lucas 2009-11 Harrington, John 1986 Harris, Doug 1996 Harris, Lum 1937 Harrison, Phil 1989-90 Harvey, Bryan 1997 Hasselhoff, Derek 1999-2001 Haviland, Shawn 2015 Hawblitzel, Ryan 1991-92, 98 Hayes, Kirby 1938-40 Hayling, Dan 1960 Haynes, Bruce 1970 Havnes, Joe 1938 Heath, Deunte 2011-14 Heath, Earl 1940 Heathcott, Mike 1999 Heger, Dennis 1969 Heise, Clarence 1937 Heise, Jim 1958 Hemric, Jim 1961 Henriquez, Oscar 1998 Henry, Jim 1933-34 Hermanson, Dustin 2006 Hernandez, Evelio 1956-58 Hernandez, Fernando 2009 Hernandez, Gaby 2011 Hernandez, Jeremy 1995 Hernandez, Livan 1996-97 Hernandez, Orlando 2005 Hernandez, Pedro 2012 Hertz, Steve 1972 Hickey, Kevin 1988 Hickle, Bill 1935 Hill, Ken 2000 Hill, Shawn 2014 Hirsch, Jeff 1989 Hoke, Leon 1982 Holland, Bill 1938-39 Holle, Charlie 1964-66 Hollins, Jessie 1992 Holmberg, David 2016

Hook, Edwin 1981-82 Hoover, John 1985-87 Householder, Brian 1986-88 Hudson, Daniel 2009-10 Huffman, Phil 1984 Humber, Philip 2011-12 Humphrey, Bill 1935 Humphries, Bert 1935 Huntzinger, Brock 2016



Hurley, John 1971 Hurst, Bill 1997 Hyde, Dick 1953 Hynick, Brandon 2009-11

<u>l (5)</u>

Infante, Gregory 2011-12 Intindola, Orest 1947 Isaac. John 1954-55 Isbell, Maurice 1937 Isler, Zach 2015

J (23)

Jackson. -- 1935 Jacobs. Newton 1938, 1940-42 Jacobs, Ottis 1956 Jacquez, Thomas 2002-03 Jarrett, Jim 1954-55 Jaycox, Greg 1971 Jennings, Dan 2015 Jent, Dennis 1954 Jimenez, Kelvin 2009 Johannes, Arnold 1972 Johnson, Erik 2013-16 Johnson, Garrett 2010 Johnson, Jeff 1994 Johnson, Jerry 1984-85 Johnston, Mike 2009 Jones, Bill 1959, 1962 Jones, Bobby M. 2005 Jones, Calvin 1994 Jones, Larry 1978-79 Jones, Nate 2015 Jones, Shannon 1991 Juden, Jeff 2001 Juelsgaard, Jarod 1996-97

K (32)

Kaiser, Joe 1961, 1963 Kallevig, Greg 1989-90 Kahnle, Tommy 2016 Kane, Kyle 2002 Kaufman, Curt 1987 Kazmierczak, Bill 1990 Kearns, Bill 1957-58 Keiter, Mark 1985 Keller, Ron 1966 Kelly, Harry 1937 Kennedy, - 1935 Kennedy, Bill 1941 Kennedy, Gale 1969 Kenyon, George 1953 Kermode, Bill 1932-33 Kieschnick, Brooks 2002 Kiger, Joel 1961-62, 1964 King, Jerome 1983 King, Ray 2008 Kinney, Josh 2011 Kloess, Brandon 2011-12 Knowles, Darold 1962 Koch, Billy 2003 Kohlmeier, Ryan 2002-04 Konopa, Robert 1983-85 Kramer, Tom 1994 Krsnich, Nicholas 1984 Kubuski, Ed 1946-48

Kucharski, Joe 1982-83, 1986-87 Kushner, Gerry 1967 Kussmaul, Ryan 2012, 2014 Kutzler, Jerry 1992 Kvasnak, Mike 1952, 1955

L (44)

Lakos, Tom 1954 Lamb. Will 2016 Lane, Jerry 1951 Langhamer, Joe 1956-57 Lanier, Bill 1937 Lanning, John 1934 LanLeiter, Kurt 1983-84 Leesman, Charlie 2012-14 Lemon, Don 1995 Leon, Arcenio 2015 Lerner, Lew 1972 Lewandowski, Dan 1955 Lewandowski. Norb 1961 Lewis, Joe 1939-40 Lewis, Richie 1995 Lindsay, Shane 2011-12 Lindstrom, Matt 2014-15 Link, Jon 2009 Linza, Keegan 2011 Little, Jeff 2005 Lizondro, Jose 1967 Loaiza, Esteban 2008 Loe, Kameron 2016 Logan, Boone 2006-08 Lollis, Matt 2016 Long, Matt 2009 Long, Robert 1987 Long, Steve 1995 Lopez, Albie 1993-94 Lopez, George 1955 Lopez, Javier 2006 Lopez, Marcos 1990 Lopez, Orionny 2004 Lorraine, Andrew 2006 Lovelady, Willard 1949-50 Lowe, Sean 2000 Lubisich, Nik 2006 Ludwick, Bob 1955 Ludwick, Eric 1998 Luebber, Steve 1971 Lumenti, Ralph 1959, 1962 Lundquist, David 1999 Lyle, Jim 1931-35 Lynch, David 1994

M (79)

Mack, Jim 1967 MacDougal, Mike 2007-08 MacPherson, Bruce 1982 Maestri, Hector 1959-60, 1962, 1965 Magness, Jerry 1969-70 Magrini, Pete 1964 Majewski, Gary 2003-04 Malone, Corwin 2007 Manning, Jim 1962-65 Mantei, Matt 1995-96, 98 Maples, Timothy 1981-82 Marak, Paul 1992 Marietta, Louis 1983

Marin, Terance 2015-16 Marinez, Jhan 2012-13 Maroto, Enrique 1958-59 Marquardt, Steve 1972 Marquez, Jeff 2009-11 Marte, Damaso 2005 Martin, Chester 1931-34 Masaoka, Onan 2001 Masset, Nick 2007 Masterson, Walt 1939 Matthews, Terry 1995 Mattiace, Mike 1965 Mayo, Ricky 1977-79 McArthur, Greg 1979-80 McAvoy, Tom 1958 McCarthy, Brandon 2005 McCarthy, Greg 1994 McClamrock. Ken 1953 McColl, Alex 1937 McCray, Stephan 2013 McCulloch, Kyle 2010 McCully, Nick 2013 McCutchen, Daniel 2014 McNichol, Brian 2004 McWhirter, Kris 2002 Mecklenburg, Marvin 1964-65 Medina, Rafael 1998 Mejias, Jose 1960, 1962 Melvin, Bill 1992 Mendoza, Geronimo 2001-2002 Mendoza, Manuel 1953 Mendoza, Rey 1996-98 Meola, Mike 1931 Mercado, Hector 1997 Merritt, Jim 1963 Meyer, Jake 2002-03 Michno, Tom 1989 Mieses, Jose 2004 Milacki, Bob 1986-88, 93 Miller, George 1961, 1963-65 Miller, Kurt 1995-97 Miller, Roland ("Ron") 1946 Minava, Juan 2016 Mitchell, Bob 1953 Mitchell, Gary 1960 Mitcheltree, John 1983 Mix, Greg 1996 Moeller, Ed 1954 Molina, Nestor 2012 Mooney, Jim 1930 Montero, Agustin, 2006 Morris, Dan 1966, 1972 Moskos, Daniel 2012-13 Mote. Gene 1937 Mrozinski, Ron 1962 Muh, Steve 1991 Mullino, Ray 1990 Mullins, Bill 1954, 1957 Mungo, Van Lingle 1930 Munoz, Arnie 2003-06 Murphy, Rob 1995 Murray, Charles 1969 Murray, Meredith 1955 Mutis, Jeff 1993, 1995 Myers, Mike 1995

Myette, Aaron 2000





N (24)

Nabholz, Chris 1994 Nakamura, Jiro ("Jose") 1954-56 Napoles, Antonio 1956 Naranjo, Gonzalo ("Cholly") 1954 Nastu, Phillip 1985 Nelson, Jeff 2006 Newbury, -- 1930 Newlin, Jim 1995 Newton, Leo 1969 Nichols, Tom 1970 Nickle, Doug 2003 Nielson, Bob 1972 Nieson, Chuck 1963, 1967-69 Nix, George 1937, 1941 Nix, Michael 2013 Nodarse, Rene 1957, 1959 Noesi, Hector, 2015 Nomo. Hideo 2006 Norris, Joe 1997 Norris, Timothy 1980-82 Norton, Tom 1971 Norwood, Adelburt 1956, 1959 Nunez, Jhonny 2009-11 Nunez, Vladimir 2007

O (20)

Odekirk, Rick 1988 Ogea, Chad 1993-94 Ogier, Maurice 1968 Oglesby, Ron 1971-72 Ohka, Tomo 2008 Ojala, Kirt 1997 Oliva, Angel 1957, 1961 Oliva, Edilio 1961 Oliver, Ed 1946 Oliveras, Francisco 1981-87 Ollom, Jim 1968-69 Olsen, Jason 1999 Olsen, Scott 2012 Olson, Gregg 1988 Omogrosso, Brian 2009, 2011-13 O'Neill, Ray 1969-70, 1972 Ormand, -- 1930 Ortiz, Javier 2005 Ortiz. Roberto 1939 Overstreet, Bob 1939-42

P (58)

Pacella, John 1983-84 Pacheco, Enemencio 2004 Padgett, Bill 1958 Padgett, Dean 1957 Pagnozzi, Michael 1976-78 Palermo, Peter 1988 Pall, Donn 1996-98 Pangle, John 1972 Paniagua, Jose 2003 Parades, Rene 1967-68 Parker. Tim 1991-92 Parmenter, Gary 1989 Parque, Jim 2002 Parrish, Wade 2002 Parrott, Mike 1976 Patterson, - 1930 Paulino, Felipe 2014

Pearce, Jim 1949 Peavy, Jake 2009, 2011 Pena, Alejandro 1995 Pena, Jesus 2000 Pena, Tony 2011, 2013 Penny, Brad 2015 Pensiero, Russ 1979-80, 1982 Peralta, Russ 1980 Perez. Eusebio 1954-55 Perez, Oneli 2008 Perez, Pedro 1992 Perez, Yorkis 1996 Perigny, Don 1995 Person, Robert 2005 Peterson, Rick 1966-69 Peticolas, Frank 1937-38 Petricka, Jake 2013, 2015 Petty, George 1930-31 Phillips, Heath 2005-07 Phillips, Zach 2015 Pitman, Richard G. ("Dot") 1937 Pleis, Bill 1960 Politte. Cliff 2006 Pollok, Dwayne 2007 Poreda, Aaron 2009 Porzio, Mike 2001-2003 Poupore, Bernard 1961 Powell, Bill 1961 Povdock, Dick 1941 Presley, Bill 1978-80 Press, Greg 1997 Price, Kevin 1988 Prichard, Bob 1941 Prinz. Bret 2007 Pritchett, Leroy 1937 Purcey, David 2013-14 Purcey, Walt 1937 Purke, Matt 2016 Purvis. Rob 2004 Putnam, Zach 2014

Q (1)

Quintana, Luis 1980

R (53)

Raczka, Mike 1986-88 Raich, Eric 1978 Ramirez, Dan ("Alan") 1980, 1985 Ramirez, Hector 1998 Ranaudo, Anthony 2016 Randolph, John 1965-66, 1968-70 Randolph, Stephen, 2006 Rapp, Pat 1995-96 Rauch, Jon 2001-04 Redding, Tim 2006 Reed. Addison 2011 Rehm, Dolor 1954 Remenowsky, Dan 2011-13 Remington, Ted 1971 Renfroe, Laddie 1989 Renfroe, Marshall 1962 Revnoso, Paulino 2006-07 Rice, Rich 1986-87 Rich, Woody 1958 Richard, Clayton 2008 Riddle, Elmer 1937

Rienzo, Andre 2012-14 Riggins, Mark 1983 Riley, Edward 1978 Rineer, Jeff 1977 Rios, Francisco 1964 Rivero, Lazaro 1957 Rizzo. Todd 1999 Robbins, Jake 2007 Roberts, Mark 2000 Robinson, Brett 1990 Robinson, Nap 1993 Roche, Armando 1946 Rodon, Carlos 2014-16 Rodriguez, Derek 2008-09 Rodriguez, Gabby 1990 Rodriguez, Henry 2014 Rodriguez, Ryan 2004 Rodriguez, Santos 2012-13 Rogers, Lee 1935 Rohan, Ed 1986 Rojas, Eulcy 1995-96 Roland, Jim 1962 Romonosky, John 1958 Rooney, James 1983 Rosario, David 1989-90 Rossi, Al 1946 Rote, Ryan 2009 Roth, Kris 1989 Rowe. Thomas 1979-80. 1982 Russell, Adam 2008-09 Rusteck, Dick 1971 Rutherford, Wayne 1935

S (99)

Saban, Matt 1956-62 Sadley, Richard 1982 Sadowski, Ted 1956-59, 1965-66 Sale, Chris 2010, 2014 Salles, John 1991-92 Sanders, Dave 2003-05 Santeliz, Clevelan 2010 Santiago, Hector 2012 Santiago, Jose 2004 Santos, Sergio 2009 Saunders, Tony 1997 Sauerbeck, Scott 2008 Scheid, Rich 1989, 1995 Schilling, Curt 1988 Schmack, Brian 2000 Schmidt, Tom 1972 Schneider, Jeff 1979 Schoen, Gerry 1971 Schrenk, Steve 2001-02 Schroll, Al 1963 Schultz, Dick 1958, 1960 Scott, Mickey 1978 Scudder, Scott 1993 Sczesnak, Marc 1982 Seale, John 1968 Seelbach, Chris 1996-96 Septimo, Leyson 2012-13 Serafin, Joseph 2011 Settlemire, Merle 1931-32 Shaney, Charlie ("Bud") 1931-32] Sharpe, Kola 1931 Sheftall, Mike 1971





Shepherd, Keith 1995

Shifflett, Garland 1956-58, 1960, 1962, 1968

Shinall, Zak 1993

Shirek, Charles 2010, 2012, 2016

Shuey, Paul 1994 Sierra, Candy 1991

Sierra. Eduardo 2007

Simas, Bill 2002

Simons, George 1937

Sinclair, Steve 2001

Sisco, Andrew 2007

Skinner, Mark 1990-92

Skoglund, Bruce 1972

Skrmetta, Matt

Slocumb, Heathcliff 1990, 1993

Small, Aaron 1995 Smith, Blake, 2015-16

Smith. Brvn 1977

Smith, Jim 1972

Smith, Mark 1980-82

Smith, Matt 2005

Smith, Myrl 1976

Smith, Pete 1995

Smith, Tom 1939

Smythe, Harry 1942

Snell, Nate 1978-79, 1981, 1983-84

Snodgress, Scott 2014

Snyder, John 1999

Socolovich, Miguel 2010-11

Sodders, Mike 1990-92

Solano, Julio 1993

Sonneberger, Steve 1988

Spasoff, Pete 1958

Speck, Clifford 1981

Spencer, Stan 1995

Spradlin, Jerry 1995

Sprouse, Walt 1953

Stanhope, Chuck 1987-88

Stanifer, Rob 1997-98

Steinmetz, Charles 1953

Steirer, Ricky 1985-86

Stephen, Louis ("Buzz") 1968

Stephens, John 2005

Stevens, Dave 1992

Stewart, Josh 2003-05

Stewart, Sammy 1977

Stewart, Zach 2011, 2013

Stoddard, Tom 1977

Stone, Dean 1952 Stone, Gale 1972

Stowe, Hal 1964

Strable, Ray 1970-71

Strampe, Bob 1971

Stranski, Scott 1986

Strauss, Julio 1990-92

Stroud, Derk 1990-91

Stults, Eric 2012

Sturtze, Tanyon 1999

Summers, Jeff 1984-85 Surkamp, Eric 2014-15

Surratt, Tom 1942

Sutherland, Howard 1949-51

Swaggerty, Bill 1980-81

Swan, Russ 1994

Swango, Bruce 1963

Swartzbaugh, David 1991-92

Talamentez, Greg 1987

Tallamante, Ricardo 1930

Tavarez, Julian 1994

Taylor, Byron 1961

Taylor, Furman 1948

Texidor, Esteban 1972

Thomas, Clint 1977-78

Thompson, Taylor 2009, 2013-14

Thorpe, Paul 1988

Threets, Erick 2010

Thurman, Lou 1940

Tidwell. Mike 1992

Todd. Jackson 1985

Torres, Carlos 2008-10

Torres, Gil 1937-40, 1942

Torrez, Pete 1977-79

Tracey, Sean 2006

Trachsel, Steve 1992

Treece, Eurice 1953, 1955

Treece, Pete 1952

Triplett, Wayne 1935

Troncoso, Ramon 2013

Turner, Jacob 2016 Turner, Matt 1994

U (1)

Ulacia, Dennis 2001, 2004-05

V (16)

Valdes, Marc 1995-96

Van Benschoten, John 2009

Van Bommell, Bill 1976

VanRyn, Ben 1999

Vasquez, Carlos 2007 Vaughn, - 1930

Veach, Al 1930, 1933-35

Veal, Donnie 2012-14

Veres, Randy 1995

Villacis, Eduardo 2005

Villafuerte, Brandon 1998 Villano, Mike 1998

Vining, Ken 2001-02

Virchis, Adam 1999

Volstad, Chris 2016

Vossler, Dan 1972

W (57) Wagner, Charlie 1935

Wagner, Denny 2002

Wagner, Mike 1972

Wainhouse, Dave 1995

Walker, Kevin 2005 Walker, William 1976-77

Walters, Charley 1969

Walton, Rob 1987-88

Wang, Chien-Ming 2014

Ward, Bryan 1997, 99

Ward, Richard 1976

Wassermann, Ehren 2007-09

Watkins. Tim 1991

Weathers, David 1995-96

Webb, Daniel 2013, 2015-16 Webb, Ryan 2016

Weis, Scott 1992

Weisenberg, Bob 1969-71

Welchel, Donald 1995-96

Welk, Dick 1946

Wells, Kip 2000

Wells, Terry 1993

Welsh, Chris 1987 Welteroth, Dick 1946-47

Wendelken, J.B. 2015

Werly, James 1984 Wertz, Bill 1993-94

West, Brian 2003

Weston, Mickey 1996

Whisenant, Matt 1996-97

Whisler, Wes 2008-12

Whitby, Bill 1963-65

Whitley, Buddy 1972

Whitley, Larry 1964

Wical, Thurman 1930-31

Wiley, Mark 1971-72

Williams, Bob 1988

Williams, Don 1961

Williams, Doyle 1941 Williams, Jimmy 1998

Williams, Randy 2009-10

Williams, Roger 1989

Willis, Travis 1992

Willsher, Chris 1983-84 Wilson, George 1948-49

Wilson, Pookie 1997

Wilson, Roger 1986

Wiltz, Daniel 2009

Winkelsas, Joe 2004-05,2008 Wise, Howard 1953, 1955

Woodson, Dick 1968

Wright, Dan 2003-04

Wright, Owen 1938

Wright, Survern 1951

Wunsch, Kelly 2002-04

Wylie, Mitch 2002, 2004

Wynn, Early 1938-40

Y (6)

Yarnall, Ed 1998

Ynoa, Michael 2016

Yocum, Chris 1972

Yofu. Tetsu 2003-04 Young, Cliff 1993

Young, Matt 1993

Z (8)

Zaleski. Matt 2009-14

Zarranz, Fernando 1990

Zeisz, Francis 1952 Zepp, Bill 1969

Zimmerman, Mike 1995 Zimmerman, Neal 1955, 1957

Zukowski, Alex 1941, 1946, 1949-50 Zummer, -- 1935

CHARLOTTE ALL-STAR PLAYERS



YEAR	PLAYER	POSITION	1986	Tom Dodd	D. Hitter
1929	Earl Brown	Pitcher	1986	Billy Ripken	Second Base
1929	Harry Daughtry	Third Base	1987	Dave Falcone	First Base
1930 1932	Jim Mooney	Pitcher Third Base	1987 1988	Tom Dodd Butch Davis	D. Hitter Outfield
1932	Emory Culbreth Guy Lacey	Manager	1989	Kelly Mann	Catcher
1932	Eddie Wilson	Outfield	1989	Derrick May	Outfield
1933	Frank Packard	Third Base	1989	Laddie Renfroe	Pitcher
1933	Taft Wright	Outfield	1989	Greg Smith	Second Base
1934	Emile Barnes	Outfield	1991	Elvin Paulino	First Base
1934	Robert Durham	Pitcher	1991	Fernando Ramsey	Outfield
1934 1937	Dick Luckey Roberto Estalella	Catcher Outfield	1993 1993	Sam Horn Jim Thome	D. Hitter Third Base
1937	Gilberto Torres	Utility	1993	Charlie Manuel	Manager
1939	Gilberto Torres	Utility	1994	Brian Giles	Outfield
1940	Richard Hahn	Catcher	1994	Herbert Perry	First Base
1940	Gilberto Torres	Utility	1996	Jerry Brooks	D. Hitter
1941	Roberto Ortiz	Outfield	1996	Billy McMillon	Outfield (ROY)
1946	John Dixon	Pitcher	1997	Todd Dunwoody	Outfield
1946 1946	Alex Kvasnak Carl Miller	Outfield First Base	1997 1998	Russ Morman Brian Daubach	D. Hitter Outfield
1946	Robert Morem	Third Base	1999	Chad Mottola	Outfield
1946	Lawrence Womack	Second Base	1999	Luis Raven	D. Hitter
1947	Robert Callan	Pitcher	2000	Chad Bradford	Pitcher
1947	Cal Ermer	Utility	2000	Jon Garland	Pitcher (MVP)
1947	Sam Meeks	Shortstop	2001	Joe Crede	Third Base
1950	Donald Staffer	First Base	2001	Derek Hasselhoff	Pitcher
1951 1952	Francisco Campos Bruce Barnes	Outfield Outfield	2001 2001	Aaron Rowand Kirk Champion	Outfield
1952	Pompeyo Davalillo	Utility	2001	Joe Crede	Coach Third Base (Post-Season AS)
1954	Lyle Luttrell	Utility	2002	Ross Gload	First Base (Post-Season AS)
1956	Bobby Lee Brown	Pitcher	2003	Aaron Miles	Rookie of the Year
1956	Glenn Zimmerman	Outfield	2004	Felix Diaz	Pitcher
1957	Joseph Montalvo	Catcher	2004	Bryant Nelson	Second Base
1957	Gene Verble	Shortstop	2005	Jeff Bajenaru	Pitcher
1959 1959	Ralph Lumenti	Pitcher Outfield	2006 2006	Josh Fields Jeff Farnsworth	Third Base (ROY) Pitcher
1960	Sandy Valdespino Lamar Jacobs	Outfield	2006	Charlie Haeger	Pitcher
1960	Guy Lavalliere	Catcher	2006	Heath Phillips	Pitcher (MVP)
1961	Nestor Velazquez	Shortstop	2006	Jorge Velandia	Shortstop (Post-Season AS)
1962	Tony Oliva ·	Outfield	2006	Ernie Young	Second Base
1965	Ron Clark	Third Base	2007	Gavin Floyd	Pitcher
1965	Minnie Mendoza	Shortstop	2007	Ehren Wassermann	Pitcher
1965 1966	Tom Umphlett Pat Kelly	Outfield Outfield	2008 2008	Jason Childers Brad Eldred	Pitcher DH (Post-season AS)
1966	Ron Theobald	Second Base	2008	Chris Getz	Utility (Post-Season AS)
1967	Dan DiPace	Outfield	2009	Cole Armstrong	Catcher
1967	Minnie Mendoza	Shortstop	2009	Carlos Torres	Pitcher (Post-Season AS)
1967	Graig Nettles	Third Base	2010	Tyler Flowers	Catcher
1968	Charlie Manuel	Outfield	2010	Daniel Hudson	Pitcher
1968	Minnie Mendoza	Third Base	2010	Carlos Torres	Pitcher
1969 1969	Ralph Rowe Danny Thompson	Manager Shortstop	2011 2011	Shane Lindsey Dayan Viciedo	Pitcher Outfielder (Post-Season AS)
1970	Steve Brye	Outfield	2011	Rich Dotson	Coach
1970	Rick Dempsey	Catcher	2012	Greg Golson	Outfielder
1971	Minnie Mendoza	Third Base	2012	Charlie Leesman	Pitcher
1971	Bob Storm	Outfield	2012	Josh Phegley	Catcher
1972	Bill Campbell	Pitcher	2012	Dan Johnson	Utility (Post-Season AS)
1976	Blake Doyle	Second Base	2013	Steve Tolleson	Second Base
1976 1976	Dave Ford Eddie Murray	Pitcher First Base	2013 2013	Josh Phegley Joel Skinner	Catcher Coach
1976	Martin Parrill	Third Base	2013	Brandon Moore	Coach
1977	Tom Chism	First Base	2014	Josh Phegley	Catcher (Post-Season AS)
1977	Mark Corey	Outfield	2014	Tyler Saladino	Shortstop
1977	Wayne Krenchicki	Utility	2014	Andy Wilkins	First Base (Post-Season AS
1979	Bob Bonner	Shortstop	2015	Matt Davidson	First Base
1979	Danny Logan	First Base Outfield	2015	Erik Johnson	Pitcher (MVP)
1980 1980	Drungo Hazewood Cal Ripken, Jr.	Third Base	2015 2015	Zach Phillips Trayce Thompson	Pitcher Outfield
1981	Willie Royster	D. Hitter	2016	Matt Davidson	Infielder
1982	Jesus Alfaro	Outfield	2016	Leury Garcia	Outfielder
1983	Vic Rodriguez	Second Base	2016	Brad Goldberg	Pitcher
1984	Ken Dixon	Pitcher			
1985	John Habyan	Pitcher			



CHARLOTTE ALL-CENTURY TEAM

HARMON KILLEBREW

Like Thome. Killebrew was a source of power, launching 573 home runs during his run. A member of the 1956 knights, His best MLB season came during the 1969 campaign, where he was named A.L. MVP after hitting 49 homers.

MANNY RAMIREZ

A member of the 1993 Knights for just 40 games, Ramirez spent the majority of his major league career with the Indians and later the Red Sox. A fan favorite in Beantown, he would go on to bring Boston their first two championships since 1918.

CAL RIPKEN JR.

One of the most widely known and respected baseball players of all-time, Ripken Jr. spent time in charlotte during the 1979 and 1980 seasons. He is best remembered for breaking Lou Gehrig's consecutive games record of 2,130.

TONY OLIVA

A Crockett Park legend in 1962, Oliva would go on to capture three batting titles while with the Minnesota Twins. He would also be elected to the All-Star Game in eight consecutive seasons from 1964 to 1971.

JIM THOME

Thome was key in helping the Knights capture the 1993 championship by hitting .332 with 25 home runs. His power continued into his major league career, where he has totaled 612 round-trippers,

EARLY WYNN

Wynn pitched 23 years for the Washington Senators after spending the 1939 and '40 seasons in Charlotte. He went on to win 300 games, record 2,334 strikeouts and was elected to the National Baseball Hall of Fame in 1972.

CURT SCHILLING

Schilling spent a portion of the 1988 which ranks seventh on the all-time list. season in Charlotte before finally landing in Philadelphia to begin his MLB career. He was later sent to Arizona and Boston, where he won a combined three championships in 2001, 2004, and 2007.

EDDIE MURRAY

Murray started at first base during the 1976 season in charlotte, quickly earning himself a trip to Baltimore a year later, where he was named Rookie of the Year. He finished his career with 3,255 hits and 504 home runs.

BRIAN DAUBACH

Daubach, who ranks among the Knights leaders in nearly every offensive Dempsey made his appearance in Charcategory, would spend eight years in the minors before getting his crack in the big leagues. He went on to play eight years in when he was named World Series MVP ton Senators, which he moved to become the Majors, five with the Boston Red Sox.

RICK DEMPSEY

A 24-year major league veteran, lotte during the 1971 season. His long career reached its high point in 1983, for the Baltimore Orioles.

CALVIN GRIFFITH

Griffith managed the Charlotte teams from 1938-41, including the 1938 Piedmont League Championship. He proceeded to become the owner of the Washingthe Minnesota Twins.



CHAMPIONSHIP HISTORY















NATIONAL BASEBALL HALL-OF-FAMERS



Early Wynn

Early Wynn won exactly 300 games over his 23-year Major League career. An eight-time All-Star and winner of the 1959 American League Cy Young Award, Wynn finished his career with a 300-244 record and a 3.54 ERA. While he spent 10 years with Cleveland, eight with Washington, and five with Chicago (AL), the 6'0, 190-pound right-hander spent three seasons in Charlotte with the Hornets. During his time with Charlotte's Minor League team, Wynn won 34 games (34-32) and finished with an ERA of 4.45 in 94 games. The Alabama native compiled a 15-14 record with a 3.96 ERA in 34 games for the 1939 Charlotte Hornets.

Harmon Killebrew – one of baseball's most prolific sluggers – spent 22 seasons in the Majors and hit an astounding 573 career home runs. Before his success in the Majors, Killebrew played in Charlotte with the Hornets. In 1956, he appeared in 70 games for the Hornets and hit .325 with 15 homers. The rest was history for the 11-time American League All-Star & American League MVP in 1969. When he finished his career after the 1975 season, he ranked fifth all-time on the home run list. Nicknamed "Killer", the Idaho native was inducted into the Hall of Fame in 1984.



Eddie Murray

Eddie Murray excelled at the plate for the 1976 Charlotte O's, hitting .298 with 12 home runs and 46 RBIs over 88 games. He earned a promotion to Triple-A Rochester later that year and continued to hit. He batted .274 with 11 home runs and 40 RBIs. "Steady Eddie" began his Hall of Fame career a year later with the Baltimore Orioles – making his Major League debut on April 7, 1977 at the age of 21. He hit .283 with 27 home runs and 88 RBIs in his first season and won the American League's Rookie of the Year.A native of Los Angeles, CA, Murray went on to play 21 seasons in the Majors – 13 of those with Baltimore. He was a 1983 World Series winner, with Baltimore, an eight-time All-Star, three-time Gold Glove Award winner, and a three-time Silver Slugger Award winner. Murray finished his career with a .287 batting average, 3,255 hits, 504 home runs, and 1,917 RBIs. He was elected to the National Baseball Hall of Fame in 2003.



Harmon Killebrew

Cal Ripken Jr. was drafted by the Baltimore Orioles in the 2nd round of the 1978 draft and made his professional debut later that year in Bluefield (Single-A). A season later, the 18-year-old Maryland native made his leap through Baltimore's Minor League system. He hit .303 in Miami (Single-A) over 105 games and later made the jump to Double-A Charlotte where he would become an important player for a very talented team. After appearing in just 17 games for the Charlotte O's in 1979, Ripken was back in 1980 and this time he set career highs in the offensive department. In 144 games for Charlotte, Ripken hit .276 with 25 home runs, 78 RBIs and 144 hits. Ripken's solid play, along with Drungo Hazewood, who hit a team-high 28 home runs, led the O's to a Southern League Championship in 1980. Ripken spent one more season in the Minors with Triple-A Rochester in 1981 before making his Major League debut on August 10, 1981 as a 20-year-old. That was the start of a special career, which saw Ripken play in a Major League record 2,632 consecutive games. Ripken finished his career with 3,184 hits, 431 home runs, and 1,695 RBIs. Among some of his accomplishments, he won the 1982 American League Rookie of the Year, a 1983 World Series Champion with the Orioles, an eight-time Silver Slugger Award winner, a 19-time American League All-Star, and a two-time Gold Glove Award winner. He was inducted into the National Baseball Hall of Fame in 1997 – his first year on the ballot.



Cal Ripken Jr.





CHARLOTTE BASEBALL HALL OF FAME CLASSES (1982-87)

1982: Harmon Killebrew, Hoyt Wilhelm, Tony Oliva, Phil Howser, Minnie Mendoza, Frank Packard, Roberto Estalella, 1965 Post 9 Team

1983: Jim Crockett, Jr., Frances Crockett, Eddie Murray, Early Wynn, Tommy Helms, Joe Tomanchek

1984: Sammy Stewart, Calvin Griffith, Garland Shiflett, Bob Porterfield, Carl Bolick

1985: Cal Ripken Jr., Ralph Rowe, Jim Whittington, Clyde Kluttz, Whitey Lockman, George Scherger

1987: Ellis Clary, Grady Little, Red Robbins, Jimmy Williams, Ray Smith

Hoyt Wilhelm - RHP

Though he never donned a Hornets uniform, Hall of Famer Hoyt Wilhelm became a member of the Charlotte Baseball Hall of Fame's inaugural class. Born in Huntersville, North Carolina, the player known as "Old Sarge" appeared in over 1,000 games across his 21-year major league career. His first professional appearances came as a 19-year-old with the Mooresville Moors in 1942. He was inducted the National Baseball Hall of Fame in 1985 having won 124 games as a reliever and 143 contests overall during his illustrious career.

Tony Oliva - OF

Born in Pinar del Rio, Cuba, outfielder Tony Oliva hit .350 in his lone season with the Charlotte Hornets en route to a trio of major league batting titles as a member of the Minnesota Twins. The eight time All-Star will be making an appearance at BB&T Ballpark on Tuesday, May 16.

Minnie Mendoza - INF

Infielder Minnie Mendoza spent a total of 10 seasons playing baseball in Charlotte, appearing for the Hornets during both the Class A and Class AA eras. The Cuban infielder was a career .288 hitter at the AA level, and appeared in 16 games for the Minnesota Twins.

Roberto Estalella - OF

Roberto Estalella appeared for the Charlotte Hornets at both ends of his professional journey; playing during the 1937 and 1938 seasons, and closing his career with the 1951 Hornets. In between, the Cuban Estalella appeared in nearly 700 major league games across nine seasons. He was named an All-Star during the 1945 season.

1965 Post 9 Team

The lone group enshrined to the Charlotte Baseball Hall of Fame, the 1965 Post 9 Team made their way into the history books by capturing an American Legion National Championship in 1965. Notables such as Dave Lemonds highlighted the amateur team, eventually making their way from the Queen City to the major leagues.

Jim Crockett Jr.

Jim Crockett Jr. ushered in the modern era of baseball in Charlotte, purchasing the Asheville Orioles after the 1975 season and moving the team southeast. Griffith Park was renamed to Crockett Park and housed the team until 1985.

Calvin Griffith

Calvin Griffith managed the 1938 Hornets to a Piedmont League title, and further made his mark on baseball by moving the Washington Senators to Minnesota before the 1961 season. Griffith Park, which was built in 1940, was named after him.

Grady Little

A product of Garinger High School in Charlotte, Grady Little was drafted by the Atlanta Braves in the 15th round of the 1968 MLB Draft. Following a six-year playing career, Little began his career as a manager. He managed the Hornets in 1983-84, eventually making his way to the major leagues prior to the 2000 season.





CHARLOTTE BASEBALL ROUNDTABLE OF HONOR

Last season marked the return of the Charlotte Baseball Roundtable of Honor, also known as the Charlotte Baseball Hall of Fame. From 1982-87, five Hall of Fame classes featuring 29 players and the entire 1965 Post 9 Team emerged from nearly a century of baseball in the Queen City toward a permanent spot at the Roundtable of Honor.

Following nearly a three decade hiatus, the 2016 Roundtable of Honor class was named. Featuring legendary slugger Jim Thome, World Series winning manager Charlie Manuel, and the "First Lady of Charlotte Baseball" Frances Crockett, the 2016 class took their place in history on July 13, 2016 during the All-Star Luncheon at the Charlotte Convention Center.

Biographical information on the 2016 Roundtable of Honor class can be found immediately below, with an archive of the 1982-87 Hall of Fame members toward the bottom of the page. The Charlotte Knights will announce their 2017 Roundtable of Honor class along with details of the 2017 induction ceremony at a later date.




A prolific slugger who made his mark on the Charlotte area in 1993 -- his one and only season with the Charlotte Knights. That year the mammoth home run hitter put together an MVP season. The Illinois native hit .332 and clubbed 25 home runs while driving in 102 RBIs on his way to earning the International League's Most Valuable Player Award and a trip to the majors with the Cleveland Indians.

His solid season helped lead the Knights and manager Charlie Manuel to the 1993 Governors' Cup Championship in their first season as a Triple-A franchise. He went on to slug 612 career home runs at the major league level in 22 seasons -- four of those with Manuel at the helm. A five-time All-Star, he led the National League in home runs in 2003 with an impressive 47 while playing for the Philadelphia Phillies, one of six teams he played for in his major league career (Indians, Phillies, White Sox, Dodgers, Twins and Orioles). He finished his illustrious big league career with 2,328 career hits and 1,699 RBIs.

With a larger-than-life persona as a player, scout, coach, manager, and executive, Charlie Manuel has devoted a lifetime to the game of baseball. Early on -- as a 24-year-old -- the hard-hitting outfielder brought his talents to Charlotte where he slugged 13 home runs and drove in 79 runs for the Charlotte Hornets in 1968. He finished third in the Southern League that season in RBIs and batted a respectable .283.

A year later, the Northfork, WV native made his major league debut with the Minnesota Twins. Overall, this legendary baseball mind spent parts of six seasons in the majors before taking his home run hitting talents to Japan where he mashed 189 long balls over six seasons. Years later, Manuel returned to the Queen City area as a manager and led the Charlotte Knights to their first Governors' Cup title in 1993 after 86 regular-season wins and a dominating playoff run. He later took his managerial talents to the majors and went on to win 1,055 games as a major league manager over 12 seasons. In 2008, his hard-work came full circle as he guided his Philladelphia Phillies to a World Series win -- the organization's first since 1980.



Charlie Manuel



Frances Crockett


The first female General Manager in professional baseball, Frances Crockett guided her Charlotte O's to success on the field and at the gates. Following the departure of the Charlotte Hornets in 1972, professional baseball in Charlotte, NC was dormant for three years until the Crockett family brought America's Pastime back to the city. From 1976 to 1987, the Charlotte O's were the Double-A affiliate of the Baltimore Orioles and played their home games at Crockett Park. Led by the hard work of Frances, the O's were a family business and their family friendly environment was a great place to watch baseball each year.

On the field, her O's brought home two Southern League Championships (1980 & 1984). In 1980, she was honored by The Sporting News with the Class AA Executive of the Year Award -- becoming the first woman to win The Sporting News Award at any level. In 1982, she was profiled in Sports Illustrated for her leadership and tireless efforts to Charlotte baseball. As the team's leader, the two-time Rawlings Woman Executive of the Year (1980 & 1985) guided many future Major League Baseball stars – including National Baseball Hall of Famers Eddie Murray and Cal Ripken Jr., as well as countless others. She remains a valuable member of the Charlotte community and a great ambassador to Charlotte professional baseball.



CHARLOTTE O's HISTORY







SINGLE SEASON BATTING RECORDS (1976-1987)

AVERAGE (Min. 389 PA) 1. Chris Padget (1986) 3.24 2. Tom Dodd (1986) 3.23 3. Pete Stanicek (1987) 3.15 4. Mark Corey (1977) 3.10 5. Matt Cimo (1987) 3.06 6. Vic Rodriguez (1983) 7. Sherwin Cijntje (1987) 3.04 8. Reggie Sanders (1978) 9. Jesus Alfaro (1982) 10. Blake Doyle (1976) 10. Blake Doyle (1976) 11. Larry Sheets (1983) 12. Vic Rodriguez (1983) 13. Jesus Alfaro (1983) 14. DOUBLES 1. Vic Rodriguez (1983) 15. Blake Doyle (1976) 15. Cal Ripken Jr. (1980) 144 2. Willie Royst Alfaro (1980) 144 3. John Shelby (1980) 142 4. Vic Rodriguez (1980) 142 4. Vic Rodriguez (1980) 144 5. Dallas William (1986) 141 5. Dallas Willia Williams (1978) 140 6. Tom Eaton (1983) 140 6. Tom Eaton (1983) 139 8. Billy Ripken (1983) 139 9. Blake Doyle (1978) 10. Cal Ripken BOUBLES 1. Vic Rodriguez (1983) 2. Vic Rodriguez (1983) 3. Jesus Alfaro (1980) 3. Jesus Alfaro (1983) 3. Jesus Alfaro (1980) 3. Jesus Alfaro (1983) 4. Bobby Bonner (1979) 4. Wayne Kret (1984) 5. Cal Ripken Jr. (1980) 6. Chris Padget (1986) 7. Jesus Alfaro (1982) 7. Jesus Alfaro (1981) 8. Five Players Tied 8. Eight Playe	er (1981) 562 (1980) 560 ez (1981) 553 ems (1978) 549 (1980) 542 (1983) 535 (1986) 530 (1976) 529 Jr. (1980) 522 TRIPLES (1980) 11 an (1982) 10
2. Tom Dodd (1986) .323 2. Cal Ripken Jr. (1980) 144 2. Willie Royst 3. Pete Stanicek (1987) .315 Tom Eaton (1980) 144 3. John Shelby 4. Mark Corey (1977) .310 4. Drungo Hazewood (1980) 142 4. Vic Rodrigue 5. Matt Cimo (1987) .308 5. Billy Ripken (1986) 141 5. Dallas Willia 6. Vic Rodriguez (1983) .306 6. Vic Rodriguez (1983) 140 6. Tom Eaton 7. Sherwin Cijntje (1987) .304 Reggie Sanders (1978) 140 7. Jesus Alfaro 8. Reggie Sanders (1978) .303 8. Jesus Alfaro (1983) 139 8. Billy Ripken 9. Jesus Alfaro (1982) .301 Donald Bowman (1981) 139 9. Blake Doyle 10. Blake Doyle (1976) .299 Dallas Williams (1978) 139 10. Cal Ripken 1. Vic Rodriguez (1981) 169 2. Kelvin Torve (1985) 34 2. John Denm 3. Blake Doyle (1976) 158 3. Jesus Alfaro (1983) 32 Rafael Lirar 4. Jesus Alfaro (1983) 153 4. Bobby Bonner (1979) 29 4. Wayne Krer 5. Chris Padget (1986) 152 5.	er (1981) 562 (1980) 560 ez (1981) 553 ems (1978) 549 (1980) 542 (1983) 535 (1986) 530 (1976) 529 Jr. (1980) 522 TRIPLES (1980) 11 an (1982) 10
3. Pete Stanicek (1987) .315	7 (1980) 560 ez (1981) 553 ims (1978) 549 (1980) 542 5 (1983) 535 (1986) 530 6 (1976) 529 Jr. (1980) 522 TRIPLES 7 (1980) 11 ann (1982) 10 izo (1976) 10
4. Mark Corey (1977) .310 4. Drungo Hazewood (1980) 142 4. Vic Rodrigus 5. Matt Cimo (1987) .308 5. Billy Ripken (1986) 141 5. Dallas Willia 6. Vic Rodriguez (1983) .306 6. Vic Rodriguez (1983) 140 6. Tom Eaton 7. Sherwin Cijntje (1987) .304 Reggie Sanders (1978) 140 7. Jesus Alfaro 8. Reggie Sanders (1978) .303 8. Jesus Alfaro (1983) 139 8. Billy Ripken 9. Jesus Alfaro (1982) .301 Donald Bowman (1981) 139 9. Blake Doyle 10. Blake Doyle (1976) .299 Dallas Williams (1978) 139 10. Cal Ripken DOUBLES 1. Vic Rodriguez (1983) 170 1. Larry Sheets (1983) 37 1. John Shelby 2. Vic Rodriguez (1981) 169 2. Kelvin Torve (1985) 34 2. John Denm 3. Blake Doyle (1976) 158 3. Jesus Alfaro (1983) 32 Rafael Lirar 4. Jesus Alfaro (1983) 153 4. Bobby Bonner (1979) 29 4. Wayne Krer 5. Chris Padget (1986) 152 5. Cal Ripken Jr. (1980) 28 5. Jeff William <td< td=""><td>ez (1981) 553 ams (1978) 549 (1980) 542 (1986) 530 (1976) 529 Jr. (1980) 522 TRIPLES (1980) 11 an (1982) 10 azo (1976) 10</td></td<>	ez (1981) 553 ams (1978) 549 (1980) 542 (1986) 530 (1976) 529 Jr. (1980) 522 TRIPLES (1980) 11 an (1982) 10 azo (1976) 10
5. Matt Cimo (1987) .308 5. Billy Ripken (1986) 141 5. Dallas Willia 6. Vic Rodriguez (1983) .306 6. Vic Rodriguez (1983) 140 6. Tom Eaton 7. Sherwin Cijntje (1987) .304 Reggie Sanders (1978) 140 7. Jesus Alfaro 8. Reggie Sanders (1978) .303 8. Jesus Alfaro (1983) 139 8. Billy Ripken 9. Jesus Alfaro (1982) .301 Donald Bowman (1981) 139 9. Blake Doyle 10. Blake Doyle (1976) .299 Dallas Williams (1978) 139 10. Cal Ripken 1. Vic Rodriguez (1981) 169 2. Kelvin Torve (1985) 34 2. John Denm 3. Blake Doyle (1976) 158 3. Jesus Alfaro (1983) 32 Rafael Lirar 4. Jesus Alfaro (1983) 153 4. Bobby Bonner (1979) 29 4. Wayne Krer 5. Chris Padget (1986) 152 5. Cal Ripken Jr. (1980) 28 5. Jeff William 7. Jesus Alfaro (1982) 151 Don Whiting (1976) 27 John O'Rea 8. Willie Royster (1981) 149 8. Five Players Tied 26 8. Eight Player	ms (1978) 549 (1980) 542 (1983) 535 (1986) 530 (1976) 529 Jr. (1980) 522 TRIPLES (1980) 11 an (1982) 10 izo (1976) 10
6. Vic Rodriguez (1983)	(1980) 542 (1983) 535 (1986) 530 (1976) 529 Jr. (1980) 522 TRIPLES (1980) 11 an (1982) 10 zo (1976) 10
7. Sherwin Cijntje (1987) .304 Reggie Sanders (1978) 140 7. Jesus Alfard 8. Reggie Sanders (1978) .303 8. Jesus Alfaro (1983) 139 8. Billy Ripken 9. Jesus Alfaro (1982) .301 Donald Bowman (1981) 139 9. Blake Doyle 10. Blake Doyle (1976) .299 Dallas Williams (1978) 139 10. Cal Ripken HITS DOUBLES 1. Vic Rodriguez (1983) 170 1. Larry Sheets (1983) 37 1. John Shelby 2. Vic Rodriguez (1981) 169 2. Kelvin Torve (1985) 34 2. John Denm 3. Blake Doyle (1976) 158 3. Jesus Alfaro (1983) 32 Rafael Lirar 4. Jesus Alfaro (1983) 153 4. Bobby Bonner (1979) 29 4. Wayne Krer 5. Chris Padget (1986) 152 5. Cal Ripken Jr. (1980) 28 5. Jeff William Mark Corey (1977) 152 6. John Shelby (1980) 27 6. Chris Padget 7. Jesus Alfaro (1982) 151 Don Whiting (1976) 27 John O'Rea 8. Willie Royster (1981) 149 8. Five Players Tied 26 8. Eight Player </td <td>(1983) 535 (1986) 530 (1976) 529 Jr. (1980) 522 TRIPLES (1980) 11 an (1982) 10 zo (1976) 10</td>	(1983) 535 (1986) 530 (1976) 529 Jr. (1980) 522 TRIPLES (1980) 11 an (1982) 10 zo (1976) 10
8. Reggie Sanders (1978) .303 8. Jesus Alfaro (1983) 139 8. Billy Ripken 9. Jesus Alfaro (1982) .301 Donald Bowman (1981) 139 9. Blake Doyle (1976) .299 Dallas Williams (1978) 139 10. Cal Ripken 149 8. Billy Ripken 159 9. Blake Doyle (1976) 150 Donald Bowman (1981) 139 10. Cal Ripken 150 DOUBLES 1. Vic Rodriguez (1983) 170 1. Larry Sheets (1983) 37 1. John Shelby 2. Vic Rodriguez (1981) 169 2. Kelvin Torve (1985) 34 2. John Denm 158 3. Jesus Alfaro (1983) 32 Rafael Lirar 159 A. Jesus Alfaro (1983) 153 4. Bobby Bonner (1979) 29 4. Wayne Krer 159 5. Chris Padget (1986) 152 5. Cal Ripken Jr. (1980) 28 5. Jeff William 159 Mark Corey (1977) 152 6. John Shelby (1980) 27 6. Chris Padget (1982) 151 Don Whiting (1976) 27 John O'Rea 159 North Player 150	(1986) 530 (1976) 529 Jr. (1980) 522 TRIPLES (1980) 11 an (1982) 10 izo (1976) 10
9. Jesus Alfaro (1982) .301 Donald Bowman (1981) 139 9. Blake Doyle (1976) .299 Dallas Williams (1978) 139 10. Cal Ripken HITS DOUBLES 1. Vic Rodriguez (1983) 170 1. Larry Sheets (1983) 37 1. John Shelby 2. Vic Rodriguez (1981) 169 2. Kelvin Torve (1985) 34 2. John Denm 3. Blake Doyle (1976) 158 3. Jesus Alfaro (1983) 32 Rafael Lirar 4. Jesus Alfaro (1983) 153 4. Bobby Bonner (1979) 29 4. Wayne Krer 5. Chris Padget (1986) 152 5. Cal Ripken Jr. (1980) 28 5. Jeff William Mark Corey (1977) 152 6. John Shelby (1980) 27 6. Chris Padget (1982) 3. Jesus Alfaro (1982) 151 Don Whiting (1976) 27 John O'Rea 8. Willie Royster (1981) 149 8. Five Players Tied 26 8. Eight Player 5. Tom Chism (1977) 147	TRIPLES (1980) 1 (1980) 1 (1980) 1 (1980) 1 (1982) 1 (1976) 1 (1976) 1 (1976)
DOUBLES DOUBLES 139 10. Cal Ripken 150 10. Cal Ripken	TRIPLES (1980) 11 an (1982) 10 zo (1976) 10
HITS DOUBLES 1. Vic Rodriguez (1983) 2. Vic Rodriguez (1981) 3. Blake Doyle (1976) 4. Jesus Alfaro (1983) 5. Chris Padget (1986) Mark Corey (1977) 7. Jesus Alfaro (1982) 8. Willie Royster (1981) 9. Tom Chism (1977) 152 DOUBLES 1. Larry Sheets (1983) 37 1. John Shelby 2. Kelvin Torve (1985) 34 2. John Denm 28 28 Alfaro (1983) 39 40 20 41 42 43 44 45 45 46 46 47 47 48 48 48 48 48 48 48 48 48 48 48 48 48	TRIPLES (1980) 11 an (1982) 10 azo (1976) 10
1. Vic Rodriguez (1983) 170 1. Larry Sheets (1983) 37 1. John Shelby 2. Vic Rodriguez (1981) 169 2. Kelvin Torve (1985) 34 2. John Denm 3. Blake Doyle (1976) 158 3. Jesus Alfaro (1983) 32 Rafael Lirar 4. Jesus Alfaro (1983) 153 4. Bobby Bonner (1979) 29 4. Wayne Krer 5. Chris Padget (1986) 152 5. Cal Ripken Jr. (1980) 28 5. Jeff William Mark Corey (1977) 152 6. John Shelby (1980) 27 6. Chris Padge 7. Jesus Alfaro (1982) 151 Don Whiting (1976) 27 John O'Rea 8. Willie Royster (1981) 149 8. Five Players Tied 26 8. Eight Playe 9. Tom Chism (1977) 147	/ (1980) 11 an (1982) 10 zo (1976) 10
1. Vic Rodriguez (1983) 170 1. Larry Sheets (1983) 37 1. John Shelby 2. Vic Rodriguez (1981) 169 2. Kelvin Torve (1985) 34 2. John Denm 3. Blake Doyle (1976) 158 3. Jesus Alfaro (1983) 32 Rafael Lirar 4. Jesus Alfaro (1983) 153 4. Bobby Bonner (1979) 29 4. Wayne Krer 5. Chris Padget (1986) 152 5. Cal Ripken Jr. (1980) 28 5. Jeff William Mark Corey (1977) 152 6. John Shelby (1980) 27 6. Chris Padge 7. Jesus Alfaro (1982) 151 Don Whiting (1976) 27 John O'Rea 8. Willie Royster (1981) 149 8. Five Players Tied 26 8. Eight Playe 9. Tom Chism (1977) 147	/ (1980) 11 an (1982) 10 zo (1976) 10
2. Vic Rodriguez (1981) 169 2. Kelvin Torve (1985) 34 2. John Denm 3. Blake Doyle (1976) 158 3. Jesus Alfaro (1983) 32 Rafael Lirar 4. Jesus Alfaro (1983) 153 4. Bobby Bonner (1979) 29 4. Wayne Krer 5. Chris Padget (1986) 152 5. Cal Ripken Jr. (1980) 28 5. Jeff William Mark Corey (1977) 152 6. John Shelby (1980) 27 6. Chris Padge 7. Jesus Alfaro (1982) 151 Don Whiting (1976) 27 John O'Rea 8. Willie Royster (1981) 149 8. Five Players Tied 26 8. Eight Playe 9. Tom Chism (1977) 147	an (1982) 10 zo (1976) 10
3. Blake Doyle (1976) 158 3. Jesus Alfaro (1983) 32 Rafael Lirar 4. Jesus Alfaro (1983) 153 4. Bobby Bonner (1979) 29 4. Wayne Krer 5. Chris Padget (1986) 152 5. Cal Ripken Jr. (1980) 28 5. Jeff William Mark Corey (1977) 152 6. John Shelby (1980) 27 6. Chris Padge 7. Jesus Alfaro (1982) 151 Don Whiting (1976) 27 John O'Rea 8. Willie Royster (1981) 149 8. Five Players Tied 26 8. Eight Playe 9. Tom Chism (1977) 147	zo (1976) 10
4. Jesus Alfaro (1983) 153 4. Bobby Bonner (1979) 29 4. Wayne Krer 5. Chris Padget (1986) 152 5. Cal Ripken Jr. (1980) 28 5. Jeff William Mark Corey (1977) 152 6. John Shelby (1980) 27 6. Chris Padge 7. Jesus Alfaro (1982) 151 Don Whiting (1976) 27 John O'Rea 8. Willie Royster (1981) 149 8. Five Players Tied 26 8. Eight Playe 9. Tom Chism (1977) 147	
5. Chris Padget (1986) 152 5. Cal Ripken Jr. (1980) 28 5. Jeff William Mark Corey (1977) 152 6. John Shelby (1980) 27 6. Chris Padge 7. Jesus Alfaro (1982) 151 Don Whiting (1976) 27 John O'Rea 8. Willie Royster (1981) 149 8. Five Players Tied 26 8. Eight Player 9. Tom Chism (1977) 147	10 11 10 1 1 1 1 1 1 1 1 1 1 1 1 1 1 1
Mark Corey (1977) 152 6. John Shelby (1980) 27 6. Chris Padge 7. Jesus Alfaro (1982) 151 Don Whiting (1976) 27 John O'Rea 8. Willie Royster (1981) 149 8. Five Players Tied 26 8. Eight Playe 9. Tom Chism (1977) 147	
7. Jesus Alfaro (1982) 151 Don Whiting (1976) 27 John O'Rea 8. Willie Royster (1981) 149 8. Five Players Tied 26 8. Eight Playe 9. Tom Chism (1977) 147	
8. Willie Royster (1981) 149 8. Five Players Tied 26 8. Eight Players 9. Tom Chism (1977) 147	
9. Tom Chism (1977) 147	
	rs Tied 6
10 IWO Players fied 145	
HOME RUNS RBI RL	INS SCORED
1. Tom Dodd (1987) 37 1. Tom Dodd (1987) 127 1. Tom Dodd (1987) 99
2. Willie Royster (1981) 31 2. tom Dodd (1986) 100 2. Willie Royst	er (1981) 98
3. Tom Dodd (1986) 28 3. Chris Padgett (1986) 96 3. John Denm	
Drungo Hazewood (1980) 28 4. Dave Falcone (1987) 92 4. Tom Eaton	
5. Larry Sheets (1983) 25 5. Willie Royster (1981) 88 5. Cal Ripken	· ,
Cal Ripken Jr. (1980) 25 6. Larry Sheets (1983) 87 6. Jerry Holtz	
7. Chris Padgett (1986) 22 7. Jesus Alfaro (1983) 82 7. Jesus Alfaro	T
Ricky Jones (1985) 22 Donald Bowman (1981) 82 8. Kelvin Torve	
9. Drungo Hazewood (1979) 21 9. Al Pardo (1984) 81 9. Dan Logan	,
Dan Logan (1979) 21 10. Two Players Tied 80 10. Two Players	
STOLEN DASES MALKS	TRIKEOUTS
STULEN BASES WALKS S	
	• ,
1. John Denman (1982) 58 1. Jerry Holtz (1986) 111 1. Drungo Haz	an (1982) 173
1. John Denman (1982) 58 1. Jerry Holtz (1986) 111 1. Drungo Haz 2. Willie Royster (1981) 53 2. Jesus Alfaro (1884) 99 2. John Denm	• •
1. John Denman (1982) 58 1. Jerry Holtz (1986) 111 1. Drungo Haz 2. Willie Royster (1981) 53 2. Jesus Alfaro (1884) 99 2. John Denm 3. Tom Eaton (1980) 52 3. Drungo Hazewood (1982) 98 3. Drungo Hazewood (1982)	ewood (1982) 143
1. John Denman (1982) 58 1. Jerry Holtz (1986) 111 1. Drungo Haz 2. Willie Royster (1981) 53 2. Jesus Alfaro (1884) 99 2. John Denm 3. Tom Eaton (1980) 52 3. Drungo Hazewood (1982) 98 3. Drungo Hazewood (1982) 4. Steven Greene (1979) 49 4. Jesus Alfaro (1982) 86 4. Drungo Hazewood (1982)	ewood (1982) 143 ewood (1979) 137
1. John Denman (1982) 58 1. Jerry Holtz (1986) 111 1. Drungo Haze 2. Willie Royster (1981) 53 2. Jesus Alfaro (1884) 99 2. John Denm 3. Tom Eaton (1980) 52 3. Drungo Hazewood (1982) 98 3. Drungo Haze 4. Steven Greene (1979) 49 4. Jesus Alfaro (1982) 86 4. Drungo Haze 5. John Shelby (1980) 34 5. Reggie Sanders (1978) 85 5. John Shelby	ewood (1982) 143 ewood (1979) 137 / (1980) 122
1. John Denman (1982) 58 1. Jerry Holtz (1986) 111 1. Drungo Haz 2. Willie Royster (1981) 53 2. Jesus Alfaro (1884) 99 2. John Denm 3. Tom Eaton (1980) 52 3. Drungo Hazewood (1982) 98 3. Drungo Haz 4. Steven Greene (1979) 49 4. Jesus Alfaro (1982) 86 4. Drungo Haz 5. John Shelby (1980) 34 5. Reggie Sanders (1978) 85 5. John Shelby 6. Sherwin Cijntje (1987) 31 6. Tom Eaton (1980) 84 6. Willie Royst	ewood (1982) 143 ewood (1979) 137 / (1980) 122 er (1981) 120
1. John Denman (1982) 58 1. Jerry Holtz (1986) 111 1. Drungo Haze 2. Willie Royster (1981) 53 2. Jesus Alfaro (1884) 99 2. John Denm 3. Tom Eaton (1980) 52 3. Drungo Hazewood (1982) 98 3. Drungo Hazewood (1982) 4. Steven Greene (1979) 49 4. Jesus Alfaro (1982) 86 4. Drungo Hazewood (1982) 5. John Shelby (1980) 34 5. Reggie Sanders (1978) 85 5. John Shelby (1987) 6. Sherwin Cijntje (1987) 31 6. Tom Eaton (1980) 84 6. Willie Royst (1987) 7. Pete Stanicek (1987) 30 7. Drungo Hazewood (1981) 80 7. Russell Bre	ewood (1982) 143 ewood (1979) 137 / (1980) 122 er (1981) 120 tt (1979) 111
1. John Denman (1982) 58 1. Jerry Holtz (1986) 111 1. Drungo Haz 2. Willie Royster (1981) 53 2. Jesus Alfaro (1884) 99 2. John Denm 3. Tom Eaton (1980) 52 3. Drungo Hazewood (1982) 98 3. Drungo Haz 4. Steven Greene (1979) 49 4. Jesus Alfaro (1982) 86 4. Drungo Haz 5. John Shelby (1980) 34 5. Reggie Sanders (1978) 85 5. John Shelby 6. Sherwin Cijntje (1987) 31 6. Tom Eaton (1980) 84 6. Willie Royst	ewood (1982) 143 ewood (1979) 137 / (1980) 122 er (1981) 120 tt (1979) 111 ell (1987) 105



SINGLE SEASON PITCHING RECORDS (1976-1987)

			100) 0 (· · · · · · · · · · · · · · · · · · ·	
	GAMES PITCHED		1	GAMES STARTED			INNINGS PITCHEI	
1.	John Mitcheltree (1983)	61	1.	Allan Ramirez (1980)	29	1.	Ken Dixon (1984)	240.0
2.	Nate Snell (1984)	52		Ken Dixon (1984)	29	2.	Dave Ford (1976)	212.0
3.	Miguel Alicea (1986)	51		John Hoover (1985)	29	3.	Bryn Smith (1977)	206.0
4.	Ed Riley (1978)	50	4.	Tom Rowe (1979)	28	4.	Don Welchel (1980)	202.0
5.	Juan Arias (1981)	45		Don Welchel (1980)	28	5.	Allan Ramirez (1980)	196.0
	Richard Caldwell (1985)	45		Storm Davis (1981)	28	6.	Francisco Oliveras (86)	194.0
7.	Tony Arnold (1983)	44		John Habyan (1985)	28	7.	Nate Snell (1978)	193.0
	Richard Rice (1986)	44	8.	Five Pitchers Tied	27	8.	John Habyan (1985)	189.2
9.	Bob Long (1987)	43				9.	Storm Davis (1981)	187.0
10.	Two Pitchers Tied	42				10.	Joe Kucharski (1983)	185.2
	WINS			LOSSES			SAVES	
1.	Dave Ford (1976)	17	1.	John Hoover (1985)	16	1.	Randy Miller (1976)	19
2.	Ken Dixon (1980)	16	2.	Will George (1980)	14	2.	Billy Presley (1979)	18
۷.	Allan Ramirez (1984)	16	۷.	Francisco Oliveras (1983)	14	3.	Nate Snell (1984)	17
1	Bryn Smith (1977)	15		Tom Rowe (1979)			, ,	16
4. 5.	Storm Davis (1981)	15	5.	Joe Kucharski (1983)	14 13	4. 5.	Bob Long (1987) Tony Arnold (1983)	12
		13	5.	' '	13	6.	•	12 11
6.	Don Welchel (1981)		7	Nate Snell (1978)			Ed Riley (1978)	
0	John Habyan (1985)	13	7.	Mike Darr (1976)	12	7.	Scott Stranski (1986)	10
8.	Four Pitchers Tied	12		Tom Rowe (1982)	12		Bill Swaggerty (1981)	10
				Pete Torrez (1980) Don Welchel (1980)	12 12	9.	Russell Pensiero (1980) Three Pitchers Tied	9 8
				LUTO ALL OVACED			EADNED DUNG	
	ERA (MIN. 114 IP)	0.00	1	HITS ALLOWED	045	14	EARNED RUNS	400
1.	Sammy Stewart (1977)	2.08	1.	Storm Davis (1981)	215	1.	Mike Raczka (1986)	102
2.	Dave Ford (1976)	2.50	2.	Don Welchel (1980)	210	2.	John Hoover (1985)	96
3.	Russell Pensiero (1980)	2.67	3.	Tom Rowe (1979)	200	3.	Tom Rowe (1979)	93
4.	Jose Bastian (1978)	2.71	4.	Ken Dixon (1984)	198	4.	Francisco Oliveras (80)	90
5.	Bryn Smith (1977)	2.75	5.	Bryn Smith (1977)	195	5.	Michael Pagnozzi (1976)	87
6.	Ken Dixon (1984)	2.85	6.	Nate Snell (1978)	193	6.	Will George (1980)	81
7.	Don Welchel (1980)	2.90	7.	Dave Ford (1976)	188		Joe Kucharski (1983)	81
8.	Don Welchel (1981)	2.91		Will George (1980)	188	8.	Joe Kucharski (1986)	80
9.	Allan Ramirez (1980)	2.98	9.	John Hoover (1985)	186	, -	Tom Rowe (1980)	80
10.	Eric Bell (1986)	3.05	10.	Francisco Oliveras (86)	185	10.	Ricky Mayo (1978	79
	RUNS ALLOWED			STRIKEOUTS			WALKS	
1.	Mike Raczka (1986)	114	1.	Ken Dixon (1984)	211	1.	Mike Darr (1976)	120
2.	Tom Rowe (1979)	113	2.	Allan Ramirez (1980)	160	2.	Michael Pagnozzi (1976)	119
3.	Francisco Oliveras (86)	112	3.	John Hoover (1985)	128	3.	Mike Raczka (1986)	92
4.	John Hoover (1985)	106	4.	Francisco Oliveras (80)	127	-	Allan Ramirez (1980)	92
5.	Will George (1980)	101	5.	John Habyan (1985)	123	5.	John Habyan (1985)	90
٠.	Tom Rowe (1982)	101	6.	Dave Ford (1976)	121	6.	John Hoover (1985)	81
7.	Chuck Stanhope (1987)	99	7.	Storm Davis (1981)	119	-	Michael Pagnozzi (1977)	81
8.	Joe Kucharski (1983)	97	8.	Mark Smith (1981)	113	8.	Ricky Mayo (1978)	79
9.	Michael Pagnozzi (1976)	95	9.	Mike Raczka (1986)	107] .	Pete Torrez (1978)	79
	Francisco Oliveras (83)	94		Michael Pagnozzi (1976)	106	10	Ken dixon (1984)	78
10.	i rancisco Oliveras (03)	34	10.	wiichaen agnozzi (1970)	100	10.	Non dixon (1304)	70



CAREER BATTING RECORDS (1976-1987)

	AVERAGE (Min. 389 P.	A)		GAMES			AT-BATS		
1.	Chris Padget (1986)	.324	1.	Drungo Hazewood (79-82)	505	1.	Drungo Hazewood (79-82)	1688	
2.	Pete Stanicek (1987)	.315	2.	Jesus Alfaro (1982-84)	422	2.	Jesus Alfaro (1982-84)	1511	
3.	Tom Dodd (1985-87)	.305	3.	John Denman (1980-83)	378	3.	Vic Rodriguez (1980-83)	1354	
4.	Sherwin Cijntje (1987)	.304	4.	Dave Falcone (83-84; 86-87)	369	4.	John Denman (1980-83)	1313	
5.	Reggie Sanders (1978)	.303	5.	Ron Salcedo (1984-87)	352	5.	Dave Falcone (83-84; 86-87)	1258	
6.	Blake Doyle (1976)	.299	6.	Vic Rodriguez (1980-83)	344	6.	Ron Salcedo (1984-87)	1255	
7.	Tom Chism (1977)	.298	7.	Tom Dodd (1985-87)	326	7.	Tom Dodd (1985-87)	1180	
8.	Joe Redfield (1986)	.297	8.	Dave Huppert (1978-80; 82)	316	8.	Jeff Schaefer (1982-85)	1077	
	Vic Rodriguez (1980-83)	.297	9.	Robert Whitfield (1979-83)	308	9.	Dallas Williams (1978-79)	1068	
10	Mark Corey (1977; '82)	.296	10.	Jeff Schaefer (1982-85)	305	10.	Willie Royster (1978-81)	1042	
	HITS			DOUBLES			TRIPLES		
1		422	1		Q1	1		10	
1.	Jesus Alfaro (1982-84)	422	1.	Jesus Alfaro (1982-84)	81	1.	John Denman (1980-83)	18 15	
2.	Drungo Hazewood (79-82)	420	2.	Dave Falcone (83-84; 86-87)	72 66	2.	John Shelby (1980-81)	15 14	
3.	Vic Rodriguez (1980-83)	402	3.	Ron Salcedo (1984-87)	66	3.	Drungo Hazewood (79-82)	14	
4.	Tom Dodd (1985-87)	360	4.	Vic Rodriguez (1980-83)	61	4.	Johnny Tutt (1982-85)	11	
5.	Dave Falcone (83-84; 86-87)	352		Tom Dodd (1985-87)	61	5.	Jerry Holtz (1986-87)	10	
6.	John Denman (1980-83)	331	6.	Drungo Hazewood (79-82)	56		Matt Cimo (1986-87)	10	
7.	Ron Salcedo (1984-87)	318	7.	John Denman (1980-83)	52		Jeff Williams (1983-84)	10	
8.	Dallas Williams (1978-79)	289	8.	Willie Royster (1978-81)	45		Tom Dodd (1985-87)	10	
9.	Ricky Jones (1981; 85; 87)	272	9.	Ricky Jones (1981; 85; 87)	43		Henry Flesh (1977-78)	10	
10.	Willie Royster (1978-81)	269	10.	Two Players Tied	42		Rafael Liranzo (1986)	10	
	HOME RUNS			RBI			RUNS SCORED		
1.	HOME RUNS Tom Dodd (1985-87)	82	1.	RBI Tom Dodd (1985-87)	279	1.	RUNS SCORED Drungo Hazewood (79-82)	278	
1. 2.		82 79	1.		279 248	1.		278 225	
	Tom Dodd (1985-87) Drungo Hazewood (79-82)			Tom Dodd (1985-87)			Drungo Hazewood (79-82)		
2.	Tom Dodd (1985-87) Drungo Hazewood (79-82) John Stefero (1982-85)	79 47	2.	Tom Dodd (1985-87) Drungo Hazewood (79-82)	248	2.	Drungo Hazewood (79-82) Tom Dodd (1985-87)	225	
2. 3.	Tom Dodd (1985-87) Drungo Hazewood (79-82) John Stefero (1982-85) Ricky Jones (1981; 85; 87)	79	2.	Tom Dodd (1985-87) Drungo Hazewood (79-82) Dave Falcone (83-84; 86-87) Jesus Alfaro (1982-84)	248 206	2. 3.	Drungo Hazewood (79-82) Tom Dodd (1985-87) Jesus Alfaro (1982-84)	225 223	
2. 3.	Tom Dodd (1985-87) Drungo Hazewood (79-82) John Stefero (1982-85) Ricky Jones (1981; 85; 87) Willie Royster (1978-81)	79 47 45 45	2. 3.	Tom Dodd (1985-87) Drungo Hazewood (79-82) Dave Falcone (83-84; 86-87)	248 206 206	2. 3. 4.	Drungo Hazewood (79-82) Tom Dodd (1985-87) Jesus Alfaro (1982-84) Dave Falcone (83-84; 86-87)	225 223 205	
2. 3. 4.	Tom Dodd (1985-87) Drungo Hazewood (79-82) John Stefero (1982-85) Ricky Jones (1981; 85; 87) Willie Royster (1978-81) Jesus Alfaro (1982-84)	79 47 45 45 42	2.3.5.	Tom Dodd (1985-87) Drungo Hazewood (79-82) Dave Falcone (83-84; 86-87) Jesus Alfaro (1982-84) Vic Rodriguez (1980-83) Ron Salcedo (1984-87)	248 206 206 164	2. 3. 4. 5.	Drungo Hazewood (79-82) Tom Dodd (1985-87) Jesus Alfaro (1982-84) Dave Falcone (83-84; 86-87) John Denman (1980-83) Ron Salcedo (1984-87)	225 223 205 195	
 2. 3. 4. 6. 7. 	Tom Dodd (1985-87) Drungo Hazewood (79-82) John Stefero (1982-85) Ricky Jones (1981; 85; 87) Willie Royster (1978-81) Jesus Alfaro (1982-84) Donald Bowman (1981-82)	79 47 45 45 42 40	2.3.5.6.	Tom Dodd (1985-87) Drungo Hazewood (79-82) Dave Falcone (83-84; 86-87) Jesus Alfaro (1982-84) Vic Rodriguez (1980-83) Ron Salcedo (1984-87) Willie Royster (1978-81)	248 206 206 164 162 156	2. 3. 4. 5. 6.	Drungo Hazewood (79-82) Tom Dodd (1985-87) Jesus Alfaro (1982-84) Dave Falcone (83-84; 86-87) John Denman (1980-83) Ron Salcedo (1984-87) Vic Rodriguez (1980-83)	225 223 205 195 182 169	
 3. 4. 7. 8. 	Tom Dodd (1985-87) Drungo Hazewood (79-82) John Stefero (1982-85) Ricky Jones (1981; 85; 87) Willie Royster (1978-81) Jesus Alfaro (1982-84) Donald Bowman (1981-82) Dave Falcone (83-84; 86-87)	79 47 45 45 42 40 39	 2. 3. 6. 7. 	Tom Dodd (1985-87) Drungo Hazewood (79-82) Dave Falcone (83-84; 86-87) Jesus Alfaro (1982-84) Vic Rodriguez (1980-83) Ron Salcedo (1984-87) Willie Royster (1978-81) John Denman (1980-83)	248 206 206 164 162 156 153	2. 3. 4. 5. 6. 7.	Drungo Hazewood (79-82) Tom Dodd (1985-87) Jesus Alfaro (1982-84) Dave Falcone (83-84; 86-87) John Denman (1980-83) Ron Salcedo (1984-87) Vic Rodriguez (1980-83) Willie Royster (1978-81)	225 223 205 195 182 169 163	
 2. 3. 4. 6. 7. 	Tom Dodd (1985-87) Drungo Hazewood (79-82) John Stefero (1982-85) Ricky Jones (1981; 85; 87) Willie Royster (1978-81) Jesus Alfaro (1982-84) Donald Bowman (1981-82) Dave Falcone (83-84; 86-87) John Denman (1980-83)	79 47 45 45 42 40	 2. 3. 6. 7. 8. 9. 	Tom Dodd (1985-87) Drungo Hazewood (79-82) Dave Falcone (83-84; 86-87) Jesus Alfaro (1982-84) Vic Rodriguez (1980-83) Ron Salcedo (1984-87) Willie Royster (1978-81)	248 206 206 164 162 156	2. 3. 4. 5. 6. 7. 8. 9.	Drungo Hazewood (79-82) Tom Dodd (1985-87) Jesus Alfaro (1982-84) Dave Falcone (83-84; 86-87) John Denman (1980-83) Ron Salcedo (1984-87) Vic Rodriguez (1980-83)	225 223 205 195 182 169	
 3. 4. 7. 8. 9. 	Tom Dodd (1985-87) Drungo Hazewood (79-82) John Stefero (1982-85) Ricky Jones (1981; 85; 87) Willie Royster (1978-81) Jesus Alfaro (1982-84) Donald Bowman (1981-82) Dave Falcone (83-84; 86-87) John Denman (1980-83) Two Players Tied	79 47 45 45 42 40 39 37	 2. 3. 6. 7. 8. 9. 	Tom Dodd (1985-87) Drungo Hazewood (79-82) Dave Falcone (83-84; 86-87) Jesus Alfaro (1982-84) Vic Rodriguez (1980-83) Ron Salcedo (1984-87) Willie Royster (1978-81) John Denman (1980-83) Ricky Jones (1981; 85; 87) Donald Bowman (1981-82)	248 206 206 164 162 156 153 145	2. 3. 4. 5. 6. 7. 8. 9.	Drungo Hazewood (79-82) Tom Dodd (1985-87) Jesus Alfaro (1982-84) Dave Falcone (83-84; 86-87) John Denman (1980-83) Ron Salcedo (1984-87) Vic Rodriguez (1980-83) Willie Royster (1978-81) Jerry Holtz (1986-87) Ricky Jones (1981; 85; 87)	225 223 205 195 182 169 163 160	
2. 3. 4. 6. 7. 8. 9. 10.	Tom Dodd (1985-87) Drungo Hazewood (79-82) John Stefero (1982-85) Ricky Jones (1981; 85; 87) Willie Royster (1978-81) Jesus Alfaro (1982-84) Donald Bowman (1981-82) Dave Falcone (83-84; 86-87) John Denman (1980-83) Two Players Tied	79 47 45 45 42 40 39 37 34	2. 3. 5. 6. 7. 8. 9. 10.	Tom Dodd (1985-87) Drungo Hazewood (79-82) Dave Falcone (83-84; 86-87) Jesus Alfaro (1982-84) Vic Rodriguez (1980-83) Ron Salcedo (1984-87) Willie Royster (1978-81) John Denman (1980-83) Ricky Jones (1981; 85; 87) Donald Bowman (1981-82) WALKS	248 206 206 164 162 156 153 145 143	2. 3. 4. 5. 6. 7. 8. 9.	Drungo Hazewood (79-82) Tom Dodd (1985-87) Jesus Alfaro (1982-84) Dave Falcone (83-84; 86-87) John Denman (1980-83) Ron Salcedo (1984-87) Vic Rodriguez (1980-83) Willie Royster (1978-81) Jerry Holtz (1986-87) Ricky Jones (1981; 85; 87)	225 223 205 195 182 169 163 160 155	
2. 3. 4. 6. 7. 8. 9. 10.	Tom Dodd (1985-87) Drungo Hazewood (79-82) John Stefero (1982-85) Ricky Jones (1981; 85; 87) Willie Royster (1978-81) Jesus Alfaro (1982-84) Donald Bowman (1981-82) Dave Falcone (83-84; 86-87) John Denman (1980-83) Two Players Tied STOLEN BASES John Denman (1980-83)	79 47 45 45 42 40 39 37 34	2. 3. 5. 6. 7. 8. 9. 10.	Tom Dodd (1985-87) Drungo Hazewood (79-82) Dave Falcone (83-84; 86-87) Jesus Alfaro (1982-84) Vic Rodriguez (1980-83) Ron Salcedo (1984-87) Willie Royster (1978-81) John Denman (1980-83) Ricky Jones (1981; 85; 87) Donald Bowman (1981-82) WALKS Drungo Hazewood (79-82)	248 206 206 164 162 156 153 145 143	2. 3. 4. 5. 6. 7. 8. 9. 10.	Drungo Hazewood (79-82) Tom Dodd (1985-87) Jesus Alfaro (1982-84) Dave Falcone (83-84; 86-87) John Denman (1980-83) Ron Salcedo (1984-87) Vic Rodriguez (1980-83) Willie Royster (1978-81) Jerry Holtz (1986-87) Ricky Jones (1981; 85; 87) STRIKEOUTS Drungo Hazewood (79-82)	225 223 205 195 182 169 163 160 155	
2. 3. 4. 6. 7. 8. 9. 10.	Tom Dodd (1985-87) Drungo Hazewood (79-82) John Stefero (1982-85) Ricky Jones (1981; 85; 87) Willie Royster (1978-81) Jesus Alfaro (1982-84) Donald Bowman (1981-82) Dave Falcone (83-84; 86-87) John Denman (1980-83) Two Players Tied STOLEN BASES John Denman (1980-83) Drungo Hazewood (79-82)	79 47 45 45 42 40 39 37 34	2. 3. 5. 6. 7. 8. 9. 10.	Tom Dodd (1985-87) Drungo Hazewood (79-82) Dave Falcone (83-84; 86-87) Jesus Alfaro (1982-84) Vic Rodriguez (1980-83) Ron Salcedo (1984-87) Willie Royster (1978-81) John Denman (1980-83) Ricky Jones (1981; 85; 87) Donald Bowman (1981-82) WALKS Drungo Hazewood (79-82) Jesus Alfaro (1982-84)	248 206 206 164 162 156 153 145 143	2. 3. 4. 5. 6. 7. 8. 9. 10.	Drungo Hazewood (79-82) Tom Dodd (1985-87) Jesus Alfaro (1982-84) Dave Falcone (83-84; 86-87) John Denman (1980-83) Ron Salcedo (1984-87) Vic Rodriguez (1980-83) Willie Royster (1978-81) Jerry Holtz (1986-87) Ricky Jones (1981; 85; 87) STRIKEOUTS Drungo Hazewood (79-82) John Denman (1980-83)	225 223 205 195 182 169 163 160 155	
2. 3. 4. 6. 7. 8. 9. 10.	Tom Dodd (1985-87) Drungo Hazewood (79-82) John Stefero (1982-85) Ricky Jones (1981; 85; 87) Willie Royster (1978-81) Jesus Alfaro (1982-84) Donald Bowman (1981-82) Dave Falcone (83-84; 86-87) John Denman (1980-83) Two Players Tied STOLEN BASES John Denman (1980-83) Drungo Hazewood (79-82) Tom Eaton (1979-80)	79 47 45 45 42 40 39 37 34 111 83 77	2. 3. 5. 6. 7. 8. 9. 10.	Tom Dodd (1985-87) Drungo Hazewood (79-82) Dave Falcone (83-84; 86-87) Jesus Alfaro (1982-84) Vic Rodriguez (1980-83) Ron Salcedo (1984-87) Willie Royster (1978-81) John Denman (1980-83) Ricky Jones (1981; 85; 87) Donald Bowman (1981-82) WALKS Drungo Hazewood (79-82) Jesus Alfaro (1982-84) Dave Falcone (83-84; 86-87)	248 206 206 164 162 156 153 145 143	2. 3. 4. 5. 6. 7. 8. 9. 10.	Drungo Hazewood (79-82) Tom Dodd (1985-87) Jesus Alfaro (1982-84) Dave Falcone (83-84; 86-87) John Denman (1980-83) Ron Salcedo (1984-87) Vic Rodriguez (1980-83) Willie Royster (1978-81) Jerry Holtz (1986-87) Ricky Jones (1981; 85; 87) STRIKEOUTS Drungo Hazewood (79-82) John Denman (1980-83) Willie Royster (1978-81)	225 223 205 195 182 169 163 160 155	
2. 3. 4. 6. 7. 8. 9. 10.	Tom Dodd (1985-87) Drungo Hazewood (79-82) John Stefero (1982-85) Ricky Jones (1981; 85; 87) Willie Royster (1978-81) Jesus Alfaro (1982-84) Donald Bowman (1981-82) Dave Falcone (83-84; 86-87) John Denman (1980-83) Two Players Tied STOLEN BASES John Denman (1980-83) Drungo Hazewood (79-82) Tom Eaton (1979-80) Willie Royster (1978-81)	79 47 45 45 42 40 39 37 34 111 83 77 71	2. 3. 5. 6. 7. 8. 9. 10.	Tom Dodd (1985-87) Drungo Hazewood (79-82) Dave Falcone (83-84; 86-87) Jesus Alfaro (1982-84) Vic Rodriguez (1980-83) Ron Salcedo (1984-87) Willie Royster (1978-81) John Denman (1980-83) Ricky Jones (1981; 85; 87) Donald Bowman (1981-82) WALKS Drungo Hazewood (79-82) Jesus Alfaro (1982-84) Dave Falcone (83-84; 86-87) Ron Salcedo (1984-87)	248 206 206 164 162 156 153 145 143	2. 3. 4. 5. 6. 7. 8. 9. 10.	Drungo Hazewood (79-82) Tom Dodd (1985-87) Jesus Alfaro (1982-84) Dave Falcone (83-84; 86-87) John Denman (1980-83) Ron Salcedo (1984-87) Vic Rodriguez (1980-83) Willie Royster (1978-81) Jerry Holtz (1986-87) Ricky Jones (1981; 85; 87) STRIKEOUTS Drungo Hazewood (79-82) John Denman (1980-83) Willie Royster (1978-81) John Stefero (1982-85)	225 223 205 195 182 169 163 160 155	
2. 3. 4. 6. 7. 8. 9. 10.	Tom Dodd (1985-87) Drungo Hazewood (79-82) John Stefero (1982-85) Ricky Jones (1981; 85; 87) Willie Royster (1978-81) Jesus Alfaro (1982-84) Donald Bowman (1981-82) Dave Falcone (83-84; 86-87) John Denman (1980-83) Two Players Tied STOLEN BASES John Denman (1980-83) Drungo Hazewood (79-82) Tom Eaton (1979-80) Willie Royster (1978-81) John Shelby (1980-81)	79 47 45 45 42 40 39 37 34 111 83 77 71 58	2. 3. 5. 6. 7. 8. 9. 10.	Tom Dodd (1985-87) Drungo Hazewood (79-82) Dave Falcone (83-84; 86-87) Jesus Alfaro (1982-84) Vic Rodriguez (1980-83) Ron Salcedo (1984-87) Willie Royster (1978-81) John Denman (1980-83) Ricky Jones (1981; 85; 87) Donald Bowman (1981-82) WALKS Drungo Hazewood (79-82) Jesus Alfaro (1982-84) Dave Falcone (83-84; 86-87) Ron Salcedo (1984-87) Jerry Holtz (1986-87)	248 206 206 164 162 156 153 145 143 307 240 202 195 176	2. 3. 4. 5. 6. 7. 8. 9. 10.	Drungo Hazewood (79-82) Tom Dodd (1985-87) Jesus Alfaro (1982-84) Dave Falcone (83-84; 86-87) John Denman (1980-83) Ron Salcedo (1984-87) Vic Rodriguez (1980-83) Willie Royster (1978-81) Jerry Holtz (1986-87) Ricky Jones (1981; 85; 87) STRIKEOUTS Drungo Hazewood (79-82) John Denman (1980-83) Willie Royster (1978-81) John Stefero (1982-85) Dave Falcone (83-84; 86-87)	225 223 205 195 182 169 163 160 155	
2. 3. 4. 6. 7. 8. 9. 10. 1. 2. 3. 4.	Tom Dodd (1985-87) Drungo Hazewood (79-82) John Stefero (1982-85) Ricky Jones (1981; 85; 87) Willie Royster (1978-81) Jesus Alfaro (1982-84) Donald Bowman (1981-82) Dave Falcone (83-84; 86-87) John Denman (1980-83) Two Players Tied STOLEN BASES John Denman (1980-83) Drungo Hazewood (79-82) Tom Eaton (1979-80) Willie Royster (1978-81)	79 47 45 45 42 40 39 37 34 111 83 77 71	2. 3. 5. 6. 7. 8. 9. 10. 1. 2. 3. 4. 5. 6.	Tom Dodd (1985-87) Drungo Hazewood (79-82) Dave Falcone (83-84; 86-87) Jesus Alfaro (1982-84) Vic Rodriguez (1980-83) Ron Salcedo (1984-87) Willie Royster (1978-81) John Denman (1980-83) Ricky Jones (1981; 85; 87) Donald Bowman (1981-82) WALKS Drungo Hazewood (79-82) Jesus Alfaro (1982-84) Dave Falcone (83-84; 86-87) Ron Salcedo (1984-87)	248 206 206 164 162 156 153 145 143	2. 3. 4. 5. 6. 7. 8. 9. 10. 11. 2. 3. 4.	Drungo Hazewood (79-82) Tom Dodd (1985-87) Jesus Alfaro (1982-84) Dave Falcone (83-84; 86-87) John Denman (1980-83) Ron Salcedo (1984-87) Vic Rodriguez (1980-83) Willie Royster (1978-81) Jerry Holtz (1986-87) Ricky Jones (1981; 85; 87) STRIKEOUTS Drungo Hazewood (79-82) John Denman (1980-83) Willie Royster (1978-81) John Stefero (1982-85)	225 223 205 195 182 169 163 160 155	
2. 3. 4. 6. 7. 8. 9. 10. 1. 2. 3. 4. 5.	Tom Dodd (1985-87) Drungo Hazewood (79-82) John Stefero (1982-85) Ricky Jones (1981; 85; 87) Willie Royster (1978-81) Jesus Alfaro (1982-84) Donald Bowman (1981-82) Dave Falcone (83-84; 86-87) John Denman (1980-83) Two Players Tied STOLEN BASES John Denman (1980-83) Drungo Hazewood (79-82) Tom Eaton (1979-80) Willie Royster (1978-81) John Shelby (1980-81)	79 47 45 45 42 40 39 37 34 111 83 77 71 58	2. 3. 5. 6. 7. 8. 9. 10. 1. 2. 3. 4. 5.	Tom Dodd (1985-87) Drungo Hazewood (79-82) Dave Falcone (83-84; 86-87) Jesus Alfaro (1982-84) Vic Rodriguez (1980-83) Ron Salcedo (1984-87) Willie Royster (1978-81) John Denman (1980-83) Ricky Jones (1981; 85; 87) Donald Bowman (1981-82) WALKS Drungo Hazewood (79-82) Jesus Alfaro (1982-84) Dave Falcone (83-84; 86-87) Ron Salcedo (1984-87) Jerry Holtz (1986-87)	248 206 206 164 162 156 153 145 143 307 240 202 195 176	2. 3. 4. 5. 6. 7. 8. 9. 10. 11. 2. 3. 4.	Drungo Hazewood (79-82) Tom Dodd (1985-87) Jesus Alfaro (1982-84) Dave Falcone (83-84; 86-87) John Denman (1980-83) Ron Salcedo (1984-87) Vic Rodriguez (1980-83) Willie Royster (1978-81) Jerry Holtz (1986-87) Ricky Jones (1981; 85; 87) STRIKEOUTS Drungo Hazewood (79-82) John Denman (1980-83) Willie Royster (1978-81) John Stefero (1982-85) Dave Falcone (83-84; 86-87)	225 223 205 195 182 169 163 160 155	
2. 3. 4. 6. 7. 8. 9. 10. 1. 2. 3. 4. 5. 6.	Tom Dodd (1985-87) Drungo Hazewood (79-82) John Stefero (1982-85) Ricky Jones (1981; 85; 87) Willie Royster (1978-81) Jesus Alfaro (1982-84) Donald Bowman (1981-82) Dave Falcone (83-84; 86-87) John Denman (1980-83) Two Players Tied STOLEN BASES John Denman (1980-83) Drungo Hazewood (79-82) Tom Eaton (1979-80) Willie Royster (1978-81) John Shelby (1980-81) Jerry Holtz (1986-87)	79 47 45 45 42 40 39 37 34 111 83 77 71 58 51	2. 3. 5. 6. 7. 8. 9. 10. 1. 2. 3. 4. 5. 6.	Tom Dodd (1985-87) Drungo Hazewood (79-82) Dave Falcone (83-84; 86-87) Jesus Alfaro (1982-84) Vic Rodriguez (1980-83) Ron Salcedo (1984-87) Willie Royster (1978-81) John Denman (1980-83) Ricky Jones (1981; 85; 87) Donald Bowman (1981-82) WALKS Drungo Hazewood (79-82) Jesus Alfaro (1982-84) Dave Falcone (83-84; 86-87) Ron Salcedo (1984-87) Jerry Holtz (1986-87) John Denman (1980-83)	248 206 206 164 162 156 153 145 143 307 240 202 195 176 171	2. 3. 4. 5. 6. 7. 8. 9. 10. 1. 2. 3. 4. 5.	Drungo Hazewood (79-82) Tom Dodd (1985-87) Jesus Alfaro (1982-84) Dave Falcone (83-84; 86-87) John Denman (1980-83) Ron Salcedo (1984-87) Vic Rodriguez (1980-83) Willie Royster (1978-81) Jerry Holtz (1986-87) Ricky Jones (1981; 85; 87) STRIKEOUTS Drungo Hazewood (79-82) John Denman (1980-83) Willie Royster (1978-81) John Stefero (1982-85) Dave Falcone (83-84; 86-87) Jesus Alfaro (1982-84)	225 223 205 195 182 169 163 160 155 554 381 240 205 203 203	
2. 3. 4. 6. 7. 8. 9. 10. 1. 2. 3. 4. 5. 6. 7. 8. 9.	Tom Dodd (1985-87) Drungo Hazewood (79-82) John Stefero (1982-85) Ricky Jones (1981; 85; 87) Willie Royster (1978-81) Jesus Alfaro (1982-84) Donald Bowman (1981-82) Dave Falcone (83-84; 86-87) John Denman (1980-83) Two Players Tied STOLEN BASES John Denman (1980-83) Drungo Hazewood (79-82) Tom Eaton (1979-80) Willie Royster (1978-81) John Shelby (1980-81) Jerry Holtz (1986-87) Steven Greene (1979)	79 47 45 45 42 40 39 37 34 111 83 77 71 58 51 49	2. 3. 5. 6. 7. 8. 9. 10. 5. 6. 7. 8. 9. 9.	Tom Dodd (1985-87) Drungo Hazewood (79-82) Dave Falcone (83-84; 86-87) Jesus Alfaro (1982-84) Vic Rodriguez (1980-83) Ron Salcedo (1984-87) Willie Royster (1978-81) John Denman (1980-83) Ricky Jones (1981; 85; 87) Donald Bowman (1981-82) WALKS Drungo Hazewood (79-82) Jesus Alfaro (1982-84) Dave Falcone (83-84; 86-87) Ron Salcedo (1984-87) Jerry Holtz (1986-87) John Denman (1980-83) Tom Dodd (1985-87)	248 206 206 164 162 156 153 145 143 307 240 202 195 176 171 170	2. 3. 4. 5. 6. 7. 8. 9. 10. 1. 2. 3. 4. 5. 7. 8. 9.	Drungo Hazewood (79-82) Tom Dodd (1985-87) Jesus Alfaro (1982-84) Dave Falcone (83-84; 86-87) John Denman (1980-83) Ron Salcedo (1984-87) Vic Rodriguez (1980-83) Willie Royster (1978-81) Jerry Holtz (1986-87) Ricky Jones (1981; 85; 87) STRIKEOUTS Drungo Hazewood (79-82) John Denman (1980-83) Willie Royster (1978-81) John Stefero (1982-85) Dave Falcone (83-84; 86-87) Jesus Alfaro (1982-84) Tom Dodd (1985-87)	225 223 205 195 182 169 163 160 155 554 381 240 205 203 203 199	



CAREER PITCHING RECORDS (1976-1987)

	GAMES PITCHED			GAMES STARTED			INNINGS PITCHED	
1.	Francisco Oliveras (81-87)	140	1.	Francisco Oliveras (81-87)	98	1.	Francisco Oliveras (81-87)	739.1
2.	Nate Snell (78-79,81,83-84)	113	2.	Joe Kucharski (82-83;86-87)	63	2.	Don Welchel (1979-81)	449.0
<u>-</u> . 3.	Tony Arnold (1982-85)	106		Don Welchel (1979-81)	63	3.	Ken Dixon (1982-84)	446.2
). 1.	Ricky Mayo (1977-79)	93	4.	Ken Dixon (1982-84)	61	4.	Tony Arnold (1982-85)	438.1
5.	Miguel Alicea (1986-87)	88	5.	Tom Rowe (1979-80,82)	60	5.	,	425.2
).).	Billy Presley (1978-79)	86	6.	John Hoover (1985-87)	59	6.	Nate Snell (78-79;81;83-84)	400.1
'. '.	Juan Arias (1981-83)	83	7.	Michael Pagnozzi (76-78)	58	7.	Michael Pagnozzi (76-78)	390.0
3.	Pete Torrez (1977-79)	79	8.	Pete Torrez (1977-79)	53	8.	Pete Torrez (1977-79)	390.0
).).	Russell Pensiero (79-80;82)	75	9.	Will George (1979-81)	45	9.	Tom Rowe (1979-80,82)	389.1
	Joe Kucharski (82-83;86-87)	66	9.	Julian Gonzalez (80-81;83-84)	45	10.	John Hoover (1985-87)	362.0
10.	30e Nuchaiski (02-03,00-07)	00		Julian Gonzalez (60-61,63-64)	40	10.	3011111100Vel (1903-01)	302.0
	WINS			LOSSES			SAVES	
	Francisco Oliveras (81-87)	41	1.	Francisco Oliveras (81-87)	45	1.	Billy Presley (1978-79)	24
	Tony Arnold (1982-85)	30	2.	Will George (1979-81)	28	2.	Nate Snell (78-79;81;83-84)	22
	Ken Dixon (1982-84)	27		John Hoover (1985-87)	28	3.	Randy Miller (1976)	19
	Joe Kucharski (82-83;86-87)	27		Tom Rowe (1979-80,82)	28	4.	Bob Long (1987)	16
	Don Welchel (1979-81)	27		Pete Torrez (1977-79)	28		Russell Pensiero (79-80;82)	16
	Michael Pagnozzi (76-78)	25	6.	Joe Kucharski (82-83;86-87)	26	6.	Juan Arias (1981-83)	13
	Tom Rowe (1979-80,82)	25	7.	Ricky Mayo (1977-79)	25		Tony Arnold (1982-85)	13
	Nate Snell (78-79;81;83-84)	23	8.	Tony Arnold (1982-85)	23		Bill Swaggerty (1980-81)	13
	Julian Gonzalez (80-81;83-84)			Ken Dixon (1982-84)	23	9.	Ed Riley (1978)	11
	Pete Torrez (1977-79)	21		Don Welchel (1979-81)	23	10.	Scott Stranski (1986)	10
1.	ERA (Min. 180 IP) Jose Bastian (1977-79)	2.02	4	HITS ALLOWED Francisco Oliveras (81-87)	737		EARNED RUNS Francisco Oliveras (81-87)	347
	JUSE DASHAH (1977-79)						Francisco Oliveras (o 1-o7)	
		2.93	1.			1.	John Hoover (1005, 97)	
	Don Welchel (1979-81)	3.09	2.	Tony Arnold (1982-85)	481	2.	John Hoover (1985-87)	200
	Don Welchel (1979-81) Nate Snell (78-79;81;83-84)	3.09 3.10	2. 3.	Tony Arnold (1982-85) Don Welchel (1979-81)	481 466	2. 3.	Joe Kucharsi (82-83;86-87)	200 194
	Don Welchel (1979-81) Nate Snell (78-79;81;83-84) John Flinn (1976;85)	3.09 3.10 3.15	2. 3. 4.	Tony Arnold (1982-85) Don Welchel (1979-81) Tom Rowe (1979-80,82)	481 466 440	2.	Joe Kucharsi (82-83;86-87) Tony Arnold (1982-85)	200 194 188
	Don Welchel (1979-81) Nate Snell (78-79;81;83-84) John Flinn (1976;85) Allan Ramirez (1980;85)	3.09 3.10 3.15 3.26	2. 3. 4. 5.	Tony Arnold (1982-85) Don Welchel (1979-81) Tom Rowe (1979-80,82) Joe Kucharski (82-83;86-87)	481 466 440 423	2. 3. 4.	Joe Kucharsi (82-83;86-87) Tony Arnold (1982-85) Tom Rowe (1979-80,82)	200 194 188 188
	Don Welchel (1979-81) Nate Snell (78-79;81;83-84) John Flinn (1976;85) Allan Ramirez (1980;85) Ken Dixon (1982-84)	3.09 3.10 3.15 3.26 3.47	2. 3. 4. 5. 6.	Tony Arnold (1982-85) Don Welchel (1979-81) Tom Rowe (1979-80,82) Joe Kucharski (82-83;86-87) Pete Torrez (1977-79)	481 466 440 423 401	2. 3. 4.	Joe Kucharsi (82-83;86-87) Tony Arnold (1982-85) Tom Rowe (1979-80,82) Ricky Mayo (1977-79)	200 194 188 188 180
	Don Welchel (1979-81) Nate Snell (78-79;81;83-84) John Flinn (1976;85) Allan Ramirez (1980;85) Ken Dixon (1982-84) John Habyan (1984-85)	3.09 3.10 3.15 3.26 3.47 3.62	2. 3. 4. 5. 6. 7.	Tony Arnold (1982-85) Don Welchel (1979-81) Tom Rowe (1979-80,82) Joe Kucharski (82-83;86-87) Pete Torrez (1977-79) Ken Dixon (1982-84)	481 466 440 423 401 393	2. 3. 4. 6. 7.	Joe Kucharsi (82-83;86-87) Tony Arnold (1982-85) Tom Rowe (1979-80,82) Ricky Mayo (1977-79) Ken Dixon (1982-84)	200 194 188 188 180 172
	Don Welchel (1979-81) Nate Snell (78-79;81;83-84) John Flinn (1976;85) Allan Ramirez (1980;85) Ken Dixon (1982-84) John Habyan (1984-85) Russell Pensiero (79-80;82)	3.09 3.10 3.15 3.26 3.47 3.62 3.68	2. 3. 4. 5. 6. 7.	Tony Arnold (1982-85) Don Welchel (1979-81) Tom Rowe (1979-80,82) Joe Kucharski (82-83;86-87) Pete Torrez (1977-79) Ken Dixon (1982-84) John Hoover (1985-87)	481 466 440 423 401 393 389	2. 3. 4. 6. 7. 8.	Joe Kucharsi (82-83;86-87) Tony Arnold (1982-85) Tom Rowe (1979-80,82) Ricky Mayo (1977-79) Ken Dixon (1982-84) Pete Torrez (1977-79)	200 194 188 188 180 172 171
	Don Welchel (1979-81) Nate Snell (78-79;81;83-84) John Flinn (1976;85) Allan Ramirez (1980;85) Ken Dixon (1982-84) John Habyan (1984-85) Russell Pensiero (79-80;82) Brooks Carey (1979-80)	3.09 3.10 3.15 3.26 3.47 3.62 3.68 3.70	2. 3. 4. 5. 6. 7. 8. 9.	Tony Arnold (1982-85) Don Welchel (1979-81) Tom Rowe (1979-80,82) Joe Kucharski (82-83;86-87) Pete Torrez (1977-79) Ken Dixon (1982-84) John Hoover (1985-87) Nate Snell (78-79;81;83-84)	481 466 440 423 401 393 389 373	2. 3. 4. 6. 7. 8. 9.	Joe Kucharsi (82-83;86-87) Tony Arnold (1982-85) Tom Rowe (1979-80,82) Ricky Mayo (1977-79) Ken Dixon (1982-84) Pete Torrez (1977-79) Michael Pagnozzi (76-78)	200 194 188 188 180 172 171 161
). 3. 5. 5.	Don Welchel (1979-81) Nate Snell (78-79;81;83-84) John Flinn (1976;85) Allan Ramirez (1980;85) Ken Dixon (1982-84) John Habyan (1984-85) Russell Pensiero (79-80;82)	3.09 3.10 3.15 3.26 3.47 3.62 3.68	2. 3. 4. 5. 6. 7. 8. 9.	Tony Arnold (1982-85) Don Welchel (1979-81) Tom Rowe (1979-80,82) Joe Kucharski (82-83;86-87) Pete Torrez (1977-79) Ken Dixon (1982-84) John Hoover (1985-87)	481 466 440 423 401 393 389	2. 3. 4. 6. 7. 8.	Joe Kucharsi (82-83;86-87) Tony Arnold (1982-85) Tom Rowe (1979-80,82) Ricky Mayo (1977-79) Ken Dixon (1982-84) Pete Torrez (1977-79) Michael Pagnozzi (76-78)	200 194 188 188 180 172 171
). 3. 5. 5.	Don Welchel (1979-81) Nate Snell (78-79;81;83-84) John Flinn (1976;85) Allan Ramirez (1980;85) Ken Dixon (1982-84) John Habyan (1984-85) Russell Pensiero (79-80;82) Brooks Carey (1979-80)	3.09 3.10 3.15 3.26 3.47 3.62 3.68 3.70	2. 3. 4. 5. 6. 7. 8. 9.	Tony Arnold (1982-85) Don Welchel (1979-81) Tom Rowe (1979-80,82) Joe Kucharski (82-83;86-87) Pete Torrez (1977-79) Ken Dixon (1982-84) John Hoover (1985-87) Nate Snell (78-79;81;83-84)	481 466 440 423 401 393 389 373	2. 3. 4. 6. 7. 8. 9.	Joe Kucharsi (82-83;86-87) Tony Arnold (1982-85) Tom Rowe (1979-80,82) Ricky Mayo (1977-79) Ken Dixon (1982-84) Pete Torrez (1977-79) Michael Pagnozzi (76-78)	200 194 188 188 180 172 171 161
). 3. 5. 5.	Don Welchel (1979-81) Nate Snell (78-79;81;83-84) John Flinn (1976;85) Allan Ramirez (1980;85) Ken Dixon (1982-84) John Habyan (1984-85) Russell Pensiero (79-80;82) Brooks Carey (1979-80) Michael Pagnozzi (76-78)	3.09 3.10 3.15 3.26 3.47 3.62 3.68 3.70	2. 3. 4. 5. 6. 7. 8. 9.	Tony Arnold (1982-85) Don Welchel (1979-81) Tom Rowe (1979-80,82) Joe Kucharski (82-83;86-87) Pete Torrez (1977-79) Ken Dixon (1982-84) John Hoover (1985-87) Nate Snell (78-79;81;83-84) Michael Pagnozzi (76-78)	481 466 440 423 401 393 389 373	2. 3. 4. 6. 7. 8. 9.	Joe Kucharsi (82-83;86-87) Tony Arnold (1982-85) Tom Rowe (1979-80,82) Ricky Mayo (1977-79) Ken Dixon (1982-84) Pete Torrez (1977-79) Michael Pagnozzi (76-78) Will George (1979-81)	200 194 188 188 180 172 171 161
	Don Welchel (1979-81) Nate Snell (78-79;81;83-84) John Flinn (1976;85) Allan Ramirez (1980;85) Ken Dixon (1982-84) John Habyan (1984-85) Russell Pensiero (79-80;82) Brooks Carey (1979-80) Michael Pagnozzi (76-78)	3.09 3.10 3.15 3.26 3.47 3.62 3.68 3.70 3.72	2. 3. 4. 5. 6. 7. 8. 9.	Tony Arnold (1982-85) Don Welchel (1979-81) Tom Rowe (1979-80,82) Joe Kucharski (82-83;86-87) Pete Torrez (1977-79) Ken Dixon (1982-84) John Hoover (1985-87) Nate Snell (78-79;81;83-84) Michael Pagnozzi (76-78) STRIKEOUTS	481 466 440 423 401 393 389 373 366	2. 3. 4. 6. 7. 8. 9. 10.	Joe Kucharsi (82-83;86-87) Tony Arnold (1982-85) Tom Rowe (1979-80,82) Ricky Mayo (1977-79) Ken Dixon (1982-84) Pete Torrez (1977-79) Michael Pagnozzi (76-78) Will George (1979-81) WALKS	200 194 188 188 180 172 171 161 157
0.	Don Welchel (1979-81) Nate Snell (78-79;81;83-84) John Flinn (1976;85) Allan Ramirez (1980;85) Ken Dixon (1982-84) John Habyan (1984-85) Russell Pensiero (79-80;82) Brooks Carey (1979-80) Michael Pagnozzi (76-78) RUNS ALLOWED Francisco Oliveras (81-87)	3.09 3.10 3.15 3.26 3.47 3.62 3.68 3.70 3.72	2. 3. 4. 5. 6. 7. 8. 9. 10.	Tony Arnold (1982-85) Don Welchel (1979-81) Tom Rowe (1979-80,82) Joe Kucharski (82-83;86-87) Pete Torrez (1977-79) Ken Dixon (1982-84) John Hoover (1985-87) Nate Snell (78-79;81;83-84) Michael Pagnozzi (76-78) STRIKEOUTS Francisco Oliveras (81-87)	481 466 440 423 401 393 389 373 366	2. 3. 4. 6. 7. 8. 9. 10.	Joe Kucharsi (82-83;86-87) Tony Arnold (1982-85) Tom Rowe (1979-80,82) Ricky Mayo (1977-79) Ken Dixon (1982-84) Pete Torrez (1977-79) Michael Pagnozzi (76-78) Will George (1979-81) WALKS Francisco Oliveras (81-87)	200 194 188 188 180 172 171 161 157
	Don Welchel (1979-81) Nate Snell (78-79;81;83-84) John Flinn (1976;85) Allan Ramirez (1980;85) Ken Dixon (1982-84) John Habyan (1984-85) Russell Pensiero (79-80;82) Brooks Carey (1979-80) Michael Pagnozzi (76-78) RUNS ALLOWED Francisco Oliveras (81-87) Tom Rowe (1979-80,82)	3.09 3.10 3.15 3.26 3.47 3.62 3.68 3.70 3.72	2. 3. 4. 5. 6. 7. 8. 9. 10.	Tony Arnold (1982-85) Don Welchel (1979-81) Tom Rowe (1979-80,82) Joe Kucharski (82-83;86-87) Pete Torrez (1977-79) Ken Dixon (1982-84) John Hoover (1985-87) Nate Snell (78-79;81;83-84) Michael Pagnozzi (76-78) STRIKEOUTS Francisco Oliveras (81-87) Ken Dixon (1982-84)	481 466 440 423 401 393 389 373 366	2. 3. 4. 6. 7. 8. 9. 10.	Joe Kucharsi (82-83;86-87) Tony Arnold (1982-85) Tom Rowe (1979-80,82) Ricky Mayo (1977-79) Ken Dixon (1982-84) Pete Torrez (1977-79) Michael Pagnozzi (76-78) Will George (1979-81) WALKS Francisco Oliveras (81-87) Michael Pagnozzi (76-78)	200 194 188 188 180 172 171 161 157
0.	Don Welchel (1979-81) Nate Snell (78-79;81;83-84) John Flinn (1976;85) Allan Ramirez (1980;85) Ken Dixon (1982-84) John Habyan (1984-85) Russell Pensiero (79-80;82) Brooks Carey (1979-80) Michael Pagnozzi (76-78) RUNS ALLOWED Francisco Oliveras (81-87) Tom Rowe (1979-80,82) Joe Kucharski (82-83;86-87)	3.09 3.10 3.15 3.26 3.47 3.62 3.68 3.70 3.72 415 236 223	2. 3. 4. 5. 6. 7. 8. 9. 10.	Tony Arnold (1982-85) Don Welchel (1979-81) Tom Rowe (1979-80,82) Joe Kucharski (82-83;86-87) Pete Torrez (1977-79) Ken Dixon (1982-84) John Hoover (1985-87) Nate Snell (78-79;81;83-84) Michael Pagnozzi (76-78) STRIKEOUTS Francisco Oliveras (81-87) Ken Dixon (1982-84) Julian Gonzalez (80-81;83-84)	481 466 440 423 401 393 389 373 366 462 345 255	2. 3. 4. 6. 7. 8. 9. 10.	Joe Kucharsi (82-83;86-87) Tony Arnold (1982-85) Tom Rowe (1979-80,82) Ricky Mayo (1977-79) Ken Dixon (1982-84) Pete Torrez (1977-79) Michael Pagnozzi (76-78) Will George (1979-81) WALKS Francisco Oliveras (81-87) Michael Pagnozzi (76-78) Ricky Mayo (1977-79)	200 194 188 188 180 172 171 161 157
 	Don Welchel (1979-81) Nate Snell (78-79;81;83-84) John Flinn (1976;85) Allan Ramirez (1980;85) Ken Dixon (1982-84) John Habyan (1984-85) Russell Pensiero (79-80;82) Brooks Carey (1979-80) Michael Pagnozzi (76-78) RUNS ALLOWED Francisco Oliveras (81-87) Tom Rowe (1979-80,82) Joe Kucharski (82-83;86-87) John Hoover (1985-87)	3.09 3.10 3.15 3.26 3.47 3.62 3.68 3.70 3.72 415 236 223 221	2. 3. 4. 5. 6. 7. 8. 9. 10.	Tony Arnold (1982-85) Don Welchel (1979-81) Tom Rowe (1979-80,82) Joe Kucharski (82-83;86-87) Pete Torrez (1977-79) Ken Dixon (1982-84) John Hoover (1985-87) Nate Snell (78-79;81;83-84) Michael Pagnozzi (76-78) STRIKEOUTS Francisco Oliveras (81-87) Ken Dixon (1982-84) Julian Gonzalez (80-81;83-84) Joe Kucharski (82-83;86-87)	481 466 440 423 401 393 389 373 366 462 345 255 253	2. 3. 4. 6. 7. 8. 9. 10. 10. 2. 3. 4.	Joe Kucharsi (82-83;86-87) Tony Arnold (1982-85) Tom Rowe (1979-80,82) Ricky Mayo (1977-79) Ken Dixon (1982-84) Pete Torrez (1977-79) Michael Pagnozzi (76-78) Will George (1979-81) WALKS Francisco Oliveras (81-87) Michael Pagnozzi (76-78) Ricky Mayo (1977-79) Julian Gonzalez (80-81;83-84	200 194 188 188 180 172 171 161 157 300 222 204) 194
	Don Welchel (1979-81) Nate Snell (78-79;81;83-84) John Flinn (1976;85) Allan Ramirez (1980;85) Ken Dixon (1982-84) John Habyan (1984-85) Russell Pensiero (79-80;82) Brooks Carey (1979-80) Michael Pagnozzi (76-78) RUNS ALLOWED Francisco Oliveras (81-87) Tom Rowe (1979-80,82) Joe Kucharski (82-83;86-87) John Hoover (1985-87) Tony Arnold (1982-85)	3.09 3.10 3.15 3.26 3.47 3.62 3.68 3.70 3.72 415 236 223 221 211	2. 3. 4. 5. 6. 7. 8. 9. 10.	Tony Arnold (1982-85) Don Welchel (1979-81) Tom Rowe (1979-80,82) Joe Kucharski (82-83;86-87) Pete Torrez (1977-79) Ken Dixon (1982-84) John Hoover (1985-87) Nate Snell (78-79;81;83-84) Michael Pagnozzi (76-78) STRIKEOUTS Francisco Oliveras (81-87) Ken Dixon (1982-84) Julian Gonzalez (80-81;83-84) Joe Kucharski (82-83;86-87) Michael Pagnozzi (76-78)	481 466 440 423 401 393 389 373 366 462 345 255 253 248	2. 3. 4. 6. 7. 8. 9. 10. 1. 2. 3. 4. 5.	Joe Kucharsi (82-83;86-87) Tony Arnold (1982-85) Tom Rowe (1979-80,82) Ricky Mayo (1977-79) Ken Dixon (1982-84) Pete Torrez (1977-79) Michael Pagnozzi (76-78) Will George (1979-81) WALKS Francisco Oliveras (81-87) Michael Pagnozzi (76-78) Ricky Mayo (1977-79) Julian Gonzalez (80-81;83-84) Pete Torrez (1977-79)	200 194 188 188 180 172 171 161 157 300 222 204) 194 193
	Don Welchel (1979-81) Nate Snell (78-79;81;83-84) John Flinn (1976;85) Allan Ramirez (1980;85) Ken Dixon (1982-84) John Habyan (1984-85) Russell Pensiero (79-80;82) Brooks Carey (1979-80) Michael Pagnozzi (76-78) RUNS ALLOWED Francisco Oliveras (81-87) Tom Rowe (1979-80,82) Joe Kucharski (82-83;86-87) John Hoover (1985-87) Tony Arnold (1982-85) Don Welchel (1979-81)	3.09 3.10 3.15 3.26 3.47 3.62 3.68 3.70 3.72 415 223 221 211 209	2. 3. 4. 5. 6. 7. 8. 9. 10.	Tony Arnold (1982-85) Don Welchel (1979-81) Tom Rowe (1979-80,82) Joe Kucharski (82-83;86-87) Pete Torrez (1977-79) Ken Dixon (1982-84) John Hoover (1985-87) Nate Snell (78-79;81;83-84) Michael Pagnozzi (76-78) STRIKEOUTS Francisco Oliveras (81-87) Ken Dixon (1982-84) Julian Gonzalez (80-81;83-84) Joe Kucharski (82-83;86-87) Michael Pagnozzi (76-78) John Hoover (1985-87)	481 466 440 423 401 393 389 373 366 462 345 255 253 248 237	2. 3. 4. 6. 7. 8. 9. 10. 1. 2. 3. 4. 5. 6.	Joe Kucharsi (82-83;86-87) Tony Arnold (1982-85) Tom Rowe (1979-80,82) Ricky Mayo (1977-79) Ken Dixon (1982-84) Pete Torrez (1977-79) Michael Pagnozzi (76-78) Will George (1979-81) WALKS Francisco Oliveras (81-87) Michael Pagnozzi (76-78) Ricky Mayo (1977-79) Julian Gonzalez (80-81;83-84) Pete Torrez (1977-79) Ken Dixon (1982-84)	200 194 188 188 180 172 171 161 157 300 222 204) 194 193 190
0.	Don Welchel (1979-81) Nate Snell (78-79;81;83-84) John Flinn (1976;85) Allan Ramirez (1980;85) Ken Dixon (1982-84) John Habyan (1984-85) Russell Pensiero (79-80;82) Brooks Carey (1979-80) Michael Pagnozzi (76-78) RUNS ALLOWED Francisco Oliveras (81-87) Tom Rowe (1979-80,82) Joe Kucharski (82-83;86-87) John Hoover (1985-87) Tony Arnold (1982-85) Don Welchel (1979-81) Ricky Mayo (1977-79)	3.09 3.10 3.15 3.26 3.47 3.62 3.68 3.70 3.72 415 236 223 221 211 209 204	2. 3. 4. 5. 6. 7. 8. 9. 10.	Tony Arnold (1982-85) Don Welchel (1979-81) Tom Rowe (1979-80,82) Joe Kucharski (82-83;86-87) Pete Torrez (1977-79) Ken Dixon (1982-84) John Hoover (1985-87) Nate Snell (78-79;81;83-84) Michael Pagnozzi (76-78) STRIKEOUTS Francisco Oliveras (81-87) Ken Dixon (1982-84) Julian Gonzalez (80-81;83-84) Joe Kucharski (82-83;86-87) Michael Pagnozzi (76-78) John Hoover (1985-87) Tom Rowe (1979-80,82)	481 466 440 423 401 393 389 373 366 462 345 255 253 248 237 218	2. 3. 4. 6. 7. 8. 9. 10. 1. 2. 3. 4. 5. 6. 7.	Joe Kucharsi (82-83;86-87) Tony Arnold (1982-85) Tom Rowe (1979-80,82) Ricky Mayo (1977-79) Ken Dixon (1982-84) Pete Torrez (1977-79) Michael Pagnozzi (76-78) Will George (1979-81) WALKS Francisco Oliveras (81-87) Michael Pagnozzi (76-78) Ricky Mayo (1977-79) Julian Gonzalez (80-81;83-84) Pete Torrez (1977-79) Ken Dixon (1982-84) John Hoover (1985-87)	200 194 188 188 180 172 171 161 157 300 222 204) 194 193 190 166

CHARLOTTE O's HISTORY



From 1976 to 1987, the Charlotte O's epitomized Charlotte. The players, the coaches, the front office staff, and of course the Crockett Family were synonymous with baseball in the Queen City. If you were a baseball fan in the Charlotte area from the mid-to-late 1970's to the mid-to-late 1980's, you attended games at Crockett Park on Magnolia Avenue in

Charlotte. You witnessed history in 1980 and 1984 when the Knights brought home a Southern League Championship. For 12 memorable seasons, it was the place to be all summer long. With baseball now back in Charlotte – where it belongs – many fans will once again be able to enjoy a game.

The Charlotte O's were the Double-A, Southern League affiliate of the Baltimore Orioles. During the course of their 12-year affiliation, the O's featured many bright stars including National Baseball Hall-of-Famers Eddie Murray and Cal Ripken Jr. The franchise also boasted talented players that would become Charlotte icons. Players such as Drungo LaRue Hazewood, John "T-Bone" Shelby, "Cat" Whitfield, and others, were household names in and around the Charlotte area. Managers Grady Little, John Hart, Jimmy Williams, and Mark Wiley were also legendary figures in the Queen City.

Just before the O's came into existence, the city of Charlotte was without baseball for three consecutive seasons. After the Charlotte Hornets (baseball) left the Queen City at the conclusion of the 1972 season, Charlotte was without professional baseball from 1973-1975. Enter the Crockett family.



Jim Crockett Jr. – son of legendary wrestling promoter Jim Crockett Sr. – along with his family purchased the Asheville O's in 1975 and moved the club to Clark Griffith Park in Charlotte. Griffith Park was the same ballpark that housed the Charlotte Hornets from 1940 to 1972 and it was once home to Harmon Killebrew, Early Wynn, Tony Oliva, and many other Hornets greats. The historic wooden ballpark was renamed Jim Crockett, Sr., Memorial Park and it was the place where new memories were made.

Serving as the club's President and General Manager was Frances Crockett, who was just 35 years old at the time when she first took over control in 1976. Her organization was a true family affair too. Her five children all had roles in the team's operation. Debbie popped the popcorn and supervised vendors in the stands. Lisa was a Pepper Girl. Jimmy worked on the grounds crew. Betsy ran the souvenir stand, while Ron – her youngest -- was a ball boy. Sports Illustrated wrote a story about their success in 1982.

The team's success was felt at the gates and on-the-field – but not at first. Although the inaugural O's team (1976) compiled a 76-64 record and featured future legend Eddie Murray, who hit .298 with 12 home runs and 46 RBIs over 88 games – it wasn't until 1980 that the team brought home a championship.

In 1979, a young Cal Ripken Jr. made his O's debut. At the age of 18, the future "Iron Man" played in 17 games for the O's that season -- giving fans a small glimpse of what they could expect in 1980. When the 1980 season came around, Ripken, Hazewood and the O's combined to win 72 games and the club earned a chance to bring home a Southern League Championship to the city of Charlotte for the first time in nine years (1971 Hornets). Under manager Jimmy Williams, the O's beat the Memphis Chicks 3-1 in the playoffs to capture their first of two championships in franchise history. The 1980 team also welcomed 198,528 fans through the gates – a Charlotte baseball record at the time.

Four years later, the O's brought home another championship. After winning the second-half of the season, the O's beat Greenville in the first round (3-1) and then defeated Knoxville in the finals (3-0) to win their second Southern League title. It was another great day for the O's and the city of Charlotte. Sadly, in 1985, there was a fire at Crockett Park and the Crocketts and the city of Charlotte lost a lot. Still, the Crocketts did everything they could to play the season on time. With help from many people, they did just that. The team played baseball in 1985, 1986, and again in 1987. After that, however, the Crockett family sold the team to George Shinn, who renamed the team the Knights and the ballpark Knights Park for the 1988 season. Eventually, Shinn left Charlotte for Fort Mill (1989) and the Knights spent 25 seasons in Fort Mill, SC before returning home to Charlotte on April 11, 2014.



KNIGHTS HISTORY





CHARLOTTE KNIGHTS RECORDS



SINGLE SEASON BATTING RECORDS (1988-Present)

	AVERAGE (Min. 389 PA)			GAMES			AT-BATS	
1.	Billy McMillon (1996)	.352	1.	Tim Hummel (2002)	142	1.	Bry Nelson (2004)	560
2.	Jim Thome (1993)	.332		Bry Nelson (2004)	142	2.	Fernando Ramsey (1991)	547
3.	Herbert Perry (1994)	.327	3.	Matt Davidson (2015)	141	3.	Aaron Miles (2003)	546
4.	Alejandro De Aza (2011)	.322	4.	Chad Mottola (1999)	140	4.	Stefan Gartrell (2010)	534
5.	Chad Mottola (1999)	.321		Brian Daubach (1998)	140	5.	Luis Raven (1999)	532
6.	Russ Morman (1997)	.319	6.	Stefan Gartrell (2010)	139	6.	Matt Davidson (2015)	528
7.	Tilson Brito (1999)	.318		Luis Raven (1999)	139	7.	Tim Hummel (2002)	523
8.	Brian Daubach (1998)	.316		Fernando Ramsey (1991)	139	8.	Phil Dauphin (1992)	515
9.	Ross Gload (2003)	.315	9.	Three Players Tied	137	9.	Chad Mottola (1999)	511
	Brian Giles (1994)	.313		•			Jason Bourgeois (2008)	510
_	HITS	400		DOUBLES	4.5	_	TRIPLES	
1.	Aaron Miles (2003)	166		Brian Daubach (1998)	45	1.	Ken Ramos (1993)	11
2.	Chad Mottola (1999)	164	2.	Brian Daubach (1997)	40	2.	Alex Gonzalez (1998)	10
3.	Bry Nelson (2004)	161		Ross Gload (2003)	40	3.	Jerry Holtz (1988)	8
4.	Ross Gload (2003)	160		Jim Gallagher (2011)	39	4.	Greg Golson (2012)	7
5.	Brian Daubach (1998)	157	5.	Andy Wilkins (2014)	38		Todd Dunwoody (1997)	7
6.	Fernando Ramsey (1991)	151	6.	Bry Nelson (2004)	37		Butch Davis (1988)	7
7.	Luis Raven (1999)	150		Bobby Smith (2004)	37	7.	Ten Players Tied	6
8.	Jason Bourgeois (2008)	146		Michael Restovich (2009)	36			
9.	Derrick May (1989)	145		Joe Borchard (2002)	35			
10.	Two Tied	144	10.	Three Players Tied	34			
	HOME RUNS			RBI			RUNS SCORED	
1.	Sam Horn (1993)	38	1	Luis Raven (1999)	125	1.	Brian Daubach (1998)	102
	• •	35	1. 2.	Brian Daubach (1998)	123		· ·	97
2.	Brian Daubach (1998)	കാ		DUAU DAUDACH (1990)	124	۷.	Luis Raven (1999)	97
	Drad Eldrad (2000)			* *			Chad Mattala (1000)	
4	Brad Eldred (2008)	35	3.	Jerry Brooks (1996)	107	3.	Chad Mottola (1999)	95
4.	Jerry Brooks (1996)	35 34	3. 4.	Jerry Brooks (1996) Jim Thome (1993)	107 102	3. 4.	Mark Lewis (1993)	95 93
4. 5.	Jerry Brooks (1996) Luis Raven (1999)	35 34 33	3. 4. 5.	Jerry Brooks (1996) Jim Thome (1993) Brad Eldred (2008)	107 102 100	3. 4. 5.	Mark Lewis (1993) Rafael Skeete (1988)	95 93 89
5.	Jerry Brooks (1996) Luis Raven (1999) Russ Morman (1997)	35 34 33 33	3.4.5.6.	Jerry Brooks (1996) Jim Thome (1993) Brad Eldred (2008) Russ Morman (1997)	107 102 100 99	3. 4.	Mark Lewis (1993) Rafael Skeete (1988) Josh Fields (2006)	95 93 89 85
5.7.	Jerry Brooks (1996) Luis Raven (1999) Russ Morman (1997) Jeff Liefer (2000)	35 34 33 33 32	3.4.5.6.7.	Jerry Brooks (1996) Jim Thome (1993) Brad Eldred (2008) Russ Morman (1997) Sam Horn (1993)	107 102 100 99 96	3. 4. 5.	Mark Lewis (1993) Rafael Skeete (1988) Josh Fields (2006) Mitch Simmons (1999)	95 93 89 85 85
5.7.8.	Jerry Brooks (1996) Luis Raven (1999) Russ Morman (1997) Jeff Liefer (2000) And Wilkins (2014)	35 34 33 33 32 30	3. 4. 5. 6. 7.	Jerry Brooks (1996) Jim Thome (1993) Brad Eldred (2008) Russ Morman (1997) Sam Horn (1993) Chad Mottola (1999)	107 102 100 99 96 94	3. 4. 5. 6.	Mark Lewis (1993) Rafael Skeete (1988) Josh Fields (2006) Mitch Simmons (1999) Jim Thome (1993)	95 93 89 85 85
5. 7. 8. 9.	Jerry Brooks (1996) Luis Raven (1999) Russ Morman (1997) Jeff Liefer (2000) And Wilkins (2014) Joe Borchard (2005)	35 34 33 33 32 30 29	3. 4. 5. 6. 7. 8. 9.	Jerry Brooks (1996) Jim Thome (1993) Brad Eldred (2008) Russ Morman (1997) Sam Horn (1993) Chad Mottola (1999) Brian Daubach (1997)	107 102 100 99 96 94 93	3.4.5.6.	Mark Lewis (1993) Rafael Skeete (1988) Josh Fields (2006) Mitch Simmons (1999) Jim Thome (1993) Bobby Smith (2004)	95 93 89 85 85 85
5. 7. 8. 9.	Jerry Brooks (1996) Luis Raven (1999) Russ Morman (1997) Jeff Liefer (2000) And Wilkins (2014)	35 34 33 33 32 30	3. 4. 5. 6. 7. 8. 9.	Jerry Brooks (1996) Jim Thome (1993) Brad Eldred (2008) Russ Morman (1997) Sam Horn (1993) Chad Mottola (1999)	107 102 100 99 96 94	3.4.5.6.	Mark Lewis (1993) Rafael Skeete (1988) Josh Fields (2006) Mitch Simmons (1999) Jim Thome (1993)	95 93 89 85 85
5. 7. 8. 9.	Jerry Brooks (1996) Luis Raven (1999) Russ Morman (1997) Jeff Liefer (2000) And Wilkins (2014) Joe Borchard (2005) Two Tied	35 34 33 33 32 30 29	3. 4. 5. 6. 7. 8. 9.	Jerry Brooks (1996) Jim Thome (1993) Brad Eldred (2008) Russ Morman (1997) Sam Horn (1993) Chad Mottola (1999) Brian Daubach (1997) Jeff Liefer (2000)	107 102 100 99 96 94 93	3.4.5.6.	Mark Lewis (1993) Rafael Skeete (1988) Josh Fields (2006) Mitch Simmons (1999) Jim Thome (1993) Bobby Smith (2004) Three Players Tied	95 93 89 85 85 85
5. 7. 8. 9. 10.	Jerry Brooks (1996) Luis Raven (1999) Russ Morman (1997) Jeff Liefer (2000) And Wilkins (2014) Joe Borchard (2005) Two Tied STOLEN BASES	35 34 33 33 32 30 29 28	3. 4. 5. 6. 7. 8. 9.	Jerry Brooks (1996) Jim Thome (1993) Brad Eldred (2008) Russ Morman (1997) Sam Horn (1993) Chad Mottola (1999) Brian Daubach (1997) Jeff Liefer (2000)	107 102 100 99 96 94 93 91	3.4.5.6.9.10.	Mark Lewis (1993) Rafael Skeete (1988) Josh Fields (2006) Mitch Simmons (1999) Jim Thome (1993) Bobby Smith (2004) Three Players Tied	95 93 89 85 85 85 84 83
5. 7. 8. 9. 10.	Jerry Brooks (1996) Luis Raven (1999) Russ Morman (1997) Jeff Liefer (2000) And Wilkins (2014) Joe Borchard (2005) Two Tied STOLEN BASES Rafael Skeete (1988)	35 34 33 32 30 29 28	3. 4. 5. 6. 7. 8. 9. 10.	Jerry Brooks (1996) Jim Thome (1993) Brad Eldred (2008) Russ Morman (1997) Sam Horn (1993) Chad Mottola (1999) Brian Daubach (1997) Jeff Liefer (2000) WALKS Dan Johnson (2012)	107 102 100 99 96 94 93 91	3. 4. 5. 6. 9. 10.	Mark Lewis (1993) Rafael Skeete (1988) Josh Fields (2006) Mitch Simmons (1999) Jim Thome (1993) Bobby Smith (2004) Three Players Tied STRIKEOUTS Matt Davidson (2015)	95 93 89 85 85 85 84 83
5. 7. 8. 9. 10.	Jerry Brooks (1996) Luis Raven (1999) Russ Morman (1997) Jeff Liefer (2000) And Wilkins (2014) Joe Borchard (2005) Two Tied STOLEN BASES Rafael Skeete (1988) Ced Landrum (1989)	35 34 33 33 32 30 29 28	3. 4. 5. 6. 7. 8. 9. 10.	Jerry Brooks (1996) Jim Thome (1993) Brad Eldred (2008) Russ Morman (1997) Sam Horn (1993) Chad Mottola (1999) Brian Daubach (1997) Jeff Liefer (2000) WALKS Dan Johnson (2012) Jerry Holtz (1988)	107 102 100 99 96 94 93 91	3. 4. 5. 6. 9. 10.	Mark Lewis (1993) Rafael Skeete (1988) Josh Fields (2006) Mitch Simmons (1999) Jim Thome (1993) Bobby Smith (2004) Three Players Tied STRIKEOUTS Matt Davidson (2015) Matt Davidson (2014)	95 93 89 85 85 85 84 83
5. 7. 8. 9. 10.	Jerry Brooks (1996) Luis Raven (1999) Russ Morman (1997) Jeff Liefer (2000) And Wilkins (2014) Joe Borchard (2005) Two Tied STOLEN BASES Rafael Skeete (1988) Ced Landrum (1989) Luis Castillo (1998)	35 34 33 33 32 30 29 28 54 45 41	3. 4. 5. 6. 7. 8. 9. 10.	Jerry Brooks (1996) Jim Thome (1993) Brad Eldred (2008) Russ Morman (1997) Sam Horn (1993) Chad Mottola (1999) Brian Daubach (1997) Jeff Liefer (2000) WALKS Dan Johnson (2012) Jerry Holtz (1988) Brian Daubach (1998)	107 102 100 99 96 94 93 91	3. 4. 5. 6. 9. 10.	Mark Lewis (1993) Rafael Skeete (1988) Josh Fields (2006) Mitch Simmons (1999) Jim Thome (1993) Bobby Smith (2004) Three Players Tied STRIKEOUTS Matt Davidson (2015) Matt Davidson (2014) Jordan Danks (2011)	95 93 89 85 85 85 84 83
5. 7. 8. 9. 10.	Jerry Brooks (1996) Luis Raven (1999) Russ Morman (1997) Jeff Liefer (2000) And Wilkins (2014) Joe Borchard (2005) Two Tied STOLEN BASES Rafael Skeete (1988) Ced Landrum (1989) Luis Castillo (1998) Jerry Owens (2006)	35 34 33 32 30 29 28 54 45 41 40	3. 4. 5. 6. 7. 8. 9. 10.	Jerry Brooks (1996) Jim Thome (1993) Brad Eldred (2008) Russ Morman (1997) Sam Horn (1993) Chad Mottola (1999) Brian Daubach (1997) Jeff Liefer (2000) WALKS Dan Johnson (2012) Jerry Holtz (1988) Brian Daubach (1998) Mario Valdez (1999)	107 102 100 99 96 94 93 91	3. 4. 5. 6. 9. 10.	Mark Lewis (1993) Rafael Skeete (1988) Josh Fields (2006) Mitch Simmons (1999) Jim Thome (1993) Bobby Smith (2004) Three Players Tied STRIKEOUTS Matt Davidson (2015) Matt Davidson (2014) Jordan Danks (2011) Stefan Gartrell (2010)	95 93 89 85 85 84 83 191 164 155 152
5. 7. 8. 9. 10. 1. 2. 3. 4. 5.	Jerry Brooks (1996) Luis Raven (1999) Russ Morman (1997) Jeff Liefer (2000) And Wilkins (2014) Joe Borchard (2005) Two Tied STOLEN BASES Rafael Skeete (1988) Ced Landrum (1989) Luis Castillo (1998) Jerry Owens (2006) Greg Smith (1989)	35 34 33 32 30 29 28 54 45 41 40 38	3. 4. 5. 6. 7. 8. 9. 10.	Jerry Brooks (1996) Jim Thome (1993) Brad Eldred (2008) Russ Morman (1997) Sam Horn (1993) Chad Mottola (1999) Brian Daubach (1997) Jeff Liefer (2000) WALKS Dan Johnson (2012) Jerry Holtz (1988) Brian Daubach (1998) Mario Valdez (1999) Jim Thome (1993)	107 102 100 99 96 94 93 91 94 82 80 76 76	3. 4. 5. 6. 9. 10.	Mark Lewis (1993) Rafael Skeete (1988) Josh Fields (2006) Mitch Simmons (1999) Jim Thome (1993) Bobby Smith (2004) Three Players Tied STRIKEOUTS Matt Davidson (2015) Matt Davidson (2014) Jordan Danks (2011) Stefan Gartrell (2010) Jordan Danks (2010)	95 93 89 85 85 84 83 191 164 155 152 151
5. 7. 8. 9. 10. 1. 2. 3. 4. 5. 6.	Jerry Brooks (1996) Luis Raven (1999) Russ Morman (1997) Jeff Liefer (2000) And Wilkins (2014) Joe Borchard (2005) Two Tied STOLEN BASES Rafael Skeete (1988) Ced Landrum (1989) Luis Castillo (1998) Jerry Owens (2006) Greg Smith (1989) Fernando Ramsey (1991)	35 34 33 32 30 29 28 54 45 41 40 38 37	3. 4. 5. 6. 7. 8. 9. 10.	Jerry Brooks (1996) Jim Thome (1993) Brad Eldred (2008) Russ Morman (1997) Sam Horn (1993) Chad Mottola (1999) Brian Daubach (1997) Jeff Liefer (2000) WALKS Dan Johnson (2012) Jerry Holtz (1988) Brian Daubach (1998) Mario Valdez (1999) Jim Thome (1993) Luis Castillo (1998)	107 102 100 99 96 94 93 91 94 82 80 76 76 75	3. 4. 5. 6. 9. 10. 1. 2. 3. 4. 5. 6.	Mark Lewis (1993) Rafael Skeete (1988) Josh Fields (2006) Mitch Simmons (1999) Jim Thome (1993) Bobby Smith (2004) Three Players Tied STRIKEOUTS Matt Davidson (2015) Matt Davidson (2014) Jordan Danks (2011) Stefan Gartrell (2010) Jordan Danks (2010) Brad Eldred (2008)	95 93 89 85 85 84 83 191 164 155 152 151 144
5. 7. 8. 9. 10. 1. 2. 3. 4. 5. 6. 7.	Jerry Brooks (1996) Luis Raven (1999) Russ Morman (1997) Jeff Liefer (2000) And Wilkins (2014) Joe Borchard (2005) Two Tied STOLEN BASES Rafael Skeete (1988) Ced Landrum (1989) Luis Castillo (1998) Jerry Owens (2006) Greg Smith (1989) Fernando Ramsey (1991) Willie Harris (2002)	35 34 33 32 30 29 28 54 45 41 40 38 37 32	3. 4. 5. 6. 7. 8. 9. 10. 1. 2. 3. 4. 6. 7.	Jerry Brooks (1996) Jim Thome (1993) Brad Eldred (2008) Russ Morman (1997) Sam Horn (1993) Chad Mottola (1999) Brian Daubach (1997) Jeff Liefer (2000) WALKS Dan Johnson (2012) Jerry Holtz (1988) Brian Daubach (1998) Mario Valdez (1999) Jim Thome (1993) Luis Castillo (1998) Scott Lydy (2000)	107 102 100 99 96 94 93 91 94 82 80 76 75 69	3. 4. 5. 6. 9. 10. 1. 2. 3. 4. 5. 6. 7.	Mark Lewis (1993) Rafael Skeete (1988) Josh Fields (2006) Mitch Simmons (1999) Jim Thome (1993) Bobby Smith (2004) Three Players Tied STRIKEOUTS Matt Davidson (2015) Matt Davidson (2014) Jordan Danks (2011) Stefan Gartrell (2010) Jordan Danks (2010) Brad Eldred (2008) Joe Borchard (2005)	95 93 89 85 85 84 83 191 164 155 152 151 144 141
5. 7. 8. 9. 10. 1. 2. 3. 4. 5. 6. 7. 8.	Jerry Brooks (1996) Luis Raven (1999) Russ Morman (1997) Jeff Liefer (2000) And Wilkins (2014) Joe Borchard (2005) Two Tied STOLEN BASES Rafael Skeete (1988) Ced Landrum (1989) Luis Castillo (1998) Jerry Owens (2006) Greg Smith (1989) Fernando Ramsey (1991) Willie Harris (2002) Justin Baughman (2002)	35 34 33 32 30 29 28 54 45 41 40 38 37	3. 4. 5. 6. 7. 8. 9. 10. 1. 2. 3. 4. 6. 7. 8.	Jerry Brooks (1996) Jim Thome (1993) Brad Eldred (2008) Russ Morman (1997) Sam Horn (1993) Chad Mottola (1999) Brian Daubach (1997) Jeff Liefer (2000) WALKS Dan Johnson (2012) Jerry Holtz (1988) Brian Daubach (1998) Mario Valdez (1999) Jim Thome (1993) Luis Castillo (1998) Scott Lydy (2000) Tim Dulin (1988)	107 102 100 99 96 94 93 91 94 82 80 76 75 69 67	3. 4. 5. 6. 9. 10. 1. 2. 3. 4. 5. 6. 7. 8.	Mark Lewis (1993) Rafael Skeete (1988) Josh Fields (2006) Mitch Simmons (1999) Jim Thome (1993) Bobby Smith (2004) Three Players Tied STRIKEOUTS Matt Davidson (2015) Matt Davidson (2014) Jordan Danks (2011) Stefan Gartrell (2010) Jordan Danks (2010) Brad Eldred (2008) Joe Borchard (2002)	95 93 89 85 85 84 83 191 164 155 152 151 144 141 139
5. 7. 8. 9. 10. 1. 2. 3. 4. 5. 6. 7.	Jerry Brooks (1996) Luis Raven (1999) Russ Morman (1997) Jeff Liefer (2000) And Wilkins (2014) Joe Borchard (2005) Two Tied STOLEN BASES Rafael Skeete (1988) Ced Landrum (1989) Luis Castillo (1998) Jerry Owens (2006) Greg Smith (1989) Fernando Ramsey (1991) Willie Harris (2002)	35 34 33 32 30 29 28 54 45 41 40 38 37 32	3. 4. 5. 6. 7. 8. 9. 10. 1. 2. 3. 4. 6. 7.	Jerry Brooks (1996) Jim Thome (1993) Brad Eldred (2008) Russ Morman (1997) Sam Horn (1993) Chad Mottola (1999) Brian Daubach (1997) Jeff Liefer (2000) WALKS Dan Johnson (2012) Jerry Holtz (1988) Brian Daubach (1998) Mario Valdez (1999) Jim Thome (1993) Luis Castillo (1998) Scott Lydy (2000)	107 102 100 99 96 94 93 91 94 82 80 76 75 69 67 66	3. 4. 5. 6. 9. 10. 1. 2. 3. 4. 5. 6. 7. 8. 9.	Mark Lewis (1993) Rafael Skeete (1988) Josh Fields (2006) Mitch Simmons (1999) Jim Thome (1993) Bobby Smith (2004) Three Players Tied STRIKEOUTS Matt Davidson (2015) Matt Davidson (2014) Jordan Danks (2011) Stefan Gartrell (2010) Jordan Danks (2010) Brad Eldred (2008) Joe Borchard (2005)	95 93 89 85 85 84 83 191 164 155 152 151 144 141

CHARLOTTE KNIGHTS RECORDS



SINGLE SEASON PITCHING RECORDS (1988-Present)

	CAMES DITCHED	OBITO	-01	CAMES STARTED		_(_	INNINGS DITCHED	\
1.	GAMES PITCHED Laddie Renfro (1989)	78	1.	GAMES STARTED Chad Ogea (1993)	29	1.	INNINGS PITCHED Steve Trachsel (1992)	191.0
2.	Matt Smith (2005)	65	١.	Steve Trachsel (1992)	29	2.	Tim Redding (2006)	187.2
	Paul Thorpe (1988)	64	3.	Heath Phillips (2007)	28		Chad Ogea (1993)	181.2
3.		63	Э.	Tim Redding (2006)	28		• ,	181.0
4. 5	Jessie Hollins (1992)	61		0 \	28		Shawn Boskie (1989) Charlie Haeger (2008)	178.0
5.	Jeff Bajenaru (2005)			Brian Cooper (2003)				
6.	Joe Davenport (2000) Don Pall (1997)	59 50		Dave Mlicki (1994)	28		Chris Volstad (2016) Julian Tavarez (1994)	176.2
0	* *	59 59		Ryan Hawblitzel (1992)	28		,	176.0
8.	Archie Corbin (2001)	58 57		Shawn Boskie (1989)	28		Ryan Hawblitzel (1992)	174.2
9.	Three Players Tied	57	10	Zach Stewart (2013	28		Brian Cooper (2003)	174.1
			10.	Eight Players Tied	27	10.	Heath Phillips (2007)	173.2
	WINS			LOSSES			SAVES	
1.	Laddie Renfro (1989)	19	1.	Charlie Haeger (2007)	16	1.	Ed Almonte (2002)	26
2.	Brian Cooper (2003)	15	2.	Arnie Munoz (2005)	14	2.	Jessie Hollins (1992)	25
	Julian Tavarez (1994)	15		Zach Stewart (2013)	14	3.	Mike Christopher (1993)	22
4.	Charlie Haeger (2006)	14	4.	Charlie Haeger (2008)	13	4.	Jeff Bajenaru (2005)	19
5.	Heath Phillips (2007)	13		Chris Seelbach (1996)	13	5.	Ryan Braun (2010)	18
	Heath Phillips (2006)	13		Marc Valdes (1995)	13	6.	Jason Childers (2008)	17
	Albie Lopez (1994)	13		Dave Stevens (1992)	13		Donn Pall (1996)	17
	Chad Ogea (1993)	13	8.	Four Players Tied	12	8.	Luis Andujar (1999)	16
	Steve Trachsel (1992)	13		•		9.	David Aardsma (2007)	15
10.	Six Players Tied	12					Laddie Renfro (1989)	15
	ERA (Min. 114 IP)			HITS ALLOWED			EARNED RUNS	
1.	Gordon Dillard (1988)	2.19	1.	Heath Phillips (2007)	198	1.	Chris Seelbach (1996)	113
2.	Erik Johnson (2015)	2.19	2.	Shawn Boskie (1989)	196	1	Andy Larkin (1997)	97
	* *	2.37	3.		196	1	-	97 94
3.	Carlos Torres (2009)		3. 4.	Brian Cooper (2003)	193	1	Chris Volstad (2016) Matt Whisenant (1996)	93
4. 5	Charlie Leesman (2012)	2.47 2.58	4. 5.	Chris Volstad (2016)	189	1	Pat Daneker (2000)	93
5.	Pete Harnisch (1988)			Marc Valdes (1995)		5.	` ,	
6. 7	Heath Phillips (2006)	2.96	6. 7	Zach Stewart (2013)	187	_	Marc Valdes (1995)	92
7. 8.	Felix Diaz (2004) John Salles (1991)	2.97 3.00	7.	Ryan Hawblitzel (1992)	180 180	7. 8.	Tom Fordham (1999) Charlie Haeger (2008)	91 88
			9.	Steve Trachsel (1992) Dave Mlicki (1994)	179	0.	Shawn Boskie (1989)	88
9.	Chuck Stanhope (1988) Steve Trachsel (1992)	3.01				10	Reynol Mendoza (1998)	86
10.	Sieve Hachsel (1992)	3.06	10.	Mike Heathcott (1999)	177	10.	Reynor Mendoza (1996)	00
	RUNS ALLOWED			STRIKEOUTS			WALKS	
1.	Chris Seelbach (1996)	123	1.	Shawn Boskie (1989)	164	1.	Steven Randolph (2006)	114
2.	Andy Larkin (1997)	109	2.	Dave Mlicki (1994)	152	2.	Matt Whisenant (1996)	101
3.	Matt Whisenant (1996)	107	3.	Tim Redding (2006)	148	3.	John Gardner (1991)	97
4.	Shawn Boskie (1989)	105	4.	Steven Randolph (2006)	144		Chuck Mount (1990)	93
5.	Pat Daneker (2000)	102	5.	Pete HArnisch (1988)	141	5.	Phil Harrison (1989)	85
6.	Tom Fordham (1999)	101	6.	Carlos Torres (2010)	140	6.	Shawn Boskie (1989)	84
	Reynol Mendoza (1998)	101	7.	Erik Johnson (2015)	136	7.	Lance Broadway (2007)	78
8.	Chris Volstad	100	8.	Chad Ogea (1993)	135		Charlie Haeger (2006)	78
9.	Mark Valdes (1995)	98		Steve Trachsel (1992)	135		Charlie Haeger (2008)	77
10	Chuck Mount (1990)	97	10.	Phil Harrison (1989)			Three Players Tied	76
10.	0.14011 11.104111 (1.000)	٠.						

CHARLOTTE KNIGHTS RECORDS



CAREER BATTING RECORDS (1988-Present)

	AVERAGE (Min. 500 PA)			GAMES			AT-BATS	
1.	Ross Gload	.332	1.	Jordan Danks	463	1.	Jordan Danks	1682
2.	Billy McMillon	.325	2.	Joe Borchard	447	2.	Joe Borchard	1668
3.	Russ Morman	.322	3.	Rusty Crockett	357	3.	Matt Davidson	1290
4.	Chad Mottola	.321	4.	Matt Davidson	346	4.	Yolmer Sanchez	1274
5.	Tommy Gregg	.310	5.	Yolmer Sanchez	323	5.	Jason Bourgeois	1193
6.	Aaron Miles	.304	6.	Chris Clapinski	315	6.	Josh Phegley	1123
7.	Leury Garcia	.303	7.	Drew Garcia	310	7.	Drew Garcia	1074
	Luis Castillo	.303	8.	Jason Bourgeois	300	8.	Josh Fields	1041
9.	Three Players Tied	.297	9.	Jim Gallagher	298	9.	Jim Gallagher	1030
			10.	Brian Daubach	296	10.	Jerry Owens	1029
		'			,			
	HITS			DOUBLES			TRIPLES	
1.	Jordan Danks	449	1.	Joe Borchard	96	1.	Jordan Danks	12
2.	Joe Borchard	439	2.	Jordan Danks	95	2.	Ken Ramos	11
3.	Yolmer Sanchez	347	3.	Brian Daubach	85	3.	Jason Bourgeois	10
4.	Jason Bourgeois	345	4.	Josh Phegley	74		Yolmer Sanchez	10
5.	Josh Phegley	312	5.	Lou Lucca	68		Todd Dunwoody	10
6.	Brian Daubach	285		Jim Gallagher	68		Alex Gonzalez	10
7.	Josh Fields	282	7.	Josh Fields	66	7.	McKay Christensen	8
8.	Jerry Owens	279	8.	Drew Garcia	63		Jerry Holtz	8
9.	Matt Davidson	278	9.	Three Players Tied	62		Micah Johnson	8
10.	Chris Clapinski	276		•		10.	Seven Players Tied	7
	HOME RUNS			RBI			RUNS SCORED	
1.	Joe Borchard	78	1.	Joe Borchard	227	1.	Jordan Danks	250
2.	Russ Morman	57	2.	Jordan Danks	222	2.	Joe Borchard	237
	Brian Daubach	EC	_	Drian Daubaah	047	2	Chris Clapinski	189
3.	Dilaii Daubacii	56	3.	Brian Daubach	217	3.		
3. 4.	Matt Davidson	53	3. 4.	Russ Morman	217	3. 4.	Jason Bourgeois	170
							Jason Bourgeois Josh Fields	170 169
4.	Matt Davidson	53	4.	Russ Morman	212	4.	•	
4. 5.	Matt Davidson Jordan Danks	53 52	4. 5.	Russ Morman Matt Davidson	212 175	4.	Josh Fields	169
4. 5.	Matt Davidson Jordan Danks Jeff Liefer	53 52 47	4. 5. 6.	Russ Morman Matt Davidson Josh Phegley	212 175 170	4. 5.	Josh Fields Russ Morman	169 169
4. 5. 6.	Matt Davidson Jordan Danks Jeff Liefer Dayan Viciedo	53 52 47 47	4. 5. 6. 7.	Russ Morman Matt Davidson Josh Phegley Josh Fields	212 175 170 155 146	4.5.7.	Josh Fields Russ Morman Brian Daubach	169 169 168
4. 5. 6.	Matt Davidson Jordan Danks Jeff Liefer Dayan Viciedo Josh Phegley	53 52 47 47 46	4. 5. 6. 7. 8. 9.	Russ Morman Matt Davidson Josh Phegley Josh Fields Jeff Liefer	212 175 170 155 146	4.5.7.8.	Josh Fields Russ Morman Brian Daubach Yolmer Sanchez	169 169 168 162
4. 5. 6. 8. 9.	Matt Davidson Jordan Danks Jeff Liefer Dayan Viciedo Josh Phegley Josh Fields	53 52 47 47 46 44	4. 5. 6. 7. 8. 9.	Russ Morman Matt Davidson Josh Phegley Josh Fields Jeff Liefer Lou Lucca	212 175 170 155 146 137	4.5.7.8.	Josh Fields Russ Morman Brian Daubach Yolmer Sanchez Matt Davidson	169 169 168 162 157
4. 5. 6. 8. 9.	Matt Davidson Jordan Danks Jeff Liefer Dayan Viciedo Josh Phegley Josh Fields	53 52 47 47 46 44	4. 5. 6. 7. 8. 9.	Russ Morman Matt Davidson Josh Phegley Josh Fields Jeff Liefer Lou Lucca	212 175 170 155 146 137	4.5.7.8.	Josh Fields Russ Morman Brian Daubach Yolmer Sanchez Matt Davidson	169 169 168 162 157
4. 5. 6. 8. 9.	Matt Davidson Jordan Danks Jeff Liefer Dayan Viciedo Josh Phegley Josh Fields Joe Crede	53 52 47 47 46 44	4. 5. 6. 7. 8. 9.	Russ Morman Matt Davidson Josh Phegley Josh Fields Jeff Liefer Lou Lucca Jeff Inglin	212 175 170 155 146 137	4. 5. 7. 8. 9.	Josh Fields Russ Morman Brian Daubach Yolmer Sanchez Matt Davidson Josh Phegley	169 169 168 162 157
4. 5. 6. 8. 9.	Matt Davidson Jordan Danks Jeff Liefer Dayan Viciedo Josh Phegley Josh Fields Joe Crede STOLEN BASES	53 52 47 47 46 44 41	4. 5. 6. 7. 8. 9.	Russ Morman Matt Davidson Josh Phegley Josh Fields Jeff Liefer Lou Lucca Jeff Inglin WALKS	212 175 170 155 146 137 136	4. 5. 7. 8. 9.	Josh Fields Russ Morman Brian Daubach Yolmer Sanchez Matt Davidson Josh Phegley STRIKEOUTS	169 169 168 162 157 157
4. 5. 6. 8. 9. 10.	Matt Davidson Jordan Danks Jeff Liefer Dayan Viciedo Josh Phegley Josh Fields Joe Crede STOLEN BASES Jerry Owens	53 52 47 47 46 44 41	4. 5. 6. 7. 8. 9. 10.	Russ Morman Matt Davidson Josh Phegley Josh Fields Jeff Liefer Lou Lucca Jeff Inglin WALKS Jordan Danks	212 175 170 155 146 137 136	4. 5. 7. 8. 9.	Josh Fields Russ Morman Brian Daubach Yolmer Sanchez Matt Davidson Josh Phegley STRIKEOUTS Jordan Danks	169 169 168 162 157 157
4. 5. 6. 8. 9. 10.	Matt Davidson Jordan Danks Jeff Liefer Dayan Viciedo Josh Phegley Josh Fields Joe Crede STOLEN BASES Jerry Owens Jason Bourgeois Rafael Skeete	53 52 47 47 46 44 41	4. 5. 6. 7. 8. 9. 10.	Russ Morman Matt Davidson Josh Phegley Josh Fields Jeff Liefer Lou Lucca Jeff Inglin WALKS Jordan Danks Joe Borchard	212 175 170 155 146 137 136 215 156 145	4. 5. 7. 8. 9.	Josh Fields Russ Morman Brian Daubach Yolmer Sanchez Matt Davidson Josh Phegley STRIKEOUTS Jordan Danks Joe Borchard	169 169 168 162 157 157
4. 5. 6. 8. 9. 10.	Matt Davidson Jordan Danks Jeff Liefer Dayan Viciedo Josh Phegley Josh Fields Joe Crede STOLEN BASES Jerry Owens Jason Bourgeois Rafael Skeete	53 52 47 47 46 44 41 93 67 54	4. 5. 6. 7. 8. 9. 10.	Russ Morman Matt Davidson Josh Phegley Josh Fields Jeff Liefer Lou Lucca Jeff Inglin WALKS Jordan Danks Joe Borchard Brian Daubach	212 175 170 155 146 137 136 215 156 145 143	4. 5. 7. 8. 9.	Josh Fields Russ Morman Brian Daubach Yolmer Sanchez Matt Davidson Josh Phegley STRIKEOUTS Jordan Danks Joe Borchard Matt Davidson	169 169 168 162 157 157 532 453 441
4. 5. 6. 8. 9. 10.	Matt Davidson Jordan Danks Jeff Liefer Dayan Viciedo Josh Phegley Josh Fields Joe Crede STOLEN BASES Jerry Owens Jason Bourgeois Rafael Skeete Leury Garcia	53 52 47 47 46 44 41 93 67 54 51	4. 5. 6. 7. 8. 9. 10.	Russ Morman Matt Davidson Josh Phegley Josh Fields Jeff Liefer Lou Lucca Jeff Inglin WALKS Jordan Danks Joe Borchard Brian Daubach Matt Davidson	212 175 170 155 146 137 136 215 156 145 143	4. 5. 7. 8. 9. 1. 2. 3. 4.	Josh Fields Russ Morman Brian Daubach Yolmer Sanchez Matt Davidson Josh Phegley STRIKEOUTS Jordan Danks Joe Borchard Matt Davidson Josh Fields	169 169 168 162 157 157 532 453 441 316
4. 5. 6. 8. 9. 10.	Matt Davidson Jordan Danks Jeff Liefer Dayan Viciedo Josh Phegley Josh Fields Joe Crede STOLEN BASES Jerry Owens Jason Bourgeois Rafael Skeete Leury Garcia Willie Harris	53 52 47 47 46 44 41 93 67 54 51	4. 5. 6. 7. 8. 9. 10.	Russ Morman Matt Davidson Josh Phegley Josh Fields Jeff Liefer Lou Lucca Jeff Inglin WALKS Jordan Danks Joe Borchard Brian Daubach Matt Davidson Josh Fields	212 175 170 155 146 137 136 215 156 145 143 143 134	4. 5. 7. 8. 9. 1. 2. 3. 4. 5.	Josh Fields Russ Morman Brian Daubach Yolmer Sanchez Matt Davidson Josh Phegley STRIKEOUTS Jordan Danks Joe Borchard Matt Davidson Josh Fields Yolmer Sanchez	169 168 162 157 157 532 453 441 316 249
4. 5. 6. 8. 9. 10.	Matt Davidson Jordan Danks Jeff Liefer Dayan Viciedo Josh Phegley Josh Fields Joe Crede STOLEN BASES Jerry Owens Jason Bourgeois Rafael Skeete Leury Garcia Willie Harris Luis Castillo	53 52 47 47 46 44 41 93 67 54 51 49	4. 5. 6. 7. 8. 9. 10.	Russ Morman Matt Davidson Josh Phegley Josh Fields Jeff Liefer Lou Lucca Jeff Inglin WALKS Jordan Danks Joe Borchard Brian Daubach Matt Davidson Josh Fields Chris Clapinski	212 175 170 155 146 137 136 215 156 145 143 134 127	4. 5. 7. 8. 9. 1. 2. 3. 4. 5. 6.	Josh Fields Russ Morman Brian Daubach Yolmer Sanchez Matt Davidson Josh Phegley STRIKEOUTS Jordan Danks Joe Borchard Matt Davidson Josh Fields Yolmer Sanchez Brian Daubach	169 169 168 162 157 157 532 453 441 316 249 240
4. 5. 6. 8. 9. 10. 1. 2. 3. 4. 6. 7.	Matt Davidson Jordan Danks Jeff Liefer Dayan Viciedo Josh Phegley Josh Fields Joe Crede STOLEN BASES Jerry Owens Jason Bourgeois Rafael Skeete Leury Garcia Willie Harris Luis Castillo Yolmer Sanchez	93 67 51 49 47	4. 5. 6. 7. 8. 9. 10. 1. 2. 3. 4. 6. 7.	Russ Morman Matt Davidson Josh Phegley Josh Fields Jeff Liefer Lou Lucca Jeff Inglin WALKS Jordan Danks Joe Borchard Brian Daubach Matt Davidson Josh Fields Chris Clapinski Erik Pappas	212 175 170 155 146 137 136 215 156 145 143 134 127 125	4. 5. 7. 8. 9. 1. 2. 3. 4. 5. 6. 7.	Josh Fields Russ Morman Brian Daubach Yolmer Sanchez Matt Davidson Josh Phegley STRIKEOUTS Jordan Danks Joe Borchard Matt Davidson Josh Fields Yolmer Sanchez Brian Daubach Jim Gallagher	169 169 168 162 157 157 532 453 441 316 249 240 237
4. 5. 6. 8. 9. 10. 1. 2. 3. 4. 6. 7. 8.	Matt Davidson Jordan Danks Jeff Liefer Dayan Viciedo Josh Phegley Josh Fields Joe Crede STOLEN BASES Jerry Owens Jason Bourgeois Rafael Skeete Leury Garcia Willie Harris Luis Castillo Yolmer Sanchez McKay Christensen	93 67 51 49 46 44 41	4. 5. 6. 7. 8. 9. 10. 1. 2. 3. 4. 6. 7. 8. 9.	Russ Morman Matt Davidson Josh Phegley Josh Fields Jeff Liefer Lou Lucca Jeff Inglin WALKS Jordan Danks Joe Borchard Brian Daubach Matt Davidson Josh Fields Chris Clapinski Erik Pappas Jim Gallagher	212 175 170 155 146 137 136 215 156 145 143 134 127 125 114	4. 5. 7. 8. 9. 1. 2. 3. 4. 5. 6. 7. 8. 9.	Josh Fields Russ Morman Brian Daubach Yolmer Sanchez Matt Davidson Josh Phegley STRIKEOUTS Jordan Danks Joe Borchard Matt Davidson Josh Fields Yolmer Sanchez Brian Daubach Jim Gallagher Drew Garcia	169 169 168 162 157 157 532 453 441 316 249 240 237 218

Stats through 2016 Season. \pmb{Bold} indicates a record that was set during the 2016 season.



CHARLOTTE KNIGHTS RECORDS



CAREER PITCHING RECORDS (1988-Present)

	GAMES PITCHED			GAMES STARTED			INNINGS PITCI	HED
1.	Derek Hasselhoff	129	1.	Matt Zaleski	74	1.	Charlie Haeger	495.2
2.	Donn Pall	126	2.	Charlie Haeger	73	2.	Matt Zaleski	437.2
3.	Deunte Heath	118	3.	Jon Rauch	61	3.	Wes Whisler	362.2
4.	Dave Sanders	116	4.	Erik Johnson	60	4.	Felix Diaz	353.0
5.	Ehren Wassermann	113	5.	Felix Diaz	56	5.	Chad Ogea	345.1
6.	Arnie Munoz	102		Mike Porzio	56	6.	Erik Johnson	344.2
	Chad Bradford	102	7.	Wes Whisler	54	7.	Mike Porzio	343.2
8.	Vic Darensbourg	98		Charlie Leesman	54	8.	Jon Rauch	334.1
9.	Jason Childrens	96	9.	Lance Broadway	53	9.	Rey Mendoza	331.0
	Gabe Gonzalez	96	10.	Two Tied	52	10.	Heath Phillips	328.2
		·						
	WINS			LOSSES			SAVES	
1.	Charlie Haeger	29	1.	Charlie Haeger	35	1.	Ed Almonte	40
2.	Heath Phillips	26	2.	Wes Whisler	25	2.	Donn Pall	39
3.	Wes Whisler	25		Matt Zaleski	25	3.	Jeff Bajenaru	29
4.	Erik Johnson	22	4.	Arnie Munoz	23	4.	Jessie Hollins	25
	Chad Ogea	22	5.	Rey Mendoza	22	5.	Mike Christopher	22
6.	Felix Diaz	21	6.	Jeff Secoda	21	6.	Ryan Braun	18
	Ryan Hawblitzel	21		Jeff Marquez	21		Gary Majewski	18
	Jon Rauch	21		Jon Adkins	21		Brian Bruney	18
	Matt Zaleski	21	9.	Charle Leesman	19	9.	Jason Childers	17
10.	Mike Porzio	20	10.	Two Others Tied	18	10.	Luis Andujar	16
	ERA (Min. 180 IP)			HITS ALLOWED			EARNED RUI	
1.	John Salles	2.83	1.	Charlie Haeger	448	1.	Matt Zaleski	220
2.	John Salles Steve Trachsel	3.06	2.	Charlie Haeger Matt Zaleski	440	1.	Matt Zaleski Charlie Haeger	220 213
	John Salles Steve Trachsel Carlos Torres	3.06 3.07	2. 3.	Charlie Haeger Matt Zaleski Rey Mendoza	440 409	2.	Matt Zaleski Charlie Haeger Rey Mendoza	220 213 213
2.	John Salles Steve Trachsel Carlos Torres Dylan Axelrod	3.06 3.07 3.19	2. 3. 4.	Charlie Haeger Matt Zaleski Rey Mendoza Wes Whisler	440 409 397	 4. 	Matt Zaleski Charlie Haeger Rey Mendoza Jason Secoda	220 213 213 173
2. 3.	John Salles Steve Trachsel Carlos Torres Dylan Axelrod Daunte Heath	3.06 3.07 3.19 3.19	 3. 4. 5. 	Charlie Haeger Matt Zaleski Rey Mendoza Wes Whisler Felix Diaz	440 409 397 366	2.4.5	Matt Zaleski Charlie Haeger Rey Mendoza Jason Secoda Wes Whisler	220 213 213 173 170
2.3.4.6.	John Salles Steve Trachsel Carlos Torres Dylan Axelrod Daunte Heath Charles Leesman	3.06 3.07 3.19 3.19 3.27	 3. 4. 6. 	Charlie Haeger Matt Zaleski Rey Mendoza Wes Whisler Felix Diaz Heath Phillips	440 409 397 366 350	 4. 6. 	Matt Zaleski Charlie Haeger Rey Mendoza Jason Secoda Wes Whisler Ryan Kohlmeier	220 213 213 173 170 168
2. 3. 4.	John Salles Steve Trachsel Carlos Torres Dylan Axelrod Daunte Heath Charles Leesman Jason Grimsley	3.06 3.07 3.19 3.19 3.27 3.42	 2. 3. 4. 6. 7. 	Charlie Haeger Matt Zaleski Rey Mendoza Wes Whisler Felix Diaz Heath Phillips Mike Porzio	440 409 397 366 350 345	2. 4. 5 6. 7	Matt Zaleski Charlie Haeger Rey Mendoza Jason Secoda Wes Whisler Ryan Kohlmeier Lance Broadway	220 213 213 173 170 168 167
2.3.4.6.	John Salles Steve Trachsel Carlos Torres Dylan Axelrod Daunte Heath Charles Leesman Jason Grimsley Joel Adamson	3.06 3.07 3.19 3.19 3.27 3.42 3.51	 3. 4. 6. 	Charlie Haeger Matt Zaleski Rey Mendoza Wes Whisler Felix Diaz Heath Phillips Mike Porzio Lance Broadway	440 409 397 366 350 345 344	2. 4. 5 6. 7 8.	Matt Zaleski Charlie Haeger Rey Mendoza Jason Secoda Wes Whisler Ryan Kohlmeier Lance Broadway Mike Porzio	220 213 213 173 170 168 167
 3. 4. 7. 8. 9. 	John Salles Steve Trachsel Carlos Torres Dylan Axelrod Daunte Heath Charles Leesman Jason Grimsley Joel Adamson Greg Kallevig	3.06 3.07 3.19 3.27 3.42 3.51 3.60	 2. 3. 4. 6. 7. 	Charlie Haeger Matt Zaleski Rey Mendoza Wes Whisler Felix Diaz Heath Phillips Mike Porzio Lance Broadway Ryan Hawblitzel	440 409 397 366 350 345 344 344	2. 4. 5 6. 7 8. 9.	Matt Zaleski Charlie Haeger Rey Mendoza Jason Secoda Wes Whisler Ryan Kohlmeier Lance Broadway Mike Porzio Jon Adkins	220 213 213 173 170 168 167 166 159
 3. 4. 7. 8. 9. 	John Salles Steve Trachsel Carlos Torres Dylan Axelrod Daunte Heath Charles Leesman Jason Grimsley Joel Adamson	3.06 3.07 3.19 3.19 3.27 3.42 3.51	 2. 3. 4. 6. 7. 	Charlie Haeger Matt Zaleski Rey Mendoza Wes Whisler Felix Diaz Heath Phillips Mike Porzio Lance Broadway	440 409 397 366 350 345 344 344	2. 4. 5 6. 7 8. 9.	Matt Zaleski Charlie Haeger Rey Mendoza Jason Secoda Wes Whisler Ryan Kohlmeier Lance Broadway Mike Porzio	220 213 213 173 170 168 167
 3. 4. 7. 8. 9. 	John Salles Steve Trachsel Carlos Torres Dylan Axelrod Daunte Heath Charles Leesman Jason Grimsley Joel Adamson Greg Kallevig Erik Johnson	3.06 3.07 3.19 3.27 3.42 3.51 3.60	 2. 3. 4. 6. 7. 	Charlie Haeger Matt Zaleski Rey Mendoza Wes Whisler Felix Diaz Heath Phillips Mike Porzio Lance Broadway Ryan Hawblitzel Jason Secoda	440 409 397 366 350 345 344 344	2. 4. 5 6. 7 8. 9.	Matt Zaleski Charlie Haeger Rey Mendoza Jason Secoda Wes Whisler Ryan Kohlmeier Lance Broadway Mike Porzio Jon Adkins Felix Diaz	220 213 213 173 170 168 167 166 159
2. 3. 4. 6. 7. 8. 9. 10.	John Salles Steve Trachsel Carlos Torres Dylan Axelrod Daunte Heath Charles Leesman Jason Grimsley Joel Adamson Greg Kallevig Erik Johnson	3.06 3.07 3.19 3.27 3.42 3.51 3.60 3.66	2. 3. 4. 5. 6. 7. 8.	Charlie Haeger Matt Zaleski Rey Mendoza Wes Whisler Felix Diaz Heath Phillips Mike Porzio Lance Broadway Ryan Hawblitzel Jason Secoda	440 409 397 366 350 345 344 344 344	2. 4. 5 6. 7 8. 9. 10.	Matt Zaleski Charlie Haeger Rey Mendoza Jason Secoda Wes Whisler Ryan Kohlmeier Lance Broadway Mike Porzio Jon Adkins Felix Diaz WALKS	220 213 213 173 170 168 167 166 159
2. 3. 4. 6. 7. 8. 9. 10.	John Salles Steve Trachsel Carlos Torres Dylan Axelrod Daunte Heath Charles Leesman Jason Grimsley Joel Adamson Greg Kallevig Erik Johnson RUNS ALLOWED Charlie Haeger	3.06 3.07 3.19 3.27 3.42 3.51 3.60 3.66	2. 3. 4. 5. 6. 7. 8.	Charlie Haeger Matt Zaleski Rey Mendoza Wes Whisler Felix Diaz Heath Phillips Mike Porzio Lance Broadway Ryan Hawblitzel Jason Secoda STRIKEOUTS Charlie Haeger	440 409 397 366 350 345 344 344 344	2. 4. 5 6. 7 8. 9. 10.	Matt Zaleski Charlie Haeger Rey Mendoza Jason Secoda Wes Whisler Ryan Kohlmeier Lance Broadway Mike Porzio Jon Adkins Felix Diaz WALKS Charlie Haeger	220 213 213 173 170 168 167 166 159 157
2. 3. 4. 6. 7. 8. 9. 10.	John Salles Steve Trachsel Carlos Torres Dylan Axelrod Daunte Heath Charles Leesman Jason Grimsley Joel Adamson Greg Kallevig Erik Johnson RUNS ALLOWED Charlie Haeger Rey Mendoza	3.06 3.07 3.19 3.27 3.42 3.51 3.60 3.66	2. 3. 4. 5. 6. 7. 8.	Charlie Haeger Matt Zaleski Rey Mendoza Wes Whisler Felix Diaz Heath Phillips Mike Porzio Lance Broadway Ryan Hawblitzel Jason Secoda STRIKEOUTS Charlie Haeger Deunte Heath	440 409 397 366 350 345 344 344 344 373 300	2. 4. 5 6. 7 8. 9. 10.	Matt Zaleski Charlie Haeger Rey Mendoza Jason Secoda Wes Whisler Ryan Kohlmeier Lance Broadway Mike Porzio Jon Adkins Felix Diaz WALKS Charlie Haeger Matt Zaleski	220 213 213 173 170 168 167 166 159 157
2. 3. 4. 6. 7. 8. 9. 10.	John Salles Steve Trachsel Carlos Torres Dylan Axelrod Daunte Heath Charles Leesman Jason Grimsley Joel Adamson Greg Kallevig Erik Johnson RUNS ALLOWED Charlie Haeger Rey Mendoza Matt Zaleski	3.06 3.07 3.19 3.27 3.42 3.51 3.60 3.66	2. 3. 4. 5. 6. 7. 8. 1. 2. 3.	Charlie Haeger Matt Zaleski Rey Mendoza Wes Whisler Felix Diaz Heath Phillips Mike Porzio Lance Broadway Ryan Hawblitzel Jason Secoda STRIKEOUTS Charlie Haeger Deunte Heath Erik Johnson	440 409 397 366 350 345 344 344 344 373 300 291	2. 4. 5 6. 7 8. 9. 10.	Matt Zaleski Charlie Haeger Rey Mendoza Jason Secoda Wes Whisler Ryan Kohlmeier Lance Broadway Mike Porzio Jon Adkins Felix Diaz WALKS Charlie Haeger Matt Zaleski Rey Mendozza	220 213 213 173 170 168 167 166 159 157
2. 3. 4. 6. 7. 8. 9. 10. 1. 2. 3. 4.	John Salles Steve Trachsel Carlos Torres Dylan Axelrod Daunte Heath Charles Leesman Jason Grimsley Joel Adamson Greg Kallevig Erik Johnson RUNS ALLOWED Charlie Haeger Rey Mendoza Matt Zaleski Wes Whisler	3.06 3.07 3.19 3.27 3.42 3.51 3.60 3.66 249 247 230 217	2. 3. 4. 5. 6. 7. 8. 1. 2. 3. 3.	Charlie Haeger Matt Zaleski Rey Mendoza Wes Whisler Felix Diaz Heath Phillips Mike Porzio Lance Broadway Ryan Hawblitzel Jason Secoda STRIKEOUTS Charlie Haeger Deunte Heath Erik Johnson Felix Diaz	440 409 397 366 350 345 344 344 344 300 291 287	2. 4. 5 6. 7 8. 9. 10.	Matt Zaleski Charlie Haeger Rey Mendoza Jason Secoda Wes Whisler Ryan Kohlmeier Lance Broadway Mike Porzio Jon Adkins Felix Diaz WALKS Charlie Haeger Matt Zaleski Rey Mendozza Wes Whisler	220 213 213 173 170 168 167 166 159 157
2. 3. 4. 6. 7. 8. 9. 10. 1. 2. 3. 4. 5.	John Salles Steve Trachsel Carlos Torres Dylan Axelrod Daunte Heath Charles Leesman Jason Grimsley Joel Adamson Greg Kallevig Erik Johnson RUNS ALLOWED Charlie Haeger Rey Mendoza Matt Zaleski Wes Whisler Jason Secoda	3.06 3.07 3.19 3.27 3.42 3.51 3.60 3.66 249 247 230 217 201	2. 3. 4. 5. 6. 7. 8. 1. 2. 3. 4.	Charlie Haeger Matt Zaleski Rey Mendoza Wes Whisler Felix Diaz Heath Phillips Mike Porzio Lance Broadway Ryan Hawblitzel Jason Secoda STRIKEOUTS Charlie Haeger Deunte Heath Erik Johnson Felix Diaz Matt Zaleski	440 409 397 366 350 345 344 344 344 373 300 291 287 283	2. 4. 5 6. 7 8. 9. 10.	Matt Zaleski Charlie Haeger Rey Mendoza Jason Secoda Wes Whisler Ryan Kohlmeier Lance Broadway Mike Porzio Jon Adkins Felix Diaz WALKS Charlie Haeger Matt Zaleski Rey Mendozza Wes Whisler Carlos Torres	220 213 213 173 170 168 167 166 159 157
2. 3. 4. 6. 7. 8. 9. 10. 1. 2. 3. 4. 5. 6.	John Salles Steve Trachsel Carlos Torres Dylan Axelrod Daunte Heath Charles Leesman Jason Grimsley Joel Adamson Greg Kallevig Erik Johnson RUNS ALLOWED Charlie Haeger Rey Mendoza Matt Zaleski Wes Whisler Jason Secoda Mike Porzio	3.06 3.07 3.19 3.27 3.42 3.51 3.60 3.66 249 247 230 217 201 189	2. 3. 4. 5. 6. 7. 8. 1. 2. 3. 4. 5.	Charlie Haeger Matt Zaleski Rey Mendoza Wes Whisler Felix Diaz Heath Phillips Mike Porzio Lance Broadway Ryan Hawblitzel Jason Secoda STRIKEOUTS Charlie Haeger Deunte Heath Erik Johnson Felix Diaz Matt Zaleski Mike Porzio	440 409 397 366 350 345 344 344 344 324 373 300 291 287 283 281	2. 4. 5 6. 7 8. 9. 10.	Matt Zaleski Charlie Haeger Rey Mendoza Jason Secoda Wes Whisler Ryan Kohlmeier Lance Broadway Mike Porzio Jon Adkins Felix Diaz WALKS Charlie Haeger Matt Zaleski Rey Mendozza Wes Whisler Carlos Torres Erik Johnson	220 213 213 173 170 168 167 166 159 157
2. 3. 4. 6. 7. 8. 9. 10. 1. 2. 3. 4. 5. 6. 7.	John Salles Steve Trachsel Carlos Torres Dylan Axelrod Daunte Heath Charles Leesman Jason Grimsley Joel Adamson Greg Kallevig Erik Johnson RUNS ALLOWED Charlie Haeger Rey Mendoza Matt Zaleski Wes Whisler Jason Secoda Mike Porzio Lance Broadway	3.06 3.07 3.19 3.27 3.42 3.51 3.60 3.66 249 247 230 217 201 189 186	2. 3. 4. 5. 6. 7. 8. 1. 2. 3. 4. 5. 6.	Charlie Haeger Matt Zaleski Rey Mendoza Wes Whisler Felix Diaz Heath Phillips Mike Porzio Lance Broadway Ryan Hawblitzel Jason Secoda STRIKEOUTS Charlie Haeger Deunte Heath Erik Johnson Felix Diaz Matt Zaleski Mike Porzio Jon Rauch	440 409 397 366 350 345 344 344 344 324 373 287 283 281 279	2. 4. 5 6. 7 8. 9. 10.	Matt Zaleski Charlie Haeger Rey Mendoza Jason Secoda Wes Whisler Ryan Kohlmeier Lance Broadway Mike Porzio Jon Adkins Felix Diaz WALKS Charlie Haeger Matt Zaleski Rey Mendozza Wes Whisler Carlos Torres Erik Johnson Mike Porzio	220 213 213 173 170 168 167 166 159 157 222 155 147 141 138 131
2. 3. 4. 6. 7. 8. 9. 10. 1. 2. 3. 4. 5. 6. 7. 8.	John Salles Steve Trachsel Carlos Torres Dylan Axelrod Daunte Heath Charles Leesman Jason Grimsley Joel Adamson Greg Kallevig Erik Johnson RUNS ALLOWED Charlie Haeger Rey Mendoza Matt Zaleski Wes Whisler Jason Secoda Mike Porzio Lance Broadway Jon Adkins	3.06 3.07 3.19 3.27 3.42 3.51 3.60 3.66 249 247 230 217 201 189 186 180	2. 3. 4. 5. 6. 7. 8. 1. 2. 3. 4. 5. 6. 8.	Charlie Haeger Matt Zaleski Rey Mendoza Wes Whisler Felix Diaz Heath Phillips Mike Porzio Lance Broadway Ryan Hawblitzel Jason Secoda STRIKEOUTS Charlie Haeger Deunte Heath Erik Johnson Felix Diaz Matt Zaleski Mike Porzio Jon Rauch Carlos Torres	440 409 397 366 350 345 344 344 344 373 281 287 283 281 279 249	2. 4. 5 6. 7 8. 9. 10.	Matt Zaleski Charlie Haeger Rey Mendoza Jason Secoda Wes Whisler Ryan Kohlmeier Lance Broadway Mike Porzio Jon Adkins Felix Diaz WALKS Charlie Haeger Matt Zaleski Rey Mendozza Wes Whisler Carlos Torres Erik Johnson Mike Porzio Deunte Heath	220 213 213 173 170 168 167 166 159 157 222 155 147 141 138 131 131
2. 3. 4. 6. 7. 8. 9. 10. 1. 2. 3. 4. 5. 6. 7. 8. 9.	John Salles Steve Trachsel Carlos Torres Dylan Axelrod Daunte Heath Charles Leesman Jason Grimsley Joel Adamson Greg Kallevig Erik Johnson RUNS ALLOWED Charlie Haeger Rey Mendoza Matt Zaleski Wes Whisler Jason Secoda Mike Porzio Lance Broadway	3.06 3.07 3.19 3.27 3.42 3.51 3.60 3.66 249 247 230 217 201 189 186 180 179	2. 3. 4. 5. 6. 7. 8. 1. 2. 3. 3. 4. 5. 6. 8. 9.	Charlie Haeger Matt Zaleski Rey Mendoza Wes Whisler Felix Diaz Heath Phillips Mike Porzio Lance Broadway Ryan Hawblitzel Jason Secoda STRIKEOUTS Charlie Haeger Deunte Heath Erik Johnson Felix Diaz Matt Zaleski Mike Porzio Jon Rauch	440 409 397 366 350 345 344 344 344 373 300 291 287 283 281 279 249 248	2. 4. 5 6. 7 8. 9. 10. 1. 2. 3. 4. 5. 6. 8. 9.	Matt Zaleski Charlie Haeger Rey Mendoza Jason Secoda Wes Whisler Ryan Kohlmeier Lance Broadway Mike Porzio Jon Adkins Felix Diaz WALKS Charlie Haeger Matt Zaleski Rey Mendozza Wes Whisler Carlos Torres Erik Johnson Mike Porzio	220 213 213 173 170 168 167 166 159 157 222 155 147 141 138 131

Stats through 2016 Season. $\bf Bold$ indicates a record that was set during the 2016 season.



KNIGHTS STADIUM HISTORY



OPENING DAY LINEUPS (1990-2013)

4/7/90 @ Huntsville (L, 5-1) 1. Ty Griffin 2. Alex Arias 3. Rick Wilkins 4. Butch Garcia 5. Lenny Bell 6. Pablo Rivera 7. Richie Grayum 8. Phil Hannon 9. Rusty Crockett	3B SS C DH 1B RF LF CF 2B	4/6/96 @ Rochester (W, 6-1) 1. Ralph Milliard 2. Jason Robertson 3. Billy McMillon 4. Russ Morman 5. Tommy Gregg 6. Darrell Whitmore 7. Edgar Renteria 8. Marc Ronan 9. Lou Lucca	2B CF LF 1B DH RF SS C	4/4/02 @ Norfolk (L, 6-2) 1. Willie Harris 2. Tim Hummel 3. Joe Crede 4. Jeff Inglin 5. Darron Ingram 6. Mike Zywica 7. Eric Battersby 8. Josh Paul 9. Justin Baughman Jim Parque	2B SS 3B DH LF RF 1B C CF P	4/3/08 @ Columbus (L, 5-1) 1. Jason Bourgeois 2. Mike Rouse 3. Josh Fields 4. Brad Eldred 5. Royce Huffman 6. Tom Collaro 7. Dewayne Wise 8. Paul Phillips 9. Chris Getz Charlie Haeger	LF SS 3B RF 1B DH CF C 2B P
 4/11/91 @ Chattanooga (W, 4-1). Rusty Crockett 2. Billy White 3. Elvin Paulino 4. Doug Welch 5. Kevin Roberson 6. Alex Arias 7. Scott Taylor 8. Fernando Ramsey 9. Tim Parekr 	3) 3B 2B 1B LF RF SS C CF P	4/3/97 vs Pawtucket (W, 11-8) 1. Ralph Milliard 2. Dave Berg 3. Billy McMillon 4. Russ Morman 5. Brian Daubach 6. John Wehner 7. Todd Dunwoody 8. Chris Sheff 9. Mike Redmond	2B SS LF 1B DH 3B CF RF	 4/3/03 vs. Richmond (W, 7-6) 1. Willie Harris 2. Aaron Miles 3. Joe Borchard 4. Mario Valenzuela 5. Cliff Brumbaugh 6. Tim Hummel 7. Scott Morgan 8. Jamie Burke 9. Jorge Nunez Jon Adkins 	2B DH CF LF RF 3B 1B C SS P	 4/9/09 vs. Gwinnett (L, 9-1) 1. Miguel Negron 2. Eider Torres 3. Brian Myrow 4. Michael Restovich 5. Ben Broussard 6. Josh Kroeger 7. Javier Castillo 8. Cole Armstrong 9. Keith Ginter John Van Benschoten 	CF SS 1B LF DH RF 3B C 2B P
 4/9/92 @ Greenville (L, 6-5) 1. Phil Dauphin 2. Billy White 3. Christopher Ebright 4. John Jenson 5. Mike Grace 6. Matt Walbeck 7. Jerrone Williams 8. Darrin Duffy 9. Tim Parker 	CF 2B 1B RF 3B C LF SS P	4/9/98 @ Richmond (W, 7-3) 1. Chris Clapinski 2. Lionel Hastings 3. Brian Daubach 4. John Roskos 5. Todd Dunwoody 6. John Wehner 7. Lou Lucca 8. Randy Knorr 9. Andy Larkin	3B 2B LF 1B CF RF SS C	4/8/04 @ Columbus (W, 3-2) 1. Bry Nelson 2. Jamie Burke 3. Jeremy Reed 4. Mike Rivera 5. Joe Borchard 6. Mike Bell 7. Bob Smith 8. Mario Valenzuela 9. Kelly Dransfeldt Jon Rauch	2B C CF 1B RF 3B DH LF SS P	 4/8/10 @ Gwinnett (L, 8-6) 1. Alejandro De Aza 2. Jordan Danks 3. Stefan Gartrell 4. Josh Kroeger 5. Tyler Flowers 6. Dayan Viciedo 7. Javier Castillo 8. Brent Lillibridge 9. C.J. Retherford Lucas Harrell 	LF CF RF DH C 1B 3B SS 2B P
4/8/93 vs. Ottawa (L, 8-6) 1. Wayne Kirby 2. Ken Ramos 3. Mark Lewis 4. Sam Horn 5. Beau Allred 6. Jim Thome 7. George Canale 8. Jeff Schaefer 9. Jesse Levis	CF LF SS DH RF 3B 1B 2B C	4/8/99 vs. Norfolk (L, 10-5) 1. Tilson Brito 2. Jeff Inglin 3. Carlos Lee 4. Gabby Martinez 5. Chad Mottola 6. Luis Raven 7. Mitch Simons 8. Mario Valdez 9. Robert Machado	2B LF 3B SS RF DH CF 1B C	4/7/05 vs. Columbus (L, 11-10) 1. Felix Martinez 2. Jamie Burke 3. Brian Anderson 4. Joe Borchard 5. Jorge Toca 6. Tony Alvarez 7. Ben Davis 8. Scott Bikowski 9. Pedro Lopez Jon Adkins	2B 3B CF RF 1B DH C LF SS P	 4/7/11 vs. Norfolk (W, 4-3) 1. Alejandro De Aza 2. Jim Gallagher 3. Dayan Viciedo 4. Tyler Flowers 5. Dallas McPherson 6. Stefan Gartrell 7. Jordan Danks 8. Gookie Dawkins 9. Eduardo Escobar Lucas Harrell 	LF 1B RF C 3B DH CF 2B SS P
4/7/94 @ Norfolk (L, 2-0) 1. Omar Ramirez 2. Ruben Amaro 3. Matt Merullo 4. Chris Cron 5. Herbert Perry 6. David Bell 7. Tim Jones 8. Miguel Flores 9. Brian Giles	CF LF C DH 1B 3B SS 2B RF	4/6/00 vs. Pawtucket (W, 6-2) 1. Mike Caruso 2. Liu Rodriguez 3. Brad Seitzer 4. J.R. Phillips 5. Yamil Benitez 6. Desi Wilson 7. Steve Gibralter 8. Scott Lydy 9. Jim Foster	SS 2B 3B 1B LF DH CF RF C	4/6/06 @ Toledo (W, 1-0) 1. Jerry Owens 2. Andy Gonzalez 3. Ryan Sweeney 4. Josh Fields 5. Ruben Rivera 6. Casey Rogowski 7. Darren Blakely 8. Chris Stewart 9. Jorge Velandia Tim Redding	CF 2B RF 3B DH 1B LF C SS P	 4/6/12 vs. Norfolk (W, 6-5) 1. Tyler Kuhn 2. Greg Golson 3. Dallas McPherson 4. Connor Jackson 5. Dan Johnson 6. Hector Gimenez 7. Jordan Danks 8. Josh Phegley 9. Osvaldo Martinez Charlie Shirek 	2B LF 3B RF 1B DH CF C SS P
4/6/95 vs. Norfolk (L, 4-2) 1. John Massarelli 2. Jeff Carter 3. Tommy Gregg 4. Russ Morman 5. Steve Carter 6. Terry Jorgensen 7. Erik Pappas 8. Jerry Schunk 9. Marc Valdes	CF 2B LF 1B RF 2B C SS P	4/5/01 vs. Norfolk (L, 5-4) 1. McKay Christensen 2. Liu Rodriguez 3. Aaron Rowand 4. Jeff Liefer 5. Joe Crede 6. Toby Rumfield 7. Mark Johnson 8. Chris Ashby 9. Jason Dellaero Jon Garland	CF 2B RF 1B 3B DH C LF SS P	 4/5/07 vs. Pawtucket (L, 7-4) 1. Jerry Owens 2. Pedro Lopez 3. Casey Rogowski 4. Josh Fields 5. Ernie Young 6. Ryan Sweeney 7. Andy Gonzalez 8. Luis Terrero 9. Wiki Gonzalez Heath Phillips 	LF 2B 1B 3B DH CF SS RF C	 4/5/13 @ Gwinnett (L, 5-4) 1. Jared Mitchell 2. Yolmer Sanchez 3. Brent Morel 4. Jordan Danks 5. Tyler Greene 6. Josh Phegley 7. Seth Loman 8. Steve Tolleson 9. Luis Durango Zach Stewart 	CF 2B 3B RF SS C 1B DH LF P

KNIGHTS STADIUM LASTS



Overall:

Ditabar	Doubto Hooth KNICHTS (0/2/2012)
	Deunte Heath, KNIGHTS (9/2/2013)
	Philip Gosselin, GWN (9/2/2013)
	Andy Wilkins KNIGHTS (9/2/2013)
Hit:	Todd Cunningham, GWN (9/2/2013)
Single:	Todd Cunningham, GWN (9/2/2013)
	Andy Wilkins, KNIGHTS (9/2/2013)
	Blake Tekotte, KNIGHTS (9/1/2013)
•	Evan Gattis, GWN (9/2/2013)
	Jim Gallagher KNIGHTS by Andrew Russell, GWN (9/2/2013)
	Steve Tolleson, KNIGHTS (9/2/2013)
	Travis Ishikawa, KNIGHTS (9/2/2013)
	, ,
	Andy Wilkins, KNIGHTS (9/2/2013)
	Blake Tekotte, KNIGHTS (9/2/2013)
	Steve Tolleson, KNIGHTS (9/2/2013)
	David Hale, GWN (9/2/2013)
Outfield Assist:	Michael Earley, KNIGHTS (9/1/2013)
Win:	Zach Stewart, KNIGHTS (9/2/2013)
	David Hale, GWN (9/2/2013)
	Wirfin Obispo, GWN (8/31/2013)
	Joe Beimel, GWN (8/31/2013)
	Zach Stewart, KNIGHTS (9/2/2013)
Dalk	Leyson Septimo, KNIGHTS (8/18/2013)
	Knighte:
Ditchor:	Knights:
	Deunte Heath (9/2/2013)
Batter:	Deunte Heath (9/2/2013) Jim Gallagher (9/2/2013)
Batter:Hit:	
Batter: Hit: Single:	
Batter: Hit: Single: Double:	
Batter: Hit: Single: Double: Triple:	Deunte Heath (9/2/2013) Jim Gallagher (9/2/2013) Yolmer Sanchez (9/2/2013) Yolmer Sanchez (9/2/2013) Andy Wilkins (9/2/2013) Blake Tekotte (9/1/2013)
Batter: Hit: Single: Double: Triple: Home Run:	Deunte Heath (9/2/2013) Jim Gallagher (9/2/2013) Yolmer Sanchez (9/2/2013) Yolmer Sanchez (9/2/2013) Andy Wilkins (9/2/2013) Blake Tekotte (9/1/2013) Travis Ishikawa (8/30/2013)
Batter: Hit: Single: Double: Triple: Home Run: Walk:	Deunte Heath (9/2/2013) Jim Gallagher (9/2/2013) Yolmer Sanchez (9/2/2013) Yolmer Sanchez (9/2/2013) Andy Wilkins (9/2/2013) Blake Tekotte (9/1/2013) Travis Ishikawa (8/30/2013) Steve Tolleson (9/2/2013)
Batter: Hit: Single: Double: Triple: Home Run: Walk: Run:	Deunte Heath (9/2/2013) Jim Gallagher (9/2/2013) Yolmer Sanchez (9/2/2013) Yolmer Sanchez (9/2/2013) Andy Wilkins (9/2/2013) Blake Tekotte (9/1/2013) Travis Ishikawa (8/30/2013) Steve Tolleson (9/2/2013) Travis Ishikawa (9/2/2013)
Batter: Hit: Single: Double: Triple: Home Run: Walk: Run:	Deunte Heath (9/2/2013) Jim Gallagher (9/2/2013) Yolmer Sanchez (9/2/2013) Yolmer Sanchez (9/2/2013) Andy Wilkins (9/2/2013) Blake Tekotte (9/1/2013) Travis Ishikawa (8/30/2013) Steve Tolleson (9/2/2013) Travis Ishikawa (9/2/2013)
Batter: Hit: Single: Double: Triple: Home Run: Walk: Run: Run Batted In:	Deunte Heath (9/2/2013) Jim Gallagher (9/2/2013) Yolmer Sanchez (9/2/2013) Yolmer Sanchez (9/2/2013) Andy Wilkins (9/2/2013) Blake Tekotte (9/1/2013) Travis Ishikawa (8/30/2013) Steve Tolleson (9/2/2013) Travis Ishikawa (9/2/2013) Andy Wilkins (9/2/2013)
Batter: Hit: Single: Double: Triple: Home Run: Walk: Run: Run Batted In: Stolen Base:	Deunte Heath (9/2/2013) Jim Gallagher (9/2/2013) Yolmer Sanchez (9/2/2013) Yolmer Sanchez (9/2/2013) Andy Wilkins (9/2/2013) Blake Tekotte (9/1/2013) Travis Ishikawa (8/30/2013) Steve Tolleson (9/2/2013) Travis Ishikawa (9/2/2013) Andy Wilkins (9/2/2013) Blake Tekotte (9/2/2013)
Batter: Hit: Single: Double: Triple: Home Run: Walk: Run: Run Batted In: Stolen Base: Caught Stealing:	Deunte Heath (9/2/2013) Jim Gallagher (9/2/2013) Yolmer Sanchez (9/2/2013) Yolmer Sanchez (9/2/2013) Andy Wilkins (9/2/2013) Blake Tekotte (9/1/2013) Travis Ishikawa (8/30/2013) Steve Tolleson (9/2/2013) Travis Ishikawa (9/2/2013) Andy Wilkins (9/2/2013) Andy Wilkins (9/2/2013) Blake Tekotte (9/2/2013) Steve Tolleson (9/2/2013)
Batter: Hit: Single: Double: Triple: Home Run: Walk: Run: Run Batted In: Stolen Base: Caught Stealing: Error:	Deunte Heath (9/2/2013) Jim Gallagher (9/2/2013) Yolmer Sanchez (9/2/2013) Yolmer Sanchez (9/2/2013) Andy Wilkins (9/2/2013) Blake Tekotte (9/1/2013) Travis Ishikawa (8/30/2013) Steve Tolleson (9/2/2013) Travis Ishikawa (9/2/2013) Andy Wilkins (9/2/2013) Blake Tekotte (9/2/2013) Blake Tekotte (9/2/2013) Steve Tolleson (9/2/2013) Mike McDade (9/1/2013)
Batter: Hit: Single: Double: Triple: Home Run: Walk: Run: Run Batted In: Stolen Base: Caught Stealing: Error: Outfield Assist:	Deunte Heath (9/2/2013) Jim Gallagher (9/2/2013) Yolmer Sanchez (9/2/2013) Yolmer Sanchez (9/2/2013) Andy Wilkins (9/2/2013) Blake Tekotte (9/1/2013) Travis Ishikawa (8/30/2013) Steve Tolleson (9/2/2013) Travis Ishikawa (9/2/2013) Andy Wilkins (9/2/2013) Andy Wilkins (9/2/2013) Blake Tekotte (9/2/2013) Steve Tolleson (9/2/2013) Steve Tolleson (9/2/2013) Mike McDade (9/1/2013) Michael Earley (9/1/2013)
Batter: Hit: Single: Double: Triple: Home Run: Walk: Run: Run Batted In: Stolen Base: Caught Stealing: Error: Outfield Assist: Win:	Deunte Heath (9/2/2013) Jim Gallagher (9/2/2013) Yolmer Sanchez (9/2/2013) Yolmer Sanchez (9/2/2013) Andy Wilkins (9/2/2013) Blake Tekotte (9/1/2013) Travis Ishikawa (8/30/2013) Steve Tolleson (9/2/2013) Travis Ishikawa (9/2/2013) Andy Wilkins (9/2/2013) Andy Wilkins (9/2/2013) Blake Tekotte (9/2/2013) Blake Tekotte (9/2/2013) Steve Tolleson (9/2/2013) Mike McDade (9/1/2013) Michael Earley (9/1/2013) Zach Stewart (9/2/2013)
Batter: Hit: Single: Double: Triple: Home Run: Walk: Run: Run Batted In: Stolen Base: Caught Stealing: Error: Outfield Assist: Win: Loss:	Deunte Heath (9/2/2013) Jim Gallagher (9/2/2013) Yolmer Sanchez (9/2/2013) Yolmer Sanchez (9/2/2013) Andy Wilkins (9/2/2013) Blake Tekotte (9/1/2013) Travis Ishikawa (8/30/2013) Steve Tolleson (9/2/2013) Travis Ishikawa (9/2/2013) Andy Wilkins (9/2/2013) Andy Wilkins (9/2/2013) Blake Tekotte (9/2/2013) Blake Tekotte (9/2/2013) Steve Tolleson (9/2/2013) Mike McDade (9/1/2013) Michael Earley (9/1/2013) Zach Stewart (9/2/2013) Taylor Thompson (9/1/2013)
Batter: Hit: Single: Double: Triple: Home Run: Walk: Run: Run Batted In: Stolen Base: Caught Stealing: Error: Outfield Assist: Win: Loss: Save:	Deunte Heath (9/2/2013) Jim Gallagher (9/2/2013) Yolmer Sanchez (9/2/2013) Yolmer Sanchez (9/2/2013) Andy Wilkins (9/2/2013) Blake Tekotte (9/1/2013) Travis Ishikawa (8/30/2013) Steve Tolleson (9/2/2013) Travis Ishikawa (9/2/2013) Andy Wilkins (9/2/2013) Andy Wilkins (9/2/2013) Blake Tekotte (9/2/2013) Andy Wilkins (9/2/2013) Steve Tolleson (9/2/2013) Mike McDade (9/1/2013) Michael Earley (9/1/2013) Zach Stewart (9/2/2013) Taylor Thompson (9/1/2013) Daniel Webb (8/29/2013)
Batter: Hit: Single: Double: Triple: Home Run: Walk: Run: Run Batted In: Stolen Base: Caught Stealing: Error: Outfield Assist: Win: Loss: Save: Hold:	Deunte Heath (9/2/2013) Jim Gallagher (9/2/2013) Yolmer Sanchez (9/2/2013) Yolmer Sanchez (9/2/2013) Andy Wilkins (9/2/2013) Blake Tekotte (9/1/2013) Travis Ishikawa (8/30/2013) Steve Tolleson (9/2/2013) Travis Ishikawa (9/2/2013) Andy Wilkins (9/2/2013) Andy Wilkins (9/2/2013) Blake Tekotte (9/2/2013) Steve Tolleson (9/2/2013) Mike McDade (9/1/2013) Michael Earley (9/1/2013) Michael Earley (9/1/2013) Taylor Thompson (9/1/2013) Daniel Webb (8/29/2013) Simon Castro (8/7/2013)
Batter: Hit: Single: Double: Triple: Home Run: Walk: Run: Run Batted In: Stolen Base: Caught Stealing: Error: Outfield Assist: Win: Loss: Save: Hold: Strikeout (Pitcher):	Deunte Heath (9/2/2013) Jim Gallagher (9/2/2013) Yolmer Sanchez (9/2/2013) Yolmer Sanchez (9/2/2013) Andy Wilkins (9/2/2013) Blake Tekotte (9/1/2013) Travis Ishikawa (8/30/2013) Steve Tolleson (9/2/2013) Andy Wilkins (9/2/2013) Travis Ishikawa (9/2/2013) Andy Wilkins (9/2/2013) Blake Tekotte (9/2/2013) Andy Wilkins (9/2/2013) Steve Tolleson (9/2/2013) Mike McDade (9/1/2013) Michael Earley (9/1/2013) Zach Stewart (9/2/2013) Taylor Thompson (9/1/2013) Daniel Webb (8/29/2013) Simon Castro (8/7/2013) Zach Stewart (9/2/2013)
Batter: Hit: Single: Double: Triple: Home Run: Walk: Run: Run Batted In: Stolen Base: Caught Stealing: Error: Outfield Assist: Win: Loss: Save: Hold: Strikeout (Pitcher): Wild Pitch:	Deunte Heath (9/2/2013) Jim Gallagher (9/2/2013) Yolmer Sanchez (9/2/2013) Yolmer Sanchez (9/2/2013) Andy Wilkins (9/2/2013) Blake Tekotte (9/1/2013) Travis Ishikawa (8/30/2013) Steve Tolleson (9/2/2013) Travis Ishikawa (9/2/2013) Andy Wilkins (9/2/2013) Travis Ishikawa (9/2/2013) Andy Wilkins (9/2/2013) Blake Tekotte (9/2/2013) Steve Tolleson (9/2/2013) Mike McDade (9/1/2013) Michael Earley (9/1/2013) Zach Stewart (9/2/2013) Taylor Thompson (9/1/2013) Daniel Webb (8/29/2013) Simon Castro (8/7/2013) Zach Stewart (9/2/2013) Zach Stewart (9/2/2013)
Batter: Hit: Single: Double: Triple: Home Run: Walk: Run: Run Batted In: Stolen Base: Caught Stealing: Error: Outfield Assist: Win: Loss: Save: Hold: Strikeout (Pitcher): Wild Pitch: Hit By Pitch:	Deunte Heath (9/2/2013) Jim Gallagher (9/2/2013) Yolmer Sanchez (9/2/2013) Yolmer Sanchez (9/2/2013) Andy Wilkins (9/2/2013) Blake Tekotte (9/1/2013) Travis Ishikawa (8/30/2013) Steve Tolleson (9/2/2013) Andy Wilkins (9/2/2013) Travis Ishikawa (9/2/2013) Andy Wilkins (9/2/2013) Blake Tekotte (9/2/2013) Andy Wilkins (9/2/2013) Steve Tolleson (9/2/2013) Mike McDade (9/1/2013) Michael Earley (9/1/2013) Zach Stewart (9/2/2013) Taylor Thompson (9/1/2013) Daniel Webb (8/29/2013) Simon Castro (8/7/2013) Zach Stewart (9/2/2013)

REMEMBERING KNIGHTS STADIUM





Fast Facts

- The Knights moved from Charlotte, NC to Fort Mill, SC in 1989. A year later, the team opened up Knights Castle (1990).
- The largest crowed to watch a game in the 24-year history of Knights Stadium was 15,591 on July 4, 2008 vs. the Durham Bulls.
- The Knights played their final game at Knights Stadium on September 2, 2013 in a 4-0 victory over the Gwinnett Braves.

Knights Stadium Knotes

THE FINALE: 2013's finale marked the final game at Knights Stadium after more than 24 years. The Knights, however played 25 total seasons in Fort Mill, SC (1989 was spent in a temporary facility) -- after one season as the Knights in Charlotte (1988). Knights Castle debuted in 1990 and the Knights were the Double-A affiliate of the Chicago Cubs (1989-92) before moving to Triple-A in 1993 to become an affiliate of the Cleveland Indians (93-94). Charlotte won their first Governors' Cup Championship in 1993 with manager Charlie Manuel at the helm. The Knights switched affiliates in 1995 -- this time becoming the Triple-A affiliate of the Florida Marlins from 1995-1998. The Chicago White Sox entered the picture in 1999 and have been the parent club ever since. They will continue their affiliation with the White Sox through the 2020 season after signing a six-year extension this past December.

KNIGHTS STADIUM NO-HITTERS: The Knights celebrated "Christmas in July" on Thursday, July 25 at Knights Stadium as Andre Rienzo tossed a seven-inning no-hitter in a 1-0 win over the Indianapolis Indians. For the Knights, it was the third no-hitter in franchise history and first since Carlos Torres threw a five-inning perfect game on June 18, 2009 in Pawtucket. Before that, the last Knights no-hitter was thrown by Tetsu Yofu on August 1, 2004 at Knights Stadium. Rienzo threw the no-no in game one of a doubleheader against the Indians. For Rienzo, it was his third win during the month of July (all in consecutive starts). He allowed just five baserunners on the evening en route to Charlotte's second-straight win over first-place Indianapolis. He walked four batters and had one batter reach on an error. In all, Rienzo threw 112 pitches - 69 for strikes. Charlotte's only run of the game came on an Andy Wilkins RBI single in the bottom of the second inning off Indians starter Stolmy Pimentel (2-3, 2.60). Rienzo was promoted to the White Sox on July 30 - just five days after his no-hitter. At the time of his promotion, the Brazilian native was leading the International League in strikeouts (113), and also ranked tied for the league lead in complete games (three), and second in shutouts (1). He made his Major League debut later that night and became the first Brazilian-born pitcher in Major League Baseball history.



'93 CHAMPION KNIGHTS: 1993, the Charlotte Knights captured the International League crown in their first year of play at the Triple-A leavel. Knight's third baseman Jim Thome was named by *Baseball America* as Triple-A Player of the Year after leading the IL in average (.332), RBI (102), and on-base percentage (.441), while finishing second in home runs (25), fourth in runs (85) third in total bases (240), second in walks (76), and second in slugging percentage. DH Sam Horn also had an all-star season in which he paced all the minor leagues with 38 HR and led the IL with a .600 slugging percentage. Knights manager Charlie Manuel led the IL to victory during the annual Triple-A All-Star Game.



REMEMBERING KNIGHTS STADIUM



Knights Stadium Knotes

MORE FINALE NOTES: Over 1,700 games were played at Knights Stadium from 1990-2013, including the Double-A All-Star game in 1992. The Knights made the playoffs four times – 1993, 1999, 2006, 2012 – capturing championships in both 1993 and 1999, respectively. The title in 1999 was won at Knights Stadium on September 17, 1999 over the Durham Bulls (2-1 win). Over 500 players were promoted to the majors from Charlotte and over 6.5 million fans (including 2013) passed through the gates over the 24 years.

KNIGHTS GO NATIONAL: The 1999 Knights team finished second in the South Division and earned a wild card spot in the International League playoffs. After defeating Scranton/WB in round one they would go on to defeat Durham to capture the IL Governors' Cup. The Knights advanced to the second-ever Triple-A World Series in



Las Vegas where they would receive national television coverage on ESPN 2. The Knights would fall to the Vancouver Canadians three games to two. Tom Spencer was named International League Manager of the Year, the first Charlotte manager to achieve that honor.

<u>MANNY BEING MANNY</u>: Knights OF Manny Ramirez was named International League Batter of the Week for August 22-28 in 1993. In 40 games at Charlotte, Ramirez belted 14 HR and 36 RBIs while batting .317 with a .690 slugging percentage.

TRIPLEHEADER: Thanks to Mother Nature snowing out eight of the Knights first nine games in 1996, the Charlotte Knights played 13 games from June 9 through June 16. During this span, the Knights had one tripleheader and three doubleheaders. The Knights won seven of the 13 games.

AWARD SEASON: The Knights had five players receive the International League Player of the Week in 2006, with three batters and two pitchers recognized by the league. Ryan Sweeney was the first Knights player to earn the honor, capturing the IL's Batter of the Week award for the week of April 24-30. Josh Fields was also named batter of the week for May 8-14. Heath Phillips became the first Knights pitcher to receive an award, getting recognition for the week of May 15-21. Phillips was followed by Sean Tracey, who received his award for June 19-25, and Bobby Smith, who received the IL's third Batter of the Week award for the team after the week of August 7-13. In addition to the five weekly honors, Heath Phillips was named the International League's Most Valuable Pitcher following the 2006 season.

KNIGHTS JOIN WHITE SOX ORGANIZATION: As the 1999 season began, the Knights again changed hats, as Charlotte ended their four-year affiliation with the Marlins and headed into a Player Development Contract with the Chicago White Sox. The Knights finished the season by winning the International League Governors' Cup Championship.

Knights Stadium Attendance Records Attendance Date Attendance Date Date									
Attendance	Date	Attendance	Date	Attendance	Date				
15,591	July 4, 2008	14,206	July 4, 2012	12,491	July 2, 1994				
15,427	July 4, 2007	14,119	July 4, 1999	12,474	June 16, 1990				
15,243	July 4, 2010	14,080	July 7, 2001	12,333	July 4, 1991				
15,020	July 4, 2009	13,910	July 4, 2002	12,257	July 5, 2001				
14,952	July 4, 2006	13,458	August 21, 1993	11,932	August 30, 1997				
14,620	July 4, 2004	13,212	July 4, 2011	11,748	August 26, 2000				
14,591	July 4, 2003	12,656	June 3, 1993	11,501	July 31, 1993				
14,508	July 4, 2000	12,633	July 3, 1997	11,495	July 4, 1990				
14,434	July 3, 1993	12,578	August 16, 1996	11,466	August 20, 1994				
14,256	July 3, 1992	12,507	July 4, 1996	11,359	July 3, 2013				

ALL-KNIGHTS STADIUM TEAM



Charlie Manuel - Manager

Before Manuel was guiding the Phillies to consecutive World Series appearances in the late 2000's, the Northfork, WV native led the Charlotte Knights to their first-ever Governors' Cup title back in 1993 - his only season at the helm of the Knights. Under Manuel, the Knights went 86-55 in the regular season - their first season in the International League - before beating Rochester in five games in the Governors' Cup finals. The 86 regular season wins are the most in the Knights Stadium era.

Josh Phegley - C

Phegley made his Knights debut in 2011 and hit two home runs in 22 games for the team. His break-out campaign, however, came during the 2012 season. His solid first-half play earned him a spot on the International League All-Star Team. In all, Phegley hit .266 with six home runs and 48 RBIs for the Knights in 2012. At the end of the year he was rewarded for his stellar defense with the MiLB Rawlings Gold Glove Award. The white sox former first round pick was back in 2013 and once again named to the IL All-Star Team, but did not participate because he was called up.

Jason Bourgeois - 2B

Speedster Jason Bourgeois appeared in 211 games for the Knights over parts of two seasons (2007-2008). In 2007, he hit .311 with seven home runs, 34 RBIs and 23 stolen bases. The Texas native returned to the Knights a year later and hit .286 with nine home runs, five triples, 48 RBIs and 30 stolen bases.

Mark Lewis - SS

Lewis had a career-year in 1993 for the Knights. He batted .284 with 17 home runs and 67 RBIs for the champion-winning Knights. He led the team with 93 runs scored and finished second in the entire league in that category. He also had 144 hits, 30 doubles, and four triples that season for Charlie Manuel's squad. Lewis came back to Charlotte in 1994 and hit .259 with eight home runs and 34 RBIs - giving him 25 career Knights home runs and 101 RBIs.

Billy McMillon - OF

McMillon was an International League All-Star and the league's Rookie of the Year in 1996. In 97 games that season, McMillon hit a remarkable .352 with 17 home runs and 70 RBIs for the Knights -- his first year in Triple-A. A year later, the Clemson product hit .279 with eight home runs over 57 games.

Dayan Viciedo - UTILITY

Viciedo posted back-to-back 20 home run seasons for the Knights from 2010-2011. The Cuban native hit .274 with 20 long balls and 47 RBIs for the Knights over 86 games in 2010. The next year he compiled a .296 batting average with 20 home runs and 96 RBIs. His 40 home runs (over two seasons) rank seventh all-time in franchise history. Over his two years, he played third base, first base, DH, and right field for the Knights.

Chad Ogea - SP

The ace of the Charlotte Knights championship team in 1993 was Chad Ogea. At just 22 years old, Ogea posted a 13-8 mark with a 3.81 ERA in 29 starts. The Louisiana native tossed a team-high two complete games that season and tied for the league lead in wins (13) and games started (29). A year later, he was back in Charlotte and this time went 9-10 with a 3.85 ERA in 24 games (23 starts). Ogea also completed a league-high six games that season. His 22 combined wins are fourth-best in Knights franchise history.

Charlie Leesman - SP

Leesman went 12-10 with a 2.47 ERA for the Knights in 26 starts in 2012. The Ohio native finished second in the IL in ERA and was tied for third in wins with three other pitchers. His 12 wins helped lead the Knights to their first playoff appearance since 2006. He was named as an International League All-Star in 2012 as well. The lefty was back in 2013, pitching in 16 games for the Knights. With 223.1 innings pitched he qualifies for the Knights career ERA record. Leesman's franchise ERA of 3.02 ranks him fourth in club history.

Ross Gload - 1B

An IL All-Star in 2003, Gload finished third in the International League with a .315 batting average that season. Also that season, the powerful first baseman launched 18 home runs with 70 RBIs. He led the IL with 266 total bases and tied for second in doubles with 40. In 2005, Gload hit .366 with 15 home runs and 45 RBIs in just 59 games for the Knights. He is the Knights franchise leader in batting average with a stunning .332 mark.

Jim Thome - 3B

Thome, a future Hall-of-Famer, spent one season in Charlotte and it was a memorable one. At the young age of 22, Thome hit a league-best .332 with 25 home runs and 102 RBIs for the Knights, who went on to win their first International League championship in what was their first year in the league. Thome was a big part of the team and a year later, he became a staple in Cleveland's lineup.

Jordan Danks - OF

Danks spent parts of four seasons with the Knights and along with his exceptional defense, he was a force with the bat as well. He is in Knights franchise leader in triples with 12. He has 36 home runs and 165 RBIs in his Knights career and was the winner of a MiLB Rawlings Gold Glove Award in 2011. He ranks first in club history in walks, second in runs scored, second in at-bats, second in hits, third in doubles, and second in games played,.

Joe Borchard - OF

Borchard is the Knights career leader in nearly every offensive category. For four-straight seasons (2002-05), Borchard was a staple in Charlotte's lineup. He hit 78 home runs over the four-year span and had 227 RBIs. His 439 hits are nearly 200 more than the next best player in Knights history. Borchard was a first round selection (12th overall pick) of the White Sox in the 2000 draft.

Sam Horn - DH

A 1993 All-Star, Horn led the power-packed Knights with 38 home runs - the most by a Knights player in a single-season! In all, the 6'5" slugger mashed .269 and drove home 96 RBIs. His home run total led the International League and helped lead the Knights to the International League Championship in their first year in the IL. Horn finished with 226 home runs over his 15-year Minor League career. He hit 62 Major League home runs as well.

Edwin Almonte - RP

Almonte is the Knights franchise leader in saves for a season and a career. In 2002, Almonte saved 26 games, which still ranks as the all-time high in a season for a Knights reliever. The following season, he saved 14 games adding to his total. In all, Almonte's 40-career saves as a Knights reliever is the one more than Donn Pall's 39. Almonte could have had more saves too, but on July 1, 2003, he was traded to the New York Mets, along with Andrew Salvo and Royce Ring for Hall-of-Famer Roberto Alomar.

Donn Pall - RP

Pall spent three seasons playing at Knights Stadium and was a solid reliever for the club from 1996-98. Pall appeared in 28 games for the Knights in 1996 and saved a team-high 17 games. In all, Pall accumulated 39 saves over the three-year span and ranks second in Knights franchise history in that category. He's appeared in 126 games for the Knights, which also ranks second in Knights franchise history.



BB&T BALLPARK INFORMATION





BB&T BALLPARK INFORMATION





Charlotte Knights BB&T Ballpark 324 South Mint Street Charlotte, NC 28202 (704) 329-2155

Constructed: 2014

Playing Surface: Natural Grass

Ballpark Capacity: 10,200

Groundbreaking: September 14, 2012

First Game: April 11, 2014

<u>Largest Crowd:</u> 10,686 (July 3, 2015 vs. GWN) <u>Field Measurements:</u> LF - 330', CF - 400', RF - 315'.

Outfield Fence Height (ft): LF - 10'-13', LC - 9', CF - 12', RC - 12', RF - 14'.

Stadium Offices: Located on W Martin Luther King Jr Blvd

Emergencies: Report to any Knights' employee or Guest Services.

Wheelchair Access: Handicap accessibility at all gates

Press Box Phone: (704) 274-8203

Lost and Found: Located at Customer Service (near the Main Gate).

Rain Check Policy: In the event five innings of one game are not played, except when the home team is in the lead at the end of 4 ½ innings, this ticket may be exchanged for any 2017 regular season Knights home game of equal or lesser value, subject to availability.

Foul Balls: Foul balls are souvenirs for fans. The Knights are not liable for any person injured by a batted or thrown ball. Fans visit the ballpark at their own risk.

Food and Drink: No food or beverage is allowed to be brought into the ballpark.

Smoking: Not Allowed.

Restrooms: Located on both basesides and behind homeplate

ABOUT BB&T

BB&T is one of the largest financial services holding companies in the U.S. with \$182.3 billion in assets and market capitalization of \$26.4 billion, as of December 31, 2013. Based in Winston-Salem, N.C., the company operates 1,825 financial centers in 12 states and Washington, D.C., and offers a full range of consumer and commercial banking, securities brokerage, asset management, mortgage and insurance products and services. A Fortune 500 company, BB&T is consistently recognized for outstanding client satisfaction by J.D. Power and Associates, the U.S. Small Business Administration, Greenwich Associates and others. More information about BB&T and its full line of products and services is available at www.BBT.com. More info about BB&T Corporation is available at www.BBT.com/About.

For media inquiries concerning BB&T Sports Marketing, contact Brian Davis at BB&T Corporate Communications at 336-733-2542 or brian.davis@bbandt.com

BB&T Corporate Communications 200 West Second Street Winston-Salem, NC 27101 Tel. 336-733-1470





BB&T BALLPARK FIRSTS



Overall:

	• · · · · · · · · · · · · · · · · · · ·
Pitcher:	Dylan Axelrod, KNIGHTS (4/11/2014)
Batter:	Julio Borbon, NOR (4/11/2014)
	Jemile Weeks, NOR (4/11/2014)
	Julio Borbon, NOR (4/11/2014)
	Julio Borbon, NOR (4/11/2014)
	Julio Borbon, NOR (4/11/2014)
	Denis Phipps, (4/11/2014)
	Caleb Joseph, NOR by Dylan Axelrod, KNIGHTS (4/11/2014)
	Xavier Paul, NOR (4/11/2014)
	Julio Borbon, NOR (4/11/2014)
	Jemile Weeks, NOR (4/11/2014)
	Julio Borbon, NOR (4/11/2014)
	Tyler Saladino, KNIGHTS (4/11/2014)
	Jemile Weeks, NOR (4/11/2014)
	Preston Guilmet, NOR (4/11/2014)Ryan Kussmaul, KNIGHTS (4/11/2014)
	Juan Jamie, GWN (4/17/2014)
	Nick Additon, NOR (4/13/2014)
nit by Pitch	Matt Davidson, KNIGHTS (4/12/2014)
	Knighte:
Pitcher [.]	Knights:
	Dylan Axelrod (4/11/2014)
Batter:	Dylan Axelrod (4/11/2014)Blake Tekotte (4/11/2014)
Batter:Hit:	Dylan Axelrod (4/11/2014)Blake Tekotte (4/11/2014)Denis Phipps (4/11/2014)
Batter: Hit: Single:	Dylan Axelrod (4/11/2014)Blake Tekotte (4/11/2014)Denis Phipps (4/11/2014)Yolmer Sanchez (4/11/2014)
Batter: Hit: Single: Double:	
Batter:Single:Double:	
Batter:	
Batter: Hit: Single: Double: Triple: Home Run: Walk:	
Batter: Hit: Single: Double: Triple: Home Run: Walk: Run:	Dylan Axelrod (4/11/2014) Blake Tekotte (4/11/2014) Denis Phipps (4/11/2014) Yolmer Sanchez (4/11/2014) Jared Mitchell (4/11/2014) Josh Phegley (4/16/2014) Denis Phipps (4/11/2014) Tyler Saladino (4/11/2014) Tyler Saladino (4/11/2014)
Batter: Hit: Single: Double: Triple: Home Run: Walk: Run: Run Batted In:	
Batter: Hit: Single: Double: Triple: Home Run: Walk: Run: Run Batted In: Stolen Base:	Dylan Axelrod (4/11/2014) Blake Tekotte (4/11/2014) Denis Phipps (4/11/2014) Yolmer Sanchez (4/11/2014) Jared Mitchell (4/11/2014) Josh Phegley (4/16/2014) Denis Phipps (4/11/2014) Tyler Saladino (4/11/2014) Tyler Saladino (4/11/2014) Jared Mitchell (4/11/2014) Jared Mitchell (4/11/2014)
Batter: Hit: Single: Double: Triple: Home Run: Walk: Run: Run Batted In: Stolen Base: Caught Stealing:	
Batter: Hit: Single: Double: Triple: Home Run: Walk: Run: Run Batted In: Stolen Base: Caught Stealing: Error:	
Batter: Hit: Single: Double: Triple: Home Run: Walk: Run: Run Batted In: Stolen Base: Caught Stealing: Error: Win:	
Batter: Hit: Single: Double: Triple: Home Run: Walk: Run: Run Batted In: Stolen Base: Caught Stealing: Error: Win: Loss:	
Batter: Hit: Single: Double: Triple: Home Run: Walk: Run: Run Batted In: Stolen Base: Caught Stealing: Error: Win: Loss: Save:	
Batter: Hit: Single: Double: Triple: Home Run: Walk: Run: Run Batted In: Stolen Base: Caught Stealing: Error: Win: Loss: Save: Hold:	Dylan Axelrod (4/11/2014) Blake Tekotte (4/11/2014) Denis Phipps (4/11/2014) Yolmer Sanchez (4/11/2014) Jared Mitchell (4/11/2014) Denis Phipps (4/16/2014) Denis Phipps (4/11/2014) Tyler Saladino (4/11/2014) Tyler Saladino (4/11/2014) Jared Mitchell (4/11/2014) Jared Mitchell (4/11/2014) Jared Mitchell (4/11/2014) Matt Davidson (4/12/2014) Matt Davidson (4/12/2014) Mitchell Boggs (4/12/2014) Ryan Kussmaul (4/11/2014) David Purcey (4/24/2014) Donnie Veal (4/24/2014)
Batter: Hit: Single: Double: Triple: Home Run: Walk: Run: Run Batted In: Stolen Base: Caught Stealing: Error: Win: Loss: Save: Hold: Strikeout (Pitcher):	Dylan Axelrod (4/11/2014) Blake Tekotte (4/11/2014) Denis Phipps (4/11/2014) Yolmer Sanchez (4/11/2014) Jared Mitchell (4/11/2014) Josh Phegley (4/16/2014) Denis Phipps (4/11/2014) Tyler Saladino (4/11/2014) Tyler Saladino (4/11/2014) Jared Mitchell (4/11/2014) Jared Mitchell (4/11/2014) Jared Mitchell (4/11/2014) Matt Davidson (4/12/2014) Matt Davidson (4/12/2014) Mitchell Boggs (4/12/2014) Ryan Kussmaul (4/11/2014) David Purcey (4/24/2014) Donnie Veal (4/24/2014) Dylan Axelrod (4/11/2014)
Batter: Hit: Single: Double: Triple: Home Run: Walk: Run: Run Batted In: Stolen Base: Caught Stealing: Error: Win: Loss: Save: Hold: Strikeout (Pitcher): Wild Pitch:	Dylan Axelrod (4/11/2014) Blake Tekotte (4/11/2014) Denis Phipps (4/11/2014) Yolmer Sanchez (4/11/2014) Jared Mitchell (4/11/2014) Denis Phipps (4/16/2014) Denis Phipps (4/11/2014) Tyler Saladino (4/11/2014) Tyler Saladino (4/11/2014) Jared Mitchell (4/11/2014) Jared Mitchell (4/11/2014) Jared Mitchell (4/11/2014) Matt Davidson (4/12/2014) Matt Davidson (4/12/2014) Mitchell Boggs (4/12/2014) Ryan Kussmaul (4/11/2014) David Purcey (4/24/2014) Donnie Veal (4/24/2014)

BB&T BALLPARK HISTORY



Top Five Attendances (2016)

OPENING DAY LINEUPS (2014-2016)

4/11/14 vs Norfolk (L	, 8-6)	4/14/16 vs. Norfolk (I	, 6-3)	4/9/15 vs. Norfolk (L,	6-3)
1. Blake Tekotte	CF	1. Tim Anderson	SS	1. Tyler Saladino	SS
2. Yolmer Sanchez	2B	2. Yolmer Sanchez	2B	2. Leury Garcia	2B
3. Josh Phegley	C	Matt Davidson	3B	3. Neftali Soto	1B
4. Matt Davidson	3B	4. Travis Ishikawa	1B	4. Matt Davidson	3B
Andy Wilkins	1B	5. Jason Coats	RF	5. Engel Beltre	RF
6. Dan Black	DH	6. Daniel Fields	LF	6. Trayce Thompson	CF
7. Denis Phipps	RF	7. Hector Sanchez	C	7. Matt Tuiasosopo	DH
8. Tyler Saladino	SS	8. Danny Hayes	DH	8. Kevan Smith	C
9. Jared Mitchell	LF	9. Jacob May	CF	9. Jared Mitchell	LF

Royal Round-Up

BB&T BALLPARK HOSTED THE UNIVERSITY OF SOUTH CAROLINA VERSUS THE UNIVERSITY OF NORTH CAROLINA ON APRIL 13, 2016. WITH AN ATTENDANCE OF 10,205, THE GAME HAS BEEN REPORTED AS THE THIRD HIGHEST ATTENDED BASEBALL GAME EVER IN THE STATE OF NORTH CAROLINA.

1	,	1	,	1	` ,
1. August 31	10,574	1. September 4	10,731	1. July 4	10,752
2. July 4	10,539	2. July 3 (Gm 2)	10,686	2. September 4	10,708
3. August 23	10,521	3. May 29	10,643	3. June 17	10,593
4. April 24	10,449	4. June 5	10,594	4. July 29	10,571
5. August 22	10,448	5. August 21 (Gm 1)	10,574	5. May 14	10,585

Top Five Attendances (2015)



Top Five Attendances (2014)

2016 Triple-A All-Star Game Recap





2016 Triple-A All-Star Game



2016 Harris Teeter & Tide+ Triple-A Home Run Derby

This Story is Available Online at BaseballAmerica.com Story by: Alex Simon

CHARLOTTE—After being in lock step through the first two rounds with Pawtucket (Red Sox)'s Chris Marrero, Reno's Kyle Jensen knew he had to put up a big number in the final round if he wanted to win.

"If you go first, you have to set the bar high," said Jensen, playing in the Diamondbacks organization at 28 years old. "That's what I did, but the other guy just went on a freaking tear. It was fun to watch."

After Jensen hit 17 in his round, Marrero—the 15th overall pick in 2006 by the Nationals—seemingly homered on every swing he took, hitting 18 to win the 2016 Triple-A Home Run Derby Tuesday night in Charlotte. And, thanks to a stretch of seven straight swings with a home run, Marrero did it with a full minute to spare.

"I knew I needed a lot of home runs, but the adrenaline just kept going," Marrero said. "I kept going with the fans and swinging, and my guy throwing was throwing perfect."

Marrero got in a groove with Mike Moore, a coach at the Carolina Baseball Center and a former catcher at Tennessee. The two linked up for a practice round in the batting cage, and both Marrero and Moore say they clicked.



"That was unbelievable. That was a display," Moore said. "I just tried to put it where he wanted it. It was fun to watch him do it."

Marrero hit 10 home runs in the first round and 16 in the second round, and the 18 home runs in three minutes of the final round gave him 44 bombs in just 11 minutes at the plate.

Jensen finished the first two rounds with the same numbers as Marrero, but took a much different route to get there. He went homerless in the first two minutes of the first round but exploded in the last two, hitting all 10 first round homers in the last two minutes.

"I was trying to get comfortable, trying to get relaxed," Jensen said. "Once you get in that groove, you just have to go with it."

Both Jensen and Marrero peppered the left field stands with balls, pulling balls off the scoreboard and onto a grassy knoll to the side of it. Each batter earned standing ovations from the crowd after multiple streaks of three-or-more straight swings with a homer, with Marrero's streak of seven straight sending the crowd into pandemonium.

"Anytime you can go out and show the people what you can do, it's a good time," Jensen said. "But what he did? That's impressive right there."

Marrero said he didn't think he's hit homers on seven straight swings like tonight, but he's thankful that he did after Jensen's 17-homer round to start the finals.



"I thought, 'Wow, this guy is unstoppable," Marrero said. "But I knew, if I got into a little groove, I had a chance. And it was fun. This is one of the best parks ever."

Oklahoma City's (Dodgers) Rob Segedin was the last batter in the first two rounds, leading all sluggers with 12 homers in the first round and putting up 13 in the second round. But he fell one homer short of a three-way tie with 25 home runs. Jesus Montero (Blue Jays) of Buffalo advanced with seven homers in the first round, but only hit five in the second round for a two-round total of 12.

Two batters—Toledo's (Tigers) Chad Huffman and Riley Zayicek of Lake Norman High, Mooresville, N.C., one of the two high school participants—fell one homer short of the second round with six. Travis Taijeron of Las Vegas (Mets) hit five, and Trent Alley of Charlotte (N.C.) Country Day School hit two. In total, the fans in Charlotte witnessed 143 home runs on the night, with Marrero's 44 earning him the championship belt. He said it is the coolest trophy he's ever won.

"It's a memory I'm going to remember for the rest of my life," Marrero said.



2016 Triple-A All-Star Game Recap



2016 Sonic Automotive Triple-A All-Star Game Presented by Gildan

This Story is Available Online at MiLB.com Story by: Bob Sutton/Special to MiLB.com



CHARLOTTE, N.C. -- It's been a magical three-day run for Pawtucket's Chris Marrero.

The veteran outfielder/first baseman slugged a solo homer off the bench to earn MVP honors and put the finishing touch on the International League's 4-2 victory over the Pacific Coast League at the Triple-A All-Star Game on Wednesday night at BB&T Ballpark.

Two days after winning the Triple-A Home Run Derby, Marrero crushed a solo blast to center field in the eighth inning.

"Just came out here and had fun," said Marrero, who had two at-bats in a reserve role. "[lowa's Armando Rivero] gave me a good pitch to hit."

The 28-year-old, who spent 39 games with Charlotte last season, also was named IL Player of the Week on Monday. It was an All-Star Game defined by pitching, aside from a few home runs.

Indians No. 11 prospect Erik Gonzalez of the Columbus Clippers got the IL on the board with a solo shot in the bottom of the second. Lehigh Valley's Andrew Knapp, the Phillies' ninth-ranked prospect, tied the game with a solo homer off Reno's Braden Shipley in the fourth, clearing the wall in left for an opposite-field blast.

The IL scored the go-ahead run in the fifth on an RBI groundout by Lehigh Valley's Cam Perkins. Travis Taijeron of the Las Vegas 51s made his return trip to the Triple-A All-Star Game worth it. Playing the entire game at designated hitter, he opened the scoring with a two-run homer in the second and was named the PCL's Top Star.

"You'd love to move up and all that," Taijeron said. "[Las Vegas manager] Wally [Backman] preaches to give it 110 percent every game." Taijeron said he learned from last year's Midsummer Classic -- where he played as a reserve -- and made the most of his repeat appearance. "New town, new experience," he said. "Definitely having four at-bats, you get locked in. Definitely a full night."

Backman, who managed the PCL squad, said Taijeron has remained committed to improving and could fit in at the next level as a corner outfielder.

"I think Travis is motivated," Backman said. "He has been overlooked for a long time. ... I think someone is going to give a guy like that a chance."

Taijeron, 27, has been in the Mets organization since he was drafted out of Cal Poly Pomona in 2011. He has 13 homers for Las Vegas after smashing 25 last year. His All-Star blast came on a 1-2 pitch after he'd fallen into an 0-2 hole.

"Middle away, down, just where I like it," he said of the delivery from Rochester left-hander Jason Wheeler. "I knew I got it well."

For the IL, Gonzalez also had a moment in the field at shortstop to go with his home run. He began a ninth-inning double play with a quick flip in one of the game's dazzling defensive plays. "I did it [to] have fun with the game," Gonzalez said. "When I do that, it's really fun for me."

Durham Bulls right-hander Austin Pruitt got the win. A starter during the regular season, he threw a scoreless fifth inning on 16 pitches.


"I had no idea," he said of picking up the victory. "I was thinking about trying to get people out. I got through the inning with no runs [and one walk]."

IL pitchers combined on a three-hitter with nine strikeouts.

Clippers right-hander Shawn Armstrong came through in a clutch moment, entering with a runner on second base and one out in the seventh. He struck out D-backs No. 12 prospect Jack Reinheimer and Padres No. 15 prospect Carlos Asuaje to quell the threat.

The only player in the game with more than one hit was Rochester Red Wings second baseman Jorge Polanco, who had an infield single and a double for the IL.





MEDIA INFORMATION





MEDIA INFORMATION



CREDENTIALING INFORMATION

Contact Information: Please contact Knights Director of PR/Media Relations Tommy Viola by phone at (704) 274-8203 or by email at tommyv@charlotteknights.com; or Knights Media Relations Assistant Michael Guzman via email at mikeg@charlotteknights.com, anytime during the season. Please note that 2017 Knights media credentials will be issued only to accredited media members at the discretion of Charlotte Knights PR staff.

Season Credentials: Will only be issued to legitimate news gathering organizations that cover the Charlotte Knights on a daily basis. To apply for season media credentials, please return completed 'Media Credential Application' form and Minor League Baseball's 'Terms and Conditions of Credentials for Minor League Baseball Events' form.

Daily Credentials: Will be issued to those individuals or organizations who do not qualify for season credentials. Daily credentials will also be issued to radio and TV stations when the need arises for extra personnel and to newspaper reporters providing extra coverage. Once a daily credential request is approved and on file, the Knights require at least 24-hour notice for all daily credential requests. Credential requests can be sent via email (tommyv@charlotteknights.com or mikeg@charlotteknights.com) or by fax to (704) 274-8330.

Media Credential Pickup: Upon approval of credential request, media members may pick up daily credentials at the BB&T Ballpark Ticket Office Will Call window during normal business hours.

In-Season Interviews: The Knights Media Office will assist accredited members of the media in setting up interviews. The best time for game-day interviews with players and/or coaches is prior to team stretch or right after batting practice. BP times can vary daily and it's best to email or call in advance. Once team stretch begins (about an hour before BP) interviews are typically prohibited until after BP. Please keep in mind that several players go through extra development drills and instruction prior to team stretch and not all players will always be available.

Media Access: Under Major League Baseball regulations and in accordance with the Charlotte Knights policy, media access is available 3 1/2 hours before game time and concludes 45-minutes before game time (ex.: 7:05 start; media access begins at 3:35-6:20), and will resume 15 minutes after each game. Media members interested in one-on-one interviews and access to players before batting practice are asked to notify Tommy Viola or Michael Guzman. Please note that there will be no media access granted inside the clubhouse before or after a game unless scheduled with a member of the Knights PR staff. No media access will be granted between games of a doubleheader.

Charlotte Knights Press Box: The Knights press box is open to all accredited media for game notes, stats, lineups, and other information. Press box seating is for working media members only and is based on availability. The press box at BB&T Ballpark is a working environment and media members should respect each other's work space.

Field Access: Appropriately credentialed media are permitted access to the field and dugout areas, but are not permitted to cross the foul lines, particularly when the team is taking batting practice. Media members must leave the field and dugout areas no later than one hour prior to game time.

Photographer Rules: Photographers are not permitted in the actual dugout or on the field once the game begins. Photographers are permitted to shoot in camera areas adjacent to home and visiting dugouts.

Use of Photography/Video: Media outlets needing use of Knights photography or Knights video may contact Tommy Viola. Accredited members of the media may use Knights photographs for non-endorsement projects only.

Knights on the Web: The official website of the Knights is (www.charlotteknights.com), and is updated daily with game news, statistics, notes, and more.

Knights on Social Media: The Charlotte Knights official Twitter handle is @KnightsBaseball. The team can also be found on Facebook (https://www.facebook.com/CharlotteKnightsBaseball/) and Instagram (Instagram.com/KnightsBaseball).

Autograph Policy: Under no circumstances are credentialed media members permitted to seek autographs on the field of play or in either clubhouse. Members of the media found to be in violation of this policy may have their credentials revoked by a member of the Knights PR staff.



MEDIA OUTLET INFORMATION



PRINT

Charlotte Observer

600 S. Tryon Street Charlotte, NC 28202 Contact: Mike Persinger, Harry Pickett (704) 358-5132; obsports@charlotteobserver.com

Fort Mill Times

124 Main Street Fort Mill, SC 29715 Contact: Mac Banks (803) 547-2353; news@fortmilltimes.com

Rock Hill Herald

132 W. Main Street Rock Hill, SC 29731 Contact: Paul Osmundson (803) 329-4000

The Business Journal

120 W. Morehead Street Charlotte, NC 28202 Contact: Erik Spanberg (704) 973-1116

RADIO

ESPN 730-AM

801 E. Morehead Steet Charlotte, NC 28202 Bobby Rosinski, Chris Allison (704) 332-0173

WRHI

142 N. Confederate Avenue Rock Hill, SC 29730 Contact: Manning Kimmel (803) 324-1340

WBT-AM 1110

One Julian Price Place Charlotte, NC 28208 Contact: Jim Szoke (704) 374-3833

Latina 102.3 FM

4801 E Independence Blvd Charlotte, North Carolina

TV

WJZY (FOX)

3501 Performance Rd. Charlotte, NC 28214 Contact: Chuck Howard, Josh Sims (704) 3398-0046

WBTV-TV (CBS)

One Julian Price Place Charlotte, NC 28208 Contact: Delano Little, Nate Wimberly, Ashley Stroehlein, Sarah Pisciuneri (704) 374-3500

WCCB-TV (CW)

One Television Place Charlotte, NC 28205 Contact: Kelli Bartik (704) 632-7554

WCNC-TV (NBC)

1001 Woodbridge Center Dr. Charlotte, NC 28217 Contact: Kelsey Riggs, Nick Carboni (704) 329-3666

WSOC-TV (ABC)

1901 N. Tryon Street Charlotte, NC 28234 Contact: Phil Orban, Matt Harris (704) 335-4746

TIME WARNER CABLE NEWS

316 East Morehead Street Charlotte, NC 28202 Contact: Mike Solarte, Jason Brown (704) 973-5800

CN2 NEWS

135 S Elizabeth Ln Rock Hill, SC Contact: Damaris Bruce (803) 326-2777



MEDIA INFORMATION



Knights Radio & TV Information



Charlotte Knights baseball will once again return to the airwaves in 2017 as all 142 games of the Knights baseball will once again return to the airwaves in 2017 as all 142 games of the Knights season will once again be heard on ESPN Radio 730 AM. Back for his 20th season behind the microphone will be the "Voice of the Charlotte Knights" Matt Swierad season behind the microphone will be the "Voice of the Charlotte Knights" Matt Swierad, who can be heard on all 142 broadcasts. Mike Pacheco returns for his 12th season to join Swierad in the booth for all home broadcasts. As part of the partnership, fans can also listen to the broadcast online at espn730.com or charlotteknights.com.

MATT SWIERAD - VOICE OF THE CHARLOTTE KNIGHTS

Back for his 20th season as the "Voice of the Charlotte Knights" is Matt Swierad (pictured below, right). A veteran of over 3,000 professional baseball broadcasts, Swierad began calling Knights games in 1998. He is the longest running broadcaster in team history, entering 2017 having called over 2,500 Knights games.

Prior to joining the Knights for the 1998 season, Swierad spent seven years in the Class-A South Atlantic League with the Hickory Crawdads (1994-97), Hagerstown Suns (1993), and Gastonia Rangers (1991-92). In addition to his work with the Knights, Swierad serves as the radio play-by-play Voice of Charlotte 49ers Basketball (Atlantic-10 Conference) and Football while also hosting the Basketball and Football Radio Coaches Shows. Swierad has also handled television play-by-play duties for UNC Charlotte, UT Chattanooga, Jacksonville University, University of South Florida, the Southern Conference, the Sun Belt Conference, C-USA, the Big South Conference, SportsChannel Florida, Fox Sports Net, and ESPN Regional Television.

During the 2005 season Swierad reached the major leagues for the first time, being selected from over 150 applicants nationally to broadcast for the San Diego Padres. He sat in for legendary Friars broadcaster Jerry Coleman the last weekend in July while Coleman was inducted into the broadcasting wing of the Baseball Hall of Fame in Cooperstown, NY.

MIKE PACHECO - RADIO ANNOUNCER

Mike Pacheco (pictured below, left) enters his 12th season as analyst/play by play announcer alongside the voice of the Charlotte Knights, Matt Swierad. In the offseason, the seasoned broadcaster handles sidelines and offers commentary for Winthrop University's men's basketball television broadcasts while performing play by play on the women's basketball television broadcasts. Additionally, he provides play by play for all women's road broadcasts and color commentary for the men's road games on the Winthrop Sports Network.

Pacheco is also the co-host and producer for the Carolina Panthers post-game show on the Panthers Radio Network and WBT-AM in Charlotte. The past three years, he has emceed the popular TPG Sports Group Sports Career Conference. From 2005-2012, he was studio host on the Boston College football and basketball network broadcasts for IMG College. The 25-year broadcast veteran came to the Knights after four seasons as the director of broadcasting and play by play announcer for the Kannapolis Intimidators.

Prior to his stint with Kannapolis, Pacheco worked as executive producer and director of marketing for Sports Radio 610 WFNZ in Charlotte. Pacheco spent two years at ABC News Radio where he assisted in day-to-day news coverage of major events including the Flight 800 crash and 1996 Presidential Election.

In 1995, Pacheco produced Red Sox Radio Network broadcast for American Radio Systems. While with ARS, he produced for the company's other sports properties including Boston College football and basketball.



The Charlotte Knights and WMYT My12 will broadcast 11 Saturday night home games live from BB&T Ballpark during the 2017 season, continuing to make WMYT My12 the television home of Charlotte Knights baseball. FOX Television Stations will utilize the in-house HD quality video feed produced from BB&T Ballpark, along with the radio broadcast feed from the Charlotte Knights Radio Network featuring Voice of the Charlotte Knights" Matt Swierad and Knights broadcaster Mike Pacheco on the air.



ITEMS OF INTEREST



Batting Average: Divide the number of hits by the number of at-bats.

Consecutive Game Hitting Streaks: A consecutive game hitting streak keeps going as long as a player keeps hitting. If he makes it through an entire game without a hit, there's still one chance to keep the streak alive: If he does not get an official at-bat. Simply put, if all the at-bats in a game result in a walk, getting hit by a pitch, reaching on defensive interference or laying down a sacrifice bunt, the streak is alive. There is a hitch: Sacrifice Flies do not count.

Consecutive Games Played Streak: A playing streak shall be extended if the player plays one half inning on defense, or if he completes a time at bat by reaching base or being put out. A pinch running appearance shall not extend the streak. If a player is ejected from a game before he can comply with the requirements of this rule, his streak shall continue.

Day or Night Game: Any game scheduled to start after 6 p.m. is a night game. If a game is scheduled to start at 6 p.m. and is delayed, it is still considered a day game. Both games of a doubleheader are considered night games when the first game begins after 6 p.m. When day and night games are scheduled on the same day, they are counted as one day game and one night game (not a doubleheader) and separate admissions are charged.

Earned Run Average (ERA): Multiply the number of earned runs by nine and divide that total by the number of innings pitched.

Fielding Percentage: Divide the total of putouts and assists by the total of putouts, assists and errors.

Hold Rule: The hold is not an official statistic, but it was created as a way to credit middle relief pitchers for a successful outing. If a reliever comes into a game to protect a lead, gets at least one out and leaves without giving up that lead, he is credited with a hold. You cannot get a save and a hold in the same game.

Magic Number: Add one to the number of games left in the season, then subtract the number of games ahead in the loss column of the closest team.

On-Base Percentage: Add hits, walks, hit by pitches, then divide by at-bats plus walks, hit by pitches and sacrifice flies.

Player Limits: The Knights roster can have 25 active players.

Quality Start: Defined as a start when a pitcher lasts six or more innings and gives up three or less earned runs.

Saves: A pitcher earns a save by meeting all three of the following criteria: 1) he is the last pitcher in a game won by his club; 2) he is not the winning pitcher; 3) he qualifies under one of the following conditions: a) he enters the game with a lead of no more than three runs and pitches at least one inning, or b) he enters the game with the potential tying run either on base, at-bat or on deck, or c) he pitches effectively for at least three innings.

Slugging Percentage: Divide the total bases of all hits by the total times at-bat (at-bats do not include walks, sacrifices, hit by pitches or times awarded first base on interference or obstruction).

NOTES



NOTES

