# **Physical Properties of Near-Earth Objects**

# **Richard P. Binzel**

Massachusetts Institute of Technology

**Dmitrij F. Lupishko** Institute of Astronomy of Kharkov National University

#### Mario Di Martino

Astronomico Osservatorio di Torino

# **Robert J. Whiteley**

University of Arizona

### Gerhard J. Hahn

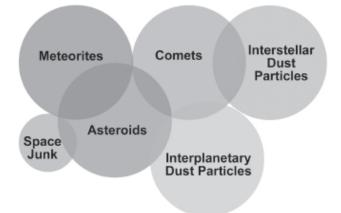
DLR Institute of Space Sensor Technology and Planetary Exploration

The population of near-Earth objects (NEOs) contains asteroids, comets, and the precursor bodies for meteorites. The challenge for our understanding of NEOs is to reveal the proportions and relationships between these categories of solar-system small bodies and their source(s) of resupply. Even accounting for strong bias factors in the discovery and characterization of higheralbedo objects, NEOs having S-type spectra are proportionally more abundant than within the main asteroid belt as a whole. Thus, an inner asteroid belt origin (where S-type objects dominate) is implied for most NEOs. The identification of a cometary contribution within the NEO population remains one of a case-by-case examination of unusual objects, and the sum of evidence suggests that comets contribute at most only a few percent of the total. With decreasing size and younger surfaces (due to presumably shorter collisional lifetimes for smaller objects), NEOs show a transition in spectral properties toward resembling the most common meteorites, the ordinary chondrites. Ordinary chondritelike objects are no longer rare among the NEOs, and at least qualitatively it is becoming understandable why these objects comprise a high proportion of meteorite falls. Comparisons that can be performed between asteroidal NEOs and their main-belt counterparts suggest that the physical properties (e.g., rotation states, configurations, spectral colors, surface scattering) of NEOs may be representative of main-belt asteroids (MBAs) at similar (but presently unobservable) sizes.

# 1. INTRODUCTION

Planetary science investigations of asteroids, meteorites, and comets all have a common intersection in the study of near-Earth objects (NEOs), represented schematically in Fig. 1. (Here we define a NEO as an object having a perihelion distance of  $\leq$ 1.3 AU.) Dynamical calculations (see *Morbidelli et al.*, 2002; *Bottke et al.*, 2002a) show that lifespans for NEOs are typically a few million years, eventually meeting their doom by crashing into the Sun, being ejected from the solar system, or impacting a terrestrial world. With such short lifetimes, NEOs observed today cannot be residual bodies that have remained orbiting among the inner planets since the beginning of the solar system. Instead, the NEO population must have some source of resupply. Understanding the source(s) and mechanism(s) of their resupply is one of the fundamental scientific goals for NEO studies. Key questions include the following: What fraction comes from the asteroid belt? What fraction of the NEOs that do not display a coma or a tail are in fact extinct or dormant comet nuclei? Pinpointing the source regions of NEOs is also a matter of high scientific priority for fully utilizing the wealth of information available from laboratory studies of meteorites (e.g., *Kerridge and Matthews*, 1988). The immediate precursor bodies for meteorites are, by definition of proximity, NEOs objects. Thus, the scientific goal of understanding the source(s) for NEOs is identical to the goal of finding the origin locations for meteorites. A key component in tracing meteorite origins is discovering links between the telescopically measured spectral (compositional) properties of asteroids with those measured in the laboratory for meteorites (see *Burbine et al.*, 2002).

The proximity of NEOs also makes them worlds for which we have substantial practical interest. Those having



**Fig. 1.** Cartoon illustration of the many different groups of objects found within near-Earth space. One of the principal objectives for studying NEOs is to understand how these groups may be related. Thus the regions of intersection denote key research areas. As surveys increase their capabilities, human-made space flight hardware ("space junk") is also being increasingly found.

low-inclination and low-eccentricity orbits closest to Earth are among the most accessible spacecraft destinations in the solar system. In terms of the propulsion energy required, more than 20% of the NEOs are known to be more accessible than the Moon for long-duration sample-return missions (Lewis and Hutson, 1993). The fact that many NEOs remain well within the inner solar system during their orbits further simplifies thermal-design and power-generation considerations for exploratory spacecraft (Perozzi et al., 2001). The proximity of NEOs also makes them prime targets for radar experiments designed to measure surface properties and achieve image reconstructions. Ostro et al. (2002) highlight the spectacular success of this technique and describe results for specific objects. Most renowned of the practical importance of the NEOs is the small, but nonzero, probability of a major impact that could threaten civilization. The hazard issue is addressed in Morrison et al. (2002), and the physical properties of NEOs as they pertain to the hazard have been reviewed by Chapman et al. (1994) and Huebner et al. (2001).

The purpose of this review chapter is to serve as a focal point for what we know about the physical properties of NEOs and how these data serve to illuminate the myriad interrelationships between asteroids, comets, and meteorites. Thus, in a way, we hope this chapter will serve as a "central node" in guiding the reader toward the interconnections that NEOs have to a broad range of planetary-science topics (and chapters within this volume). In particular, we wish to take advantage of the scientific insights that can be achieved by virtue of their proximity: NEOs are the smallest individually observable bodies in our solar system. Thus, these objects, which reside at the crossroads of many different areas of study, are also an end member to the size distribution of measurable planetary worlds. Here we draw upon, build upon, and update previous reviews by *McFadden et al.* (1989) and *Lupishko and Di Martino* (1998).

The terms used to refer to objects in the vicinity of Earth have gone through a rapid convergence as interest in them has increased over the past decade. When speaking broadly of the population, "near-Earth objects" (NEOs) has become the most widely used term, since this inclusive label does not presuppose an origin or nature as an asteroid or a comet. When speaking about objects in the vicinity of the Earth that are presupposed to have an asteroidal origin, the term "near-Earth asteroids" (NEAs) is commonly used. In this chapter we attempt not to make any general suppositions about the origins of these bodies and therefore mostly employ the term "NEO." Objects that appear "asteroidal" (starlike with no apparent coma or tail that would give them the label "comet") dominate the NEO population, with the currently known number having reasonably well-determined orbits approaching 2000 (see Stokes et al., 2002). Only about 50 short-period comets (Marsden and Williams, 1999) satisfy the NEO definition of having a perihelion distance ≤1.3 AU.

Asteroidal NEOs are traditionally subdivided into groups based on their orbital characteristics a, q, Q (semimajor axis, perihelion distance, aphelion distance) with respect to Earth's and are called "Amor," "Apollo," and "Aten" asteroids (Shoemaker et al., 1979). Amor objects are defined as bodies residing just outside the orbit of Earth ( $a \ge 1$  AU), having  $1.017 < q \le 1.3$  AU. Objects having a semimajor axis > 1 AU and  $q \le 1.017$  AU are known as Apollos. Relatively equal numbers of Amor and Apollo asteroids are currently known; combined they account for ~90% of all currently known NEOs. Atens have orbits substantially inside that of Earth (a < 1 AU, Q > 0.983 AU), and represent about 8% of the known NEO population. (Short-period comets account for the remaining 2%.) By these definitions, Aten and Apollo objects cross the orbit of Earth while Amor objects do not. However, orbital precession, periodic variations in orbital elements, and planetary perturbations over timescales of centuries are sufficient for objects straddling the boundaries between groupings to change their affiliation. Milani et al. (1989) performed an orbital-evolution analysis involving 89 NEOs over a timespan of 200,000 yr. Based on these results, they propose six dynamical classes, named after the best-known and most representative object in each class: Geographos, Toro, Alinda, Kozai, Oljato, and Eros. This classification is indicative of long-term behavior and, of course, differs from the Amor-Apollo-Aten nomenclature, which is based only on the osculating orbital elements. The name "Apohele" (the Hawai'ian transliteration for orbit) has been proposed (Tholen and Whiteley, 1998) for one additional group of objects whose orbits reside entirely inside that of Earth (Q < 0.983 AU). At present only 1998 DK<sub>36</sub> (Tholen and Whiteley, 1998) has been discovered as a potential member of this class, although this result is controversial due to uncertainties in the values of its orbital elements. *Michel et al.* (2000) refer to these as "inner-Earth objects" (IEOs) and estimate that Atens and IEOs together could constitute 20% of the multikilometer-sized Earth-crossing population.

### 2. TABULATION OF NEAR-EARTH-OBJECT PHYSICAL PROPERTIES

Over the past decade the growth in measurements of NEO physical properties has increased at a pace nearly commensurate with the increase in their interest and discovery rate. Physical parameters (such as spectroscopic and rotation properties) were known for only a few dozen NEOs at the time of publication of Asteroids II (McFadden et al., 1989). An extension of this work is presented by Chapman et al. (1994), and a more thorough review of NEO physical properties by Lupishko and Di Martino (1998) summarizes results for about 100 objects, where the growth during this time period can largely be credited to the work of Wieslaw Wisniewski (Wisniewski et al., 1997). Since the Lupishko and Di Martino review, a significant amount of new work has pushed the number of NEOs having (at least some) physical characterization up to more than 300 objects (e.g., Binzel, 1998, 2001; Erikson et al., 2000; Hammergren, 1998; Pravec et al., 2000a; Rabinowitz, 1998; Hicks et al., 1998, 2000; Whiteley and Tholen, 1999; Whiteley, 2001).

Table 1 presents an extensive summary of the currently known physical parameters (derived primarily by spectroscopic and photometric techniques) for asteroidal NEOs. Objects are designated as belonging to the Amor (Am), Apollo (Ap), and Aten (At) groups. Mars-crossing (MC) objects of special interest are also included: 9969 Braille, encountered by the Deep Space 1 mission in 1999 (Oberst et al., 2001), and (5407) 1992 AX, a likely binary (Pravec et al., 2000b). For most objects, only approximate estimates (guesses) can be made for albedos and diameters. Therefore, analyses and conclusions based on these parameters must be made with considerable caution. Taxonomic classes are from the system defined by Tholen (1984) and extended to include the additional designations developed by Bus (1999; Bus and Binzel, 2002; Bus et al., 2002). When NIR spectral data are available such that the S-class subgroups described by Gaffey et al. (1993) are determined, taxonomic designations are given in this system. Rotational periods (in hours) are given if known, along with the range of lightcurve amplitudes represented by these measurements. The final columns present U-B and B-V colors, when available. Physical measurements of NEOs are certainly not limited to those parameters in Table 1, with the most exhaustive additional tabulations available in Lupishko and Di Martino (1998). These additional tabulations include information on individual measurements of pole coordinates, senses of rotation and asteroid triaxial shapes, photometric and polarimetric parameters, radiometric albedos and diameters, and radar parameters. More thorough information on some of these latter parameters is presented in Pravec et al. (2002),

*Harris and Lagerros* (2002), and *Ostro et al.* (2002). Ongoing updates to Table 1, as well as citations for the references to the individual entries, may be found at http://earn. dlr.de/nea/.

#### 3. ANALYSIS

In this analysis of the currently known physical properties of NEOs, we focus on those properties that give the best indication of origin. We particularly focus on the extent to which asteroidal NEOs may be similar to or different from main-belt asteroids in the same size range. Key differences may distinguish the relative importance of asteroid or comet origins for the population. Size dependences in the spectral properties, for example, may also illuminate links for asteroid-meteorite connections.

#### 3.1. Taxonomy of Near-Earth Objects

Figure 2 shows the relative abundance of various taxonomic classes of NEOs, as analyzed from the data in Table 1. Note that there are subtle differences between the asteroid taxonomies derived by *Tholen* (1984) and *Bus* (1999), and these differences affect some of the identifications in Table 1. (Taxonomic designations given are as cited in the published reference.)

Almost all taxonomic classes of main-belt asteroids are represented among classified NEOs, including the P- and D-types most commonly found in the outer asteroid belt, among the Hilda and Trojan asteroids, or possibly among comet nuclei (see Barucci et al., 2002; Weissman et al., 2002). This broad representation of types, including those from distant regions, suggests that the processes delivering objects to the inner solar system are broad in scope (see Bottke et al., 2002b; Morbidelli et al., 2002). A key question we appear to be on the verge of answering is this: How significantly is the delivery of NEOs dominated by processes operating within the inner asteroid belt? S-type asteroids that dominate the inner asteroid belt also dominate the sampled NEO population by a ratio of ~4:1 (Fig. 2). This ratio, however, is subject to selection effects because S-type asteroids have higher albedos than C-types, making their discovery and observation more likely. (In a magnitude-limited survey, their higher reflectivity allows more S-asteroids to be bright enough for detection.) Luu and Jewitt (1989) also point out that C-type asteroids fall off in their apparent brightness more rapidly with increasing phase angle than do S-type asteroids (see Muinonen et al., 2002). Since NEOs are typically discovered at larger phase angles, the coupling of this phase-angle effect with the albedo effect can create a strong bias in favor of S-type asteroids. Luu and Jewitt (1989) use a Monte Carlo model to estimate this bias factor to be in the range of 5:1 to 6:1.

While bias effects certainly are a major factor in creating the high proportion of S-types observed among NEOs, *Lupishko and Di Martino* (1998) argue that even after bias

TABLE 1. Physical parameters of NEOs (readers utilizing individual entries are reminded to cite the	;
original source for each datum; original source references for each datum listed here, as well as	
current updates to this table, may be found at http://earn.dlr.de/nea/).	

Aster Number*		Provisional Designation	Group	H (mag) <sup>†</sup>	Albedo‡	Diameter (km)§	Class¶	Period (hrs)	Amplitude (mag)	U-B	B-V
433	Eros	1898 DQ	Am	11.24	0.21	23.6	S(IV)	5.270	0.03-1.38	0.52	0.90
719	Albert	1911 MT	Am	15.8M	m	2.4		5.80	0.6		
887	Alinda	1918 DB	Am	13.83	0.23	4.2	S	73.97	0.35	0.43	0.84
1036	Ganymed	1924 TD	Am	9.42	0.17	38.5	S(IV)	10.31	0.12-0.40	0.42	0.84
1221	Amor	1932 EA1	Am	17.46	m	1.1					
1566	Icarus	1949 MA	Ap	15.95	0.33	1.3	SU,Q	2.273	0.03-0.18	0.54	0.80
1580	Betulia	1950 KA	Am	14.55	0.17	3.9	С	6.1324	0.13-0.65	0.27	0.66
1620	Geographos	1951 RA	Ap	16.5	0.19	$5 \times 2 \times 1$	S	5.2233	0.90-2.00	0.50	0.89
1627	Ivar	1929 SH	Am	13.24	0.26	6.9	S	4.797	0.22-1.15	0.46	0.89
1685	Toro	1948 OA	Ap	13.96	0.31	3	S	10.196	0.55 - 1.40	0.47	0.88
1862	Apollo	1932 HA	Ap	16.23	0.26	1.4	Q	3.065	0.12 - 0.70	0.43	0.79
	Antinous	1948 EA	Ap	15.81	0.18	1.8	Sq	4.02	0.12	0.37	0.77
	Daedalus	1971 FA	Ap	15.02	mh	3.1	Sr	8.57	0.80-1.04	0.50	0.83
	Cerberus	1971 UA	Ap	16.97	0.26	1	S	6.810	1.5-2.1	0.40	0.79
	Sisyphus	1972 XA	Ap	13.0M	0.14	8.9	ŝ	2.400	0.1	0.45	0.88
	Quetzalcoatl	1953 EA	Am	18.97	0.31	0.4	SMU	4.9	0.2	0.43	0.83
	Boreas	1953 RA	Am	15.03	mh	3.1	S		0.2	0.41	0.85
	Cuyo	1968 AA	Am	13.9M	mh	5.2	SI	2.6905	0.11-0.44	0.11	0.05
	Anteros	1973 EC	Am	16.01	0.18	1.8	L	2.8695	0.05-0.1	0.45	0.84
					0.13	6.7	SI				
	Tezcatlipoca Midas	1950 LA 1973 EA	Am	13.95 15.18	0.14 h	2.2	V	7.2505 5.220	0.47-0.97 0.65-0.87	0.46 0.48	0.96 0.97
			Ap								
	Anza	1960 UA	Am	16.56M	m 0.20	1.7	TCG	5.75	0.08-0.26	0.35	0.76
2062		1976 AA	At	17.12	0.20	0.9	Sr	40.77	0.26	0.46	0.93
	Bacchus	1977 HB	Ap	17.1M	mh	1.2	Sq	14.904	0.22-0.42	0.01	0.84
	Ra–Shalom	1978 RA	At	16.07	0.13	2.5	Xc	19.79	0.35-0.41	0.31	0.72
	Tantalus	1975 YA	Ap	16.2	m	3.3	Q	2.391	0.07-0.09		
	Oljato	1947 XC	Ap	16.86	0.24	2.1	Sq	24	>0.1		
	Hephaistos	1978 SB	Ap	13.87M	mh	3.3	SG	20	~0.1	0.41	0.77
2340	Hathor	1976 UA	At	19.2M	mh	5.3	Sq			0.50	0.77
2368	Beltrovata	1977 RA	Am	15.21M	mh	0.5		5.9	0.84	0.52	0.83
2608	Seneca	1978 DA	Am	17.52M	0.16	0.9	S	8	0.35	0.41	0.83
3102	Krok	1981 QA	Am	15.6	m	1.6	S	147.8	1.0	0.52	0.83
3103	Eger	1982 BB	Ap	15.38	0.53	2.5	E	5.709	0.72-1.5		
3122	Florence	1981 ET3	Am	14.20	0.20	2.5	S	2.35812	0.18		
3199	Nefertiti	1982 RA	Am	15.10	0.41	1.8	Sq	3.0207	0.11-0.30	0.38	0.95
3200	Phaethon	1983 TB	Ap	14.32	0.11	5.1	B,F	3.57	0.11-0.26		
3288	Seleucus	1982 DV	Am	15.34	0.17	2.8	S	75	>0.4	0.50	0.82
	McAuliffe	1981 CW	Am	15.8	0.18	2.4	s	3.	0.10		
3360		1981 VA	Ap	16.3M	0.07	1.8	5	5.	0.10		
	Orpheus	1982 HR	Ap	19.03	m	0.5		3.58	0.32		
	Khufu	1984 QA	At	18.27	0.16	0.7		0.00	0.02		
	Verenia	1983 RD	Am	16.75M	0.53	0.9	V	4.93		0.39	
	Don Quixote	1983 SA	Am	13.0M	0.02	18.7	D	7	0.5	0.57	
	Amun	1986 EB	At	15.82M	0.17	2.1	M	2.5300	0.19	0.24	0.71
	Dionysus	1980 EB 1984 KD	Am	16.7	0.17	1.5	Cb	2.705	0.15-0.26	0.24	0.71
	-			10.7	0.10	1.5	CU		0.15-0.20		
	Dionysus	1984 KD	Am	14.004		2.6	V.	27.72		0.44	
	Bede	1982 FT	Am	14.9M	m	3.6	Xc	27.946	1.1	0.44	
	Camillo	1985 PA	Ар	15.5M	m	2.7	0	37.846	1.1		
	Cruithne	1986 TO	At	15.13	mh	3.3	Q	27.44	0.4-0.95	0.51	0.0-
3757		1982 XB	Am	18.95	0.34	0.4	S	9.12	0.20	0.51	0.85
	Epona	1986 WA	Ap	15.4	m	2.9		4.762	0.04-0.37	<u> </u>	
3908	Nyx	1980 PA	Am	17.4M	0.23	0.9	U	4.4257	0.11-0.44	0.44	
3988		1986 LA	Am	18.2M	m	0.8		8			
	Wilson-Harri	1979 VA	Ap	15.99	0.05	2	CF	3.556	0.06-0.2		
	Magellan	1985 DO2	Am	14.8M	0.24	3	V			0.52	
	Toutatis	1989 AC	Ap	15.3	0.13	2.8	S,Sq	129.84	1.2	0.50	0.85
	Cuno	1959 LM	Ap	14.4M	mh	4.5	Q,Sq	3.560	0.1-0.84		
4197		1982 TA	Ap	14.88	0.33	1.7	Sq	3.5400	0.28	0.4	0.75
4341	Poseidon	1987 KF	Ap	15.5M	mh	2.5	0	6.262	0.08		
	Cleobulus	1989 WM	Am	16.02	m	2.7		3.13	0.22		
	Nereus	1982 DB	Ap	18.3	d	1.2	С	15.1	0.6		
4688		1980 WF	Am	19.0M	0.18	0.6	SQ			0.45	0.94
	Castalia	1989 PB	Ар	16.9	m	1.4		4.086	0.64-1.0		
	Ninkasi	1988 TJ1	Am	18.7M	mh	0.6	Sq				
4953		1988 IJI 1990 MU	Ар	14.1M	mh	3.6	S	14.218	0.70		
4955	Fric	1990 MO 1990 SQ	Am	12.6M	mh	9.5	S	12.056	0.57-0.66		
		1990 SQ 1990 XJ		12.0M 15.1M		3.0	S	2.8921	0.10-0.38		
	Brucemurray		Am		mh			2.0921	0.10-0.38		
5131	II.amo -1	1990 BG	Ap	14.1M	mh	4.7	S	150	- 0.1		
	Heracles	1991 VL	Ap	14.0M	mh	5.0	0	15.8	>0.1	0.25	0.01
	Lyapunov	1987 SL	Am	15.2M	m	3.1	~		0.5-	0.37	0.81
5332		1990 DA	Am	13.9M	mh	5.2	S	5.803	0.35		0.87
5370	Taranis	1986 RA	Am	15.7M	m	2.5			0.02		
5587		1990 SB	Am	13.6M	mh	6.5	Sq	5.052	0.80 - 1.25		

Astero lumber* 1		Provisional Designation	Group	H (mag) <sup>†</sup>	Albedo‡	Diameter (km)§	Class¶	Period (hrs)	Amplitude (mag)	U-B	B-V
B5407		1992 AX	MC	13.7	mh	5.8	Sk	2.549	0.11		
B5407		1992 AX	MC					13.5	0.35		
5620		1990 OA	Am	17.0M	m	1.4			1.2		
5626		1991 FE	Am	14.7M	mh	3.6	S	2.4860	0.07		
5646	~	1990 TR	Am	16.05	m	2.1	U	6.25	0.19		
	Camarillo	1992 WD5	Am	15.4M	m	2.9	0	4.8341	0.85		
5660		1974 MA	Ap	15.7M	mh	2.3	Q		0.12		
5693	-	1993 EA	Ap	16.82	mh	1.4	Q	21.5	0.13	0.00	0.0
5751 2		1992 AC	Am	14.93	m	3.5	X	21.7	0.04-0.12	0.29	0.8
5797 I	Bivoj	1980 AA	Am	19.1M	mh	0.5	S	2.706	0.10-0.17	0.37	0.8
5836	т	1993 MF	Am	15.03	mh	3.1	S	4.959	0.53-0.76		
5863 1	Tara	1983 RB	Am	15.5M	m	2.7		4.07	>0.02		
6037 6047		1988 EG 1991 TB1	Ap	18.7M	m	0.6 1.2	S	4.27	0.2		
			Ap	17.0M	mh			2 57241	0.45		0.99
6053	T	1993 BW3	Ap	15.23	0.18	3.1	Sq	2.57341	0.45		0.99
6063 J	Jason	1984 KB	Ap	15.3M	0.16	1.4	S	2 50	0.10-0.40		
6178 6455		1986 DA 1992 HE	Am	15.1M 13.8M	0.14	2.3 5.4	M S	3.58	0.10-0.40		
	Golevka	1992 HE 1991 JX	Ap	19.074	mh 0.63	$.35 \times .25 \times .25$		6.02640	0.28-1.05		
6491	Golevka	1991 JX 1991 OA	Ap			.33 × .23 × .23 0.7	Q	2.69	0.28-1.03		0.7
6569		1991 OA 1993 MO	Am Am	18.5M 16.2	m mh	1.8	Sr	5.9588	0.09		0.7
6611		1993 MO 1993 VW	An	16.2 16.5M	h	1.8	V	5.7500	0.90		
7025		1993 V W 1993 QA	Ap Ap	18.3M	n m	0.8	v	2.50574	0.32		
	Cadmus	1993 QA 1992 LC	Ар Ар	18.5M 15.4M	d	4.5	С	2.30374	0.32		
7092 0	Cauntus	1992 LC 1987 PA	Ap Am	13.4M 18.4M	d	4.5	C				
7335		1987 IA 1989 JA	Ар	17.85	m	0.9	C				
	Saunders	1989 JA 1989 RS1	Am	17.85 18.7M	mh	0.9	Sq	6	0.3		
7341	Saunders	1989 KS1 1991 VK	Ар	16.7M	mh	1.4	Sq Sq	4.20960	0.28-0.70		
7358		1991 VK 1995 YA3	Am	14.4M	mh	4.5	Sq	2.75	0.1-0.5		
7474		1992 TC	Am	18.3	m	0.8	X	5.540	0.07		
7480 ľ	Norwan	1992 PC	Am	17.45	mh	1.1	S	35.90	0.5		
7482	NOI Wall	1994 PC1	Ар	16.8M	mh	1.1	S	2.5999	0.29		
7753		1994 I CI 1988 XB	Ар	18.6M	d	1.4	B	2.3999	0.29		
7822		1988 AB 1991 CS	-	17.4M	0.25	0.9	S	2.389	0.27-0.32		
7888		1991 CS 1993 UC	Ар Ар	17.4M 15.3M	0.25 mh	3.1	S	2.389	0.27=0.32		
7889		1995 CC 1994 LX	-	15.3	h	3.1	V	2.741	0.32-0.39		
7977		1994 LX 1977 QQ5	Ap	15.4M		2.6	s	7.46	0.56		
8013		1977 QQ3 1990 KA	Am Am	17.31	mh	1.2	3	6	0.56		
8013		1990 KA 1992 LR	Am	17.9M	m mh	0.8	S	3.638	0.46-0.52	0.47	0.84
8034		1992 LK 1991 WA		17.9M	mh	1.2		8.3	1.0	0.47	0.0
8170		1991 WA 1994 AH2	Ap	16.3		2.2	Q O	8.5 23.949	0.3–0.4		
8566		1994 AH2 1996 EN	Ap	16.5M	m	1.7	U	23.949	0.5-0.4		
8300 9162		1990 EN 1987 OA	Ap	18.3M	m d	1.7	В				
9400		1987 OA 1994 TW1	Ap	18.3M 14.8M		3.4	Sr				
9400 9856		1994 I WI 1991 EE	Am	14.81	mh 0.30	1	S	3.045	0.14		
	Ducillo		Ap					5.045	0.14		
9969 I	Braille	1992 KD	MC	15.8M	mh	2.2	Q	7 220	0.70 1.01		
10115		1992 SK	Ap	17.0M	m	1.4	T	7.320	0.70-1.01		
10165		1995 BL2	Ap	17.1M	m	1.3	L	15 707	0 < 1 0		
10302	lah dart	1989 ML	Am	19.5	m	0.6	X	15.786	0.6-1.0		
10563 I		1993 WD	Ap	17.33	mh	1.2	Q	2.660	0.17		
11066 \$		1992 CC1	Ap	15.00	mh	3.2	S	8.4958	1.02		
11311 H	releus	1993 XN2	Ap	16.5M	mh	1.6	Sq	20 61	0.22		
11398		1998 YP11 1999 CV2	Am	16.27	m	1.9		38.61	0.22		
11405		1999 CV3	Ap	15.0M	m	3.4	ç	5.78	0.25-0.4		
11500 12711		1989 UR 1991 BB	Ap Ap	18.43 16.04	mh	0.7 2.1	S Sr	73.0 3.48	0.46 0.6		
		1991 BB 1999 GK4	Ap		mh	2.1 2.1	31	3.48 3.892	0.18		
12923			Ap	16.1M	m		ç				
13651 14402		1997 BR 1991 DB	Ap	17.6M 18.4M	mh 0.16	0.9	S	33.644	1.2 0.1		
14402 14827		1991 DB 1986 JK	Am An	18.4M	0.16	1.1 1.2	B C	2.266	0.1		
	Lucianotesi	1986 JK 1994 QC	Ap	18.3M 18.6M	d	0.7		11	0.8		
15817 1 16064	Lucianotesi	1994 QC 1999 RH27	Am Am	16.9M	m d	2.5	X C	11. 178.6	0.8		
16064			Am Am	17.50		2.5 1.2	C	22.05	0.8		
		1993 QP	Am		m		S.,	22.00	0.25		
16657 16834		1993 UB	Am	16.9M	mh	1.3	Sr S	9.348	0.4		
		1997 WU22	Ap	15.7M	mh	2.3		9.348	0.4		
16960		1998 QS52	Ap	14.3	mh	4.3	Sq	16 405	0.25		
17274		2000 LC16	Am	16.7M	m	1.6	v	16.495	0.35		
17511		1992 QN	Ap	17.1M	m	1.3	X	5.9902	1.1		
18882		1999 YN4	Am	16.3M	mh	1.7	S	( = 1 +	0.51		
19356		1997 GH3	Am	17.1M	mh	1.2	S	6.714	0.74		
20086		1994 LW	Am	16.9M	m	1.5	0	29.1	0.28		
20236		1998 BZ7	Ap	17.6M	mh	1.0	Q	10.17	0.15		
20255		1998 FX2	Am	18.2M	mh	0.7	Sq	6.826	0.22		
20429		1998 YN1	Ap	18.0M	m	0.9		2.72	0.1		
22753		1998 WT	Ap	17.7M	mh	0.9	Q				

TABLE 1. (continued).

TABLE 1. (continued).

Asteroid Number* Name	Provisional Designation	Group	H (mag) <sup>†</sup>	Albedo‡	Diameter (km)§	Class <sup>¶</sup>	Period (hrs)	Amplitude (mag)	U-B	B-V
23548	1994 EF2	Am	17.6M	mh	0.9	Q				
23714	1998 EC3	Am	16.7M	mh	1.4	Q	1.2	0.25		
25143	1998 SF36	Ap	19.2M	0.32	0.36	S(IV)	12.15	1.0		
27002	1998 DV9	Ap	18.2M	mh	0.7	Q	2.1216	0.2		
29075 D21245	1950 DA 1998 PG	Ap	17.0M 17.64	m (0.16)	1.4 0.9	0	2.1216 2.516	0.2 0.11		0.81
B31345 B31345	1998 PG	Am Am	17.04	(0.16)	0.9	Q	7.003	0.09		0.81
31346	1998 PB1	Am	17.1M	mh	1.2	Q	7.005	0.09		
33342	1998 WT24	At	17.9M	0.42	0.5	E	3.6977	0.3		
B35107	1991 VH	Ap	16.5	mh	1.4	Sk	2.624	0.08		
B35107	1991 VH	Ap					32.69			
35432	1998 BG9	Am	19.5M	mh	0.4	S				
36017	1999 ND43	Am	19.2M	mh	0.5	Sl	>5	>0.5		
36183	1999 TX16	Am	15.61	m	2.7	Ld	5.611	1.3		
B38071	1999 GU3	Am	19.6M	m	0.4		4.49			
B38071	1999 GU3	Am					9.03d			
	1977 VA	Am	19.0M	m	0.5	XC			0.15	0.7
	1978 CA	Ap	18.0M	h	0.6	Μ	3.756	0.8	0.14	0.72
	1988 TA	Ap	20.8M	d	0.4	С				
	1989 DA	Ap	18.6M	m	0.7		3.925	0.12		
	1989 UP	Ap	20.5M	m	0.3	п	6.98	1.16		
	1989 UQ	At	19.0M	d	0.9	B	7.733	0.27		
	1989 VA	At	17.89	mh	0.8	Sq	2.51357	>0.15-0.4		
	1989 VB 1990 HA	Ap Ap	19.82 16.74	m	0.4		16,24 8.58	>0.32 >0.09		
	1990 HA 1990 SA	Ap Am	16.74 17.0M	m mh	1.5 1.2	S	0.00	20.09		
	1990 JA 1990 UA	Ар	19.64	m	0.4	5	6.25?	>0.1		
	1990 UP	Am	20.45	m	0.4		20.	0.8		
	1991 AQ	Ap	17.20	mh	1.1	Q,U	20.	0.0		
	1991 VA	Ap	26.5M	m	0.02	2,0		0.4		
	1991 XB	Am	18.10	mh	0.9	SX		0.1		
	1992 BF	At	19.5M	m	0.4	Xc				
	1992 NA	Am	16.5M	d	2.7	С	6.992	0.42		
	1992 UB	Am	16.0M	m	2.1	X				
	1993 BX3	Ap	21.0M	m	0.2		20.463	0.91		
	1993 TQ2	Am	20.0M	mh	0.3	Sa				
	1994 AB1	Am	16.3M	mh	1.7	Sq				
	B1994 AW1	Am	17.5	mh	1.0	Sa	2.519	0.3		
	B1994 AW1	Am					22.40			
	1994 CB	Ap	21.0M	m	0.2		8.676	>0.90		
	1994 GY	Am	17.0M	m	1.4		2.5553	0.06		
	1994 TF2	At	19.3	mh	0.4	S				
	1995 BC2	Am	17.3M	m	1.2	Х				
	1995 CR	At	21.5M	mh	0.16	S	2.42			
	1995 EK1	Ap	18.0M	m	0.9		8.444	0.45		
	1995 FJ	Ap	20.5M	m	0.3		9.2	0.3		
	1995 FX	Am	20.0M	m	0.3		5.46	0.2		
	1995 HM	Am	22.5	m	0.11	Sa	1.62	2.		
	1995 WL8 1996 B73	Am Am	18.1M 18.2M	mh	0.8	Sq X				
	1996 BZ3 B1996 FG3	Am An	18.2M 17.76	m	0.8 1.6	X X	3.594	0.08		0.71
	B1996 FG3	Ap Ap	17.70	m	1.0	Λ	16.1	0.08		0.71
	1996 FQ3	Am	21.0M	mh	0.2	Sq	10.1	0.23		
	1996 JA1	Ap	21.0	0.30	0.2	V	5.227	0.39-0.8		
	1997 AC11	At	21.0M	m	0.2	Xc				
	1997 AQ18	Ар	18.2M	d	1.2	C				
	1997 BQ	Ap	18.0M	mh	0.8	S				
	1997 GL3	Ap	20.0M	h	0.2	v				
	1997 MW1	At	19.2M	m	0.5	Х				
	1997 NC1	At	18.0M	d	1.4	В				
	1997 QK1	Am	20.1M	mh	0.3	SQ				
	1997 RT	Am	20.0M	mh	0.3	Q				
	1997 SE5	Am	14.8M	m	3.8	Т	9.0583	0.23		
	1997 TT25	Am	19.3M	mh	0.4	Sq				
	1997 UH9	At	18.8M	mh	0.5	Sq	>5	0.15		
		Ap	17.3M	mh	1.2	Q	3.58	0.2		
	1997 US9			mh	0.8	SQ				
	1997 VM4	Ap	18.0M			C -				
	1997 VM4 1998 BB10	Ap	20.4M	mh	0.3	Sq				
	1997 VM4 1998 BB10 1998 BT13	Ap Ap	20.4M 26.5M	mh mh	0.02	Sq		1.2		
	1997 VM4 1998 BB10 1998 BT13 1998 FM5	Ap Ap Am	20.4M 26.5M 16.0M	mh mh mh	0.02 2.2	Sq S	6.35	1.0		
	1997 VM4 1998 BB10 1998 BT13 1998 FM5 1998 HD14	Ap Ap Am At	20.4M 26.5M 16.0M 20.9M	mh mh mh mh	0.02 2.2 0.2	Sq S SQ	6.35	1.0		
	1997 VM4 1998 BB10 1998 BT13 1998 FM5 1998 HD14 1998 HE3	Ap Ap Am At At	20.4M 26.5M 16.0M 20.9M 21.8M	mh mh mh mh mh	0.02 2.2 0.2 0.1	Sq S SQ SQ	6.35	1.0		
	1997 VM4 1998 BB10 1998 BT13 1998 FM5 1998 HD14 1998 HE3 1998 KU2	Ap Ap Am At At Am	20.4M 26.5M 16.0M 20.9M 21.8M 16.6	mh mh mh mh d	0.02 2.2 0.2 0.1 2.6	Sq S SQ SQ F,Cb				
	1997 VM4 1998 BB10 1998 BT13 1998 FM5 1998 HD14 1998 HE3	Ap Ap Am At At	20.4M 26.5M 16.0M 20.9M 21.8M	mh mh mh mh mh	0.02 2.2 0.2 0.1	Sq S SQ SQ	6.35 0.178	1.0 0.30		

Asteroid Imber* Name	Provisional Designation	Group	H (mag) <sup>†</sup>	Albedo‡	Diameter (km)§	Class <sup>¶</sup>	Period (hrs)	Amplitude (mag)	U-B	B-V
	1998 MQ	Am	16.6	mh	1.5	S				
	1998 MT24	Ap	14.8M	m	4.0	Х	12.07	0.38		
	1998 MW5	Ap	19.2M	mh	0.5	Sq				
	1998 MX5	Am	18.1M	m	0.8	X				
	1998 QA1	Ap	19.1M	d	0.8	С				
	1998 QC1	Ap	19.6M	d	0.7	С				
	1998 QH2	Ap	16.1M	mh	1.9	Q				
	1998 QK28	Ap	19.5M	d	0.7	С	5.4	0.1		
	1998 QP	Ap	21.5M	m	0.2	<b>S</b>	5.4	0.1		
	1998 QR15	Am	18.0M	mh	0.9	Sq	2.46	0.1		
	1998 QR52	Ap	18.7M 20.5M	m	0.6	0	235.	0.8		
	1998 QV3 1998 SG2	Am Am	20.5M 19.7M	mh mh	0.2 0.4	Q Sq				
	B1998 ST27	At	19.7M	m	0.4	54				
	1998 ST49	Ap	17.7M	mh	0.9	Q				
	1998 TU3	At	14.7M	mh	3.6	Q				
	1998 UT18	Ap	19.1M	d	0.9	Ğ	34	0.8		
	1998 VD31	Ар	19.1	mh	0.5	S	51	0.0		
	1998 VO	Ap	20.4	mh	0.3	s				
	1998 VO33	Ap	16.9	h	1.0	v	8.5	0.24		
	1998 VR	At	18.5	mh	0.6	Sk				
	1998 WB2	Ар	22.8	mh	0.12	S	0.313	0.6		
	1998 WM	Ар	16.8	mh	1.4	Sq				
	1998 WP5	Am	18.4M	mh	0.7	SI				
	1998 WZ1	Ap	19.9M	mh	0.3	Q				
	1998 WZ6	Ap	17.3	h	0.8	v				
	1998 XA5	Am	18.8M	m	0.6			0.22		
	1998 XS16	Ap	16.46	m	1.7		5.421	1.4		
	1999 CF9	Ap	17.8M	mh	0.9	Q				
	1999 DJ4	Ap	18.5M	mh	0.6	Sq				
	1999 EE5	Am	18.4M	mh	0.7	S				
	1999 FA	Ap	20.7M	mh	0.3	S	10.09	1.2		
	1999 FB	Ap	18.1M	mh	0.8	Q				
	1999 GJ4	Ap	14.97	mh	3.2	Sq	4.956	1.0		
	B1999 HF1	At	14.5M	m	4.3	EMP	2.3191	0.10-0.12		0.7
	B1999 HF1	At					14.02			
	1999 JD6	At	17.2M	m	1.2	K	7.68	1.2		
	1999 JE1	Ap	19.5M	mh	0.4	Sq				
	1999 JM8	Ap	15.15	m	3.3		137.	0.7		
	1999 JO8	Am	17.0M	mh	1.4	S	2.386	0.11		
	1999 JU3	Ap	19.6M	d	0.7	Cg				
	1999 JV3	Ap	19.0M	mh	0.5	S				
	1999 JV6	Ap	19.9M	m	0.4	Xk				
	B1999 KW4	At	16.6M	m	1.6		2.61	0.2		
	B1999 KW4	At			• •		17.5			
	1999 NC43	Ap	16.0M	mh	2.0	Q	6 001			
	1999 PJ1	Am	18.0M	m	0.9	* 7	6.201	1.1		
	1999 RB32	Am	19.8M	h	0.3	V	2.146	0.22		
	1999 RQ36	Ap	20.9M	m	0.2	V	2.146	0.22		
	1999 SE10	m	20.0M	m	0.3	Х	0.0411	0.59		
	1999 SF10	Ap	24.0	m	0.06	S.c.	0.0411	0.58		
	1999 SK10	Ap Ap	19.3M	mh	0.4	Sq	6 220	0.77-0.96		
	1999 SM5	Ap	19.07	m	0.54		6.230			
	1999 TA10 1999 TY2	Am An	17.77 23.1	m mh	1.0 0.08	S	14. 0.121	0.1 0.68		0.9
	1999 TY2 1999 VM40	Ap Am	23.1 14.60	mh	3.8	S	5.185	0.08		0.9
	1999 VM40 1999 VN6		14.60 19.5M	d	5.8 0.7	C S	5.165	0.23-0.30		
	1999 VN6 1999 WK13	Am Am	19.5M 17.2M	mh	0.7	s				
	1999 WK13 1999 XO35	Am	17.2M 16.8M	mh	1.1	Sq				
	1999 XO33 1999 YB	Am	18.5M	mh	0.6	Sq Sq				
	1999 YD	Am	21.1M	mh	0.0	Sq Sk				
	1999 YF3	Am	18.5M	mh	0.2	Sq				
	1999 YG3	An	19.1M	mh	0.0	S				
	1999 YK5	Ap	16.8M	m	1.5	X				
	2000 AC6	At	21.0M	mh	0.2	Q				
	2000 AG6	Ар	25.3M	m	0.03	×	0.077	0.8		
	2000 AG0 2000 AX93	Am	17.7M	mh	0.03	Sq	0.077	0.0		
	2000 AK93 2000 AE205	Am	22.9M	mh	0.9	S				
	2000 AE205 2000 AH205	An	22.9M 22.4M	mh	0.08	Sk				
	2000 AH205 2000 DO8	Ар	22.4M	m	0.1	5A	0.022	1.39		
	B2000 DP107	Ар	18.2M	m	0.04		2.7755	1.37		
	B2000 DP107 B2000 DP107	Ap Ap	10.2111	111	0.0		42.23			
		Ap At	23.0M	m	0.09		42.25	1.7		
			23.0IVI	111	0.09		1./7	1./		
	2000 EB14 2000 EE14			mh	1 2	$\cap$				
	2000 EB14 2000 EE14 2000 ES70	At Am	17.1M 17.1M	mh mh	1.2 1.2	Q S				

TABLE 1. (continued).

TABLE 1. (continued).

Asteroid	Provisional				Diameter		Period	Amplitude		
Number* Name	Designation	Group	H (mag) <sup>†</sup>	Albedo‡	(km)§	Class¶	(hrs)	(mag)	U-B	B-V
	2000 EV70	Ар	19.7	mh	0.4	Q				
	2000 EW70	At	21.1	d	0.3	F				
	2000 GK137	Ap	17.4M	m	1.1		4.84	0.27		
	2000 HB24	At	23.3M	m	0.08		0.218	0.24		
	2000 JG5	Ap	18.3M	m	0.8		6.055	1.0		
	2000 JQ66	Am	18.1M	m	0.8		11.11	0.6		
	2000 NM	Ap	15.6M	m	2.6		9.24	0.3-0.5		
	2000 OG8	Am	17.8M	m	1.0		4.07	0.1		
	2000 PH5	At	22.6M	m	0.1		0.2029	0.85		
	2000 QW7	Am	19.8M	m	0.37		long	0.04		
	2000 RD53	Am	20.1M	m	0.33		14.79	0.10		
	2000 SM10	Ap	24.1M	m	0.05		15.	0.2		
	2000 SS164	Am	16.7M	m	1.6		6.894	0.9		
	B2000 UG11	Ap	20.4M	m	0.3					
	B2000 UG11	Ap					0.809 d			
	2000 WH10	Ap	22.5M	m	0.11		0.023	0.25		
	2000 WL107	Am	24.8	m	0.038		0.322	1.2		
	2000 YA	Ap	23.6M	m	0.07		1.33	0.35		
	2001 CB21	Ap	18.5M	m	0.7		3.30	0.19		
	2001 CP36	At	23.7M	m	0.06		10.	0.05		
	2001 OE84	Am	17.8M	m	0.9		0.4865	0.60		
	B2001 SL9	Ap	17.5M	m	1.1		2.40	0.08		
	B2001 SL9	Ap					16.4	0.08		
	2002 BM26	Ap	20.1M	m	0.3		2.7			

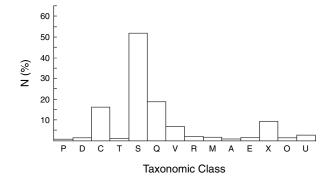
\* "B" before an asteroid number indicates a possible binary asteroid. For such objects, a second line gives the orbital period (if known) and the lightcurve amplitude contribution of the binary.

<sup>+</sup> "M" within this column indicates the value is from the Minor Planet Center (http://cfa-www.harvard.edu/cfa/ps/mpc.html).

<sup>‡</sup> When albedo is not estimated through physical measurements, an approximation is assigned based on the taxonomic class. These assumed albedos are coded as follows: d for "dark" (0.06), m for "medium" (0.15), mh for "medium high" (0.18), h for "high" (0.30). "m" is assigned in the case of no taxonomic information.

<sup>§</sup> When diameter is not directly measured or determined through physical measurements, as is the case for all objects assigned an albedo code, the diameter (D, in km) is estimated from the following relationship (*Fowler and Chillemi*, 1992): 2 log(D) = 6.247 - 0.4 H - log (albedo).

I Taxonomic class. See text in section 2 for the conventions used.



**Fig. 2.** Histogram of the relative proportions of measured taxonomic properties for more than 300 NEOs listed in Table 1. Almost all taxonomic classes seen among main-belt asteroids are represented within the NEO population. As detailed by *Luu and Jewitt* (1989), strong selection effects favor the discovery and characterization of higher-albedo objects such as S-type (and possibly Q-type) asteroids. Within this histogram, the designation "C" includes both C-types and related subgroups (B, F, G). Those having unusual characteristics that do not fall into any present category, or classes (such as L, K) having <1% representation, are combined within the designation "U."

corrections are accounted for, a clear signature for a dominant contribution from the inner asteroid belt remains. *Benedix et al.* (1992), *Lupishko and Di Martino* (1998), and *Whiteley* (2001) all find that after applying bias-correction factors to the observed NEO population, at any given size there are relatively equal proportions of C- and S-type objects within near-Earth space. However the main belt, in its entirety, is dominated by C-types. [A bias-correction analysis of the main belt performed by Zellner (1979) suggests that C-types dominate among all main-belt asteroids by as much as 5:1.] The fact that C-types do not dominate the NEO population (even after strong bias correction) indicates that asteroidal NEOs are not being contributed equally by all regions of the main belt. Thus the inner regions of the asteroid belt, where S-types are most common (Gradie and Tedesco, 1982; Gradie et al., 1989) must preferentially contribute to the NEO population. Benedix et al. (1992) point out that the region of the 3:1 resonance has roughly equal populations of C- and S-type asteroids in its vicinity, making it a compatible source. Dynamical models (e.g., Migliorini et al., 1998; Morbidelli and Nesvorný, 1999; Vokrouhlický et al., 2000; Bottke et al., 2000, 2002a; Morbidelli et al., 2002) certainly support the view of the 3:1 resonance and inner asteroid belt dominating the contributions to the near-Earth population.

General taxonomic and spectral links between the main belt and near-Earth populations have been proposed since the beginning of substantial studies of NEO properties (*Mc-Fadden et al.*, 1984, 1985). Unique taxonomic classifications and mineralogic interpretations do show evidence for specific ties to main-belt sources. Most notable among these is the E-type object 3103 Eger, which appears both compositionally and dynamically related to the Hungaria region (high-inclination objects) of the inner asteroid belt (Gaffey et al., 1992). These authors also argue for a connection to the enstatite achondrite meteorites. Basaltic (pyroxene-rich) NEOs having V-type taxonomies and good spectral matches to both the howardite-eucrite-diogenite (HED) classes of meteorites and Vesta were found by Cruikshank et al. (1991). The existence of numerous main-belt asteroid fragments apparently excavated from Vesta (Binzel and Xu, 1993; Thomas et al., 1997) and the dynamic viability of their delivery into the inner solar system (Migliorini et al., 1997) provides an additional specific link between the main belt and NEOs. Perhaps the objects of most practical interest (from the hazard-assessment and resource-utilization points of view) among the NEOs are the M-types that may be highly metallic in composition (Tedesco and Gradie, 1987). The most notable case among NEOs, confirmed as metallic by virtue of its extremely high radar albedo, is (6178) 1986 DA (Ostro et al., 1991). Nevertheless, confirmed M-types and (presumably) highly differentiated, olivine-rich A-types are relatively rare among the NEOs.

# **3.2.** Relationships of Near-Earth Objects to Comets

While taxonomic and mineralogic characterization of NEOs provide confident links to main-belt origins, cometary origins are suggested with substantially less certainty as described in Weissman et al. (2002). Most supply models have broadly considered asteroid and comet sources (e.g., Wetherill, 1988; Bottke et al., 2002a), and some analyses (e.g., Rabinowitz, 1997a,b) suggest that comets may not be required at all as a major contributor to the population. Direct imaging (e.g., Luu and Jewitt, 1992) through the discovery and followup process to date has not revealed any other NEO case like that of the dual comet/asteroid citizenship of 4015 Wilson-Harrington (Fernandez et al., 1997). Analysis of images of more than 100 NEOs by Whiteley (2001) constrains most of these objects to have production rates 1-2 orders of magnitude lower than weakly active comets such as P/Arend-Rigaux and P/Neujmin 1 (Campins et al., 1987; Jewitt and Meech, 1985).

Nevertheless, interesting cases among the NEOs leave the issue open. Cases to be resolved include the meteorstream association for 3200 Phaethon (*Whipple*, 1983; *Williams and Wu*, 1983; *Cochran and Barker*, 1984; *Fox et al.*, 1985); unusual spectral and possible magnetic signatures from 2201 Oljato (*McFadden et al.*, 1993); and the intermittent cometary properties of 4015 Wilson-Harrington (*Fernandez et al.*, 1997). While the taxonomic classifications (neutrally colored F and CF designations; Table 1) for 3200 Phaethon and 4015 Wilson-Harrington appear consistent with primitive solar-system materials presumed to dominate in comets, the classifications (Sq and SU;Q) for Oljato and Icarus are more like inner main-belt asteroids and do not seem to make "cometary sense." D-type asteroids such as 3552 Don Quixote and 1997 SE5 (*Hicks et al.*, 1998, 2000), however, do add to the list of NEOs having taxonomic characteristics that make them extinct comet candidates.

# **3.3.** Relationships of Near-Earth Objects to Ordinary-Chondrite Meteorites

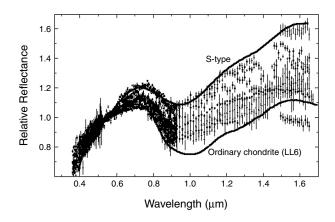
As described in *Burbine et al.* (2002), measurements of the spectral properties of NEOs have been revealing toward the problem of finding sources for the most common class of meteorites, the ordinary chondrites. *Clark et al.* (2002) outline the considerable debate over whether the most commonly observed asteroids, the S-types, are related to the most common meteorites (see also *Wetherill*, 1985; *Wetherill and Chapman*, 1988). Here we briefly describe and illustrate the role of NEO physical studies toward achieving an understanding that appears to be forging a link between S-type asteroids and ordinary-chondrite meteorites. This link is most likely for a subset of S-type asteroids denoted as S(IV) (*Gaffey et al.*, 1993). Overall, the mineralogy of asteroids across the entire S-class appears to be diverse (see *Gaffey et al.*, 2002).

The proximity of NEOs provides the opportunity for measuring the physical properties of objects in the size range (roughly 10–100 m) of most meteorite precursors. Spectral measurements over a continuity of sizes from meteoroids to main-belt asteroids appears to show a transition between S-type asteroids and ordinary-chondrite meteorites. The tendency toward seeing "ordinary-chondrite-like" spectral properties among S-types at smaller and smaller sizes (measured within the NEO population) has been noted in multifilter color measurements (*Rabinowitz et al.*, 1998; *Whiteley and Tholen*, 1999; *Whiteley*, 2001) and in visible and NIR CCD spectra (*Binzel et al.*, 1996, 1998, 2001). Figure 3 illustrates the trend in spectral properties between S-type asteroids and ordinary-chondrite meteorites revealed by NEO spectral measurements.

Several plausible explanations can be offered for the trend toward ordinary chondritelike spectral properties with decreasing diameter. The first is that spectral variations are due to particle-size effects (*Johnson and Fanale*, 1973), where the decreasing surface gravity results in a different size distribution of regolith and ~1-µm-sized particles on the surface. (These are the particle sizes most responsible for absorption, reflection, and scattering of visible and NIR wavelengths measured by reflectance spectroscopy.) A variety of photometric parameters are indicative of surface particle sizes, as we discuss in section 3.4. However, these parameters show no evidence for a diameter dependence, thereby giving doubt to a surface particle-size explanation for the trend in S-type asteroid spectral properties.

A second explanation is related to the average surface age of smaller bodies (*Binzel et al.*, 1998). Survival lifetimes against catastrophic disruption (see *Davis et al.*, 2002) decrease with decreasing size. Thus, on average, as we examine smaller and smaller objects, we see younger and younger surfaces. If time-dependent surface-alteration processes are effective [e.g., space weathering; see *Clark et al.*  (2002)] the smallest objects will have on average the youngest, freshest, and least-altered surfaces. The finding that smaller S-type NEOs have spectral properties tending increasingly toward those of "fresh" ordinary-chondrite meteorite specimens is fully consistent with the occurrence of a space-weathering process. In our view, the reality of a space-weathering process is strongly supported by the elemental-abundance measurements of Eros made by the NEAR Shoemaker spacecraft (Trombka et al., 2000; McCoy et al., 2001; Cheng, 2002). These NEAR Shoemaker results support the conclusion that Eros, a rather typical S-type NEO, has the same elemental abundance as ordinary-chondrite meteorites, except for a deficiency of S (perhaps explained by solar-wind sputtering). It has become increasingly accepted that the most likely way to reconcile these elemental-abundance results with the mismatch between telescopic spectra of Eros and laboratory spectra of ordinary chondrites is for some space-weathering-like surface alteration process to be active on S-type asteroid surfaces.

There are notable objections to the above idea, however, some of which are described in *Whiteley* (2001). The most significant objection is that S-type asteroids can still be found among very small NEOs, some so small that their collisional lifetimes are 5–10 m.y. or less. There also exist 5-km NEOs that are spectrally very good matches to OC meteorites and that have collisional lifetimes of 0.5–1.0 b.y. If the spectral signatures of SQ-type asteroids are dominated by a strong temporal weathering trend, we should expect to see no (or very few) S-type spectra among the collisionally "youngest" asteroids. There is also some spectral evidence in *Pravec et al.* (2000a) that there are S-types among the



**Fig. 3.** An apparently continuous distribution of spectral properties is seen between the most commonly observed S-type asteroids and the most common class of meteorites, the ordinary chondrites. One possible explanation is a size-dependent trend where smaller NEOs have (on average) younger and fresher surfaces that have not been subjected to possible space-weathering effects. Thus their spectral properties are most likely to resemble those for meteorites measured in the laboratory. [NEO data from *Binzel et al.* (2001); meteorite data from *Gaffey* (1976).]

monolithic fast-rotating asteroids. This is a significant complication for the space-weathering hypothesis, because such asteroids rotate too quickly to retain a regolith, and thus should be the least-weathered asteroids we can observe. It remains to be seen whether some size-dependent petrological process, or the consideration of more sophisticated surface-age models, would help resolve these contradictions.

Regardless of the exact nature of the relationship between S- and Q-type asteroids, Fig. 4 illustrates that the once-scarce matches between NEOs and ordinary-chondrite meteorites are now increasingly common. As Fig. 2 depicts, ~20% of all observed NEOs have spectral properties placing them in the taxonomic class Q. [Q class asteroids have spectra most similar to laboratory spectra of ordinary-chondrite meteorites (McFadden et al., 1984; Bus et al., 2002).] How do we reconcile that ordinary chondrites, which account for ~80% (by fall statistics) of all meteorites, are derived from objects that seem to account for only 20% of the NEO population? While achieving a rigorous quantitative agreement between these proportions is not yet within our grasp, we can qualitatively conceive a bridge across this disparity. As a first step, we can understand that the higher relative strength of ordinary-chondrite material, compared to more primitive carbonaceous material, will create some amount of overrepresentation of ordinary-chondrite material in our total sample. [In the extreme case of the strongest objects, a vastly greater proportion of iron meteorites populate our collections than their likely abundance in near-Earth space (Lipschutz et al., 1989).] A second qualitative step we can recognize is that the NEAR Shoemaker elemental-abundance results for Eros (Trombka et al., 2000; McCoy et al., 2001) suggest the common S-type asteroids (such as Eros) may have ordinary chondritelike compositions. Thus, if ordinary chondrites are in fact derived from S-type (and not just Q-type) asteroids, qualitatively it appears possible to reconcile the high proportion of ordinary-chondrite meteorite falls with the supply of objects in near-Earth space.

#### 3.4. Shapes and Rotations

The shapes and rotation rates of small objects, such as NEOs, arise from a variety of factors. NEOs derived from the asteroid belt are almost certainly second- (or multi-) generation collision fragments from once-larger parent bodies (see Davis et al., 2002). Asteroids in the size range of a few tens of kilometers, or smaller, are not large enough for self-gravity to protect them from catastrophic disruption over the age of the solar system. Just as NEOs are relatively recent (and transient) visitors to the inner solar system, most have shapes and rotations that have been reworked on a timescale short compared with 4.5 b.y. (see Paolicchi et al., 2002). Collision processes have also been active on the cometary component (if any) that contributes to the NEO population, where Durda and Stern (2000) calculate that comet nuclei having NEO-like sizes (smaller than 5 km) have also undergone substantial collisional processing since the time of original formation.

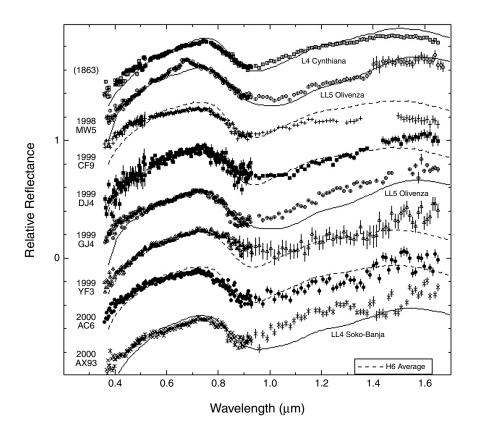


Fig. 4. A decade ago, only one NEO [1862 Apollo (*McFadden et al.*, 1985)] was known to have spectral properties resembling ordinary-chondrite meteorites. At present about 20% of all measured NEOs provide a plausible match to ordinary chondrites, with several examples illustrated here. [NEO data from *Binzel et al.* (2001); meteorite data from *Gaffey* (1976).]

An important result bearing on the collisional (and hence shape and rotation) evolution of NEOs comes from the crater statistics on Eros revealed by the NEAR Shoemaker mission (Veverka et al., 2000). These results suggest that at some time since Eros entered near-Earth space, it has been effectively decoupled from the collisional environment of the main belt (Michel et al., 1998). Thus, the shapes and rotations seen for NEOs (with exceptions noted below) may be most strongly determined by the processes occurring at their place of origin. If this is the case, then the shapes and perhaps rotations seen for NEOs that come from the asteroid belt should be representative of what we would observe in the asteroid belt at these small diameters if our observational techniques allowed. Analysis of the YORP (Yarkovsky-O'Keefe-Radzievskii-Paddack) effect by Rubincam (2000), however, points out the possibility of anisotropic thermal emission dominating the spin states of kilometersized bodies. Thus, the YORP effect might decouple the spin rates for most kilometer-sized asteroids from their initial state at the time of formation. Unfortunately, it is currently

below the capabilities of most facilities to measure the detailed physical properties of main-belt asteroids below the size range of 5–10 km.

There is an observational suggestion that asteroidal NEOs are indeed similar in rotation and shape to their comparably sized main-belt counterparts. Using rotational lightcurves to convey information on spin period and approximate shape, Table 2 compares NEOs with two diameter (D) ranges of main-belt asteroids. The first group attempts to provide a comparison for NEOs by using the subset of main-belt asteroids having D < 2 km, approximating (as closely as possible with available data) the size range of NEOs. The second group simply contains the lightcurve characteristics of large (D > 130 km) main-belt asteroids. The sample size for these main-belt groups, and for the NEOs, is more than 100 objects in each case. Because NEOs are typically observed at large phase angles, all data have been reduced to their expected lightcurve amplitudes at 0° solar-phase angle, following the method of Zappalà et al. (1990). Table 2 shows that both the reduced-lightcurve amplitudes and the rota-

TABLE 2. Mean values of asteroid amplitudes and rotation rates.

Population	$\langle D \rangle$ (km)	Observed Amplitude (mag)	N	Reduced Amplitude (mag)	Rotation Rate (rev/d)	N
NEOs	$2.9 \pm 0.5$	$0.49 \pm 0.04$	118	0.29	$4.80 \pm 0.29$	119
MBAs (D < 12 km)	$6.8 \pm 0.3$	$0.35 \pm 0.03$	102	0.28	$4.34 \pm 0.23$	100
MBAs (D > 130 km)	$186 \pm 1$	$0.22 \pm 0.01$	100	0.19	$2.90 \pm 0.12$	100

tion rates are statistically indistinguishable between NEOs and the D < 12 km main-belt asteroids. These results give us confidence that the rotation and shape characteristics of asteroidal NEOs are reasonable proxies for similar diameter main-belt asteroids. Among the unusual complexities revealed are a nonprincipal axis rotation for 3288 Seleucus, 4179 Toutatis, 1994 AW1, and 4486 Mithra (see Pravec et al., 2002; Ostro et al., 2002; also Lupishko and DiMartino, 1998, and references therein). Super-fast rotators (having periods between 2 and 20 min) have been revealed through a variety of observations (e.g., Steel et al., 1997; Ostro et al., 1999; Pravec et al., 2000a; Whiteley et al., 2002). Pravec and Harris (2000) and Whiteley et al. (2002) demonstrate that these fast-spinning objects are beyond the rotational breakup limit for aggregates with no tensile strength ("rubble piles") for bulk densities plausible for asteroids.

How well can rotation and shape data distinguish those NEOs that may be of cometary origin? By definition, objects labeled as comets have comae that substantially increase the difficulty of directly measuring the comparable physical properties of their nuclei. Yet those comets that have been measured typically have axial ratios that would produce rotational lightcurves whose amplitude of brightness variation would be in the range of 0.5-1.0 mag (Hartmann and Tholen, 1990; Luu, 1994; Nelson et al. 2001), substantially larger than the 0.29 value estimated for asteroidal NEOs in Table 2. Thus, elongated shapes may provide some suggestion, when combined with dynamical and compositional factors, for discerning NEOs as having a cometary origin. Similarly, Binzel et al. (1992) find that slower rotations might also indicate cometary NEOs. However, we emphasize that rotation and shape alone are not sufficient by themselves to conclusively reveal a cometary origin for an individual NEO.

An unresolved question at this time is whether the relatively common occurrence of binary objects among NEOs (*Pravec and Harris*, 2000) is especially intrinsic to the NEO population. Table 1 in *Merline et al.* (2002) lists the detailed properties of the handful of NEOs that (to date) have been revealed to be binary.

NEOs that suffer close encounters with Earth could be distorted into particularly elongated shapes, and these tidal distortions could play a role in forming binaries (*Bottke et al.*, 1996, 1999; *Richardson et al.*, 1998). However, the discovery of binaries within the main-belt population [e.g., 762 Pulcova and 90 Antiope (*Merline et al.*, 2000)] indicates that the process or processes that form them are not unique to the NEO population. These processes are examined in *Paolicchi et al.* (2002).

#### 3.5. Optical Properties and Surface Structure

The small diameters (young age, low surface gravity), proximity, and possibly diverse origins of the NEOs make an understanding of their surface properties a topic of broad interest. A complete and extensive review of these properties is presented by *Lupishko and Di Martino* (1998). Here we present an updated summary.

TABLE 3. Mean optical parameters of S-type NEOs and
S-type main-belt asteroids (all wavelength-dependent
measurements are with respect to the V band).

			MBAs	
Parameter	NEAs	Ν	(D > 100  km)	Ν
Albedo polarimetric	$0.183 \pm 0.011$	9	$0.177 \pm 0.004$	28
Albedo radiometric	$0.190 \pm 0.014$	23	$0.166 \pm 0.006$	27
U-B (mag)	$0.445 \pm 0.013$	30	$0.453 \pm 0.008$	28
B-V (mag)	$0.856 \pm 0.013$	31	$0.859 \pm 0.006$	28
β (mag/deg)	$0.029 \pm 0.002$	9	$0.030 \pm 0.006$	18
$P_{\min}(\%)$	$0.77 \pm 0.04$	3	$0.75 \pm 0.02$	28
h (%/deg)	$0.098 \pm 0.006$	9	$0.105 \pm 0.003$	23
$\alpha_{inv}$ (deg)	$20.7 \pm 0.2$	6	$20.3 \pm 0.2$	18

Table 3 compares the surface properties for large mainbelt asteroids and NEOs which have S-type asteroid reflectance properties. These parameters include the polarimetric and radiometric albedos, color indices, phase coefficients  $\beta_{\rm V}$ , and polarimetric parameters such as depth of negative polarization P<sub>min</sub>, polarization slope h, and inversion angle  $\alpha_{inv}$  [for the definition of these parameters see *Dollfus et al.* (1989)]. The table indicates that the smaller S-type NEOs may have higher albedos on average, a result consistent with a limited amount of thermal measurements and modeling of NEOs (see Harris and Lagerros, 2002). One explanation for the difference in albedo as a function of diameter (and presumably surface age) could be a space-weathering effect (see Clark et al., 2002). If space weathering involves only a coating of grains [as proposed by Pieters et al. (2000)], then only measurements sensitive to spectral colors (and not particle size) would show a diameter-dependent effect. However, we note that because the albedo difference is suggested more strongly in the radiometric data than in the polarimetric data, thermal properties of the surfaces of these smaller bodies (and our success in modeling them) may play a role in creating this effect.

Interestingly, the characterization of the surface properties most sensitive to particle sizes as measured through the parameters  $\beta_V$ ,  $P_{min}$ , h, and  $\alpha_{inv}$  reveals no systematic differences across significant diameter ranges, suggesting that at least the majority of the S-type NEOs have the same surface porosity and roughness at the submicron scale as their larger diameter counterparts in the main belt (Helfenstein and Veverka, 1989). A comparison of Hapke parameters between NEOs, main-belt asteroids, and satellites (Table 4) shows similar results: Very few differences appear to be present at microscales across a broad range of diameters. Qualitatively, this may be understood as arising from the fact that numerous forces are at work on micrometer-sized particles. Gravity (and hence diameter dependence) may be relatively inconsequential compared with electrostatic forces and Poynting-Robertson drag (Lee, 1996). Thus, the relative presence (or absence) and structure of micrometer-sized particles on the surfaces of asteroids and NEOs may be quite independent of size.

Macroscale (centimeter and larger) differences in surface properties, however, become apparent when comparing small NEOs with large main-belt asteroids. The circular-

		Particle	Oppos	tion Surge	Asymmetry	Microscopic	
		Albedo	Width	Amplitude	Parameter	Roughness	
Object	Data	W	h	Bo	g	θ (deg)	Reference
Eros	NEAR	0.44	0.03	1.0	-0.31	28	Clark et al. (2000)
		±0.044	±0.003	±0.1	±0.031	±2.8	
Geographos	EB,rad	≥0.22	0.02	1.32	-0.34	25	Hudson and Ostro (1999)
				±0.10	±10		
Apollo	EB	0.318	0.034	0.90	-0.32	15	Helfenstein and Veverka (1989)
		±0.004	±0.007	±0.02	±0.01	±1	
Toutatis	EB	0.261	0.036	1.20	-0.29	32	Hudson and Ostro (1998)
		±0.019	±0.023	±0.32	±0.06	±8	
Castalia N	EB	0.384		_	-0.11	46	Hudson et al. (1997)
		±0.07			±0.09	±10	
Castalia S	EB	0.239	_	_	-0.30	25	Hudson and Ostro (1998)
		±0.07			±0.09	±10	
Golevka	EB	0.58	0.0114	0.758	-0.435	7	Mottola et al. (1997)
		±0.03	±0.0004	±0.014	±0.001	±7	
Golevka	rad	0.173	0.024	1.03	-0.34	20	Hudson et al. (2000)
		±0.006	±0.012	±0.45	±0.02	±5	
Phobos	VK	0.070	0.055	4.0	-0.08*	22	Simonelli et al. (1998)
		±0.020	±0.025	+6-1		±2	
Deimos	VK	0.079	0.068	1.65	-0.29	16	Thomas et al. (1996)
		+0.008	+0.082	+0.90	±0.03	±5	
		-0.006	-0.037	-0.61			
[da	EB,GL	0.218	0.020	1.53	-0.33	18	Helfenstein et al. (1996)
		+0.024	±0.005	±0.10	±0.01	±2	
		-0.005					
Dactyl	GL	0.211	$\langle 0.020 \rangle$	(1.53)	-0.33	23	Helfenstein et al. (1996)
		+0.028			±0.03	±5	
		-0.010					
Gaspra	EB,GL	0.360	0.060	1.63	-0.18	29	Helfenstein et al. (1996)
		±0.07	±0.01	±0.07	±0.04	±2	

TABLE 4. Hapke parameters of NEOs and other small bodies.

\*Effective value for two-term Henyey-Greenstein phase function.

EB = Earth-based (V filter); GL = Galileo (GRN filter); VK = Viking (clear filter); NEAR = NEAR Shoemaker (0.55 µm); rad = radar observations.

polarization ratio of radar echo power denoted as SC:OC (see Ostro et al., 2002) is diagnostic of surface roughness at scales of the radar wavelength and wave penetration depth. If the SC:OC ratio is very low, the surface should be smooth at scales within an order of magnitude of the radar wavelength (Ostro, 1989). The higher mean ratios depicted in Table 5 show that the surfaces of NEOs are much rougher than those of larger-diameter main-belt asteroids at the scale length of decimeters and meters. Asteroid 433 Eros is at present the only NEO for which we have in situ images of the surface at centimeter to meter scales, and thus Eros provides some perspective on what these surfaces may be like (Veverka et al., 2001). NEOs on average have rougher surfaces than Eros. However, Eros has an SC:OC value (Table 5) that places it intermediate between NEOs and main-belt asteroids. In addition to their higher mean, the SC:OC ratios of individual NEOs show tremendous diversity and span ~1 order of magnitude, from 0.09 [(6178) 1986 DA, 2.3-km,

TABLE 5. Mean radar albedos and circular polarizationratios of NEAs and main-belt asteroids.

Sample	$\langle D \rangle$ km	Radar Albedo	Ν	SC/OC	Ν
433 Eros	13 × 13 × 33	$0.20 \pm 0.01$	1	$0.22 \pm 0.06$	1
NEAs, S-type	$6.3 \pm 2.7$	$0.16 \pm 0.02$	15	$0.31 \pm 0.03$	17
MBAs, S-type	$136.5 \pm 12.2$	$0.15 \pm 0.01$	14	$0.14 \pm 0.02$	10
NEAs, all types	$4.9 \pm 1.8$	$0.18 \pm 0.02$	24	$0.36 \pm 0.04$	36
MBAs, all types	$179.8 \pm 27.3$	$0.15 \pm 0.01$	36	$0.11 \pm 0.01$	22

M-type] to 1.0 (2101 Adonis, 3103 Eger, 1992 QN). Thus among the smallest objects, surfaces range from being highly smooth to incredibly rough. While surface roughness of main-belt asteroids and NEOs are different on average, comparable values of radar albedo (Table 5) imply similar bulk densities and porosities of surface materials.

#### 4. CONCLUSIONS AND FUTURE WORK

Achieving an understanding of the population of NEOs provides insights into a broad range of solar-system processes. Progress has been made in recognizing the processes for delivering material to the vicinity of Earth, where dynamical studies and physical measurements show independent and consistent evidence for the inner asteroid belt as a primary source. While the cometary contribution remains uncertain, great progress has been made toward identifying sources for ordinary-chondrite meteorites among the near-Earth population. Key directions for future research include pinpointing more precisely and quantitatively the sources for NEOs. Work also remains to be done for quantitatively reconciling meteorite-fall statistics with the population of objects that intersects the Earth. All evidence points to asteroidal NEOs being representative of similarly sized objects in the main belt. From an exploration perspective, this correlation presents a convenient opportunity to study the diversity of main-belt compositions (such as through sample-return missions) with the comparative ease and convenience of operating in near-Earth space. For these scientific reasons, and for the pragmatic reasons of hazard and resource assessment, NEOs will remain a continuing focus for solar-system small-body research in the decades ahead.

*Acknowledgments.* R.P.B. acknowledges support for this research from the National Science Foundation, NASA, and The Planetary Society. We thank T. A. Lupishko for help in the original preparation of the data tables.

#### REFERENCES

- Barucci M. A., Cruikshank D. P., Mottola S., and Lazzarin M. (2002) Physical properties of Trojan and Centaur asteroids. In *Asteroids III* (W. F. Bottke Jr. et al., eds.), this volume. Univ. of Arizona, Tucson.
- Benedix G. K., McFadden L. A., and Morrow E. M. (1992) Bias correction factors for near-Earth asteroids. In Asteroids, Comets, Meteors 1991, pp. 65–68. Lunar and Planetary Institute, Houston.
- Binzel R. P. and Xu S. (1993) Chips off of asteroid 4 Vesta: Evidence for the parent body of basaltic achondrite meteorites. *Science*, 260, 186–191.
- Binzel R. P., Xu S., Bus S. J., and Bowell E. (1992) Origins for the near-Earth asteroids. *Science*, 257, 779–782.
- Binzel R. P., Bus S. J., Burbine T. H., and Sunshine J. M. (1996) Spectral properties of near-Earth asteroids: Evidence for sources of ordinary chondrite meteorites. *Science*, 273, 946– 948.
- Binzel R. P., Bus S. J., and Burbine T. H. (1998) Size dependence of asteroid spectral properties: SMASS results for near-Earth and main-belt asteroids (abstract). In *Lunar and Planetary Science XXIX*, Abstract #1222. Lunar and Planetary Institute, Houston (CD-ROM).
- Binzel R. P., Harris A. W., Bus S. J., and Burbine T. H. (2001) Spectral properties of near-Earth objects: Palomar and IRTF results for 48 objects including spacecraft targets (9969) Braille and (10302) 1989 ML. *Icarus*, 151, 139–149.
- Bottke W. F., Nolan M. C., Melosh H. J., Vickery A. M., and Greenberg R. (1996) Origin of the spacewatch small Earthapproaching asteroids. *Icarus*, *122*, 406–427.
- Bottke W. F., Richardson D. C., Michel P., and Love S. G. (1999) 1620 Geographos and 433 Eros: Shaped by planetary tides? *Astron. J.*, *117*, 1921–1928.
- Bottke W. F., Jedicke R., Morbidelli A., Petit J. M., and Gladman B. (2000) Understanding the distribution of near-Earth asteroids. *Science*, 288, 2190–2194.
- Bottke W. F., Morbidelli A., Jedicke R., Petit J. M., Levison H. F., Michel P., and Netcalf T. S. (2002a) Debiased orbital and magnitude distribution of the near-Earth objects. *Icarus*, 156, 399– 433.
- Bottke W. F. Jr., Vokrouhlický D., Rubincam D. P., and Brož M. (2002b) The effect of Yarkovsky thermal forces on the dynamical evolution of asteroids and meteoroids. In *Asteroids III* (W. F. Bottke Jr. et al., eds.), this volume. Univ. of Arizona, Tucson.
- Burbine T. H., McCoy T. J., Meibom A., Gladman B., and Keil K. (2002) Meteoritic parent bodies: Their number and identification. In *Asteroids III* (W. F. Bottke Jr. et al., eds.), this volume. Univ. of Arizona, Tucson.
- Bus S. J. (1999) Compositional structure in the asteroid belt: Re-

sults of a spectroscopic survey. Ph.D. thesis, Massachusetts Institute of Technology, Cambridge. 367 pp.

- Bus S. J. and Binzel R. P. (2002) Phase II of the Small Main-Belt Asteroid Spectroscopic Survey: A feature-based taxonomy. *Icarus*, 158, 146–177.
- Bus S. J., Vilas F., and Barucci M. A. (2002) Visible-wavelength spectroscopy of asteroids. In *Asteroids III* (W. F. Bottke Jr. et al., eds.), this volume. Univ. of Arizona, Tucson.
- Campins H., A'Hearn M. F., and McFadden L. A. (1987) The bare nucleus of comet P/Neujmin 1. Astrophys. J., 316, 847–857.
- Chapman C. R., Binzel R. P., and Harris A. W. (1994) Physical properties of near-Earth asteroids: Implications for the hazard issue. In *Hazards Due to Comets and Asteroids* (T. Gehrels, ed.), pp. 537–549. Univ. of Arizona, Tucson.
- Cheng A. F. (2002) Near Earth Asteroid Rendezvous: Mission summary. In Asteroids III (W. F. Bottke Jr. et al., eds.), this volume. Univ. of Arizona, Tucson.
- Clark B. E., Thomas P. C., Veverka J., Helfenstein P., Robinson M. S., and Murchie S. L. (2000) NEAR lightcurves of asteroid 433 Eros. *Icarus*, 145, 641–644.
- Clark B. E., Hapke B., Pieters C., and Britt D. (2002) Asteroid space weathering and regolith evolution. In *Asteroids III* (W. F. Bottke Jr. et al., eds.), this volume. Univ. of Arizona, Tucson.
- Cochran A. L. and Barker E. S. (1984) Minor planet 1983 TB: A dead comet? *Icarus*, *59*, 296–300.
- Cruikshank D. P., Tholen D. J., Hartmann W. K., Bell J. F., and Brown R. H. (1991) Three basaltic Earth-approaching asteroids and the source of the basaltic meteorites. *Icarus*, 89, 1–13.
- Davis D. R., Durda D. D., Marzari F., Campo Bagatin A., and Gil-Hutton R. (2002) Collisional evolution of small-body populations. In *Asteroids III* (W. F. Bottke Jr. et al., eds.), this volume. Univ. of Arizona, Tucson.
- Dollfus A., Wolff M., Geake J. E., Dougherty L. M., and Lupishko D. F. (1989) Photopolarimetry of asteroids. In *Asteroids II* (R. P. Binzel et al., eds.), pp. 594–616. Univ. of Arizona, Tucson.
- Durda D. D. and Stern S. A. (2000) Collision rates in the presentday Kuiper belt and centaur regions: Applications to surface activation and modification on comets, Kuiper belt objects, Centaurs, and Pluto-Charon. *Icarus*, 145, 220–229.
- Erikson A., Mottola S., Lagerros J. S. V., Lindgren M., Piironen J., Oja T., Hahn G., Lagerkvist C.-I., Harris A. W., Nathues A., and Neukum G. (2000) The near-Earth objects follow-up program. *Icarus*, 147, 487–497.
- Fernandez Y. R., McFadden L. A., Lisse C. M., Helin E. F., and Chamberlin A. B. (1997) Analysis of POSS images of cometasteroid transition object 107P/1949 W1 (Wilson-Harrington). *Icarus*, 128, 114–126.
- Fox K., Williams I. P., and Hunt J. (1985) The past and future of 1983 TB and its relationship to the Geminid meteor stream. In *Dynamics of Comets: Their Origin and Evolution* (A. Carusi and G. B. Valsecchi, eds.), pp. 143–148. IAU Colloq. No. 83, Reidel, Dordrecht.
- Fowler J. W. and Chillemi J. R. (1992) IRAS asteroid data processing. In *The IRAS Minor Planet Survey* (E. F. Tedesco et al., eds.), pp. 17–43. Phillips Laboratory, Hanscom Air Force Base, Massachusetts.
- Gaffey M. J. (1976) Spectral reflectance characteristics of the meteorite classes. J. Geophys. Res., 81, 905–920.
- Gaffey M. J., Reed K. L., and Kelley M. S. (1992) Relationship of E-type Apollo asteroid 3103 (1982 BB) to the enstatite achondrite meteorites and the Hungaria asteroids. *Icarus*, 100, 95– 109.

Gaffey M. J., Bell J. F., Brown R. H., Burbine T. H., Piatek J. L., Reed K. L., and Chaky D. A. (1993) Mineralogical variations within the S-type asteroid class. *Icarus*, 106, 573–602.

Gaffey M. J., Cloutis E. A., Kelley M. S., and Reed K. L. (2002) Mineralogy of asteroids. In *Asteroids III* (W. F. Bottke Jr. et al., eds.), this volume. Univ. of Arizona, Tucson.

Gradie J. C. and Tedesco E. F. (1982) Compositional structure of the asteroid belt. *Science*, *216*, 1405–1407.

Gradie J. C., Chapman C. R., and Tedesco E. F. (1989) Distribution of taxonomic classes and the compositional structure of the asteroid belt. In *Asteroids II* (R. P. Binzel et al., eds.), pp. 316– 335. Univ. of Arizona, Tucson.

Hammergren M. (1998) The composition of near-Earth objects. Ph.D. Thesis, University of Washington. 110 pp.

Harris A. W. and Lagerros J. S. V. (2002) Asteroids in the thermal infrared. In *Asteroids III* (W. F. Bottke Jr. et al., eds.), this volume. Univ. of Arizona, Tucson.

Hartmann W. K. and Tholen D. J. (1990) Comet nuclei and Trojan asteroids: A new link and possible mechanism for comet splitting. *Icarus*, 86, 448–454.

Helfenstein P. and Veverka J. (1989) Physical characterization of asteroid surfaces from photometric analysis. In *Asteroids II* (R. P. Binzel et al., eds.), pp. 557–593. Univ. of Arizona, Tucson.

Helfenstein P., Veverka J., Thomas P. C., Simonelli D. P., Klaasen K., Johnson T. V. Fanale F., Granahan J., McEwen A. S., Belton M., and Chapman C. (1996) Galileo photometry of asteroid 243 Ida. *Icarus*, 120, 48–65.

Hicks M., Fink U., and Grundy W. (1998) The unusual spectra of 15 near-Earth asteroids and extinct comet candidates. *Icarus*, *133*, 69–78.

Hicks M., Buratti B. J., Newburn R. L., and Rabinowitz D. L. (2000) Physical observations of 1996 PW and 1997 SE5: Extinct comets or D-type asteroids? *Icarus*, 143, 354–359.

Hudson R. S. and Ostro S. J. (1998) Photometric properties of asteroid 4179 Toutatis from lightcurves and a radar-derived physical model. *Icarus*, 135, 451–457.

Hudson R. S. and Ostro S. J. (1999) Physical model of asteroid 1620 Geographos from radar and optical data. *Icarus*, *140*, 369–378.

Hudson R. S., Ostro S. J., and Harris A. W. (1997) Constraints on spin state and Hapke parameters of asteroid 4769 Castalia using lightcurves and radar-derived shape model. *Icarus*, 130, 165–176.

Hudson R. S. and 27 colleagues (2000) Radar observations and physical model of asteroid 6489 Golevka. *Icarus*, 148, 37–51.

Huebner W. F., Cellino A., Cheng A. F., and Greenberg M. (2001) NEOs: Physical properties. In *International Seminar on Planetary Emergencies XXV Session* (R. Ragaini, ed.), pp. 309–340. World Scientific, Singapore.

Jewitt D. C. and Meech K. J. (1985) Rotation of the nucleus of P/Arend-Rigaux. *Icarus*, 64, 329–335.

Johnson T. V. and Fanale F. P. (1973) Optical properties of carbonaceous chondrites and their relationship to asteroids. J. Geophys. Res., 78, 8507–8518.

Kerridge J. F. and Matthews M. L., eds. (1988) *Meteorites and the Early Solar System*. Univ. of Arizona, Tucson. 1269 pp.

Lee P. (1996) Dust levitation on asteroids. *Icarus*, *124*, 181–194.

Lewis J. S. and Hutson M. L. (1993) Asteroidal resource opportunities suggested by meteoric data. In *Resources of Near-Earth Space* (J. S. Lewis et al., eds.), pp. 523–542. Univ. of Arizona, Tucson.

Lipschutz M. E., Gaffey M. J., and Pellas P. (1989) Meteoritic

parent bodies: Nature, number, size, and relation to presentday asteroids. In *Asteroids II* (R. P. Binzel et al., eds.), pp. 740– 777. Univ. of Arizona, Tucson.

- Luu J. X. (1994) Comets disguised as asteroids. *Publ. Astron. Soc. Pacific, 106,* 425–435.
- Luu J. X. and Jewitt D. C. (1989) On the relative number of C types and S types among near-Earth asteroids. *Astron. J.*, 98, 1905–1911.
- Luu J. X. and Jewitt D. C. (1992) High resolution surface brightness profiles of near-Earth asteroids. *Icarus*, 97, 276–287.

Lupishko D. F. and Di Martino M. (1998) Physical properties of near-Earth asteroids. *Planet. Space Sci.*, 46, 47–74.

Marsden B. G. and Williams G. V. (1999) *Catalogue of Cometary Orbits*, 13th edition. IAU Central Bureau for Astronomical Telegrams and Minor Planet Center. 127 pp.

McCoy T. J., Burbine T. H., McFadden L. A., Starr R. D., Gaffey M. J., Nittler L. R., Evans L. G., Izenberg N., Lucey P., Trombka J. I., Bell J. F. III, Clark B. E., Clark P. E., Squyres S. W., Chapman C. R., Boynton W. V. and Veverka J. (2001) The composition of 433 Eros: A mineralogical-chemical synthesis. *Meteoritics & Planet. Sci.*, *36*, 1661–1672.

McFadden L. A., Gaffey M. J., and McCord T. B. (1984) Mineralogical-petrological characterization of near-Earth asteroids. *Icarus*, 59, 25–40.

McFadden L. A., Gaffey M. J., and McCord T. B. (1985) Near-Earth asteroids: Possible sources from reflectance spectroscopy. *Science*, 229, 160–163.

McFadden L. A., Tholen D. J., and Veeder G. J. (1989) Physical properties of Aten, Apollo and Amor asteroids. In *Asteroids II* (R. P. Binzel et al., eds.), pp. 442–467. Univ. of Arizona, Tucson.

McFadden L. A., Cochran A. L., Barker E. S., Cruikshank D. P., and Hartmann W. K. (1993) The enigmatic object 2201 Oljato: Is it an asteroid or an evolved comet? *J. Geophys. Res.*, 98, 3031–3041.

Merline W. J., Close L. M., Dumas C., Shelton J. C., Menard J., Chapman C. R., and Slater D. C. (2000) Discovery of companions to asteroids 762 Pulcova and 90 Antiope by direct imaging. *Bull. Am. Astron. Soc.*, 32, 1017.

Merline W. J., Weidenschilling S. J., Durda D. D., Margot J. L., Pravec P., and Storrs A. D. (2002) Asteroids *do* have satellites. In *Asteroids III* (W. F. Bottke Jr. et al., eds.), this volume. Univ. of Arizona, Tucson.

Michel P., Farinella P., and Froeschlé Ch. (1998) Dynamics of Eros. *Astron. J.*, *116*, 2023–2031.

Michel P., Zappalà V., Cellino A., and Tanga P. (2000) Estimated abundances of Atens and asteroids on orbits between Earth and Sun. *Icarus, 143,* 421–424.

Migliorini F., Morbidelli A., Zappalà V., Gladman B. J., Bailey M. E., and Cellino A. (1997) Vesta fragments from  $v_6$  and 3:1 resonances: Implications for V-type near-Earth asteroids and howardite, eucrite and diogenite meteorites. *Meteoritics & Planet. Sci.*, 32, 903–916.

Migliorini F., Michel P., Morbidelli A., Nesvorný D., and Zappalà V. (1998) Origin of multikilometer Earth- and Mars-crossing asteroids: A quantitative simulation. *Science*, 281, 2022–2024.

Milani A., Carpino M., Hahn G., and Nobili A. (1989) Dynamics of planet crossing asteroids: Classes of orbital behavior. Project Spaceguard. *Icarus*, 78, 212–269.

Morbidelli A. and Nesvorný D. (1999) Numerous weak resonances drive asteroids toward terrestrial planets orbits. *Icarus*, 139, 295–308.

Morbidelli A., Bottke W. F. Jr., Froeschlé Ch., and Michel P.

(2002) Origin and evolution of near-Earth objects. In *Asteroids III* (W. F. Bottke Jr. et al., eds.), this volume. Univ. of Arizona, Tucson.

- Morrison D., Harris A. W., Sommer G., Chapman C. R., and Carusi A. (2002) Dealing with the impact hazard. In *Asteroids III* (W. F. Bottke Jr. et al., eds.), this volume. Univ. of Arizona, Tucson.
- Mottola S. and 28 colleagues (1997) Physical model of near-Earth asteroid 6489 Golevka (1991 JX) from optical and infrared observations. *Astron. J.*, *114*, 1234–1245.
- Muinonen K., Piironen J., Shkuratov Yu. G., Ovcharenko A., and Clark B. E. (2002) Asteroid photometric and polarimetric phase effects. In *Asteroids III* (W. F. Bottke Jr. et al., eds.), this volume. Univ. of Arizona, Tucson.
- Nelson R. M., Rayman M. D., Varghese P., and Lehman D. H. (2001) The Deep Space One encounter with the comet Borrelly. *Bull Am. Astron. Soc.*, 33, 1087.
- Oberst J., Mottola S., Di Martino M., Hicks M., Buratti B., Soderblom L., and Thomas N. (2001) A model for rotation and shape of asteroid 9969 Braille from ground-based observations and images obtained during the Deep Space 1 (DS1) flyby. *Icarus*, *153*, 16–23.
- Ostro S. J. (1989) Radar observations of asteroids. In *Asteroids II* (R. P. Binzel et al., eds.), pp. 192–212. Univ. of Arizona, Tucson.
- Ostro S. J., Campbell D. B., Chandler J. F., Hine A. A., Hudson R. S., Rosema K. D., and Shapiro I. I. (1991) Asteroid 1986 DA: Radar evidence for a metallic composition. *Science*, *252*, 1399–1404.
- Ostro S. J. and 19 colleagues (1999) Radar and optical observations of asteroid 1998 KY26. *Science*, 285, 557–559.
- Ostro S. J., Hudson R. S., Benner L. A. M., Giorgini J. D., Magri C., Margot J.-L., and Nolan M. C. (2002) Asteroid radar astronomy. In *Asteroids III* (W. F. Bottke Jr. et al., eds.), this volume. Univ. of Arizona, Tucson.
- Paolicchi P., Burns J. A., and Weidenschilling S. J. (2002) Side effects of collisions: Spin rate changes, tumbling rotation states, and binary asteroids. In *Asteroids III* (W. F. Bottke Jr. et al., eds.), this volume. Univ. of Arizona, Tucson.
- Perozzi E., Rossi A., and Valsecchi G. B. (2001) Basic targeting for rendezvous and flyby missions to the near-Earth asteroids. *Planet. Space Sci.*, 49, 3–22.
- Pieters C. A., Taylor L. A., Noble S. K., Keller L. P., Hapke B., Morris R. V., Allen C. C., McKay D. S., and Wentworth S. (2000) Space weathering on airless bodies: Resolving a mystery with lunar samples. *Meteoritics & Planet. Sci.*, 35, 1101– 1107.
- Pravec P. and Harris A. W. (2000) Fast and slow rotation of asteroids. *Icarus*, 148, 12–20.
- Pravec P., Hergenrother C., Whiteley R. J., Šarounová L., Kušnirák P., and Wolf M. (2000a) Fast rotating asteroids 1999 TY<sub>2</sub>, 1999 SF<sub>10</sub>, and 1998 WB<sub>2</sub>. *Icarus*, 147, 477–486.
- Pravec P., Šarounová L., Rabinowitz D. L., Hicks M. D., Wolf M., Krugly Y. N., Velichko F. P., Shevchenko V. G., Chiorny V. G., Gaftonyuk N. M., and Genevier G. (2000b) Two-period lightcurves of 1996 FG3, 1998 PG, and (5407) 1992 AX: One probable and two possible binary asteroids. *Icarus*, 146, 190– 203.
- Pravec P., Harris A. W., and Michałowski T. (2002) Asteroid rotations. In *Asteroids III* (W. F. Bottke Jr. et al., eds.), this volume. Univ. of Arizona, Tucson.
- Rabinowitz D. L. (1997a) Are main-belt asteroids a sufficient source for the Earth-approaching asteroids? I. Predicted vs observed orbital distributions. *Icarus, 127*, 33–54.

- Rabinowitz D. L. (1997b) Are main-belt asteroids a sufficient source for the Earth-approaching asteroids? I. Predicted vs observed size distributions. *Icarus*, 130, 287–295.
- Rabinowitz D. L. (1998) Size and orbit dependent trends in the reflectance colors of Earth-approaching asteroids. *Icarus*, 134, 342–346.
- Richardson D. C., Bottke W. F. Jr., and Love S. G. (1998) Tidal distortion and disruption of Earth-crossing asteroids. *Icarus*, 134, 47–76.
- Rubincam D. P. (2000) Radiative spin-up and spin-down of small asteroids. *Icarus, 148, 2–*11.
- Shoemaker E. M., Williams J. G., Helin E. F., and Wolf R. F. (1979) Earth-crossing asteroids: Orbital classes, collision rates with Earth, and origin. In *Asteroids* (T. Gehrels, ed.), pp. 253– 282. Univ. of Arizona, Tucson.
- Simonelli D. P., Wisz M., Switala A., Adinolfi D., Veverka J., Thomas P. C., and Helfenstein P. (1998) Photometric properties of Phobos surface materials from Viking images. *Icarus*, 131, 52–77.
- Steel D. I., McNaught R. H., Garradd G. J., Asher D. J., and Taylor A. D. (1997) Near-Earth asteroid 1995 HM: A highly-elongated monolith rotating under tension? *Planet. Space Sci.*, 45, 1091–1098.
- Stokes G. H., Evans J. B., and Larson S. M. (2002) Near-Earth asteroid search programs. In *Asteroids III* (W. F. Bottke Jr. et al., eds.), this volume. Univ. of Arizona, Tucson.
- Tedesco E. F. and Gradie J. (1987) Discovery of M class objects among the near-Earth asteroid population. *Astron. J.*, *93*, 738– 746.
- Tholen D. J. (1984) Asteroid taxonomy from cluster analysis of photometry. Ph.D. thesis, University of Arizona, Tucson.
- Tholen D. J. and Whiteley R. J. (1998) Results from NEO searches at small solar elongations. *Bull. Am. Astron. Soc.*, 30, 1041.
- Thomas P. C., Adinolfi D., Helfenstein P., Simonelli D., and Veverka J. (1996) The surface of Deimos: Contribution of materials and processes to its unique appearance. *Icarus*, *123*, 536–556.
- Thomas P. C., Binzel R. P., Gaffey M. J., Storrs A. D., Wells E. N., and Zellner B. H. (1997) Impact excavation on asteroid 4 Vesta: Hubble Space Telescope results. *Science*, 277, 1492–1495.
- Trombka J., Squyres S., Bruckner J., Boynton W., Reedy R., McCoy T., Gorenstein P., Evans L., Arnold J., Starr R., Nittler L., Murphy M., Mikheeva I., McNutt R., McClanahan T., McCartney E., Goldsten J., Gold R., Floyd S., Clark P., Burbine T., Bhangoo J., Bailey S., and Pataev M. (2000) The elemental composition of asteroid 433 Eros: Results of the NEAR Shoemaker X-ray spectrometer. *Science*, 289, 2101–2105.
- Veverka J. and 30 colleagues (2000) NEAR at Eros: Imaging and spectral results. *Science*, 289, 2088–2097.
- Veverka J. and 40 colleagues (2001) The landing of the NEAR-Shoemaker spacecraft on asteroid 433 Eros. *Nature, 413,* 390– 393.
- Vokrouhlický D., Milani A., and Chesley S. R. (2000). Yarkovsky effect on small near-Earth asteroids: Mathematical formulation and examples. *Icarus*, *148*, 118–138.
- Weissman P. R., Bottke W. F. Jr., and Levison H. F. (2002) Evolution of comets into asteroids. In *Asteroids III* (W. F. Bottke Jr. et al., eds.), this volume. Univ. of Arizona, Tucson.
- Wetherill G. W. (1985) Asteroidal sources of ordinary chondrites. *Meteoritics*, 20, 1–22.
- Wetherill G. W. (1988) Where do Apollo objects come from? *Icarus*, *76*, 1–18.
- Wetherill G. W. and Chapman C. R. (1988) Asteroids and meteor-

ites. In *Meteorites and the Early Solar System* (J. F. Kerridge and M. S. Matthews, eds.), pp. 35–67. Univ. of Arizona, Tucson.

- Whipple F. L. (1983) *1983 TB and the Geminid Meteors*. IAU Circular No. 3881.
- Whiteley R. J. (2001) A compositional and dynamical survey of the near-Earth asteroids. PhD. thesis, University of Hawai'i. 202 pp.
- Whiteley R. J. and Tholen D. J. (1999) The UH near-Earth asteroid composition survey: An update. Bull Am. Astron. Soc., 31, 945.
- Whiteley R. J., Tholen D. J., and Hergenrother C. W. (2002) Lightcurve analysis of four new monolithic fast-rotating asteroids. *Icarus*, in press.
- Wisniewski W. Z., Michałowski T. M., Harris A. W., and Mc-Millan R. S. (1997) Photometric observations of 125 asteroids. *Icarus*, 126, 395–449.
- Williams I. P. and Wu Z. (1983) The Geminid meteor stream and asteroid 3200 Phaethon. *Mon. Not. R. Astron. Soc.*, 262, 231– 248.
- Zappalà V, Cellino A., Barucci A. M., Fulchignoni M., and Lupishko D. F. (1990) An analysis of the amplitude-phase relationship among asteroids. *Astron. Astrophys.*, 231, 548–560.
- Zellner B. (1979) Asteroid taxonomy and the distribution of the compositional types. In *Asteroids* (T. Gehrels, ed.), pp. 783– 806. Univ. of Arizona, Tucson.