WAKE FOREST FOOTBALL

SEPT. 9, 2017 | 1:00 P.M. | ALUMNI STADIUM | CHESTNUT HILL, MASS. | #GODEACS

Head Coach: Dave Clawson

Alma Mater: Williams, '89

Head Coaching Record:

18th Season - 104-104 (.500)

Head Coach: Steve Addazio

Record at Wake Forest: 14-24 (.389)

Alma Mater: Central Conn. State, '81

Record at Boston College: 25-27 (.481)

Season: 4th

Season: 5th

GAME DETAILS





		Ji u.	'	01	/ 100		
C	n	CT		l I	COL	П	C
					וטי	- 6-	
E	EA	GL	E	5			
F		ord.	1_		ΔΓΓ	· ∩.	_(

Record: 1-0 | ACC: 0-0

THE NUMBERS

Wake Forest **Boston College** Record 1-0 Record 1-0 ACC 0-0 ACC 0-0 Nonconference 1-0 Nonconference 1-0 Home 1-0 Home 0-0 Awav 0-0 Away 1-0 Neutral 0-0 Neutral 0-0 National Rank NR National Rank NR 51.0 Points Scored 23.0 Points Scored Points Allowed 20.0 Points Allowed 7.0 Rushing Yards 248.0 Rushing Yards 207.9 Passing Yards 239.0 Passing Yards 191.0 TDs Rush/Pass 5/2TDs Rush/Pass 0/2Total Offense 487.0 Total Offense 339.0 Total Defense 248.0 Total Defense 367.0

SERIES HISTORY

Overall: Boston College leads, 13-9-2
All Games at Boston College: 6-9-1
Games at Alumni Stadium: 3-5
Dave Clawson vs. BC: 1-2
Steve Addazio vs. WF: 3-1
Last WF Win: 3-0 (10/10/15) at BC
Last BC Win: 17-14 (11/26/16) at WF
Last WF win at BC: 3-0 (10/10/15)
Last BC win at WF: 17-14 (11/26/16)
Current Streak: Boston College, 1
Longest WF Streak: 2 (Three occasions)
Longest BC Streak: 4 (2007-2010)
Largest WF win: 14 in 1951; 2012
Largest BC win: 27 in 1942

PREVIOUS MEETINGS

<u>Year</u>	W/L	Site	Score
2016	L	Н	14-17
2015	W	А	3-0
2014	L	Н	17-23
2013	L	А	10-24
2012	W	Н	28-14
2011	W	А	27-19
2010	L	Н	13-23
2009	L	А	24-27 (ot)
2008	L	Н	21-24
2007	L	А	28-38

Head Coaching Record: 7th Season - 38-38 (.500) **BOSTON COLLEGE vs WAKE FOREST** GLANCE AT Α

THE MATCH UP

GE

 Wake Forest will hit the road for the first time in 2017 and open ACC play on Saturday, September 9 against Boston College in Chestnut Hill, Massachusetts.

- Kickoff is set for 1:00 p.m. at Alumni Stadium and will be broadcast on ACC Network Extra. Robert Lee and Matt Chatham will have the call of Saturday's game.
- Saturday's game can also be heard on the Wake Forest Sports Network. Stan Cotten and Lary Sorensen have the call with Dave Goren reporting from the sidelines.

WAKE FOREST STORYLINES

- Wake Forest opened the 2017 campaign on the right foot, rolling past Presbyterian, 51-7, on Thursday, August 31.
- Senior Cam Serigne and redshirt freshman Greg Dortch each caught a pair of touchdown passes. John Wolford accounted for four touchdowns (three passing, one rushing) while Kendall Hinton added three more (two passing, one rushing).
- · Wake Forest's 51 points scored are the most under head coach Dave Clawson and the program's most since scoring 54 against Duke in 2010.
- The Deacs were picked to finish fifth in the ACC Atlantic Division.

THE OPPOSITION & SERIES HISTORY

• Boston College opened the 2017 season on the road, topping Northern Illinois, 23-20 on Friday, September 1. Colton Lichtenberg hit a go-ahead 37-yard field goal with 2:13 to play before the Huskies missed a potential game-tying 39-yard field goal in the closing seconds of the game.

• The Eagles are led by fifth-year head coach Steve Addazio, who has led the team to a 25-27 record during his time at the helm of the program.

 Saturday will be the 25th meeting between the two programs, with Boston College holding a 13-9-2 advantage.

LOOKING AHEAD

• The Deacs return home to face Utah State in nonconference action on Saturday, Sept. 16. Kickoff is set for 3 p.m. on ACC Network Extra.

The game will highlight a week of activities as Wake Forest celebrates Homecoming.

GAMENAY COVERAGE

UAMEBAI	
Television	Live
ACC Network Extra	
Play-by-Play: Robert Lee	Twi
Color: Matt Chatham	Live
Radio	
Wake Forest Sports Network	Fac
Play-by-Play: Stan Cotten	Pho
Color: Lary Sorensen	
Sideline: Dave Goren	Inst
Studio Host: James Travis	Pho
WakeForestSports.com	You
Live audio stream of broadcast	Pos

UVERAUE			
Live Stats			
WakeForestSports.com			
Twitter			
Live updates, stats and more			
@WakeFB			
Facebook			
Photos and news			
Wake Forest Football			
Instagram			
Photos and videos			
@WakeFootball			
YouTube			
Postgame highlights and interviews			

WAKE FOREST SCHEDIII E & DESULTS

AU 31

SE

9

16

23

30

OC

7

21

28

NO

11

18

25

Hor

All ti

Event Info

LocationChestnut Hill, Mass.

T NETWOR

Venue.

Capacity...

Surface...

TV

Alumni Stadium

. ACC Network Extra

.44.500

AstroTurf

GUST PRESBYTERIAN (ACCN Extra) W	, 51-7
PTEMBER at Boston College* (ACCN Extra) UTAH STATE (ACCN Extra) at Appalachian State FLORIDA STATE*	1:00 3:00 TBA TBA
TOBER at Clemson* at Georgia Tech* Louisville*	TBA TBA TBA
VEMBER at Notre Dame ^(NBC) at Syracuse* NC STATE* DUKE*	3:30 TBA TBA TBA
ne games in BOLD CAPS ACC game <i>imes listed are ET</i>	
DOCTON COLLEGE	

SCHEDULE & RESULTS

SEPTEMBER

ULI		
1	at Northern Illinois	W, 23-20
9	WAKE FOREST*	1:00
16	NOTRE DAME	12:00
23	at Clemson*	TBD
30	CENTRAL MICHIGAN	TBD
0C1	OBER	
7	VIRGINIA TECH*	TBD
14	at Louisville*	TBD
21	at Virginia*	TBD
27	FLORIDA STATE*	8:00
NO	/EMBER	
11	NC STATE*	TBD
18	UCONN	7:00
25	at Syracuse*	TBD

Home games in BOLD CAPS * - ACC game All times listed are ET

WHAT'S INSIDE

Media Policies & Game Week Info.	2
Deacon Notes	3-5
Quick Facts & Radio Info	3
Pronunciation Guide	4
Wake's Record When	5
Series History	6
ACC Statistics	7
Head Coach Dave Clawson	8
Depth Chart	9
Numerical Roster	10-11
Season Stats	12-16
Individual Player Pages	17-25
The Last Time	
Opponent Schedules	

INTERVIEWS & POLICIES

Weekly Press Conference

Wake Forest's weekly press conference begins each Tuesday at 11 a.m. in the Rovere Room in the Miller Center on campus, begining with selected players. Lunch will then be served and Dave Clawson will meet with the media at 12:00 p.m. in the Rovere Room followed by lunch with the print media in the Rovere Room. Any specific player requests must be made before noon on Monday. Quotes and video of the press conference will be posted on WakeForestSports.com.

ACC Weekly Teleconference

Dave Clawson participates in the ACC's weekly teleconference every Wednesday at 12:00 p.m. For the media access number, contact the ACC Media Relations Office or the Wake Forest Athletic Communications Office. The teleconference is archived online at theACC.com.

Covering Practice

Wake Forest typically conducts its practices on campus at the Doc Martin Practice Complex adjacent to the Pruitt Football Center. Please contact the Athletic Communications Office if you'd like to interview a coach or player at the conclusion of practice. Coach Clawson is available in person most days of the week and players are available Tuesday and Wednesday after practice.

The Dave Clawson Show

Coach Clawson's weekly radio show with the Voice of the Deacons, Stan Cotten, airs on the Wake Forest IMG Sports Network and online at WakeForestSports. com. The show will be held live on location at Bib's Downtown through Oct. 10 and then held at the IMG College studios in downtown Winston-Salem.

Coach Clawson Interviews

Aside from the previously mentioned Tuesday press conference, Wednesday teleconference and radio show, Dave Clawson is available for phone interviews on Wednesday afternoons between 12:30-1 p.m. and by appointment only. Please schedule those with the Athletic Communications Office.

Player Interviews

Players are available at Tuesday's weekly press conference and after practice Tuesday and Wednesday. Phone interviews will be scheduled on an individual basis, contingent on class schedules. Please schedule those with the Athletic Communications Office.

WOLFORD EARNS STARTING NOD

• Senior quarterback John Wolford was named as the starter for Wake Forest's season-opener against Presbyterian.

• Wolford became the first quarterback in school history to start four season-openers. He started at Louisiana-Monroe in 2014 in his first collegiate game, at home against Elon in 2015 and at home vs. Tulane in 2016.

• Only seven Demon Deacon QBs have started three season openers: Norm Snead (1958-60), Larry Russell (1969-71), Mike Elkins (1986-88), Rusty LaRue (1993-95), Brian Kuklick (1996-98), Riley Skinner (2007-09) and Tanner Price (2011-13).

• In three preseason intrasquad scrimmages prior to the 2017 season, Wolford completed 38 of 50 passes for 471 yards and five touchdowns with no interceptions and a passing efficiency of 188.13.

DORTCH'S DEACON DEBUT

• Redshirt freshman Greg Dortch made quite the impression in his first college game against Presbyterian on Aug. 31.

• Dortch caught two touchdown passes among his four receptions for 55 yards. His touchdowns came on receptions of 7 and 42 yards, both in the second quarter.

• Dortch impressed on his four punt returns, gaining 76 yards including a long return of 29 yards. The 76 yards in punt returns were the most ever by a Deacon freshman. His 29-yard return tied the longest by a Deacon in 2016. Jessie Bates III had a 29-yard return vs. Louisville.

• His two touchdown receptions marked the first time a freshman caught two TD passes in a game since Chris Givens had a pair in 2009 against Maryland.

• Dortch also became the first freshman in school history with multiple TD catches in the first game of a career.

• During the game, color commentator, and former Wake Forest head coach Al Groh noted on Dortch, "He's like a knuckleball thrown at fastball speed."

STADIUM RECORDS FALL

• Among the BB&T Field records set during Wake Forest's season-opening 51-7 win over Presbyterian:

• The Deacons threw five touchdown passes to surpass the previous mark of four set against Tulsa in 1989 and tied against Duke and Florida State in 2011.

• Wake Forest tied the stadium record with a 44-point margin of victory. The Deacons beat UAB 47-3 in 1999.

FIRST TIME ACTION

Wake Forest played true freshmen DB Coby Davis, CB Ja'Sir Taylor, LB Jake Simpson, OL Sean Maginn, and LB D.J. Taylor.
Malik Grate made his debut as a cornerback after redshirting

ATHLETIC COMMUNICATIONS

Mailing/Shipping Address519 Deacon Blvd
Winston-Salem, NC 27105
Phone
Fax
Website
Associate AD/Ath. Comm. (FB Contact)Steve Shutt
Emailshuttsj@wfu.edu
Office
Cell
Assistant Director (Secondary FB Contact)
Emailwallacdj@wfu.edu
Office
Cell
Administrative Coordinator (Credentials)Linda Rieck
Emailriecklc@wfu.edu
DirectorSteve Kirkland
Associate DirectorJay Garneau
Assistant Director
Ath. Comm AsstJoseph Garwood
Pressbox Phone

in 2016 as a wide receiver.

• Grad transfer DT Deon Young saw his first action after coming in from Northern Arizona University.

• Other redshirt freshmen to see their first on-field action were DE Carlos Basham, Jr., PK Ben Brown, RB Arkeem Byrd, TE Thomas Cole, WR Greg Dortch, WR Davis Johnson, DT Sulaiman Kamara, TE LaRonde' Liverpool, S Luke Masterson, OL Je'Vionte' Nash, OB Jamie Newman, WR James Sriraman, OL Taleni Suhren, OL Tyler Watson, and ROV Ja'Cquez Williams.

WELCOME BACK

• Wake Forest had a pair of veterans return to the field after a year of inaction.

• Junior RB Isaiah Robinson missed all of 2016 with an injury.

• Robinson carried the ball for the first time since Nov. 21, 2015. Robinson had a team-high 12 carries for 49 yards against Presbyterian.

• DT Zeek Rodney came back from a year out of school to record an 11-yard sack and 4-yard tackle for loss.

SPECIAL TEAMS NOTES

• Wake Forest's 76 yards in punt returns were the most by the Deacons since collecting 85 yards at Northern Illinois in 2002.

• Greg Dortch's 76 yards in punt returns were the most since Fabian Davis had 85 yards at Northern Illinois in 2002.

• Mike Weaver had his streak of 31 consecutive PATs snapped when he missed his first attempt of the game. Weaver converted his next six attempts.

BOSTON COLLEGE GAME WEEK SCHEDULE					
5 Tuesday	6 Wednesday	7 Thursday	8 Friday	9 Saturday	
Practice - 8:20-10:15 a.m. Press Luncheon • 11:00 a.m. • Miller Center • Clawson & select players	Practice - 8:15-10:15 a.m.	Practice - 8:20-9:50 a.m.	Travel to Boston College	Game vs. Boston College • 1:00 p.m. • Alumni Stadium • ACC Network Extra	

QUARTERBACKS SHINE IN OPENER

• Quarterbacks John Wolford and Kendall Hinton excelled in the season opener against Presbyterian. Wolford started and played a quarter and a half before yeilding to Hinton.

• Wolford's 199.25 QB efficiency rating was the secondhighest of his career behind a 211.23 rating in the 2015 season-opener against Elon.

• Wolford's highest QB efficiency rating vs. a Power 5 opponent came in 2016 when he posted a 192.72 rating vs. Virginia. Against the Cavaliers, Wolford completed 9-of-10 for 83 yards and a touchdown.

• It was Wolford's third 3-touchdown passing game and his second 4-total touchdown game (Elon 2015).

• Thursday marked the first time in school history two quarterbacks each threw multiple touchdowns.

• Hinton ended Thursday's game with a passer rating of 300.20.

SERIGNE AMONG NATION'S TOP TIGHT ENDS

• Senior tight end Cam Serigne now has 14 career touchdowns, extending his own career record for TD receptions by a tight end.

• Over the past three seasons, Serigne has caught 130 passes (54 in '14, 46 in '15, 30 in '16).

• Heading into the 2017 season, Serigne has caught a pass in 37 consecutive games, tied with Christian Kirk of Texas A&M for the national lead. Allen Lazard of Iowa State is third with a catch in 36 consecutive games while James Washington (Oklahoma State, 33), Calvin Ridley (Alabama, 31) and Ryan Yurachek (Marshall, 30) all have a streak of 30 or more games.

SCHEDULE BREAKDOWN

• Wake Forest's 2017 schedule can be broken down into three

HEAD-TO-HEAD COMPARISON

Wake	Forest	B	oston Co	ollege
Stat	NCAA	Category	NCAA	Stat
51.0	23rd	Scoring Offense	97th	23.0
248.0	95th	Rushing Offense	72nd	148.9
239.0	57th	Passing Offense	86th	191.0
487.0	43rd	Total Offense	97th	339.0
7.0	15th	Scoring Defense	56th	20.0
207.0	95th	Rushing Defense	85th	164.0
41.0	6th	Pass Defense	59th	203.0
248.0	30th	Total Defense	64th	367.0
0.0	55th	Turnover Margin	55th	0.0
28	22nd	First Downs	71st	21
12	21st	Opp. First Downs	49th	18
55.6	23rd	3rd Down Conversions	73rd	37.5
28.6	44th	Opp. 3rd Down Coversions	10th	13.3
3.0	24th	Sacks By	127th	0.0
1.0	29th	Sacks Against	68th	2.0
25.0	16th	Penalty Yards	102nd	79.0
35.0	98th	Net Punting	88th	36.78
19.0	12th	Punt Return Avg.	27th	11.0
19.5	66th	Kickoff Returns	64th	20.25
16.5	38th	Kickoff Coverage Net	32nd	16.0
27:39	82nd	Time of Possession	29th	33:39
1.00	1st	Red Zone Offense	1st	1.00
50.0	26th	Red Zone Defense	76th	1.00

distinct segments.

• The Deacons' first three games against Presbyterian, Boston College and Utah State will be played against teams that combined to go 12-24 last year. Boston College was the only team to go to a bowl in 2016.

• The final four games, vs. Notre Dame, Syracuse, NC State and Duke, will be against teams that combined to go 19-30 last season with NC State the only team from the group to go to a bowl game.

• The middle five-game portion of the schedule is akin to the Yankees' great line-up dubbed Murderer's Row.

• The five opponents, including Appalachian State, Florida State, Clemson, Georgia Tech and Louisville, combined to go 52-15 during the 2016 season.

• All five teams went to a bowl game with Clemson claiming the national championship.

• Louisville was the only one of the five teams during Wake Forest's middle five-game stretch not to win its bowl game in 2016.

WATCH LISTS

• Several Wake Forest players have been named to preseason watch lists for national awards.

• Duke Ejiofor leads the way with three selections, as he was named to the watch lists for the Bednarik Award (top defensive player), Bronko Nagurski Trophy (top defensive player) and the Ted Hendricks Award (top defensive end).

• Cam Serigne was named to the watch list of the Mackey Award (top tight end), in addition to being the tight end on the preseason All-ACC squad.

• Ryan Anderson is on the watch list for the Rimington Award (top center).

• Mike Weaver is on the list for the Lou Groza Award (top kicker).

• Wendell Dunn is on the list for the Wuerrfel Trophy (community service and academic achievement).

CLAWSON YEAR FOUR

• Fourth-year head coach Dave Clawson has excelled in the fourth season at his three previous schools.

- Clawson owns an overall record of 29-11 and a conference record of 19-4 in three previous Year Fours.
- At Fordham in 2002, Clawson led the Rams to a 10-3 record and the second round of the FCS playoffs.

• At Richmond in 2007, the Spiders were 11-3 and reached the third round of the FCS playoffs.

• At Bowling Green in 2012, the Falcons went 8-5 and reached the Military Bowl.

DEFENSIVE COORDINATOR EXPERIENCE

• All four Wake Forest defensive coaches have experience as a defensive coordinator.

 Returning DL coach Dave Cohen was the DC at Delaware, Western Michigan and Rutgers, as well as the head coach at Hofstra.

• New defensive coordinator Jay Sawvel was the defensive coordinator at Minnesota in 2016.

• Linebacker coach Brad Sherrod served as the DC at Sam Houston State in 2016 and the co-defensive coordinator for the Bearkats in 2014 and 2015.

• Safeties coach Lyle Hemphill was the DC and safeties coach at Stony Brook from 2013-16.

• Each of the four coaches helped lead their team to the postseason while serving as DC.

QUICK FACTS

Location	.Winston-Salem, NC 27109
Founded	
Enrollment	4,955 undergraduate
Colors	Old Gold & Black
Stadium	BB&T Field (31,500)
Surface	
Conference	Atlantic Coast
President	Dr. Nathan O. Hatch
Athletic Director .	Ron Wellman
Ticket Office Phone	e (888) 758-DEAC

PROGRAM HISTORY

First Year of Football 1888
Season of Football116th
Bowl Appearances 11 (7-4)
Last Bowl Game
All-Time Record
All-Time ACC Record 135-309-5 (.306)

TEAM INFORMATION

2016 Overall Record
ACC Record/Finish 3-5 (4th Atl.)
Letterwinners Returning 43
(21 offense, 17 defense, 5 specialists)
Letterwinners Lost 16
(5 offense, 11 defense, 0 specialists)
Starters Returning/Lost
Offense
Defense
Special Teams

WAKE FOREST IMG Sports Network

Play-By-Play Announcer Stan Cotten
Color Lary Sorensen
Sidelines Dave Goren
Engineer Tim Sparks
Spotter Josh Nixon
Studio Host James Travis
President Tim Pernetti
General ManagerJeff Salisbury
Partner Services Coord Melissa Sexton

WAKE FOREST FOOTBALL Radio Network Affiliates

*Galax, VA; Triad	WBRF-FM 98.1
Charlotte	WCRU-AM 960
Charlotte	WCRU-FM 105.7
Durham	WDRU-FM 105.5
Fairmont	WFMO-AM 860
Greensboro	WKEW-AM 1400
Greensboro	WKEW-FM 96.3
New Bern	WWNB-AM 1490
New Bern	WWNB-FM 103.9
Raleigh	WDKU-AM 1030
Raleigh	WDKU-FM 105.7
Statesville	WSIC-AM 1400
Statesville	WSIC-FM 100.7
Winston-Salem	WPOL-AM 1340
Winston-Salem	WPOL-FM 103.5
* - flagship stati	ion

PRONUNCIATION GUIDE

Alex Bachman	BOCK-man
Justin Bartee	bar-TEE
Carlos Basham, Jr	BASH-em
Essang Bassey	
Elontae Bateman	ee-LON-tay
Christian Beal	BEEL
Matthew Considine	CON-si-DINE
Dayton Diemel	DEEM-uhl
Wendell Dunn	when-DELL
Duke Ejiofor	EDGE-eh-for
Jack Freudenthal	FROOD-en-thal
Malik Grate	GREAT
Justin Herron	her-RON
Tabari Hines	tuh-BAR-ee
Waydale Jones	way-DELL
Sulaiman Kamara	SUE-lay-mon
	khu-MAR-a
Dom Maggio	MAH-gee-oh
Kalin McNeil	KAY-lin
Je'Vionte' Nash	JAY-vee-on-tay
Trey Ndlovu	en-LOW-vu
Patrick Osterhage	OH-stir-haig
Christopher Pearcey	PEER-see
Allan Rappleyea	rap-LEE-yay
Traveon Redd	TRAY-vee-on
Cam Serigne	SAIR-in-ay
James Sriraman	shree-RAH-man
Justin Strnad	stir-NOD
Taleni Suhren	tuh-LENNY
	SUR-ren
A'Lique Terry	uh-LEAK
Jaboree Williams	juh-BAR-ee
Jacquez Williams	
John Wolford	
Willie Yarbary	YAR-bare-ee

DEACONS IN THE NFL

Player	Team	Exp.
Josh Banks	New York Giants	1st
Tommy Bohanon	Jacksonville	4th
K.J. Brent	Oakland	2nd
Michael Campanar	b Baltimore	4rd
Brandon Chubb	Detroit	2nd
Tylor Harris	Seattle	2nd
Kevin Johnson	Houston	3rd
Marquel Lee	Oakland	1st
Joe Looney	Dallas	6th
Kyle Wilber	Dallas	6th

2017 CAPTAINS

Wake Forest will have six permanent captains for the 2017 season.

On offense, TE Cam Serigne, QB John Wolford and C A'Lique Terry will serve as captains while DE Wendell Dunn, LB Grant Dawson and LB Jaboree Williams are all defensive captains.
Both Dunn and Serigne are in their second year as team captains.

100 PERCENT SCORING RETURNS

• Wake Forest returns every player who scored a point in 2016.

• Wake Forest scored 265 points a season ago, its highest scoring total since 2011. Mike Weaver is the top returning scorer with 91 points last year.

• RB Cade Carney and QB John Wolford each return after having scored 36 points each in 2016 on six touchdowns.

• Wake Forest returns players who accounted for 189 of 190 receptions in 2016 and 1,872 of last year's 1,895 rushing yards.

ONE SCORE, FOURTH QUARTER GAMES

• Head coach Dave Clawson frequently mentions Wake Forest's plethora of one score games in the fourth quarter.

• That is defined as the Demon Deacons and their opponents being separated by 8 points or fewer in the final quarter.

• In Clawson's 37 games as head coach (13-24), the Deacons have played 24 such games.

• Wake Forest is 10-14 in one score, fourth quarter games, including a 6-3 mark last season.

YOUTHFUL DEMON DEACONS

• Wake Forest is tied for second in the nation for the fewest seniors on its 2017 roster with nine.

• TE Devin Pike, C A'Lique Terry, LB Jaboree Williams and QB John Wolford were all part of Dave Clawson's first recruiting class in 2014 and have not used a redshirt season.

• Five Deacons redshirted in 2013 and are fifth-year seniors in 2017: LB Grant Dawson, DE Wendell Dunn, DE Duke Ejiofor, TE Cam Serigne and PK Mike Weaver.

• Georgia Southern has the fewest seniors in FBS with eight while Illinois also has nine seniors. Louisiana-Monroe and Wyoming each have 10 seniors.

WOLFORD 1,500-500

• In 2016, John Wolford became the first Wake Forest quarterback to throw for at least 1,500 yards and rush for 500 yards in the same season.

• Wolford finished the year with 1,774 passing yards and 521 rushing yards.

• In addition, Wolford's 521 rushing yards on the year were the third-most in a season by a Wake Forest quarterback. Larry Russell holds the top two marks with 803 yards in 1971 and 649 yards in 1970.

HOMETOWN HEROES

• Three times during the 2016 season a Wake Forest player, playing in front of his family and friends in his hometown (or state), rose to the occasion with an outstanding game.

• QB Kendall Hinton (Southern Durham) spearheaded a comeback at Duke on Sept. 10 as the Deacons overcame an early 7-0 deficit to win 24-14 in Durham.

• S Jessie Bates III turned in an outstanding game at

Indiana, just 175 miles from his hometown of Fort Wayne, Indiana. Bates had a pair of interceptions, returning one for a touchdown, and led the Deacons with eight tackles.

• WR Scotty Washington, a Washington D.C. native, had five receptions for 57 yards vs. Temple in the Military Bowl. Washington had five receptions during the regular season before making his second career start.

• In 2017, a number of Deacons will be playing in or near their hometowns:

o OT Jake Benzinger (Williamston, MA) at Boston College

o DB Malik Grate (Pendleton, SC) and RB Will Drawdy (Easley, SC) at Clemson

o S Jessie Bates (Ft. Wayne, IN) at Notre Dame

o PK Mike Weaver (Pineville, NY) at Syracuse

o Wake Forest has 15 players from Georgia who will be close to home for the Georgia Tech game in Atlanta on Oct. 21. Most notably S Cameron Glenn (Stone Mountain, GA), DE Chris Calhoun (Alpharetta, GA), LB Nate Mays (Calhoun, GA) and DT Willie Yarbary (Augusta, GA).

<u>NO TRIP TO THE TRIANGLE</u>

• Wake Forest will not play a game in North Carolina's Research Triangle in 2017.

• The Deacons played at least one game in the Triangle every year between 1923 and 2009.

• This marks just the third season since 1923 that Wake Forest will not play a game at Duke, NC State or North Carolina, as the Deacs did not travel to the Triangle in 2009 or 2013.

• In 1922, the Deacons played UNC at Goldsboro and hosted both Duke and NC State.

HINTON'S CARRIES

• Through one game of the 2017 season, Kendall Hinton has 124 career carries and has rushed for 10 touchdowns.

• That translates to Hinton scoring on 8.1 percent of his carries. It also means that Hinton scores a touchdown once every 12.4 carries.

• Fullback Ovie Mugheli holds the school mark for touchdowns per carry. Mugheli (1999-2002) scored 13 career touchdowns on 137 carries or once every 10.5 carries.

• Hinton is second in school history for all Demon Deacon rushers with more than 100 career carries.

STARTERS ACROSS THE BOARD

• All 22 starters in the season opener agianst Presbyterian were veteran starters.

• The defense was led by veteran DE Wendell Dunn who made his 38th career start. DE Duke Ejiofor is second with 20 career starts.

• On offense, TE Cam Serigne made his 37th career start while John Wolford started his 35th contest.

• The youngest members of the starting line-up were RG Pat Osterhage and RT Jake Benzinger, as each made their second career start.

• On defense, CB Essang Bassey and DT Willie Yarbary each started for the third time in their career.

• PK Mike Weaver was in the starting line-up for the 39th consecutive game while P Dom Maggio made his 12th career start and LS Dayton Diemel started his seventh game.

RETURNING EXPERIENCE

• In 2017, Wake Forest loses just 25 of 143 offense starts (OL Ty Hayworth 12, C Josh Harris 10, FB Charles Argenzio 2, QB Kyle Kearns 1).

• The Deacons return 118 of 143 starts on offense (82.5%). Defensively, the Deacs will lose 69 of 143 starts from 2016 while returning 72 starts. (50.3%)

• Overall, Wake Forest returns 189 of 286 total starts (66.1%).

CH-CH-CH-CHANGES

• A number of Demon Deacons have changed numbers from last season.

- CB Amari Henderson has changed from No. 10 to No. 4.
- WR Steve Claude has moved from No. 81 to No. 88.

• Malik Grate has not only changed from No. 84 to No. 13 but also from WR to CB.

• DE Carlos "Boogie" Basham, Jr. has changed from No. 98 to No. 18.

THROUGH THE UPRIGHTS

• The Demon Deacons return Mike Weaver who entered his senior season fifth in school history in career scoring with 221 points.

• Weaver has now converted 48 of 65 career FGA and is second in school history in accuracy at 73.8 percent.

• His 48 career field goals made is second-most in school history.

MAGGIO WITH THE BOOT

• Punter Dom Maggio begins his second season as Wake Forest's punter after earning second team Freshman All-America honors in 2016.

• Maggio averaged 42.0 yards per kick as a freshman on 72 punts.

• Maggio averaged better than 40 yards per punt in each of his first six games becoming the first freshman in school history to achieve that feat.

• Dayton Diemel returns as the long snapper after taking over the reins during Week 7 of 2016 at Florida State.

FOUR-YEAR STARTERS

• John Wolford will be one of a handful of quarterbacks in the FBS to start their fourth season-opener.

• New Mexico State's Tyler Rogers and Troy's Brandon Silvers will be making their fourth consecutive start as well.

• Along with Wolford starting his fourth season-opener, two other Deacons will make their fourth opening day start.

• DE Wendell Dunn and TE Cam Serigne will each be starting for the fourth consecutive season.

DEACS VS. RANKED OPPONENTS

• Eight of Wake Forest's 2017 opponents are received Week 1 votes in the Amway Coaches Preseason Poll.

- They include No. 3 Florida State, No. 5 Clemson and No. 17 Louisville, all fellow ACC Atlantic Division foes.
- Notre Dame (No. 29), NC State (No. 32), Appalachian State (No. 40), Georgia Tech (No. 41) and Syracuse are all receiving votes in the Coaches Poll.

• In the AP Poll, the Deacs will face No. 3 Florida State, No. 5 Clemson and No. 16 Louisville while Notre Dame, NC State and Appalachian State are also receiving votes.

• The Deacs have won as many as three games vs. ranked opponents in a single season. In 1979, Wake Forest posted wins over No. 12 Georgia, No. 13 Auburn, and No. 14 North Carolina.

• The Deacons also won two games vs. ranked opponents in 1999 (No. 14 Georgia Tech, No. 25 NC State) and in 2006 (No. 16 Boston College, No. 22 Georgia Tech).

• If the rankings hold, this would mark the third consecutive season the Deacons play top five opponents in back-to-back weeks. In 2015, the Deacs played Notre Dame (No. 4 CFP) and Clemson (No. 1 CFP) in back-to-back weeks and in 2016, Wake Forest faced Louisville (No. 5 AP) and Clemson (No. 4 CFP) in consecutive weeks.

WAKE FOREST IN OVERTIME								
Date	Opponent	Site	OT	W/L				
10/2/98	Appalachian State	Н	1	L, 27-30				
8/29/02	Northern Illinois	А	1	L, 41-42				
9/4/04	Clemson	А	2	L, 30-37				
10/2/04	NC State	А	1	L, 21-27				
9/22/07	Maryland	Н	1	W, 31-24				
11/1/08	Duke	Н	1	W, 33-30				
9/26/09	Boston College	А	1	L, 24-27				
11/7/09	Georgia Tech (10/11)	А	1	L, 27-30				
9/1/11	Syracuse	А	1	L, 29-36				
11/22/14	Virginia Tech	Η	2	W, 6-3				

ON THIS DATE IN DEACON FOOTBALL HISTORY • SEPTEMBER 9 • RECORD: 3-3

2006: In a critical game that would serve as a catalyst for the remainder of the 2006 season, Wake Forest improved to 2-0 with a dramatic 13-10 win over Duke at BB&T Field. The Deacons trailed 10-0 at the half before John Tereshinski caught a 5-yard scoring pass from Riley Skinner to cut the deficit to three. Micah Andrews put Wake Forest ahead 13-10 with a 2-yard run with 1:28 to play. Duke drove to the Wake Forest 11 where Joe Surgan's game-tying 28-yard field goal was blocked by Chip Vaughn to secure the Deacon victory.

1978: Wake Forest scored a pair of first quarter touchdowns and shut out Virginia 14-0 at Groves Stadium. Quarterback Ken Daly connected with Eddie Wright on a 33-yard scoring pass for the early lead before James McDougald scored on a 1-yard run. The win marked the debut of Wake Forest head coach John Mackovic. The shutout marked Wake Forest's first since blanking North Carolina 3-0 in 1966.

1977: Wake Forest defeated Davidson 26-20 at Groves Stadium as junior college transfer Clayton Heath scored on a pair of 1-yard runs. Ken Griffith scored on a 60-yard run and Chuck Ramsey scored on a 14-yard run as the Deacs ground out 251 yards rushing. The win marked the head coaching debut of Deacon head coach Tom Harper.

September 10, 1929: Arnold Palmer was born in Latrobe, Pa.

WAKE'S RECORD WHEN

		Under
	2017	Clawson
At Home	1-0	9-11
On The Road Neutral Site Games	0-0 0-0	4-13 1-0
Vs. ACC Opponents	0-0	5-19
Vs. Non-Conference Opp.	1-0	9-5
Vs. In-State Opponents	0-0	3-6
In August	1-0	1-1
In September	0-0	8-4
In October In November	0-0 0-0	2-10 2-9
In December	0-0	1-0
On ABC	0-0	0-1
On ACC Network	0-0	1-3
On ACC Network Extra	1-0	3-0
On CBS Sports Network On ESPN	0-0 0-0	1-1 1-4
On ESPN2	0-0	0-3
On ESPNU	0-0	1-3
On ESPN3	0-0	3-0
On Fox Sports	0-0	3-8
On NBC	0-0	0-1
On Big Ten Network Against Unranked Teams	0-0 1-0	1-0 13-16
Against Banked Teams	0-0	1-8
Against Top-10 Teams	0-0	0-5
Afternoon Games	0-0	8-15
Night Games	1-0	6-9
Decided by 7 or Less	0-0	7-6
Winning Coin Toss Losing Coin Toss	1-0 0-0	9-9 5-15
Scoring First	1-0	7-9
Opp. Scores First	0-0	7-15
Leading At Halftime	1-0	9-5
Tied At Halftime	0-0	4-3
Trailing At Halftime Leading After 3 Otrs	0-0 1-0	1-16 10-4
Tied After 3 Otrs.	0-0	2-1
Trailing After 3 Otrs.	0-0	2-19
In Overtime	0-0	1-0
Scoring 30 + Pts	1-0	5-0
Scoring 20-29 Pts Scoring 0-19 Pts	0-0 0-0	5-5 4-19
Allowing 30+ Pts	0-0	4-19 0-14
Allowing 20-29 Pts	0-0	5-7
Allowing 0-19 Pts	1-0	9-3
Outrushing Opp.	1-0	9-2
Getting Outrushed	0-0	5-22
Pass For More Yds Pass For Fewer Yds	1-0 0-0	8-9 6-15
Outgaining Opp.	1-0	8-5
Getting Outgained	0-0	6-19
Win Time of Poss.	0-0	8-9
Lose Time of Poss.	1-0	6-15
Score a Def./ST TD Allow a Def./ST TD	0-0	3-3 0-10
Fewer Penalty Yards	0-0 1-0	6-14
More Penalty Yards	0-0	8-10
Equal Penalty Yards	0-0	0-0
Win Turnover Battle	0-0	7-6
Lose Turnover Battle	0-0	3-13
Turnover Battle Even In Gold Helmets	1-0 0-0	4-5 5-5
In Matte Helmets	1-0	6-12
In Black Helmets	0-0	3-7
White Jerseys	0-0	4-12
Black Jerseys (black sleeves		6-10
Black Jerseys (gold sleeves In White Pants) 0-0 0-0	4-2 2-4
In Gold Pants	0-0 1-0	2-4 8-6
In Black Pants	0-0	4-14

WAKE FOREST - BOSTON COLLEGE SERIES



NOVEMBER 26, 2016 BB&T FIELD (24,866) WINSTON-SALEM, N.C. --

Boston College scored a touchdown in the fourth quarter and held off a Wake Forest rally as the Eagles defeated the Demon Deacons 17-14 at BB&T Field.

Wake Forest (6-6, 3-5 ACC) had a 14-10 lead going into the fourth quarter but Boston College (6-6, 2-6 ACC) responded with a late touchdown drive and stymied two Demon Deacon

possessions to close out the game. Boston College became bowl eligible with the victory.

Quarterback John Wolford completed 16 passes for 137 yards with two touchdown passes while adding 69 yards rushing. Cam Serigne had six catches for 49 yards and a touchdown while Cortez Lewis had 67 yards on four catches with a score.

Marquel Lee led the defense with 11 tackles including seven solo stops and 1.5 sacks. As a team, Wake Forest had five sacks and five breakups while holding Boston College to just 167 yards of total offense. The Eagles did not eclipse 100 yards in either rushing or passing.

Boston College took advantage of a Wake Forest turnover in the first quarter, kicking a field goal early in the frame for the 3-0 lead. The Eagles added a touchdown later in the quarter on an 11-yard run from Myles Willis which led to a 10-0 advantage for Boston College going into halftime.

Trailing by 10 midway through the third quarter, Wolford zipped a five-yard pass to Serigne for the score.

The Deacs took a 14-10 lead on a 37-yard highlight throw-and catch from Wolford to Lewis.

Boston College retook the lead in the fourth quarter on a 13-yard touchdown pass to Tommy Sweeney which put the Eagles in front 17-14.

Late in the fourth quarter, Wake Forest drove to the BC 22-yard line but missed a 40-yard field goal to tie the game. The Deacons had the ball with less than a minute late but the Eagles stopped the drive and finished out the game for the win.

<u>Scoring</u> Boston College Wake Forest	1 10 0	2 0 0	3 4 0 7 14 0	Total 17 14
<u>1st Quarter</u> BC - Knoll 22 yd field goal, 1 BC - Willis 11 yd run, 1:19	10:16			
<u>2nd Quarter</u> No scoring				
<u>3rd Quarter</u> WF - Serigne 5 yd pass fror WF - Lewis 37 yd pass frorr				
<u>4th Quarter</u> WF – Sweeney 13 yd pass	from To	wles (Knoll kick)	, 8:03
FIRST DOWNS RUSHES-YARDS (NET) PASSING YDS (NET). Passes Att-Comp-Int TOTAL OFFENSE PLAYS-YA Fumble Returns-Yards Punt Returns-Yards Interception Returns-Yards Punts (Number-Avg) Fumbles-Lost	RDS		BC 10 39-93 74 10-23-0 62-167 0-0 3-39 1-28 2-6 11-37.3 3-1	WF 15 35-150 137 16-33-2 68-287 0-0 3-minus 4 0-0 0-0 7-46.1 1-1

Penalties-Yards 8-55 3-35 Possession Time 30:45 29:15 Third-Down Conversions 4 of 17 2 of 15 1 of 4 1-2 Fourth-Down Conversions 1 of 1 Red-Zone Scores-Chances 3-3 5-33 Sacks By: Number-Yards 4-38

RUSHING: WF-Wolford 14-69; Carney 14-43; Colburn 7-38. BC-Rouse 1-27; Jones 10-24; Willis 5-21; Towles 10-13; Hilliman 6-8; Smith 5-6.

PASSING: WF-Wolford 13-33-2-2. BC-Towles10-23-0-1.

RECEIVING: WF-Serigne 6-49; Lewis 4-67; Hines 2-12; Carney 1-5; Wade 1-5; Bachman 1-3; Hayworth 1-minus 4. BC-Sweeney 4-39; Smith 4-20; Walker 1-10; Callinan 1-5.

BOSTON COLLEGE 17, WAKE FOREST 14 | WAKE FOREST VS. BOSTON COLLEGE

• Boston College holds a 13-9-2 lead in the all-time series with Wake Forest that dates back to Nov. 8, 1941. Wake Forest claimed the last meeting in Chestnut Hill, a 3-0 victory in 2015.

• The team that has scored first has won the past nine games in the series.

• Wake Forest snapped a four-game losing streak with a win in 2011 and also won the 2012 contest, 28-14 in Winston-Salem.

• The Deacons are 4-8 against BC since the Eagles joined the ACC in 2005.

• Twelve of the last 14 games between the two schools have been decided by 10 points or fewer. Eleven of the last 15 have been decided by 8 points or fewer.

• All-time, Wake Forest is 6-9-1 against the Eagles in Mass., and 3-4 in Winston-Salem.

• The teams met eight straight seasons from 1946-53 but discontinued the series until the 2003 game at Alumni Stadium. The 2003 meeting was the first between the two schools in 50 years.

• The 1942 and 1953 meetings took place at Fenway Park, home of the Boston Red Sox.

• The 1952 game was played in Winston-Salem but was considered a neutral site meeting since the Deacons' home at the time was in Wake Forest, N.C.

IT HAPPENED AGAINST BOSTON COLLEGE

• In one of the biggest wins in Deacon history, Wake Forest defeated No. 11 Boston College 21-14 at BB&T Field on Nov. 4, 2006. The win put the Deacons in control of the ACC's Atlantic Division. The win remains the highest-ranked opponent that Wake Forest has defeated at home.

• The Deacons have only had one 100-yard rusher against Boston College. That happened in 1952 when Joe Koch rushed for 106 yards and one touchdown on 17 carries in a 7-7 tie at Bowman Gray Stadium.

• The Deacons' 12-6 win at Braves Field in Boston during the 1946 season attracted 38,500 fans, the largest crowd to ever seen Wake Forest play football at that time.

• WR Michael Campanaro set the school and ACC record for receptions in a game when he caught 16 passes against Boston College in 2012.

• Punter Alex Kinal set a school record in 2015 when he unleashed eight punts of 50 yards or longer.

WF - BC CONNECTIONS

• Wake Forest offensive coordinator Warren Ruggiero was the quarterbacks coach at Kansas State in 2008 while BC tight ends coach Frank Leonard was coaching the tight ends in 2007-08.

• When Dave Clawson was named head coach at Richmond in 2004, he succeeded Jim Reid who is now BC's defensive coordinator and linebacker coach.

• Deacon defensive line coach Dave Cohen was the defensive coordinator at Rutgers in 2012-13 while BC defensive backs coach Anthony Campanile was a defensive assistant.

CEDIEC I		7						
SERIES HISTORY								
Overall: Boston College leads 13-9-2								
All Games at WFU: 3-4								
Games at BB&T Field: 3-4 All Games at BC: 6-9-1								
			-					
Games at A			0					
All Neutral	-							
Dave Claws Steve Adda								
Last WFU V								
			i), at BB&T Field					
Last WFU v Last BC wir		• •						
		17-14 (1	1/20/10)					
Current Stre		2 (10/IC /I	7; 2003-04; 2011-12)					
Longest BC								
Largest WF		•	,					
Largest BC			2012					
Largest DC	WIN. 27 IN	1942						
11/26/2016	1	Н	14-17					
10/10/2015		A	3-0					
10/25/2014		Н	17-23					
9/6/2013	L	A	10-24					
11/3/2012	W	Н	28-14					
10/1/2011	W	A	27-19					
11/6/2010	L	Н	13-23					
9/26/2009	L	А	24-27 (ot)					
11/22/2008	L	Н	21-24					
9/1/2007	L	А	28-38					
11/4/2006	W	Н	21-14					
10/15/2005	L	А	30-35					
9/25/2004	W	Н	17-14					
8/30/2003	W	А	32-28					
11/7/1953	L	A ²	7-20					
10/4/1952	Т	N^1	7-7					
9/21/1951	W	А	20-6					
9/22/1950	Т	А	7-7					
9/30/1949	L	А	7-13					
9/24/1948	L	А	9-26					
11/8/1947	W	А	14-13					
9/27/1946	W	А	12-6					
10/24/1942	L	A ²	0-27					
11/8/1941	L	А	6-26					
1 - Winston-Salem, NC								
2 - at Fenway	Park							

@WAKEFB | 6 | WAKEFORESTSPORTS.COM

	CONF	ERENC	Ξ	OVERA	LL	1					
Atlantic Division	W-L	PF	PA	W-L	PF	PA	STRK	HOME	ROAD	NEU	DIV
Wake Forest	0-0	0	0	1-0	51	3	W1	1-0	0-0	0-0	0-0
Boston College	0-0	0	0	1-0	23	20	W1	0-0	0-1	0-0	0-0
Clemson	0-0	0	0	1-0	56	3	W1	1-0	0-0	0-0	0-0
Louisville	0-0	0	0	1-0	35	28	W1	0-0	0-0	1-0	0-0
Syracuse	0-0	0	0	1-0	50	7	W1	1-0	0-0	0-0	0-0
Florida State	0-0	0	0	0-1	7	24	L1	0-0	0-0	0-1	0-0
NC State	0-0	0	0	0-1	28	35	L1	0-0	0-0	0-1	0-0
	CONF	ERENCE		OVERA	LL						
Coastal Division	W-L	PF	PA	W-L	PF	PA	STRK	HOME	ROAD	NEU	DIV
Duke	0-0	0	0	1-0	60	7	W1	1-0	0-0	0-0	0-0
Miami	0-0	0	0	1-0	41	13	W1	1-0	0-0	0-0	0-0
Pittsburgh	0-0	0	0	1-0	28	21	W1	1-0	0-0	0-0	0-0
Virginia	0-0	0	0	1-0	28	10	W1	1-0	0-0	0-0	0-0
Virginia Tech	0-0	0	0	1-0	31	24	W1	0-0	0-0	1-0	0-0
Coorgio Tooh		-	-			10					
Georgia Tech	0-0	0	0	0-1	41	42	L1	0-1	0-0	0-0	0-0

2017 ACC STANDINGS

2017 ACC BOWL TIE-INS

Bowl	Date/Time (ET)	Site	Matchup	Network
Bad Boy Mowers Gasparilla Bowl	Dec. 21 / 8:00 p.m.	St. Petersburg, Fla.	ACC vs. American/CUSA	ESPN
Birmingham Bowl	Dec. 23 / 12:00 p.m.	Birmingham, Ala.	ACC vs. SEC/American	ESPN
Quick Lane Bowl	Dec. 26 / TBD	Detroit, Mich.	ACC vs. Big Ten	ESPN
Camping World Independence Bowl	Dec. 27 / 1:30 p.m.	Shreveport, La.	ACC vs. SEC	ESPN
New Era Pinstripe Bowl	Dec. 27 / 5:15 p.m.	New York, N.Y.	ACC vs. Big Ten	ESPN
Military Bowl Pres. Northrop Grumman	Dec. 28 / 1:30 p.m.	Washington, D.C.	ACC vs. American	ESPN
Camping World Bowl	Dec. 28 / 5:15 p.m.	Orlando, Fla.	ACC vs. Big 12	ESPN
Belk Bowl	Dec. 29 / 1:00 p.m.	Charlotte, N.C.	ACC vs. SEC	ESPN
Hyundai Sun Bowl	Dec. 29 / 2:00 p.m.	El Paso, Texas	ACC vs. Pac-12	CBS
Franklin American Music City Bowl	Dec. 29 / 4:30 p.m.	Nashville, Tenn.	ACC vs. SEC/Big Ten	ESPN
Goodyear Cotton Bowl Classic	Dec. 29 / 8:30 p.m.	Arlington, Texas	At-Large vs. At-Large	ESPN
Capital One Orange Bowl	Dec. 30 / 8:00 p.m.	Miami, Fla.	ACC Champion	ESPN
TaxSlayer Bowl	Dec. 30 / 12:00 p.m.	Jacksonville, Fla.	ACC vs. SEC/Big Ten	ESPN
PlayStation Fiesta Bowl	Dec. 30 / 4:00 p.m.	Glendale, Ariz.	At-Large vs. At-Large	ESPN
Chick-fil-A Peach Bowl	Jan. 1 / 12:30 p.m.	Atlanta, Ga.	At-Large vs. At-Large	ESPN
Citrus Bowl	Jan. 1 / 1:00 p.m.	Orlando Fla.	ACC vs. SEC/Big Ten	ABC
National Semifinal - Rose Bowl	Jan. 1 / 5:00 p.m.	Pasadena, Calif.	At-Large vs. At-Large	ESPN
National Semifinal - Sugar Bowl	Jan. 1 / 8:45 p.m.	New Orleans, La.	At-Large vs. At-Large	ESPN
National Championship	Jan. 9 / 8:30 p.m.	Tampa, Fla.	Semifinal winners	ESPN

1	ОТ	Mitch Hayatt, Clemson Brian O'Neil, Pitt Tyrone Crowder, Clemson Wyatt Teller, Virginia Tech Alex Eberle, Florida State
	OT	Brian O'Neil, Pitt
	0G	Tyrone Crowder, Clemson
	0G	Wyatt Teller, Virginia Tech
	С	Alex Eberle, Florida State
	QB	Lamar Jackson, Louisville
		Mark Walton, Miami
	RB	Dedrick Mills, Georgia Tech

Defense

Delelise	
DE	Harold Landry, Boston College
DE	Bradley Chubb, NC State
DT	Dexter Lawrence, Clemson
DT	Christian Wilkins, Clemson
LB	Micah Kiser, Virginia
LB	Shaquille Quarterman, Miami
LB	Tremaine Edmunds, Virginia Tech
СВ	Tarvarus McFadden, Florida State
СВ	Jaire Alexander, Louisville
S	Derwin James, Florida State
S	Quin Blanding, Virginia

Specialists

PK	Michael Badgley, Miami
P	A.J. Cole III, NC State
SP	Quadree Henderson, Pitt

UPCOMING ACC SCHEDULE

Saturday, September 9

<i>I</i> ^{<i>i</i>}
Louisville at North Carolina 12:00
Northwestern at Duke
Jacksonville State at Georgia Tech 12:30
Wake Forest at Boston College 1:00
Delaware at Virginia Tech 3:30
Middle Tennessee at Syracuse 3:30
Miami at Arkansas State
Indiana at Virginia
Pittsburgh at Penn State
Marshall at NC State 6:00
Auburn at Clemson
Louisiana-Monroe at Florida State 7:00

ACC TELECONFERENCE

The ACC Football Coaches Teleconference will occur on Wednesdays throughout the season, with the exception of Thanksgiving week, when the call will be held on Tuesday. The Teleconference will begin at 10:30 a.m. and conclude at 1:00 p.m. There will be a replay available of each teleconference on TheACC.com. Contact the ACC Media Relations Office (336-851-6062) to obtain the call-in number. Notre Dame head coach Brian Kelly will also be available on the call at 10:20 a.m. each week that the Irish play an ACC opponent.

Weekly Teleconference Schedule

Bronco Mendenhall, Virginia10:30
Dabo Swinner, Clemson
Jimbo Fisher, Florida State10:50
Bobby Petrino, Louisville
Dino Babers, Syracuse
Paul Johnson, Georgia Tech11:30
Larry Fedora, North Carolina11:40
Justin Fuente, Virginia Tech 11:50
Dave Clawson, Wake Forest12:00
Pat Narduzzi, Pitt
Steve Addazio, Boston College 12:20
David Cutcliffe, Duke 12:30
Dave Doeren, NC State 12:40
Mark Richt, Miami

COLLEGEPRESSBOX.COM

CollegePressBox.com is the official media website for ACC football. Access and download weekly game notes, stats, media guides and more for the ACC and each of its 14 member schools. Hi- and low- resolution head shots, action shots and logos are available for download, as well as information and photographs for other Wake Forest sports.

Login information will be distributed by the conference office to accredited media, or you can apply for a password by sending an e-mail to password@ collegepressbox.com.

2017 ACC PRESEASON POLL Atlantic Division (first place votes) Votes Florida State (121) 1.108 2. Clemson (37) 1,007 3 Louisville (9) 843 NC State 658 4 5. Wake Forest 415 362 6. Syracuse 7 Boston College 283 **Coastal Division (first place votes)** Votes Miami (103) 1,065 Virginia Tech (40) 2 932 3 Georgia Tech (9) 708 Pitt (7) 673 4 North Carolina (4) 5. 606 6. Duke (4) 473 7. Virginia 219

ACC Championship Game Winner: Florida State Preseason Player of the Year: Lamar Jackson, Louisville

2017 PRESEASON ALL-ACC TEAM

Offense	
WR	Deon Cain, Clemson
WR	Ahmmon Richards, Miami
WR	Cam Phillips, Virginia Tech
ΤΕ	Cam Serigne, Wake Forest
AP	Jaylen Samuels, NC State

@WAKEFB | 7 | WAKEFORESTSPORTS.COM

Dave CLAWSON Head Coach 4th Year Williams • 1989

The 2016 Wake Forest football season ended exactly the way it began, with a win. And for head coach Dave Clawson and the Demon Deacons, that was exactly what the doctor ordered.

Wake Forest won its first four games of the 2016 season, the longest winning streak to open a campaign since 2006. The year ended with a thrilling 34-26 win over No. 23 Temple in the Military Bowl, marking Wake Forest's first-ever bowl victory over a ranked team

The improvement in the Wake Forest football program in 2016 was noticeable in nearly every facet of the program. The Deacon offense improved in the national rankings in rushing offense and scoring offense. The defense posted program highs by finishing 11th nationally in sacks and 24th in tackles for loss. For the third straight year, Wake Forest fielded a top-40 defensive team.

For head coach Dave Clawson, the 2016 season marked year three in a career that has steadily shown vast improvement in year three. During his time at Fordham, Richmond and Bowling Green, Clawson's year three teams averaged six wins. He exceeded that mark with seven victories in 2016.

From the addition of McCreary Field House, one of the nation's top indoor practice facilities, and an expanded weight room, Clawson and the Deacons are moving full speed into 2017.

With the addition last year of McCreary Field House, Wake Forest's state-of-the-art indoor practice facility, and the construction of the Sutton Sports Performance Center, which will mark yet another technologically advanced facility, Clawson and the Deacons are clearly on a roll.

On December 10, 2013, Clawson became the 32nd head football coach in Wake Forest University history. The head coach at Bowling Green State University from 2009 through 2013, Clawson led the Falcons to the 2013 Mid-American Conference championship with a 47-27 win over No. 16 Northern Illinois.

Clawson joined the Demon Deacons after five seasons as the head coach at BGSU in Bowling Green, Ohio. He built the Falcons to be explosive both offensively and defensively. The 2013 Bowling Green team ranked 29th in the nation in total offense and tenth in total defense. In 2012, BGSU was ranked sixth in the nation in total defense and 10th nationally in scoring defense, yielding just 16.8 points per game. The Falcons were one of only two nonpower conference teams to rank in the top 30 statistically in both total offense and total defense in 2013.

Bowling Green's 2013 team went 10-3 overall under Clawson and won the MAC East title with a 7-1 record. The Falcons received a bid to the Little Caesar's Bowl in Detroit. It marked the third bowl appearance in five seasons for Clawson's team.

In his 16 years as a head coach, Clawson has delivered a conference championship at every stop. Prior to the 2013 Mid-American Conference title at Bowling Green, Clawson helped Richmond to a pair of Colonial Athletic Association titles in 2005 and 2007. His first championship as a head coach came in 2002 when he led Fordham to the Patriot League title.

He has also earned numerous Coach of the Year awards. He was the Patriot League Coach of the Year in 2001 and 2002 and was awarded the 2005 Atlantic 10 Coach of the Year award in just his second year in the league. The 2007 CAA Coach of the Year award marked his fourth conference Coach of the Year honor in his first nine years as a head coach.

In 2002, Clawson was the Schutt Sports/American Football Monthly I-AA Coach of the Year and a finalist for the Eddie Robinson Award. In 2005, Clawson earned National Coach of the Year from I-AA.org and was again a finalist for the Eddie Robinson Award.



A 1989 graduate of Williams College in Massachusetts, Clawson earned a degree in political economy. A native of Youngstown, N.Y., Clawson was a defensive back for Williams and went on to serve as a graduate assistant coach at Albany in 1989 and 1990. He moved to Buffalo for the 1991 and 1992 seasons, tutoring the secondary his first year and the quarterbacks and running backs his second.

In 1993, Clawson was named the running backs coach at Lehigh and helped the Mountain Hawks to a 7-4 record and the Patriot League championship. He was promoted to offensive coordinator in 1994 and spent two years in that role, adding another Patriot League title in 1995. Lehigh won a pair of Patriot League titles in his three years and his offense led the league in scoring, total offense and pass offense in each of his final two seasons.

Villanova hired Clawson as offensive coordinator in 1996 and his offense helped the Wildcats to NCAA FCS appearances in 1996 and 1997. During his tenure at Villanova, Clawson's offense established 70 program records, held the No. 1 ranking in the nation for six weeks in 1997 and won the 1997 Atlantic 10 championship. He tutored Brian Westbrook who became the first player in college football history to gain 1,000 yards both rushing and receivina.

Following the 1998 season, Clawson became the nation's youngest Division I head coach when he was named head coach at Fordham. Inheriting a team that had won just 22 games in the previous 10 years, Clawson turned the Rams into the Patriot League champions in his fourth season. He was the Patriot League Coach of the Year in both 2001 and 2002. Clawson helped the Rams 2002 FCS Playoffs where they defeated fourth seed Northeastern in the opening round before falling to Villanova.

Clawson was named the head coach at Richmond prior to the 2004 season. He guided the Spiders to the biggest two-year turnaround in school history, improving from 3-8 in 2004 to 9-4 in 2005. In 2007, his final year with the Spiders, Clawson guided Richmond to an 11-3 record, the Colonial South title and the FCS national semifinals.

He left Richmond in 2008 to replace David Cutcliffe as the offensive coordinator under Phillip Fulmer at Tennessee. Following that season, Clawson was named the head coach at Bowling Green in time for the 2009 season.

Clawson and his wife, Catherine, are the parents of two children, Courtney and Eric.



THE DAVE CLAWSON FILE

BORN

August 16, 1967 in Youngstown, New York

FAMILY

- Wife Catherine
- Children Courtney and Eric

EDUCATION

- Williams College 1989 B.A. in Political Economy
- SUNY Albany 1992 M.A. in Liberal Studies
- PLAYING HISTORY
- Williams College 1985-88
- Three-year starter at defensive back Also played basketball

COACHING HONORS

- 2007 CAA Coach of the Year
- 2005 I-AA.org National Coach of the Year
- 2005 Atlantic 10 Coach of the Year
- 2002 Schutt Sports/American Football Monthly
- National I-AA Coach of the Year
- 2001 & 2002 Patriot League Coach of the Year

CHAMPIONSHIPS AS A HEAD COACH

- 2013 MAC Championship (Bowling Green)
- 2007 CAA Championship (Richmond)
 - 2005 Atlantic-10 Championship (Richmond)
 - 2002 Patriot League Championship (Fordham)

Δς Δ ΗΕΔΠ ΓΠΔΓΗ

A2 A	HEAD CUACH			
Year	School	Record	Conf	Post.
2017	Wake Forest	1-0	0-0	
2016	Wake Forest	7-6	3-5	Military
2015	Wake Forest	3-9	1-7	
2014	Wake Forest	3-9	1-7	
2013	Bowling Green	10-3	7-1	Lil'Caesars
2012	Bowling Green	8-5	6-2	Military
2011	Bowling Green	5-7	3-5	
2010	Bowling Green	2-10	1-7	
2009	Bowling Green	7-6	6-2	Humanitarian
2007	Richmond	11-3	7-1	FCS Semi
2006	Richmond	6-5	3-5	
2005	Richmond	9-4	7-1	FCS QF
2004	Richmond	3-8	2-6	
2003	Fordham	9-3	4-3	
2002	Fordham	10-3	6-1	FCS QF
2001	Fordham	7-4	5-2	
2000	Fordham	3-8	1-5	
1999	Fordham	0-11	0-6	
Caree	er	104-104	63-66	
At For	dham	29-29	16-17	
At Ric	hmond	29-20	19-13	
At Boy	wling Green	32-31	23-17	
At Wa	ike Forest	14-24	5-19	

AS AN ASSISTANT COACH

/ 10 / 11								
Year	School	Record	Conf	Bowl				
2008	Tennessee	5-7	3-5					
1998	Villanova	6-5						
1997	Villanova	12-1						
1996	Villanova	8-4	6-2					
1995	Lehigh	8-3	5-0					
1994	Lehigh	5-5-1	3-2					
1993	Lehigh	7-4	4-1					
1992	Buffalo	4-6						
1991	Buffalo	3-7						
1990	Albany	5-4						
1989	Albany	3-7						
	1							

CHAMPIONSHIPS AS AN ASSISTANT COACH

- 1997 Atlantic 10 Championship (Villanova)
- 1995 Patriot League Championship (Lehigh)
- 1993 Patriot League Championship (Lehigh)

START CHART

Offense 2017 Strk Car Serigne (TE) 1 7 36 Wolford (QB) 1 3 34 25 Herron (OL) 1 11 Haynes (OL) 1 14 23 Hines (WR) 4 19 1 Anderson (OL) 1 17 18 Lewis (WR) 16 Pike (TE) 15 Bachman (WR) _ 3 12 Carney (RB) 1 9 11 Terry (OL) 9 Colburn (RB) 6 Bell (RB) 6 Wade (WR) 1 1 5 Washington (WR) 1 2 4 Hinton (QB) 4 _ Robinson (RB) 3 _ Osterhage (OL) 1 1 2 Benzinger (OL) 1 1 2 Gilliam (OL) 1 Defense 2017 Strk Car Dunn (DE) 38 38 1 Ejiofor (DL) 1 20 20 Rodney (DL) 1 1 13 Bates III (DB) 1 11 12 Henderson (DB) 1 1 9 Willams (LB) 1 4 9 Kemp (LB) 1 2 6 Calhoun (DL) 4 _ _ Glenn (DB) 1 1 4 Dawson (LB) 1 2 5 Bassey (DB) 1 1 3 3 Yarbary (DL) 1 1 **Specialists** 2017 Strk Car Weaver (PK) 1 38 38 Wilson, G (LS) 19 _ -Maggio (P) 1 10 12 Diemel (LS) 1 7 7 Most Career Starts (Active) Serigne (TE)......36 Wolford (QB)34 Herron (OL)25 Haynes (OL)24 Ejiofor (DL)20 Longest Streaks (Active) Ejiofor (DE)20 Anderson (OL)17 Havnes (OL)14 Herron (OL)11 Bates III (DB)11

Maggio.....10

DEMON DEACON DEPTH CHART

Updated on Sept. 3

DEFENSE

R-Sr.

R-Fr.

R-Jr.

R-Fr.

Grad.

R-Jr.

R-Fr.

R-Sr.

Jr.

Sr.

R-So.

R-Jr.

R-Sr.

R-So.

Fr.

R-Jr.

R-Fr.

R-Jr.

R-So.

Fr.

R-Fr.

R-Jr.

R-Fr.

R-So.

R-Jr.

Fr.

So.

Grad.

OFFENSE

QB

RB

WR 7

WR 1

WR 9

TE

LT

LG

С

RG

RT

ΡK 7

КО 7

Ρ

Н

48

48

48

7

48

10

10 2 12	John Wolford Kendall Hinton Jamie Newman	6-1 6-0 6-4	200 195 235	Sr R-So. R-Fr.	DE	53 18	Duke Ejiofor Carlos Basham, Jr.	6-4 6-5	275 275
36	Cade Carney	5-11	215	So.	DT	93	Zeek Rodney	6-1	305
22	Matt Colburn II	5-10	200	Jr.		54	Elonte Bateman	6-2	290
5	Arkeem Byrd	6-1	190	R-Fr.		56	Deon Young	6-1	315
21	Isaiah Robinson	5-10	220	R-Jr.	DT	48	Willie Yarbary	6-2	285
26	Christian Beal	5-10	180	Fr.		90	Sulaiman Kamara	6-2	290
7	Scotty Washington	6-5	225	R-So.	DE	14	Wendell Dunn	6-3	250
15	Cortez Lewis	6-1	205	R-Jr.		51	Chris Calhoun	6-4	250
1 89	Tabari Hines Greg Dortch	5-10 5-9	175 165	Jr R-Fr.	BUCK	6 23 46	Jaboree Williams Justin Strnad DJ Taylor	6-0 6-3 6-1	245 230 220
9	Chuck Wade, Jr.	6-0	200	Jr.	MIKE	50	Grant Dawson	6-1	225
17	Alex Bachman	6-0	190	Jr.		35	Nate Mays	6-1	225
88	Steven Claude	6-2	195	R-So.		42	Jake Simpson	6-0	210
85	Cam Serigne	6-3	240	R-Sr.	ROV	34	Demetrius Kemp	6-1	220
41	Devin Pike	6-6	250	Sr.		30	Ja'Cquez Williams	6-2	210
86	Jack Freudenthal	6-3	230	R-So.		44	Kalin McNeil	6-1	220
75	Justin Herron	6-5	290	R-Jr.	СВ	4	Amari Henderson	6-1	185
60	Taleni Suhren	6-5	290	R-Fr.		24	Ja'Sir Taylor	5-10	180
74	Phil Haynes	6-4	305	R-Jr.	FS	13	Malik Grate	6-0	170
79	Sean Maginn	6-3	280	Fr.		2	Cameron Glenn	6-1	200
70 71	Ryan Anderson Nathan Gilliam	6-6 6-5	305 290	R-Jr. R-So.		12 3	Luke Masterson	6-2	210
68 58	Patrick Osterhage Tyler Watson	6-4 6-5	290 290	R-Jr. R-Fr.	SS	3 37 20	Jessie Bates III Thomas Dillon Coby Davis	6-2 5-10 5-11	195 180 185
73	Jake Benzinger	6-7	295	R-So.	СВ	21	Essang Bassey	5-10	185
63	Je'Vionte' Nash	6-3	285	R-Fr.		5	Cedric Jiles	5-10	180
			ļ	SPECIA		TS			

JLCPIATIJIJ

Mike Weaver	6-1	190	R-Sr.	PR	89	Greg Dortch	5-9	165	R-Fr.
Dom Maggio	6-3	185	So.		3	Jessie Bates III	6-2	195	R-So.
Mike Weaver	6-1	190	R-Sr.	KR	89	Greg Dortch	5-9	165	R-Fr.
Dom Maggio	6-3	185	So.		3	Jessie Bates III	6-2	195	R-So.
					5	Arkeem Byrd	6-1	190	R-Fr.
Dom Maggio	6-3	185	So.						
Mike Weaver	6-1	190	R-Sr.	LS	52	Dayton Diemel	5-10	215	So.
					15	Garrett Wilson	6-3	210	Jr.
Dom Maggio	6-3	185	So.						
John Wolford	6-1	200	Sr.						

9 **@WAKEFB**

| WAKEFORESTSPORTS.COM

WAKE FOREST NUMERICAL ROSTER

NO						
<u>NO.</u>	NAME Teheri Llinee	POS.	HT.	WT .	YR.	HOMETOWN/HIGH SCHOOL
1	Tabari Hines	WR	5-10	175	Jr.	Florence, SC/Marlboro County
2	Cameron Glenn	DB	6-1	200	R-Jr.	Stone Mountain, GA/Stephenson
2 3	Kendall Hinton	QB DB	6-0 6-2	195 195	R-So. R-So.	
	Jessie Bates III Amari Henderson	DB	6-2 6-1	185	R-So.	Fort Wayne, IN/Snider
4		RB	6-1	185	n-so. R-Fr.	
5 5	Arkeem Byrd Cedric Jiles	DB	5-10	180	Grad.	Savannah, GA/Jenkins
6	Jaboree Williams	LB	6-0	245	Sr.	Clinton, MS/Mississippi State Deerfield Beach, FL/Fort Lauderdale
7	Scotty Washington	WR	6-5	245	R-So.	Washington, DC/St. John's
7	Mike Weaver	PK/P	6-1	190	R-Sr.	Pine City, NY/Southside
9	Chuck Wade, Jr.	WR	6-0	200	Jr.	Jacksonville, FL/Bishop Kenny
10	John Wolford	QB	6-1	200	Sr.	Jacksonville, FL/Bishop Kenny
11	Kyle Driscoll	QB	6-1	205	R-Jr.	Garden City, NY/Kellenberg Memorial
12	Luke Masterson	DB	6-2	210	R-Fr.	Naples, FL/Gulf Coast
12	Jamie Newman	QB	6-4	235	R-Fr.	Graham, NC/Graham
13	Tayvon Bowers	QB	6-1	225	Fr.	Harrisburg, PA/Bishop McDevitt
13	Malik Grate	DB	6-0	170	R-Fr.	Pendleton, SC/Pendleton
14	Wendell Dunn	DL	6-3	250	R-Sr.	Miami, FL/Palmetto
14	Sage Surratt	WR	6-3	210	Fr.	Lincolnton NC/Lincolnton
15	Cortez Lewis	WR	6-1	205	R-Jr.	Demopolis, AL/Demopolis
15	Garrett Wilson	LS	6-3	210	Jr.	Sanford, NC/Southern Lee
17	Alex Bachman	WR	6-0	190	Jr.	Westlake Village, CA/Oaks Christian
17	Traveon Redd	DB	6-0	195	So.	Martinsville, VA/Magna Vista
18	Carlos Basham, Jr.	DL	6-5	275	R-Fr.	Roanoke, VA/Northside
18	Matthew Considine	QB	6-6	195	Fr.	St. Augustine, FL/St. Joseph
20	Tyler Bell	RB	5-11	210	Jr.	Mobile, AL/Faith Academy
20	Coby Davis	DB	5-11	185	Fr.	Upper Marlboro, MD/Maret School
21	Essang Bassey	DB	5-10	185	So.	Columbus, GA/Columbus
21	Isaiah Robinson	RB	5-10	220	R-Jr.	Charlotte, NC/Independence
22	Matt Colburn II	RB	5-10	200	Jr.	Irmo, SC/Dutch Fork
23	Brandon Chapman	TE	6-5	250	R-Fr.	Grove City, OH/Grove City
23 24	Justin Strnad	LB DB	6-3 5-10	230 180	R-So. Fr.	Palm Harbor, FL/East Lake
24 25	Ja'Sir Taylor Troy Simon	DB	6-0	190	Fr.	Asbury Park, NJ/Brick Township Alpharetta, GA/Milton
25	James Sriraman	WR	6-3	200	R-So.	Raleigh, NC/Cardinal Gibbons
26	Christian Beal	RB	5-10	180	Fr.	Winston-Salem, NC/East Forsyth
27	Tyrig Hardimon	DB	6-0	190	Fr.	Marietta, GA/Lassiter
28	Willy Bemiss	WR	5-11	180	Fr.	Richmond, VA/St. Christopher's
28	Christopher Pearcey	DB	5-11	200	R-Jr.	Bradenton, FL/Lakewood Ranch
29	DeAndre' Delaney	DB	6-3	210	R-Fr.	Morristown, TN/Morristown West
30	Ja'Cquez Williams	LB	6-2	210	R-Fr.	Hinesville, GA/Liberty County
32	Jeff Burley	LB	6-2	230	Fr.	Jackson, GA/Jackson
34	Will Drawdy	RB	6-0	180	Fr.	Easley, SC/Easley
34	Demetrius Kemp	LB	6-1	220	R-Jr.	Demopolis, AL/Demopolis
35	Nate Mays	LB	6-1	225	R-So.	Calhoun, GA/Dalton
36	Cade Carney	RB	5-11	215	So.	Advance, NC/Davidson Day
37	Thomas Dillon Zander Zimmer	CB DL	5-10 6-4	180 235	R-Jr. R-Fr.	Katy, TX/The Kinkaid School
38 39	Keegan Good	DB	6-0	190	R-Fr.	Winter Park, FL/Bishop Moore Catholic Pinehurst, NC/Pinecrest
40	Justin Bartee	DB	5-10	210	Fr.	Vienna, VA/Oakton
41	Devin Pike	TE	6-6	250	Sr.	Cincinnati, OH/Elder
42	Jake Simpson	LB	6-0	210	Fr.	Buford, GA/Buford
43	Connor Miller	TE	6-2	225	R-Fr.	Charlotte, NC/Charlotte Catholic
44	LaRonde' Liverpool	TE	6-3	245	R-Fr.	Virginia Beach, VA/Landstown
44	Kalin McNeil	LB	6-1	220	R-Jr.	Greensboro, NC/Northeast Guilford
45	Paris Black	DL	6-3	255	R-So.	Fayetteville, NC/Terry Sanford
46	DJ Taylor	LB	6-1	225	Fr.	Belvidere, TN/Huntland
48	Dom Maggio	P/PK	6-3	185	So.	Monkton, MD/The Boys' Latin School
48	Willie Yarbary	DL	6-2	285	R-Jr.	Augusta, GA/Richmond Academy
49	Trey Ndlovu	RB	5-7	230	R-So.	Hummelstown, PA/Hershey
50	Grant Dawson	LB	6-1	225	R-Sr.	Winston-Salem, NC/Reagan
51	Chris Calhoun	DL	6-4	250	Jr.	Alpharetta, GA/Centennial
52	Dayton Diemel	LS	5-10	215	So.	Hudson, WI/Hudson
53	Duke Ejiofor	DL	6-4	275	R-Sr.	Houston, TX/Alief Taylor
54 55	Elontae Bateman	DL OL	6-2 6-1	290 275	R-So. Sr.	Memphis, TN/Ridgeway
55 56	A'Lique Terry Spencer Clapp	OL OL	6-6	275 280	Sr. Fr.	Miami, FL/Hialeah Gibsonville, NC/Eastern Guilford
56	Deon Young	DL	6-1	315	Grad.	Inglewood, CA/Northern Arizona
	2 John Joang	22	51	010	Grau.	

POSITIONAL BREAKDOWN

QUARTERBACKS (6)

	QU	ARTERBACKS (6)	_
	13		Fr.
	18 11	Matthew Considine	Fr. R-Jr.
	2	Kyle Driscoll Kendall Hinton	n-jr. R-So.
	12	Jamie Newman	R-Fr.
	10	John Wolford	Sr.
	RUI 26	NNING BACKS (8) Christian Beal	Fr.
	20	Tyler Bell	Jr.
	5	Arkeem Byrd	R-Fr.
	36	Cade Carney	So.
	22	Matt Colburn II	Jr.
	34	Will Drawdy	Fr.
	49	Trey Ndlovu	R-So.
	21	Isaiah Robinson	R-Jr.
	TIG	HT ENDS (8)	
	23		R-Fr.
	87	Thomas Cole	R-Fr.
	86	Jack Freudenthal	R-So.
	44	LaRonde' Liverpool	R-Fr.
	84 43	Jaren Lubrano	Fr.
	43 41	Connor Miller Devin Pike	R-Fr.
	41 85	Cam Serigne	Sr. R-Sr.
	00	ourn oongno	11 01.
		DE RECEIVERS (14)	
	17	Alex Bachman	Jr.
	28 88	Willy Bemiss Steven Claude	Fr. R-So.
	89	Greg Dortch	R-Fr.
	81	lan Driscoll	Fr.
	1	Tabari Hines	Jr.
	83	Davis Johnson	R-Fr.
	80	Waydale Jones	Fr.
	15		R-Jr.
	82	Jaquarii Roberson	Fr.
	25 14	James Sriraman Sage Surratt	R-So. Fr.
	9	Chuck Wade, Jr.	Jr.
	81	Scotty Washington	R-So.
		NTERS (3)	
	70 55	Ryan Anderson A'Lique Terry	R-Jr. Sr.
	65	Zach Tom	Fr.
	00		
		ENSIVE TACKLES (7)	
	63 73	Je'Vionte' Nash Jake Benzinger	R-Fr. R-So.
	75	Justin Herron	n-su. R-Jr.
	66	Goran Jovanovic	Fr.
	59	Loic Nya	Fr.
	76	Allan Rappleyea	Fr.
	60	Taleni Suhren	R-Fr.
	0FF	ENSIVE GUARDS (6)	
	56	Spencer Clapp	Fr.
	71	Nathan Gilliam	R-So.
	74	Phil Haynes	R-Jr.
	79	Sean Maginn	Fr.
	68 50	Patrick Osterhage	R-Jr.
- 1	58	Tyler Watson	R-Fr.

		NO.	NAME	POS.	HT.	WT.	YR.	HOMETOWN/HIGH S	снол	
	POSITIONAL BREAKD	OWN	58	Chase Monroe	LB	6-2	210	Fr.	Huntersville NC/Davids	
			58	Tyler Watson	ŌĹ	6-5	290	R-Fr.	Roswell, GA/Milton	011 2 4 1
D	EFENSIVE ENDS (10)		59	Loic Nya	OL	6-3	275	Fr.	Silver Spring, MD/Sprin	ngbrook
9	Mike Allen	Fr.	60	Taleni Suhren	OL	6-5	290	R-Fr.	Charlotte, NC/Ardrey K	ell
18	Carlos Basham, Jr.	R-Fr.	63	Je'Vionte' Nash	OL	6-3	285	R-Fr.	Orange Park, FL/Oak Le	
45	Paris Black	R-So.	65	Zach Tom	OL	6-4	290	Fr.	Prairieville LA/Catholic	
5	Chris Calhoun	Jr.	66	Goran Jovanovic	OL	6-4	295	Fr.	Ashburn, VA/Paul VI Ca	atholic
14	Wendell Dunn	R-Sr.	68	Patrick Osterhage	OL	6-4	290	R-Jr.	Centerville, OH/Centerv	/ille
53	Duke Ejiofor	R-Sr.	70	Ryan Anderson	OL	6-6	305	R-Jr.	Raleigh, NC/The Hun Se	
95		Fr.	71	Nathan Gilliam	OL	6-5	290	R-So.	Knoxville, TN/Farragut	
94		R-Fr.	72	Tyler Williams	DL	6-1	300	Fr.	West Palm Beach, FL/C	Oxbridge Academy
92		Fr.	73	Jake Benzinger	OL	6-7	295	R-So.	Williamston, MA/Mt Gr	reylock
38		R-Fr.	74	Phil Haynes	OL	6-4	305	R-Jr.	Raleigh, NC/Enloe	
	Zundor Zimmor		75	Justin Herron	OL	6-5	290	R-Jr.	Silver Spring, MD/Bullis	3
ח	EFENSIVE TACKLES (6)		76	Allan Rappleyea	OL	6-5	270	Fr.	Millbrook, NY/Milton (N	/IA) Academy
54		R-So.	79	Sean Maginn	OL	6-3	280	Fr.	Suwanee, GA/North Gv	winnett
90		R-Fr.	80	Waydale Jones	WR	6-4	185	Fr.	Beeville, TX/AC Jones	
93		R-Jr.	81	lan Driscoll	WR	5-10	175	Fr.	Garden City, NY/Holder	ness School
			82	Jaquarii Roberson	WR	6-1	165	Fr.	Murfreesboro NC/Hertf	ord County
72 56		Fr. Crod	83	Davis Johnson	WR	5-11	180	R-Fr.	Alpharetta, GA/Milton	
	0	Grad.	84	Jaren Lubrano	TE	6-1	200	Fr.	Pinehurst, NC/Pinecres	
48	Willie Yarbary	R-Jr.	85	Cam Serigne	TE	6-3	240	R-Sr.	Ashburn, VA/Briar Woo	
			86	Jack Freudenthal	TE	6-3	230	R-So.	Richmond, VA/Trinity E	piscopal
	NEBACKERS (13)	-	87	Thomas Cole	TE	6-5	250	R-Fr.	Wellsburg, WV/Brooke	
32		Fr.	88	Steven Claude	WR	6-2	195	R-So.		
50		R-Sr.	88	Zach Murphy	PK/P	6-0	180	Fr.	Raleigh, NC/Ravenscro	
99		R-Fr.	89	Greg Dortch	WR	5-9	165	R-Fr.	Richmond, VA/Highland	
34		R-Jr.	90	Sulaiman Kamara	DL	6-2	290	R-Fr.	Richmond, VA/Hermita	ge
35		R-So.	91	Mike Allen	DL	6-5	235	Fr.	Sugar Hill GA/Lanier	
44		R-Jr.	92	Adam Winter	DL	6-3	250	Fr.	St. Louis, MO/De Smet	
58		Fr.	93	Zeek Rodney	DL	6-1	305	R-Jr.	Rock Hill, SC/South Poi	
96		Fr.	94	Manny Walker	DL	6-4	230	R-Fr.	Holly Hill, SC/Lake Mari	
42		Fr.	95	Connor Hebbeler	DL	6-2	250	Fr.	Franklin Lakes, NJ/Berg	
23	Justin Strnad	R-So.	96	Jack Rielly	LB	5-10	190	Fr.	Pittsburgh, PA/Central	
46	DJ Taylor	Fr.	97	Ben Brown	PK	6-2	170	R-So.	Chevy Chase, MD/Bullis	
6	Jaboree Williams	Sr.	99	Augustus Fortune	LB	6-0	215	R-Fr.	Knoxville, TN/Knoxville	Catholic
30	Ja'Cquez Williams	R-Fr.								
	I			FOREST FOOTBALL STAFF						
C	DRNERBACKS (6)		Positi			lame			Ima Mater	Year at Wake
2		So.	Head			ave Clawson			/illiams, 1989	4th
29		R-Fr.	Assist	ant HC/Wide Receivers	K	evin Higgins		W	/est Chester, 1977	4th
13		R-Fr.	Offens	sive Coordinator/QB	V	Varren Ruggi	ero ^	D	elaware, 1988	4th
4	Amari Henderson	R-So.	Defen	sive Coordinator/CB	J	ay Sawvel			lount Union, 1993	1st
5	Cedric Jiles	Grad.		ng Backs		, ohn Hunter			owling Green, 1988	4th
24		Fr.		al Teams Coordinator/TE		Vayne Linebu	ıra		rginia, 1996	1st
-				sive Line		lick Tabacca			all State, 2004	4th
S	AFETIES (11)			sive Line		ave Cohen			W. Post, 1988	4th
40	· · ·	R-Fr.	Safeti			yle Hemphill	~		rsinus, 2002	1st
3	Jessie Bates III	R-So.								
20		n-su. Fr.	Lineba			rad Sherrod			uke, 1993	1st
3	,	R-Jr.		ant AD/Football Operations		ordan Jarry			eorgetown, 2004	4th
-	Cameron Glenn			& Operations Assistant		ohn Ford, Jr.			utgers, 2013	3rd
2		R-Jr.		or of Recruiting		aylor Redd			owling Green, 2014	4th*
39		R-Fr.		ate Assistant (Off.)		teven Bravo-			outh Florida, 2014	2nd*
27	Tyrig Hardimon	Fr.	Gradu	ate Assistant (Off.)	V	evin Reihner	^	0	tanford, 2015	1st

12 Luke Masterson

R-Fr.

R-Jr.

So.

Fr.

So.

So. Jr. Graduate Assistant (Def.)

Graduate Assistant (Def.)

Video Operations Assistant

↑ seated in pressbox during games

Quality Control Coach

Recruiting Assistant

Recruiting Assistant

Recruiting Assistant

Recruiting Assistant

Video Coordinator

- 28 Christopher Pearcey
- 17 Traveon Redd 25 Troy Simon

PLACEKICKERS (3)

97	Ben Brown	R-So.
88	Zach Murphy	Fr.
18	Mike Weaver	R-Sr.
	NTERS (1) Dom Maggio	So

40	Donninaggio	

LONG SNAPPER (2)

52	Dayton Diemel	
15	Garrett Wilson	

* includes seasons as either a graduate assistant and/or student-athlete

Seth Payne

Greg Jones ^

Tom McEntire

Ben Cauthen

Ben Baker

Chris Coulter

Terrell Dallas

Candra Howell

Bryant Gross-Armiento

Moravian, 2012

Bucknell, 2010

South Carolina, 2007

Florida State, 2012

The Citadel, 2012

Wake Forest, 2017

Tennessee, 2012

Central Michigan, 2013

Thiel, 2006

3rd

2nd

1st

4th

2nd

2nd

2nd

4th*

1st

2017 WAKE FOREST FOOTBALL GAME NOTES 2017 RESULTS & STATISTICS

2017 S	EASON RESULTS	(1-0, 0-0 ACC)				
Date	Opponent	Score	Overall	ACC	Time	Attend
Aug. 31	PRESBYTERIAN	51-7	1-0	0-0	2:52	22,643
Sept. 9	at Boston College *					
Sept. 16	UTAH STATE					
Sept. 23	at Appalachian State					
Sept. 30	FLORIDA STATE *					
Oct. 7	at Clemson *					
Oct. 21	at Georgia Tech *					
Oct. 28	LOUISVILLE *					
Nov. 4	at Notre Dame					
Nov. 11	at Syracuse *					
Nov. 18	NC STATE *					
Nov. 25	DUKE *					

Home games in BOLD CAPS; *ACC game

D	EFENSIVE	ST/	ATIS	STIC	S									
DE	FENSE	GP	Solo	Ast	Total	TFL-Yds	Sacks	Int-Yds	BrUp	QBH	FR-Yds	FF	Blk	Saf
2	Cameron Glenn	1	4	2	6									
18	Carlos Basham, Jr	:1	5		5									
3	Jessie Bates III	1	5		5							1		
23		1	4		4	2.0-4		1-22						
6	Jaboree Williams	1	3	1	4	1.0-9	1.0-9							
53	Duke Ejiofor	1	3	1	4	3.0-4	1.0-1							
34	Demetrius Kemp	1	3		3									
51	Chris Calhoun	1	1	2	3					1				
46	DJ Taylor	1	2		2									
90	Sulaiman Kamara	1		2	2									
93		1	2		2	2.0-15	1.0-11							
13	Malik Grate	1	2		2									
	Luke Masterson	1	2		2									
	Ja'Sir Taylor	1	2		2									
30		:1	2		2									
	Jake Simpson	1		1	1									
	Willie Yarbary	1		1	1					1				
	Nate Mays	1	1		1									
50	Grant Dawson	1	1		1									
21	Essang Bassey	1	1		1	1.0-1			1					
97	Ben Brown	1	1		1									
17	Alex Bachman	1	1		1									
4	Amari Henderson	1							1					
	Total	1	45	10	55	9-33	3-21	1-22	2	2		1		
	Opponents	1	55	12	67	3.0-5	1-2	1-0	1					

SPECIAL TEAMS TACKLES

30 Williams1

- 17 Bachman.....1 97 Brown1 12 Masterson.....1
- 23 Strnad1

@DemonDeacons 12 WAKEFORESTSPORTS.COM -

TEAM STATISTICS

	WF	OPP
SCORING	51	7
Points Per Game	51.0	7.0
Points Off Turnovers	7	0
FIRST DOWNS	28	12
Rushing	16	10
Passing	10	2
Penalty	2	0
RUSHING YARDAGE	248	207
Yards gained rushing	254	244
Yards lost rushing	6	37
Rushing Attempts	45	45
Average Per Rush	5.5	4.6
Average Per Game	248.0	207.0
TDs Rushing	2	1
PASSING YARDAGE	239	41
Comp-Att-Int	20-27-1	2-9-1
Average Per Pass	8.9	4.6
Average Per Catch	11.9	20.5
Average Per Game	239.0	41.0
TDs Passing	5	0
TOTAL OFFENSE	487	248
Total Plays	72	54
Average Per Play	6.8	4.6
Average Per Game	487.0	248.0
KICK RETURNS: #-Yards	2-39	8-132
PUNT RETURNS: #-Yards	4-76	0-0
NT RETURNS: #-Yards	1-22	1-0
KICK RETURN AVERAGE	19.5	16.5
PUNT RETURN AVERAGE	19.0	0.0
NT RETURN AVERAGE	22.0	0.0
FUMBLES-LOST	0-0	3-0
PENALTIES-Yards	4-25	5-45
Average Per Game	25.0	45.0
PUNTS-Yards	1-35	45.0 7-285
Average Per Punt	35.0	40.7
Net punt average	35.0	29.9
KICKOFFS-Yards		
	9-555	2-122
Average Per Kick	61.7	61.0
Net kick average TIME OF POSSESSION/Gar	44.2	41.5
		32:21
3RD-DOWN Conversions	5/9	4/14
3rd-Down Pct	56%	29%
4TH-DOWN Conversions	1/1	0/2
4th-Down Pct	100%	0%
SACKS BY-Yards	3-21	1-2
VISC YARDS	0	0
FOUCHDOWNS SCORED	7	1
FIELD GOALS-ATTEMPTS	1-1	0-0
ON-SIDE KICKS	0-0	0-0
RED-ZONE SCORES	(5-5) 100%	. ,
RED-ZONE TOUCHDOWNS	. ,	
PAT-ATTEMPTS ATTENDANCE	(6-7) 86% 22643	(1-1) 1009 0
Games/Avg Per Game Neutral Site Games	1/22643	0/0 0/0
SCORE BY QTRS. 1st	<u>2nd 3rd 4t</u>	<u>h OT To</u>
Wake Forest 16	21 14 0	-

2017 WAKE FOREST FOOTBALL GAME NOTES 2017 INDIVIDUAL STATISTICS

RUSHING	GP	Att	Gain	Loss	Net	Avg	TD	Long	Avg/G
Arkeem Byrd saiah Robinson	1 1	7 12	75 49	0 0	75 49	10.7 4.1	0 0	51 12	75.0 49.0
ohn Wolford	1	6	47	0	47	7.8	1	12	47.0
ade Carney	1	10	42	3	39	3.9	0	8	39.0
Cendall Hinton Aatt Colburn II	1 1	6 2	24 12	2 0	22 12	3.7 6.0	1 0	7 8	22.0 12.0
lamie Newman	1	1	5	0	5	5.0	Ő	5	5.0
EAM	1	1	0	1	-1	-1.0	0	0	-1.0
otal)pponents	1 1	45 45	254 244	6 37	248 207	5.5 4.6	2 1	51 58	248.0 207.0
PASSING	G	Effic	C-A	A-I Po	et Y	'ds TD	Lna	Avg/G	
ohn Wolford	1	199.25	11-15	-0 73	.3 1	07 3	26	107.0	
Cendall Hinton Iamie Newman	1 1	300.20 16.80	7-8 2-4			24 2 8 0		124.0	
otal	1	202.13	20-27			8 U 139 5		8.0 239.0	
pponents	1	38.27	2-9			41 0		41.0	
ECEIVING	G	No.	Yds	Avg	TD	Long	Avg/G		
abari Hines	1 1	5	39 55	7.8	0 2	15	39.0		
ireg Dortch am Serigne	1	4 2	55 34	13.8 17.0	2	42 26	55.0 34.0		
Chuck Wade, Jr.	1	2	24	12.0	0	14	24.0		
Alex Bachman	1	1	29	29.0	1	29	29.0		
Scotty Washingt Cortez Lewis	on 1 1	1 1	28 9	28.0 9.0	0 0	28 9	28.0 9.0		
Cade Carney	1	1	7	7.0	0	7	7.0		
Aatt Colburn II	1	1	6	6.0	0	6	6.0		
)avis Johnson saiah Robinson	1 1	1	5 3	5.0 3.0	0 0	5	5.0		
otal	1	20	239	3.0 11.9	5	3 42	3.0 239.0		
pponents	1	2	41	20.5	0	30	41.0		
OTAL OFFENSE		Plays	Rush	Pass	Total	Avg/G			
ohn Wolford Cendall Hinton	1 1	21 14	47 22	107 124	154 146	154.0 146.0			
Arkeem Byrd	1	7	75	0	75	75.0			
saiah Robinson	1	12	49	0	49	49.0			
Cade Carney	1	10	39	0	39	39.0			
lamie Newman Aatt Colburn II	1 1	5 2	5 12	8 0	13 12	13.0 12.0			
EAM	1	1	-1	0	-1	-1.0			
otal	1	72	248	239	487	487.0			
)pponents	1	54	207	41	248	248.0			
CORING Greg Dortch	TD		Kick 0-0	Rush 0-0	Rcv 0	Pass 0-0	DXP	Saf 0	Points
am Serigne	2		0-0	0-0	0	0-0	0	0	1
/like Weaver	C	1-1	6-7	0-0	0	0-0	0	0	9
Iohn Wolford	1		0-0	0-0	0	0-0	0	0	1
Alex Bachman Cendall Hinton	1		0-0 0-0	0-0 0-0	0 0	0-0 0-0	0 0	0 0	1
otal	7	1-1	6-7	0-0	0	0-0	0	0	5
)pponents	1	0-0	1-1	0-0	0	0-0	0	0	
PUNTING	No		ls Av 35 35		ig 1 15	T<u>B</u>FC 0 1	120 5	5 0 + E 0	Blkd
om iviaggio otal			35 35 35 35		15 15	0 1 0 1	1	0	0 0
)pponents		7 28			53	0 2	0	1	Ö
(ICKOFFS	No)B Retr	1	Net	YdLn
Aike Weaver	7		39 62		1	0			
Ben Brown Total	2 9		6 58 55 61		0 1	0 132	2 4	4.2	20
)pponents	2		22 61		0	0 39		1.5	23

11000/1011011	(==)	
Numbers in (parentheses) indicate field goal was made. B=blocked	

ALL PURPOSE	GP	Rush	Rec	PR	KOR	IR	Total	Avg/G
Greg Dortch	1	0	55	76	25	0	156	156.0
Arkeem Byrd	1	75	0	0	14	0	89	89.0
Isaiah Robinson	1	49	3	0	0	0	52	52.0
John Wolford	1	47	0	0	0	0	47	47.0
Cade Carney	1	39	7	0	0	0	46	46.0
Tabari Hines	1	0	39	0	0	0	39	39.0
Cam Serigne	1	0	34	0	0	0	34	34.0
Alex Bachman	1	0	29	0	0	0	29	29.0
Scotty Washingt	on 1	0	28	0	0	0	28	28.0
Chuck Wade, Jr.	1	0	24	0	0	0	24	24.0
Justin Strnad	1	0	0	0	0	22	22	22.0
Kendall Hinton	1	22	0	0	0	0	22	22.0
Matt Colburn II	1	12	6	0	0	0	18	18.0
Cortez Lewis	1	0	9	0	0	0	9	9.0
Davis Johnson	1	0	5	0	0	0	5	5.0
Jamie Newman	1	5	0	0	0	0	5	5.0
TEAM	1	-1	0	0	0	0	-1	-1.0
Total	1	248	239	76	39	22	624	624.0
Opponents	1	207	41	0	132	0	380	380.0
PUNT RETURN	s	No.	Yds	Avg	TD	Long		
Greg Dortch		4	76	19.0	0	29		
Total		4	76	19.0	0	29		
Opponents		0	0	0.0	0	0		
KICK RETURNS		No.	Yds	Avg	TD	Long		
Greg Dortch		1	25	25.0	0	25		
Arkeem Byrd		1	14	14.0	0	14		
Total		2	39	19.5	0	25		
Opponents		8	132	16.5	0	21		
INTERCEPTION	S	No.	Yds	Avg	TD	Long		
Justin Strnad		1	22	22.0	0	22		
Total		1	22	22.0	0	22		
Opponents		1	0	0.0	0	0		
FUMBLE RETU	RNS	No.	Yds	Avg	TD	Long		
Total		0	0	0.0	0	Ō		
Opponents		0	0	0.0	0			

2017 GAME-BY-GAME STATISTICS

	PRESBY	BC	USU	APP	FSU	CLEM	GT	LOU	ND	CUSE	NCSU	DUKE
Total Offense	487											
	248											
Plays	72											
	54											
Rushing Yds.	248											
	207											
Passing Yds.	239											
	41											
Passes C-A-I	20-27-1											
	2-9-1											
Comp. Pct.	74.1											
	22.2											
1st Downs	28											
	12											
Field Goals	1-1											
	0-0											
Punting	1-35.0											
	7-40.7											
Time of Poss.	27:39											
	32:21											
3rd Downs	5-9											
	4-14											
Turnovers	1											
	1											
Penalties	4-25											
	5-45											
Punt Returns	4-19.0											
	0-0.0											
Kickoff Returns	2-19.5									-	-	
	8-16.5											
Sacks By Defense	3-21											
	1-2											

Wake Forest totals on top; Opponents on bottom.

2017 STARTING LINEUPS

					OFFE	NSE					
	QB	RB	TE	WR	WR	WR	LT	LG	С	RG	RT
PRESBYTERIAN	Wolford	Carney	Serigne	Washington	Hines	Wade	Herron	Haynes	Anderson	Osterhage	Benzinger
					DEFE	NSE					
	DE	DT	NT	DE	ILB	ILB	ROV	CB	FS	SS	CB
PRESBYTERIAN	Ejiofor	Rodney	Yarbary	Dunn	Jab. Williams	Dawson	Kemp	Henderson	Glenn	Bates	Bassey

2017 MISCELLANEOUS STATISTICS

WAKE FOREST BIG PLAYS (35+ YARDS) ay Opp Otr Player(s) Yards Play Rush Presbyterian Byrd 51 3 42* Pass Presbyterian 2 Dortch from Hinton * Play resulted in a touchdown. **OPPONENT BIG PLAYS (35+ YARDS)** Yards Play Opp Otr Player(s) Marable Presbyterian Rush 58 4 * Play resulted in a touchdown. THIRD DOWN ATTEMPTS BY DISTANCE Yards WFU Pct. Opp. Pct. 1-2 2-2 100.0 1-3 33.3 3-4 2-4 50.0 0-0 0.0 5-9 1-3 33.0 2-5 40.0 10+ 0-0 0.0 1-6 16.7 Total 5-9 55.6 4-14 28.6 FOURTH DOWN ATTEMPTS BY DISTANCE Opp. **Y**ards WFU Pct. Pct. 100.0 0-1 0.0 1-2 1-1 3-4 0-0 0.0 0-0 0.0 5-9 0-0 0.0 0-1 0.0 10 +0-0 0.0 0-0 0.0 Total 1-1 100.0 0-2 0.0 LONGEST CONVERSIONS Wake Forest Wake Forest Opponent Opponent PRESBYTERIAN 3-5 (3) 3-11 (3) 4 - 1(4)None at Boston College UTAH STATE at Appalachian State FLORIDA STATE at Clemson at Georgia Tech LOUISVILLE at Notre Dame at Syracuse NC STATE

DUKE

WAKE FOREST SCORING DRIVES

Game	Qtr	Pts	Plays	Yds	TOP	How
Presbyterian	1	6	5	33	1:30	Serigne 8yd pass from Wolford (kick failed)
Presbyterian	1	7	6	63	1:41	Serigne 26 yd pass from Wolford
Presbyterian	1	3	15	71	5:00	Weaver 22 yd FG
Presbyterian	2	7	6	33	1:52	Wolford 2 yd run
Presbyterian	2	7	1	7	0:07	Dortch 7 yd pass from Wolford
Presbyterian	2	7	5	75	2:07	Dortch 42 yd pass from Hinton
Presbyterian	3	7	8	81	3:09	Bachman 29 yd pass from Hinton
Presbyterian	3	7	9	88	2:54	Hinton 1 yd run

WAKE FOREST'S LONGEST PLAYS OF THE SEASON

Rush: 51, Arkeem Byrd vs. Presbyterian (Aug. 31) Rushing Touchdown: 2, John Wolford vs. Presbyterian (Aug. 31) Pass: 42, Greg Dortch from Kendall Hinton vs. Presbyterian (Aug. 31) Passing Touchdown: 42, Greg Dortch from Kendall Hinton vs. Presbyterian (Aug. 31) Punt Return: 29, Greg Dortch vs. Presbyterian (Aug. 31) Kick Return: 25, Greg Dortch vs. Presbyterian (Aug. 31) Interception Return: 22, Justin Strnad vs. Presbyterian (Aug. 31) Fumble Return: -Punt: 35, Dom Maggio vs. Presbyterian (Aug. 31) Field Goal: 22, Mike Weaver vs. Presbyterian (Aug. 31)

Player	G	Rec.	Targ.	%TT	Yds	TD
Hines	1	5	6	22.2	39	0
Dortch	1	4	5	18.5	55	2
Wade	1	2	3	11.1	24	0
Lewis	1	1	3	11.1	9	0
Serigne	1	2	2	7.4	34	2
Bachman	1	1	1	0.4	29	1

1 0

0

0

0

0

0

0

5

28

7

6

5

3

0

0

239

04

0.0

0

RECEIVERS TARGETED

Wad Lewi Serig Bach Washington 0.4 Carnev 0.4 Colburn 0.4 Johnson 0.4 1 Robinson 0.4 1 0 0.4 Claude

0

Sriraman

Throw Away

TEAM 20 27 %TT = Percentage of total targets



2017 PARTICIPATION CHART

No. Name	GP/GS	PRES	BC	USU	APP	FSU	CLEM	GT	LOU	ND	CUSE	NCSU	DUKE	TOTAL
70 Anderson, R	1/1	C (48)											20112	48
17 Bachman, A	1/0	wr (30)												30
18 Basham, C	1/0	dl (31)												31
21 Bassey, E	1/1	CB (44)												44
54 Bateman, E	1/0	dl (10)												10
3 Bates, J	1/1	SS (48)												48
73 Benzinger, J	1/1	RT (65)												65
97 Brown, B	1/0	st (2)												2
5 Byrd, A	1/0	rb (25)												25
51 Calhoun, C	1/0	dl (31)												31
36 Carney, C	1/1	RB (21)												21
88 Claude, S	1/0	wr (19)												19
22 Colburn, M	1/0	rb (18)												18
87 Cole, T	1/0	te (20)												20
20 Davis, C	1/0	db (15)												15
50 Dawson, G	1/1	LB (34)												34
52 Diemel, D	1/1	LS (9)												9
37 Dillon, T	1/0	st (6)												6
89 Dortch, G	1/0	wr (27)												27
14 Dunn, W 53 Ejiofor, D	1/1	DE (29)												29
86 Freudenthal,	1/1	DE (28) te (44)												28 44
71 Gilliam, N	J 1/0 1/0	ol (33)												33
2 Glenn, C	1/1	FS (40)												40
13 Grate, M	1/0	db (14)												14
74 Haynes, P	1/1	LG (47)												47
4 Henderson, A		CB (45)												45
75 Herron, J	1/1	LT (39)												39
1 Hines, T	1/1	WR (36)												36
2 Hinton, K	1/0	qb (24)												24
83 Johnson, D	1/0	wr (17)												17
90 Kamara, S	1/0	dl (23)												23
34 Kemp, D	1/1	LB (49)												49
15 Lewis, C	1/0	wr (30)												30
44 Liverpool. L	1/0	ol (17)												17
48 Maggio, D	1/1	P (9)												9
79 Maginn, S	1/0	ol (17)												17
12 Masterson, L		db (31)												31
35 Mays, L	1/0	lb (19)												19
44 McNeil, K	1/0	st (1)												1
63 Nash, J	1/0	ol (35)												35
12 Newman, J	1/0	qb (17)												17
68 Osterhage, P		RG (59)												59
41 Pike, D 21 Bobinson J	1/0 1/0	te (18) rb (17)												18 17
21 Robinson, I 93 Rodney, Z	1/0 1/1	rb (17) DT (30)												17 30
85 Serigne, C	1/1	TE (37)												30
42 Simpson, J	1/0	lb (14)												14
25 Sriraman, J	1/0	wr (17)												17
23 Strnad, J	1/0	lb (29)												29
60 Suhren, T	1/0	ol (18)												18
46 Taylor, D	1/0	lb (17)												17
24 Taylor, J	1/0	db (25)												25
9 Wade, C	1/1	WR (49)												49
7 Washington,		WR (33)												33
58 Watson, T	1/0	ol (26)												26
7 Weaver, M	1/1	K (15)												15
6 Williams, Jak		LB (37)												37
30 Williams, Ja		lb (22)												22
10 Wolford, J	1/1	QB (33)												33
48 Yarbary, W	1/1	DT (35)												35
56 Young, D	1/0	dl (13)												13
Starters in all CA	APS // s	st = played	d only on s	special tean	ns // =	did not play	// $inj = mis$	ssed gam	e due to inju	ıry // sus	sp = misse	d game due	e to suspension	



2017 — Recorded three total tackles (one solo) against Presbyterian (Aug. 31) ...

BASHAM'S CAREER DEFENSIVE STATS

	G-GS	S-A-Tot	TFL-Yds	Sk-Yds	Int-Yds	PBU	FF-FR
2017	1-0	5-0-5	0-0	0-0	0-0	0	0-0
Career	1-0	5-0-5	0-0	0-0	0-0	0	0-0

BASHAM'S GAME-BY-GAME DEFENSIVE STATS

S-A-Tot TFL-Yds Sk-Yds Int-Yds PBU FF-FR 2017 Opp 8/31 Presbyterian 5-0-5 0-0 0-0 0-0 0 0-0



Westlake Village, Calif. Oaks Christian

Fr. • 6-5 • 275

Roanoke, Va.

Northside




2017 — Had one catch, a 29-yard touchdown reception, in the season-opener against Presbyterian (Aug. 31)...

BACHMAN'S CAREER RECEIVING STATS

	G-GS	Rec	Yds	Avg	TD	Lg/Opponent
2015	11-0	1	8	8.0	0	8/Elon
2016	13-11	23	248	10.8	1	62/at Duke
2017	1-0	1	29	29.0	1	29/Presbyterian
Career	25-11	25	285	11.4	2	62/at Duke

BACHMAN'S GAME-BY-GAME RECEIVING STATS

2015	Opponent	Rec	Yds	Avg	TD	TD Yds
9/3	Elon	1	8	8.0	0	
9/12	at Syracuse	0	0	0	0	
9/19	at Army	0	0	0	0	
9/26	at Indiana	0	0	0	0	
10/3	Florida State	0	0	0	0	
10/10	at Boston Col.	0	0	0	0	
10/17	at UNC	0	0	0	0	
10/24	NC State	0	0	0	0	
10/30	Louisville	0	0	0	0	
11/14	at Notre Dame		-DNP-			
11/21	at Clemson	0	0	0	0	
11/28	Duke	0	0	0	0	
2016	Opponent	Rec	Yds	Avg	TD	TD Yds
2016 9/1	Opponent Tulane	Rec 2	Yds 17	Avg 8.5	TD 0	TD Yds
						TD Yds
9/1	Tulane	2	17	8.5	0	TD Yds -7
9/1 9/10	Tulane at Duke	2 1	17 62	8.5 62.0	0 0	
9/1 9/10 9/17	Tulane at Duke Delaware	2 1 3	17 62 17	8.5 62.0 5.7	0 0 1	
9/1 9/10 9/17 9/24	Tulane at Duke Delaware at Indiana	2 1 3 1	17 62 17 14	8.5 62.0 5.7 14.0	0 0 1 0	
9/1 9/10 9/17 9/24 10/1	Tulane at Duke Delaware at Indiana at NC State	2 1 3 1 1	17 62 17 14 2	8.5 62.0 5.7 14.0 2.0	0 0 1 0 0	
9/1 9/10 9/17 9/24 10/1 10/8	Tulane at Duke Delaware at Indiana at NC State Syracuse	2 1 3 1 1 2	17 62 17 14 2 6	8.5 62.0 5.7 14.0 2.0 3.0	0 0 1 0 0 0	
9/1 9/10 9/17 9/24 10/1 10/8 10/15	Tulane at Duke Delaware at Indiana at NC State Syracuse at Florida State	2 1 3 1 1 2 0	17 62 17 14 2 6 0	8.5 62.0 5.7 14.0 2.0 3.0 0.0	0 0 1 0 0 0 0	
9/1 9/10 9/17 9/24 10/1 10/8 10/15 10/29	Tulane at Duke Delaware at Indiana at NC State Syracuse at Florida State Army West Point	2 1 3 1 1 2 0 6	17 62 17 14 2 6 0 51	8.5 62.0 5.7 14.0 2.0 3.0 0.0 8.5	0 0 1 0 0 0 0 0	
9/1 9/10 9/17 9/24 10/1 10/8 10/15 10/29 11/5	Tulane at Duke Delaware at Indiana at NC State Syracuse at Florida State Army West Point Virginia	2 1 3 1 1 2 0 6 2	17 62 17 14 2 6 0 51 19	8.5 62.0 5.7 14.0 2.0 3.0 0.0 8.5 8.5	0 0 1 0 0 0 0 0 0	
9/1 9/10 9/17 9/24 10/1 10/8 10/15 10/29 11/5 11/12	Tulane at Duke Delaware at Indiana at NC State Syracuse at Florida State Army West Point Virginia at Louisville	2 1 3 1 1 2 0 6 2 3	17 62 17 14 2 6 0 51 19 37	8.5 62.0 5.7 14.0 2.0 3.0 0.0 8.5 8.5 12.3	0 0 1 0 0 0 0 0 0 0 0	



2017 — Recorded five tackles and a forced fumble against Presbyterian (Aug. 31)...

BATES' CAREER DEFENSIVE STATS

	G-GS	S-A-Tot	TFL-Yds	Sk-Yds	Int-Yds	PBU	FF-FR
2016	13-11	70-30-100	3.5-7	0-0	5-158	4	1-0
2017	1-1	5-0-5	0-0	0-0	0-0	0	1-0
Career	14-12	75-30-105	3.5-7	0-0	5-158	4	2-0

BATES' GAME-BY-GAME DEFENSIVE STATS

2016	Орр	S-A-Tot	TFL-Yds	Sk-Yds	Int-Yds	PBU	FF-FR
9/1	Tulane	7-1-8	0-0	0-0	0-0	0	0-0
9/10	at Duke	5-1-6	0-0	0-0	0-0	0	0-0
9/17	Delaware	3-1-4	0-0	0-0	0-0	0	0-0
9/24	at Indiana	7-1-8	0-0	0-0	2-94	0	0-0
10/1	at NC State	10-5-15	1.0-2	0-0	0-0	0	0-0
10/8	Syracuse	4-0-4	0-0	0-0	0-0	0	0-0
10/15	at Florida St.	3-5-8	0-0	0-0	1-0	0	0-0
10/29	Army	4-2-6	0-0	0-0	1-25	0	0-0
11/5	Virginia	3-1-4	0-0	0-0	1-39	1	0-0
11/12	at Louisville	8-5-13	0-0	0-0	0-0	0	1 -0
11/19	Clemson	6- 6 -12	0.5-1	0-0	0-0	1	0-0
11/26	Boston Colleg	e 5-0-5	1.0 -3	0-0	0-0	2	0-0
12/27	vs. Temple	5-27	1.0 -1	0-0	0-0	0	0-0

2017	Орр	S-A-Tot	TFL-Yds	Sk-Yds	Int-Yds	PBU	FF-FR
8/31	Presbyterian	5-0-5	0-0	0-0	0-0	0	1-0



2017 — Rushed for a team-high 75 yards on seven carries, including a 51-yard run, against Presbyterian (Aug. 31)...

BYRD'S CAREER RUSHING STATS

	G-GS	Car	Yds	Avg	TD	Lg/Opponent
2016	1-0	7	75	10.7	0	51/Presbyterian
Career	1-0	7	75	10.7	0	51/Presbyterian

BYRD'S GAME-BY-GAME RUSHING STATS

2017	Opponent	Att	Yds	Avg	TD	TD Yds
8/31	Presbyterian	7	75	10.7	0	

CHRIS CALHOUN FENSIVE LINE Jr. • 6-4 • 250 • 2VL

Alpharetta, Ga.

Centennial



2017 — Recorded three total tackles (one solo) against Presbyterian (Aug. 31) ...

CALHOUN'S CAREER DEFENSIVE STATS

	G-GS	S-A-Tot	TFL-Yds	Sk-Yds	Int-Yds	PBU	FF-FR
2015	12-4	11-9-20	4.0-10	0-0	1-4	1	0-0
2016	13-0	6-6-12	1.0-2	1.0-2	0-0	1	0-0
2017	1-0	1-2-3	0-0	0-0	0-0	0	0-0
Career	26-4	18-17-35	5.0-12	1.0-2	1-4	2	0-0

CALHOUN'S GAME-BY-GAME DEFENSIVE STATS

2015	Орр	S-A-Tot	TFL-Yds	Sk-Yds	Int-Yds	PBU	FF-FR
9/3	Elon	0-1-1	0-0	0-0	0-0	0	0-0
9/12	at Syracuse	0-1-1	0-0	0-0	0-0	0	0-0
9/19	at Army	3-2-5	1.5 -2	0-0	0-0	0	0-0
9/26	Indiana	0-1-1	0-0	0-0	0-0	0	0-0
10/3	Florida State	0-1-1	0-0	0-0	0-0	0	0-0
10/10	at Boston Col.	1-0-1	0-0	0-0	0-0	0	0-0
10/17	at UNC	2-0-2	1.0-2	0-0	0-0	0	0-0
10/24	NC State	0-1-1	0-0	0-0	0-0	1	0-0
10/30	Louisville	2-1-3	0-0	0-0	0-0	0	0-0
11/14	at Notre Dame	e O-1-1	0.5-1	0-0	0-0	0	0-0
11/21	at Clemson	2-0-2	1.0- 5	0-0	1-4	0	0-0
11/28	Duke	0-1-1	0-0	0-0	0-0	0	0-0
2016	Орр	S-A-Tot	TFL-Yds	Sk-Yds	Int-Yds	PBU	FF-FR
9/1	Tulane	3-0-3	0-0	0-0	0-0	0	0-0
9/10	at Duke	1-1-2	0-0	0-0	0-0	0	0-0
9/17	Delaware	0-0-0	0-0	0-0	0-0	1	0-0
9/24	at Indiana	0-1-1	0-0	0-0	0-0	0	0-0
10/1	at NC State	0-1-1	0-0	0-0	0-0	0	0-0
10/8	Syracuse	0-0-0	0-0	0-0	0-0	0	0-0
10/15	at Florida St.	0-0-0	0-0	0-0	0-0	0	0-0
10/29	Army	1-1-2	0-0	0-0	0-0	0	0-0
11/5	Virginia	0-0-0	0-0	0-0	0-0	0	0-0
11/12	at Louisville	0-1-1	0-0	0-0	0-0	0	0-0
11/19	Clemson	0-1-1	0-0	0-0	0-0	0	0-0
11/26	Boston College	e 1-0-1	1.0-2	1.0-2	0-0	0	0-0
12/27	vs. Temple	0-0-0	0-0	0-0	0-0	0	0-0
2017	Орр	S-A-Tot	TFL-Yds	Sk-Yds	Int-Yds	PBU	FF-FR
8/31	Presbyterian	1-2-3	0-0	0-0	0-0	0	0-0

017	Opp	S-A-lot	IFL-Yds	Sk-Yds	Int-Yds	PBO	FF-FR
/31	Presbyterian	1-2-3	0-0	0-0	0-0	0	0-0

CADE CARNFY RUNNING BACK So. • 5-11 • 215 • 1VL



Advance, N.C. Davidson Day

2017 — Had 10 carries for 39 yards and one reception for seven yards against Presbyterian (Aug. 31)...

CARNEY'S CAREER RUSHING STATS

	G-GS	Car	Yds	Avg	TD	Lg/Opponent
2016	10-10	156	589	3.8	6	55/Duke
2017	1-1	10	39	3.9	0	8/Presbyterian
Career	11-11	166	628	3.8	6	55/Duke

1

13

13.0 0

--

CARNEY'S GAME-BY-GAME RUSHING STATS

2016	Opponent	Att	Yds	Avg	TD	TD Yds
9/1	Tulane	7	21	3.0	0	
9/10	at Duke	17	108	6.4	3	63
9/17	Delaware		-INJ-			
9/24	at Indiana		-INJ-			
10/1	at NC State		-INJ-			
10/8	Syracuse	29	104	3.6	1	3
10/15	at Florida State	10	33	3.3	0	
10/29	Army West Point	4	13	3.2	0	
11/5	Virginia	23	87	3.8	0	
11/12	at Louisville	17	50	2.9	0	
11/19	Clemson	18	59	3.3	1	1
11/26	Boston College	14	43	3.1	0	
12/27	vs. Temple	17	71	4.2	1	11
2017	Opponent	Att	Yds	Avg	TD	TD Yds
8/31	Presbyterian	10	39	3.9	0	

CARNEY'S CAREER RECEIVING STATS

7.0

6.2 0

CARNEY'S GAME-BY-GAME RECEIVING STATS

Rec Yds

2

2

1

1

0

2

1

0

Rec Yds

0

13

9

-IN.I-

-INJ-

-INJ-

6

2

7

15

0

17

5

0

Lg/Opponent

7/Presbyterian

TD

0

0

0

0

Avg

6.5 0

4.5 0

6.0

20

35 0

15.0

0.0 0

8.5 0

50

0.0 0

Avg TD TD Yds

7.0 0 TD Yds

--

15/Virginia

15/Virginia

Yds Avg TD

74 62 0

7

G-GS

2016 10-10

2017 1-1

2016

9/1

9/10

9/17

9/24

10/1

10/8

10/15

10/29

11/5

11/12

11/19

11/26

12/27

2017

8/31

STEVEN

Career 11-11

Rec

12

13 81

Opponent

Tulane

at Duke

Delaware

at Indiana

Svracuse

Virginia

Clemson

vs. Temple

Opponent

Presbyterian

at Louisville

Boston College

at NC State

at Florida State

Army West Point 2

9/24 at Indiana 0 0 0.0 0 ---10/1at NC State 0 0.0 Ο Ο ---10/8 Svracuse 0 Ο 0.0 Ο ---10/15 at Florida State 1 14.0 0 14 ---10/29 Army West Point 0 0 0.0 0 ---11/5 Virginia 0 0.0 0 0 ---11/12 at Louisville 0 0 0.0 0 ---11/190 Clemson Ο 00 Ο ---11/26 Boston College 0 0 0.0 0 ---12/27 vs. Temple -DNP-2017 TD__TD Yds Rec Avg Opponent Yds 8/31 Presbyterian 0 0 0.0 0



9/17

Delaware

2017 — Had two carries for 12 yards and one reception for six yards against Presbyterian (Aug. 31) ...

COLBURN'S CAREER RUSHING STATS

	G-GS	Car	Yds	Avg	TD	Lg/Opponent
2015	10-3	66	239	3.6	1	21/Indiana
2016	13-3	151	626	4.1	2	29/at Duke
2017	1-0	2	12	6.0	0	8/Presbyterian
Career	24-6	219	877	4.0	3	29/at Duke

COLBURN'S GAME-BY-GAME RUSHING STATS

2015	Opponent	Att	Yds	Avg	TD	TD Yds
9/3	Elon	12	38	3.2	1	2
9/12	at Syracuse	1	-1	-1.0	0	
9/19	at Army	4	15	3.8	0	
9/26	Indiana	3	29	9.7	0	
10/3	Florida State	11	51	4.6	0	
10/10	at Boston Col.	12	37	3.1	0	
10/17	at UNC	1	4	4.0	0	
10/24	NC State	8	31	3.9	0	
10/30	Louisville	11	24	2.2	0	
11/14	at Notre Dame		-DNP-			
11/21	at Clemson	3	11	3.7	0	
11/28	Duke		-DNP-			
2016	Opponent	Att	Yds	Avg	TD	TD Yds
9/1	Tulane	11	23	2.1	0	
9/10	at Duke	8	54	6.8	0	
9/17	Delaware	24	118	4.9	1	1
9/24	at Indiana	29	103	3.6	0	
10/1	at NC State	10	39	3.9	0	
10/8	Syracuse	5	24	4.8	0	
10/15	at Florida State	3	16	5.3	0	
10/29	Army West Point	8	40	5.0	0	
11/5	Virginia	11	46	4.2	0	
11/12	at Louisville	11	27	2.5	0	
11/19	Clemson	10	38	3.8	0	
11/26	Boston College	7	38	5.4	0	
12/27	vs. Temple	14	60	4.3	1	3
2017	Opponent	Att	Yds	Avg	TD	TD Yds
8/31	Presbyterian	2	12	6.0	0	

18

COLBURN'S CAREER RECEIVING STATS

	G-GS	Rec	Yds	Avg	TD	Lg/Opponent
2015	10-3	0	0	0.0	0	
2016	13-3	13	143	11.0	0	21/vs. Temple
2017	1-0	1	6	6.0	0	6/Presbyterian
Career	24-6	14	149	10.6	0	21/vs. Temple

COLBURN'S GAME-BY-GAME RECEIVING STATS

2016	Opponent	Rec	Yds	Avg	TD	TD Yds
9/1	Tulane	2	29	14.5	0	
9/10	at Duke	0	0	0.0	0	
9/17	Delaware	2	27	13.5	0	
9/24	at Indiana	3	28	9.3	0	
10/1	at NC State	1	-1	-1.0	0	
10/8	Syracuse	0	0	0.0	0	
10/15	at Florida State	0	0	0.0	0	
10/29	Army West Point	2	20	10.0	0	
11/5	Virginia	0	0	0.0	0	
11/12	at Louisville	1	15	15.0	0	
11/19	Clemson	1	4	4.0	0	
11/26	Boston College	0	0	0.0	0	
12/27	vs. Temple	1	21	21.0	0	
2017	Opponent	Rec	Yds	Avg	TD	TD Yds
8/31	Presbyterian	1	6	6.0	0	

GRANT DAWSON NEBACKER R-Sr. • 6-1 • 225 • 3VL Winston-Salem, N.C. Reagan



2017 — Recorded one tackle against Presbyterian (Aug. 31)...

DAWSON'S CAREER DEFENSIVE STATS

	G-GS	S-A-Tot	TFL-Yds	Sk-Yds	Int-Yds	PBU	FF-FR
2014	12-0	6-9-15	0.5-2	0-0	0-0	1	0-0
2015	12-0	6-10-16	0-0	0-0	0-0	0	0-0
2016	13-3	21-14-35	2.5-4	0-0	1-6	1	0-0
2017	1-1	1-0-1	0-0	0-0	0-0	0	0-0
Career	38-4	34-33-67	3.0-6	0-0	1-6	2	0-0

DAWSON'S GAME-BY-GAME DEFENSIVE STATS

2014	Орр	S-A-Tot	TFL-Yds	Sk-Yds	Int-Yds	PBU	FF-FR
8/28	at ULM	0-1-1	0-0	0-0	0-0	0	0-0
9/6	Gardner-Webb	1-0-1	0-0	0-0	0-0	0	0-0
9/13	at Utah State	0-2-2	0-0	0-0	0-0	1	0-0
9/20	Army	0-0-0	0-0	0-0	0-0	0	0-0
9/27	at Louisville	1-0-1	0-0	0-0	0-0	0	0-0
10/4	at Florida State	e 0-1-1	0-0	0-0	0-0	0	0-0
10/18	Syracuse	1-2-3	0.5-2	0-0	0-0	0	0-0
10/25	Boston College	e O-1-1	0-0	0-0	0-0	0	0-0
11/6	Clemson	2-1-3	0-0	0-0	0-0	0	0-0
11/15	at NC State	1-0-1	0-0	0-0	0-0	0	0-0
11/22	Virginia Tech	0-1-1	0-0	0-0	0-0	0	0-0
11/29	at Duke	0-0-0	0-0	0-0	0-0	0	0-0
2015	Орр	S-A-Tot	TFL-Yds	Sk-Yds	Int-Yds	PBU	FF-FR
9/3	Elon	0-1-1	0-0	0-0	0-0	0	0-0
9/12	at Syracuse	0-0-0	0-0	0-0	0-0	0	0-0
9/19	at Army	0-1-1	0-0	0-0	0-0	0	0-0
9/26	Indiana	2- 4-6	0-0	0-0	0-0	0	0-0
10/2	Florida State	0-1-1	0-0	0-0	0-0	0	0-0
10/10	Boston College	e 0-0-0	0-0	0-0	0-0	0	0-0
10/17	at UNC	2-1-3	0-0	0-0	0-0	0	0-0
10/24	NC State	0-0-0	0-0	0-0	0-0	0	0-0

WIDE RECEIVER R-So. • 6-2 • 195 • 1VL Miami, Fla. Champagnat Catholic	

2017 — Appeared but did not record any stats against Presbyterian (Aug. 31)...

CLAUDE'S CAREER RECEIVING STATS

	G-GS	Rec	Yds	Avg	TD	Lg/Opponent
2016	12-0	2	27	13.5	0	14/Florida State
2017	1-0	0	0	0	0	
Career	13-0	2	27	13.5	0	14/Florida State

CLAUDE'S GAME-BY-GAME RECEIVING STATS

2016	Opponent	Rec	Yds	Avg	TD	TD Yds
9/1	Tulane	0	0	0.0	0	
9/10	at Duke	0	0	0.0	0	

@DemonDeacons

DUNN'S GAME-BY-GAME DEFENSIVE STATS

10/30	Louisville	1-1-2	0-0	0-0	0-0	0	0-0
11/14	at Notre Dam	e 0-0-0	0-0	0-0	0-0	0	0-0
11/21	at Clemson	1-1-2	0-0	0-0	0-0	0	0-0
11/28	Duke	0-0-0	0-0	0-0	0-0	0	0-0
2016	Орр	S-A-Tot	TFL-Yds	Sk-Yds	Int-Yds	PBU	FF-FR
9/1	Tulane	1-3-4	0-0	0-0	0-0	0	0-0
9/10	at Duke	2-3-5	0.5-0	0-0	0-0	1	0-0
9/17	Delaware	3-0-3	0-0	0-0	0-0	0	0-0
9/24	at Indiana	2-2-4	0-0	0-0	1-6	0	0-0
10/1	at NC State	1-3-4	0-0	0-0	0-0	0	0-0
10/8	Syracuse	0-0-0	0-0	0-0	0-0	0	0-0
10/15	at Florida St.	1-0-1	0-0	0-0	0-0	0	0-0
10/29	Army	4 -1-5	0-0	0-0	0-0	0	0-0
11/5	Virginia	2-1-3	1.0-1	0-0	0-0	0	0-0
11/12	at Louisville	0-0-0	0-0	0-0	0-0	0	0-0
11/19	Clemson	2-0-2	0-0	0-0	0-0	0	0-0
11/26	Boston Colleg	e 2-1-3	0-0	0-0	0-0	0	0-0
12/27	vs. Temple	1-0-1	1.0-3	0-0	0-0	0	0-0
2017	Орр	S-A-Tot	TFL-Yds	Sk-Yds	Int-Yds	PBU	FF-FR
8/31	Presbyterian	1-0-1	0-0	0-0	0-0	0	0-0





2017 — Had four catches for 55 yards and two touchdowns against Presbyterian (Aug. 31), including a 42 yard touchdown reception. Returned four punts for 76 yards and one kickoff fo 25 yards to account for 156 all-purpose yards...

DORTCH'S CAREER RECEIVING STATS

	G-GS	Rec	Yds	Avg	TD	Lg/Opponent
2017	1-0	4	55	13.8	2	42/Presbyterian
Career	1-0	4	55	13.8	2	42/Presbyterian

DORTCH'S GAME-BY-GAME RECEIVING STATS

2017	Opponent	Rec	Yds	Avg	TD	TD Yds
8/31	Presbyterian	4	55	13.8	2	7, 42



2017 — Started, but did not record any stats, against Presbyterian (Aug. 31)...

DUNN'S CAREER DEFENSIVE STATS

	G-GS	S-A-Tot	TFL-Yds	Sk-Yds	Int-Yds	PBU	FF-FR
2014	12-12	17-26-43	7.5-14	0.5-0	0-0	2	2-0
2015	12-12	18-17-35	7.5-25	1.0-7	0-0	0	1-0
2016	13-13	23-9-32	6.0-15	2.5-12	0-0	0	0-1
2-17	1-1	0-0-0	0-0	0-0	0-0	0	0-0
Career	38-38	60-52-112	21.0-54	4.0-19	0-0	2	3-1

2014 Opp S-A-Tot TFL-Yds Sk-Yds Int-Yds PBU FF-FR 8/28 at ULM 1-5-6 0.5-2 0-0 0-0 0 0-0 9/13 at Utah State 0-5-5 1.0-0 0-0 0-0 0 0 0 9/20 Army 5-3-8 2.5-5 0-0 0-0 0 1-0 9/27 at Louisville 3-0-3 0-0 0-0 0 0 0 0 10/4 at Florida State 0-0-0 0								
9/6 Gardner-Webb 0-0 0-0 0-0 0-0 0-0 0-0 0-0 9/20 at Utah State 0-5-5 1.0-0 0-0 0-0 0-0 0-0 9/20 9/20 Army 5-3-8 2.5-5 0-0 <td< th=""><th>2014</th><th>Орр</th><th>S-A-Tot</th><th></th><th>Sk-Yds</th><th>Int-Yds</th><th>PBU</th><th>FF-FR</th></td<>	2014	Орр	S-A-Tot		Sk-Yds	Int-Yds	PBU	FF-FR
9/13 at Utah State 0.5-5 1.0-0 0-0 0-0 0-0 0-0 9/20 Army 5-3-8 2.5-5 0-0 0-0 0 1-0 9/27 at Louisville 3-0-3 0-0 0-0 0-0 0	8/28	at ULM	1- 5 -6	0.5-2	0-0	0-0	0	0-0
9/20 Army 5-3-8 2.5-5 0-0 0-0 0 1-0 9/27 at Louisville 3-0-3 0-0 0-0 0-0 0<	9/6	Gardner-Webl	0-0-0	0-0	0-0	0-0	0	0-0
9/27 at Louisville 3-0-3 0-0 0-0 0-0 0 1-0 10/4 at Florida State 0-0 0-0 0-0 0-0 0 0 0-0 10/4 at Florida State 0-0 0-0 0-0 1 0-0 10/15 Syracuse 3-3-6 1.0-3 0-0 0 1 0-0 10/25 Boston College 1-3-4 0.5-2 0-0 0-0 1 0-0 11/5 at NC State 1-2-3 0.5-0 0-0 0 0-0 11/29 at NC State 1-2-1 0-0 0-0 0 0 0-0 2015 Opp S-A-Tot TFL-Yds Sk-Yds Int-Yds PBU FF-FR 9/3 Elon 0-0-0 0-0 0 0 0 0 9/12 at Syracuse 1-0-1 0-0 0 0 0 0 0 0 0 0 0 0 0 0 <td>9/13</td> <td>at Utah State</td> <td>0-5-5</td> <td>1.0-0</td> <td>0-0</td> <td>0-0</td> <td>0</td> <td>0-0</td>	9/13	at Utah State	0- 5 -5	1.0-0	0-0	0-0	0	0-0
10/4 at Florida State 0-0-0 0-0 0-0 0-0 0 0 0 0 0 0 0 0 0 0 0 0 1 0-0 10/18 Syracuse 3:3:6 1.0:3 0:0 0:0 1 0.0 11/6 Clemson 0-2-2 0.5:0 0:0 0 0 0 0 11/15 at KC State 1-2:3 0.5:0 0:0 0 <td>9/20</td> <td>Army</td> <td>5-3-8</td> <td>2.5-5</td> <td>0-0</td> <td>0-0</td> <td>0</td> <td>1-0</td>	9/20	Army	5-3- 8	2.5 -5	0-0	0-0	0	1 -0
10/18 Syracuse 3-3-6 1.0-3 0-0 0-0 1 0-0 10/25 Boston College 1-3-4 0.5-2 0-0 0-0 1 0-0 11/6 Clemson 0-2-2 0.5-0 0-0 0-0 0 0-0 11/15 at NC State 1-2-3 0.5-0 0.5-0 0-0 0 0-0 11/22 Virginia Tech 1-0-1 0-0 0-0 0 0 0-0 2015 Opp S-A-Tot TFL-Yds Sk-Yds Int-Yds PBU FF-FR 9/3 Elon 0-0-0 0-0 0-0 0 0 0 9/12 at Syracuse 1-0-1 1-0-7 1-0-7 0-0 0 0 0 9/13 at Army 1-2-3 1.5 0-0 0 0 0 0 0 0 0 0 0 0 0 0 0 0 0 0 0 0	9/27	at Louisville	3-0-3	0-0	0-0	0-0	0	1 -0
10/25 Boston College 1-3-4 0.5-2 0-0 0-0 1 0-0 11/6 Clemson 0-2-2 0.5-0 0-0 0-0 0 0-0 11/15 at NC State 1-2-3 0.5-0 0.5-0 0-0 0 0-0 11/22 Virginia Tech 1-0-1 0-0 0-0 0-0 0 0-0 2015 Opp S-A-Tot TFL-Yds Sk-Yds Int-Yds PBU FF-FR 9/3 Elon 0-0-0 0-0 0-0 0 0 0-0 9/12 at Syracuse 1-0-1 0-0 0-0 0 0 0-0 9/13 at Army 1-2-3 1-5 0-0 0-0 0 0-0 9/19 at Army 1-3-4 0.5-1 0-0 0 0-0 0 0-0 10/17 at UNC 1-3-4 0-5 0-0 0 0 0 0 0 0 0 0 0	10/4	at Florida Stat	e 0-0-0	0-0	0-0	0-0	0	0-0
11/6 Clemson 0-2-2 0.5-0 0-0 0-0 0-0 11/15 at NC State 1-2-3 0.5-0 0.5-0 0-0 0 0-0 11/15 at NC State 1-2-3 0.5-0 0.5-0 0-0 0 0-0 11/22 Virginia Tech 1-0-1 0-0 0-0 0-0 0 0-0 11/29 at Duke 2-3-5 0-0 0-0 0-0 0 0-0 2015 Opp S-A-Tot TFL-Yds Sk-Yds Int-Yds PBU FF-FR 9/3 Elon 0-0-0 0	10/18	Syracuse	3-3-6	1.0-3	0-0	0-0	1	0-0
11/15 at NC State 1-2-3 0.5-0 0.5-0 0-0 0 0-0 11/22 Virginia Tech 1-0-1 0-0 0-0 0-0 0 0-0 11/23 at Duke 2-3-5 0-0 0-0 0-0 0 0-0 2015 Opp S-A-Tot TFL-Yds Sk-Yds Int-Yds PBU FF-FR 9/3 Elon 0-0-0 0-0 0-0 0-0 0 0-0 9/19 at Army 1-2-3 1-5 0-0 0-0 0 0-0 9/26 Indiana 1-3-4 0.5-1 0-0 0-0 0 0-0 10/12 Florida State 1-0-1 1.0-7 1.0-7 0-0 0 0 0-0 10/10 Boston Col. 3-1-4 1.0-2 0-0 0 0 0-0 10/14 at Notre Dame 0-2-2 0.5-1 0-0 0 0 0 0 0 0 0	10/25	Boston Colleg	e 1-3-4	0.5-2	0-0	0-0	1	0-0
11/22 Virginia Tech 1-0-1 0-0 0-0 0-0 0 0-0 11/29 at Duke 2-3-5 0-0 0-0 0-0 0 0-0 2015 Opp S-A-Tot TFL-Yds Sk-Yds Int-Yds PBU FF-FR 9/3 Elon 0-0-0 0-0 0-0 0-0 0 0 0-0 9/12 at Syracuse 1-0-1 0-0 0-0 0 0 0-0 9/19 at Army 1-2-3 1-5 0-0 0-0 0 0-0 10/2 Florida State 1-0-1 1.0-7 1.0-7 0-0 0 0-0 10/17 at UNC 1-3-4 0-5 0-0 0 0 0-0 10/10 Boston Col. 3-1-4 1.0-7 1.0-7 0-0 0 0 0 0 0 0 0 0 0 0 0 0 0 0 0 0 0	11/6	Clemson	0-2-2	0.5-0	0-0	0-0	0	0-0
11/29 at Duke 2-3-5 0-0 0-0 0-0 0 0-0 2015 Opp S-A-Tot TFL-Yds Sk-Yds Int-Yds PBU FF-FR 9/3 Elon 0-0-0 0-0 0-0 0-0 0 0-0 9/12 at Syracuse 1-0-1 0-0 0-0 0-0 0 0-0 9/12 at Syracuse 1-0-1 0-0 0-0 0 0 0-0 9/12 at Syracuse 1-0-1 1.0-7 1.0-7 0-0 0 0-0 9/12 harmy 1-2-3 1.5 0-0 0-0 0 0-0 9/16 Indiana 1-3-4 0.5-1 0-0 0-0 0 0-0 10/17 at UNC 1-3-4 0.0-0 0-0 0 <td>11/15</td> <td>at NC State</td> <td>1-2-3</td> <td>0.5-0</td> <td>0.5-0</td> <td>0-0</td> <td>0</td> <td>0-0</td>	11/15	at NC State	1-2-3	0.5-0	0.5-0	0-0	0	0-0
2015 Opp S-A-Tot TFL-Yds Sk-Yds Int-Yds PBU FF-FR 9/3 Elon 0-0-0 0-0	11/22	Virginia Tech	1-0-1	0-0	0-0	0-0	0	0-0
9/3 Elon 0-0-0 0-0<	11/29	at Duke	2-3-5	0-0	0-0	0-0	0	0-0
9/12 at Syracuse 1-0-1 0-0 0-0 0-0 0 0-0 9/19 at Army 1-2-3 1-5 0-0 0-0 0 0-0 9/26 Indiana 1-3-4 0.5-1 0-0 0-0 0 0-0 10/2 Florida State 1-0-1 1.0-7 1.0-7 0-0 0 0 0-0 10/10 Boston Col. 3-1-4 1.0-5 0-0 0-0 <	2015	Орр	S-A-Tot	TFL-Yds	Sk-Yds	Int-Yds	PBU	FF-FR
9/19 at Army 1-2-3 1-5 0-0 0-0 0 0-0 9/26 Indiana 1-3-4 0.5-1 0-0 0-0 0 0-0 10/2 Florida State 1-0-1 1.0-7 1.0-7 0-0 0 0-0 10/10 Boston Col. 3-1-4 1.0-5 0-0 0-0 0 0-0 10/17 at UNC 1-3-4 0-0 0-0 0-0 0 0-0 10/24 NC State 1-2-3 1.0-2 0-0 0-0 0 0-0 10/30 Louisville 0-0-0 0-0 0 0 0 0-0 11/14 at Notre Dame 0-2-2 0.5-1 0-0 0 0 0 0 11/28 Duke 6-1-7 1.0-2 0-0 0 0 0 0 11/28 Duke 6-1-7 1.0-1 0-0 0 0 0 0 0 0 0	9/3	Elon	0-0-0	0-0	0-0	0-0	0	0-0
9/26 Indiana 1-3-4 0.5-1 0-0 0-0 0 0-0 10/2 Florida State 1-0-1 1.0-7 1.0-7 0-0 0 0-0 10/10 Boston Col. 3-1-4 1.0-5 0-0 0-0 0 0-0 10/17 at UNC 1-3-4 0-0 0-0 0-0 0 0-0 10/17 at UNC 1-3-4 0-0 0-0 0-0 0 0-0 10/17 at UNC 1-3-4 0-0 0-0 0-0 0 0-0 10/17 at UNC 1-3-4 0-0 0-0 0-0 0 0 0-0 10/12 NC State 1-2-2 0.5-1 0-0 0 0 0-0 11/14 at Netre Dame 0-2-2 0.5-1 0-0 0 0 0-0 11/28 Duke 6-1-7 1.0-5 1.0-5 0-0 0 0-0 9/10 at Duke 1-1-2 </td <td>9/12</td> <td>at Syracuse</td> <td>1-0-1</td> <td>0-0</td> <td>0-0</td> <td>0-0</td> <td>0</td> <td>0-0</td>	9/12	at Syracuse	1-0-1	0-0	0-0	0-0	0	0-0
10/2 Florida State 1-0-1 1.0-7 1.0-7 0-0 0 0-0 10/10 Boston Col. 3-1-4 1.0-5 0-0 0-0 0 1-0 10/17 at UNC 1-3-4 0-0 0-0 0-0 0 0-0 10/17 at UNC 1-3-4 0-0 0-0 0-0 0 0-0 10/24 NC State 1-2-3 1.0-2 0-0 0-0 0 0-0 10/30 Louisville 0-0-0 0-0 0-0 0 0 0-0 11/14 at Notre Dame 0-2-2 0.5-1 0-0 0 0 0-0 11/21 at Clemson 3-3-6 1.5-2 0-0 0 0 0-0 11/28 Duke 6-1-7 1.0-5 1.0-5 0-0 0 0-0 9/10 at Duke 1-1-2 1.0-5 1.0-5 0-0 0 0-0 9/17 Delaware 1-1-2	9/19	at Army	1-2-3	1-5	0-0	0-0	0	0-0
10/10 Boston Col. 3-1-4 1.0-5 0-0 0-0 0 1-0 10/17 at UNC 1-3-4 0-0 0-0 0-0 0 0-0 10/24 NC State 1-2-3 1.0-2 0-0 0-0 0 0-0 10/30 Louisville 0-0-0 0-0 0-0 0 0 0-0 10/30 Louisville 0-0-0 0-0 0-0 0 0 0-0 10/14 at Clemson 3-3-6 1.5-2 0-0 0-0 0 0-0 11/21 at Clemson 3-3-6 1.5-2 0-0 0-0 0 0-0 11/28 Duke 6-1-7 1.0-2 0-0 0 0 0-0 9/1 Tulane 6-1-7 1.0-5 1.0-5 0-0 0 0 0 9/17 Delaware 1-1-2 1.0-5 1.0-5 0-0 0 0 0 9/17 Delaware	9/26	Indiana	1-3-4	0.5-1	0-0	0-0	0	0-0
10/17 at UNC 1-3-4 0-0 0-0 0-0 0 0-0 10/24 NC State 1-2-3 1.0-2 0-0 0-0 0 0-0 10/30 Louisville 0-0-0 0-0 0-0 0-0 0 0-0 11/14 at Notre Dame 0-2-2 0.5-1 0-0 0-0 0 0-0 11/21 at Clemson 3-3-6 1.5-2 0-0 0-0 0 0-0 11/28 Duke 6-1-7 1.0-2 0-0 0-0 0 0-0 2016 Opp S-A-Tot TFL-Yds Sk-Yds Int-Yds PBU FF-FR 9/1 Tulane 6-1-7 1.0-1 0-0 0 0 0 9/10 at Indiana 3-1-4 1.5-1 0-0 0 0 0 0 9/17 Delaware 1-2-3 0.5-4 0.5-4 0-0 0 0 0 10/1 at NC State	10/2	Florida State	1-0-1	1.0 -7	1.0-7	0-0	0	0-0
10/24 NC State 1-2-3 1.0-2 0-0 0-0 0 0-0 10/30 Louisville 0-0 0-0 0-0 0-0 0-0 0-0 0-0 11/14 at Notre Dame 0-2-2 0.5-1 0-0 0-0 0 0-0 11/21 at Clemson 3-3-6 1.5-2 0-0 0-0 0 0-0 11/28 Duke 6-1-7 1.0-2 0-0 0-0 0 0-0 2016 Opp S-A-Tot TFL-Yds Sk-Yds Int-Yds PBU FF-FR 9/1 Tulane 6-1-7 1.0-1 0-0 0 0 0-0 9/10 at Duke 1-1-2 1.0-5 1.0-5 0 0 0 0 9/17 Delaware 1-1-2 1.0-5 1.0-0 0 0 0 0 0 0 0 0 0 0 0 0 0 0 0 0	10/10	Boston Col.	3-1-4	1.0-5	0-0	0-0	0	1-0
10/30 Louisville 0-0-0 0-0 0-0-0	10/17	at UNC	1-3-4	0-0	0-0	0-0	0	0-0
11/14 at Notre Dame 0-2-2 0.5-1 0-0 0-0 0 0-0 11/21 at Clemson 3-3-6 1.5-2 0-0 0-0 0 0-0 11/28 Duke 6-1-7 1.0-2 0-0 0-0 0 0-0 2016 Opp S-A-Tot TFL-Yds Sk-Yds Int-Yds PBU FF-FR 9/1 Tulane 6-1-7 1.0-1 0-0 0 0 0 9/10 at Duke 1-1-2 1.0-5 1.0-5 0-0 0 0 0 9/17 Delaware 1-1-2 1.0-5 1.0-0 0-0 0 0 0 9/24 at Indiana 3-1-4 1.5-1 0-0 0 0 0 0 10/13 at Rostase 0-0-0 0 0 0 0 0 0 10/15 at Indiana 3-1-4 1.5-1 0-0 0 0 0 0 <td< td=""><td>10/24</td><td>NC State</td><td>1-2-3</td><td>1.0-2</td><td>0-0</td><td>0-0</td><td>0</td><td>0-0</td></td<>	10/24	NC State	1-2-3	1.0-2	0-0	0-0	0	0-0
11/21 at Clemson 3-3-6 1.5-2 0-0 0-0 0 0-0 11/28 Duke 6-1-7 1.0-2 0-0 0-0 0 0-0 2016 Opp S-A-Tot TFL-Yds Sk-Yds Int-Yds PBU FF-FR 9/1 Tulane 6-1-7 1.0-1 0-0 0 0 0-0 9/10 at Duke 1-1-2 1.0-5 1.0-5 0-0 0 0 0-0 9/17 Delaware 1-1-2 0-0 0-0 0 0 0-0 9/24 at Indiana 3-1-4 1.5-1 0-0 0-0 0 0-0 10/1 at KC State 0-0-0 0-0 0-0 0 0-0 10/15 at Florida St. 0-1-1 0-0 0-0 0 0-0 10/29 Army 3-0-3 0-0 0-0 0 0 0-1 11/2 at Louisville 3-0-3 0-0 0	10/30	Louisville	0-0-0	0-0	0-0	0-0	0	0-0
11/28 Duke 6-1-7 1.0-2 0-0 0-0 0 0-0 2016 Opp S-A-Tot TFL-Yds Sk-Yds Int-Yds PBU FF-FR 9/1 Tulane 6-1-7 1.0-1 0-0 0-0 0 0-0 9/10 at Duke 1-1-2 1.0-5 1.0-5 0.0 0 0-0 9/17 Delaware 1-1-2 1.0-5 1.0-5 0.0 0 0 0-0 9/14 at Indiana 3-1-4 1.5-1 0-0 0-0 0 0-0 0 0 0-0 10/1 at NC State 0-0 0-0 0-0 0 0 0 0 0-0 10/15 at Florida St. 0-1-1 0-0 0-0 0	11/14	at Notre Dame	e 0-2-2	0.5-1	0-0	0-0	0	0-0
2016 Opp S-A-Tot TFL-Yds Sk-Yds Int-Yds PBU FF-FR 9/1 Tulane 6-1-7 1.0-1 0-0 0-0 0 0-0 9/10 at Duke 1-1-2 1.0-5 1.0-5 0.0 0 0-0 9/17 Delaware 1-1-2 1.0-5 1.0-5 0.0 0 0 0 9/17 Delaware 1-1-2 0.0 0-0 0.0 0 <td< td=""><td>11/21</td><td>at Clemson</td><td>3-3-6</td><td>1.5-2</td><td>0-0</td><td>0-0</td><td>0</td><td>0-0</td></td<>	11/21	at Clemson	3-3-6	1.5-2	0-0	0-0	0	0-0
9/1 Tulane 6-1-7 1.0-1 0-0 0-0 0 0-0 9/17 9/10 at Duke 1-1-2 1.0-5 1.0 -5 0-0 0 0-0 9/17 Delaware 1-1-2 1.0-5 1.0 -5 0-0 0 0-0 9/17 Delaware 1-1-2 0-0 0-0 0-0 0 0-0 9/24 at Indiana 3-1-4 1.5-1 0-0 0-0 0 0-0 0 0-0 10/1 at NC State 0-0-0 0-0 0 0-0 10/1 at Rorida St. 0-1-1 0-0 0-0 0 0-0 10/1 at Florida St. 0-1-1 1.0-3 1.0-3 0	11/28	Duke	6 -1-7	1.0-2	0-0	0-0	0	0-0
9/10 at Duke 1-1-2 1.0-5 1.0-5 0-0 0 0-0 9/17 Delaware 1-1-2 0-0 0-0 0-0 0 0-0 9/24 at Indiana 3-1-4 1.5-1 0-0 0-0 0 0-0 10/1 at NC State 0-00 0-0 0-0 0 0-0 10/8 Syracuse 1-2-3 0.5-4 0.5-4 0-0 0 0-0 10/15 at Florida St. 0-1-1 0-0 0-0 0 0 0-0 10/29 Army 3-0.3 0-0 0-0 0 0 0-0 11/5 Virginia 1-0-1 1.0-3 1.0-3 0-0 0 0 11/12 at Louisville 3-0.3 0-0 0.0 0 0 0 11/12 at Louisville 3-0.3 0-0 0.0 0 0 0 11/12 Boston College 1-0-1 0-0	2016	Орр	S-A-Tot	TFL-Yds	Sk-Yds	Int-Yds	PBU	FF-FR
9/17 Delaware 1-1-2 0-0 0-0 0-0 0 0-0 9/24 at Indiana 3-1-4 1.5-1 0-0 0-0 0 0-0 10/1 at NC State 0-0-0 0-0 0-0 0-0 0 0-0 10/8 Syracuse 1-2-3 0.5-4 0.5-4 0-0 0 0-0 10/15 at Florida St. 0-1-1 0-0 0-0 0 0 0-0 10/29 Army 3-0-3 0-0 0-0 0 0 0-0 11/15 Virginia 1-0-1 1.0-3 1.0-3 0-0 0 0-0 11/12 at Louisville 3-0-3 0-0 0.0 0 0-1 11/12 Gemson 3-2-5 1.0-1 0-0 0.0 0 0-0 11/26 Boston College 1-0-1 0-0 0.0 0 0 0-0 12/27 vs. Temple 0-0-0 0-0	9/1	Tulane	6 -1-7	1.0-1	0-0	0-0	0	0-0
9/24 at Indiana 3-1-4 1.5-1 0-0 0-0 0 0-0 10/1 at NC State 0-0-0 0-0 0-0 0-0 0-0 0-0 10/8 Syracuse 1-2-3 0.5-4 0.5-4 0-0 0 0-0 10/15 at Florida St. 0-1-1 0-0 0-0 0-0 0 0-0 10/29 Army 3-0-3 0-0 0-0 0 0 0-0 11/5 Virginia 1-0-1 1.0-3 1.0-3 0-0 0 0 0-0 11/12 at Louisville 3-0-3 0-0 0-0 0 0 0-1 11/19 Clemson 3-2-5 1.0-1 0-0 0 0 0-0 12/27 vs. Temple 0-0-0 0-0 0 0 0 0 2017 Opp S-A-Tot TFL-Yds Sk-Yds Int-Yds PBU FF-FR	9/10	at Duke	1-1-2	1.0-5	1.0 -5	0-0	0	0-0
10/1 at NC State 0-0-0 0-0 0-0-0 0-0 0-0 0-0 10/8 Syracuse 1-2-3 0.5-4 0.5-4 0-0 0 0-0 10/15 at Florida St. 0-1-1 0-0 0-0 0-0 0 0-0 10/15 at Florida St. 0-1-1 0-0 0-0 0-0 0 0-0 10/29 Army 3-0-3 0-0 0-0 0 0 0-0 11/12 at Louisville 3-0-3 0-0 0-0 0 0 0-1 11/12 at Louisville 3-0-3 0-0 0-0 0 0 0 11/12 at Louisville 3-0-3 0-0 0-0 0 0 0 11/12 demson 3-2-5 1.0-1 0-0 0-0 0 0 0 11/26 Boston College 1-0-1 0-0 0-0 0-0 0 0 0 0 0 0 0<	9/17	Delaware	1-1-2	0-0	0-0	0-0	0	0-0
10/8 Syracuse 1-2-3 0.5-4 0.5-4 0-0 0 0-0 10/15 at Florida St. 0-1-1 0-0 0-0 0-0 0 0-0 10/29 Army 3-0-3 0-0 0-0 0-0 0 0-0 11/5 Virginia 1-0-1 1.0-3 1.0 -3 0-0 0 0-0 11/12 at Louisville 3-0-3 0-0 0-0 0 0-1 11/12 at Louisville 3-0-3 0-0 0-0 0 0-1 11/12 at Louisville 3-0-3 0-0 0-0 0 0-1 11/19 Clemson 3-2-5 1.0-1 0-0 0-0 0 0-1 11/26 Boston College 1-0-1 0-0 0-0 0-0 0 0-0 1/2/27 vs. Temple 0-0-0 0-0 0-0 0-0 0 0 0-0 2017 Opp S-A-Tot TFL-Yds Sk-Yds Int-Yds P	9/24	at Indiana	3-1-4	1.5-1	0-0	0-0	0	0-0
10/15 at Florida St. 0-1-1 0-0 0-0 0-0 0 0-0 10/29 Army 3-0-3 0-0 0-0 0-0 0 0-0 11/5 Virginia 1-0-1 1.0-3 1.0 -3 0-0 0 0-0 11/12 at Louisville 3-0-3 0-0 0-0 0 0-1 11/12 at Louisville 3-0-3 0-0 0-0 0 0-1 11/19 Clemson 3-2-5 1.0-1 0-0 0-0 0 0-1 11/26 Boston College 1-0-1 0-0 0-0 0 0-0 1/2/2 12/27 vs. Temple 0-0-0 0-0 0-0 0 0-0 2017 Opp S-A-Tot TFL-Yds Sk-Yds Int-Yds PBU FF-FR	10/1	at NC State	0-0-0	0-0	0-0	0-0	0	0-0
10/29 Army 3-0-3 0-0 0-0 0-0 0 0-0 11/5 Virginia 1-0-1 1.0-3 1.0 -3 0.0 0 0-0 11/12 at Louisville 3-0-3 0-0 0-0 0.0 0 0-1 11/12 at Louisville 3-0-3 0-0 0-0 0.0 0 0-1 11/19 Clemson 3-2-5 1.0-1 0-0 0-0 0 0-0 11/26 Boston College 1-0-1 0-0 0-0 0 0-0 1.0-3 12/27 vs. Temple 0-0-0 0-0 0 0-0 0 0-0 2017 Opp S-A-Tot TFL-Yds Sk-Yds Int-Yds PBU FF-FR	10/8	Syracuse	1-2-3	0.5-4	0.5-4	0-0	0	0-0
11/5 Virginia 1-0-1 1.0-3 1.0-3 0-0 0 0-0 11/12 at Louisville 3-0-3 0-0 0-0 0.0 0 0-1 11/19 Clemson 3-2-5 1.0-1 0-0 0-0 0 0-0 11/26 Boston College 1-0-1 0-0 0-0 0 0-0 12/27 vs. Temple 0-0-0 0-0 0 0-0 0 0-0 2017 Opp S-A-Tot TFL-Yds Sk-Yds Int-Yds PBU FF-FR	10/15	at Florida St.	0-1-1	0-0	0-0	0-0	0	0-0
11/12 at Louisville 3-0-3 0-0 0-0 0.0 0 0-1 11/19 Clemson 3-2-5 1.0-1 0-0 0-0 0 0-0 11/19 Clemson 3-2-5 1.0-1 0-0 0-0 0 0-0 11/26 Boston College 1-0-1 0-0 0-0 0 0-0 12/27 vs. Temple 0-0-0 0-0 0-0 0 0-0 2017 Opp S-A-Tot TFL-Yds Sk-Yds Int-Yds PBU FF-FR	10/29	Army	3-0-3	0-0	0-0	0-0	0	0-0
11/19 Clemson 3-2-5 1.0-1 0-0 0-0 0 0-0 11/26 Boston College 1-0-1 0-0 0-0 0-0 0 0-0 12/27 vs. Temple 0-0-0 0-0 0-0 0-0 0 0-0 2017 Opp S-A-Tot TFL-Yds Sk-Yds Int-Yds PBU FF-FR	11/5	Virginia	1-0-1	1.0-3	1.0 -3	0-0	0	0-0
11/26 Boston College 1-0-1 0-0 0-0 0-0 0-0 0-0 12/27 12/27 vs. Temple 0-0-0 0-0 0-0 0-0 0 0-0 0 0-0 0 0-0 0 0-0 0 0-0 0 0 0-0 0 0 0-0 0 0 0-0 0 0 0-0 0 0 0-0 0	11/12	at Louisville	3-0-3	0-0	0-0	0.0	0	0-1
12/27 vs. Temple 0-0-0 0-0 0-0 0 0-0 2017 Opp S-A-Tot TFL-Yds Sk-Yds Int-Yds PBU FF-FR	11/19	Clemson	3-2-5	1.0-1	0-0	0-0	0	0-0
2017 Opp S-A-Tot TFL-Yds Sk-Yds Int-Yds PBU FF-FR	11/26	Boston Colleg	e 1-0-1	0-0	0-0	0-0	0	0-0
				0-0	0-0	0-0	0	0-0
8/31 Presbyterian 0-0-0 0-0 0-0 0-0 0-0 0-0	2017	Орр	S-A-Tot	TFL-Yds	Sk-Yds	Int-Yds	PBU	FF-FR
	8/31	Presbyterian	0-0-0	0-0	0-0	0-0	0	0-0



2017 — Recorded four tackles, three tackles for loss and one sack against Presbyterian (Aug. 31) ..

EJIOFOR'S CAREER DEFENSIVE STATS

	G-GS	S-A-Tot	TFL-Yds	Sk-Yds	Int-Yds	PBU	FF-FR
2014	10-0	10-2-12	2.0-11	2.0-11	0-0	1	0-0
2015	7-6	13-15-28	7.5-38	4.5-32	0-0	0	0-0
2016	13-13	30-20-50	17.0-113	10.5-93	1-1	4	2-2
2017	1-1	3-1-4	3.0-4	1.0-1	0-0	0	0-0
Career	31-20	56-38-94	29.5-166	18.0-137	1-1	5	2-2

EJIOFOR'S GAME-BY-GAME DEFENSIVE STATS

2014	Орр	S-A-Tot	TFL-Yds	Sk-Yds	Int-Yds	PBU	FF-FR
8/28	at ULM	1-0-1	0-0	0-0	0-0	0	0-0
9/6	Gardner-Webb) 1-0-1	0-0	0-0	0-0	0	0-0
9/13	at Utah State	0-2-2	0-0	0-0	0-0	0	0-0

19

9/20 Army 0-0-0 0-0 0-0 0-0 0 0-0 9/27 at Louisville 1-0-1 1.0-7 1.0-7 0-0 0 0-0 at Florida State 4-0-4 1 0-4 0-0 0-0 10/41 0-4 1 10/18 Svracuse 0-0-0 0-0 0-0 0-0 0 0-0 10/25 Boston College 1-0-1 0-0 0-0 0-0 0 0-0 11/6Clemson 1-0-1 0-0 0-0 0-0 0 0-0 11/15 at NC State 1-0-1 0-0 0-0 0 0-0 0-0 11/22 Virginia Tech -IN.I-11/29 at Duke -IN.I-S-A-Tot TFL-Yds Sk-Yds Int-Yds PBU FF-FR 2015 Opp 9/3 Elon -INJ-9/12 -INJat Svracuse -IN.I-9/19 at Armv 9/26 Indiana -INJ-10/3 Florida State -INJ-10/10 at Boston Col. 3-3-6 1.0-10 1.0-10 0-0 0 0-0 10/17 at UNC 0-0-0 0-0 0-0 0-0 0-0 0 10/24 NC State 3-2-5 1.5-11 1.0-9 0-0 0 0-0 10/30 Louisvile 1-4-5 2.0-10 1.5-10 0-0 0 0-0 11/14 at Notre Dame 4-2-6 2.5-6 1.0-3 0-0 0 0-0 11/21 at Clemson 0-3-3 0.5-1 0-0 0-0 0 0-0 11/28 Duke 2-1-3 0-0 0-0 0-0 0 0-0 S-A-Tot TFL-Yds Sk-Yds PBU FF-FR 2016 Орр Int-Yds 9/1 Tulane 2-2-4 1.5-8 0.5-3 0-0 0 0-0 9/10 at Duke **4**-3-7 **4.0-18 3.0**-12 0-0 0 2-1 Delaware 9/17 2-1-3 1.0-11 1.0-11 0-0 0 0-0 9/24 at Indiana 1-1-2 0.5-1 0-0 0-0 2 0-0 at NC State 10/1 3-1-4 2.0-8 1.0-4 0-0 0 0-0 10/8 Syracuse 4-0-4 1.0-13 1.0-13 0-0 0 0-0 10/15 at Florida St. 3-2-5 1.5-11 1.0-10 0-0 1 0-0 10/29 3-0-3 1.0-1 0-0 0-0 0 0-**1** Armv 0.5-6 11/5 Virginia 0-3-3 0.5-6 0-0 0 0-0 2-2-4 1.0-9 11/12 at Louisville 1.0-9 0-0 0 0-0 11/19 Clemson 1-2-3 0-0 0-0 0-0 0 0-0 11/26 Boston College 1-1-2 1.0-14 1.0-14 0-0 1 0-0 12/27 vs. Temple 4-2-6 2.0-13 0.5-11 0 0-0 1-1

20<u>17 Opp</u> S-A-Tot TFL-Yds Sk-Yds Int-Yds PBU FF-FR Presbyterian 3-1-4 3.0-4 1.0-1 0-0 0-0 0 8/31





Stephenson

2017 — Recorded a team hihg six tackles against Presbyterian (Aug. 31), including four solo tackles...

GLENN'S CAREER DEFENSIVE STATS

	G-GS	S-A-Tot	TFL-Yds	Sk-Yds	Int-Yds	PBU	FF-FR
2015	10-0	24-14-38	0.5-2	0-0	1-0	1	0-0
2016	9-1	26-9-35	1.0-1	0-0	1-41	0	1-4
2017	1-1	4-2-6	0-0	0-0	0-0	0	0-0
Career	20-2	54-25-79	1.5-3	0-0	2-41	1	1-4

GLENN'S GAME-BY-GAME DEFENSIVE STATS

2015	Орр	S-A-Tot	TFL-Yds	Sk-Yds	Int-Yds	PBU	FF-FR
9/3	Elon	4-1-5	0-0	0-0	0-0	1	0-0
9/12	at Syracuse	1-0-1	0-0	0-0	0-0	0	0-0
9/19	at Army	0-0-0	0-0	0-0	0-0	0	0-0
9/26	Indiana	4- 6-10	0-0	0-0	0-0	0	0-0
10/3	Florida State	3-4-7	0.5-2	0-0	0-0	0	0-0
10/10	at Boston Col.	0-1-1	0-0	0-0	1 -0	0	0-0
10/17	at UNC		-INJ-				
10/24	NC State		-INJ-				
10/30	Louisville	4-2-6	0-0	0-0	0-0	0	0-0
11/14	at Notre Dame	9 3-0-3	0-0	0-0	0-0	0	0-0

@DemonDeacons

WAKEFORESTSPORTS.COM -

11/21 11/28	at Clemson Duke	3-0-3 2-0-2	0-0 0-0	0-0 0-0	0-0 0-0	0 0	0-0 0-0
2016	Орр	S-A-Tot	TFL-Yds	Sk-Yds	Int-Yds	PBU	FF-FR
9/1	Tulane	4-2-6	0-0	0-0	0-0	0	0-0
9/10	at Duke	1-0-1	0-0	0-0	0-0	0	0-1
9/17	Delaware	0-0-0	0-0	0-0	0-0	0	0-0
9/24	at Indiana		-INJ-				
10/1	at NC State	2-3-5	0-0	0-0	0-0	0	0-0
10/8	Syracuse	2-1-3	0-0	0-0	0-0	0	0-1
10/15	at Florida St.	4-0-4	0-0	0-0	0-0	0	0-0
10/29	Army	6 -1-7	1.0 -1	0-0	0-0	0	0-1
11/5	Virginia	3-1-4	0-0	0-0	1-41	0	0-1
11/12	at Louisville		-INJ-				
11/19	Clemson		-INJ-				
11/26	Boston Colleg	e 4-1-5	0-0	0-0	0-0	0	0-0
12/27	vs. Temple		-INJ-				
2017	Орр	S-A-Tot	TFL-Yds	Sk-Yds	Int-Yds	PBU	FF-FR
8/31	Presbyterian	4-2-6	0-0	0-0	0-0	0	0-0



2017 — Started and recorded one pass breakup against Presbyte-

rian (Aug. 31) ...

HENDERSON'S CAREER DEFENSIVE STATS

	G-GS	S-A-Tot	TFL-Yds	Sk-Yds	Int-Yds	PBU	FF-FR
2016	10-9	13-7-20	0-0	0-0	1-0	9	0-1
2017	1-1	0-0-0	0-0	0-0	0-0	1	0-0
Career	11-10	13-7-20	0-0	0-0	1-0	10	0-1

HENDERSON'S GAME-BY-GAME DEFENSIVE STATS

2016	Орр	S-A-Tot	TFL-Yds	Sk-Yds	Int-Yds	PBU	FF-FR
9/1	Tulane	0-0-0	0-0	0-0	0-0	1	0-0
9/10	at Duke		-INJ-				
9/17	Delaware	0-0-0	0-0	0-0	0-0	2	0-0
9/24	at Indiana	3 -0-3	0-0	0-0	0-0	2	0-0
10/1	at NC State	1-1-2	0-0	0-0	0-0	1	0-0
10/8	Syracuse	3 -1-4	0-0	0-0	1 -0	0	0-0
10/15	at Florida St.		-INJ-				
10/29	Army		-INJ-				
11/5	Virginia	1- 2 -3	0-0	0-0	0-0	0	0-0
11/12	at Louisville	0-0-0	0-0	0-0	0-0	0	0-1
11/19	Clemson	2-0-2	0-0	0-0	0-0	2	0-0
11/26	Boston College	e 1-1-2	0-0	0-0	0-0	0	0-0
12/27	vs. Temple	2- 2-4	0-0	0-0	0-0	1	0-0

2017 Opp S-A-Tot TFL-Yds Sk-Yds Int-Yds PBU FF-FR 8/31 Presbyterian 0-0-0 0-0 0-0 0-0 0-0 1



2017 — Had a team-high five receptions for 39 yards against Presbyterian (Aug. 31)...

	G-GS	Rec	Yds	Avg	TD	Lg/Opponent
2015	12-11	32	366	11.4	3	58/Louisville
2016	13-7	38	447	11.8	3	48/Army
2017	1-1	5	39	7.8	0	15/Presbyterian
Career	26-19	75	870	11.6	6	58/Louisville

HINES' GAME-BY-GAME RECEIVING STATS

2015	Opponent	Rec	Yds	Ava	TD	TD Yds
9/3	Elon	2	24	12.0	0	
9/12	at Syracuse	7	77	11.0	0	
9/19	at Army	1	-5	-5.0	0	
9/26	Indiana	2	48	24.0	1	29
10/3	Florida State	2	7	3.5	0	
10/10	at Boston Col.	1	3	3.0	0	
10/17	at UNC	2	13	6.5	1	5
10/24	NC State	5	42	8.4	0	-
10/30	Louisville	3	82	27.3	1	58
11/14	at Notre Dame	4	57	14.2	0	-
11/21	at Clemson	2	6	3.0	0	-
11/28	Duke	1	7	7.0	0	-
2016	Opponent	Rec	Yds	Avg	TD	TD Yds
9/1	Tulane	0	0	0	0	
9/10	at Duke	2	9	4.5	0	
9/17	Delaware	3	40	13.3	0	
9/24	at Indiana	3	52	17.3	0	
10/1	at NC State	9	125	13.9	1	9
10/8	Syracuse	0	0	0	0	
10/15	at Florida State	4	42	10.5	0	
10/29	Army West Point	7	79	11.3	1	3
11/5	Virginia	2	20	10.0	0	-
11/12	at Louisville	3	22	7.3	0	-
11/19	Clemson	0	0	0	0	-
11/26	Boston College	2	7	3.5	0	-
12/27	vs. Temple	3	46	15.3	1	20
	_	_				
2017	Opponent	Rec	Yds	Avg	TD	TD Yds
8/31	Presbyterian	5	39	7.8	0	



2017 — Came in off the bench to go 7-for-8 for 124 yards and a career-high two touchdowns against Presbyterian (Aug. 31), including a 42-yard touchdown pass to Greg Dortch. Also carried the ball six times for 22 yards and a touchdown, matching career-high in total touchdowns (3) ...

HINTON'S CAREER PASSING STATS

	G-GS	Cmp	Att	Pct	Yds	Int	TD	Lg/Opponent
2015	9-2	93	179	.520	929	5	4	69/Louisville
2016	3-1	11	19	.579	174	1	0	62/at Duke
2017	1-0	7	8	.875	124	0	2	42/Presbyterian
Career	13-3	111	206	.539	1.227	6	6	69/Louisville

HINTON'S GAME-BY-GAME PASSING STATS

2015	Opponent	Cmp	Att	Yds	Int	TD	TD Pass
9/3	Elon	9	13	65	0	0	
9/12	at Syracuse		-DNF	-			
9/19	at Army	15	27	159	2	0	
9/26	Indiana	19	46	245	1	1	29
10/3	Florida State	27	42	215	1	1	7
10/10	at Boston Col.		-INJ	-			
10/17	at UNC	4	8	21	0	0	
10/24	NC State	12	22	107	0	0	

10/30 11/14 11/21 11/28	Louisville at Notre Dame at Clemson Duke	3 0 4	11 0 7 -SICK	95 0 22	1 0 0	1 0 1	69 30
2016	Opponent	Cmp	Att	Yds	Int	TD	TD Pass
9/1	Tulane	3	4	17	0	0	
9/10	at Duke	6	11	133	1	0	
9/17	Delaware	2	4	24	0	0	
9/24	at Indiana		-INJ-				
10/1	at NC State		-INJ-				
10/8	Syracuse		-INJ-				
10/15	at Florida State		-INJ-				
10/29	Army West Point		-INJ-				
11/5	Virginia		-INJ-				
11/12	at Louisville		-INJ-				
11/19	Clemson		-INJ-				
11/26	Boston College		-INJ-				
12/27	vs. Temple		-INJ-				
2017	Opponent	Cmp	Att	Yds	Int	TD	TD Pass
8/31	Presbyterian	7	8	124	0	2	42, 29

HINTON'S CAREER RUSHING STATS

	G-GS	Att	Yds	Avg	TD	Lg/Opponent
2015	9-2	93	390	4.2	7	69/NC State
2016	3-1	25	125	5.0	2	32/at Duke
2017	1-0	6	22	3.7	1	7/Presbyterian
Career	13-3	124	537	4.3	10	69/NC State

HINTON'S GAME-BY-GAME RUSHING STATS

2015	Opponent	Att	Yds	Avg	TD	TD Yds
9/3	Elon	2	12	6.0	0	
9/12	at Syracuse		-DNP-			
9/19	at Army	17	101	5.9	2	15, 7
9/26	Indiana	22	57	2.6	2	15, 14
10/3	Florida State	13	48	3.7	0	
10/10	at Boston Col.		-INJ-			
10/17	at UNC	7	37	5.3	0	
10/24	NC State	13	75	5.8	2	69 , 1
10/30	Louisville	8	-14	-1.8	0	
11/14	at Notre Dame	4	23	5.8	0	
11/21	at Clemson	7	51	73	1	8
11/28	Duke		-SICK-			
2016	Opponent	Att	Yds	Avg	TD	TD Yds
9/1	Tulane	8	24	3.0	1	1
9/10	at Duke	11	63	5.7	0	
9/17	Delaware	6	38	6.3	1	10
9/24	at Indiana		-INJ-			
10/1	at NC State		-INJ-			
10/8	Syracuse		-INJ-			
10/15	at Florida State		-INJ-			
10/29	Army West Point		-INJ-			
11/5	Virginia		-INJ-			
11/12	at Louisville		-INJ-			
11/19	Clemson		-INJ-			
11/26	Boston College		-INJ-			
12/27	vs. Temple		-INJ-			
	_					-

2017	Opponent	Att	Yds	Avg	TD	TD Yds
8/31	Presbyterian	6	22	3.7	1	1

@DemonDeacons 20 WakeForestSports.com -



2017 — Assisted on two tackles in the opener against Presbyterian (Aug. 31)...

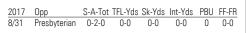
Richmond, Va.

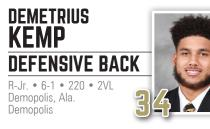
Hermitage

KAMARA'S CAREER DEFENSIVE STATS

	G-GS	S-A-Tot	TFL-Yds	Sk-Yds	Int-Yds	PBU	FF-FR
2017	1-0	0-2-0	0-0	0-0	0-0	0	0-0
Caroor	1_0	0_2_0	0_0	0_0	0_0	Ο	0_0

KAMARA'S GAME-BY-GAME DEFENSIVE STATS





2017 — Recorded three solo tackles against Presbyterian (Aug. 31)...

KEMP'S CAREER DEFENSIVE STATS

	G-GS	S-A-Tot	TFL-Yds	Sk-Yds	Int-Yds	PBU	FF-FR	
2015	12-0	11-7-18	2.0-5	0-0	1-7	0	0-0	
2016	10-4	20-11-31	4.0-16	1-10	0-0	1	1-0	
2017	1-1	3-0-3	0-0	0-0	0-0	0	0-0	
Career	23-5	34-18-52	6.0-21	1-10	1-7	1	1-0	

KEMP'S GAME-BY-GAME DEFENSIVE STATS

2015	Орр	S-A-Tot	TFL-Yds	Sk-Yds	Int-Yds	PBU	FF-FR
9/3	Elon	0-0-0	0-0	0-0	0-0	0	0-0
9/12	at Syracuse	0-0-0	0-0	0-0	0-0	0	0-0
9/19	at Army	2-0-2	1.0-1	0-0	0-0	0	0-0
9/26	Indiana	1- 4- 5	0-0	0-0	0-0	0	0-0
10/3	Florida State	0-2-2	0-0	0-0	0-0	0	0-0
10/10	at Boston Col.	3-1-4	0-0	0-0	0-0	0	0-0
10/17	at UNC	5 -0-5	1.0-4	0-0	1-7	0	0-0
10/24	NC State	0-0-0	0-0	0-0	0-0	0	0-0
10/30	Louisville	0-0-0	0-0	0-0	0-0	0	0-0
11/14	at Notre Dame	0-0-0	0-0	0-0	0-0	0	0-0
11/21	at Clemson	0-0-0	0-0	0-0	0-0	0	0-0
11/28	Duke	0-0-0	0-0	0-0	0-0	0	0-0
2016	Орр	S-A-Tot	TFL-Yds	Sk-Yds	Int-Yds	PBU	FF-FR
<u>2016</u> 9/1	Opp Tulane	S-A-Tot 2-2-4	TFL-Yds 1.0-2	Sk-Yds 0-0	Int-Yds 0-0	PBU 1	FF-FR 0-0
						-	
9/1	Tulane	2-2-4	1.0-2	0-0	0-0	1	0-0
9/1 9/10	Tulane at Duke Delaware at Indiana	2-2-4	1.0-2 0-0	0-0	0-0	1	0-0
9/1 9/10 9/17	Tulane at Duke Delaware	2-2-4	1.0-2 0-0 -INJ-	0-0	0-0	1	0-0
9/1 9/10 9/17 9/24	Tulane at Duke Delaware at Indiana	2-2-4	1.0-2 0-0 -INJ- -INJ-	0-0	0-0	1	0-0
9/1 9/10 9/17 9/24 10/1	Tulane at Duke Delaware at Indiana at NC State	2-2-4 0-1-1	1.0-2 0-0 -INJ- -INJ- -INJ-	0-0 0-0	0-0 0-0	1 0	0-0 0-0
9/1 9/10 9/17 9/24 10/1 10/8	Tulane at Duke Delaware at Indiana at NC State Syracuse	2-2-4 0-1-1 0-1-1	1.0-2 0-0 -INJ- -INJ- -INJ- 0-0	0-0 0-0	0-0 0-0 0-0	1 0	0-0 0-0 0-0
9/1 9/10 9/17 9/24 10/1 10/8 10/15	Tulane at Duke Delaware at Indiana at NC State Syracuse at Florida St	2-2-4 0-1-1 0-1-1 1-2-3	1.0-2 0-0 -INJ- -INJ- -INJ- 0-0 1.5-11	0-0 0-0 0-0 1-10	0-0 0-0 0-0 0-0 0-0	1 0 0 0	0-0 0-0 0-0 0-0 0-0
9/1 9/10 9/17 9/24 10/1 10/8 10/15 10/29	Tulane at Duke Delaware at Indiana at NC State Syracuse at Florida St Army	2-2-4 0-1-1 0-1-1 1-2-3 4-0-4	1.0-2 0-0 -INJ- -INJ- -INJ- 0-0 1.5-11 1.0-2	0-0 0-0 0-0 1-10 0-0	0-0 0-0 0-0 0-0 0-0 0-0	1 0 0 0 0	0-0 0-0 0-0 0-0 0-0 0-0
9/1 9/10 9/17 9/24 10/1 10/8 10/15 10/29 11/5	Tulane at Duke Delaware at Indiana at NC State Syracuse at Florida St Army Virginia	2-2-4 0-1-1 0-1-1 1-2-3 4-0-4 3-0-3	1.0-2 0-0 -INJ- -INJ- -INJ- 0-0 1.5-11 1.0-2 0-0	0-0 0-0 1-10 0-0 0-0 0-0	0-0 0-0 0-0 0-0 0-0 0-0 0-0	1 0 0 0 0 0	0-0 0-0 0-0 0-0 0-0 0-0 0-0
9/1 9/10 9/17 9/24 10/1 10/8 10/15 10/29 11/5 11/12	Tulane at Duke Delaware at Indiana at NC State Syracuse at Florida St Army Virginia at Louisville	2-2-4 0-1-1 1-2-3 4-0-4 3-0-3 1-0-1 5 -3- 8	1.0-2 0-0 -INJ- -INJ- -INJ- 0-0 1.5-11 1.0-2 0-0 0-0	0-0 0-0 1-10 0-0 0-0 0-0 0-0	0-0 0-0 0-0 0-0 0-0 0-0 0-0 0-0	1 0 0 0 0 0 0 0	0-0 0-0 0-0 0-0 0-0 0-0 0-0 0-0

	RTEZ WIS			ľ			
8/31	Presbyterian	3-0-3	0-0	0-0	0-0	0	0-0
2017	Орр	S-A-Tot	TFL-Yds	Sk-Yds	Int-Yds	PBU	FF-FR
12/27	vs. Temple	1-2-3	0.5-1	0-0	0-0	0	0-0

WIDE RECEIVER R-Jr. • 6-1 • 205 • 2VL Demopolis, Ala. Demopolis



2017 — Had one catch for nine yards against Presbyterian (Aug. 31)...

LEWIS' CAREER RECEIVING STATS

	G-GS	Rec	Yds	Avg	TD	Lg/Opponent
2015	12-11	47	611	13.0	4	78/Louisville
2016	12-5	32	415	13.0	1	37/Twice
2017	1-0	1	9	9.0	0	9/Presbyterian
Career	25-16	80	1,035	12.9	5	78/Louisville

LEWIS' GAME-BY-GAME RECEIVING STATS

2015	Opponent	Rec	Yds	Avg	TD	TD Yds
9/3	Elon	3	64	21.3	1	30
9/12	at Syracuse	5	48	9.6	0	
9/19	at Army	6	52	8.7	0	
9/26	Indiana	3	22	7.3	0	
10/3	Florida State	8	70	8.8	0	
10/10	at Boston Col.	5	65	13.0	0	
10/17	at UNC	4	58	14.5	0	
10/24	NC State	1	10	10.0	0	
10/30	Louisville	1	78	78.0	1	78
11/14	at Notre Dame	2	30	15.0	0	
11/21	at Clemson	4	45	11.3	1	30
11/28	Duke	5	68	13.6	1	22
2016	Opponent	Rec	Yds	Avg	TD	TD Yds
9/1	Tulane	0	0	0	0	
9/10	at Duke	1	37	37.0	0	
9/17	Delaware	2	24	12.0	0	
9/24	at Indiana	1	14	14.0	0	
10/1	at NC State	6	52	8.7	0	
10/8	Syracuse	5	42	8.4	0	
10/15	at Florida State	6	109	18.2	0	
10/29	Army West Point	1	11	11.0	0	
11/5	Virginia	1	11	11.0	0	
11/12	at Louisville	4	41	10.3	0	
11/19	Clemson	1	9	9.0	0	
11/26	Boston College	4	67	16.8	0	
12/27	vs. Temple	-0	SUSP-			
2017	Opponent	Rec	Yds	Avg	TD	TD Yds
8/31	Presbyterian	1	9	9.9	0	



The Boys' Latin School



2017 — Punted one time for 35 yards against Presbyterian (Aug. 31)...

MAGGIO'S CAREER PUNTING STATS

	No.	Yds.	Avg.	Lg	In20	TB	FC	Blk
2016	72	3,026	42.0	80	24	7	12	1
2017	1	35	35.0	35	1	0	1	0
Career	73	3,061	41.9	80	25	7	13	1

2016 Punting Sequence

Tulane: 51, 24, 29, 47, 44, 43, 53, 31 at Duke: 46, 47, 31, 47, 39, 56, 59 Delaware: No punts at Indiana: No punts at NC State: 35, 39, 52, 54, 51, 50 Syracuse: 38, 35, 41, 50, 31, 51 at Florida State: 67, 31, 35, 43, 54, 38 Army West Point: 29, 58, 42, 37, 62 Virginia: 36, 46, 39, 32, 47, 38 at Louisville: 38, 43, 45, 42, 26, 27 Clemson: 28, 16, 30, 38, 43, 46, 39, 80, 33, 48 Boston College: 41, 45 54, 55, 39, 49, 40 vs. Temple: 52, 37, 43, 24, 17

2017 Punting Sequence Presbyterian: 35

NATE

MAYS

Calhoun, Ga.

Dalton



2017 — Recorded one solo tackle against Presbyterian (Aug. 31)...

MAYS' CAREER DEFENSIVE STATS

	G-GS	S-A-Tot	TFL-Yds	Sk-Yds	Int-Yds	PBU	FF-FR
2016	13-0	4-0-4	0-0	0-0	0-0	0	0-0
2017	1-0	1-0-1	0-0	0-0	0-0	0	0-0
Career	14-0	5-0-5	0-0	0-0	0-0	0	0-0

MAYS' GAME-BY-GAME DEFENSIVE STATS

2016	Орр	S-A-Tot	TFL-Yds	Sk-Yds	Int-Yds	PBU	FF-FR
9/1	Tulane	0-0-0	0-0	0-0	0-0	0	0-0
9/10	at Duke	0-0-0	0-0	0-0	0-0	0	0-0
9/17	Delaware	0-0-0	0-0	0-0	0-0	0	0-0
9/24	at Indiana	0-0-0	0-0	0-0	0-0	0	0-0
10/1	at NC State	0-0-0	0-0	0-0	0-0	0	0-0
10/8	Syracuse	1-0-1	0-0	0-0	0-0	0	0-0
10/15	at Florida St.	0-0-0	0-0	0-0	0-0	0	0-0
10/29	Army	0-0-0	0-0	0-0	0-0	0	0-0
11/5	Virginia	0-0-0	0-0	0-0	0-0	0	0-0
11/12	at Louisville	1-0-1	0-0	0-0	0-0	0	0-0
11/19	Clemson	0-0-0	0-0	0-0	0-0	0	0-0
11/26	Boston College	e 1-0-1	0-0	0-0	0-0	0	0-0
12/27	vs. Temple	1-0-1	0-0	0-0	0-0	0	0-0
2017	Ωnn	S-A-Tot	TFL-Yds	Sk-Yds	Int-Yds	PRU	FF-FR

2017	Ohh	3-A-101	II L-IUS	OK-102	1111-1103	I DU	11-111	
8/31	Presbyterian	1-0-1	0-0	0-0	0-0	0	0-0	



Sr. • 6-6 • 250 • 3VL Cincinnati, Ohio Elder

2017 — Appeared against Presbyterian (Aug. 31), but did not record any stats ...

PIKE'S CAREER RECEIVING STATS

	G-GS	Rec	Yds	Avg	TD	Lg/Opponent
2014	12-5	7	34	4.9	0	11/GWU
2015	12-4	0	0	0	0	0/
2016	13-5	2	9	4.5	0	8/at Duke
2017	1-0	0	0	0.0	0	0/
Career	38-14	9	43	4.8	0	11/GWU

PIKE'S GAME-BY-GAME RECEIVING STATS

2014	Opponent	Rec	Yds	Avg	TD	TD Yds
8/28	at ULM	0	0	Ō	0	-
9/6	Gardner-Webb	4	26	6.5	0	-
9/13	at Utah State	0	0	0	0	-
9/20	Army	0	0	0	0	-
9/27	at Louisville	0	0	0	0	-
10/4	at Florida St.	0	0	0	0	-
10/18	Syracuse	1	0	0.0	0	-
10/25	Boston College	1	8	8.0	0	-
11/6	Clemson	1	0	0.0	0	-
11/15	at NC State	0	0	0.0	0	-
11/22	Virginia Tech	0	0	0.0	0	-
11/29	at Duke	0	0	0.0	0	-
2015	Opponent	Rec	Yds	Avg	TD	TD Yds
9/3	Elon	0	0	0	0	-
9/12	at Syracuse	0	0	0	0	-
9/19	at Army	0	0	0	0	-
9/26	Indiana	0	0	0	0	-
10/3	Florida State	0	0	0	0	-
10/10	at Boston Col.	0	0	0	0	-
10/17	at UNC	0	0	0	0	-
10/24	NC State	0	0	0	0	-
10/30	Louisville	0	0	0	0	-
11/14	at Notre Dame	0	0	0	0	-
11/21	at Clemson	0	0	0	0	-
11/28	Duke	0	0	0	0	-
2016	Opponent	Rec	Yds	Avg	TD	TD Yds
9/1	Tulane	0	0	0	0	
9/10	at Duke	1	8	8.0	0	
9/17	Delaware	0	0	0	0	
9/24	at Indiana	0	0	0	0	
10/1	at NC State	0	0	0	0	
10/8	Syracuse	0	0	0	0	
10/15	at Florida State	1	1	1.0	0	
10/29	Army West Point	0	0	0	0	
11/5	Virginia	0	0	0	0	
11/12	at Louisville	0	0	0	0	
11/19	Clemson	0	0	0	0	
11/26	Boston College	0	0	0	0	
12/27	vs. Temple	0	0	0	0	
2017	Opponent	Rec	Yds	Avg	TD	TD Yds
8/31	Presbyerian	0	0		0	
0/01	позруснан	0	U	U	U	





2017 — Recorded 12 rushes for 49 yards against Presbyterian (Aug. 31), while catching one pass for three yards...

ROBINSON'S CAREER RUSHING STATS

	G-GS	Car	Yds	Avg	TD	Lg/Opponent
2014	12-1	99	174	1.7	3	15/Louisville
2015	12-2	39	118	3.0	0	22/Army
2016		-INJ-				
2017	1-0	12	49	4.1	0	12/Presbyterian
Career	25-3	138	341	2.5	3	22/Army

COLBURN'S GAME-BY-GAME RUSHING STATS

2014	Opponent	Att	Yds	Avg	TD	TD Yds
8/28	at ULM	0	0	0	0	-
9/6	Gardner-Webb	4	9	2.3	0	-
9/13	at Utah State	9	13	1.4	0	-
9/20	Army	17	60	3.5	1	15
9/27	at Louisville	5	25	5.0	0	-
10/4	at Florida State	9	-8	-0.9	0	-
10/18	Syracuse	6	6	1.0	0	-
10/25	Boston College	7	11	1.6	1	1
11/6	Clemson	10	2	0.2	0	-
11/15	at NC State	10	13	1.3	1	4
11/22	Virginia Tech	14	23	1.6	0	-
11/29	at Duke	7	21	3.0	0	-
, = =						
2015	Opponent	Att	Yds	Avg	TD	TD Yds
9/3	Elon	10	44	4.4	0	-
9/12	at Syracuse	11	29	2.6	0	-
9/19	at Army	2	21	10.5	0	-
9/26	Indiana	1	0	0.0	0	-
10/3	Florida State	2	4	2.0	0	-
10/10	at Boston Col.	1	-1	-1.0	0	-
10/27	at UNC	8	16	2.0	0	-
10/30	Louisville	0	0	0.0	0	-
11/14	at Notre Dame	2	3	1.5	0	-
11/21	at Clemson	2	4	2.0	0	-
11/28	Duke	-	-DNP-	2.0	Ũ	
, 20	2010		5.1			
2017	Opponent	Att	Yds	Avg	TD	TD Yds
8/31	Presbyterian	12	49	4.1	0	-

ROBINSON'S CAREER RECEIVING STATS

	G-GS	Rec	Yds	Avg	TD	Lg/Opponent
2014	12-1	9	30	3.3	1	5/Duke
2015	12-2	5	45	9.0	0	15/Elon
2016		-INJ-				
2017	1-0	1	3	3.0	0	3/Presbyterian
Career	25-3	15	78	5.2	1	15/Elon

ROBINSON'S GAME-BY-GAME RECEIVING STATS

2014	Opponent	Rec	Yds	Avg	TD	TD Yds
8/28	at ULM	0	0	0.0	0	-
9/6	Gardner-Webb	2	3	1.5	0	-
9/13	at Utah State	1	3	3.0	1	3
9/20	Army	0	0	0.0	0	-
9/27	at Louisville	2	3	1.5	0	-
10/4	at Florida State	1	5	5.0	0	-
10/18	Syracuse	0	0	0.0	0	-



10/25


Poston Collogo

10/25	Boston College	2	11	5.5	U	-
11/6	Clemson	0	0	0.0	0	-
11/15	at NC State	0	0	0.0	0	-
11/22	Virginia Tech	0	0	0.0	0	-
11/29	at Duke	1	5	5.0	0	-
2015	Opponent	Rec	Yds	Avg	TD	TD Yds
9/3	Elon	1	15	15	0	-
9/12	at Syracuse	1	3	3.0	0	-
9/19	at Army	0	0	0.0	0	-
9/26	Indiana	0	0	0.0	0	-
10/3	Florida State	1	8	8.0	0	-
10/10	at Boston Col.	0	0	0.0	0	-
10/17	at UNC	1	12	12.0	0	-
10/24	NC State	0	0	0.0	0	-
10/30	Louisville	0	0	0.0	0	-
11/14	at Notre Dame	0	0	0.0	0	-
11/21	at Clemson	0	0	0.0	0	-
11/28	Duke	0	0	0.0	0	-
2017	Opponent	Rec	Yds	Avg	TD	TD Yds
8/31	Presbyterian	1	3	3.0	0	-

2

11

. . Λ



2017 — Returned from a year-long absence from the program and recorded two tackles, both for a loss and one for a sack, against Presbyterian (Aug. 31)...

RODNEY'S CAREER DEFENSIVE STATS

	G-GS	S-A-Tot	TFL-Yds	Sk-Yds	Int-Yds	PBU	FF-FR
2014	9-0	2-5-7	2-9	1.5-6	0-0	0	0-0
2015	12-12	7-15-22	2-5	0-0	0-0	0	0-0
2016		-DNP-					
2017	1-1	2-0-0	2-15	1-11	0-0	0	0-0
Career	22-13	11-20-31	6-29	2.5-17	0-0	0	0-0

RODNEY'S GAME-BY-GAME DEFENSIVE STATS

2014	Орр	S-A-Tot	TFL-Yds	Sk-Yds	Int-Yds	PBU	FF-FR
8/28	at ULM	0-1-1	0-0	0-0	0-0	0	0-0
9/6	Gardner-Webb	0 1-0-1	0-0	0-0	0-0	0	0-0
9/13	at Utah State	0-1-1	0-0	0-0	0-0	0	0-0
9/20	Army	0-0-0	0-0	0-0	0-0	0	0-0
9/27	at Louisville		-DNP-				
10/4	at Florida Stat	e 0-1-1	0-0	0-0	0-0	0	0-0
10/18	Syracuse		-DNP-				
10/25	Boston College	Э	-DNP-				
11/6	Clemson	0-0-0	0-0	0-0	0-0	0	0-0
11/15	at NC State	0-1-1	0.5-1	0.5-1	0-0	0	0-0
11/22	Virginia Tech	1-1-2	1.5-8	1.0 -5	0-0	0	0-0
11/29	at Duke	0-0-0	0-0	0-0	0-0	0	0-0
2015	Орр	S-A-Tot	TFL-Yds	Sk-Yds	Int-Yds	PBU	FF-FR
9/3	Elon	0-0-0	0-0	0-0	0-0	0	0-0
9/12	at Syracuse	1-0-1	0-0	0-0	0-0	0	0-0

9/3	Elon	0-0-0	0-0	0-0	0-0	0	0-0
9/12	at Syracuse	1-0-1	0-0	0-0	0-0	0	0-0
9/19	at Army	1-3-4	0.1-1	0-0	0-0	0	0-0
9/26	Indiana	0-2-2	0-0	0-0	0-0	0	0-0
10/3	Florida State	0-1-1	0.5-2	0-0	0-0	0	0-0
10/10	at Boston Col.	1-0-1	0-0	0-0	0-0	0	0-0
10/17	at UNC	1-0-1	0-0	0-0	0-0	0	0-0
10/24	NC State	1-0-1	0-0	0-0	0-0	0	0-0
10/30	Louisville	1-2-3	0-0	0-0	0-0	0	0-0
11/14	at Notre Dame	1-2-3	0.5-1	0-0	0-0	0	0-0
11/21	at Clemson	0- 4 - 4	0.5-1	0-0	0-0	0	0-0
11/28	Duke	0-1-1	0-0	0-0	0-0	0	0-0

 2017
 Opp
 S-A-Tot
 TFL-Yds
 Sk-Yds
 Int-Yds
 PBU
 FF-FR

 8/31
 Presbyterian
 2-0-2
 2-15
 1.0-11
 0-0
 0
 0-0



in a game...



Briar Woods 2017 — Caught two passes, both for touchdowns, against Presby-

SERIGNE'S CAREER RECEIVING STATS

terian (Aug. 31) to match a career-high for touchdown receptions

	G-GS	Rec	Yds	Avg	TD	Lg/Opponent
2014	12-12	54	531	9.8	5	32/GWU
2015	12-11	46	562	12.2	4	49/Duke
2016	12-12	30	426	14.2	3	41/Clemson
2017	1-1	2	34	17.0	2	26/Presbyterian
Career	37-36	132	1,553	11.8	14	49/Duke

SERIGNE'S GAME-BY-GAME RECEIVING STATS

2014	Opponent	Rec	Yds	Avg	TD	TD Yds
8/28	at ULM	3	18	6.0	0	
9/6	Gardner-Webb	5	62	12.4	0	
9/13	at Utah State	7	91	13.0	0	
9/20	Army	6	48	8.0	1	6
9/27	at Louisville	5	46	9.2	0	
10/4	at Florida State	3	17	5.7	0	
10/18	Syracuse	2	15	7.5	1	10
10/25	Boston College	5	43	8.6	0	
11/6	Clemson	3	34	11.3	2	4, 14
11/15	at NC State	3	34	11.3	0	
11/22	Virginia Tech	6	74	12.3	0	
11/29	at Duke	6	49	8.2	1	17
2015	Opponent	Rec	Yds	Avg	TD	TD Yds
9/3	Elon	3	60	20.0	1	10
9/12	at Syracuse	3	35	11.7	0	
9/19	at Army	5	50	10.0	0	
9/26	Indiana	5	72	14.4	0	
10/3	Florida State	10	83	8.3	1	7
10/10	at Boston Col.	2	4	2.0	0	
10/17	at UNC	6	65	10.8	1	1
10/24	NC State	1	3	3.0	0	
10/30	Louisville	3	38	12.7	0	
11/14	at Notre Dame	2	11	5.5	0	
11/21	at Clemson	1	6	6.0	0	
11/28	Duke	5	135	27.0	1	10
2016	Opponent	Rec	Yds	Avg	TD	TD Yds
9/3	Tulane	3	15	5.0	0	
9/10	at Duke	1	23	23.0	0	
9/17	Delaware	1	34	34.0	0	
9/24	at Indiana	1	7	7.0	0	
10/1	at NC State	5	52	10.4	0	
10/8	Syracuse	4	68	17.0	0	
10/15	at Florida State		-INJ-			
10/29	Army West Point	2	34	17.0	0	
11/5	Virginia	2	24	12.0	1	3
11/12	at Louisville	1	11	11.0	0	
11/19	Clemson	1	41	41.0	0	
11/26	Boston College	6	49	8.2	1	5
12/27	vs. Temple	3	68	22.7	1	41
2017	Opponent	Rec	Yds	Avg	TD	TD Yds
8/31	Presbyterian	2	34	17.0	2	8, 26
	,					



Palm Harbor, Fla. East Lake

2017 — Tallied four tackles, two for loss, and returned an interception 22 yards against Presbyterian (Aug. 31)...

STRNAD'S CAREER DEFENSIVE STATS

	G-GS	S-A-Tot	TFL-Yds	Sk-Yds	Int-Yds	PBU	FF-FR
2016	13-0	12-7-19	0-0	0-0	0-0	0	0-0
2017	1-0	4-0-4	2.0-4	0-0	1-22	0	0-0
Career	14-0	16-7-23	2.0-4	0-0	1-22	0	0-0

STRNAD'S GAME-BY-GAME DEFENSIVE STATS

2016	Орр	S-A-Tot	TFL-Yds	Sk-Yds	Int-Yds	PBU	FF-FR
9/1	Tulane	0-0-0	0-0	0-0	0-0	0	0-0
9/10	at Duke	1-0-1	0-0	0-0	0-0	0	0-0
9/17	Delaware	1-3-4	0-0	0-0	0-0	0	0-0
9/24	at Indiana	3-0-3	0-0	0-0	0-0	0	0-0
10/1	at NC State	3-1- 4	0-0	0-0	0-0	0	0-0
10/8	Syracuse	0-1-1	0-0	0-0	0-0	0	0-0
10/15	at Florida St	0-0-0	0-0	0-0	0-0	0	0-0
10/29	Army	0-0-0	0-0	0-0	0-0	0	0-0
11/5	Virginia	1-1-2	0-0	0-0	0-0	0	0-0
11/12	at Louisville	2-0-2	0-0	0-0	0-0	0	0-0
11/19	Clemson	1-1-2	0-0	0-0	0-0	0	0-0
11/26	Boston Colleg	e 0-0-0	0-0	0-0	0-0	0	0-0
12/27	vs. Temple	0-0-0	0-0	0-0	0-0	0	0-0
2017	Орр	S-A-Tot	TFL-Yds	Sk-Yds	Int-Yds	PBU	FF-FR
8/31	Presbyterian	4-0-4	2.0-4	0-0	1-22	0	0-0





2017 — Recorded two solo tackles in the season opener against Presbyterian (Aug. 31)...

TAYLOR'S CAREER DEFENSIVE STATS

	G-GS	S-A-Tot	TFL-Yds	Sk-Yds	Int-Yds	PBU	FF-FR
2017	1-0	2-0-2	0-0	0-0	0-0	0	0-0
Career	1-0	2-0-2	0-0	0-0	0-0	0	0-0

TAYLOR'S GAME-BY-GAME DEFENSIVE STATS

2017	Орр	S-A-Tot	TFL-Yds	Sk-Yds	Int-Yds	PBU	FF-FR
8/31	Presbyterian	2-0-2	0-0	0-0	0-0	0	0-0



Jacksonville, Fla.

Bishop Kenny



2017 — Caught two passes for 24 yards against Presbyterian (Aug. 31)...

WADE'S CAREER RECEIVING STATS

	G-GS	Rec	Yds	Avg	TD	Lg/Opponent
2015	12-0	33	348	10.5	1	33/Elon
2016	13-5	24	245	10.2	1	51/Clemson
2017	1-1	2	24	12.0	0	14/Presbyterian
Career	26-6	59	617	10.5	2	51/Clemson

WADE'S GAME-BY-GAME RECEIVING STATS

2015	Opponent	Rec	Yds	Avg	TD	TDYds
9/3	Elon	4	70	17.5	1	27
9/12	at Syracuse	5	82	16.4	0	
9/19	at Army	0	0	0.0	0	
9/26	Indiana	5	56	11.2	0	
10/3	Florida State	2	4	2.0	0	
10/10	at Boston Col.	2	17	8.5	0	
10/17	at UNC	1	4	4.0	0	
10/24	NC State	4	43	10.8	0	
10/30	Louisville	1	12	12.0	0	
10/14	at Notre Dame	3	17	5.7	0	
10/21	at Clemson	2	-7	-3.5	0	
11/28	Duke	4	50	12.5	0	
2016	Opponent	Rec	Yds	Avg	TD	TDYds
9/1	Tulane	2	14	7.0	0	
9/10	at Duke	1	2	2.0	0	
9/17	Delaware	2	14	7.0	0	
9/24	at Indiana	6	59	9.8	1	26
10/1	at NC State	3	18	6.0	0	
10/8	Syracuse	1	18	18.0	0	
10/15	at Florida State	3	16	5.3	0	
10/29	Army West Point	2	13	6.5	0	
11/5	Virginia	0	0	0	0	
11/12	at Louisville	0	0	0	0	
11/19	Clemson	2	55	27.5	0	
11/26	Boston College	1	5	5.0	0	
12/27	vs. Temple	1	31	31.0	0	
2017	Opponent	Rec	Yds	Avg	TD	TDYds
8/31	Presbyterian	2	24	12.0	0	





2017 — Caught one pass for a career-long 28 yards against Presbyterian (Aug. 31)...

WASHINGTON'S CAREER RECEIVING STATS

	G-GS	Rec	Yds	Avg	TD	Lg/Opponent
2016	11-2	10	115	11.5	0	26/at NC State
2017	1-1	1	28	28.0	0	28/Presbyterian
Career	12-3	11	143	13.0	0	28/Presbyterian

WASHINGTON'S GAME-BY-GAME RECEIVING STATS

2016	Opponent	Rec	Yds	Avg	TD	TDYds
9/1	Tulane	1	8	8.0	0	
9/10	at Duke	0	0	0	0	
9/17	Delaware	1	10	10.0	0	
9/24	at Indiana	0	0	0	0	
10/1	at NC State	2	35	17.5	0	
10/8	Syracuse	0	0	0	0	
10/15	at Florida St.	0	0	0	0	
10/29	Army West Point	1	5	5.0	0	
11/5	Virginia	0	0	0	0	
11/12	at Louisville	0	0	0	0	
11/19	Clemson		-DNP	<u>_</u>		
11/26	Boston College		-DNP	<u> </u>		
12/27	vs. Temple	5	57	11.4	0	
2017	Opponent	Rec	Yds	Avg	TD	TDYds
8/31	Presbyterian	1	28	28.0	0	



2017 — Made his lone field goal attempt (22 yards) while going 6-for-7 on extra point attempts against Presbyterian (Aug. 31)...

WEAVER'S CAREER KICKING STATS

PTS 64

					UNIN	0 0 17	
	FG-A Pct.	0-19	20-29	30-39	40-49	50+	PAT
2014	15-19 .789			8-10			19-19
2015	11-18 .611	0-0	5-6	5-6	1-3	0-3	24-25
2016	21-27 .778	0-0	4-4	11-12	6-10	0-1	28-28
2017	1-1 1.000	0-0	1-1	0-0	0-0	0-0	6-7
	48-65 .738				9-16	1-6	77-79
at ULM: Gardner at Utah Army: 2 at Louis at Florid Syracus Boston Clemson at NC S	-Webb: 27, 3 State: 30 0 ville: 43 a State: 36 e: College: 28 n: 50, 54, 31 tate: 32, 39 Tech: 42, 37,	7, 28	3	a/Misse	id):		
Elon: 28 at Syrac at Army Indiana: Florida S at Bosto at UNC: NC Stat Louisvill	30 State: 28 , 34 , on College: 43 47, 51 e: 38 e: 36 e) Dame: 51 son:	29	(Made	9/Misse	:d):		
Tulane: at Duke Delawre at Indiar	: 34 e: 42 , 31 na: 46, 30 tate: 34, 29,		(Made	9/ Misse	:d):		

at Florida St.: 34, 29, 40 Army West Point: 37, 46, 34 Virginia: 46, 48, 36 at Louisville: 37, 45, 33, 38 Clemson: 42, 23 Boston College: 51, 40 vs. Temple: 25, 30

2017 Field Goal Sequence (Made/Missed): Presbyterian: 22



Deerfield Beach, Fla. Fort Lauderdale

2017 — Recorded three solo tackles and on assisted tackle, to go along with a sack for nine yards against Presbyterian (Aug. 31)...


WILLIAMS' CAREER DEFENSIVE STATS

	G-GS	S-A-Tot	TFL-Yds	Sk-Yds	Int-Yds	PBU	FF-FR
2014	12-0	8-5-13	0.0-0	0.0-0	0-0	0	0-0
2015	12-0	6-7-13	1.0-1	0.0-0	0-0	1	0-0
2016	10-8	21-15-36	5.5-23	2.0-16	0-0	0	0-0
2017	1-1	3-1-4	1.0-9	1.0-9	0-0	0	0-0
Career	35-9	38-28-66	7.5-33	3.0-25	0-0	1	0-0

WILLIAMS' GAME-BY-GAME DEFENSIVE STATS

2014	Орр	S-A-Tot	TFL-Yds	Sk-Yds	Int-Yds	PBU	FF-FR
8/28	at ULM	0-1-1	0-0	0-0	0-0	0	0-0
9/6	Gardner-Webb		0-0	0-0	0-0	0	0-0
9/13	at Utah State	0-1-1	0-0	0-0	0-0	0	0-0
9/20	Army	0-1-1	0-0	0-0	0-0	0	0-0
9/27	at Louisville	0-0-0	0-0	0-0	0-0	0	0-0
10/4	at Florida State	e 1-0-1	0-0	0-0	0-0	0	0-0
10/18	Syracuse	1-0-1	0-0	0-0	0-0	0	0-0
10/25	Boston College	e 1-0-1	0-0	0-0	0-0	0	0-0
11/6	Clemson	1-0-1	0-0	0-0	0-0	0	0-0
11/15	at NC State	0-0-0	0-0	0-0	0-0	0	0-0
11/22	Virginia Tech	0-1-1	0-0	0-0	0-0	0	0-0
11/29	at Duke	1-1-2	0-0	0-0	0-0	0	0-0
2015			TFL-Yds			PBU	FF-FR
9/3	Elon	1-1-2	1.0 -1	0-0	0-0	0	0-0
9/12	at Syracuse	0-0-0	0-0	0-0	0-0	0	0-0
9/19	at Army	0-0-0	0-0	0-0	0-0	0	0-0
9/26	Indiana	0-2-2	0-0	0-0	0-0	0	0-0
10/3	Florida State	0-0-0	0-0	0-0	0-0	0	0-0
10/10	at Boston Col.	0-1-1	0-0	0-0	0-0	0	0-0
10/17	at UNC	0-1-1	0-0	0-0	0-0	0	0-0
10/24	NC State	0-0-0	0-0	0-0	0-0	0	0-0
10/30	Louisville	0-0-0	0-0	0-0	0-0	0	0-0
11/14	at Notre Dame		0-0	0-0	0-0	0	0-0
11/21	at Clemson	3-1-4	0-0	0-0	0-0	0	0-0
11/28	Duke	1-1-2	0-0	0-0	0-0	1	0-0
2016	qqQ	S-A-Tot	TFL-Yds	Sk-Yds	Int-Yds	PBU	FF-FR
9/1	Tulane	3-1-4	0-0	0-0	0-0	0	0-0
9/10	at Duke	0	-INJ-	00	00	0	
9/17	Delaware	0-0-0	0-0	0-0	0-0	0	0-0
9/24	at Indiana	3-0-3	1.0-7	1.0-7	0-0	Ő	0-0
10/1	at NC State	3-3-6	0-0	0-0	0-0	Ő	0-0
10/8	Syracuse	3-0-3	0-0	0-0	0-0	Ő	0-0
10/15	at Florida St.	3-1-4	1.0- 2	0-0	0-0	0	0-0
10/29	Army	4-3-7	3.0-13	1.0-9	0-0	0	0-0
11/5	Virginia	107	-INJ-	1.0 0	00	0	00
11/12	at Louisville		-INJ-				
11/19	Clemson	1-4-5	0-0	0-0	0-0	0	0-0
11/26	Boston College	0-1-1	0-0	0-0	0-0	0	0-0
. 1/20	2001011 0011090	511	00	00	00	0	00
_					_	_	_

12/27	vs. Temple	1-2-3	0.5-1	0-0	0-0	0	0-0	
2017	Орр	S-A-Tot	TFL-Yds	Sk-Yds	Int-Yds	PBU	FF-FR	
8/31	Presbyterian	3-1-4	1.0-9	1.0-9	0-0	0	0-0	





2017 — Became the first quarterback in program history to start four consecutive season openers against Presbyterian (Aug. 31). Finished the game 11-of-15 for 107 yards through with three touchdowns while rushing six times for 47 yards and a score. He tied career-highs in passing touchdowns (3) and total touchdowns (4)...

WOLFORD'S CAREER PASSING STATS

	G-GS	Cmp	Att	Pct	Yds	Int	TD	Lg/Opponent
2014	12-12	214	367	.583	2,037	14	12	46/Boston Col.
2015	11-10	142	233	.609	1,791	11	9	58/Louisville
2016	12-11	166	299	.555	1,774	10	9	48/Army
2017	1-1	11	15	.733	107	0	3	26/Presbyterian
Career	36-34	533	914	.583	5,709	35	33	58/Louisville

WOLFORD'S GAME-BY-GAME PASSING STATS

2014	Opponent	Cmp	Att	Yds	Int	TD	TD Pass
8/28	at ULM	12	22	97	1	0	
9/6	Garnder-Webb	30	38	291	3	2	10, 14
9/13	at Utah State	20	50	257	2	2	3.10
9/20	Army	25	35	238	1	2	6, 12
9/27	at Louisville	19	34	122	3	0	
10/4	at Florida State	9	15	58	1	0	
10/18	Syracuse	9	14	72	1	1	10
10/25	, Boston College	22	30	242	1	0	
11/6	Clemson	11	29	88	0	2	4, 14
11/15	at NC State	15	32	161	0	0	
11/22	Virginia Tech	18	32	160	1	0	
11/29	at Duke	24	36	251	0	3	27, 17, 40
11/20		21	00	201	0	•	27, 17, 10
2015	Opponent	Cmp	Att	Yds	Int	TD	TD Pass
9/3	Elon	20	27	323	0	3	10, 30, 27
9/12	at Syracuse	30	45	373	3	1	40
9/19	at Army	3	5	16	1	0	-
9/26	Indiana		-INJ-				
10/3	Florida State	0	1	0	0	0	-
10/10	at Boston Col.	11	25	109	1	0	-
10/17	at UNC	16	22	176	0	2	1, 5
10/24	NC State	2	5	15	0	0	-
10/30	Louisville	6	19	131	3	1	58
11/14	at Notre Dame	19	30	219	1	0	-
11/21	at Clemson	12	20	91	0	0	-
11/28	Duke	23	35	338	2	2	10,22
2016	Opponent	Cmp	Att	Yds	Int	TD	TD Pass
9/1	Tulane	9	17	79	0	0	
9/10	at Duke	3	5	17	0	0	
9/17	Delaware	13	24	155	1	1	4
9/24	at Indiana	16	29	172	0	1	26
10/1	at NC State	25	41	263	0	1	9
10/8	Syracuse	13	22	140	1	0	
10/15	at Florida St.	16	34	184	2	0	
10/29	Army West Point	23	43	220	3	0	
11/5	Virginia	9	10	83	0	1	3
11/12	at Louisville	13	22	141	0	0	
11/19	Clemson		INJ				
11/26	Boston College	16	33	137	2	2	5, 37
12/27	vs. Temple	10	19	183	1	2	41, 20
-							
2017	Opponent	Cmp	Att	Yds	Int	TD	TD Pass
8/31	Presbyterian	11	15	107	0	3	8, 26, 7

@DemonDeacons 24 WakeForestSports.com -

WOLFORD'S CAREER RUSHING STATS

	G-GS	Att	Yds	Avg	TD	Lg/Opponent
2014	12-12	104	-151	-1.5	0	9/ULM, BC, NCSU
2015	11-10	73	79	1.1	3	70/Elon
2016	12-11	130	521	4.0	6	64/Virginia
2017	1-1	6	47	7.8	1	12/Presbyterian
Career	36-34	313	484	1.5	9	70/Elon

WOLFORD'S GAME-BY-GAME RUSHING STATS

2014	Opponent	Att	Yds	Avg	TD	TD Yds
8/28	at ULM	11	-40	-3.6	0	
9/6	Gardner-Webb	12	29	2.4	0	
9/13	at Utah State	9	-32	-3.5	0	
9/20	Army	5	-15	-3.0	Ō	
9/27	at Louisville	10	-53	-5.3	0	
10/4	at Florida State	5	-22	-4.4	0	
10/18	Svracuse	1	4	4.0	0	
10/25	Boston College	9	2	0.2	Ō	
11/6	Clemson	8	-31	-3.9	0	
11/15	at NC State	9	8	0.9	0	
11/22	Virginia Tech	17	0	0.0	0	
11/29	at Duke	8	-1	-0.1	0	
,==						
2015	Opponent	Att	Yds	Avg	TD	TD Yds
9/3	Elon	7	63	9.0	1	70
9/12	at Syracuse	8	-21	-2.6	1	6
9/19	at Army	3	7	2.3	0	
9/26	Indiana		-INJ-			
10/3	Florida State	0	0	0.0	0	
10/10	at Boston Col.	8	9	1.1	0	
10/17	at UNC	10	19	1.9	0	
10/24	NC State	4	-13	-3.3	0	
10/30	Louisville	3	10	3.3	0	
11/14	at Notre Dame	15	5	0.3	1	1
11/21	at Clemson	8	-30	3.8	0	
11/28	Duke	7	12	2.6	0	
2016	Opponent	Att	Yds	Avg	TD	TD Yds
9/1	Tulane	5	15	3.0	0	
9/10	at Duke	6	8	1.3	0	
9/17	Delaware	7	70	10.0	1	7
9/24	at Indiana	14	61	4.4	2	11, 4
10/1	at NC State	9	28	3.1	0	
10/8	Syracuse	12	94	7.8	2	7, 37
10/15	at Florida St.	15	20	1.3	0	
10/29	Army West Point	10	66	6.6	0	
11/5	Virginia	16	94	5.9	1	64
11/12	at Louisville	13	-2	0.2	0	
11/19	Clemson		INJ			
11/26	Boston College	14	69	4.9	0	
12/27	vs. Temple	9	-2	-0.2	0	
0017	0	A ++	V.I.	A	TD	
2017	Opponent Deschuterier	Att	Yds	Avg	TD	TD Yds
8/31	Presbyterian	6	47	7.8	1	2

YARBARY'S GAME-BY-GAME DEFENSIVE STATS

2015	Орр	S-A-Tot	TFL-Yds	Sk-Yds	Int-Yds	PBU	FF-FR
9/3	Elon	2 -1-3	0-0	0-0	0-0	0	0-0
9/12	at Syracuse	2 -0-2	0-0	0-0	0-0	0	0-0
9/19	at Army	0-2-2	0.5-1	0-0	0-0	0	0-0
9/26	Indiana	0-1-1	0-0	0-0	0-0	0	0-0
10/3	Florida State	0-0-0	0-0	0-0	0-0	0	0-0
10/10	at Boston Col.		-INJ-				
10/17	at UNC	0-0-0	0-0	0-0	0-0	0	0-0
10/24	NC State	0-1-1	0-0	0-0	0-0	0	0-0
10/30	Louisville	0-0-0	0-0	0-0	0-0	0	0-0
11/14	at Notre Dam	e 0-0-0	0-0	0-0	0-0	0	0-0
11/21	at Clemson	0-2-2	0-0	0-0	0-0	0	0-0
11/28	Duke	0-0-0	0-0	0-0	0-0	0	0-0
2016	Орр	S-A-Tot	TFL-Yds	Sk-Yds	Int-Yds	PBU	FF-FR
9/1	Tulane	1-0-1	0-0	0-0	0-0	0	0-0
9/10	at Duke		-INJ-				
9/17	Delaware	0-1-1	0-0	0-0	0-0	0	0-0
9/23	at Indiana	1-0-1	0-0	0-0	0-0	0	0-0
10/1	at NC State	1-2-3	0-0	0-0	0-0	0	0-0
10/8	Syracuse	1-0-1	0-0	0-0	0-0	0	0-0
10/15	at Florida St.	1-0-1	0-0	0-0	0-0	0	0-0
10/29	Army	2 -1-3	0-0	0-0	0-0	0	0-0
11/5	Virginia	0-0-0	0-0	0-0	0-0	0	0-0
11/12	at Louisville	2 -0-2	2.0-16	2.0-16	0-0	0	0-0
11/19	Clemson	1-1-2	0-0	0-0	0-0	0	0-0
11/26	Boston Colleg	e 2 -0-2	0-0	0-0	0-0	1	0-0
12/27	vs. Temple	1- 3-4	0.5-11	0.5-11	0-0	0	0-0
2017	Орр	S-A-Tot	TFL-Yds	Sk-Yds	Int-Yds	PBU	FF-FR
8/31	Presbyterian	0-1-1	0-0	0-0	0-0	0	0-0

WILLIE YARBARY DEFENSIVE LINE

R-Jr. • 6-2 • 285 • 2VL Augusta, Ga. Richmond Academy



2017 — Recorded one tackle and a quarterback hurry against Presbyterian (Aug. 31)...

YARBARY'S CAREER DEFENSIVE STATS

	G-GS	S-A-Tot	TFL-Yds	Sk-Yds	Int-Yds	PBU	FF-FR
2015	11-0	4-7-11	0.5-1	0-0	0-0	0	0-0
2016	11-2	13-8-21	2.5-27	2.5-27	0-0	1	0-0
2017	1-1	0-1-1	0-0	0-0	0-0	0	0-0
Career	24-3	16-13-29	2.5-28	3.0-27	0-0	1	0-0

A kickoff was returned for a touchdown: WAKE: Kevin Marion, vs. UNC, Oct. 27, 2007 (98 yds) OPP: Kermit Whitfield, vs. Florida State, Nov. 9, 2013 (97 yds)

A punt was returned for a touchdown: WAKE: Michael Campanaro, at Clemson, Nov. 12, 2011 (50 yds) OPP: Bra'Lon Cherry vs. NC State, Oct. 24, 2015 (52 yds)

An interception was returned for a touchdown: WAKE: Jessie Bates III, vs. Virginia, Nov. 5, 2016 (39 yds) OPP: Ronald Walker, at Louisville, Nov. 12, 2016 (31 yds)

A fumble was recovered for a touchdown: WAKE: Cameron Glenn, vs. Syracuse, Oct. 8, 2016 (83 yds) OPP: Casey Blaser, at Duke, Nov. 29, 2014 (0 yards)

A safety was recorded: WAKE: vs. Louisville, Oct. 30, 2015 OPP: vs. Syracuse, Oct. 8, 2016

A shutout was recorded: WAKE: Wake Forest 3, Boston College 0, Oct. 10, 2015 OPP: Syracuse 13, Wake Forest 0, Nov. 2, 2013

A tie game was played: WAKE: Wake Forest 17, Rice 17, Sept. 30, 1989

An overtime game was played: WAKE: Wake Forest 6, Virginia Tech 3, Nov. 22, 2014 (20T)

A run went for 50+ yards: WAKE: Arkeem Byrd, vs. Presbyterian, Aug. 31, 2017 (51 yards) OPP: Torrance Marable, vs. Presbyterian, Aug. 31, 2017 (58 yards)

A pass reception went for 50+ yards: WAKE: Kyle Kearns to Chuck Wade (51 yds) vs. Clemson, Nov. 19, 2016 OPP: Phillip Walker to Adonis Jennings (58 yds) vs. Temple, Dec. 27, 2016

An individual rushed for 100+ yards in a game: WAKE: Cade Carney, vs. Syracuse, Oct. 8, 2016 (104 yds) OPP: Torrance Marable, vs. Presbyterian, Aug. 31, 2017 (162 yards)

An individual rushed for 200 + yards in a game: WAKE: Josh Harris, at Virginia Tech, Oct. 16, 2010 (241 yds) OPP: Matthew Dayes, vs. NC State, Oct. 24, 2015 (205 yds)

Two teammates each rushed for 100 + yards in a game: WAKE: vs. Army (Josh Harris 129, Deandre Martin 117), Sept. 22, 2012 OPP: at Louisville (Lamar Jackson 153, Brandon Radcliff 141), Nov. 12, 2016)

An individual passed for 300 + yards in a game: WAKE: John Wolford, vs. Duke, Nov. 28, 2015 (338 yds) OPP: Phillip Walker, vs. Temple, Dec. 27, 2016 (396 yds)

An individual passed for 400 + yards in a game: WAKE: Brian Kuklick vs. NC State, Nov. 7, 1998 (411 yds) OPP: Richard Lagow, at Indiana, Sept. 24, 2016 (496 yds)

THE LAST TIME...

An individual completed 20+ passes in a game: WAKE: John Wolford, vs. Army, Oct. 29, 2016 (23) OPP: Phillip Walker, vs. Temple, Dec. 27, 2016 (396 yds) (28)

An individual completed 30 + passes in a game: WAKE: John Wolford, at Syracuse, Sept. 12, 2015 (30) OPP: Daniel Jones, at Duke, Sept. 10, 2016 (31)

An individual completed 40 + passes in a game: WAKE: Rusty LaRue, vs. NC State, Nov. 18, 1995 (50) OPP: Kolton Browning, vs. ULM, Sept. 14, 2013 (43)

An individual made 10+ receptions in a game: WAKE: Cam Serigne, vs. Florida State, Oct 3, 2015 (10) OPP: Ventell Bryant, vs. Temple, Dec. 27, 2016 (11)

An individual had 100 + receiving yards in a game: WAKE: Tabari Hines, at NC State, Oct. 1, 2016 (125) OPP: Adonis Jennigs, vs. Temple, Dec. 27, 2016 (154) Ventell Bryant, vs. Temple, Dec. 27, 2016 (151)

An individual had 200+ receiving yards in a game: WAKE: John Henry Mills, at Duke, Nov. 30, 1990, (230 yds) OPP: Travis Rudolph, at Florida State, Oct. 15, 2016 (238)

An individual scored three touchdowns in a game: WAKE: Cade Carney, at Duke, Sept. 10, 2016 (3) OPP: Brandon Radcliff, at Louisville, Nov. 12, 2016 (3)

An individual scored four touchdowns in a game: WAKE: Chris Barclay, vs. East Carolina, Sept. 17, 2005 (4) OPP: C. Brockington, Connecticut, Nov. 15, 2003 (4)

A 50-yard field goal was kicked: WAKE: Mike Weaver, vs. Clemson, Nov. 4, 2014 (50 yds) OPP: Ross Martin, vs. Duke, Nov. 28, 2015 (51 yds)

A team rushed for 200+ yards in a game: WAKE: vs. Presbyterian, Aug. 31, 2017 (248 yds) OPP: vs. Presbyterian, Aug. 31, 2017 (207 yds)

A team rushed for 300+ yards in a game: WAKE: vs. Delaware, Sept. 17, 2016 (302 yds) OPP: at Louisville, Nov. 12, 2016 (346)

A team rushed for 400 + yards in a game: WAKE: vs. Presbyterian, Sept. 2, 2010 (415 yds) OPP: vs. Army, Sept. 22, 2012 (429 yds)

A team rushed for 500+ yards in a game: WAKE: vs. Tulsa, Oct. 16, 1971 (528 yds) OPP: at Clemson, Oct. 31, 1981 (536 yds)

A team rushed for less than 100 yards in a game: WAKE: at Florida State, Oct. 15, 2016 (68 yds) OPP: vs. Temple, Dec. 27, 2016 (minus 20 yds)

A team passed for 300 + yards in a game: WAKE: vs. Duke, Nov. 28, 2015 (338 yds) OPP: vs. Temple, Dec. 27, 2016 (396 yds)

A team passed for 400 + yards in a game: WAKE: vs. Miami, Oct. 31, 2009 (408 yds) OPP: at Indiana, Sept. 24, 2016 (496 yds) A team passed for less than 100 yards in a game: WAKE: vs. Virginia, Nov. 5, 2016 (83 yds) OPP: vs. Presbyterian, Aug. 31, 2017 (41 yds)

A team had 500 yards in total offense: WAKE: vs. Elon, Sept. 3, 2015 (591 yds) OPP: at NC State, Oct. 1, 2016 (527 yds)

A team had 600 yards in total offense: WAKE: vs. North Carolina, Oct. 26, 1968 (632 yds) OPP: at Indiana, Sept. 24, 2016 (611 yds)

A team had 700 yards in total offense: WAKE: Never OPP: at Florida State. Oct. 14, 1995 (749 vds)

A team had less than 300 yards in total offense: WAKE: vs. Boston College, Nov. 26, 2016 (287 yds) OPP: vs. Presbyterian, Aug. 31, 2017 (248 yds)

A team had less than 200 yards in total offense: WAKE: vs. Clemson, Nov. 19, 2016 (197 yds) OPP: vs. Boston College, Nov. 26, 2016 (167 yds)

An individual kicked 3+ field goals: WAKE: Mike Weaver, at Louisville, Nov. 12, 2016 (4) OPP: Aaron Boumerhi, vs. Temple, Dec. 27, 2016 (4)

An individual had 2+ interceptions: WAKE: Jessie Bates, at Indiana, Sept. 24, 2016 (2) OPP: Brandon Jackson, at Army, Sept. 19, 2015 (2)

A field goal was blocked: WAKE: Brad Watson, at Indiana, Sept. 24, 2016 OPP: vs. Mississippi State, Dec. 30, 2011

A punt was blocked: WAKE: Steve Donatell, at ULM, Aug. 28, 2014 OPP: Devante Peete, at Louisville, Nov. 12, 2016

A PAT was blocked: WAKE: Tylor Harris, at Clemson, Nov. 21, 2015 OPP: Jacobbi McDaniel, vs. Florida St., Oct. 8, 2011

A team scored a defensive PAT: WAKE: vs. Presbyterian, Sept. 2, 2010 OPP: at North Carolina, Nov. 8, 2003

Multiple blocked kicks in the same game: WAKE: C.J. Washington and Chris Givens each blocked punts at Vanderbilt, Nov. 27, 2010 OPP: at Maryland, two punts blocked, Oct. 30, 2010

A team did not punt in a game: WAKE: Not since 1946 OPP: at Clemson, Oct. 31, 1981

A player scored a touchdown on his birthday: WAKE: Josh Adams vs. Maryland, Sept. 22, 2007

OPPONENTS' SCHEDULES & RESULTS

PRESBYTERIAN BLUE HOSE (0-1, 0-0 BIG SOUTH)

at Wake Forest	L, 7-51
at The Citadel	6:00
CAMPBELL	7:00
CUMBERLAND UNIVERSITY (TENN.)	7:00
WOFFORD	7:00
SAINT FRANCIS (PA.)	1:00
CHARLESTON SOUTHERN*	12:00
KENNESAW STATE*	2:30
at Monmouth*	1:00
at Liberty*	3:30
GARDNER-WEBB*	1:00
	at Wake Forest at The Citadel CAMPBELL CUMBERLAND UNIVERSITY (TENN.) WOFFORD SAINT FRANCIS (PA.) CHARLESTON SOUTHERN* KENNESAW STATE* at Monmouth* at Liberty*

BOSTON COLLEGE EAGLES (1-0, 0-0 ACC)

	1	
Sept. 1	at Northern Illinois	W, 23-20
Sept. 9	WAKE FOREST*	1:00
Sept. 16	NOTRE DAME	12:00
Sept. 23	at Clemson*	TBA
Sept. 30	CENTRAL MICHIGAN	TBA
Oct. 7	VIRGINIA TECH*	TBA
Oct. 14	at Louisville*	TBA
Oct. 21	at Virginia*	TBA
Oct. 27	FLORIDA STATE*	8:00
Nov. 11	NC STATE*	TBA
Nov. 18	UCONN	7:00
Nov. 25	at Syracuse*	TBA

UTAH STATE AGGIES (0-1, 0-0 MOUTAIN WEST)

Sept. 1	at Wisconsin	L, 10-59
Sept. 7	IDAHO STATE	8:00
Sept. 16	at Wake Forest	3:00
Sept. 23	at San Jose State	7:30
Sept. 29	BYU	8:00
Oct. 7	COLORADO STATE*	4:30
Oct. 14	WYOMING*	4:30
Oct. 21	at UNLV*	6:00
Oct. 28	BOISE STATE*	10:00
Nov. 4	at New Mexico*	5:30
Nov. 18	HAWAI'I*	TBA
Nov. 25	at Air Force*	TBA

APPALACHIAN STATE MOUNTAINEERS (0-1, 0-0 SUN BELT)

Sept. 2	at Georgia	L, 10-31
Sept. 9	SAVANNAH STATE	3:30
Sept. 16	at Texas State*	7:00
Sept. 23	WAKE FOREST	TBA
Oct. 7	NEW MEXICO STATE*	TBA
Oct. 14	at Idaho*	5:00
Oct. 21	COASTAL CAROLINA*	TBA
Oct. 28	at UMass	3:30
Nov. 4	at Louisiana Monroe*	3:00
Nov. 9	GEORGIA STATE*	7:30
Nov. 25	at Georgia State*	TBA
Dec. 2	LOUISIANA*	TBA

FLORIDA STATE SEMINOLES (0 1 0 0 4 0 0)

(U-1, U-U ACC)				
Sept. 2	vs. Alabama	L, 7-24		
Sept. 9	LOUISIANA MONROE	7:00		
Sept. 16	MIAMI*	8:00		
Sept. 23	NC STATE*	TBA		
Sept. 30	at Wake Forest*	TBA		
Oct. 14	at Duke*	TBA		
Oct. 21	LOUISVILLE*	TBA		
Oct. 27	at Boston College*	8:00		
Nov. 4	SYRACUSE*	TBA		
Nov. 11	at Clemson*	TBA		
Nov. 18	DELAWARE STATE	TBA		
Nov. 25	at Florida	TBA		

CLEMSON TIGERS (1-0, 0-0 ACC)

Sept. 2	KENT STATE	W, 56-3
Sept. 9	AUBURN	7:00
Sept. 16	at Louisville*	3:30
Sept. 23	BOSTON COLLEGE*	TBA
Sept. 30	at Virginia Tech*	TBA
Oct. 7	WAKE FOREST*	TBA
Oct. 13	at Syracuse*	7:00
Oct. 28	GEORGIA TECH*	TBA
Nov. 4	at NC State*	TBA
Nov. 11	FLORIDA STATE*	TBA
Nov. 18	THE CITADEL	TBA
Nov. 25	at South Carolina	TBA

GEORGIA TECH YELLOW JACKETS (0-1, 0-0 ACC)

	(01,00400)		
Sept. 4	TENNESSEE	L, 41-42 (2ot)	
Sept. 9	JACKSONVILLE STATE	12:30	
Sept. 16	at Central Florida	7:30	
Sept. 23	PITTSBURGH*	TBA	
Sept. 30	NORTH CAROLINA*	TBA	
Oct. 12	at Miami*	8:00	
Oct. 21	WAKE FOREST*	TBA	
Oct. 28	at Clemson*	TBA	
Nov. 4	at Virginia*	TBA	
Nov. 11	VIRGINIA TECH*	TBA	
Nov. 18	at Duke*	TBA	
Nov. 25	GEORGIA	TBA	

LOUISVILLE CARDINALS (1-0, 0-0 ACC)

	1 - 1	/
Sept. 2	vs. Purdue	W, 35-28
Sept. 9	at North Carolina*	12:00
Sept 16	CLEMSON*	3:30
Sept. 23	KENT STATE	TBA
Sept. 30	MURRAY STATE	TBA
Oct. 5	at NC State*	8:00
Oct. 14	BOSTON COLLEGE*	TBA
Oct. 21	at Florida Sate*	TBA
Oct. 28	at Wake Forest*	TBA
Nov. 11	VIRGINIA*	TBA
Nov. 18	SYRACUSE*	TBA
Nov. 25	at Kentucky	TBA

NOTRE DAME FIGHTING IRISH (1 0)

(1-0)				
Sept. 2	TEMPLE	W, 49-16		
Sept. 9	GEORGIA	7:30		
Sept. 16	at Boston College	12:00		
Sept. 23	at Michigan State	8:00		
Sept. 30	MIAMI (OH)	5:00		
Oct. 7	at North Carolina	TBA		
Oct. 21	SOUTHERN CALIFORNIA	7:30		
Oct. 28	NC STATE	3:30		
Nov. 4	WAKE FOREST	3:30		
Nov. 11	at Miami	TBA		
Nov. 18	NAVY	3:30		
Nov. 25	at Stanford	TBA		

SYRACUSE ORANGE (1-0, 0-0 ACC)

	(
Sept. 1	CENTRAL CONNECTICUT STATE	W, 50-7
Sept. 9	MIDDLE TENNESSEE	3:30
Sept. 16	CENTRAL MICHIGAN	3:30
Sept. 23	at LSU	TBA
Sept. 30	at NC State*	TBA
Oct. 7	PITTSBURGH*	TBA
Oct. 13	CLEMSON*	7:00
Oct. 21	at Miami*	TBA
Nov. 4	at Florida State*	TBA
Nov. 11	WAKE FOREST*	TBA
Nov. 18	at Louisville*	TBA
Nov. 25	BOSTON COLLEGE*	TBA

NC STATE WOLFPACK (0-1, 0-0 ACC)

(0 1, 0 0 / 100)		
Sept. 2	vs. South Carolina	L, 28-35
Sept. 9	MARSHALL	6:00
Sept. 16	FURMAN	12:20
Sept. 23	at Florida State*	TBA
Sept. 30	SYRACUSE*	TBA
Oct. 5	LOUISVILLE*	8:00
Oct. 14	at Pittsburgh*	TBA
Oct. 28	at Notre Dame	3:30
Nov. 4	CLEMSON*	TBA
Nov. 11	at Boston College*	TBA
Nov. 18	at Wake Forest*	TBA
Nov. 25	NORTH CAROLINA*	TBA

DUKE BLUE DEVILS (1-0, 0-0 ACC)

Sept. 2	NC CENTRAL	W, 60-7
Sept. 9	NORTHWESTERN	12:00
Sept. 16	BAYLOR	12:30
Sept. 23	at North Carolina*	TBA
Sept. 29	MIAMI*	7:00
Oct. 7	at Virginia*	TBA
Oct. 14	FLORIDA STATE*	TBA
Oct. 21	PITTSBURGH*	TBA
Oct. 28	at Virginia Tech*	TBA
Nov. 11	at Army	12:00
Nov. 16	GEORGIA TECH*	TBA
Nov. 25	at Wake Forest*	TBA