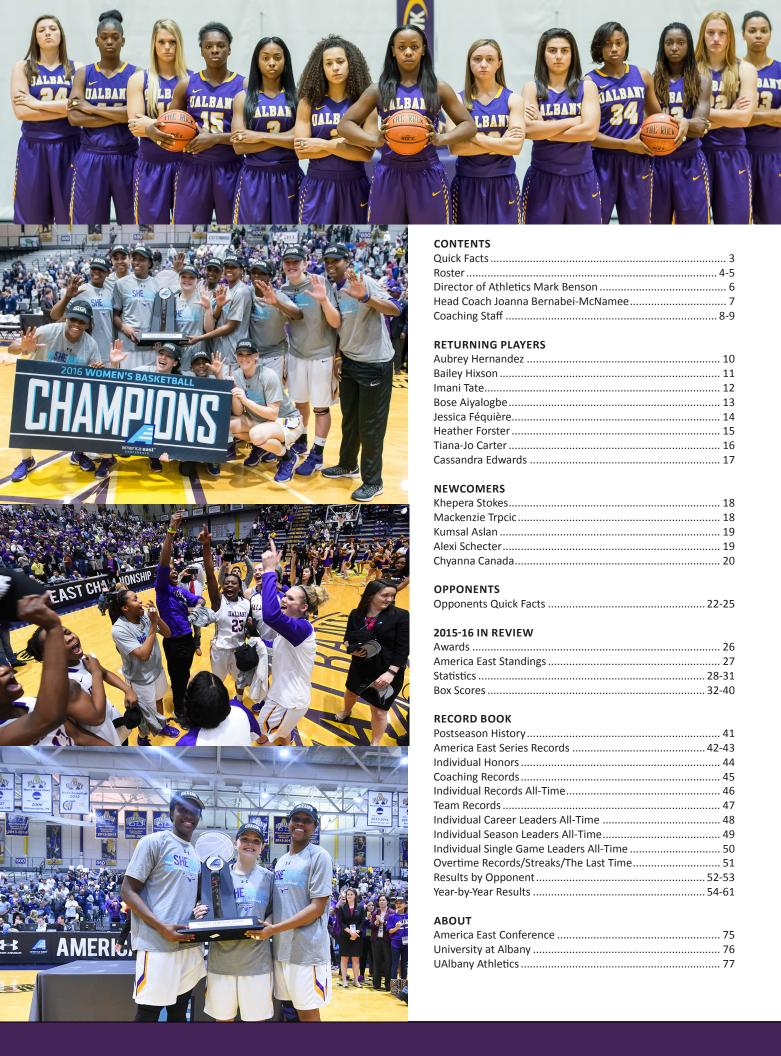


WOMEN'S BASKETBALL

2016-2017 -



= 2016-17 QUICK FACTS

	2016-17 SCHEDULE	
DATE	OPPONENT	TIME
11/12	Kentucky^	7:00 p.m.
11/13	Miami^	7:00 p.m.
11/16	ARMY WEST POINT	5:30 p.m.
11/19	BOSTON UNIVERSITY	7:00 p.m.
11/22	Fordham	7:00 p.m.
11/27	SIENA&	3:00 p.m.
11/30	St. John's	7:00 p.m.
12/3	Yale	2:00 p.m.
12/6	FAIRFIELD	7:00 p.m.
12/10	Wagner	1:00 p.m.
12/12	POST	7:00 p.m.
12/18	St. Bonaventure	1:00 p.m.
12/29	Dartmouth	7:00 p.m.
1/4	UMASS LOWELL*	7:00 p.m.
1/7	STONY BROOK*	2:00 p.m.
1/11	New Hampshire*	7:00 p.m.
1/16	UMBC*	7:00 p.m.
1/19	Binghamton*	7:00 p.m.
1/22	Maine*	1:00 p.m.
1/26	VERMONT*	12:00 p.m.
1/28	HARTFORD*	2:00 p.m.
2/1	UMass Lowell*	7:00 p.m.
2/4	Stony Brook*	2:00 p.m.
2/6	NEW HAMPSHIRE*	7:00 p.m.
2/9	BINGHAMTON*	7:00 p.m.
2/15	UMBC*	7:00 p.m.
2/18	MAINE*	2:00 p.m.
2/23	Vermont*	7:00 p.m.
2/26	Hartford*	2:00 p.m.
3/4	America East Quarterfinals#	TBA
3/5	America East Semifinals#	TBA
3/11	America East Finals	TBA
Home game	es in BOLD CAPS	
* America E	East Game	

- ^ Kentucky Classic (Lexington, Ky.)
- & Albany Cup (SEFCU Arena)
- # America East Tournament (Portland, Maine)



QUICK FAC	TS
Location	Albany, N.Y.
Enrollment	12,908
Nickname	Great Danes
Website	UAlbanySports.com
Twitter (Athletics)	@UAlbanySports
Twitter (Women's Basketball)	@UAlbanyWBB
Facebook	www.facebook.com/ualbanysports
Home Court	SEFCU Arena
Arena Capacity	4,538
President	James R. Stellar
Athletic Director	Mark Benson
Head Coach	Joanna Bernabei-McNamee
Basketball Office Phone:	518-442-3062
Women's Basketball Contact	John Reilly
Women's Basketball Contact Office Phone	518-442-5733
Women's Basketball Contact Office Email	jpreilly@albany.edu

COACHING INFORMATION

l	Head CoachJoa	anna Bernabei-McNamee (West Liberty State '97)
l	Record at UAlbany	0-0 (first season)
l	Career Record	81-45
l	Assistant Coach:	AJ Cohen (Louisville '13), first season
l	Assistant Coach:	Yolanda Griffith (FAU '93), first season
l	Assistant Coach:	Tony Perotti (Tennessee '99), first season
l	Director of Operations:Eliza	beth Tapler (Pacific Lutheran '15), second season
l	Athletic Trainer:	John Sylak
l	Strength & Conditioning Coach:.	Bridget Pryal
	Graduate Assistant Manager:	Erin Coughlin

TEAM INFORMATION

2015-16 Record:	28-5
Conference Affiliation	America East
Conference Record (Finish):	15-1 (T-1st)
Conference Tournament:	3-0 (Tournament Champs)
Postseason:	1-1 (NCAA Second Round)
Letterwinners Returning/Lost:	8/5
Starters Returning/Lost:	2/3
Newcomers:	5

PROGRAM HISTORY

First Year of Basketball	1964
All-Time Record:	603-565 (.516)
All-Time Division I Record:	249-260 (.489)
Total AE Championship Titles:	5 (2012, 2013, 2014, 2015, 2016)
Total AE Regular Season Titles:	4 (2013, 2014, 2015, 2016)

TV/RADIO ROSTER ===



2 AUBREY HERNANDEZ
R-Sr. / G / 5-6
Troy, N.Y.



KHEPERA STOKES
Fr. / G / 5-6
Baltimore. Md.



MACKENZIE TRPCIC Fr. / G / 5-7 Hamilton, Ontario



BAILEY HIXSON
Sr. / G / F / 6-1
Shortsville, N.Y.



12 IMANI TATE Sr. / G / 5-8 Bronx, N.Y.



BOSE AIYALOGBE
R-Jr. / G / 6-0
Lagos, Nigeria



15 JESSICA FÉQUIÈRE R-Jr. / G/F / 5-11 Montreal, Quebec



20 KUMSAL ASLAN Fr. / G / 5-8 Ankara, Turkey



22 HEATHER FORSTER So. / F / 6-2 Huntington, N.Y.



ALEXI SCHECTER
Fr. / C / 6-3
Lowell, Mass.



TIANA-JO CARTER
Jr. / F/C / 6-2
Naples, Maine



34 CASSANDRA EDWARDS Sr. / G/F / 5-11 Brampton, Ontario



44 CHYANNA CANADA So. / F / 6-2 Syracuse, N.Y.



JOANNA BERNABEI-MCNAMEE Head Coach First year at UAlbany



YOLANDA GRIFFITH Assistant Coach First year at UAlbany



AJ COHEN Assistant Coach First year at UAlbany



TONY PEROTTI Assistant Coach First year at UAlbany



ELIZABETH TAPLER
Director of Operations
Second year at UAlbany



ERIN COUGHLINGraduate Assistant Manager
First year at UAlbany



BRIDGET PRYAL Strength & Conditioning Coach Third year at UAlbany

= 2016-17 ROSTER

NUMERICAL

No.	Name	Pos.	Ht.	CI.	Hometown/Previous School
00	Mackenzie Trpcic	G	5-7	Fr.	Hamilton, Ontario/St. Mary's
2	Aubrey Hernandez	G	5-6	R-Sr.	Troy, N.Y./Hudson Valley C.C.
3	Khepera Stokes	G	5-6	Fr.	Baltimore, Md./Baltimore Polytechnic Institute
10	Bailey Hixson	G/F	6-1	Sr.	Shortsville, N.Y./Monroe C.C.
12	Imani Tate	G	5-8	Sr.	Bronx, N.Y./Bishop Loughlin
13	Bose Aiyalogbe	G	6-0	R-Jr.	Lagos, Nigeria/Life Center Academy
15	Jessica Féquière	G/F	5-11	R-Jr.	Montreal, Quebec/Champlain College StLambert
20	Kumsal Aslan	G	5-8	Fr.	Ankara, Turkey/St. Timothy's School
22	Heather Forster	F	6-2	So.	Huntington, N.Y./Huntington
24	Alexi Schecter	С	6-3	Fr.	Lowell, Mass./Lowell
33	Tiana-Jo Carter	F/C	6-2	Jr.	Naples, Maine/Lake Region
34	Cassandra Edwards	G/F	5-11	Sr.	Brampton, Ontario/Notre Dame CSS
44	Chyanna Canada	F	6-2	So.	Syracuse, N.Y./Nottingham

ALPHABETICAL

No.	Name	Pos.	Ht.	CI.	Hometown/Previous School
13	Bose Aiyalogbe	G	6-0	R-Jr.	Lagos, Nigeria/Life Center Academy
20	Kumsal Aslan	G	5-8	Fr.	Ankara, Turkey/St. Timothy's School
44	Chyanna Canada	F	6-2	So.	Syracuse, N.Y./Nottingham
33	Tiana-Jo Carter	F/C	6-2	Jr.	Naples, Maine/Lake Region
34	Cassandra Edwards	G/F	5-11	Sr.	Brampton, Ontario/Notre Dame CSS
15	Jessica Féquière	G/F	5-11	R-Jr.	Montreal, Quebec/Champlain College StLambert
22	Heather Forster	F	6-2	So.	Huntington, N.Y./Huntington
2	Aubrey Hernandez	G	5-6	R-Sr.	Troy, N.Y./Hudson Valley C.C.
10	Bailey Hixson	G/F	6-1	Sr.	Shortsville, N.Y./Monroe C.C.
24	Alexi Schecter	С	6-3	Fr.	Lowell, Mass./Lowell
3	Khepera Stokes	G	5-6	Fr.	Baltimore, Md./Baltimore Polytechnic Institute
12	Imani Tate	G	5-8	Sr.	Bronx, N.Y./Bishop Loughlin
00	Mackenzie Trpcic	G	5-7	Fr.	Hamilton, Ontario/St. Mary's

Head Coach: Joanna Bernabei-McNamee (West Liberty State '97, first season)

Assistant Coach: Yolanda Griffith (Florida Atlantic '93, first season)

Assistant Coach: AJ Cohen (Louisville '13, first season) **Assistant Coach:** Tony Perotti (Tennessee '99, first season)

Director of Basketball Operations: Elizabeth Tapler (Pacific Lutheran '15), second season

Graduate Assistant Manager: Erin Coughlin (UAlbany '16), first season

PRONUNCIATION GUIDE

Joanna Bernabei-McNamee - BURN-eh-bee

Khepera Stokes - KEHP-rah Mackenzie Trpcic - TERP-chich Jessica Féquière - feck-e-AIR-eh

Imani Tate - e-MAH-nee

Bose Aiyalogbe - BO-say eye-ya-low-bae

Kumsal Aslan - KOOM-sal Chyanna Canada - SHY-anna

CLASS BREAKDOWN

Senior

Cassandra Edwards Jessica Féquière Aubrey Hernandez Bailey Hixson Imani Tate

Junior

Bose Aiyalogbe Tiana-Jo Carter

Sophomore

Chyanna Canada Heather Forster

Freshman

Kumsal Aslan Alexi Schecter Khepera Stokes Mackenzie Trpcic

POSITION BREAKDOWN

Guard

Kumsal Aslan Bose Aiyalogbe Aubrey Hernandez Khepera Stokes Imani Tate Mackenzie Trpcic

Forward

Chyanna Canada Heather Forster

Guard/Forward

Cassandra Edwards Jessica Féquière Bailey Hixson

Forward/Center

Tiana-Jo Carter

Center

Alexi Schecter

STATE BREAKDOWN

Maine

Tiana-Jo Carter

Massachusetts

Alexi Schecter

Maryland

Khepera Stokes

New York

Chyanna Canada Heather Forster Aubrey Hernandez Bailey Hixson Imani Tate

Nigeria

Bose Aiyalogbe

Ontario

Cassandra Edwards Mackenzie Trpcic

Quebec

Jessica Féquière

Turkey

Kumsal Aslan

DIRECTOR OF ATHLETICS MARK BENSON



The University at
Albany named Mark Benson
as director of athletics on
August 20, 2014. Benson,
46, became the University's
second AD since the program
entered Division I sports in
1999. As director, Benson
provides leadership for
UAlbany's NCAA Division
I, 19-sport intercollegiate
athletics program and its
scholar student athletes.

In his first year, the UAlbany men's and women's athletics teams were

recognized in the final Capital One Cup standings, which honors the nation's best Division I athletic programs. The Great Dane women's programs finished 49th, while the men placed 50th out of 106 ranked schools and 347 total NCAA Division I athletic programs.

UAlbany competed in a school-record six NCAA Tournaments, while winning nine conference championships, and was one of three universities in the country to have its men's basketball, women's basketball, men's lacrosse, women's lacrosse, field hockey, and women' golf teams make NCAA Division I Tournament

appearances -- the others were Duke and North Carolina. With field hockey's run to the Final Four and men's lacrosse's quarterfinal appearance, the Great Danes boasted two top-10 national finishes under Benson's surveillance.

Prior to UAlbany, Benson was the senior associate athletic director at Old Dominion University. He also served as the assistant vice president for Athletic Development for eight years, and was an adjunct professor in the Sports Management Program. During his time at Old Dominion, Benson was responsible for budget preparation and administration, as well as providing sport supervision for men's and women's sailing. During Benson's tenure at Old Dominion, the Athletic Endowment grew more than \$16 million and the Old Dominion Athletic Foundation annual fund grew from \$400,000 to \$4.1 million. Benson was responsible for soliciting seven \$1 million plus gifts to athletics, as well as numerous significant commitments from donors.

Prior to his time at Old Dominion, Benson worked at Coca-Cola Enterprises, Inc. as an Educational Channel manager. In his role with Coca-Cola, he managed the Educational Channel for the Commonwealth Division, which covers sales centers from eastern Delaware to eastern North Carolina. Benson developed financial and marketing proposals as well as negotiated beverage contracts with colleges and universities within his division.

Benson and his wife Hunter are the parents of three daughters, Vandy Grace, Lydon and Hannum. He is a graduate of North Carolina State University.



HEAD COACH JOANNA BERNABEI-MCNAMEE



University at Albany Director of Athletics Mark Benson announced Friday, April 15th the hiring of Joanna Bernabei-McNamee as the 11th head women's basketball coach in program history and fourth head coach in the Great Danes'

Bernabei-McNamee (pronounced Bern-uh-BEE Mac-Na-MEE), a native of Weirton, W.Va., comes to UAlbany after three seasons as the head coach of the University of Pikeville in Pikeville, Ky. There, McNamee racked up 63 wins and led the program to back-to-back National Tournament berths, including a program-record 26 victories and an NAIA Final Four appearance in 2016. McNamee was named

the 2016 Women's Basketball Coaches Association (WBCA) NAIA Regional Coach of the Year, and was also named the 2015 Mid-South Conference Coach of the Year.

Prior to Pikeville, McNamee coached at the NCAA Division I level for 10 years. She served as assistant coach and recruiting coordinator at the University of Maryland for four seasons from 2003 to 2007, and helped pilot the Terrapins to the 2006 National Championship. Maryland beat Duke 78-75 in overtime for the title and finished with a record of 34-4. During her tenure, she brought in four straight nationally ranked recruiting classes, including three in the top 10.

McNamee spent two years at West Virginia University as an assistant coach where she was a scout, position coach and recruiting coordinator. Before her time as a Mountaineer, McNamee had a two-year stint at Eastern Kentucky where she was responsible for scouting, individual player development, as well as serving as the recruiting coordinator.

Coach Mac gained head coaching experience in 1998 at West Virginia Wesleyan where she compiled an 18-9 record and a third-place finish in the West Virginia Intercollegiate Athletic Conference (WVIAC), while also acting as the school's Senior Women's Administrator.

McNamee attended West Liberty State where she was a Division II All-American and a four-time first-team All-WVIAC selection as a point guard. Named the 1997 WVIAC Player of the Year, she still holds the NCAA Division II career assists record of 1,107 and the record for assists in a game with 24. She is one of only four players in NCAA history to record over 1,000 points and 1,000 assists, finishing her stellar career with 1,317 total points.

McNamee also holds NCAA records for average assists per game (9.5), and the school and conference marks for assists in a game, season (294) and career. She led her team to an 80-36 record over four years and is listed on West Liberty's Top 20 All-Time Best Athletes list. She was the first woman to be named first-team All-West Virginia Athletic Conference for four years and was inducted into the West Liberty State Athletic Hall of Fame in 2002 and the Ohio Valley Athletic Conference Hall of Fame in 2011.

McNamee earned her bachelor's degree in exercise physiology in 1997 from West Liberty and a master's degree from Eastern Kentucky in sports administration in 1999.

Joanna and her husband Joe McNamee have two sons, Luke (9) and Caden (8). McNamee took a nearly four-year hiatus from coaching (2009-13) to focus on raising her children.

Coach Mac takes over a UAlbany program that has won a combined nine America East Conference tournament and regular season titles in the last five seasons, and has made five consecutive appearances in the NCAA Tournament. In the 2015-16 season, UAlbany defeated No. 5 Florida for the program's first-ever Division I NCAA Tournament victory.

COACH MAC'S COACHING HISTORY

Year	School	Position	Record
2015-16	Pikeville	Head Coach	26-9
	-NAIA D-I Final Four		
2014-15	Pikeville	Head Coach	23-8
2013-14	Pikeville	Head Coach	14-18
2008-09	West Virginia	Assistant Coach	25-8
2006-07	Maryland	Assistant Coach	28-6
2005-06	Maryland	Assistant Coach	34-4
	-NCAA D-I Champions		
2004-05	Maryland	Assistant Coach	22-10
2003-04	Maryland	Assistant Coach	18-13
2000-01	West Virginia	Assistant Coach	6-22
1999-00	West Virginia	Assistant Coach	10-17
1998-99	W. Virginia Wesleyan	Head Coach	18-10
1997-98	Eastern Kentucky	Graduate Assistant	20-8

Overall Head Coaching Record: 81-45 Record at UAlbany: 0-0

Education:

West Liberty State '97, B.A. in Exercise Physiology Eastern Kentucky '98, M.S. in Sports Administration

Husband: Joe McNamee Children: Luke, Caden

YOLANDA GRIFFITH

Assistant Coach • Florida Atlantic '93 • 1st season



Women's Basketball Hall of Fame member, two-time gold medalist and 11-year WNBA veteran Yolanda Griffith has joined the UAlbany women's basketball team as an assistant coach starting in the 2016-17 season.

Griffith formerly was an assistant coach at UMass from 2014-16, Lafayette for the 2013-14 season and Dartmouth from 2011-13. She also served as an adjunct assistant coach with the Indiana Fever in the WNBA in 2009.

Griffith had an 11-year career in the WNBA, including being a seven-time

All-Star and the league's MVP in 1999 with the Sacramento Monarchs. The 2nd overall pick in 1999 was a member of the league's all-decade team and led the Monarchs to the 2005 WNBA title, being named Finals MVP. In her career, Griffith shot 50.6% from the floor, finishing with 4,238 points, 2,444 rebounds, 529 steals, 453 assists and 323 blocks. In 2011, she was voted as one of the top-15 players of all-time in WNBA history. She also played professionally in China, Germany, Italy, Russia and South Korea.

Griffith also was a member of the U.S. National Team in the 2000 Olympics in Sydney and the 2004 Olympics in Athens, helping the United States to the gold medal in each, combining to go a perfect 16-0 against its international competition.

In 2014, Griffith was elected to the Women's Basketball Hall of Fame in her first year of eligibility.

She formerly was a member of the Women's Developmental National Team Committee for USA Basketball, evaluating athletes, coaches and policies as the athlete representative. She helped review hundreds of athletes for 35 spots for trails for USA Basketball, including the U16 and U17 Developmental Teams.

AJ COHEN

Assistant Coach • Louisville '13 • 1st season



UAlbany women's basketball head coach Joanna Bernabei-McNamee has announced that AJ Cohen has joined the team as an assistant coach for the Great Danes.

Cohen comes to UAlbany after serving under Bernabei-McNamee at Pikeville as the graduate assistant coach for two years. He also was the assistant to video coordinator and practice player for over two years for the University of Louisville women's basketball team under head coach Jeff Walz.

Cohen served at the University of Pikeville as the graduate assistant coach from August 2014 to June 2016. Helping the Bears to the

program's first-ever NAIA Fab Four in 2016, Cohen assisted with film exchange, opponent scouting, game day preparation and daily practice plans. He also served as the co-head coach of the junior varsity team.

At Louisville, Cohen served in multiple capacities as an undergraduate. He helped with opponent scouting breakdown and filming home games as the assistant to video coordinator and was a male practice player to help with scouting purposes.

Since April 2015, Cohen has served as an assistant coach of the All-Ohio Black EYBL Women's Basketball program, which has included 2015 USA U16 National Team players. He develops practice plans and helps with implementation of playing strategies.

A native of Pittsburgh, Pa., Cohen graduated from Louisville in December of 2013 with a Bachelor's Degree of Science in marketing. He is currently working on his MBA.



TONY PEROTTI

Assistant Coach • Tennessee '99 • 1st season



Tony Perotti enters his first season as an assistant coach at UAlbany. Perotti will be coaching the Great Danes' perimeter players this season as well as serving as the program's recruiting coordinator.

In the summer of 2016 Perotti was selected to attend the WBCA's "Center for Coaching Excellence." The WBCA chooses assistant coaches throughout all three divisions to attend the prestigious workshop. The workshop is designed to create an environment for growth for assistant coaches to master their craft.

Perotti played a vital role in lifting the LSU program back to national prominence with three 20-win seasons and four consecutive NCAA Tournament appearances highlighted by back-to-back NCAA Sweet 16 trips.

Perotti was instrumental in the development of WNBA draftees LaSondra Barrett and Theresa Plaisance as well as free agent Shanece McKinney. Plaisance went on to continue her career professionally with the WNBA's Tulsa Shock/Dallas Wings and McKinney played in the WNBA for the New York Liberty. Plaisance was a two-time All-SEC First-Team selection and became LSU's first SEC scoring champion during her junior season since Seimone Augustus in 2006. She is one of 18 players in program history to collect 1,000 points and 500 rebounds. During Perotti's first season with the Lady Tigers in 2012-13, LSU reached its highest win total since 2008. The Lady Tigers captured 23 wins, reached the championship game of the Southeastern Conference Tournament and earned a berth in the NCAA Tournament second round.

Perotti helped guide UCLA to national prominence in his three seasons, which included two NCAA Tournament appearances and a 72-26 overall record. UCLA made drastic improvements in every season. In 2008-09, the Bruins compiled a 19-12 record and finished fourth in the Pac-10 Conference. The following year, Perotti and UCLA went 25-9 overall and reached the second round of the NCAA Tournament

Prior to UCLA, Perotti served as an assistant coach at Northern Arizona University for four seasons from 2004-08. He was the associate head coach his last two years at NAU. He served primarily as the team's recruiting coordinator, game scouting coordinator and in the development of the perimeter players. In his four seasons at NAU, Perotti helped the Lumberjacks compile 71 victories, win the Big Sky Conference Tournament and advance to the school's first-ever NCAA Tournament. During his tenure, the Lumberjacks set school records for field goals, points scored, assists, rebounds, three-point shots made and free throw percentage. Guard Sade Cunningham set a school record for single-season and career assists.

Perotti officially joined the collegiate coaching ranks as an assistant for five seasons at the University of San Francisco. He was the team's top assistant from 2000-04 and worked as the third assistant in his first season. He also served as the program's recruiting coordinator in 2000 and 2002-03.

Before his time at USF, Perotti worked as an office assistant and summer camp coach at the University of Tennessee. He also served as a practice player for two seasons with the Lady Vols. While in Knoxville, Perotti gained coaching experience in 1999 as the co-head coach of the 11-and-under AAU team Knoxville Lady Lakers. At Tennessee, he earned his bachelor's degree in 1999 in sports management with a minor in business administration.

Perotti grew up on Lone Pine Farm in Millerton, N.Y. He learned the value of a hard day's work from his father, John and grandfather, Frank and received his basketball skill from his mother, Victoria and grandmother, Doris. Perotti has three siblings, brother Stephen and sisters Terry and Kelly, and three nieces, Krissy, Cassidy and Alexis.

ELIZABETH TAPLER

Director of Operations • Pacific Lutheran '15 • 2nd season



Liz Tapler begins her first season with the UAlbany women's basketball program as the director of operations.

Tapler graduated from Pacific Lutheran University in Tacoma, Washington May 2015 with a B.S. in Geoscience and a minor in environmental studies. Her senior year at PLU, Tapler interned at TORAY Composites, a carbon fiber manufacturing company, in Puyallup, Washington, as a Safety and Environmental Associate. With her Geoscience degree, Tapler has been able to spend 6-weeks in New Zealand completing field work with Massey University. Tapler has now turned her attention back to what she loves, sports.

Tapler was a student athlete at Pacific Lutheran University. She was a heptathlon athlete for PLU's Track and Field team, and also rowed for PLU's crew team. Her specialty events were high jump, 100 meter hurdles and shotput.

Tapler is a native to the Albany area. She grew up in Guilderland, NY and attended Guilderland Schools. Tapler was a three time varsity player in Volleyball, Basketball and Track & Field both her junior and senior year for the Lady Dutch. Outside of competing in sports, Tapler has been a volunteer basketball coach for the Guilderland Girls Basketball Organization (GBC).

ERIN COUGHLIN

Graduate Assistant Manager • UAlbany '16 • 1st season



A member of four America East champion teams, former guard Erin Coughlin has rejoined the Great Danes as the team's graduate assistant manager starting in the 2016-17 season.

Coughlin was a two-time team captain for the Great Danes, playing from 2012-16 and helping UAlbany win four America East titles and the program's first ever NCAA Division I Tournament victory this past season. She finished her career ranked fifth in UAlbany history in career three-point field goals with 140 and was one of the team's primary defensive guards all four years.

Coughlin is one of four UAlbany women's basketball players to be part of four America East titles. She finished her career with 484 points, 169 assists, 151 rebounds and 102 steals.

Coughlin graduated from UAlbany in 2016 with a degree in English, minoring in Spanish.





2015-16: Appeared in 10 games for UAlbany as a reserve, finishing with two points, five rebounds and two assists in 22 minutes... Made collegiate debut at Boston University (11/18)... Scored first points off a field goal at UMBC (1/6)... Played in first two America East Tournament games vs. Vermont (3/5) and at Binghamton (3/6), recording a rebound in each

UAlbany: Earned a scholarship with UAlbany starting in the 2015-16 season.

High School: Lettered four years in basketball and one year in soccer at Loudonville Christian... Served as a team captain in junior and senior seasons... In senior year, averaged 13.5 points a game, totaling 175.

Personal: Majoring in digital forensics... Daughter of Kelly Holter... Has a brother, Todd.

JUCO: Attended Hudson Valley Community College, graduating in 2014.

	HERNANDEZ CAREER STATS																
<u>Year</u>	G-S	Min-Avg	FG-A	%	3FG-A	%	FT-A	%	Off-Def	Reb	Avg	Ast	то	Blk	Stl	Pts	Avg
2015-16	10-0	22-2.2	1-10	.100	0-5	.000	0-4	.000	1-4	5	0.5	2	1	1	0	2	0.2
Career	10-0	22-2.2	1-10	.100	0-5	.000	0-4	.000	1-4	5	0.5	2	1	1	0	2	0.2

SINGLE-GAME HIGHS

Points: 2 (@ UMBC, Jan. 6, 2016) Field Goals: 1 (@ UMBC, Jan. 6, 2016)

Three-Point Field Goals: N/A

Hudson Valley C.C.

Rebounds: 2 (@ Vermont, Feb. 6, 2016) Assists: 1 (@ UMass Lowell, Jan. 27, 2016)

Blocks: 1 (@ UNH, Jan. 13, 2016)

Steals: N/A





Shortsville, N.Y. Monroe C.C.



2015-16: Reserve three-point specialist for UAlbany, playing in 11 games... Shot 50% from three, finishing with 34 points, 15 rebounds and 10 three-point field goals... Hit at least one three-point field goal in seven games played... Scored six points and grabbed four rebounds at Boston University (11/18)... Five points, three rebounds and a steal in home win vs. UNH (2/11)... Perfect three-for-three from three-point range in America East Tournament victory vs. Vermont (3/5)

JUCO: Graduated from Monroe Community College in 2015... Two-year starter, leading Tribunes to combined 53-7 record and fourth place in 2015 NJCAA Tournament... Region 3, District 2 All-Star, First Team All-Region and First Team NJCAA All-Tournament Team in 2014-15 season... Shot 43.6% in JUCO career, averaging 10.7 points per game... 44% three-point FG rate as a sophomore team captain, shooting 46.1% from the field for 11.8 points a game... Earned the Monroe CC Women's Sportsmanship Award in 2015.

High School: Competed in basketball, softball, soccer and outdoor track at Manchester-Shortsville Central School District (Red Jacket)... Player of the Year for Finger Lakes West in senior year, also being named Third Team All-State, First Team All-Great Rochester and Finger Lakes Fab Five... Scored 1,594 points in high school, averaging 16 points and 8.6 rebounds a contest... Member of the National Honor Society.

Personal: Intending to major in business... Daughter of James and Diane Hixson... Has a brother, Tyler, who played basketball at Keuka College.

	HIXSON CAREER STATS																
Year	G-S	Min-Avg	FG-A	%	3FG-A	%	FT-A	%	Off-Def	Reb	Avg	Ast	то	Blk	Stl	Pts	Avg
2015-16	11-0	79-7.2	12-23	.522	10-20	.500	0-2	.000	0-15	15	1.4	2	5	1	2	34	3.1
Career	11-0	79-7.2	12-23	.522	10-20	.500	0-2	.000	0-15	15	1.4	2	5	1	2	34	3.1



SINGLE-GAME HIGHS

Points: 9 (vs. Vermont, Mar. 5, 2016)

Field Goals: 3 (vs. Vermont, Mar. 5, 2016)

Three-Point Field Goals: 3 (vs. Vermont, Mar. 5, 2016) Rebounds: 4 (@ Boston University, Nov. 18, 2015) Assists: 1 (2x, last: vs. UNH, Feb. 11, 2016)

Blocks: 1 (vs. UMass Lowell, Feb. 25, 2016) Steals: 1 (2x, last: vs. UNH, Feb. 11, 2016)



2015-16: America East All-Conference First Team and All-Defensive Team... Fourth highest scoring season in UAlbany women's basketball history with 604 points and fourth highest season in steals with 103... Eighth in all of Division I with 3.12 steals per game and 53rd with 18.3 points per game... Ranked first in America East in steals per game, second in points per game, third in assists per game at 4.1, eighth in field goal % at 48% and 13th in rebounding at 5.6 per game... Three-time America East Player of the Week... MVP of the **URI Tournament and** member of the America East All-Tournament Team... Totaled 604 points, 186 rebounds,

135 assists and 103 steals... Scored in double figures in 30 of 33 games played, including 13 20+ point games... Began season with 24 points and nine rebounds in win over Pepperdine (11/15), following with 20 points and four steals in victory at BU (11/18)... Career-high 33 points off 11-16 shooting and 11-13 from the free throw line, adding six steals vs. Toledo (11/21), following with 14 points and six steals in win at Rhode Island (11/22) to earn MVP honors of the URI Tournament... 27 points, nine rebounds and five steals in Albany Cup victory over Siena (12/12)... Opened America East play with 18 points and nine rebounds at UMBC (1/6)... 29 points in victory over Stony Brook (1/21)... Picked up a doubledouble with 18 points and 10 rebounds in home win vs. UMBC (2/3)... Perfect 12-for-12 from the free throw line, adding seven field goals for 26 points vs. UNH (2/11)... Finished regular season with 28 points, eight steals, four assists and six rebounds vs. Hartford (2/28)... Career-high 11 assists with nine points in America East Tournament semifinal victory at Binghamton (3/6)... 15 points, five assists and nine rebounds in AE title game win vs. Maine (3/13)... Led all players with 28 points in NCAA Tournament victory over Florida (3/18), adding eight rebounds and five steals

2014-15: America East Sixth Player of the Year, America East All-Conference Second Team and All-Tournament Team... Fourth-highest single scoring season in UAlbany history with 469 points... Ranked third in the America East in field goal % (49.5%), fourth in free throw % (78.3%), third in steals per game (2.0), seventh in points per game (14.2) and 12th in rebounds per game (6.1)... Ranked 58th in all of Division I in field goal percentage... Two-time America East Player of the Week: December 1st, March 2nd... Played in all 33 games, starting 16... Tallied 469 points, 202 rebounds, 79 assists and 66 steals... Scoring double-digits in 27 of 33 UAlbany games, including two double-doubles and six 20+ point contests... Led UAlbany with 22 points off 9-11 shooting and nine rebounds in Preseason WNIT victory over St. Francis Brooklyn (11/14), following with six points and season-high 15 rebounds, including game-finisher, in win at Penn State (11/16) for program's first Power Five victory... 9-of-10 from the field for 21 points, six boards and three steals in win at Canisius (11/26)... 20 points and three steals in Albany Cup victory over Siena (12/13)... Career-high 30 points, 15 rebounds and five steals off 10-17 shooting and 10-13 from the line in home victory over Hartford (1/25)... Double-double at UNH (2/4) with 17 points and 10 rebounds... Scored 20+ points in two-straight victories over Vermont, with 27 points and eight boards on Senior Day (3/7) and 21 points and eight rebounds in the America East quarterfinals (3/7)... 18 points, nine rebounds and seven assists off 9-13 shooting in AE title game victory over Hartford (3/13)... Led all scorers with 17 points, eight steals and six rebounds in NCAA First Round game at Duke (3/20)

2013-14: Primary reserve for UAlbany, playing in 32 games off the bench... Averaged 4.2 points and 3.1 rebounds per game, shooting 39.4% from the field... Totaled 134 points, 100 rebounds, 32 assists and 28 steals... Four double-digit point games, started with 13 points in win over Maine (1/18)... Shot 8-12 from the field for 18 points, nine rebounds and four assists in America East Tournament win over Binghamton (3/7)

High School: Four-year letterwinner in basketball and volleyball at Bishop Loughlin... ranked #45 among guards in ESPN Class of 2017... top scorer and top-five ranked player in New York City as a senior, averaging 25 points and four rebounds a game to earn First Team All-City... Scored over 1,000 points in her career... Led the Lions to berths in the Federation, State and City Championships... Earned Second Team All-City and First Team All-Tournament honors as a junior, New York Times and Daily News honorable mention sophomore year... team captain and MVP all four years of high school... earned MVP honors in Rose Classics Summer Jam and The Mecca... earned Coaches Award and Best Offensive Player Award freshman year... MVP of the volleyball team all four years.

Personal: Undecided on a major... Daughter of Tiquon Tate and Tara Banks... Has two sisters, Aaliyah and Allanah, and two brothers, Karriem and Malik.

	TATE CAREER STAT

Year	G-S	Min-Avg	FG-A	%	3FG-A	%	FT-A	%	Off-Def	Reb	Avg	Ast	TO	Blk	Stl	Pts	Avg
2013-14	32-0	439-13.7	56-142	.394	0-9	.000	22-42	.524	38-62	100	3.1	32	54	1	28	134	4.2
2014-15	33-16	925-28.0	184-372	.495	0-2	.000	101-129	.783	74-128	202	6.1	79	96	1	66	469	14.2
2015-16	33-19	1086-32.9	237-494	.480	0-5	.000	130-173	.751	71-115	186	5.6	135	121	3	103	604	18.3
Career	98-35	2450-25.0	477-1008	.473	0-16	.000	253-344	.735	183-305	488	5.0	247	271	5	197	1207	12.3

SINGLE-GAME HIGHS

Points: 33 (vs. Toledo @ URI Tournament, Nov. 21, 2015) Field Goals: 13 (2x, last: vs. Hartford, Feb. 28, 2016)

Three-Point Field Goals: N/A

Rebounds: 15 (2x, last: vs. Hartford, Jan. 25, 2015) Assists: 11 (@ Binghamton, Mar. 6, 2016)

Blocks: 1 (4x, last: vs. Vermont, Mar. 5, 2016)

Steals: 8 (vs. Hartford, Feb. 28, 2016)







Tournament victories



2014-15: Played as a reserve in 14 games, making collegiate debut on November 14th vs. St. Francis Brooklyn (11/14), making first point off a free throw... Finished with 21 points, 13 rebounds and two steals... Scored first collegiate basket at Binghamton (1/14), going 2-2 from the field for four points... Careerhigh six points vs. UMass Lowell (2/7), following with four points and three



rebounds vs. Binghamton (2/11)

2013-14: Redshirt season. Earned the Spellman Award for academic achievement.

High School: Played at the Life Center Academy in New Jersey... Ranked #48 wing in ESPN Class of 2017... Led Warriors to combined 60-5 record in final two years, including helping team to a #25 national ranking and NACA Championship in her senior year... Honored as Best Defensive Player in 2012 and earned a Sportsmanship Award in 2013.

Personal: Majoring in law... Daughter of Joseph and Agnes Aiyalogbe... Has a sister, Joy, and a brother, Osaze.

	AIYALOGBE CAREER STATS																
Year	G-S	Min-Avg	FG-A	%	3FG-A	%	FT-A	%	Off-Def	Reb	Avg	Ast	то	Blk	Stl	Pts	Avg
2014-15	14-0	76-5.4	7-17	.412	0-0	.000	7-11	.636	4-9	13	0.9	0	9	0	2	21	1.5
2015-16 Career	31-15 45-15	508-16.4 584-13.0	17-42 24-59	.405 .407	0-0 0-0	.000	6-12 13-23	.500 .565	33-29 37-38	62 75	2.0 1.7	28 28	29 38	2	15 17	40 61	1.3 1.4



SINGLE-GAME HIGHS

Points: 8 (2x, last: vs. Vermont, Jan. 9, 2016) Field Goals: 4 (2x, last: vs. Vermont, Jan. 9, 2016)

Three-Point Field Goals: N/A

Rebounds: 6 (vs. Binghamton, Feb. 8, 2016) Assists: 4 (vs. UMass Lowell, Feb. 25, 2016) Blocks: 1 (2x, last: vs. UMass Lowell, Feb. 25, 2016)

Steals: 2 (4x, last: vs. UMass Lowell, Feb. 25, 2016)





2015-16: Sat out the season due to injury, granted redshirt season.

2014-15: Served as a reserve in 21 games... Finished season with 49 points, 35 rebounds and 11 steals... Earned eight points and six rebounds, each then careerhighs, in Preseason WNIT victory over St. Francis Brooklyn (11/14)... Career-high eight rebounds, adding two steals and four points, in road win at Vermont (1/29).

2013-14: Reserve off the bench, playing 17 games as a freshman... Totaled 40 points, 20 rebounds and five three-point field goals in 99 minutes of play... Scored eight points in road win over Binghamton (1/20).

High School: Three-year letterwinner at Champlain College Saint-Lambert... team MVP in final two years... as a senior team captain, earned First All-Star Team in Reseau Sport Etudiant du Quebec... shot 44.5% from the field for 17.2 points, 10.6 rebounds and 2.1 steals a game.

Personal: Majoring in business administration... Daughter of Woeche and Renette Féquière... Has two brothers, Jay and Ridge.

	FÉQUIÈRE CAREER STATS																
						ILQUI	LIKE CAI	ILLII J	17.13								
<u>Year</u>	G-S	Min-Avg	FG-A	%	3FG-A	%	FT-A	%	Off-Def	Reb	Avg	Ast	TO	Blk	Stl	Pts	Avg
2013-14	17-0	99-5.8	13-46	.283	5-22	.227	9-12	.750	10-10	20	1.2	2	8	2	1	40	2.4
2014-15	21-0	175-8.3	19-44	.432	3-12	.250	8-14	.571	16-19	35	1.7	1	14	1	11	49	2.3
Career	38-0	274-7.2	32-90	.356	8-34	.235	17-26	.654	26-29	55	1.4	3	22	3	12	89	2.3

SINGLE-GAME HIGHS

Points: 8 (@ Binghamton, Jan. 20, 2014) Rebounds: 8 (@ Vermont, Jan. 29, 2015) Assists: 1 (3x, last: vs. Hofstra, Dec. 2, 2014) Blocks: 1 (3x, last: vs. Vermont, Mar. 1, 2015) Steals: 2 (3x, last: vs. Vermont, Mar. 1, 2015)







2015-16: One of UAlbany's primary reserve frontcourt players, playing in 30 games with six starts... Led all UAlbany first-year players with 77 points, 114 rebounds, 13 blocks and 10 steals... Averaged 2.6 points and 3.8 rebounds per game, shooting 47.6% from the field... Ranked 13th in the America East in blocks per game (0.4)... Scored six points with four rebounds at Tennessee (11/27), following with 11 rebounds in win over Providence (12/1)... Career-high 11 points off 4-5 shooting, adding four rebounds in road win over Fairfield (12/9)... Six points and six rebounds in conference opener at UMBC (1/6)... Finished with six points and 11 rebounds in win over UMass Lowell (2/25)... Netted go-ahead basket in NCAA Tournament victory over Florida (3/18), following with nine points and five rebounds in NCAA Second Round contest at Syracuse (3/20)

High School: Played basketball and volleyball at Huntington High... Led Huntington to top-25 rankings in the state of New York her final two years, including #2 MaxPreps ranking as a senior and a combined 40-2 record in those years. Earned Fourth Team All-State honors in 2015... Four-time all-league player,

two-time All-Long Island player in 2014 (Second Team) and 2015 (First Team), also earning all-county honors in same years... Averaged a double-double a game in junior and senior seasons... Team captain in basketball final three years and volleyball in last two years... Member of the National Honor Society as well as honor societies for English, Spanish, math, art, history and science.

Personal: Intending to major in business... Daughter of William and Nancy Forster... Has a sister, Julie, and two brothers, Luke and Jack... Sister, Julie, played basketball at UAlbany from 2009-13, and brother, Jack, currently plays on UAlbany football team.

	FORSTER CAREER STATS																
Year	G-S	Min-Avg	FG-A	%	3FG-A	%	FT-A	%	Off-Def	Reb	Avg	Ast	то	Blk	Stl	Pts	Avg
2015-16	30-6	428-14.3	30-63	.476	0-0	.000	17-36	.472	56-58	114	3.8	5	27	13	10	77	2.6
Career	30-6	428-14.3	30-63	.476	0-0	.000	17-36	.472	56-58	114	3.8	5	27	13	10	77	2.6

SINGLE-GAME HIGHS

Points: 11 (@ Fairfield, Dec. 9, 2015)

Rebounds: 11 (2x, last: vs. UMass Lowell, Feb. 25, 2016)

Assists: 2 (vs. UMass Lowell, Feb. 25, 2016)

Blocks: 2 (3x, last: vs. UMass Lowell, Feb. 25, 2016)

Steals: 2 (vs. UMass Lowell, Feb 25, 2016)







2015-16: America East Sixth Player of the Year... UAlbany's primary frontcourt player off the bench,

playing in 28 games with seven starts... Third in America East with 1.4 blocks per game, 4th with 54.9% field goal percentage, 14th with 5.6 rebounds per game and 26th with 7.8 points per game... Tallied 219 points, 157 rebounds and 39 blocks... Finished the year ranked 10th in UAlbany history in blocks (75)... Nine double digit scoring games and two double-doubles on the year... Earned first double-double of the year with 16 points off 8-for-11 shooting, eight rebounds and three blocks in URI Tournament title game victory over Rhode Island (11/22)... Returned from injury to have nine points and nine rebounds in Albany Cup victory at Siena (12/12)... 14 points and eight rebounds in road win over UNH (1/13)... Had 18 points and seven rebounds in win at Binghamton (1/19), following with 12 points and nine boards in win vs. Stony Brook (1/21)... Career-high 18 points and 18 rebounds in win at Vermont (2/6)... 17 points and nine rebounds vs. Hartford (2/28) to help secure America East regular season co-championship... 11 points, four blocks and eight rebounds in America East Tournament semifinal victory at Binghamton (3/6)... Go-ahead assist and eventual game-winning basket in NCAA Tournament victory vs. Florida (3/18)

2014-15: Member of the America East All-Rookie Team, playing in all 33 games with 22 starts... Ranked third in America East in blocks per game (1.1) and 15th in

rebounds per game (5.6)...Shot 50.9% from the field, finishing the year with 217 points, 186 rebounds, 37 blocks and 20 steals... Six double digit scoring games and six double digit rebounding contests... Grabbed 11 rebounds and scored six points in Preseason WNIT victory at Penn State (11/16), program's first-ever win over a Power Five opponent... Scored 10 points and grabbed eight rebounds at Western Kentucky (11/20)... Shot 8-12 from the field for 16 points and three steals in Albany Cup victory at Siena (12/13)... First career double-double at Quinnipiac (12/15) with 14 points and 10 rebounds... Played all 40 minutes at North Carolina (12/30) for 10 rebounds and seven points... Earned America East Rookie of the Week after scoring 12 points and grabbing five rebounds in win over Binghamton (2/11)... Scored 16 points off 8-9 shooting in AE title game victory over Hartford (3/13)... Led all UAlbany players with 10 rebounds, adding three points in NCAA First Round game at Duke (3/20).

High School: Lettered four years in basketball, three years in soccer and one year in softball at Lake Region High... led Lakers to a 86-7 record in four years, earning First Team All-Conference all four seasons... led school to Western Maine Class B state championship in 2014 and Western Maine Class B conference championships in 2012, 2013 and 2014... earned Mike Direnzo Award (MVP in Western Maine) as a junior and senior... earned over 1,000 points and rebounds in high school career... member of the Student Council, ASB (Alternative Spring Break - Habitat for Humanities) and Varsity Club.

Personal: Major is accounting... daughter of Gina Hicks... has a brother, Dominic.

	CARTER CAREER STATS																
<u>Year</u>	G-S	Min-Avg	FG-A	%	3FG-A	%	FT-A	%	Off-Def	Reb	Avg	Ast	то	Blk	Stl	Pts	Avg
2014-15	33-22	763-23.1	89-175	.509	0-0	.000	39-64	.609	78-108	186	5.6	8	56	37	20	217	6.6
2015-16	28-7	606-21.6	96-175	.549	0-0	.000	27-52	.519	67-90	157	5.6	10	38	39	23	219	7.8
Career	61-29	1369-22.4	185-350	.529	0-0	.000	66-116	.569	145-198	343	5.6	18	944	76	43	436	7.1

SINGLE-GAME HIGHS

Points: 18 (2x, last: @ Vermont, Feb. 6, 2016) Field Goals: 8 (5x, last: @ Vermont, Feb. 6, 2016)

Three-Point Field Goals: N/A

Rebounds: 18 (@ Vermont, Feb. 6, 2016) Assists: 2 (vs. Hartford, Feb. 28, 2016) Blocks: 4 (@ Binghamton, Mar. 6, 2016) Steals: 4 (@ Colgate, Dec. 6, 2014)







2015-16: Team captain for UAlbany... Earned a spot on the America East All-Academic Team with 3.89 GPA... Started 19 games, appearing in 23 games overall, finishing with 60 rebounds and 22 points... Began year with two points and four rebounds vs. Pepperdine (11/15)... Four points and three rebounds in win at Hartford (1/31), following with nine rebounds in win vs. UMBC (2/3)... Started each NCAA Tournament game for UAlbany

2014-15: Played in 30 games in UAlbany's frontcourt with 12 starts.. Earned the America East Elite 18 Award in women's basketball for highest GPA for a student-athlete in the title game, standing with a 3.96 GPA... Finished the year with 50 points, 64 rebounds and 14 steals... Earned five points and five rebounds at UMass Lowell (1/11)... Five points, three rebounds and two steals in AE Tournament victory over Vermont (3/7)... Started for UAlbany in AE title game victory over Hartford (3/13), scoring four points.

2013-14: Primary frontcourt player off the bench, playing in 23 games as a freshman... Finished with 29 points and 30 rebounds... Season-best six points, adding four rebounds at Binghamton (1/20)... Earned Spellman Award for academic achievement.

High School: Four-year letterwinner in basketball at Notre Dame CSS... Earned MVP of the Warriors in 2011 and 2012... Team captain in final three years, earning Coaches Award in last two years.

Personal: Majoring in psychology... Daughter of Michael and Shernette Edwards... Has a sister, Amanda.

	EDWARDS CAREER STATS																
Year	G-S	Min-Avg	FG-A	%	3FG-A	%	FT-A	%	Off-Def	Reb	Avg	Ast	то	Blk	Stl	Pts	Avg
2013-14	23-0	197-8.6	10-29	.345	0-0	.000	9-21	.429	12-18	30	1.3	0	16	3	6	29	1.3
2014-15	30-12	445-14.8	20-48	.417	0-0	.000	10-24	.417	33-31	64	2.1	12	18	5	14	50	1.7
2015-16	23-19	377-16.4	8-25	.320	0-0	.000	6-15	.400	16-44	60	2.6	6	13	1	8	22	1.0
Career	76-31	1019-13.4	38-102	.373	0-0	.000	25-60	.417	61-93	154	2.0	18	47	9	28	101	1.3

SINGLE-GAME HIGHS

Points: 6 (@ Binghamton, Jan. 20, 2014) Field Goals: 3 (@ Binghamton, Jan. 20, 2014)

Three-Point Field Goals: N/A

Rebounds: 9 (vs. UMBC, Feb. 3, 2016) Assists: 2 (@ Marist, Dec. 10, 2014)

Blocks: 1 (9x, last: at Boston University, Nov. 18, 2015)

Steals: 3 (vs. UNH, Jan. 23, 2014)





KHEPERA STOKES
Fr. / G / 5-6
Baltimore, Md.
Baltimore Polytechnic Institute



High School: Lettered four years in basketball at Baltimore Polytechnic Institute ... team captain as a senior ... averaged 21.5 points, 4.5 rebounds, 6.4 assists, and 3.5 steals as a senior ... career averages of 16.5 points, 3 rebounds, 3 assists, and 3 steals ... 2016 McDonald's All-American nominee ... 2016 team MVP ... all-time leading scorer ... All-Regional First Team ... 2015 Basketball Academy MVP ... three-time Baltimore City Champion ... four-time Regional Champion

Personal: Majoring in Biology ... daughter of Roddrick and Latanya Stokes ... has one brother, Kamau, and one sister, Kaya



MACKENZIE TRPCIC Fr. / G / 5-7 Hamilton, Ontario St. Macy's



High School: Lettered four years in basketball, two years in soccer, and one year in flag football at St Mary's High School ... team captain as a junior and senior ... averaged 18.4 points, 4.8 rebounds, and 6.8 assists as a senior ... three-time JUEL/PRSP League All-Star ... 2015 Crescom Bank Invitational All-Star ... eight-time USJU All-Star ... team MVP as a junior and senior ... four-time OFSAA Provincial Champion ... 2016 JUEL Provincial Champion ... three-time OBA Provincial Champion ... earned Director's Award for top-four GPA as a junior and senior

Personal: Majoring in Biochemistry and Molecular Biology ... daughter of Brandon and Pamela Trpcic ... has one brother, Matt, and one sister, Madison



St. Timothy's School



High School: Graduated from St. Timothy's School in 2016 ... averaged 16.7 points, 5.1 rebounds, 3.4 assists, and 3.1 steals ... played club basketball in Turkey for three years, where she served as team captain ... averaged 16 points, 6 rebounds, 4 assists, and 1.8 blocks in five games in the 2014-15 U-18 Turkey Championship ... averaged 22.4 points, 4.6 rebounds, 5.1 assists, and 3.2 steals in 10 games in the 2014-15 U018 Ankara Championship ... member of the 2014-15 U-16 and 2015-16 U-18 Turkey National Teams ... named U-14 Championship of Ankara/Turkey MVP ... named U-16 Championship of Ankara/Turkey MVP ... named Highest Scorer of the Team in U-16, U-17, and U-18 Championships of Turkey ... member of the 2012, 2013, and 2014 Championship of Ankara teams ... member of International Club, Debate Club, Intelligence Games Club, Choir, AcademiQ Akcan Music Ballet Dance Education Center (Piano and Guitar)

Personal: Majoring in Business Administration and Management ... daughter of Ali Ihsan and Mehtap Aslan





High School: Lettered one year in soccer, three years in volleyball, and four years in basketball at Lowell High School ... team captain as a junior and senior ... averaged 13.8 points and 10.6 rebounds as a senior ... career statistics of 1,237 points, 950 rebounds, 195 assists, 110 steals, 544 blocks ... named Merrimack Valley All-Conference as a freshman, sophomore, junior, and senior ... Merrimack Valley Conference MVP as a senior ... Lowell Sun All-Star as a freshman, sophomore, junior, and senior ... Boston Herald All-Scholastic as a junior and senior ... Lowell High School records for blocks in one game (16) and blocks in a career (544) ... member of National Honor Society

Personal: Undecided on major ... daughter of Todd and Michelle Schecter ... has one brother, David, and one sister, Evelyn






High School: Lettered four years in softball and five years in basketball at Nottingham High School ... team captain as a junior and senior ... attended Temple University in 2015 ... scored 666 points in her career ... named to the 2014 All-Central New York Girls Basketball Team ... won the 2013 Coach's Award and the 2015 Most Valuable Offensive Player Award

Personal: Majoring in English ... daughter of Nadine Canada ... has three brothers, Malik, Byron, and Tysean, and one sister, Teasha Canada Asamoah



CONSECUTIVE AMERICA EAST TITLES ===



2011-12

23-10 Overall 14-2 America East **AE Title Game:** W, 69-61 vs. UMBC



2012-13

27-4 Overall 16-0 America East **AE Title Game:** W, 61-52 vs. Hartford



2013-14

28-5 Overall
15-1 America East
AE Title Game:
W, 70-46 vs. Stony Brook



2014-15

24-9 Overall 14-2 America East **AE Title Game:** W, 84-75 vs. Hartford



2015-16

28-5 Overall 15-1 America East **AE Title Game:** W, 59-58 vs. Maine

ARMY WEST POINT

Game vs. UAlbany: 11/16 Nickname: Black Knights Location: West Point, N.Y. Conference: Patriot League

Home Arena: Edward C. Christl Jr. Arena

2015-16 Record: 29-3

2015-16 Conf. Record/Finish: 17-1/1st

UAlbany vs. Army: 4-6 Last Meeting: 2015 (L, 62-65) Head Coach: Dave Magarity Record at School: 198-108 Website: goarmywestpoint.com

SID: Harrison Antognioni

SID Email: Harrison.antognioni@usma.edu



DARTMOUTH COLLEGE

Game vs. UAlbany: 12/29 Nickname: Big Green Location: Hanover, N.H. Conference: Ivy League Home Arena: Leede Arena 2015-16 Record: 12-18

2015-16 Conf. Record/Finish: 7-7/4th

UAlbany vs. Dartmouth: 2-2 Last Meeting: 2012 (W, 62-49)

Head Coach: Belle Koclanes (4th season)

Record at School: 31-55

Website: dartmouthsports.com

SID: Tyler Morrissey

SID Email: tyler.r.morrissey@Dartmouth.edu

BINGHAMTON UNIVERSITY

Games vs. UAlbany: 1/19, 2/9

Nickname: Bearcats Location: Vestal, N.Y. Conference: America East Home Arena: BU Events Center

2015-16 Record: 14-17

2015-16 Conf. Record/Finish: 8-8/t-3rd UAlbany vs. Binghamton: 35-25 Last Meeting: 2016 (W, 79-43)

Head Coach: Linda Cimino (3rd season)

Record at School: 18-43 Website: bubearcats.com SID: David O'Brian

SID Email: dobrian@binghamton.edu



FAIRFIELD UNIVERSITY

Game vs. UAlbany: 12/6

Nickname: Stags

Location: Fairfield, Conn. Conference: MAAC Home Arena: Alumni Hall

2015-16 Record: 16-15

2015-16 Conf. Record/Finish: 11-9/3rd

UAlbany vs. Fairfield: 2-1 Last Meeting: 2015 (W, 62-50)

Head Coach: Joe Frager (10th season)

Record at School: 172-114 Website: fairfieldstags.com

SID: Ivey Speight

SID Email: ispeight@fairfield.edu



BOSTON UNIVERSITY

Game vs. UAlbany: 11/19

Nickname: Terriers Location: Boston, Mass. Conference: Patriot League Home Arena: Case Gymnasium

2015-16 Record: 3-27

2015-16 Conf. Record/Finish: 3-15/10th

UAlbany vs. BU: 7-19

Last Meeting: 2015 (W, 83-43)

Head Coach: Katy Steding (3rd season)

Record at School: 8-52 Website: goterriers.com SID: Laura Devine

SID Email: Idevine@bu.edu



FORDHAM UNIVERSITY

Game vs. UAlbany: 11/22

Nickname: Rams Location: Bronx, N.Y. Conference: Atlantic 10 Home Arena: Rose Hill Gym 2015-16 Record: 14-17

2015-16 Conf. Record/Finish: 8-8/t-6th

UAlbany vs. Fordham,: 2-2 Last Meeting: 2012 (L, 43-60) Head Coach: Stephanie Gaitley (6th

season)

Record at School: 112-81 Website: fordhamsports.com

SID: Ryan Uhlich

SID Email: ruhlich@fordham.edu







UNIVERSITY OF HARTFORD

Games vs. UAlbany: 1/28, 2/26

Nickname: Hawks

Location: West Hartford, Conn. Conference: America East Home Arena: Chase Family Arena

2015-16 Record: 11-19

2015-16 Conf. Record/Finish: 7-9/6th

UAlbany vs. Hartford: 18-20 Last Meeting: 2016 (W, 84-39)

Head Coach: Kim McNeill (1st season)

Record at School: 0-0 Website: hartfordhawks.com SID: Sarah Boissonneault

SID Email: cote@hartford.edu



UNIVERSITY OF MIAMI (FL)

Game vs. UAlbany: 11/13 Nickname: Hurricanes Location: Coral Gables, Fla.

Conference: ACC

Home Arena: Bank United Center

2015-16 Record: 24-9

2015-16 Conf. Record/Finish: 10-6/t-5th

UAlbany vs. Miami: 0-0 Last Meeting: N/A

Head Coach: Katie Meier (12th season)

Record at School: 207-143 Website: hurricanesports.com

SID: Alex Schwartz

SID Email: alexschwartz@miami.edu



UNIVERSITY OF KENTUCKY

Game vs. UAlbany: 11/12 Nickname: Wildcats Location: Lexington, Ky. Conference: SEC

Home Arena: Memorial Coliseum

2015-16 Record: 25-8

2015-16 Conf. Record/Finish: 10-6/t-4th

UAlbany vs. Harvard: 0-0

Last Meeting: N/A

Head Coach: Matthew Mitchell (10th

season)

Record at School: 219-89 Website: ukathletics.com

SID: Evan Crane

SID Email: wesley.crane@uky.edu



UNIVERSITY OF NEW HAMPSHIRE

Games vs. UAlbany: 1/11, 2/6

Nickname: Wildcats Location: Durham, N.H. Conference: America East

Home Arena: Lundholm Gymnasium

2015-16 Record: 12-18

2015-16 Conf. Record/Finish: 6-10/7th

UAlbany vs. UNH: 19-14 Last Meeting: 2016 (W, 74-48) Head Coach: Maureen Magarity (7th

season)

Record at School: 85-94 Website: unhwildcats.com

SID: Allen Lessels

SID Email: allen.lessels@unh.edu



UNIVERSITY OF MAINE

Games vs. UAlbany: 1/22, 2/18

Nickname: Black Bears Location: Orono. Maine Conference: America East

Home Arena: Cross Insurance Center

2015-16 Record: 26-9

2015-16 Conf. Record/Finish: 15-1/t-1st

UAlbany vs. Maine: 16-18 Last Meeting: 2016 (W 59-58)

Head Coach: Richard Barron (6th season)

Record at School: 78-80 Website: goblackbears.com SID: Tyson McHatten

SID Email: tyson.mchatten@umit.maine.edu



POST UNIVERSITY

Game vs. UAlbany: 12/12

Nickname: Eagles

Location: Waterbury, Conn.

Conference: CACC

Home Arena: Drubner Center

2015-16 Record: 4-24

2015-16 Conf. Record/Finish: 4-15/t-12th

UAlbany vs. Post: 0-0 Last Meeting: N/A

Head Coach: Taj McWilliams-Franklin (2nd

season)

Record at School: 4-24 Website: posteagles.com

SID: Dave Ambrose

SID Email: dambrose@post.edu





SIENA COLLEGE

Game vs. UAlbany: 11/27

Nickname: Saints

Location: Loudonville. N.Y. Conference: MAAC

Home Arena: Alumni Recreation Center

2015-16 Record: 14-18

2015-16 Conf. Record/Finish: 10-10/7th

UAlbany vs. Siena: 9-10 Last Meeting: 2015 (W, 61-42) Head Coach: Ali Jaques (5th season)

Record at School: 58-71 Website: sienasaints.com SID: Catherine Prince

SID Email: cprince@siena.edu



Game vs. UAlbany: 12/18 Nickname: Bonnies Location: Allegany, N.Y. Conference: Atlantic 10 Home Arena: Reilly Center 2015-16 Record: 24-8

2015-16 Conf. Record/Finish: 12-4/4th UAlbany vs. St. Bonaventure: 0-3 Last Meeting: 2007 (L, 62-64)

Head Coach: Jesse Fleming (1st season)

Record at School: 0-0

Website: gobonnies.sbu.edu

SID: Scott Eddy

SID Email: seddy@sbu.edu

ST. JOHN'S UNIVERSITY

Game vs. UAlbany: 11/30 Nickname: Red Storm Location: Kingston, R.I. Conference: Big East

Home Arena: Carnesecca Arena

2015-16 Record: 23-10

2015-16 Conf. Record/Finish: 11-7/4th

UAlbany vs. St. John's: 0-1 Last Meeting: 1998 (L, 53-70)

Head Coach: Joe Tartamella (5th season)

Record at School: 87-45 Website: redstormsports.com

SID: Mike Stainkamp

SID Email: stainkam@stjohns.edu



STONY BROOK UNIVERSITY

Games vs. UAlbany: 1/7, 2/4

Nickname: Seawolves Location: Stony Brook, N.Y. Conference: America East

Home Arena: Island Fed. Credit Union

Arena

2015-16 Record: 17-15

2015-16 Conf. Record/Finish: 8-8/t-3rd UAlbany vs. Stony Brook: 31-23

Last Meeting: 2016 (W, 62-49) Head Coach: Caroline McCombs (3rd

season)

Record at School: 34-29

Website: stonybrookathletics.com

SID: Taylor Powers

SID Email: taylor.powers@stonybrook.edu



UMASS LOWELL

Games vs. UAlbany: 1/4, 2/1

Nickname: River Hawks Location: Lowell, Mass. Conference: America East

Home Arena: Costello Athletic Center

2015-16 Record: 4-24

2015-16 Conf. Record/Finish: 1-15/9th

UAlbany vs. UMass Lowell: 8-8 Last Meeting: 2016 (W, 88-57)

Head Coach: Jenerrie Harris (3rd season)

Record at School: 18-39 Website: goriverhawks.com

SID: Tommy Coyle

SID Email: Thomas_Coyle@uml.edu



ИМВС

Games vs. UAlbany: 1/16, 2/15

Nickname: Retrievers Location: Baltimore, Md. Conference: America East Home Arena: RAC Arena 2015-16 Record: 18-14

2015-16 Conf. Record/Finish: 8-8/t-3rd

UAlbany vs. UMBC: 19-9 Last Meeting: 2016 (W, 63-39) Head Coach: Phil Stern (15th season)

Record at School: 174-249 Website: umbcretrievers.com

SID: Shanna Moser

SID Email: smoser@umbc.edu







UNIVERSITY OF VERMONT

Games vs. UAlbany: 1/26, 2/23

Nickname: Catamounts Location: Burlington, Vt. Conference: America East

Home Arena: Patrick Gymnasium

2015-16 Record: 9-21

2015-16 Conf. Record/Finish: 4-12/8th

UAlbany vs. Vermont: 17-17 Last Meeting: 2016 (W, 95-43) Head Coach: Chris Day (1st season)

Record at School: 0-0 Website: uvmathletics.com

SID: Ryan Gallant

SID Email: ryan.gallant@uvm.edu



WAGNER COLLEGE

Game vs. UAlbany: 12/10 Nickname: Seahawks Location: Staten Island, N.Y.

Conference: NEC

Home Arena: Spiro Sports Center

2015-16 Record: 5-24

2015-16 Conf. Record/Finish: 3-15/10th

UAlbany vs. Wagner: 3-2 Last Meeting: 2010 (W, 62-43)

Head Coach: Heather Jacobs (1st season)

Record at School: 0-0

Website: wagnerathletics.com

SID: John Beisser

SID Email: john.beisser@wagner.edu



YALE UNIVERSITY

Game vs. UAlbany: 12/3
Nickname: Bulldogs

Location: New Haven, Conn. Conference: Ivy League

Home Arena: John J. Lee Amphitheather

2015-16 Record: 14-17

2015-16 Conf. Record/Finish: 5-9/6th

UAlbany vs. Yale: 2-2

Last Meeting: 2015 (W, 74-70)

Head Coach: Allison Guth (2nd season)

Record at School: 14-17 Website: yalebulldogs.com

SID: Wes Crowell

SID Email: wcrowell4278@gmail.com





2015-16 AWARDS

NATIONAL AWARDS

Associated Press HM All-American	Shereesha Richards
Naismith Women's Top-50 Watch List	Shereesha Richards
Naismith Midseason 30 Team	Shereesha Richards
Senior CLASS Award Candidate	Shereesha Richards
NCAAW Starting Five	. Shereesha Richards (1/18)

AMERICA EAST AWARDS

Player of the Year	Shereesha Richards
Sixth Player of the Year	Tiana Jo-Carter
All-Conference Team	
First Team	Shereesha Richards, Imani Tate
Second Team	Zakiya Saunders
All-Defensive Team	Shereesha Richards, Imani Tate
All-Rookie Team	Tiana-Jo Carter
All-Academic	Cassandra Edwards
Preseason All-Conference	Shereesha Richards, Imani Tate
Tournament Most Outstanding Player	Shereesha Richards
All-Tournament Team	Shereesha Richards, Imani Tate

AMERICA EAST AWARDS

Shereesha Richards

.......America East Player of the Week: 12/7, 12/21, 1/2, 1/9, 1/16 Imani Tate:
......America East Player of the Week: 11/23, 12/14, 2/29

UALBANY RECORDS SET IN 2015-16

Shereesha Richards

Career Scoring: 2,440 points
Career Scoring Average: 18.8 ppg
Season Scoring: 772 points
Season Scoring Average: 23.4 ppg
Season Field Goals: 290
20+ point games in a career: 61

Zakiya Saunders

Career Assists Average: 4.37 apg
Season Assists: 227
Single Game Assists: 14

Team

......Season Field Goal Percent: .485Season Assists: 528





2015-16 FINAL AMERICA EAST STANDINGS												
	America East								Over	all		
Team	Record	Pct	Home	Away	Neutral	Streak	Record	Pct	Home	Away	Neutral	Streak
UAlbany	15-1	.938	8-0	7-1	0-0	W3	28-5	.848	13-0	12-4	3-1	L1
Maine	15-1	.938	8-0	7-1	0-0	W12	26-9	.743	14-0	10-8	2-1	L2
UMBC	8-8	.500	4-4	4-4	0-0	L2	18-14	.563	9-6	9-8	0-0	L1
Stony Brook	8-8	.500	5-3	3-5	0-0	L5	17-15	.531	10-5	7-10	0-0	L2
Binghamton	8-8	.500	5-3	3-5	0-0	L1	14-17	.452	11-4	3-13	0-0	L1
Hartford	7-9	.438	4-4	3-5	0-0	L4	11-19	.367	7-6	4-13	0-0	L5
New Hampshire	6-10	.375	4-4	2-6	0-0	W1	12-18	.400	7-7	5-11	0-0	L1
Vermont	4-12	.250	2-6	2-6	0-0	W2	9-21	.300	4-9	5-12	0-0	L1
UMass Lowell	1-15	.063	0-8	1-7	0-0	L5	4-24	.143	2-10	2-14	0-0	L5



2016 UAlbany Women's Basketball NCAA Selection Show

	RECOI	RD:			OV	/ERA	LL	Н	IOME		A'	WAY	,		NEU [.]	TR/	AL					
	ALL GA	AMES				28-5			12-0		1	12-5			4	-0		_				
	CONFE					15-1			8-0			7-1				-0						
	NON-C	ONFE	RENC	Œ		13-4			4-0			5-4			4	-0						
					Total		3-Poi	nt	F-Thro	NA/		Rebou	ınde									
##	Player	gp-gs	min	avn	fg-fga	fg%	3fg-fga	3fg%		ft%	off	def	tot	avg	nf	dq	а	to	blk	etl	pts	avg
25	RICHARDS,Shereesha				290-520	.558	11-41		181-246	.736	87	195	282	8.5	89	4	35	66		56	772	23.4
12					237-494	.480	0-5		130-173	.751	71	115	186	5.6	82	-	135	121		103	604	18.3
23	SAUNDERS,Zakiya				146-294	.497	4-12	.333		.797	31	103	134	4.1	51	1	227	130		65	355	10.8
33	CARTER, Tiana-Jo	28-7			96-175	.549	0-0	.000		.519	67	90	157	5.6	93	5	10	38	-	23	219	7.8
01	COUGHLIN,Erin	33-33			58-200		51-179	.285	6-10	.600	12	62	74	2.2	49	0	75	33	3	53	173	5.2
10		11-0	79		12-23	.522		.500	0-10	.000	0	15	15	1.4	4	0	2	5	1	2	34	3.1
22		30-6		14.3	30-63	.476	0-0	.000	17-36	.472	56	58	114	3.8	73	2	5	27	13		77	2.6
		12-1		10.6	9-15	.600	0-0	.000	6-14	.429	7	11	18	1.5	14	0	0	10	3	2	24	2.0
21	·			16.4	9-15 17-42	.405	0-0	.000	6-12	.500	33		62	2.0	48		28	29	2		40	1.3
13	,	31-15									16	29				0				15		
34	EDWARDS, Cassandra			16.4	8-25	.320	0-0	.000	6-15	.400		44	60	2.6	38	0	6	13	1	8	22	1.0
02		10-0	22		1-10	.100	0-5	.000	0-4	.000	1	4	5	0.5	3	0	2	1	1	0	2	0.2
24	,	4-0	16	4.0	0-4	.000	0-0	.000	0-0	.000	1	2	3	8.0	1	0	3	2	0	0	0	0.0
_	Team	00	2222		201122	405	70.000	000	400.000	007	57	86	143	20.0	1	4.4	500	15	00	00=	2000	70.4
	Total	33	6600		904-1865		76-262		438-638	.687	439		1253			14	528	490			2322	70.4
	Opponents	33	6600		618-1687	.366	203-612	.332	318-444	.716	294	610	904	27.4	605	-	420	631	94	206	1757	53.2
TE	EAM STATISTICS		ALBA	MY	OF	D			Date	0	ppone	ant							Scoi	ro.		Att.
	CORING			322	175			_	11/15/15		EPPEI		=				W		64-4			863
	Points per game			70.4	53				11/13/15		Bosto			,			W		83-4			231
	Scoring margin		+1	17.1		-			11/21/15		Toled		volon	,			W		63-5			417
FI	ELD GOALS-ATT		904-1		618-168				11/22/15	at	Rhod	e Islai	nd				W		67-5			425
	Field goal pct			485	.30				11/27/15		Tenn						L		55-6			806
	POINT FG-ATT			262	203-6				12/1/15		ROVIE						W		71-5			856
	I-point FG pct I-pt FG made per game		•	290 2.3	.33	.2			12/5/15		Army						L		62-6			754
	REE THROWS-ATT		438-		318-44				12/09/15 12/12/15		Fairfie						W		62-5 61-4			123 206
	ree throw pct			687	.7				12/12/15		Siena UC D		ge				W		80-7			425
	-Throws made per game			13.3		.6			12/10/15		USC	σανισ					L		67-6			977
RI	EBOUNDS			253	90				12/30/15		ALE						W		74-7			832
	Rebounds per game			38.0	27	.4		*	1/6/16	at	UMB	С					W		77-4	2		317
	Rebounding margin			10.6	4.	-		*	1/9/16		ERMC						W		72-4			362
	SSISTS			528 16.0	12	20		*	01/13/16		New I	Hamp	shire				W		78-5			537
	Assists per game JRNOVERS			490	63			*	1/16/16 1-19-16		AINE Bingh	omto.	•				W		64-5			986 775
	urnovers per game			14.8	19			*	1/21/16		TONY						W W		59-4 73-5			775 392
	urnover margin			-4.3		-		*	01/27/16		UMas						W		85-5			0
P	Assist/turnover ratio			1.1	0	.7		**	1/31/16		Hartfo						W		78-4		1	516
	ΓEALS			337		06		*	2/3/16	U	MBC						W		63-3			704
	Steals per game		1	10.2		.2		*	02/06/16		Verm						W		75-4			474
	LOCKS			80		94		*	2/8/16		NGH/						W		64-5			403
	Blocks per game FTENDANCE		16	2.4 777	3340	.8 .0		*	02/11/16		EW H		HIRE				W		85-4			016
	lome games-Avg/Game		12-1		17-17			*	02/14/16		Maine		L.				L		53-6 62-4			231
	leutral site-Avg/Game			-	4-82			*	2/17/16 2/25/16		Stony MASS						W W		88-5			004 197
								*	2/28/16		ARTF		LLL				W		84-3			647
		st 2n							03/05/16		VER		-				W		95-4			0
		53 57							03/06/16	at	BING						W		79-4	3		904
Op	pponents 38	31 42	8 48	1 46	7 175	/			3/11/16		AINE						W		59-5			519
									03/18/16		Florio						W		61-5			445
									03/20/16	at	Syrac	use					L		59-7	0	3	842

2015-16 CONFERENCE STATS

RECORD:	OVERALL	HOME	AWAY	NEUTRAL
ALL GAMES	15-1	8-0	7-1	0-0
CONFERENCE	15-1	8-0	7-1	0-0
NON-CONFERENCE	0-0	0-0	0-0	0-0

					Total		3-Point F-Throw Rebounds															
##	Player	gp-gs	min	avg	fg-fga	fg%	3fg-fga	3fg%	ft-fta	ft%	off	def	tot	avg	pf	dq	а	to	blk	stl	pts	avg
25	RICHARDS,Shereesha	16-16	528	33.0	127-242	.525	5-19	.263	87-115	.757	42	102	144	9.0	42	1	11	30	4	24	346	21.6
12	TATE,Imani	16-3	486	30.4	121-246	.492	0-2	.000	50-63	.794	36	54	90	5.6	37	0	57	45	0	43	292	18.3
23	SAUNDERS,Zakiya	16-16	576	36.0	83-161	.516	2-6	.333	30-35	.857	19	45	64	4.0	19	0	124	62	4	35	198	12.4
33	CARTER, Tiana-Jo	16-4	357	22.3	61-110	.555	0-0	.000	17-28	.607	46	52	98	6.1	49	2	6	22	19	11	139	8.7
01	COUGHLIN, Erin	16-16	472	29.5	31-95	.326	27-84	.321	1-2	.500	8	35	43	2.7	24	0	33	6	2	20	90	5.6
22	FORSTER, Heather	14-3	204	14.6	13-33	.394	0-0	.000	8-18	.444	32	31	63	4.5	33	1	4	10	6	4	34	2.4
10	HIXSON,Bailey	7-0	53	7.6	6-16	.375	4-13	.308	0-2	.000	0	8	8	1.1	2	0	2	3	1	2	16	2.3
13	AIYALOGBE,Bose	16-13	324	20.3	13-30	.433	0-0	.000	5-8	.625	20	19	39	2.4	27	0	18	16	1	10	31	1.9
34	EDWARDS,Cassandra	11-9	158	14.4	4-12	.333	0-0	.000	1-6	.167	7	25	32	2.9	18	0	2	5	0	4	9	0.8
21	LAVERGNE, Veronika	4-0	20	5.0	1-3	.333	0-0	.000	1-2	.500	0	3	3	8.0	4	0	0	2	1	0	3	0.8
02	HERNANDEZ, Aubrey	7-0	13	1.9	1-7	.143	0-4	.000	0-0	.000	1	2	3	0.4	2	0	2	1	1	0	2	0.3
24	KEANE,Khara	3-0	9	3.0	0-2	.000	0-0	.000	0-0	.000	0	1	1	0.3	0	0	0	1	0	0	0	0.0
	Team										28	35	63					2				
	Total	16	3200		461-957	.482	38-128	.297	200-279	.717	239	412	651	40.7	257	4	259	205	39	153	1160	72.5
	Opponents	16	3200		282-813	.347	88-284	.310	136-185	.735	136	291	427	26.7	270	-	204	293	40	87	788	49.2

TEAM STATISTICS	ALBANY	OPP
SCORING	1160	788
Points per game	72.5	49.2
Scoring margin	+23.3	-
FIELD GOALS-ATT	461-957	282-813
Field goal pct	.482	.347
3 POINT FG-ATT	38-128	88-284
3-point FG pct	.297	.310
3-pt FG made per game	2.4	5.5
FREE THROWS-ATT	200-279	136-185
Free throw pct	.717	.735
F-Throws made per game	12.5	8.5
REBOUNDS	651	427
Rebounds per game	40.7	26.7
Rebounding margin	+14.0	-
ASSISTS	259	204
Assists per game	16.2	12.8
TURNOVERŠ	205	293
Turnovers per game	12.8	18.3
Turnover margin	+5.5	-
Assist/turnover ratio	1.3	0.7
STEALS	153	87
Steals per game	9.6	5.4
BLOCKS	39	40
Blocks per game	2.4	2.5
ATTENDANČE	12707	9854
Home games-Avg/Game	8-1588	8-1232
Neutral site-Avg/Game	-	0-0

Score by Periods	1st	2nd	3rd	4th	Totals
University at Albany	296	301	310	253	1160
Opponents	184	182	223	199	788

	Date	Opponent		Score	Att.
*	1/6/16	at UMBC	W	77-42	317
*	1/9/16	VERMONT	W	72-43	1362
*	01/13/16	at New Hampshire	W	78-52	1537
*	1/16/16	MAINE	W	64-59	986
*	1-19-16	at Binghamton	W	59-47	1775
*	1/21/16	STONY BROOK	W	73-54	1392
*	01/27/16	at UMass Lowell	W	85-55	0
**	1/31/16	at Hartford	W	78-41	1516
*	2/3/16	UMBC	W	63-39	1704
*	02/06/16	at Vermont	W	75-40	474
*	2/8/16	BINGHAMTON	W	64-58	1403
*	02/11/16	NEW HAMPSHIRE	W	85-48	3016
*	02/14/16	at Maine	L	53-65	3231
*	2/17/16	at Stony Brook	W	62-49	1004
*	2/25/16	UMASS LOWELL	W	88-57	1197
*	2/28/16	HARTFORD	W	84-39	1647

^{* -} Conference game

2015-16 CATEGORY LEADERS

Points (20+)

Points (20+)
Shereesha Richards, 41 (vs. UMass Lowell, 2/25)
Shereesha Richards, 41 (vs. UC Davis, 12/18)
Shereesha Richards, 34 (vs. Maine, 1/16)
Shereesha Richards, 33 (@ Binghamton, 3/6)
Shereesha Richards, 33 (@ USC, 12/20)
Imani Tate, 33 (vs. Toledo, 11/21)
Shereesha Richards, 32 (vs. Vermont, 3/5)
Shereesha Richards, 31 (vs. Maine, 3/11)
Shereesha Richards, 31 (vs. Yale, 12/30)
Shereesha Richards, 31 (@ Rhode Island, 11/22)
Imani Tate, 29 (vs. Stony Brook, 1/21)
Imani Tate, 28 (vs. Florida, 3/18)
Imani Tate, 28 (vs. Hartford, 2/28)
Shereesha Richards, 28 (vs. Providence, 12/1)
Shereesha Richards, 28 (@ Army, 12/5)
Imani Tate, 27 (@ Siena, 12/12) Imani Tate, 27 (@ Siena, 12/12) Shereesha Richards, 26 (vs. UNH, 2/11) Imani Tate, 26 (vs. UNH, 2/11) Shereesha Richards, 26 (@ UNH, 1/13) Shereesha Richards, 25 (@ UMBC, 2/3) Shereesha Richards, 25 (vs. Vermont, 1/9) Shereesha Richards, 25 (@ Fairfield, 12/9) Imani Tate, 24 (vs. Pepperdine, 11/15) Shereesha Richards, 23 (@ Syracuse, 3/20) Imani Tate, 23 (vs. UMass Lowell, 2/25) Shereesha Richards, 23 (@ UMass Lowell, 1/27) Imani Tate, 22 (@ Maine, 2/14) Shereesha Richards, 22 (@ Boston University, 11/18) Imani Tate, 21 (vs. Vermont, 3/5)
Shereesha Richards, 21 (vs. Hartford, 2/28)
Shereesha Richards, 21 (@ Hartford, 1/31)
Imani Tate, 21 (vs. Providence, 12/1) Imani Tate, 21 (vs. Providence, 12/1) Shereesha Richards, 21 (vs. Pepperdine, 11/15) Zakiya Saunders, 20 (vs. Vermont, 3/5) Shereesha Richards, 20 (@ Stony Brook, 2/17) Shereesha Richards, 20 (vs. Binghamton, 2/8) Imani Tate, 20 (@ UMass Lowell, 1/27) Imani Tate, 20 (@ Boston University, 11/18)

Rebounds (12+)

Rebounds (12+)
Tiana-Jo Carter, 18 (@ Vermont, 2/6)
Shereesha Richards, 15 (vs. Vermont, 1/9)
Shereesha Richards, 14 (@ Syracuse, 3/20)
Shereesha Richards, 14 (vs. UC Davis, 12/18)
Shereesha Richards, 13 (@ UMBC, 2/3)
Shereesha Richards, 13 (@ Binghamton, 1/19)
Tiana Jo Carter 13 (@ Redd Island, 11/23) Tiana-Jo Carter, 13 (@ Rhode Island, 11/22) Shereesha Richards, 12 (@ UMBC, 1/6) Shereesha Richards, 12 (vs. Yale, 12/30) Heather Forster, 11 (vs. UMass Lowell, 2/25) Shereesha Richards, 11 (@ Maine, 2/14) Heather Forster, 11 (vs. Providence, 12/1) Imani Tate, 10 (@ UMBC, 2/3) Zakiya Saunders, 10 (@ Hartford, 1/31) Shereesha Richards, 10 (vs. Stony Brook, 1/21) Shereesha Richards, 10 (@ UNH, 1/13) Shereesha Richards, 10 (@ Tennessee, 11/27)

Steals (5+)

Imani Tate, 8 (vs. Hartford, 2/28) Erin Coughlin, 7 (vs. Providence, 12/1) Zakiya Saunders, 6 (vs. Binghamton, 2/8)

Erin Coughlin, 6 (@ Boston University, 11/18) Imani Tate, 6 (@ Rhode Island, 11/22) Imani Tate, 5 (vs. Florida, 3/18) Zakiya Saunders, 5 (vs. Vermont, 3/5) Imani Tate, 5 (vs. Vermont, 3/5) Zakiya Saunders, 5 (@ Hartford, 1/31) Imani Tate, 5 (@ UMass Lowell, 1/27)

Imani Tate, 5 (@ Tennessee, 11/27)

Imani Tate, 5 (@ Siena, 12/12)

Double-Doubles (ordered by point total)
Shereesha Richards, 41 pts., 14 rbs. (vs. UC Davis, 12/18)
Shereesha Richards, 31 pts., 12 rbs. (vs. Yale, 12/30)
Shereesha Richards, 26 pts., 10 rbs. (@ UNH, 1/13)
Shereesha Richards, 25 pts, 15 rbs. (vs. Vermont, 1/9)
Shereesha Richards, 25 pts., 13 rbs. (@ UMBC, 2/3)
Shereesha Richards, 23 pts., 14 rbs. (@ Syracuse, 3/20)
Shereesha Richards, 19 pts., 10 rbs. (@ Tennessee, 11/27)
Tiana-Jo Carter, 18 pts., 18 rbs. (@ Vermont, 2/6)
Imani Tate, 18 pts., 10 rbs. (@ UMBC, 2/3)
Zakiya Saunders, 17 pts., 11 asts. (vs. UC Davis, 12/18)
Tiana-Jo Carter, 16 pts., 13 rbs. (@ Rhode Island, 11/22)
Shereesha Richards, 16 pts., 12 rbs. (@ UMBC, 1/6) Shereesha Richards, 16 pts., 12 rbs. (@ UMBC, 1/6) Shereesha Richards, 16 pts., 10 rbs. (vs. Stony Brook, 1/21) Shereesha Richards, 15 pts., 13 rbs. (@ Binghamton, 1/19) Zakiya Saunders, 14 pts., 10 rbs. (@ Hartford, 1/31) Zakiya Saunders, 14 pts., 10 asts. (vs. Vermont, 1/9) Zakiya Saunders, 12 pts., 14 asts. (@ UMBC, 2/3) Zakiya Saunders, 12 pts., 10 asts. (@ UNH, 1/13) Zakiya Saunders, 10 pts., 11 asts. (vs. UNH, 2/11)

Assists (6+)

Zakiya Saunders, 14 (@ UMBC, 2/3) Zakiya Saunders, 13 (vs. Stony Brook, 1/21) Imani Tate, 11 (@ Binghamton, 3/6) Zakiya Saunders, 11 (vs. UNH, 2/11) Zakiya Saunders, 11 (vs. UC Davis, 12/18) Zakiya Saunders, 10 (@ UNH, 1/13) Zakiya Saunders, 10 (vs. Vermont, 1/9) Zakiya Saunders, 10 (@ Army, 12/5)
Zakiya Saunders, 9 (@ Binghamton, 1/19)
Zakiya Saunders, 9 (vs. Maine, 1/16)
Imani Tate, 8 (@ Stony Brook, 2/17)
Zakiya Saunders, 8 (@ UMBC, 1/6)
Zakiya Saunders, 8 (@ USC, 12/20)
Zakiya Saunders, 8 (@ ISC, 12/20)
Zakiya Saunders, 8 (ws. Providence, 12/1)
Zakiya Saunders, 8 (vs. Providence, 12/1)
Zakiya Saunders, 8 (vs. Pepperdine, 11/15)
Imani Tate, 8 (vs. UC Davis, 12/18)
Imani Tate, 7 (vs. Vermont, 3/5)
Zakiya Saunders, 7 (vs. Hartford, 2/28)
Imani Tate, 7 (vs. UMass Lowell, 2/25)
Zakiya Saunders, 7 (vs. UMass Lowell, 2/25) Zakiya Saunders, 10 (@ Army, 12/5) Zakiya Saunders, 7 (vs. UMass Lowell, 2/25) Zakiya Saunders, 7 (vs. Yale, 12/30)

Blocks (3+)
--Tiana-Jo Carter, 4 (@ Binghamton, 3/6) --Tiana-Jo Carter, 3 (vs. Hartford, 2/28) --Tiana-Jo Carter, 3 (@ UMBC, 2/3) --Tiana-Jo Carter, 3 (vs. Yale, 12/30) --Tiana-Jo Carter, 3 (@ USC, 12/20) --Tiana-Jo Carter, 3 (vs. Toledo, 11/21) --Tiana-Jo Carter, 3 (@ Rhode Island, 11/22)

ACTIVE PLAYERS RANKED IN THE RECORD BOOK


Imani Tate

Scoring: 6th (1,207)

Scoring Average: 6th (12.3 ppg)

Rebounds: 18th (488) Assists: 14th (247) Steals: 12th (197)

Tiana-Jo Carter Blocks: 10th (76)



2015-16 TEAM HIGHS & LOWS

UAlbany Highs/Lows

Points
High
Low
Field Goals
High
Low
Field Goal Attempts
High
Low
Field Goal Percentage
High
Low33.3% (@ Syracuse, 3/20)
3-Point Field Goals
High 6 (@ UMBC, 1/6)
Low
3-Point Field Goal Attempts
High16 (vs. Pepperdine, 11/15; @ Tennessee, 11/27)
Low
3-Point Field Goal Percentage
High
Low
Free Throws
High27 (vs. Providence, 12/1)
High
High 27 (vs. Providence, 12/1) Low 6 (@ Fairfield, 12/9; @ Maine, 2/14) Free Throw Attempts 41 (vs. Providence, 12/1) Low 8 (@ Maine, 2/14) Free Throw Percentage High 100.00% (@ Rhode Island, 11/22)
High 27 (vs. Providence, 12/1) Low 6 (@ Fairfield, 12/9; @ Maine, 2/14) Free Throw Attempts 41 (vs. Providence, 12/1) Low 8 (@ Maine, 2/14) Free Throw Percentage
High 27 (vs. Providence, 12/1) Low 6 (@ Fairfield, 12/9; @ Maine, 2/14) Free Throw Attempts High 41 (vs. Providence, 12/1) Low 8 (@ Maine, 2/14) Free Throw Percentage High 100.00% (@ Rhode Island, 11/22) Low 47.6% (vs. Pepperdine, 11/15)
High 27 (vs. Providence, 12/1) Low 6 (@ Fairfield, 12/9; @ Maine, 2/14) Free Throw Attempts High 41 (vs. Providence, 12/1) Low 8 (@ Maine, 2/14) Free Throw Percentage High 100.00% (@ Rhode Island, 11/22) Low 47.6% (vs. Pepperdine, 11/15) Rebounds
High 27 (vs. Providence, 12/1) Low 6 (@ Fairfield, 12/9; @ Maine, 2/14) Free Throw Attempts High 41 (vs. Providence, 12/1) Low 8 (@ Maine, 2/14) Free Throw Percentage High 100.00% (@ Rhode Island, 11/22) Low 47.6% (vs. Pepperdine, 11/15)
High 27 (vs. Providence, 12/1) Low 6 (@ Fairfield, 12/9; @ Maine, 2/14) Free Throw Attempts High 41 (vs. Providence, 12/1) Low 8 (@ Maine, 2/14) Free Throw Percentage High 100.00% (@ Rhode Island, 11/22) Low 47.6% (vs. Pepperdine, 11/15) Rebounds High 61 (vs. Vermont, 1/9)
High 27 (vs. Providence, 12/1) Low 6 (@ Fairfield, 12/9; @ Maine, 2/14) Free Throw Attempts High 41 (vs. Providence, 12/1) Low 8 (@ Maine, 2/14) Free Throw Percentage High 100.00% (@ Rhode Island, 11/22) Low 47.6% (vs. Pepperdine, 11/15) Rebounds High 61 (vs. Vermont, 1/9)
High 27 (vs. Providence, 12/1) Low 6 (@ Fairfield, 12/9; @ Maine, 2/14) Free Throw Attempts High 41 (vs. Providence, 12/1) Low 8 (@ Maine, 2/14) Free Throw Percentage High 100.00% (@ Rhode Island, 11/22) Low 47.6% (vs. Pepperdine, 11/15) Rebounds High 61 (vs. Vermont, 1/9) Low 26 (@ Army, 12/5) Assists High 26 (vs. UC Davis, 12/18)
High 27 (vs. Providence, 12/1) Low 6 (@ Fairfield, 12/9; @ Maine, 2/14) Free Throw Attempts High 41 (vs. Providence, 12/1) Low 8 (@ Maine, 2/14) Free Throw Percentage High 100.00% (@ Rhode Island, 11/22) Low 47.6% (vs. Pepperdine, 11/15) Rebounds High 61 (vs. Vermont, 1/9) Low 26 (@ Army, 12/5)
High 27 (vs. Providence, 12/1) Low 6 (@ Fairfield, 12/9; @ Maine, 2/14) Free Throw Attempts High 41 (vs. Providence, 12/1) Low 8 (@ Maine, 2/14) Free Throw Percentage High 100.00% (@ Rhode Island, 11/22) Low 47.6% (vs. Pepperdine, 11/15) Rebounds High 61 (vs. Vermont, 1/9) Low 26 (@ Army, 12/5) Assists High 26 (vs. UC Davis, 12/18) Low 8 (vs. Toledo, 11/21)
High 27 (vs. Providence, 12/1) Low 6 (@ Fairfield, 12/9; @ Maine, 2/14) Free Throw Attempts High 41 (vs. Providence, 12/1) Low 8 (@ Maine, 2/14) Free Throw Percentage High 100.00% (@ Rhode Island, 11/22) Low 47.6% (vs. Pepperdine, 11/15) Rebounds High 61 (vs. Vermont, 1/9) Low 26 (@ Army, 12/5) Assists High 26 (vs. UC Davis, 12/18) Low 8 (vs. Toledo, 11/21) Steals
High 27 (vs. Providence, 12/1) Low 6 (@ Fairfield, 12/9; @ Maine, 2/14) Free Throw Attempts High 41 (vs. Providence, 12/1) Low 8 (@ Maine, 2/14) Free Throw Percentage High 100.00% (@ Rhode Island, 11/22) Low 47.6% (vs. Pepperdine, 11/15) Rebounds High 61 (vs. Vermont, 1/9) Low 26 (@ Army, 12/5) Assists High 26 (vs. UC Davis, 12/18) Low 8 (vs. Toledo, 11/21) Steals High 18 (vs. Vermont, 3/5)
High 27 (vs. Providence, 12/1) Low 6 (@ Fairfield, 12/9; @ Maine, 2/14) Free Throw Attempts High 41 (vs. Providence, 12/1) Low 8 (@ Maine, 2/14) Free Throw Percentage High 100.00% (@ Rhode Island, 11/22) Low 47.6% (vs. Pepperdine, 11/15) Rebounds High 61 (vs. Vermont, 1/9) Low 26 (@ Army, 12/5) Assists High 26 (vs. UC Davis, 12/18) Low 8 (vs. Toledo, 11/21) Steals
High 27 (vs. Providence, 12/1) Low 6 (@ Fairfield, 12/9; @ Maine, 2/14) Free Throw Attempts High 41 (vs. Providence, 12/1) Low 8 (@ Maine, 2/14) Free Throw Percentage High 100.00% (@ Rhode Island, 11/22) Low 47.6% (vs. Pepperdine, 11/15) Rebounds High 61 (vs. Vermont, 1/9) Low 26 (@ Army, 12/5) Assists High 26 (vs. UC Davis, 12/18) Low 8 (vs. Toledo, 11/21) Steals High 18 (vs. Vermont, 3/5)
High 27 (vs. Providence, 12/1) Low 6 (@ Fairfield, 12/9; @ Maine, 2/14) Free Throw Attempts High 41 (vs. Providence, 12/1) Low 8 (@ Maine, 2/14) Free Throw Percentage High 100.00% (@ Rhode Island, 11/22) Low 47.6% (vs. Pepperdine, 11/15) Rebounds High 61 (vs. Vermont, 1/9) Low 26 (@ Army, 12/5) Assists High 26 (vs. UC Davis, 12/18) Low 8 (vs. Toledo, 11/21) Steals High 18 (vs. Vermont, 3/5) Low 5 (3x, last: vs. Maine, 3/11) Blocks High 6 (vs. Hartford, 2/28; @ Binghamton, 3/6)
High 27 (vs. Providence, 12/1) Low 6 (@ Fairfield, 12/9; @ Maine, 2/14) Free Throw Attempts High 41 (vs. Providence, 12/1) Low 8 (@ Maine, 2/14) Free Throw Percentage High 100.00% (@ Rhode Island, 11/22) Low 47.6% (vs. Pepperdine, 11/15) Rebounds High 61 (vs. Vermont, 1/9) Low 26 (@ Army, 12/5) Assists High 26 (vs. UC Davis, 12/18) Low 8 (vs. Toledo, 11/21) Steals High 18 (vs. Vermont, 3/5) Low 5 (3x, last: vs. Maine, 3/11) Blocks

Opponent Highs/Lows

Points	
High	
-	39 (@ UMBC, 2/3) (vs. Hartford, 2/28
Field Goals	
High	28 (@ Rhode Island, 11/22
Low	12 (vs. Vermont, 1/9) (vs. Hartford, 2/28
Field Goal Attempts	
	63 (vs. Yale, 12/30) (@ UMBC, 1/6
Low	42 (vs. Hartford, 2/28
Field Goal Percentage	
Field Goal Percentage	52.1% (vs. UC Davis, 12/18
	21.4% (vs. Vermont, 1/9
LOW	21.470 (v3. verificite, 1/3
3-Point Field Goals	
	13 (@ Maine, 2/14
•	
3-Point Field Goal Attempts	5
High	28 (vs. Vermont, 3/5
Low 12 ((vs. Hartford, 2/28) (@ Binghamton, 3/6
3-Point Field Goal Percenta	
-	64.7% (@ Army, 12/5
Low	13.6% (@ Vermont, 2/6
Free Throws	
•	
	((, _, _,
Free Throw Attempts	
High	35 (@ Syracuse, 3/20
Low	0 (@ Maine, 2/14
Free Throw Percentage	
High	100% (vs. UNH, 2/11
Low	40.0% (@ Fairfield, 12/9
Rebounds	
· ·	
Low	14 (@ Hartford, 1/31
Assists	
	24 (vs. UC Davis, 12/18
_	6 (@ Binghamton, 3/6
LOW	o (@ bilighamton, 3/0
Steals	
	12 (@ Rhode Island, 11/22
	l (vs. Pepperdine, 11/15) (vs. UNH, 2/11
Low 1	,
Low1	
Blocks	
Blocks	8 (@ Tennessee, 11/27

UALBANY 64, PEPPERDINE 49 (1-0)

Official Basketball Box Score -- Game Totals -- Final Statistics Pepperdine vs University at Albany 11/15/15 1:00 p.m. at SEFCU Arena - Albany, N.Y.

Pepperdine 49 • 0-2

			Total	3-Ptr	Rebounds										
0.0	Player		FG-FGA	FG-FGA	FT-FTA	Off	Def	Tot	PF	TP	Α	TO	Blk	Stl	Min
30	OGWUMIKE, Olivia	f	5-7	0-0	2-2	1	2	3	5	12	3	4	1	0	27
44	BROCKWAY, Kelsey	f	1-3	0-0	0-0	1	5	6	3	2	1	3	0	0	24
11	FECSKE, Paige	g	1-7	1-5	0-0	0	1	1	0	3	6	2	0	0	34
13	OGWUMIKE, Erica	g	6-12	3-6	5-6	1	3	4	4	20	0	6	1	1	35
22	GREEN, Allie	g	4-10	2-6	0-0	0	1	1	0	10	1	3	2	0	24
01	BORDONARO, Sydney		0-1	0-1	0-0	0	1	1	3	0	0	2	0	0	8
03	JACOBS, Kim		0-0	0-0	0-0	0	0	0	0	0	0	0	0	0	0+
14	STANBACK, Devin		0-0	0-0	0-0	0	1	1	2	0	0	0	0	0	8
15	SLEEZER, Keyari		0-0	0-0	0-0	0	0	0	0	0	0	0	0	0	0+
21	BLAIR, Kayla		0-4	0-1	0-0	1	3	4	1	0	2	1	0	0	21
24	PETTEPIER, Krista		0-0	0-0	0-0	0	0	0	0	0	0	1	0	0	6
51	WALLACE, Keitra		1-2	0-0	0-0	0	1	1	2	2	0	2	0	0	13
	Team					1	5	6				1			
	Totals		18-46	6-19	7-8	5	23	28	20	49	13	25	4	1	200

FG % 1st Half: 10-26 38.5% 2nd nalf: 8-20 40.0% Game: 18-46 39.1% GFG % 1st Half: 2-11 18.2% 2nd half: 4-8 50.0% Game: 6-19 31.6% FT % 1st Half: 5-6 83.3% 2nd half: 2-2 100.0 Game: 7-8 87.5%

Deadball Rebounds

University at Albany 64 • 1-0

			Total	3-Ptr	Rebounds										
##	Player		FG-FGA	FG-FGA	FT-FTA	Off	Def	Tot	PF	TP	Α	TO	Blk	Stl	Min
25	RICHARDS, Shereesha	f	7-11	1-1	6-10	4	3	7	2	21	1	3	0	1	34
34	EDWARDS, Cassandra	f	1-3	0-0	0-0	2	2	4	0	2	0	1	0	0	21
01	COUGHLIN, Erin	g	1-13	1-13	0-0	0	1	1	1	3	3	0	0	1	35
12	TATE,Imani	g	11-22	0-1	2-5	0	9	9	2	24	4	5	0	3	40
23	SAUNDERS, Zakiya	g	3-10	0-1	0-0	4	5	9	2	6	8	1	0	3	38
10	HIXSON, Bailey		0-0	0-0	0-0	0	0	0	1	0	0	1	0	0	1
13	AIYALOGBE, Bose		0-1	0-0	0-0	0	0	0	0	0	0	0	0	0	6
21	LAVERGNE, Veronika		3-4	0-0	2-6	4	2	6	1	8	0	2	0	0	22
22	FORSTER, Heather		0-0	0-0	0-0	1	0	1	2	0	0	2	0	0	3
	Team					8	2	10							
	Totals		26-64	2-16	10-21	23	24	47	11	64	16	15	0	8	200
3FC	FG % 1st Half: 13-34														

Officials: Heather C. Browne, Diana DePaul, Karleena Tobin Technical fouls: Pepperdine-None. University at Albany-None.

Score by periods	1st	2nd	3rd	4th	Total
Pepperdine	6	21	18	4	49
University at Albany	17	11	20	16	64

FG % 1st Half: 20-32 62.5% 2nd half: 13-28 46.4% 3FG % 1st Half: 3-7 42.9% 2nd half: 2-6 33.3% FT % 1st Half: 8-12 66.7% 2nd half: 4-10 40.0%

Albany 83 ● 2-0

Player 25 RICHARDS,Shereesha

 15
 RICHARDS, Shereesha

 34
 EDWARDS, Cassandra

 1
 COUGHLIN, Erin

 12
 TATE, Imani

 23
 SAUNDERS, Zakiya

 02
 HERNANDEZ, Aubrey

 10
 HIXSON, Bailey

 31
 AIYALOGBE, Bose

 21
 LAVERGNE, Veronika

 25
 FORSTER, Heather

FORSTER, Heather
KEANE, Khara
CARTER, Tiana-Jo

Bo	ston University 43 ● 0-2													
		Total	3-Ptr		Rel	ooun	ıds							
##	Player	FG-FGA	FG-FGA	FT-FTA	Off	Def	Tot	PF	TP	Α	TO	Blk	Stl	Min
52	Sheftic, Kara f	0-0	0-0	1-2	2	2	4	3	1	0	2	2	1	13
02	Scannell, Clodagh g	0-2	0-1	0-0	0	1	1	0	0	0	0	0	1	9
04	Hauck, Payton g	0-3	0-1	2-4	0	0	0	4	2	0	4	0	2	23
14	Latham, Courtney g	0-1	0-0	0-0	0	0	0	1	0	0	4	0	0	18
23	Melton, Troi g	2-7	0-1	0-0	1	4	5	2	4	1	4	2	0	25
03	Thompson, Naiyah	2-6	1-3	4-4	0	0	0	4	9	2	5	2	1	25
11	Doogan, Meghan	0-5	0-5	0-0	0	1	1	0	0	1	1	0	1	12
12	Hope, Sarah	3-11	3-11	0-0	0	3	3	0	9	3	4	0	0	33
21	Spearman, Lauren	3-4	2-2	1-1	0	1	1	0	9	0	2	0	0	9
33	Green, Meghan	4-7	1-1	0-0	1	1	2	4	9	1	0	1	2	17
34	Bayram, Erin	0-0	0-0	0-0	0	1	1	3	0	0	1	0	0	16
	Team				1	4	5							
	Totals	14-46	7-25	8-11	5	18	23	21	43	8	27	7	8	200

UALBANY 83. BOSTON UNIVERSITY 43 (2-0)

FG-FGA FG-FGA FT-FTA Off Def Tot

8-12 1-2 5-7 1 8 9 1 0-0 0-0 0-0 0-0 0 3 3 1 1-7 1-6 0-0 1 1 2 1 9-16 0-1 2-3 3 3 6 0 4-5 1-1 0-0 1 1 1 2 1 0-1 0-0 0-2 0 0 0 0 0 2-3 2-3 0-0 0 4 4 0 4-4 0-0 0-0 1 1 1 1 0-0 0-0 2-4 0 1 1 2 1-3 0-0 0-0 3 0 3 0 0-2 0-0 0-0 1 1 2 1 4-7 0-0 3-6 1 2 3 2 33-60 5-13 12-22 12 27 39 10

| PF | TP | A TO BIK StI | Min |
1 | 22 | 0 0 0 0 0 0 20 |
1 | 0 0 0 0 1 1 1 16 |
1 | 3 3 0 0 6 24 |
5 1 9 | 6 3 1 2 33 |
0 0 0 0 0 0 0 2 |
0 6 0 0 0 0 0 0 2 |
0 6 0 0 0 0 0 0 12 |
2 0 2 0 2 0 0 0 9 15 |
0 2 0 2 0 2 0 0 0 7 |
1 0 3 1 0 0 0 7 |
2 1 1 1 1 0 1 20 |

2 16 200

83 18 16

Official Basketball Box Score -- Game Totals -- Final Statistics Albany vs Boston University 11/18/15 7:05 PM at Boston, Mass (Case Gym)

FG % 1st Half: 7-26 26.9% 2nd half: 7-20 35.0% Game: 14-46 30.49 3FG % 1st Half: 1-11 9.1% 2nd half: 6-14 22.9% Game: 7-25 28.09 FT % 1st Half: 3-4 75.0% 2nd half: 5-7 71.4% Game: 8-11 72.7%

Officials: Margaret Tieman, Fidel Gonzalez, Rachel Kimball Technical fouls: Albany-None. Boston University-None. Attendance: 231

Score by periods	1st	2nd	3rd	4th	Total
Albany	19	32	16	16	83
Boston University	9	9	11	14	43

UALBANY 63. TOLEDO 55 (3-0)

Official Basketball Box Score -- Game Totals -- Final Statistics Albany vs Toledo 11/21/15 3:00 PM at Kingston, RI

Albany 63 • 3-0

			Total	3-Ptr	Rebounds										
##	Player		FG-FGA	FG-FGA	FT-FTA	Off	Def	Tot	PF	TP	Α	TO	Blk	Stl	Min
25	RICHARDS, Shereesha	f	4-9	0-1	0-0	2	2	4	5	8	2	4	0	2	21
34	EDWARDS, Cassandra	f	0-2	0-0	0-0	1	0	1	4	0	1	0	0	0	22
01	COUGHLIN, Erin	g	2-9	2-8	0-0	0	2	2	1	6	1	3	0	0	40
12	TATE,Imani	g	11-16	0-0	11-13	2	4	6	1	33	2	5	0	1	40
23	SAUNDERS,Zakiya	g	2-4	0-0	4-6	3	2	5	1	8	2	3	0	3	40
21	LAVERGNE, Veronika		0-0	0-0	0-0	0	0	0	0	0	0	1	0	0	1
22	FORSTER, Heather		0-0	0-0	0-0	1	0	1	3	0	0	1	0	0	8
33	CARTER,Tiana-Jo		3-5	0-0	2-4	0	8	8	4	8	0	2	3	1	28
	Team					0	1	1							
	Totals		22-45	2-9	17-23	9	19	28	19	63	8	19	3	7	200

FG % 1st Half: 13-26 50.0% 2nd half: 9-19 47.4% Game: 22-45 48.9% 3FG % 1st Half: 1-5 20.0% 2nd half: 1-4 25.0% Game: 22-49 22.2% FT % 1st Half: 8-9 8.8% 2nd half: 9-14 64.3% Game: 17-23 73.9%

Deadball Rebounds

> Deadball Rebounds 1,1

Toledo 55 • 0-3

			Total	3-Ptr		Re	bour	nds							
##	Player		FG-FGA	FG-FGA	FT-FTA	Off	Def	Tot	PF	TP	Α	TO	Blk	Stl	Min
12	MONAKANA, Janice	f	4-8	0-2	4-4	0	3	3	5	12	1	3	0	1	27
32	CAPOTOSTO, Ana	f	3-8	1-3	4-6	0	1	1	5	11	0	2	0	0	25
43	REECHER, Sophie	С	1-3	0-0	0-0	2	1	3	2	2	0	1	0	0	19
01	HARRIS, Brenae	g	3-8	1-4	0-0	1	0	1	1	7	5	4	0	5	37
11	BRAVO-HARRIOTT, Jay	g	1-4	1-2	0-0	0	1	1	4	3	1	4	0	0	18
02	BOYD, Mikaela		1-1	0-0	0-0	0	5	5	1	2	1	3	0	0	26
05	ST-FORT, Sarah		0-0	0-0	0-0	0	0	0	4	0	0	0	0	0	4
15	McINTYRE, Kaayla		0-0	0-0	0-0	0	0	0	0	0	0	0	0	0	2
22	PRINTZ, Halee		3-3	2-2	0-0	0	0	0	1	8	1	2	0	0	6
24	RASMUSSEN, Michaela		2-7	0-0	0-0	1	3	4	3	4	0	1	0	0	20
35	WOODY, Jada		2-2	1-1	1-2	0	1	1	0	6	0	1	1	1	16
	Team					3	1	4				2			
	Totals		20-44	6-14	9-12	7	16	23	26	55	9	23	1	7	200

FG % 1st Half: 8-19 42.1% 2nd half: 12-25 48.0% Game: 20-44 45.5% 3FG % 1st Half: 2-6 33.3% 2nd half: 4-8 50.0% Game: 6-14 42.9% FT % 1st Half: 2-2 10.00 2nd half: 7-10 70.0% Game: 9-12 75.0%

Officials: Scott Fruehling, Regina Smith, Pastor Torres Technical fouls: Albany-None. Toledo-None. Attendance: 417

| Score by periods | 1st | 2nd | 3rd | 4th | Total | Albany | 13 | 22 | 12 | 16 | 63 | Toledo | 12 | 8 | 11 | 24 | 55 |

UALBANY 67, RHODE ISLAND 58 (4-0)

Official Basketball Box Score -- Game Totals -- Final Statistics Albany vs Rhode Island 11/22/15 12:00 PM at Kingston, RI

Albany 67 • 4-0

			Total	3-Ptr		Re	boun	ıds							
##	Player		FG-FGA	FG-FGA	FT-FTA	Off	Def	Tot	PF	TP	Α	TO	Blk	Stl	Min
25	RICHARDS, Shereesha	f	13-19	0-0	5-5	2	6	8	3	31	0	3	1	3	39
34	EDWARDS,Cassandra	f	0-1	0-0	0-0	0	3	3	2	0	1	6	0	0	25
01	COUGHLIN,Erin	g	0-4	0-4	0-0	0	0	0	1	0	2	0	0	1	29
12	TATE,Imani	g	5-13	0-0	4-4	0	0	0	3	14	5	9	0	6	39
23	SAUNDERS, Zakiya	g	2-2	0-0	2-2	1	4	5	1	6	6	5	0	1	38
13	AIYALOGBE,Bose		0-0	0-0	0-0	0	0	0	0	0	0	1	0	0	4
33	CARTER,Tiana-Jo		8-11	0-0	0-0	5	8	13	2	16	0	0	3	1	26
	Team					1	8	9							
	Totals		28-50	0-4	11-11	9	29	38	12	67	14	24	4	12	200

FG % 1st Half: 13-24 54.2% 2nd half: 15-26 57.7% Game: 28-50 56.0% 3FG % 1st Half: 0-3 0.0% 2nd half: 0-1 0.0% Game: 0-4 0.0% FT % 1st Half: 2-2 100.0 2nd half: 9-9 100.0 Game: 11-11 100.0

Total 3-Dtr

Rebounds

Rhode Island 58 • 1-3

			Total	. J-FU		. INC	Jour	ius .							
#:	≠ Player		FG-FGA	FG-FGA	FT-FTA	Off	Def	Tot	PF	TP	Α	TO	Blk	Stl	Min
34	TABAKMAN, Samantha	f	8-13	0-1	1-2	5	0	5	2	17	0	2	1	3	35
0:	MELENDEZ, Tayra	g	1-5	0-0	1-2	1	2	3	3	3	2	1	0	0	24
03	WILSON, Charise	g	4-19	3-13	2-2	0	5	5	4	13	4	2	0	4	36
13	BANKER, Kallie	g	2-6	1-5	0-0	1	1	2	2	5	2	2	0	2	37
20	WARD, Dominique	g	8-14	0-2	0-0	0	0	0	1	16	0	6	0	2	36
02	ROSS, Jalissa		1-1	0-0	0-0	0	2	2	1	2	1	0	0	1	13
12	JOHNSON, Morgan		0-1	0-0	0-0	0	1	1	1	0	0	0	0	0	5
23	THOMAS, Brianna		0-3	0-2	2-2	0	0	0	0	2	1	0	0	0	12
31	JOHNSON, Amari		0-0	0-0	0-0	1	0	1	1	0	0	0	0	0	2
	Team					1	2	3							
	Totals		24-62	4-23	6-8	9	13	22	15	58	10	13	1	12	200

Pohounde

Deadball Rebounds

Officials: Scott Fruehling, Regina Smith, Pastor Torres Technical fouls: Albany-None. Rhode Island-None. Attendance: 425

Score by periods	1st	2nd	3rd	4th	Total
Albany	14	14	22	17	67
Rhode Island	16	10	13	19	58

TENNESSEE 63, UALBANY 55 (4-1)

Official Basketball Box Score -- Game Totals -- Final Statistics Albany vs Tennessee 11/27/15 12:01 p.m. at Knoxville, Tenn. (Thompson-Boling Arena)

Albany 55 • 4-1

			Total	3-Ptr		Rel	oour	ıds							
##	Player		FG-FGA	FG-FGA	FT-FTA	Off	Def	Tot	PF	TP	Α	TO	Blk	Stl	Min
25	RICHARDS, Shereesha	f	8-19	1-4	2-4	3	7	10	3	19	3	3	0	4	40
34	EDWARDS,Cassandra	f	0-0	0-0	0-0	1	0	1	1	0	1	0	0	0	23
1	Coughlin, Erin	g	4-9	4-9	0-0	0	1	1	1	12	0	3	0	1	40
12	TATE,Imani	g	5-13	0-1	5-6	1	4	5	5	15	4	6	0	5	36
23	SAUNDERS, Zakiya	g	1-7	0-2	1-2	0	4	4	5	3	4	5	0	2	35
13	AIYALOGBE,Bose		0-0	0-0	0-0	0	0	0	0	0	0	0	0	0	0+
22	FORSTER, Heather		3-5	0-0	0-0	2	2	4	4	6	1	1	0	1	26
	Team					2	2	4	1						
	Totals		21-53	5-16	8-12	9	20	29	20	55	13	18	0	13	200

FG % 1st Half: 11-24 45.8% 2nd half: 10-29 34.5% Game: 21-53 39.6% Deadball 3FG % 1st Half: 2-8 25.0% 2nd half: 3-8 37.5% Game: 5-16 31.3% Rebounds FT% 1st Half: 4-4 10.00 2nd half: 4-8 50.0% Game: 8-12 66.7% 2

Tennessee 63 • 5-0

		Total	3-Ptr		Rel	boun	ıds .							
Player		FG-FGA	FG-FGA	FT-FTA	Off	Def	Tot	PF	TP	Α	TO	Blk	Stl	Min
Graves, Bashaara	f	2-2	0-0	5-6	0	7	7	1	9	3	0	1	0	30
Jones, Jasmine	f	1-4	0-1	4-4	4	3	7	2	6	4	3	2	2	27
Russell, Mercedes	С	3-5	0-0	6-8	2	3	5	3	12	1	0	5	1	31
Reynolds, Jordan	g	3-6	0-1	0-0	0	6	6	2	6	4	5	0	1	30
Cooper, Te'a	g	2-6	2-5	1-2	0	1	1	4	7	0	5	0	0	17
Jackson, MeMe		0-1	0-1	0-0	0	1	1	1	0	1	1	0	0	4
DeShields, Diamond		4-12	3-7	0-0	0	1	1	1	11	1	2	0	1	24
Dunbar, Kortney		1-3	1-3	0-0	0	0	0	0	3	0	0	0	0	4
Carter, Andraya		1-3	0-1	0-0	1	1	2	2	2	1	0	0	3	24
Middleton, Alexa		3-5	1-2	0-0	0	1	1	0	7	1	4	0	0	9
Team					1	1	2				1			
Totals		20-47	7-21	16-20	8	25	33	16	63	16	21	8	8	200
	Graves, Bashaara Jones, Jasmine Russell, Mercedes Reynolds, Jordan Cooper, Te'a Jackson, MeMe DeShields, Diamond Dunbar, Kortney Carter, Andraya Middleton, Alexa Team	Graves, Bashaara f Jones, Jasmine f Russell, Mercedes Reynolds, Jordan g Cooper, Te'a g Jackson, MeMe DeShields, Diamond Dunbar, Kortney Carter, Andraya Middleton, Alexa Team	Player FG-FGA Graves, Bashaara f 2-2 Jones, Jasmine f 1-4 Russell, Mercedes c 3-5 Reynolds, Jordan g 3-6 Cooper, Te'a g 2-6 Jackson, MeMe 0-1 0-1 DeShields, Diamond 4-12 0-1 Dunbar, Kortney 1-3 1-3 Carter, Andraya 1-3 3-5 Team 3-5 1-3	Player FG-FGA FG-FGA GG-FGA G	Player FG-FGA FG-FGA FT-FTA	Player FG-FGA FG-FGA FT-FTA Off Graves, Bashaara f 2-2 0-0 5-6 0 0 0 0 0 0 0 0 0	Player FG-FGA FG-FGA FT-FTA Off Def Graves, Bashaara f 2-2 0-0 5-6 0 7 Jones, Jasmine f 1-4 0-1 4-4 4 3 Russell, Mercedes c 3-5 0-0 6-8 2 3 Reynolds, Jordan g 3-6 0-1 0-0 0 6 Cooper, Te'a g 2-6 2-5 1-2 0 0 Jackson, MeMe 0-1 0-1 0-0 0 1 DeShields, Diamond 4-12 3-7 0-0 0 1 Dunbar, Kortney 1-3 1-3 0-0 0 0 Carter, Andraya 1-3 0-1 0-0 1 1 Middleton, Alexa 3-5 1-2 0-0 0 1 Team Team	Player FG-FGA FG-FGA FT-FTA Off Def Tot	Player FG-FGA FG-FGA FT-FTA Off Def Tot PF	Player FG-FGA FG-FGA FT-FTA Off Def Tot PF TP	Player FG-FGA FG-FGA FT-FTA Off Def Tot PF TP A	Player FG-FGA FG-FGA FT-FTA Off Def Tot PF TP A TO Graves, Bashaara f 2-2 0-0 5-6 0 7 7 1 9 3 0 Jones, Jasmine f 1-4 0-1 4-4 4 3 7 2 6 4 3 Russell, Mercedes c 3-5 0-0 6-8 2 3 5 3 12 1 0 Reynolds, Jordan g 3-6 0-1 0-0 0 6 6 2 6 4 3 Gooper, Te'a g 2-6 2-5 1-2 0 1 1 4 7 0 5 Jackson, MeMe 0-1 0-1 0-0 0 1	Player FG-FGA FG-FGA FT-FTA Off Def Tot PF TP A TO Blk	Player FG-FGA FG-FGA FT-FTA Off Def Tot PF TP A TO BIk St

Officials: Bruce Morris, Lawson Newton, Greg Small Technical fouls: Albany-SAUNDERS, Zakiya. Tennessee-None. Attendance: 9806

Score by periods	1st	2nd	3rd	4th	Total
Albany	13	15	12	15	55
Tennessee	16	14	15	18	63

UALBANY 71, PROVIDENCE 58 (5-1)

Official Basketball Box Score -- Game Totals -- Final Statistics Providence vs University at Albany 12/1/15 7:00 p.m. at SEFCU Arena - Albany, N.Y.

Providence 58 • 2-3

			Total	3-Ptr		Reb	oour	ds .							
##	Player		FG-FGA	FG-FGA	FT-FTA	Off	Def	Tot	PF	TP	Α	TO	Blk	Stl	Min
22	MILLER, Aliyah	f	4-8	0-0	3-4	2	2	4	5	11	3	4	0	1	22
25	FRIAS, Brianna	f	1-2	0-0	3-4	0	3	3	5	5	0	1	1	1	26
30	IISKOLA, Evi	f	3-4	0-0	0-2	0	0	0	0	6	0	0	0	0	28
00	BEAL, Sarah	g	6-14	1-4	1-2	1	1	2	3	14	6	7	0	5	37
11	NOGIC, Jovana 'Yoyo'	g	5-11	3-7	0-0	0	3	3	3	13	1	6	1	2	32
02	LEWIS, Alison		1-2	0-0	0-0	0	0	0	2	2	0	1	0	0	6
03	MEYER, Erica		1-1	0-0	1-1	0	0	0	4	3	0	0	0	0	6
10	BOTTEGHI, Allegra		0-0	0-0	0-0	0	0	0	0	0	0	1	0	1	2
21	JOLIN, Maddie		0-5	0-2	0-0	0	0	0	0	0	0	0	0	1	13
23	CHE, Clara		0-0	0-0	0-0	0	0	0	0	0	2	3	0	0	9
24	AHO, Rachel		0-0	0-0	4-4	0	3	3	5	4	0	1	1	0	19
	Team					5	4	9							
	Totals		21-47	4-13	12-17	8	16	24	27	58	12	24	3	11	200

FG % 1st Half: 11-19 57.9% 2nd half: 10-28 35.7% Game: 21-47 44.7% Dead 3FG % 1st Half: 2-4 50.0% 2nd half: 2-9 22.2% Game: 4-13 30.8% Rebout FT % 1st Half: 6-9 65.0% 2nd half: 6-8 75.0% Game: 12-17 70.6% 3

University at Albany 71 • 4-1

			lotai	. 3-Ptr		Rei	oour	ias .							
##	Player		FG-FGA	FG-FGA	FT-FTA	Off	Def	Tot	PF	TP	Α	TO	Blk	Stl	Min
25	RICHARDS, Shereesha	f	9-16	1-1	9-11	1	4	5	4	28	0	3	0	3	31
34	EDWARDS, Cassandra	f	0-0	0-0	0-0	0	2	2	2	0	0	0	0	0	16
01	COUGHLIN, Erin	g	1-6	1-4	2-4	0	0	0	1	5	2	2	0	7	38
12	TATE,Imani	g	6-14	0-0	9-12	3	3	6	3	21	5	6	0	2	39
23	SAUNDERS,Zakiya	g	3-5	0-0	6-8	0	3	3	4	12	8	3	2	2	33
13	AIYALOGBE,Bose		0-2	0-0	0-0	2	0	2	2	0	1	1	0	0	9
21	LAVERGNE, Veronika		1-1	0-0	1-2	0	0	0	0	3	0	1	0	0	12
22	FORSTER, Heather		1-3	0-0	0-4	6	5	11	2	2	0	3	0	1	22
	Team					6	2	8							
	Totals		21-47	2-5	27-41	18	19	37	18	71	16	19	2	15	200

FG % 1st Half: 13-29 44.8% 2nd half: 8-18 44.4% Game: 21-47 44.7% Game: 25-45 40.0% Game: 25-5 40.0% Game: 25-5 40.0% Game: 25-6 40.0% Game: 25-4 65.9% Game: 27-41 65.9%

Officials: Kathleen Lynch, Rachelle Jones, Fatou Cissoko-Stephens Technical fouls: Providence-None. University at Albany-None. Attendance: 856

Score by periods	1st	2nd	3rd	4th	Total
Providence	14	16	9	19	58
University at Albany	20	18	18	15	71

ARMY WEST POINT 65, UALBANY 62 (5-2)

Official Basketball Box Score -- Game Totals -- Final Statistics Albany vs Army West Point 12/5/15 3 pm at West Point, N.Y. (Christl Arena)

Albany 62 ● 5-2

			Total	3-Ptr		Rel	oour	ıds .							
##	Player		FG-FGA	FG-FGA	FT-FTA	Off	Def	Tot	PF	TP	Α	TO	Blk	Stl	Min
22	FORSTER, Heather	f	0-1	0-0	0-0	3	1	4	3	0	0	3	1	1	12
25	RICHARDS, Shereesha	f	11-19	0-2	6-8	3	3	6	4	28	0	2	0	2	38
01	COUGHLIN, Erin	g	3-8	3-8	0-0	0	1	1	1	9	3	2	0	0	38
12	TATE,Imani	g	5-11	0-0	2-4	2	1	3	4	12	2	0	0	2	24
23	SAUNDERS, Zakiya	g	3-6	1-1	0-0	0	4	4	2	7	10	7	0	1	38
13	AIYALOGBE,Bose		0-0	0-0	0-0	4	0	4	2	0	1	1	0	1	26
21	LAVERGNE, Veronika		3-3	0-0	0-0	0	2	2	2	6	0	1	1	1	24
	Team					1	1	2				2			
	Totals		25-48	4-11	8-12	13	13	26	18	62	16	18	2	8	200

FG % 1st Half: 12-26 46.2% 2nd half: 13-22 59.1% Game: 25-48 52.1% 3FG % 1st Half: 2-5 40.0% 2nd half: 2-6 33.3% Game: 4-1 36.4% FT % 1st Half: 4-6 66.7% 2nd half: 4-6 66.7% Game: 8-12 66.7%

Deadball Rebounds 1,1

Deadball Rebounds

Army West Point 65 • 6-1

			Total	3-Ptr		Rel	oour	ıds							
##	Player		FG-FGA	FG-FGA	FT-FTA	Off	Def	Tot	PF	TP	Α	TO	Blk	Stl	Min
33	Oertner, Aimee	f	1-3	0-0	0-0	2	1	3	4	2	2	2	1	0	15
35	Failor, Dani	f	0-3	0-0	0-0	0	0	0	1	0	0	0	1	0	15
05	Minato, Kelsey	9	5-12	4-8	2-2	0	3	3	2	16	4	3	0	3	40
21	McNeal, Janae	9	4-6	0-0	2-3	1	2	3	3	10	3	1	1	2	31
24	Parker, Jean	9	6-7	6-6	2-2	2	2	4	1	20	0	5	0	2	33
12	McMahon, Izzy		0-0	0-0	0-0	0	0	0	0	0	0	1	0	0	3
13	Hicks, Lena'		1-3	0-0	0-0	0	1	1	1	2	1	0	0	0	7
14	Hovren, Madison		4-7	0-0	2-2	3	1	4	1	10	0	1	0	0	22
20	Morris, Destinee		0-0	0-0	0-2	0	0	0	0	0	0	0	0	0	2
23	Morris, Daizjah		2-5	1-3	0-0	1	0	1	1	5	7	3	0	2	32
	Team					2	3	5				3			
	Totals		23-46	11-17	8-11	11	13	24	14	65	17	19	3	9	200

FG % 1st Half: 7-18 38.9% 2nd half: 16-28 57.1% Game: 23-46 50.0% 3FG % 1st Half: 4-8 50.0% 2nd half: 7-9 77.8% Game: 11-17 64.7% FT% 1st Half: 1-1 10.00 2nd half: 7-10 70.0% Game: 8-11 72.7%

Officials: Kevin Farlow(R),Margaret Tieman(U1),Shawn Goode(U2) Technical fouls: Albany-None. Army West Point-None. Attendance: 754

Score by periods	1st	2nd	3rd	4th	Total
Albany	16	14	15	17	62
Army West Point	14	5	25	21	65

UALBANY 62, FAIRFIELD 50 (6-2)

Official Basketball Box Score -- Game Totals -- Final Statistics Albany vs Fairfield Stags 12/09/15 7:00 PM at Alumni Hall, Fairfield, Conn.

Albany 62 • 6-2

			Total	3-Ptr		Rel	oour	ıds							
##	Player		FG-FGA	FG-FGA	FT-FTA	Off	Def	Tot	PF	TP	Α	TO	Blk	Stl	Min
21	LAVERGNE, Veronika	f	1-2	0-0	0-0	1	2	3	2	2	0	1	0	0	11
25	RICHARDS, Shereesha	f	11-16	0-1	3-5	3	6	9	1	25	5	4	0	3	40
01	COUGHLIN, Erin	g	2-4	2-3	0-0	0	3	3	2	6	3	2	0	1	35
12	TATE,Imani	g	8-16	0-0	0-0	1	5	6	0	16	3	3	0	3	39
13	AIYALOGBE,Bose	g	0-1	0-0	0-0	1	0	1	3	0	0	3	1	0	15
22	FORSTER, Heather		4-5	0-0	3-4	0	4	4	2	11	0	2	1	0	26
23	SAUNDERS, Zakiya		1-3	0-0	0-0	0	4	4	0	2	8	4	0	2	34
	Team					1	0	1							
	Totals		27-47	2-4	6-9	7	24	31	10	62	19	19	2	9	200

FG % 1st Half: 13-26 50.0% 2nd half: 14-21 66.7% Game: 27-47 57.4% 3FG % 1st Half: 1-3 33.3% 2nd half: 1-1 100.0 Game: 2-4 50.0% FT % 1st Half: 2-3 66.7% 2nd half: 4-6 66.7% Game: 6-9 66.7%

Deadball Rebounds 2

Fairfield Stags 50 ● 3-4

		Total	3-Ptr		Ket	oour	ias .							
##	Player	FG-FGA	FG-FGA	FT-FTA	Off	Def	Tot	PF	TP	Α	TO	Blk	Stl	Min
11	Cooper, Samantha f	4-10	3-6	0-1	1	5	6	3	11	3	4	0	0	40-
12	Orts, Helena f	1-3	0-0	0-0	2	0	2	4	2	1	3	1	1	11
21	Smith, Casey f	6-12	0-0	1-2	1	3	4	2	13	3	0	0	0	34
01	Ball, Lizzy g	1-4	1-1	0-0	0	0	0	1	3	4	3	0	0	38
40	Schatzlein, Kristin g	4-9	4-8	0-0	0	2	2	1	12	1	2	0	2	40-
03	Stock, Sarah	0-0	0-0	0-0	0	0	0	0	0	0	0	0	0	0+
14	Foley, Casey	0-0	0-0	0-0	0	0	0	0	0	0	1	0	0	0+
15	McLaughlin, Kristen	0-0	0-0	0-0	0	0	0	0	0	0	0	0	0	0+
20	Landy, Kendra	0-0	0-0	0-0	0	1	1	0	0	0	1	0	0	2
23	Carey, Kelsey	4-11	0-0	1-2	1	1	2	4	9	2	3	1	0	26
24	Miller, Kristine	0-1	0-0	0-0	0	1	1	1	0	0	0	0	0	9
25	McCarthy, Emma	0-0	0-0	0-0	0	0	0	0	0	0	0	0	0	0+
	Team				2	1	3				1			
	Totals	20-50	8-15	2-5	7	14	21	16	50	14	18	2	3	200

FG % 1st Half: 9-23 39.1% 2nd half: 11-27 40.7% Game: 20-50 40.0% 3F6 % 1st Half: 4-6 65.7% 2nd half: 4-9 44.4% Game: 8-15 53.3% Game: 75 53.3% Game: 25 40.0%

Deadball Rebounds

Officials: Warren Harding, Don Cumminsky, Karleena Tobin Technical fouls: Albany-None. Fairfield Stags-None. Attendance: 123

Score by periods	1st	2nd	3rd	4th	Total
Albany	13	16	20	13	62
Fairfield Stags	10	13	16	11	50

UALBANY 61, SIENA 42 (7-2)

Official Basketball Box Score -- Game Totals -- Final Statistics UAlbany vs Siena College 12/12/15 5 PM at Albany, NY - Times Union Center

UAlbany 61 • 7-2

			Total	3-Ptr		Rel	ooun	ds .							
##	Player		FG-FGA	FG-FGA	FT-FTA	Off	Def	Tot	PF	TP	Α	TO	Blk	Stl	Min
22	FORSTER, Heather	f	2-3	0-0	0-0	0	2	2	3	4	0	0	2	0	23
25	RICHARDS, Shereesha	f	1-8	0-1	4-6	3	1	4	5	6	5	2	1	2	31
01	COUGHLIN, Erin	g	1-5	1-5	0-0	1	2	3	2	3	2	4	0	2	40
12	TATE,Imani	g	11-16	0-0	5-8	6	3	9	3	27	3	5	0	5	39
23	SAUNDERS,Zakiya	g	5-9	0-0	2-4	0	2	2	3	12	4	1	0	2	39
13	AIYALOGBE,Bose		0-1	0-0	0-0	1	0	1	0	0	0	0	0	0	2
33	CARTER, Tiana-Jo		4-9	0-0	1-2	3	6	9	3	9	1	2	1	0	26
	Team					1	2	3				1			
	Totals		24-51	1-6	12-20	15	18	33	19	61	15	15	4	11	200

FG % 1st Half: 8-22 36.4% 2nd half: 16-29 55.2% Game: 24-51 47.1% 3FG % 1st Half: 0-4 0.0% 2nd half: 1-2 50.0% Game: 1-6 16.7% FT% 1st Half: 5-6 83.3% 2nd half: 7-14 50.0% Game: 12-20 60.0% Deadball Rebounds 3,1

Siena College 42 • 4-6

							J								
##	Player		FG-FGA	FG-FGA	FT-FTA	Off	Def	Tot	PF	TP	Α	TO	Blk	Stl	Min
11	Hetzke, Margot	f	0-4	0-0	2-2	6	4	10	1	2	1	3	0	0	22
45	Donohue, Meghan	f	0-0	0-0	2-2	1	1	2	5	2	1	3	0	1	26
00	Petty-Evans, Denisha	g	2-9	2-7	0-0	0	1	1	2	6	2	6	0	0	29
21	Scarbrough, Kollyns	g	5-10	2-5	1-2	0	3	3	2	13	0	1	0	3	33
22	Rawls, Deja	g	1-5	1-2	0-0	0	1	1	3	3	1	2	0	0	28
05	Benitez, Jackie		3-8	2-5	0-0	1	1	2	3	8	2	3	2	0	20
12	Kelly, Symone		0-2	0-0	0-0	0	2	2	5	0	2	0	0	0	18
14	Gibson, Joella		1-1	0-0	0-0	0	0	0	0	2	0	3	0	1	9
35	Edoka, Emmanuella		2-3	0-0	2-2	1	2	3	3	6	0	0	0	0	12
51	Severova, Karolina		0-1	0-1	0-0	0	0	0	0	0	0	1	0	0	3
	Team					1	1	2				5			
	Totals		14-43	7-20	7-8	10	16	26	24	42	9	27	2	5	200

FG % 1st Half: 4-19 21.1% 2nd half: 10-24 41.7% Game: 14-43 32.6% 3FG % 1st Half: 3-12 25.0% 2nd half: 4-8 50.0% Game: 7-20 35.0% FT % 1st Half: 1-2 50.0% 2nd half: 6-6 10.0.0 Game: 7-8 87.5%

Total 3-Ptr

Officials: Michael Schmidt, Warren Harding and Paulette Franklin Technical fouls: UAlbany-None. Siena College-None. Attendance: 1206

Score by periods	1st	2nd	3rd	4th	Total
UAlbany	12	9	21	19	61
Siena College	8	4	13	17	42

UALBANY 80, UC DAVIS 70 (8-2)

Official Basketball Box Score -- Game Totals -- Final Statistics UC Davis vs Albany 12/18/15 8 p.m. at Galen Center (Los Angeles, Calif.)

UC Davis 70 • 6-4

			TULAI	3=FU		Rei	Jour	ius .							
##	Player		FG-FGA	FG-FGA	FT-FTA	Off	Def	Tot	PF	TP	Α	TO	Blk	Stl	Min
10	Gianotti, Pele	f	5-12	5-11	0-0	1	1	2	0	15	3	3	0	0	39
20	Marfone, Celia	f	3-7	3-5	3-6	0	5	5	4	12	6	5	0	0	32
22	Bertsch, Morgan	f	9-11	0-0	0-2	0	1	1	4	18	1	4	0	2	26
44	Doherty, Alyson	f	3-6	0-0	2-2	3	3	6	3	8	2	1	1	1	28
13	Nafekh, Dani	g	2-6	2-3	1-2	1	2	3	1	7	6	3	0	2	35
01	Johnson, Heidi		2-4	0-0	2-2	0	0	0	3	6	0	1	0	0	13
02	Eaton, Kourtney		1-2	1-2	0-0	0	0	0	1	3	5	2	0	0	19
14	Eaton, Karley		0-0	0-0	1-2	0	0	0	1	1	1	0	0	0	8
	Team					1	4	5							
	Totals		25-48	11-21	9-16	6	16	22	17	70	24	19	1	5	200

FG % 1st Half: 12-24 50.0% 2nd half: 13-24 54.2% Game: 25-48 52.1% 3FG % 1st Half: 6-10 60.0% 2nd half: 5-11 45.5% Game: 11-21 52.4% FT % 1st Half: 5-6 83.3% 2nd half: 4-10 40.0% Game: 9-16 56.3%

Albany 80 • 8-2

			iotai	3=FU		Rei	Jour	ius							
##	Player		FG-FGA	FG-FGA	FT-FTA	Off	Def	Tot	PF	TP	Α	TO	Blk	Stl	Min
25	RICHARDS, Shereesha	f	19-29	0-0	3-4	7	7	14	3	41	2	1	0	3	40
33	CARTER,Tiana-Jo	f	2-2	0-0	0-0	1	1	2	5	4	0	2	0	1	21
01	COUGHLIN, Erin	g	0-4	0-4	2-2	0	0	0	1	2	5	0	0	1	40
12	TATE,Imani	g	6-14	0-0	4-5	2	3	5	3	16	8	2	1	4	40
23	SAUNDERS, Zakiya	g	8-16	0-0	1-2	2	4	6	1	17	11	7	0	1	40
21	LAVERGNE, Veronika		0-1	0-0	0-0	1	0	1	1	0	0	0	1	1	7
22	FORSTER, Heather		0-0	0-0	0-0	2	2	4	4	0	0	0	1	0	12
	Team					0	3	3				2			
	Totals		35-66	0-4	10-13	15	20	35	18	80	26	14	3	11	200

FG % 1st Half: 15-34 44.1% 2nd half: 20-32 62.5% Game: 35-66 53.0% 3FG % 1st Half: 0-1 0.0% 2nd half: 0-3 0.0% Game: 0-4 0.0% FT % 1st Half: 7-7 10.00 2nd half: 3-6 50.0% Game: 10-13 76.9%

Officials: Brenda Pantoja, Cheryl Flores, Janetta Graham Technical fouls: UC Davis-None. Albany-None. Attendance: 425

Score by periods	1st	2nd	3rd	4th	Total
UC Davis	15	20	18	17	70
Albany	20	17	19	24	80

USC 68, UALBANY 67 (8-3)

Official Basketball Box Score -- Game Totals -- Final Statistics Albany vs USC 12/20/15 3 p.m. at Galen Center (Los Angeles, Calif.)

Total 3-Ptr

Albany 67 • 8-3

			· Iotai	J-1 U		. 110	Jour	ius .							
##	Player		FG-FGA	FG-FGA	FT-FTA	Off	Def	Tot	PF	TP	Α	TO	Blk	Stl	Min
25	RICHARDS,Shereesha	f	9-15	1-2	14-17	1	8	9	4	33	1	1	0	3	40-
33	CARTER,Tiana-Jo	f	0-0	0-0	0-0	0	3	3	5	0	0	0	3	2	14
01	COUGHLIN, Erin	g	2-3	2-3	0-0	0	1	1	4	6	1	2	0	2	34
12	TATE,Imani	g	5-18	0-0	4-6	3	3	6	3	14	4	2	0	3	30
23	SAUNDERS, Zakiya	g	4-7	0-0	4-4	0	4	4	2	12	8	9	0	0	40
13	AIYALOGBE,Bose		0-0	0-0	0-0	0	3	3	0	0	0	1	0	0	16
21	LAVERGNE, Veronika		0-1	0-0	0-0	1	1	2	2	0	0	1	0	0	15
22	FORSTER, Heather		1-3	0-0	0-0	0	1	1	4	2	0	2	0	0	11
	Team					0	4	4				1			
	Totals		21-47	3-5	22-27	5	28	33	24	67	14	19	3	10	200

Rehounds

FG % 1st Half: 8-21 38.1% 2nd half: 13-26 50.0% Game: 21-47 44.7% 3FG % 1st Half: 1-2 50.0% 2nd half: 2-3 66.7% Game: 3-5 60.0% FT % 1st Half: 4-6 66.7% 2nd half: 18-21 8.57% Game: 22-27 81.5%

USC 68 • 11-0

			Total	3-Ptr		Rel	oour	ıds							
##	Player	F	FG-FGA	FG-FGA	FT-FTA	Off	Def	Tot	PF	TP	Α	TO	Blk	Stl	Min
35	Simon, Kristen	f	5-9	0-0	3-7	6	5	11	5	13	0	2	3	2	33
41	Fagbenle, Temi	f	1-7	0-0	1-2	2	6	8	4	3	2	1	0	0	30
01	Adams, Jordan	9	3-6	1-3	0-0	1	1	2	3	7	1	1	3	1	24
02	Taito, Khaedin	9	0-2	0-1	2-2	1	0	1	2	2	2	1	0	0	22
23	Barrett, Brianna	9	5-13	0-0	8-8	2	1	3	2	18	7	1	0	3	32
10	Jaco, Courtney		6-14	6-13	0-0	0	0	0	0	18	0	2	0	2	32
21	Mazyck, Aliyah		1-9	1-4	1-2	0	2	2	5	4	2	2	0	0	17
25	Lloyd, Alexis		1-2	0-0	1-1	0	1	1	1	3	1	3	0	1	10
	Team					0	3	3							
	Totals	Τ.	22-62	8-21	16-22	12	19	31	22	68	15	13	6	9	200

FG % 1st Half: 9-32 28.1% 2nd half: 13-30 43.3% Game: 22-62 35.5% 3FG % 1st Half: 5-11 45.5% 2nd half: 3-10 30.0% Game: 8-21 38.1% FT % 1st Half: 4-10 40.0% 2nd half: 12-12 100.0 Game: 16-22 72.7%

Officials: Anita Ortega, Benny Luna, Kenneth Nash Technical fouls: Albany-None. USC-None. Attendance: 977 Women of Troy Classic championship game

Score by periods	1st	2nd	3rd	4th	Total
Albany	10	11	24	22	67
USC	7	20	17	24	68

UALBANY 74, YALE 70 (9-3)

Official Basketball Box Score -- Game Totals -- Final Statistics Yale vs University at Albany 12/30/15 7:00 p.m. at SEFCU Arena - Albany, N.Y.

Yale 70 • 8-7

Ta	ie /U • o-/														
			Total	3-Ptr		Ret	ooun	ds							
##	Player		FG-FGA	FG-FGA	FT-FTA	Off	Def	Tot	PF	TP	Α	TO	Blk	Stl	Min
05	Katie Werner	f	0-2	0-0	0-0	0	0	0	2	0	0	2	0	1	7
04	Nyasha Sarju	g	9-19	1-2	2-2	3	2	5	4	21	2	2	0	2	38
15	Meghan McIntyre	g	5-10	4-5	0-0	0	1	1	5	14	3	4	0	1	30
21	Whitney Wyckoff	g	4-10	2-5	3-4	1	2	3	4	13	3	3	0	1	24
23	Tamara Simpson	g	0-7	0-2	0-0	1	1	2	0	0	2	0	0	3	26
01	Clara Mokri		0-0	0-0	2-2	0	1	1	0	2	0	0	0	0	6
03	Emmy Allen		1-1	0-0	1-2	0	0	0	1	3	1	0	0	0	15
12	Jen Berkowitz		1-5	0-0	2-2	3	4	7	5	4	3	1	1	0	20
14	Mary Ann Santucci		3-7	2-4	0-0	0	0	0	2	8	4	2	0	0	19
24	Lena Munzer		2-2	1-1	0-0	0	1	1	1	5	0	0	0	1	15
	Team					2	2	4				1			
	Totals		25-63	10-19	10-12	10	14	24	24	70	18	15	1	9	200

FG % 1st Half: 12-27 44.4% 2nd half: 13-36 36.1% Game: 25-63 39.7% 3FG % 1st Half: 6-9 66.7% 2nd half: 4-10 40.0% Game: 10-19 52.6% FT % 1st Half: 4-4 100.0 2nd half: 6-8 75.0% Game: 10-12 83.3%

University at Albany 74 ● 9-3

			lotai	3-Ptr		. Rei	Jour	us .							
##	Player		FG-FGA	FG-FGA	FT-FTA	Off	Def	Tot	PF	TP	Α	TO	Blk	Stl	Min
25	RICHARDS, Shereesha	f	13-19	0-2	5-12	4	8	12	1	31	0	2	1	0	40
33	CARTER, Tiana-Jo	f	1-6	0-0	2-4	3	2	5	3	4	0	1	3	2	26
01	COUGHLIN, Erin	g	0-1	0-1	0-0	0	1	1	0	0	0	3	0	1	13
13	AIYALOGBE,Bose	g	0-1	0-0	0-0	0	1	1	3	0	0	2	0	0	35
23	SAUNDERS, Zakiya	g	9-10	0-0	3-5	1	7	8	3	21	7	5	0	2	37
12	TATE,Imani		4-9	0-0	8-11	2	1	3	3	16	4	3	1	4	37
22	FORSTER, Heather		0-0	0-0	0-0	0	1	1	2	0	0	0	0	0	2
34	EDWARDS,Cassandra		0-0	0-0	2-4	1	1	2	1	2	0	0	0	0	10
	Team					0	2	2				2			
	Totals		27-46	0-3	20-36	11	24	35	16	74	11	18	5	9	200

FG % 1st Half: 10-18 55.6% 2nd half: 17-28 60.7% Game: 27-46 58.7% 3FG % 1st Half: 0-1 0.0% 2nd half: 0-2 0.0% Game: 0-3 0.0% FT % 1st Half: 9-13 69.2% 2nd half: 11-23 47.8% Game: 20-36 55.6%

Deadball Rebounds 5

Officials: Pastor Torres, Mark Resch, Heather C Browne Technical fouls: Yale-None. University at Albany-None. Attendance: 832

Score by periods	1st	2nd	3rd	4th	Total
Yale	16	18	19	17	70
University at Albany	16	13	24	21	74

Deadball Rebounds 7,2

Deadball

Rebounds 4

= 2015-16 BOX SCORES

UALBANY 77, UMBC 42 (10-3, 1-0)

Official Basketball Box Score -- Game Totals -- Final Statistics ALBANY vs UMBC 1/6/16 7 p.m. at Baltimore, Md. (RAC Arena)

ALBANY 77 • 10-3, 1-0 AE

			Total	3-Ptr		Rel	oour	nds							
0.0	Player		FG-FGA	FG-FGA	FT-FTA	Off	Def	Tot	PF	TP	Α	TO	Blk	Stl	Min
25	RICHARDS, Shereesha	f	4-12	1-1	7-9	4	8	12	3	16	2	3	0	1	28
33	CARTER,Tiana-Jo	f	4-6	0-0	0-0	3	4	7	3	8	0	2	1	0	23
01	COUGHLIN,Erin	g	4-9	4-9	0-0	1	5	6	1	12	4	0	0	1	34
13	AIYALOGBE,Bose	g	1-1	0-0	0-0	1	0	1	3	2	1	0	0	0	19
23	SAUNDERS, Zakiya	g	4-12	1-2	2-2	1	7	8	2	11	8	4	0	1	36
02	HERNANDEZ, Aubrey		1-2	0-1	0-0	0	0	0	0	2	0	0	0	0	2
12	TATE,Imani		7-13	0-0	4-4	3	6	9	0	18	2	1	0	2	29
21	LAVERGNE, Veronika		0-0	0-0	0-0	0	1	1	0	0	0	1	0	0	4
22	FORSTER, Heather		3-5	0-0	0-0	1	5	6	4	6	1	0	1	0	17
34	EDWARDS,Cassandra		1-2	0-0	0-0	0	2	2	2	2	0	2	0	0	8
	Team					0	2	2							
	Totals		29-62	6-13	13-15	14	40	54	18	77	18	13	2	5	200

FG % 1st Half: 14-31 45.2% 2nd half: 15-31 48.4% Game: 29-62 46.8% 3FG % 1st Half: 5-8 62.5% 2nd half: 1-5 20.0% Game: 6-13 46.2% FT % 1st Half: 2-2 10.00 2 nd half: 11-13 84.6% Game: 13-15 86.7%

Rebounds

Total 3-Ptr

UMBC 42 • 10-5, 1-1 AE

00	Player		FG-FGA	FG-FGA	FT-FTA	Off	Def	Tot	PF	TP	Α	TO	Blk	Stl	Min
13	Wilson, Pandora	f	3-15	0-1	3-4	2	1	3	2	9	0	1	1	0	31
15	Hagaman, Amanda	f	0-3	0-0	0-0	2	0	2	3	0	2	0	0	0	15
04	McCarley, Taylor	g	3-16	1-8	2-4	0	0	0	0	9	3	3	1	1	35
12	Garner, Capree	g	3-11	0-3	0-0	0	4	4	1	6	2	0	0	1	36
25	Castaldo, Laura	g	2-6	2-6	0-0	1	2	3	2	6	0	1	0	1	36
01	Roxas, Meghan		0-1	0-1	1-2	0	0	0	0	1	1	0	0	0	4
02	Somerville, Marissa		0-0	0-0	0-0	0	0	0	1	0	0	1	0	0	2
03	McNaughton, Liz		1-2	1-2	0-0	0	2	2	1	3	0	0	0	1	7
10	Chiamaka, Chukwuma		1-7	0-0	2-2	2	7	9	4	4	0	0	1	0	21
21	Harris, Carly		0-0	0-0	0-0	0	0	0	0	0	0	0	0	0	4
23	Russo, Emily		0-0	0-0	1-2	2	0	2	0	1	0	2	0	0	4
30	Doane, Gracie		1-1	1-1	0-0	0	0	0	0	3	0	0	0	0	4
33	Gelbaugh, Michaela		0-1	0-0	0-0	0	0	0	0	0	0	0	0	0	1
	Team					2	2	4							
	Totals		14-63	5-22	9-14	11	18	29	14	42	8	8	3	4	200

FG % 1st Half: 6-35 17.1% 2nd half: 8-28 28.6% Game: 14-63 22.2% 3FG % 1st Half: 4-15 26.7% 2nd half: 1-7 14.3% Game: 5-22 22.7% FT % 1st Half: 3-6 50.0% 2nd half: 6-8 75.0% Game: 9-14 64.3%

Officials: Angela Lewis, Jerome Skrine, Carlos Alvarez Technical fouls: ALBANY-None. UMBC-TEAM. Attendance: 317

Score by periods	1st	2nd	3rd	4th	Total
ALBANY	24	11	24	18	77
UMBC	12	7	16	7	42

UALBANY 72, VERMONT 43 (11-3, 2-0)

Official Basketball Box Score -- Game Totals -- Final Statistics Vermont vs University at Albany 1/9/16 2:00 p.m. at SEFCU Arena - Albany, N.Y.

Vermont 43 ● 5-11, 0-3 AE

		Total	3-Ptr		Rel	oour	nds							
00	Player	FG-FGA	FG-FGA	FT-FTA	Off	Def	Tot	PF	TP	Α	TO	Blk	Stl	Min
23	Hutson, Gracia	2-3	0-0	1-2	1	1	2	3	5	2	1	0	0	11
03	Smith, Sydney	1-2	0-1	2-2	0	0	0	1	4	0	3	0	0	12
10	Atwood, Kylie	1-7	1-4	2-3	1	1	2	1	5	0	1	0	0	30
12	Lavelle, Katie	0-0	0-0	0-0	0	1	1	1	0	0	0	0	0	14
22	Thomas, Andreana	3-11	0-4	4-4	0	2	2	2	10	2	4	0	3	33
01	Butler, Kylie	0-0	0-0	0-0	1	3	4	1	0	0	2	0	0	7
04	Robertson, Hayley	1-8	1-4	2-2	0	4	4	1	5	2	2	0	2	23
11	Wright, Candice	1-7	0-0	0-0	0	2	2	5	2	0	2	5	0	15
13	White, Kristina	1-2	1-2	2-2	0	0	0	1	5	0	0	0	0	11
14	Handy, Lauren	1-5	1-2	0-0	0	1	1	1	3	1	0	1	0	16
21	Wright, Courtney	1-8	0-0	2-2	1	1	2	2	4	0	0	0	0	14
32	Merrill, Rachel	0-3	0-0	0-0	2	1	3	0	0	0	1	1	1	14
	Team				2	2	4							
	Totals	12-56	4-17	15-17	8	19	27	19	43	7	16	7	6	200

FG % 1st Half: 6-24 25.0% 2nd half: 6-32 18.8% Game: 12-56 21.4% 3FG % 1st Half: 2-8 25.0% 2nd half: 2-9 22.2% Game: 4-17 23.5% FT % 1st Half: 5-6 83.3% 2nd half: 10-11 90.9% Game: 15-17 88.2%

University at Albany 72 • 11-3, 2-0 AE

			1 Ocui	310		1100	Jour	ius .							
88	Player		FG-FGA	FG-FGA	FT-FTA	Off	Def	Tot	PF	TP	Α	TO	Blk	Stl	Min
25	RICHARDS, Shereesha	f	8-21	0-2	9-10	6	9	15	4	25	0	3	0	1	32
4	EDWARDS, Cassandra	f	0-0	0-0	0-2	2	2	4	2	0	0	2	0	0	14
1	COUGHLIN, Erin	g	0-3	0-2	1-2	1	7	8	3	1	0	0	0	2	27
3	AIYALOGBE,Bose	g	4-6	0-0	0-0	3	2	5	1	8	0	1	0	1	28
3	SAUNDERS, Zakiya	g	7-12	0-0	0-0	2	2	4	2	14	10	3	0	0	35
2	HERNANDEZ, Aubrey		0-1	0-1	0-0	0	0	0	1	0	0	0	0	0	1
2	TATE,Imani		6-14	0-0	4-8	1	6	7	4	16	2	5	0	3	25
1	LAVERGNE, Veronika		0-1	0-0	0-0	0	1	1	0	0	0	0	1	0	5
2	FORSTER, Heather		1-5	0-0	2-4	5	3	8	2	4	1	0	0	0	18
3	CARTER, Tiana-Jo		2-4	0-0	0-0	3	2	5	2	4	0	1	0	0	15
	Team					2	2	4							
	Totals		28-67	0-5	16-26	25	36	61	21	72	13	15	1	7	200
						٠.			001						

FG % 1st Half: 15-37 40.5% 2nd half: 13-30 43.3% Game: 28-67 41.8% 3FG % 1st Half: 0-3 0.0% 2nd half: 0-2 0.0% Game: 0-5 0.0% FT % 1st Half: 7-8 87.5% 2nd half: 9-18 50.0% Game: 16-26 61.5%

Officials: Michael Schmidt, Carmen Portorreal, Kristi Mosley Technical fouls: Vermont-None. University at Albany-None. Attendance: 1362

Score by periods	1st	2nd	3rd	4th	Total
Vermont	8	11	15	9	43
University at Albany	19	18	24	11	72

UALBANY 78, NEW HAMPSHIRE 52 (12-3, 3-0)

Official Basketball Box Score -- Game Totals -- Final Statistics ALBANY vs New Hampshire 01/13/16 12:00 PM at Lundholm Gymnasium - Durham, N.H.

ALBANY 78 • 12-3, 3-0 AE

			lotai	3-Ptr		. Kei	ooun	ıas .							
##	Player		FG-FGA	FG-FGA	FT-FTA	Off	Def	Tot	PF	TP	Α	TO	Blk	Stl	Min
25	RICHARDS,Shereesha	f	11-15	1-1	3-3	2	8	10	1	26	0	1	0	1	31
34	EDWARDS,Cassandra	f	0-1	0-0	0-2	0	1	1	3	0	0	0	0	0	15
01	COUGHLIN, Erin	g	4-7	4-7	0-0	0	2	2	1	12	3	0	0	2	31
13	AIYALOGBE,Bose	g	1-1	0-0	0-0	1	1	2	2	2	0	1	0	0	20
23	SAUNDERS, Zakiya	g	5-9	0-0	2-2	1	1	2	2	12	10	4	0	2	32
02	HERNANDEZ, Aubrey		0-0	0-0	0-0	0	0	0	0	0	0	0	1	0	3
10	HIXSON,Bailey		0-2	0-2	0-0	0	1	1	0	0	0	1	0	0	5
12	TATE,Imani		4-11	0-1	0-0	0	5	5	2	8	4	2	0	3	26
21	LAVERGNE, Veronika		0-1	0-0	0-0	0	0	0	3	0	0	1	0	0	6
22	FORSTER, Heather		0-0	0-0	4-6	0	2	2	5	4	0	1	0	0	7
24	KEANE,Khara		0-0	0-0	0-0	0	1	1	0	0	0	0	0	0	3
33	CARTER,Tiana-Jo		5-8	0-0	4-8	2	6	8	4	14	1	2	1	0	21
	Team					5	3	8							
	Totals		30-55	5-11	13-21	11	31	42	23	78	18	13	2	8	200

FG % 1st Half: 17-29 58.6% 2nd half: 13-26 50.0% Game: 30-55 54.5% 3FG % 1st Half: 5-7 71.4% 2nd half: 0-4 0.0% Game: 5-11 45.5% FT% 1st Half: 8-11 72.7% 2nd half: 5-10 50.0% Game: 13-21 61.5%

Deadball Rebounds

New Hampshire 52 ● 6-9, 0-2 AF

			Total	3-Ptr		Ret	oour	ıds							
##	Player		FG-FGA	FG-FGA	FT-FTA	Off	Def	Tot	PF	TP	Α	TO	Blk	Stl	Min
11	STOREY, Ashley	f	0-4	0-0	2-2	0	5	5	5	2	0	2	0	0	24
15	COIA, Corinne	f	4-11	0-2	5-5	0	1	1	2	13	0	0	0	1	29
32	POGUE, Carlie	С	5-14	0-0	2-2	0	2	2	5	12	0	1	2	1	28
05	BELANGER, Elizabeth	g	1-8	0-2	0-0	3	2	5	3	2	1	5	0	0	25
12	BOOTH, Peyton	g	0-2	0-1	0-0	1	0	1	0	0	3	1	1	0	25
10	SIMPSON, Aliza		2-5	2-5	0-0	1	2	3	2	6	4	3	0	0	28
13	SABINO, Sam		1-4	1-3	0-0	0	0	0	0	3	1	1	0	0	7
21	GRIBBIN, Alli		1-2	1-1	0-2	0	1	1	1	3	1	1	1	0	9
25	PETERS, Emily		3-4	3-4	0-0	0	1	1	0	9	2	1	0	0	18
33	SPOTO, Stephanie		1-2	0-0	0-1	1	1	2	2	2	0	0	0	0	7
	Team					2	2	4							
	Totals		18-56	7-18	9-12	R	17	25	20	52	12	15	4	2	200

FG % 1st Half: 7-25 28.0% 2nd half: 11-31 35.5% Game: 18-56 32.1% 3FG % 1st Half: 4-8 50.0% 2nd half: 3-10 30.0% Game: 7-18 38.9% FT % 1st Half: 4-6 66.7% 2nd half: 5-6 83.3% Game: 9-12 75.0%

Officials: Fatou Cissoko-Stephens, Keith Miller, Jeffery Smith Technical fouls: ALBANY-None. New Hampshire-None. Attendance: 1537

Score by periods	1st	2nd	3rd	4th	Total
ALBANY	32	15	16	15	78
New Hampshire	7	15	13	17	52

UALBANY 64, MAINE 59 (13-3, 4-0)

Official Basketball Box Score -- Game Totals -- Final Statistics Maine vs UAlbany 1/16/16 12:00 p.m. at SEFCU Arena- Albany, N.Y.

Maine 59 • 12-7, 3-1 AE

			Total	3-Ptr		Rel	ooun	ds							
##	Player		FG-FGA	FG-FGA	FT-FTA	Off	Def	Tot	PF	TP	Α	TO	Blk	Stl	Min
05	Swan, Bella	f	3-7	0-0	3-4	1	3	4	5	9	3	1	0	2	37
13	Gustafsson, Mikaela	f	6-10	0-0	4-6	1	3	4	3	16	1	4	0	2	36
31	Wood, Liz	f	1-3	0-1	4-4	2	2	4	4	6	4	3	0	2	34
20	Weckstrom, Sophie	g	3-8	2-6	0-0	0	0	0	2	8	3	2	0	0	32
42	Koizar, Sigi	g	5-13	3-8	4-6	1	5	6	2	17	3	1	0	0	39
03	Charles, Chantel		0-2	0-2	0-0	0	0	0	1	0	1	1	0	0	13
15	Bodine, Lauren		1-2	1-2	0-0	0	0	0	1	3	0	0	0	0	9
	Team					2	5	7				1			
	Totals		19-45	6-19	15-20	7	18	25	18	59	15	13	0	6	200

FG % 1st Half: 8-21 38.1% 2nd half: 11-24 45.8% Game: 19-45 42.2% 3FG % 1st Half: 2-8 25.0% 2nd half: 4-11 36.4% Game: 6-19 31.6% FT % 1st Half: 4-6 66.7% 2nd half: 11-14 78.6% Game: 15-20 75.0%

UAlbany 64 • 13-3, 4-0 AE

			Total	3-Ptr		Rel	ooun	ıds į							
##	Player		FG-FGA	FG-FGA	FT-FTA	Off	Def	Tot	PF	TP	Α	TO	Blk	Stl	Min
25	RICHARDS, Shereesha	f	13-23	1-2	7-10	5	4	9	2	34	0	2	0	4	40
34	EDWARDS, Cassandra	f	0-0	0-0	1-2	0	3	3	1	1	0	0	0	0	18
01	COUGHLIN,Erin	g	1-5	1-5	0-0	0	2	2	2	3	0	1	0	0	31
13	AIYALOGBE,Bose	g	0-1	0-0	1-2	1	1	2	4	1	3	2	0	0	22
23	SAUNDERS, Zakiya	g	4-8	0-1	0-0	0	1	1	0	8	9	4	1	1	40
12	TATE,Imani		7-13	0-0	3-3	2	0	2	3	17	2	2	0	1	26
22	FORSTER, Heather		0-0	0-0	0-0	1	0	1	1	0	0	0	0	0	3
33	CARTER,Tiana-Jo		0-3	0-0	0-0	1	2	3	4	0	0	1	1	0	20
	Team					1	5	6							
	Totals		25-53	2-8	12-17	11	18	29	17	64	14	12	2	6	200

FG % 1st Half: 13-25 52.0% 2nd half: 12-28 42.9% Game: 25-53 47.2% 3FG % 1st Half: 2-5 40.0% 2nd half: 0-3 0.0% Game: 2-8 25.0% FT % 1st Half: 2-2 100.0 2nd half: 10-15 66.7% Game: 12-17 70.6%

Officials: John Palermo, Elizabeth Kuzmeski & Mike DeCouto Technical fouls: Maine-None, UAlbany-None, Attendance: 986

Score by periods	1st	2nd	3rd	4th	Total
Maine	6	16	19	18	59
UAlbany	13	17	20	14	64

Deadball

UALBANY 59, BINGHAMTON 47 (14-3, 5-0)

Official Basketball Box Score -- Game Totals -- Final Statistics Albany vs Binghamton 1-19-16 2 p.m. at Vestal, N.Y.

Albany 59 • 14-3, 5-0 AE

			Total	3-Ptr		Rel	oour	ıds							
##	Player		FG-FGA	FG-FGA	FT-FTA	Off	Def	Tot	PF	TP	Α	TO	Blk	Stl	Min
34	EDWARDS,Cassandra	f	0-2	0-0	0-0	1	3	4	1	0	0	0	0	0	12
01	COUGHLIN, Erin	g	0-3	0-3	0-0	0	1	1	2	0	2	0	0	0	21
13	AIYALOGBÉ,Bose	g	0-1	0-0	0-2	0	4	4	2	0	1	1	0	2	26
23	SAUNDERS,Zakiya	g	6-10	0-0	4-5	2	4	6	1	16	9	7	0	4	40
25	RICHARDS, Shereesha	g	5-11	1-2	4-6	4	9	13	2	15	1	3	1	0	40
12	TATE,Imani		5-12	0-0	0-0	0	6	6	4	10	2	2	0	2	32
33	CARTER,Tiana-Jo		8-17	0-0	2-3	5	2	7	2	18	0	4	1	1	29
	Team					3	2	5							
	Totals		24-56	1-5	10-16	15	31	46	14	59	15	17	2	9	200

FG % 1st Half: 15-33 45.5% 2nd half: 9-23 39.1% Game: 24-56 42.9% 3FG % 1st Half: 0-3 0.0% 2nd half: 1-2 50.0% Game: 1-5 20.0% FT % 1st Half: 1-4 25.0% 2nd half: 9-12 75.0% Game: 10-16 62.5%

Binghamton 47 • 7-10, 2-2 AE

			Total	3-Ptr		. Rel	oour	ıds							
##	Player		FG-FGA	FG-FGA	FT-FTA	Off	Def	Tot	PF	TP	Α	TO	Blk	Stl	Min
05	JAMES, Alyssa	f	7-13	0-0	0-4	1	9	10	3	14	1	4	4	0	40-
24	ROSS, Kristin	f	0-2	0-0	0-0	5	0	5	2	0	1	1	0	1	16
11	WATKINS, Imani	g	2-19	2-7	2-2	0	3	3	3	8	1	5	0	3	40
23	ALBRECHT, Kim	g	6-10	4-6	4-5	1	4	5	4	20	2	2	1	2	40-
33	CARMODY, Rebecca	g	2-7	0-0	1-2	2	2	4	0	5	2	1	0	2	36
03	WICKS, Tess		0-0	0-0	0-0	0	0	0	0	0	0	0	0	0	0+
12	HERNANDEZ, McKayla		0-4	0-3	0-0	0	2	2	4	0	2	2	0	0	27
34	LIBBY, Kylie		0-0	0-0	0-0	0	0	0	1	0	0	0	0	0	1
	Team					2	1	3							
	Totals		17-55	6-16	7-13	11	21	32	17	47	9	15	5	8	200

FG % 1st Half: 12-29 41.4% 2nd half: 5-26 19.2% Game: 17-55 30.9% 3FG % 1st Half: 4-8 50.0% 2nd half: 2-8 25.0% Game: 6-16 37.5% FT % 1st Half: 2-4 50.0% 2nd half: 5-9 55.6% Game: 7-13 53.8%

Officials: Heather Brown, Carlos Alvarez, Robert McDow Technical fouls: Albany-None. Binghamton-None. Attendance: 1775

Score by periods	1st	2nd	3rd	4th	Total
Albany	12	19	13	15	59
Binghamton	17	13	8	9	47

UALBANY 73, STONY BROOK 54 (15-3, 6-0)

Official Basketball Box Score -- Game Totals -- Final Statistics Stony Brook vs University at Albany 1/21/16 7:00 p.m. at SEFCU Arena - Albany, N.Y.

Stony Brook 54 • 13-6, 5-1 AE

			Total	3-Ptr		Rel	ooun	ds .							
##	Player		FG-FGA	FG-FGA	FT-FTA	Off	Def	Tot	PF	TP	Α	TO	Blk	Stl	Min
20	Snow, Brittany	f	7-13	0-0	2-2	1	2	3	3	16	2	2	1	2	36
22	Anyagaligbo, Ogechi	f	7-8	0-0	0-0	1	2	3	4	14	0	1	1	0	23
01	Wingate, Davion	g	3-14	2-5	2-4	1	1	2	0	10	9	5	1	0	40
04	Scognamiglio Christa	g	3-8	2-4	0-0	1	4	5	0	8	2	1	0	3	38
23	Hanlon, Kim	g	0-3	0-3	0-0	0	3	3	1	0	2	2	0	0	35
21	Worley, Aaliyah		0-0	0-0	0-0	0	0	0	0	0	0	0	0	0	7
24	Manner, Elizabeth		2-5	1-2	0-0	2	1	3	1	5	1	0	0	0	13
40	Coiro, Alyssa		0-0	0-0	1-2	0	0	0	2	1	0	1	0	0	8
	Team					0	3	3				1			
	Totals		22-51	5-14	5-8	6	16	22	11	54	16	13	3	5	200
-	0/ 1-t Helf: 10 30 3E 70/	2			n/ C) F1	42	10/						

FG % 1st Half: 10-28 35.7% 2nd half: 12-23 52.2% Game: 22-51 43.1% 3FG % 1st Half: 3-7 42.9% 2nd half: 2-7 28.6% Game: 5-14 35.7% FT% 1st Half: 0-0 0.0% 2nd half: 5-8 62.5% Game: 5-8 62.5% 62.5%

University at Albany 73 • 15-3, 6-0 AE

			lotai	3-Ptr		. Kei	Dour	ias .							
##	Player		FG-FGA	FG-FGA	FT-FTA	Off	Def	Tot	PF	TP	Α	TO	Blk	Stl	Min
25	RICHARDS, Shereesha	f	8-16	0-3	0-0	2	8	10	3	16	1	2	0	1	39
34	EDWARDS,Cassandra	f	0-1	0-0	0-0	1	2	3	3	0	0	0	0	0	20
01	COUGHLIN, Erin	g	2-5	2-4	0-0	0	3	3	2	6	2	1	1	2	29
13	AIYALOGBE,Bose	g	0-1	0-0	0-0	2	1	3	2	0	0	0	0	0	16
23	SAUNDERS, Zakiya	g	4-10	0-0	2-2	2	2	4	0	10	13	1	0	3	39
12	TATE,Imani		13-22	0-0	3-4	2	2	4	1	29	3	4	0	0	35
33	CARTER, Tiana-Jo		6-8	0-0	0-0	4	5	9	3	12	0	2	2	1	22
	Team					1	1	2							
	Totals		33-63	2-7	5-6	14	24	38	14	73	19	10	3	7	200

FG % 1st Half: 17-34 50.0% 2nd half: 16-29 55.2% Game: 33-63 52.4% 3F6 % 1st Half: 1-3 33.3% 2nd half: 1-4 25.0% Game: 2-7 28.6% FT% 1st Half: 3-4 75.0% 2nd half: 2-2 100.0 Game 5-6 83.3%

Officials: Pastor Torres, Maggie Tiernan, Karleena Tobin Technical fouls: Stony Brook-None. University at Albany-None. Attendance: 1392

Score by periods	1st	2nd	3rd	4th	Total
Stony Brook	11	12	15	16	54
University at Albany	12	26	20	15	73

UALBANY 85, UMASS LOWELL 55 (16-3, 7-0)

Official Basketball Box Score -- Game Totals -- Final Statistics UAlbany vs UMass Lowell 01/27/16 11 a.m. at Lowell, Mass. (Tsongas Center)

UAlbany 85 • 16-3, 7-0 AE

			Total	3-Ptr		. Ret	our	ius .							
##	Player		FG-FGA	FG-FGA	FT-FTA	Off	Def	Tot	PF	TP	Α	TO	Blk	Stl	Min
01	COUGHLIN, Erin	*	2-6	1-5	0-0	0	2	2	2	5	2	0	0	0	29
13	AIYALOGBE,Bose	*	1-3	0-0	2-2	1	2	3	2	4	1	1	0	1	23
23	SAUNDERS, Zakiya	*	7-10	0-0	3-4	2	3	5	2	17	6	2	0	4	30
25	RICHARDS, Shereesha	*	9-19	0-1	5-8	3	4	7	0	23	1	1	0	2	34
34	EDWARDS,Cassandra	*	1-2	0-0	0-0	0	3	3	1	2	2	0	0	2	16
02	HERNANDEZ, Aubrey		0-0	0-0	0-0	0	0	0	1	0	1	0	0	0	1
10	HIXSON, Bailey		1-1	1-1	0-0	0	0	0	0	3	1	0	0	0	5
12	TATE,Imani		9-17	0-1	2-3	2	2	4	2	20	6	3	0	5	29
21	LAVERGNE, Veronika		1-1	0-0	1-2	0	1	1	1	3	0	0	0	0	5
22	FORSTER, Heather		2-5	0-0	0-2	3	3	6	3	4	0	1	0	1	19
24	KEANE,Khara		0-1	0-0	0-0	0	0	0	0	0	0	1	0	0	3
33	CARTER,Tiana-Jo		2-4	0-0	0-0	2	0	2	2	4	0	0	0	0	6
	Team					2	1	3							
	Totals		35-69	2-8	13-21	15	21	36	16	85	20	9	0	15	200
FG % 1st Half: 18-38 47.4% 2nd half: 17-31 54.8% Game: 35-69 50.7% Deadbal 3FG % 1st Half: 1-5 20.0% 2nd half: 1-3 33.3% Game: 2-8 25.0% Rebound FT % 1st Half: 4-6 66 7% 2nd half: 9-15 60.0% Game: 13-21 61.9% 6															

UMass Lowell 55 • 3-17, 0-8 AE

			Total	. 3-Ptr		. Ret	oour	ıds							
##	Player		FG-FGA	FG-FGA	FT-FTA	Off	Def	Tot	PF	TP	Α	TO	Blk	Stl	Min
01	GIBBS, Kayla	*	1-2	0-0	0-2	0	3	3	3	2	2	1	0	1	31
12	MITCHELL-OWENS, Asi	*	3-8	1-4	1-3	0	4	4	1	8	4	0	0	1	39
24	FRASE, Melissa	*	3-7	2-6	1-2	0	3	3	2	9	8	5	0	1	40
33	DOUCETTE, Lindsey	*	5-8	1-1	0-0	1	3	4	4	11	0	7	0	0	24
34	HAYNER, Nicole	*	8-15	3-8	4-4	0	2	2	3	23	2	6	0	0	38
31	SHACKELFORD, Oda		0-0	0-0	0-0	0	0	0	3	0	0	3	0	0	7
32	PARRA, Lauren		0-0	0-0	0-0	0	2	2	2	0	0	2	1	0	7
50	SMITH, Katherine		1-4	0-1	0-0	0	0	0	0	2	0	2	0	0	14
	Team					1	2	3				1			
	Totals		21-44	7-20	6-11	2	19	21	18	55	16	27	1	3	200

FG % 1st Half: 7-19 36.8% 2nd half: 14-25 56.0% Game: 21-44 47.7% 3FG % 1st Half: 1-5 20.0% 2nd half: 6-15 40.0% Game: 7-20 35.0% FT % 1st Half: 2-4 50.0% 2nd half: 4-7 57.1% Game: 6-11 54.5%

Score by periods	1st	2nd	3rd	4th	Total
UAlbany	19	22	28	16	85
UMass Lowell	11	6	20	18	55

UALBANY 78, HARTFORD 41 (17-3, 8-0)

Official Basketball Box Score -- Game Totals -- Final Statistics Albany (NY) vs Hartford 1/31/16 2:04 PM at West Hartford, CT

Albany (NY) 78 ● 17-3, 8-0 AE

			Total	3-Ptr		Rel	oour	ds .							
##	Player		FG-FGA	FG-FGA	FT-FTA	Off	Def	Tot	PF	TP	Α	TO	Blk	Stl	Min
25	RICHARDS,Shereesha	f	8-13	0-2	5-7	1	5	6	2	21	1	2	1	1	35
01	COUGHLIN, Erin	g	5-9	4-7	0-0	1	1	2	1	14	4	1	0	3	30
13	AIYALOGBE,Bose	g	0-0	0-0	2-2	1	0	1	1	2	2	1	0	0	22
23	SAUNDERS,Zakiya	g	7-10	0-0	0-0	3	7	10	0	14	5	7	0	5	35
34	EDWARDS,Cassandra	g	2-2	0-0	0-0	0	3	3	2	4	0	0	0	1	18
02	HERNANDEZ, Aubrey		0-0	0-0	0-0	0	0	0	0	0	0	0	0	0	1
10	HIXSON,Bailey		1-1	1-1	0-0	0	0	0	0	3	0	0	0	1	5
12	TATE,Imani		9-14	0-0	0-0	2	3	5	2	18	3	5	0	4	24
22	FORSTER, Heather		0-0	0-0	0-0	1	1	2	1	0	0	2	0	0	12
24	KEANE,Khara		0-1	0-0	0-0	0	0	0	0	0	0	0	0	0	3
33	CARTER,Tiana-Jo		1-1	0-0	0-0	1	1	2	2	2	0	0	0	1	15
	Team					1	3	4				1			
	Totals		33-51	5-10	7-9	11	24	35	11	78	15	19	1	16	200

FG % 1st Half: 16-23 69.6% 2nd half: 17-28 60.7% Game: 33-51 64.7% 3FG % 1st Half: 4-7 57.1% 2nd half: 1-3 33.3% Game: 5-10 50.0% FT % 1st Half: 6-7 85.7% 2nd half: 1-2 50.0% Game: 7-9 77.8%

Total 2-Dtr

Hartford 41 • 8-13, 4-4 AE

		· IOCai	. J-FU		. Ker	Journ	us .							
##	Player	FG-FGA	FG-FGA	FT-FTA	Off	Def	Tot	PF	TP	Α	TO	Blk	Stl	Min
12	Hall,La'Trice f	3-5	1-2	1-2	0	1	1	1	8	3	5	0	3	35
13	Douglass,Kelly f	1-4	1-4	0-0	0	0	0	1	3	0	0	0	0	23
15	Lee,Darby f	2-6	0-0	0-0	0	0	0	4	4	0	0	0	0	18
33	Harrison, Janelle f	1-9	0-0	6-6	4	4	8	1	8	4	5	1	1	33
05	Abed,Lindsey g	3-8	1-4	0-0	0	1	1	1	7	1	4	0	1	32
04	Michals,Christie	1-2	1-2	0-0	0	0	0	0	3	0	0	0	0	9
10	Pattison, Mary	0-0	0-0	2-2	0	0	0	1	2	0	2	0	2	11
11	Skinner,Katelyn	1-6	1-5	0-0	0	1	1	2	3	1	1	0	0	17
20	Knowles, Jalay	0-2	0-0	1-2	2	0	2	2	1	1	1	0	0	14
24	Reaves, Alyssa	1-1	0-0	0-0	0	0	0	1	2	0	1	1	2	8
	Team				1	0	1				1			
	Totals	13-43	5-17	10-12	7	7	14	14	41	10	20	2	9	200

Pohoundo

FG % 1st Half: 8-22 36.4% 2nd half: 5-21 23.8% Game: 13-43 30.2% 3F6 % 1st Half: 2-7 28.6% 2nd half: 3-10 30.0% Game: 5-17 29.4% FT% 1st Half: 4-6 66.7% 2nd half: 6-6 100.0 Game: 10-12 83.3%

Officials: Pastor Torres, Elizabeth Kuzmeski, Karleena Tobin Technical fouls: Albany (NY)-None. Hartford-None. Attendance: 1516 Delay of game ALB 5:19 3rd.

Score by periods	1st	2nd	3rd	4th	Total
Albany (NY)	24	18	20	16	78
Hartford	11	11	9	10	41

Deadball

= 2015-16 BOX SCORES

UALBANY 63, UMBC 39 (18-3, 9-0)

Official Basketball Box Score -- Game Totals -- Final Statistics UMBC vs University at Albany 2/3/16 7:07 p.m. at SEFCU Arena - Albany, N.Y.

UMBC 39 • 13-9, 4-5 AE

			lotai	3-Ptr		. Kei	bour	ıas							
##	Player		FG-FGA	FG-FGA	FT-FTA	Off	Def	Tot	PF	TP	Α	TO	Blk	Stl	Min
10	Chiamaka, Chukwuma	f	3-9	0-0	0-1	0	4	4	5	6	0	1	2	1	31
15	Hagaman, Amanda	f	0-1	0-0	2-2	0	1	1	5	2	0	3	0	0	13
25	Castaldo, Laura	f	1-7	1-4	0-0	0	2	2	2	3	3	1	0	0	37
04	McCarley, Taylor	g	7-14	1-5	2-5	0	2	2	3	17	5	7	0	3	40
12	Garner, Capree	g	4-12	2-4	1-2	1	6	7	2	11	0	4	0	0	40
02	Somerville, Marissa		0-0	0-0	0-0	0	0	0	1	0	0	0	0	0	1
03	McNaughton, Liz		0-4	0-4	0-0	0	2	2	2	0	0	2	0	0	23
23	Russo, Emily		0-1	0-0	0-0	1	0	1	0	0	1	1	0	1	15
	Team					4	3	7							
	Totals		15-48	4-17	5-10	6	20	26	20	39	9	19	2	5	200

FG % 1st Half: 7-21 33.3% 2nd half: 8-27 29.6% Game: 15-48 31.3% 3FG % 1st Half: 2-9 22.2% 2nd half: 2-8 25.0% Game: 4-17 23.5% FT % 1st Half: 2-3 6.5% 2nd half: 3-7 4.2% Game: 5-10 50.0%

Deadball Rebounds

University at Albany 63 • 18-3, 9-0 AE

			Total	3-Ptr		Re	bour	ds .							
##	Player		FG-FGA	FG-FGA	FT-FTA	Off	Def	Tot	PF	TP	Α	TO	Blk	Stl	Min
25	RICHARDS, Shereesha	f	9-14	0-0	7-10	3	10	13	3	25	1	2	0	1	37
34	EDWARDS, Cassandra	f	0-2	0-0	0-0	3	6	9	3	0	0	1	0	1	22
01	COUGHLIN,Erin	g	1-5	1-5	0-0	0	0	0	3	3	1	0	0	1	25
13	AIYALOGBE,Bose	g	0-1	0-0	0-0	0	0	0	0	0	0	1	0	1	23
23	SAUNDERS, Zakiya	g	5-9	0-0	2-2	0	2	2	1	12	14	7	1	1	40
12	TATE,Imani		8-23	0-0	2-4	5	5	10	3	18	1	3	0	0	30
22	FORSTER, Heather		0-0	0-0	0-0	0	1	1	0	0	0	0	0	0	3
33	CARTER, Tiana-Jo		2-5	0-0	1-1	3	5	8	4	5	0	0	3	0	20
	Team					1	0	1							
	Totals		25-59	1-5	12-17	15	29	44	17	63	17	14	4	5	200

FG % 1st Half: 12-25 48.0% 2nd half: 13-34 38.2% Game: 25-59 42.4% 3FG % 1st Half: 0-2 0.0% 2nd half: 1-3 33.3% Game: 12-17 70.6% FT % 1st Half: 5-6 83.3% 2nd half: 7-11 63.6% Game: 12-17 70.6%

Deadball Rebounds

Officials: Michael Schmidt, James Hawkins, Stephanie Barksdale Technical fouls: UMBC-TEAM. University at Albany-None. Attendance: 1704

Score by periods	1st	2nd	3rd	4th	Total
UMBC	13	5	12	9	39
University at Albany	16	13	16	18	63

UALBANY 64, BINGHAMTON 58 (20-3, 11-0)

Official Basketball Box Score -- Game Totals -- Final Statistics Binghamton vs University at Albany 2/8/16 7:05 p.m. at SEFCU Arena - Albany, N.Y.

Binghamton 58 • 10-14, 5-6 AE

			Total	3-Ptr		Rel	ooun	ds							
##	Player		FG-FGA	FG-FGA	FT-FTA	Off	Def	Tot	PF	TP	Α	TO	Blk	Stl	Min
05	JAMES, Alyssa	f	2-9	0-0	3-4	0	3	3	5	7	0	3	2	1	21
24	ROSS, Kristin	f	1-3	0-0	0-0	1	1	2	2	2	0	1	0	0	34
11	WATKINS, Imani	g	6-16	3-8	7-7	4	1	5	2	22	1	4	1	2	39
23	ALBRECHT, Kim	g	7-11	4-6	3-3	0	3	3	4	21	1	2	0	0	39
33	CARMODY, Rebecca	g	1-4	0-0	2-2	2	2	4	1	4	2	4	0	1	29
12	HERNANDEZ, McKayla		0-1	0-1	0-0	0	1	1	4	0	4	7	0	2	30
31	GODSHALL, Corrinne		0-0	0-0	0-0	0	0	0	0	0	0	0	0	0	1
34	LIBBY, Kylie		1-1	0-0	0-0	0	0	0	1	2	0	0	0	0	7
	Team					3	3	6				2			
	Totals		18-45	7-15	15-16	10	14	24	19	58	8	23	3	6	200

FG % 1st Half: 9-22 40.9% 2nd half: 9-23 39.1% Game: 18-45 40.0% 3FG % 1st Half: 4-10 40.0% 2nd half: 3-5 60.0% Game: 7-15 46.7% FT % 1st Half: 7-8 87.5% 2nd half: 8-8 100.0 Game: 15-16 93.8% University at Albany 64 • 20-3, 11-0 AE

			Total	3-Ptr		Rel	ooun	ds .							
##	Player		FG-FGA	FG-FGA	FT-FTA	Off	Def	Tot	PF	TP	Α	TO	Blk	Stl	Min
25	RICHARDS, Shereesha	f	7-16	0-0	6-8	3	6	9	4	20	1	2	0	2	36
33	CARTER, Tiana-Jo	f	7-9	0-0	0-0	0	3	3	4	14	0	3	0	1	21
01	COUGHLIN,Erin	g	1-3	1-3	0-0	0	1	1	1	3	1	1	0	1	20
13	AIYALOGBE,Bose	g	0-1	0-0	0-0	4	2	6	0	0	3	2	0	1	33
23	SAUNDERS, Zakiya	g	6-13	0-0	7-8	0	2	2	2	19	5	3	0	6	40
12	TATE,Imani		2-12	0-0	0-2	3	3	6	2	4	5	2	0	0	32
22	FORSTER, Heather		2-5	0-0	0-0	7	0	7	3	4	0	1	0	0	18
	Team					6	0	6				1			
	Totals		25-59	1-3	13-18	23	17	40	16	64	15	15	0	11	200

FG % 1st Half: 10-33 03.9% 2nd half: 15-26 57.7% Game: 25-59 42.4% 3FG % 1st Half: 0-1 0.0% 2nd half: 1-2 50.0% Game: 1-3 33.3% FT % 1st Half: 4-6 66.7% 2nd half: 9-12 75.0% Game: 13-18 72.2%

Deadball Rebounds 2

Deadball Rebounds

Officials: Jeffrey Smith, Kerri Lang, Kevin George Technical fouls: Binghamton-WATKINS, Imani. University at Albany-None. Attendance: 1403

Score by periods	1st	2nd	3rd	4th	Total
Binghamton	17	12	12	17	58
University at Albany	12	12	20	20	64

UALBANY 75, VERMONT 40 (19-3, 10-0)

Official Basketball Box Score -- Game Totals -- Final Statistics Albany vs Vermont 02/06/16 2:00 p.m. at Patrick Gym - Burlington, Vt.

Albany 75 • 19-3, 10-0 AE

			Total	3-Ptr		Rel	oour	ıds							
##	Player		FG-FGA	FG-FGA	FT-FTA	Off	Def	Tot	PF	TP	Α	TO	Blk	Stl	Min
01	COUGHLIN,Erin	*	2-6	2-4	0-0	1	2	3	2	6	2	0	0	2	32
13	AIYALOGBE, Bose	*	3-3	0-0	0-0	1	0	1	3	6	0	1	0	2	17
23	SAUNDERS, Zakiya	*	5-8	0-0	0-0	0	2	2	0	10	3	2	0	1	32
25	RICHARDS, Shereesha	*	2-9	0-1	5-10	1	3	4	2	9	1	0	0	1	23
34	EDWARDS, Cassandra	*	0-0	0-0	0-0	0	0	0	0	0	0	0	0	0	3
02	HERNANDEZ, Aubrey		0-1	0-1	0-0	1	1	2	0	0	0	1	0	0	3
10	HIXSON, Bailey		2-6	1-4	0-0	0	1	1	0	5	0	1	0	0	7
12	TATE,Imani		7-17	0-0	5-6	6	3	9	3	19	5	2	0	4	30
22	FORSTER, Heather		0-5	0-0	2-4	2	2	4	2	2	0	1	0	0	19
33	CARTER, Tiana-Jo		8-14	0-0	2-4	8	10	18	5	18	1	2	2	0	34
	Team					3	1	4							
	Totals		29-69	3-10	14-24	23	25	48	17	75	12	10	2	10	200

FG % 1st Half: 15-32 46.9% 2nd half: 14-37 37.8% Game: 29-69 42.0% 3FG % 1st Half: 2-3 66.7% 2nd half: 1-7 14.3% Game: 3-10 30.0% FT % 1st Half: 9-15 60.0% 2nd half: 5-9 55.6% Game: 1-24-24 58.3%

Deadball Rebounds

Vermont 40 • 7-16, 2-8 AE

		lotai	. 3-Ptr		. Kei	oour	ıas							
##	Player	FG-FGA	FG-FGA	FT-FTA	Off	Def	Tot	PF	TP	Α	TO	Blk	Stl	Min
03	Smith, Sydney *	1-5	0-3	2-2	3	2	5	0	4	0	1	0	0	19
10	Atwood, Kylie *	1-5	0-2	0-0	0	1	1	1	2	0	1	0	1	15
12	Lavelle, Katie *	3-5	0-0	0-0	4	2	6	1	6	1	2	0	2	29
22	Thomas, Andreana *	5-9	2-3	0-0	2	5	7	3	12	3	4	0	1	31
23	Hutson, Gracia *	1-3	0-0	0-0	2	1	3	2	2	0	2	0	0	13
01	Butler, Kylie	0-3	0-2	2-4	0	1	1	4	2	1	4	0	0	10
04	Robertson, Hayley	0-7	0-4	1-2	1	4	5	1	1	4	3	0	2	23
11	Wright, Candice	0-2	0-0	0-0	0	1	1	3	0	1	5	0	0	15
13	White, Kristina	0-3	0-2	0-0	1	0	1	1	0	1	1	0	0	10
14	Handy, Lauren	4-9	1-6	2-2	1	2	3	3	11	0	1	1	1	23
32	Merrill, Rachel	0-1	0-0	0-0	1	0	1	2	0	0	0	0	0	12
	Team				0	6	6							
	Totals	15-52	3-22	7-10	15	25	40	21	40	11	24	1	7	200

FG % 1st Half: 10-29 34.5% 2nd half: 5-23 21.7% Game: 15-52 28.8% 3FG % 1st Half: 1-7 14.3% 2nd half: 2-15 13.3% Game: 3-22 13.6% FT% 1st Half: 4-4 10.00 2nd half: 3-6 50.0% Game: 7-10 70.0%

Rebound:

Officials: Kevin Farlow, Lori Deutsch, Christopher Poles Technical fouls: Albany-None. Vermont-None. Attendance: 474

 Score by periods
 1st
 2nd
 3rd
 4th
 Total

 Albany
 22
 19
 18
 16
 75

 Vermont
 14
 11
 8
 7
 40

UALBANY 85, NEW HAMPSHIRE 48 (21-3, 12-0)

Official Basketball Box Score -- Game Totals -- Final Statistics New Hampshire vs UAlbany 02/11/16 12:05 p.m. at SEFCU Arena - Albany, N.Y.

New Hampshire 48 • 8-16. 2-9 AE

##	Player		FG-FGA	FG-FGA	FT-FTA	Off	Def	Tot	PF	TP	Α	TO	Blk	Stl	Min
11	STOREY, Ashley	f	3-6	0-0	0-0	2	3	5	3	6	0	5	0	0	30
32	POGUE, Carlie	c	5-9	0-0	2-2	0	4	4	4	12	2	3	0	0	20
05	BELANGER, Elizabeth	9	5-8	1-3	3-3	2	4	6	2	14	2	2	0	0	25
10	SIMPSON, Aliza	9	0-2	0-2	0-0	1	1	2	0	0	2	4	0	0	22
12	BOOTH, Peyton	9	0-1	0-0	0-0	0	1	1	0	0	4	5	0	0	22
04	ANDERSON, Kristen		2-9	2-8	0-0	0	4	4	2	6	4	4	1	0	26
13	SABINO, Sam		0-4	0-1	0-0	3	1	4	4	0	1	2	0	0	13
21	GRIBBIN, Alli		0-0	0-0	0-0	0	0	0	0	0	0	0	0	1	3
25	PETERS, Emily		0-2	0-1	0-0	0	0	0	0	0	2	0	0	0	8
33	SPOTO, Stephanie		2-6	0-0	0-0	1	0	1	2	4	0	0	0	0	21
50	BASSETT-SMITH, Morga		2-6	0-0	2-2	0	3	3	0	6	0	0	0	0	10
	Team					2	0	2				1			
	Totals	П	19-53	3-15	7-7	11	21	32	17	48	17	26	1	1	200

FG % 1st Half: 8-20 40.0% 2nd half: 11-33 33.3% Game: 19-53 35.8% 3FG % 1st Half: 2-44 50.0% 2nd half: 111 91.1% Game: 3-15 20.0% FT % 1st Half: 4-4 10.00 2nd half: 3-3 10.0.0 Game: 7-7 100.0

Rebounds

UAlbany 85 • 21-3, 12-0 AE

			Total	3-Ptr		Rel	ooun	ds							
##	Player		FG-FGA	FG-FGA	FT-FTA	Off	Def	Tot	PF	TP	Α	TO	Blk	Stl	Min
25	RICHARDS, Shereesha	f	10-15	1-1	5-6	1	3	4	2	26	1	1	0	4	28
33	CARTER, Tiana-Jo	f	4-10	0-0	0-0	2	3	5	2	8	1	0	2	2	29
01	COUGHLIN, Erin	g	2-7	2-6	0-0	1	0	1	1	6	1	0	0	2	29
13	AIYALOGBE,Bose	g	0-5	0-0	0-0	3	2	5	1	0	1	2	0	0	19
23	SAUNDERS, Zakiya	g	4-11	0-1	2-2	1	3	4	1	10	11	1	0	2	32
10	HIXSON, Bailey		2-3	1-2	0-0	0	3	3	1	5	1	1	0	1	13
12	TATE,Imani		7-13	0-0	12-12	1	3	4	3	26	1	3	0	2	28
22	FORSTER, Heather		2-3	0-0	0-0	5	2	7	2	4	0	1	2	0	22
	Team					1	4	5							
	Totals		31-67	4-10	19-20	15	23	38	13	85	17	9	4	13	200

FG % 1st Half: 16-34 47.1% 2nd half: 15-33 45.5% Game: 31-67 46.3% 3FG % 1st Half: 2-3 66.7% 2nd half: 2-7 28.6% Game: 4-10 40.0% FT % 1st Half: 12-13 92.3% 2nd half: 7-7 100.0 Game: 19-20 95.0%

Rebounds 1

Officials: Geraldine Smith, Nykesha Thompson, Lynda Kashouh Technical fouls: New Hampshire-None. UAlbany-None. Attendance: 3016

Score by periods	1st	2nd	3rd	4th	Total
New Hampshire	12	10	14	12	48
UAlbany	21	25	27	12	85

MAINE 65, UALBANY 53 (21-4, 12-1)

Official Basketball Box Score -- Game Totals -- Final Statistics UAlbany vs Maine 02/14/16 1:02 PM at Cross Insurance Center - Bangor, ME

Total 3-Ptr

UAlbany 53 • 21-4, 12-1

			IULAI	3-FU		. Rel	ouii	ius .							
##	Player		FG-FGA	FG-FGA	FT-FTA	Off	Def	Tot	PF	TP	Α	TO	Blk	Stl	Min
25	RICHARDS, Shereesha	f	2-8	0-0	4-4	2	9	11	2	8	0	2	1	3	40
33	CARTER,Tiana-Jo	f	4-5	0-0	0-2	4	1	5	1	8	1	4	1	2	35
01	COUGHLIN,Erin	g	1-6	0-5	0-0	1	1	2	1	2	2	0	1	0	36
13	AIYALOGBE,Bose	g	0-0	0-0	0-0	0	0	0	0	0	0	0	0	0	12
23	SAUNDERS, Zakiya	g	6-14	1-2	0-0	0	2	2	2	13	4	4	0	1	39
12	TATE,Imani		10-21	0-0	2-2	1	3	4	2	22	2	1	0	3	33
22	FORSTER, Heather		0-0	0-0	0-0	1	1	2	0	0	0	1	0	0	5
	Team					0	5	5							
	Totals		23-54	1-7	6-8	9	22	31	8	53	9	12	3	9	200

FG % 1st Half: 14-28 50.0% 2nd half: 9-26 34.6% Game: 23-54 42.6% 3FG % 1st Half: 0-2 0.0% 2nd half: 1-5 20.0% Game: 1-7 14.3% FT % 1st Half: 2-2 10.00 2nd half: 4-6 66.7% Game 6-8 75.00 66.7%

Deadball Rebounds

Maine 65 • 21-7, 12-1

			Total	3-Ptr		Re	bour	ıds							
##	Player		FG-FGA	FG-FGA	FT-FTA	Off	Def	Tot	PF	TP	Α	TO	Blk	Stl	Min
05	Swan, Bella	f	4-8	0-0	0-0	1	4	5	2	8	5	4	0	1	38
13	Gustafsson, Mikaela	f	3-10	0-0	0-0	2	2	4	5	6	3	1	0	0	28
31	Wood, Liz	f	5-8	4-6	0-0	0	6	6	3	14	3	1	0	3	36
20	Weckstrom, Sophie	g	2-5	2-5	0-0	0	2	2	1	6	7	3	0	1	25
42	Koizar, Sigi	g	6-14	3-6	0-0	0	4	4	1	15	4	1	1	1	40
03	Charles, Chantel		0-0	0-0	0-0	0	1	1	0	0	0	0	0	0	6
15	Bodine, Lauren		5-7	4-6	0-0	0	2	2	0	14	0	2	0	0	15
51	Heise, Anna		1-1	0-0	0-0	0	1	1	2	2	0	0	0	0	12
	Team					2	1	3							
	Totals		26-53	13-23	0-0	5	23	28	14	65	22	12	1	6	200
3FG	6 % 1st Half: 14-30 46.7% 6 % 1st Half: 6-12 50.0% 7 % 1st Half: 0-0 0.0%	2nc		-23 52.2 -11 63.6 -0 0.0	% Gan	ne: ine:		3 56	.1% .5% .0%						Deadball ebounds 0

FG % 1st Half: 14-30 46.7% 2nd half: 12-23 52.2% Game: 26-53 49.1% 3FG % 1st Half: 6-12 50.0% 2nd half: 7-11 63.6% Game: 13-23 56.5% FT% 1st Half: 0-0 0.0% 2nd half: 0-0 0.0% Game o-0 0.0%

Officials: Michael DeCouto, Corey Pothier, Luis Torres Technical fouls: UAlbany-None. Maine-None. Attendance: 3231

Score by periods	1st	2nd	3rd	4th	Total
UAlbany	10	20	13	10	53
Maine	14	20	17	14	65

UALBANY 62, STONY BROOK 49 (22-4, 13-1)

Official Basketball Box Score -- Game Totals -- Final Statistics ALBANY vs Stony Brook 2/17/16 7 p.m. at Stony Brook, N.Y. (Island FCU Arena)

ALBANY 62 • 22-4, 13-1 AE

			Total	3-Ptr		Rel	oour	ıds							
##	Player		FG-FGA	FG-FGA	FT-FTA	Off	Def	Tot	PF	TP	Α	TO	Blk	Stl	Min
22	FORSTER, Heather	f	0-1	0-0	0-0	2	2	4	3	0	0	1	0	0	17
25	RICHARDS, Shereesha	f	6-11	0-1	8-8	1	8	9	4	20	0	2	0	0	27
01	COUGHLIN, Erin	g	2-7	2-6	0-0	0	2	2	1	6	0	0	0	1	36
12	TATE,Imani	g	5-11	0-0	6-7	1	2	3	2	16	8	6	0	3	40
23	SAUNDERS, Zakiya	g	6-9	0-0	3-4	3	4	7	2	15	3	4	0	0	38
13	AIYALOGBE,Bose		0-1	0-0	0-0	1	2	3	2	0	2	1	0	0	15
33	CARTER, Tiana-Jo		1-4	0-0	3-4	1	3	4	3	5	0	1	2	2	27
	Team					0	2	2							
	Totals		20-44	2-7	20-23	9	25	34	17	62	13	15	2	6	200

FG % 1st Half: 10-22 45.5% 2nd half: 10-22 45.5% Game: 20-44 45.5% FG % 1st Half: 2-5 40.0% 2nd half: 0-2 0.0% Game: 2-7 28.6% FT % 1st Half: 9-10 90.0% 2nd half: 11-13 84.6% Game: 20-23 87.0%

Stony Brook 49 • 16-11, 8-6 AE

		lotai	3-Ptr		Ker	oun	ıas .							
##	Player	FG-FGA	FG-FGA	FT-FTA	Off	Def	Tot	PF	TP	Α	TO	Blk	Stl	Min
20	Snow, Brittany f	4-7	0-0	0-0	1	4	5	4	8	4	1	0	1	30
22	Anyagaligbo, Ogechi f	4-7	0-0	3-3	2	5	7	2	11	0	2	2	1	29
04	Scognamiglio Christa g	2-7	1-2	0-0	1	1	2	4	5	4	3	0	2	32
05	Bayne-Walker, Kori g	2-5	1-3	2-2	0	2	2	4	7	4	5	0	1	33
21	Worley, Aaliyah g	6-10	2-4	0-0	1	0	1	2	14	0	0	0	0	32
01	Wingate, Davion	0-3	0-2	0-0	0	0	0	0	0	0	2	0	0	7
23	Hanlon, Kim	0-1	0-1	2-2	0	1	1	0	2	1	2	0	0	16
24	Manner, Elizabeth	1-6	0-2	0-3	0	3	3	0	2	1	1	0	0	15
40	Coiro, Alyssa	0-1	0-0	0-0	0	0	0	1	0	0	0	1	0	6
	Team				0	1	1							
	Totals	19-47	4-14	7-10	5	17	22	17	49	14	16	3	5	200

FG % 1st Half: 8-21 38.1% 2nd half: 11-26 42.3% Game: 19-47 40.4% 3FG % 1st Half: 4-10 40.0% 2nd half: 0-4 0.0% Game: 4-14 28.6% FT % 1st Half: 3-4 75.0% 2nd half: 4-6 66.7% Game: 7-10 70.0%

Officials: Robert McDow, Heather C. Browne, An-Jamilah Gregory Technical fouls: ALBANY-None. Stony Brook-None. Attendance: 1004 Flagrant 1 Foul ALBANY #12 Tate (3-02:11)

 1st
 2nd
 3rd
 4th
 Total

 15
 16
 12
 19
 62

 7
 16
 12
 14
 49
 Score by periods

UALBANY 8	8, UMASS LOWELL 57 ((23-4, 14-1	١
------------------	----------------------	-------------	---

Official Basketball Box Score -- Game Totals -- Final Statistics UMass Lowell vs University at Albany 2/25/16 7:05 p.m. at SEFCU Arena - Albany, N.Y.

UMass Lowell 57 • 4-24, 1-15 AE

			Total	3-Ptr		Ret	ooun	ds							
##	Player		FG-FGA	FG-FGA	FT-FTA	Off	Def	Tot	PF	TP	Α	TO	Blk	Stl	Min
31	SHACKELFORD, Oda	f	2-3	0-0	0-0	1	3	4	1	4	1	3	0	0	19
33	DOUCETTE, Lindsey	f	9-18	0-2	2-2	2	4	6	4	20	4	3	0	1	35
50	SMITH, Katherine	f	1-4	0-2	2-2	0	0	0	1	4	0	1	1	0	12
24	FRASE, Melissa	g	3-6	2-5	0-0	1	1	2	2	8	6	4	0	2	31
34	HAYNER, Nicole	g	4-14	3-10	2-2	1	3	4	3	13	4	2	0	1	36
01	GIBBS, Kayla		2-6	0-0	1-2	2	2	4	3	5	1	0	0	0	14
12	MITCHELL-OWENS, Asi		1-6	1-4	0-0	1	2	3	2	3	2	5	0	3	34
21	RIDDICK, Nicole		0-3	0-0	0-0	2	3	5	0	0	2	0	0	0	16
32	PARRA, Lauren		0-0	0-0	0-0	0	0	0	0	0	0	0	0	0	3
	Team					3	1	4				1			
	Totals		22-60	6-23	7-8	13	19	32	16	57	20	19	1	7	200

FG % 1st Half: 9-28 32.1% 2nd half: 13-32 40.6% Game: 22-60 36.7% 3FG % 1st Half: 2-9 22.2% 2nd half: 4-14 28.6% Game: 6-23 26.1% FT % 1st Half: 3-3 10.00 2nd half: 4-5 80.0% Game: 7-8 87.5% Deadball Rebounds 0

University at Albany 88 • 23-4, 14-1 AE

			lotai	3-Ptf		. Rei	Jour	us .							
##	Player		FG-FGA	FG-FGA	FT-FTA	Off	Def	Tot	PF	TP	Α	TO	Blk	Stl	Min
22	FORSTER, Heather	f	3-3	0-0	0-0	3	8	11	3	6	2	0	2	2	27
25	RICHARDS, Shereesha	f	17-28	0-1	7-10	4	4	8	3	41	1	2	0	0	34
01	COUGHLIN, Erin	g	3-9	2-8	0-0	2	3	5	0	8	4	1	0	2	27
12	TATE,Imani	g	9-14	0-0	5-6	4	2	6	1	23	7	2	0	3	32
23	SAUNDERS, Zakiya	g	2-7	0-0	0-0	0	2	2	1	4	7	3	1	0	30
10	HIXSON,Bailey		0-2	0-2	0-2	0	3	3	0	0	0	0	1	0	15
13	AIYALOGBE,Bose		2-3	0-0	0-0	1	2	3	3	4	4	2	1	2	22
33	CARTER,Tiana-Jo		1-4	0-0	0-0	2	1	3	3	2	0	0	0	1	13
	Team					1	1	2							
	Totals		37-70	2-11	12-18	17	26	43	14	88	25	10	- 5	10	200

FG % 1st Half: 21-40 52.5% 2nd half: 16-30 53.3% Game: 37-70 52.9% 3FG % 1st Half: 2-8 25.0% 2nd half: 0-3 0.0% Game: 2-11 18.2% FT % 1st Half: 6-8 75.0% 2nd half: 6-10 60.0% Game: 12-18 66.7% Deadball Rebounds 3

Officials: Rachelle Jones, Carlos Alvarez, Karleena Tobin Technical fouls: UMass Lowell-None. University at Albany-None. Attendance: 1197

Score by periods	1st	2nd	3rd	4th	Total
UMass Lowell	13	10	19	15	57
University at Albany	29	21	19	19	88

UALBANY 84, HARTFORD 39 (24-4, 15-1)

Official Basketball Box Score -- Game Totals -- Final Statistics Hartford vs University at Albany 2/28/16 2:02 p.m. at SEFCU Arena - Albany, N.Y.

Hartford 39 ● 11-18, 7-9 AE Total 3-Ptr

Stony Brook

		lotai	. 3-Ptr		. Kei	ooun	ıas į							
##	Player	FG-FGA	FG-FGA	FT-FTA	Off	Def	Tot	PF	TP	Α	TO	Blk	Stl	Min
12	Hall,La'Trice	0-3	0-0	0-2	0	3	3	4	0	1	1	0	3	24
15	Lee,Darby	5-7	0-0	7-9	2	0	2	3	17	0	1	0	0	16
33	Harrison, Janelle	1-7	0-0	3-4	1	1	2	0	5	0	7	0	0	30
05	Abed,Lindsey	0-7	0-3	2-2	1	1	2	2	2	4	2	0	2	33
13	Douglass,Kelly	1-4	1-3	0-0	1	2	3	1	3	3	5	1	1	24
03	Mayza,Deanna	1-2	1-2	0-0	0	0	0	0	3	1	3	0	0	9
10	Pattison,Mary	0-1	0-0	0-0	1	1	2	1	0	1	1	0	0	11
11	Skinner,Katelyn	1-5	1-4	0-0	1	1	2	1	3	0	2	0	0	19
20	Knowles, Jalay	1-2	0-0	0-0	1	4	5	2	2	0	2	0	1	13
24	Reaves, Alyssa	2-4	0-0	0-0	1	0	1	1	4	0	0	2	0	21
	Team				2	4	6				3			
	Totals	12-42	3-12	12-17	11	17	28	15	39	10	27	3	7	200

FG % 1st Half: 7-23 30.4% 2nd half: 5-19 26.3% Game: 12-42 28.6% 3FG % 1st Half: 1-5 20.0% 2nd half: 2-7 28.6% Game: 3-12 25.0% FT % 1st Half: 3-4 75.0% 2nd half: 9-13 69.2% Game: 12-17 70.6%

University at Albany 84 • 24-4, 15-1 AE

			Total	3-Ptr		Rel	oour	ıds							
##	Player		FG-FGA	FG-FGA	FT-FTA	Off	Def	Tot	PF	TP	Α	TO	Blk	Stl	Min
22	FORSTER, Heather	f	0-1	0-0	0-2	1	1	2	4	0	0	1	1	1	17
25	RICHARDS, Shereesha	f	8-11	0-1	5-6	0	4	4	5	21	0	2	1	2	24
01	COUGHLIN, Erin	g	1-5	1-5	0-0	0	3	3	1	3	5	1	0	1	35
12	TATE,Imani	g	13-19	0-0	2-2	3	3	6	3	28	4	2	0	8	35
23	SAUNDERS, Zakiya	g	5-9	0-0	3-4	2	1	3	1	13	7	6	1	4	38
02	HERNANDEZ, Aubrey		0-3	0-1	0-0	0	1	1	0	0	1	0	0	0	2
10	HIXSON, Bailey		0-1	0-1	0-0	0	0	0	1	0	0	0	0	0	3
13	AIYALOGBE,Bose		1-2	0-0	0-0	0	0	0	1	2	0	0	0	0	7
33	CARTER,Tiana-Jo		6-8	0-0	5-6	5	4	9	5	17	2	0	3	0	27
34	EDWARDS, Cassandra		0-0	0-0	0-0	0	0	0	0	0	0	0	0	0	12
	Team					1	3	4							
	Totals		34-59	1-8	15-20	12	20	32	21	84	19	12	6	16	200

FG % 1st Half: 22-33 66.7% 2nd half: 12-26 46.2% Game: 34-59 57.6% 3FG % 1st Half: 0-3 0.0% 2nd half: 1-5 20.0% Game: 1-8 12.5% FT % 1st Half: 1-4 25.0% 2nd half: 14-16 87.5% Game: 15-20 75.0%

Officials: Pastor Torres, Jose Rodriguez, Cliff Carney Technical fouls: Hartford-TEAM. University at Albany-None. Attendance: 1647

Score by periods	1st	2nd	3rd	4th	Total
Hartford	11	7	14	7	39
University at Albany	16	29	20	19	84

UALBANY 95, VERMONT 43 (25-4)

Official Basketball Box Score -- Game Totals -- Final Statistics VERMONT vs ALBANY
03/05/16 6 p.m. at Bai Lee Court, Events Center, Vestal, NY

VERMONT 43 ● 9-21

		Total	3-Ptr		Re	bour	ıds							
##	Player	FG-FGA	FG-FGA	FT-FTA	Off	Def	Tot	PF	TP	Α	TO	Blk	Stl	Min
14	Handy, Lauren f	2-7	1-6	0-0	0	1	1	4	5	0	4	0	0	26
23	Hutson, Gracia f	0-0	0-0	0-0	0	1	1	0	0	1	0	0	0	9
04	Robertson, Hayley g	1-5	0-1	1-2	1	3	4	4	3	4	8	0	1	35
10	Atwood, Kylie g	2-9	1-7	0-0	0	3	3	1	5	1	2	0	0	19
12	Lavelle, Katie g	2-4	0-0	1-2	1	0	1	2	5	0	3	0	1	19
01	Butler, Kylie	1-5	1-4	6-6	2	2	4	1	9	1	3	0	0	19
03	Smith, Sydney	2-9	0-6	0-0	2	3	5	3	4	1	3	1	0	21
11	Wright, Candice	2-3	0-0	0-0	1	1	2	3	4	1	1	2	0	21
13	White, Kristina	2-5	2-4	0-0	2	2	4	3	6	0	3	0	0	14
32	Merrill, Rachel	0-2	0-0	2-4	1	2	3	2	2	0	1	1	0	17
	Team				1	4	5				1			
	Totals	14-49	5-28	10-14	11	22	33	23	43	9	29	4	2	200

FG % 1st Half: 8-24 33.3% 2nd half: 6-25 24.0% Game: 14-49 28.6% 3FG % 1st Half: 2-11 18.2% 2nd half: 3-17 17.6% Game: 5-28 17.9% FT % 1st Half: 0-0 0.0% 2nd half: 10-14 71.4% Game: 10-14 71.6%

ALBANY 95 • 25-4

			Total	3-Ptr		Rel	bour	ıds							
##	Player		FG-FGA	FG-FGA	FT-FTA	Off	Def	Tot	PF	TP	Α	TO	Blk	Stl	Min
22	FORSTER, Heather	f	0-0	0-0	3-6	1	4	5	5	3	0	1	0	1	21
25	RICHARDS, Shereesha	f	12-17	1-2	7-9	4	2	6	0	32	0	1	0	2	24
01	COUGHLIN, Erin	g	1-5	0-4	1-2	1	1	2	0	3	5	0	0	2	29
12	TATE,Imani	g	8-14	0-0	5-6	1	4	5	1	21	7	1	1	5	24
23	SAUNDERS, Zakiya	g	8-12	0-0	4-4	0	1	1	0	20	5	1	0	5	28
02	HERNANDEZ, Aubrey		0-0	0-0	0-2	0	1	1	1	0	0	0	0	0	5
10	HIXSON, Bailey		3-3	3-3	0-0	0	1	1	0	9	0	1	0	0	9
13	AIYALOGBE,Bose		0-2	0-0	0-2	1	2	3	2	0	2	0	0	1	22
33	CARTER, Tiana-Jo		2-8	0-0	1-2	3	1	4	4	5	1	3	0	1	25
34	EDWARDS,Cassandra		1-2	0-0	0-0	1	1	2	2	2	0	0	0	1	13
	Team					2	8	10							
	Totals		35-63	4-9	21-33	14	26	40	15	95	20	8	1	18	200

FG % 1st Half: 22-38 57.9% 2nd half: 13-25 52.0% Game: 35-63 55.6% 3FG % 1st Half: 1-3 33.3% 2nd half: 3-6 50.0% Game: 4-9 44.4% FT % 1st Half: 9-11 81.8% 2nd half: 12-22 54.5% Game: 21-33 63.6%

Technical fouls: VERMONT-None, ALBANY-None.

Attendance: America East quarterfinals. Albany advances to Sunday 4:15 p.m. semifinal

Score by periods	1st	2nd	3rd	4th	Total
VERMONT	6	12	11	14	43
ALBANY	24	30	24	17	95

UALBANY 79, BINGHAMTON 43 (26-4)

Official Basketball Box Score -- Game Totals -- Final Statistics ALBANY vs BINGHAMTON 03/06/16 4:15 p.m. at Bai Lee Court, Events Center, Vestal, NY

ALBANY 79 • 26-4

			Total	3-Ptr		Kei	boun	as .							
##	Player		FG-FGA	FG-FGA	FT-FTA	Off	Def	Tot	PF	TP	Α	TO	Blk	Stl	Min
25	RICHARDS, Shereesha	f	14-23	0-0	5-7	1	8	9	2	33	1	2	0	3	35
34	EDWARDS, Cassandra	f	0-0	0-0	2-2	2	1	3	3	2	0	0	0	1	16
01	COUGHLIN,Erin	g	3-9	3-8	0-0	0	4	4	1	9	6	0	1	0	34
12	TATE,Imani	g	4-9	0-0	1-2	2	3	5	4	9	11	3	0	3	32
23	SAUNDERS, Zakiya	g	4-12	0-1	2-2	0	6	6	3	10	4	2	0	3	36
02	HERNANDEZ, Aubrey		0-2	0-1	0-0	0	1	1	0	0	0	0	0	0	2
10	HIXSON,Bailey		1-1	1-1	0-0	0	2	2	1	3	0	0	0	0	4
13	AIYALOGBE,Bose		0-0	0-0	0-0	3	0	3	2	0	2	1	0	0	11
22	FORSTER, Heather		1-2	0-0	0-0	1	2	3	1	2	0	0	1	0	12
33	CARTER, Tiana-Jo		5-9	0-0	1-2	2	6	8	3	11	0	1	4	1	18
	Team					1	5	6							
	Totals		32-67	4-11	11-15	12	38	50	20	79	24	9	6	11	200

FG % 1st Half: 15-33 45.5% 2nd half: 17-34 50.0% Game: 32-67 47.8% 3FG % 1st Half: 0-2 0.0% 2nd half: 4-9 44.4% Game: 4-11 36.4% FT% 1st Half: 8-12 66.7% 2nd half: 3-3 10.0.0 Game: 11-15 73.3%

BINGHAMTON 43 • 14-17

			IULai	J-FU		. IVE	Journ	ius .							
##	Player		FG-FGA	FG-FGA	FT-FTA	Off	Def	Tot	PF	TP	Α	то	Blk	Stl	Min
05	JAMES, Alyssa	f	4-21	0-0	0-2	1	8	9	2	8	0	2	3	1	39
24	ROSS, Kristin	f	1-2	0-0	1-2	2	0	2	1	3	0	0	0	1	21
33	CARMODY, Rebecca	f	2-8	0-0	0-2	1	7	8	2	4	1	2	0	0	25
11	WATKINS, Imani	g	4-14	3-7	3-5	2	4	6	2	14	3	5	0	3	40
23	ALBRECHT, Kim	g	3-10	0-2	5-5	2	3	5	2	11	0	2	0	0	35
03	WICKS, Tess		0-0	0-0	0-2	1	1	2	2	0	0	0	0	0	2
12	HERNANDEZ, McKayla		1-5	1-3	0-0	1	1	2	4	3	2	2	0	2	31
13	THOMPSON, Kennedi		0-0	0-0	0-0	0	0	0	0	0	0	1	0	0	1
34	LIBBY, Kylie		0-0	0-0	0-0	0	0	0	0	0	0	0	0	0	6
	Team					1	1	2							
	Totals		15-60	4-12	9-18	11	25	36	15	43	6	14	3	7	200

Officials: Pastor Torres, Geraldine Smith, Maggie Tieman Technical fouls: ALBANY-None. BINGHAMTON-None. Attendance: 2904 America East semifinals. Albany advances to championship game.

Score by periods	1st	2nd	3rd	4th	Total
ALBANY	19	19	22	19	79
BINGHAMTON	7	13	13	10	43

UALBANY 59, MAINE 58 (27-4)

Official Basketball Box Score -- Game Totals -- Final Statistics Maine vs University at Albany 3/13/16 4:30 p.m. at SEFCU Arena - Albany, N.Y.

Maine 58 • 26-8, 15-1 AE

			Total	3-Ptr		Rel	bour	ıds							
##	Player		FG-FGA	FG-FGA	FT-FTA	Off	Def	Tot	PF	TP	Α	TO	Blk	Stl	Min
05	Swan, Bella	f	4-11	0-0	0-0	3	3	6	2	8	0	1	0	0	26
13	Gustafsson, Mikaela	f	3-11	0-0	5-6	1	5	6	4	11	4	0	0	1	34
31	Wood, Liz	f	3-6	2-3	2-4	1	5	6	5	10	2	1	1	0	28
20	Weckstrom, Sophie	ا و	0-0	0-0	0-0	0	0	0	1	0	2	0	0	0	13
42	Koizar, Sigi	9	5-12	2-5	3-4	1	2	3	1	15	2	3	0	0	39
03	Charles, Chantel		3-7	1-3	1-2	0	3	3	2	8	2	1	1	1	25
15	Bodine, Lauren		2-4	1-3	0-0	0	2	2	0	5	0	2	0	0	28
21	Jones, Sheraton		0-0	0-0	0-0	0	0	0	0	0	0	0	0	0	1
51	Heise, Anna		0-0	0-0	1-2	0	0	0	3	1	0	0	0	0	6
	Team					3	2	5				1			
	Totals	╗	20-51	6-14	12-18	9	22	31	18	58	12	9	2	2	200

FG % 1st Half: 10-22 45.5% 2nd half: 10-29 34.5% Game: 20-51 39.2% 3FG % 1st Half: 3-7 42.9% 2nd half: 3-7 42.9% Game: 6-14 42.9% FT % 1st Half: 5-8 62.5% 2nd half: 7-10 70.0% Game: 12-18 66.7%

University at Albany 59 • 27-4, 15-1 AE

			Total	3-Ptr		Rel	boun	ds .							
##	Player		FG-FGA	FG-FGA	FT-FTA	Off	Def	Tot	PF	TP	Α	TO	Blk	Stl	Min
25	RICHARDS, Shereesha	f	11-18	0-1	9-10	0	9	9	2	31	0	0	0	1	40
34	EDWARDS,Cassandra	f	1-2	0-0	1-3	1	2	3	2	3	0	1	0	1	25
01	COUGHLIN,Erin	g	1-2	1-2	0-0	1	0	1	2	3	2	0	0	1	28
12	TATE,Imani	g	7-17	0-0	1-1	3	6	9	3	15	5	5	0	2	40
23	SAUNDERS, Zakiya	g	3-11	0-0	0-0	0	0	0	2	6	4	3	0	0	40
13	AIYALOGBE,Bose		0-0	0-0	1-2	1	2	3	2	1	2	1	0	0	12
22	FORSTER, Heather		0-0	0-0	0-0	0	0	0	0	0	0	0	0	0	1
33	CARTER, Tiana-Jo		0-0	0-0	0-0	1	0	1	4	0	0	1	1	0	14
	Team					0	4	4							
	Totals		23-50	1-3	12-16	7	23	30	17	59	13	11	1	5	200

FG % 1st Half: 11-25 44.0% 2nd half: 12-25 48.0% Game: 23-50 46.0% 3FG % 1st Half: 0-0 0.0% 2nd half: 11-3 33.3% Game: 1-3 33.3% FT % 1st Half: 1-2 50.0% 2nd half: 11-14 78.6% Game: 12-16 75.0%

Officials: Fatou Cissoko-Stephens, Rachelle Jones, Mike Schmidt Technical fouls: Maine-None. University at Albany-None. Attendance: 1519 2016 America East Women's Basketball Title Game

 1st
 2nd
 3rd
 4th
 Total

 12
 16
 13
 17
 58

 14
 9
 15
 21
 59
 Score by periods

Last FG - MAINE 4th-00:55, ALBANY 4th-01:10. Largest lead - MAINE by 7 3rd-07:39, ALBANY by 7 2nd-06:48. MAINE led for 17:01. ALBANY led for 15:56. Game was tied for 07:03.

Points	In Paint	Off T/O	2nd Chance	Fast Break	Bench
MAINE	24	6	7	2	14
ALBANY	28	10	9	0	1

Score tied - 7 times. Lead changed - 5 times.

UALBANY 61, FLORIDA 59 (28-4)

Official Baskethall Box Score -- Game Totals -- Final Statistics 03/18/16 12:00 p.m. at Syracuse, N.Y. (Carrier Dome)

Albany 61 • 28-4

			IULai	3-FU		. Kei	Jour	ius .							
0.0	Player		FG-FGA	FG-FGA	FT-FTA	Off	Def	Tot	PF	TP	Α	TO	Blk	Stl	Min
25	RICHARDS, Shereesha	f	7-10	0-0	0-0	1	2	3	5	14	2	3	0	0	22
34	EDWARDS,Cassandra	f	1-3	0-0	0-0	0	2	2	2	2	1	0	0	0	22
01	COUGHLIN,Erin	g	3-7	1-4	0-0	0	2	2	3	7	1	2	0	3	40
12	TATE,Imani	g	9-20	0-0	10-14	1	7	8	2	28	4	6	0	5	37
23	SAUNDERS, Zakiya	g	2-6	0-0	0-0	0	3	3	0	4	3	4	0	1	40
13	AIYALOGBE,Bose		0-0	0-0	0-0	0	0	0	1	0	0	0	0	0	3
22	FORSTER, Heather		1-1	0-0	0-0	0	2	2	3	2	0	0	1	0	19
33	CARTER, Tiana-Jo		2-3	0-0	0-2	1	1	2	4	4	1	2	1	2	17
	Team					3	3	6				3			
	Totals		25-50	1-4	10-16	6	22	28	20	61	12	20	2	11	200

FG % 1st Half: 9-21 42.9% 2nd half: 16-29 55.2% 3FG % 1st Half: 0-1 0.0% 2nd half: 1-3 33.3% FT % 1st Half: 4-4 100.0 2nd half: 6-12 50.0%

Florida 58 • 22-9

		· IOCAI	. J-FU		. re	Jour	ius							
0.0	Player	FG-FGA	FG-FGA	FT-FTA	Off	Def	Tot	PF	TP	Α	TO	Blk	Stl	Min
44	Lorenzen, Haley f	4-6	0-0	0-0	3	2	5	2	8	1	3	0	1	25
01	Williams,Ronni g	2-5	0-0	6-6	4	3	7	4	10	2	5	0	0	21
04	Needles,Carlie g	0-5	0-4	0-0	1	1	2	2	0	0	2	0	2	18
11	Anderson, Dyandria g	0-1	0-0	2-2	0	0	0	1	2	1	1	0	0	7
21	Christinaki, Eleanna g	3-11	1-5	4-6	3	2	5	2	11	0	3	0	2	28
02	Young, Isis	0-1	0-1	0-0	0	0	0	0	0	0	0	0	0	2
03	Miller,January	3-5	0-0	3-5	1	1	2	2	9	0	1	0	0	11
13	Peoples,Cassie	2-7	1-4	0-0	0	1	1	0	5	2	4	0	1	27
20	Westbrook,Simone	3-8	1-3	0-0	1	0	1	2	7	2	3	0	2	27
23	Copeland,Brooke	0-1	0-1	1-2	0	0	0	0	1	1	0	0	1	8
24	Fleming, Tyshara	1-1	0-0	1-3	1	6	7	2	3	2	0	3	1	15
32	Batchelor,Carla	1-3	0-1	0-0	0	2	2	2	2	0	1	0	0	11
	Team				4	3	7				2			
	Totals	19-54	3-19	17-24	18	21	39	19	58	11	25	3	10	200

FG % 1st Half: 13-24 54.2% 2nd half: 6-30 20.0% Game: 19-54 35.2% 3FG % 1st Half: 9-11 11.1% 2nd half: 2-10 20.0% Game: 3-19 15.8% FT % 1st Half: 9-11 81.8% 2nd half: 8-13 61.5% Game: 17-24 70.8%

Officials: Beverly Roberts, Angela Lewis, Geraldine Smith Technical fouls: Albany-None. Florida-None. Attendance: 2445
See statement for explanation of discrepancy in final score. First Round: Albany vs. Florida NCAA Women's Basketball Tournament

Score by periods	1st	2nd	3rd	4th	Total
Albany	14	8	20	19	61
Florida	12	24	15	7	58

Last FG - ALBANY 4th-00:10, UF 4th-00:04. Largest lead - ALBANY by 6 1st-07:12, UF by 16 2nd-01:14. ALBANY led for 12:39. UF led for 24:28. Game was tied for 02:26

Score tied - 3 times. Lead changed - 2 times.

2015-16 BOX SCORES ====



SYRACUSE 76, UALBANY 59 (28-5)

Official Basketball Box Score -- Game Totals -- Final Statistics Albany vs Syracuse 03/20/16 12:00 p.m. at Syracuse, N.Y. (Carrier Dome)

Albany 59 • 28-5

	-		Total	3-Ptr		Rel	ooun	ds							
##	Player		FG-FGA	FG-FGA	FT-FTA	Off	Def	Tot	PF	TP	Α	TO	Blk	Stl	Min
25	RICHARDS, Shereesha	f	6-18	0-2	11-16	5	9	14	2	23	2	2	0	0	40
34	EDWARDS, Cassandra	f	0-0	0-0	0-0	0	2	2	0	0	0	0	0	0	10
01	COUGHLIN, Erin	g	2-9	2-9	0-0	0	7	7	3	6	3	4	0	4	34
12	TATE,Imani	g	2-10	0-0	7-10	3	2	5	5	11	4	10	0	3	39
23	SAUNDERS, Zakiya	g	1-8	0-0	0-0	0	4	4	2	2	5	5	0	0	40-
13	AIYALOGBE,Bose		0-0	0-0	0-0	0	1	1	3	0	0	0	0	1	6
22	FORSTER, Heather		3-4	0-0	3-4	4	1	5	2	9	0	0	0	2	17
33	CARTER, Tiana-Jo		4-5	0-0	0-2	1	0	1	5	8	0	1	1	0	14
	Team					2	2	4				1			
	Totals		18-54	2-11	21-32	15	28	43	22	59	14	23	1	10	200

Syracuse 76 ● 28-6

			Total	3-Ptr		Rebounds									
##	Player		FG-FGA	FG-FGA	FT-FTA	Off	Def	Tot	PF	TP	Α	TO	Blk	Stl	Min
10	Isabella Slim	f	0-1	0-1	0-0	0	2	2	0	0	1	0	0	0	8
50	Briana Day	c	1-2	0-0	1-6	3	3	6	5	3	0	1	0	0	12
01	Alexis Peterson	9	7-17	2-6	6-8	0	2	2	0	22	6	5	0	2	37
13	Brianna Butler	9	2-11	2-8	0-0	0	1	1	2	6	3	0	0	0	31
20	Brittney Sykes	9	7-14	1-6	9-10	1	4	5	2	24	0	1	0	5	34
04	Maggie Morrison		3-5	3-5	2-2	0	3	3	0	11	1	1	0	3	16
11	Cornelia Fondren		1-2	0-0	1-2	1	2	3	4	3	2	6	1	1	28
22	Taylor Ford		0-1	0-1	3-3	0	0	0	1	3	0	0	0	0	6
55	Bria Day		1-3	0-0	2-4	5	5	10	4	4	0	2	2	0	28
	Team					1	4	5				1			
	Totals	T	22-56	8-27	24-35	11	26	37	18	76	13	17	3	11	200

Officials: Beverly Roberts, Carla Fountain, Norma Jones Technical fouls: Albany-None. Syracuse-None. Attendance: 3842 NCAA Division I Women's Basketball Championship

Score by periods	1st	2nd	3rd	4th	Total
Albany	13	20	12	14	59
Syracuse	17	23	21	15	76
	•	•	•	•	

Last FG - ALBANY 4th-08:52, SU 4th-03:38. Largest lead - ALBANY by 5 1st-02:34, SU by 18 3rd-00:51. ALBANY led for 05:17. SU led for 33:16. Game was tied for 01:27.



POST-SEASON HISTORY

NCAA - DIVISION I

2015-16 First Round

vs. Florida W, 61-59

Second Round

at Syracuse L, 59-76

2014-15 First Round

at Duke L 52-54

2013-14 First Round

vs. West Virginia L, 61-76 Baton Rouge, La.

2012-13 First Round

vs. North Carolina L, 54-59 Newark, Del.

2011-12 First Round

at Texas A&M L, 47-69

Division I NCAA Tournament Record: 1-5 (.167)

NCAA - DIVISION III

1991-92

William Smith W, 67-50 E. Connecticut State L, 57-69

1985-86

Columbia W, 74-67 at NYU W, 68-66 at Salem State L, 79-90

NCAA Division III Tournament Record: 3-2 (.600) All-Time NCAA Tournament Record: 4-7 (.364)

AMERICA EAST

All-Time Tournament Record: 17-8 (.680)

All-Time Tournament Record by Coach:

Katie Abrahamson-Henderson: 14-1 (.933)

Trina Patterson: 3-7 (.300)

All-Time Tournament Record by Year

2015-16 (3-0) - Vestal, N.Y. / Albany, N.Y.

3/5 vs. Vermont W, 95-43 3/6 at. Binghamton W, 79-43 3/11 Maine W, 59-58

2014-15 (3-0) - Vestal, N.Y. / Albany, N.Y.

3/7 vs. Vermont W, 63-33 3/8 vs. UMBC W, 66-37 3/13 Hartford W, 84-75

2013-14 (3-0) - Albany, N.Y.

3/7 Binghamton W, 77-59 3/9 Hartford W, 65-51 3/10 Stony Brook W, 70-46

2012-13 (2-0) - Albany, N.Y.

3/10 New Hampshire W, 71-57 3/16 Hartford W, 61-52

2011-12 (3-0) - West Hartford, Conn. / Albany, N.Y.

 3/2
 vs. Vermont
 W, 74-61

 3/4
 vs. Binghamton
 W, 69-37

 3/10
 vs. UMBC
 W, 69-61

2010-11 (0-1) - West Hartford, Conn.

3/4 at Hartford L, 43-48

2009-10 (0-1) - West Hartford, Conn.

3/5 Vermont L, 36-61

2008-09 (1-1) - West Hartford, Conn.

3/12 vs. Maine W, 63-43 3/13 vs. Boston University L, 75-77 (OT)

2007-08 (0-1) - West Hartford, Conn.

3/15 at Hartford L, 40-60

2006-07 (1-1) - Vestal, N.Y.

3/8 New Hampshire W, 64-61 3/9 Hartford L, 50-60

2005-06 (0-1) - West Hartford, Conn.

3/9 vs. Maine L, 56-73

2004-05 (0-1) - West Hartford, Conn.

3/10 vs. New Hampshire L, 48-68

2003-04 (1-1) - West Hartford, Conn.

3/11 vs. Hartford W, 52-50 3/12 vs. Maine L, 49-62







AMERICA EAST SERIES RECORDS

ALL-TIME OVERALL RECORD AGAINST AMERICA EAST OPPONENTS: 147-124

ALL-TIME OVERALL CONFERENCE RECORD BY COACH

Katie Abrahamson-Henderson: 97-14 (.874), 2010-Pres.

Trina Patterson: 48-94 (.338), 2002-10 Mari Warner: 0-16 (.000), 2001-02

BINGHAMTON

Overall: 20-13 Regular Season: 17-13

Tournament: 3-0

Note: UAlbany on 13-game winning streak.

BOSTON UNIVERSITY (LEFT AMERICA EAST IN 2013)

Overall: 7-19 Regular Season: 7-18 Tournament: 0-1

HARTFORD

Overall: 18-20 Regular Season: 14-17 Tournament: 4-3

Note: UAlbany on 12-game winning streak.

MAINE

Overall: 16-18 Regular Season: 14-16 Tournament: 2-2

UMASS LOWELL

Overall: 6-0 (8-8 overall) Regular Season: 6-0 (8-8 overall)

Tournament: 0-0

Note: UAlbany on six-game winning streak.

UMBC

Overall: 19-9 Regular Season: 17-9 Tournament: 2-0

Note: UAlbany on 12-game winning streak.

NEW HAMPSHIRE

Overall: 19-14 Regular Season: 17-13 Tournament: 2-1

Note: UAlbany on 11-game winning streak.

NORTHEASTERN (LEFT AMERICA EAST IN 2005)

Overall: 4-4 (5-5 overall, last played in '14) Regular Season: 4-4 (5-5 overall, last played in '14)

Tournament: 0-0

STONY BROOK

Overall: 19-12 Regular Season: 18-12 Tournament: 1-0

VERMONT

Overall: 19-15 Regular Season: 16-14 Tournament: 3-1

Note: UAlbany on 14-game winning streak.



= AMERICA EAST YEAR-BY-YEAR RESULTS

ALL-TIME CONFERENCE REGULAR SEASON RECORD: 113-115 (.496)

AMERICA EAST REGULAR SEASON RECORD BY COACH

Katie Abrahamson-Henderson: 83-13 (.865), 2010-2016.

Trina Patterson: 45-87 (.341), 2002-10 Mari Warner: 0-16 (.000), 2001-02

2015.	-16 (15-1)		2011	-12 (14-2)		2007.	08 (10-6)		3/5	at Hartford	L, 42-50
1/6	at UMBC	W, 77-42	1/2	at Hartford	W, 40-37	1/5	at New Hampshire	W, 62-52	-, -		_,
1/9	Vermont	W, 72-43	1/4	UMBC	W, 53-41	1/13	Maine	W, 78-46	2003	-04 (9-9)	
1/13	at New Hampshire	W, 78-52	1/8	at Stony Brook	W, 57-32	1/16	at Vermont	L, 58-73	1/7	at New Hampshire	L, 54-65
1/16	Maine	W, 64-59	1/11	at New Hampshire	W, 60-44	1/22	UMBC	L, 55-56	1/10	Northeastern	L, 52-73
1/18	at Binghamton	W, 59-47	1/14	at Maine	W, 60-48	1/26	at Hartford	L, 55-63	1/14	at Binghamton	L, 60-70
1/21	Stony Brook	W, 73, 54	1/16	Boston University	L, 54-58	1/30	Binghamton	W, 80-60	1/17	Maine	L, 53-73
1/27	at UMass Lowell	W, 85-55	1/19	Vermont	W, 65-47	2/2	Stony Brook	W, 77-65	1/21	Stony Brook	W, 70-66
1/31	at Hartford	W, 78-41	1/25	at Binghamton	W, 37-36	2/6	Boston University	W, 76-50	1/24	at Hartford	W, 57-53
2/3	UMBC	W, 63-39	1/28	Hartford	L, 57-65	2/10	New Hampshire	W, 67-50	1/28	at Vermont	L, 44-51
2/6	at Vermont	W, 75-40	2/1	at UMBC	W, 65-63	2/13	at Maine	W, 69-54	1/31	Boston University	L, 60-77
2/8	Binghamton	W, 64-58	2/4	Stony Brook	W, 57-47	2/16	Vermont	L, 48-68	2/4	at UMBC	W, 75-58
2/11	New Hampshire	W, 85-48	2/8	New Hampshire	W, 68-59	2/20	at UMBC	W, 62-54	2/7	New Hampshire	W, 73-54
2/14	at Maine	L, 53-65	2/11	Maine	W, 68-55	2/23	at Stony Brook	W, 68-65	2/11	•	W, 60-57 (OT)
2/17	at Stony Brook	W, 62-49	2/15	at Vermont	w, 59-56	2/27	Hartford	L, 43-57	2/14	at Maine	L, 44-69
2/25	UMass Lowell	W, 88-57	2/18	Boston University	W, 48-41	3/5	at Binghamton	W, 63-49	2/18	at Stony Brook	W, 80-73 (OT)
2/28	Hartford	W, 84-39	2/22	Binghamton	W, 69-37	3/8	at Boston University		2/21	Hartford	W, 61-48
							,		2/25	Vermont	L, 62-66
2014	15 (14 2)		2010	-11 (9-7)		2006-	07 (4-12)		2/28	at Northeastern	W, 58-56
	-15 (14-2)	144 40 42	1/4	New Hampshire	W, 62-56 (OT)	1/4		W, 63-59 (OT)	3/2	at Boston University	L, 46-73
1/3	at Maine	W, 49-43	1/8	at Hartford	W, 46-43	1/7	Maine	L, 52-57	3/6	UMBC	W, 64-44
1/7	New Hampshire	W, 76-65	1/12	at Maine	W, 65-50	1/10	UMBC	W, 70-51			
1/11	at UMass Lowell	W, 78-50	1/15	Boston University	L, 59-72	1/14	at Boston University		2002	-03 (3-13)	
1/14	at Binghamton	W, 82-49 W. 69-59	1/18	at Stony Brook	W, 55-67	1/17	Vermont	W, 62-59	1/9	at Boston University	L, 68-87
1/19	Stony Brook	W, 69-59 W, 72-62	1/20	at Binghamton	L, 44-50	1/20	Hartford	L, 42-60	1/12	at New Hampshire	L, 64-68
1/22	at UMBC	,	1/26	UMBC	L, 53-59	1/27	at Stony Brook	L, 73-82	1/15	at Vermont	L, 48-61
1/25	Hartford	W, 82-58 W. 89-48	1/30	Vermont	W, 53-43	1/31	at New Hampshire	L, 44-58	1/18	Stony Brook	L, 58-74
1/29	at Vermont Maine	vv, 89-48 L, 44-52	2/3	at New Hampshire	L, 46-60	2/3	Binghamton	L, 60-70	1/22	Binghamton	W, 75-62
2/1 2/4	at New Hampshire	W, 74-48	2/5	Hartford	L, 56-61	2/7	at Maine	L, 63-71	1/29	Hartford	W, 70-63
2/4	UMass Lowell	W, 93-57	2/9	at Boston University		2/10	at UMBC	L, 41-66	2/1	at Northeastern	L, 59-72
2/11	Binghamton	W, 75-53	2/14	at Vermont	W, 75-65	2/14	Boston University	L, 53-64	2/6	Boston University	L, 55-60
2/11	UMBC	W, 84-68	2/17	Stony Brook	W, 65-55	2/17	at Hartford	L, 54-60	2/8	Maine	L. 48-72
2/22	at Stony Brook	L, 64-68	2/20	Binghamton	L, 40-41	2/21	New Hampshire	W, 75-68	2/12	Northeastern	W, 64-54
2/26	at Hartford	W, 65-50	2/23	at UMBC	L, 62-55	2.28	Stony Brook	L, 61-67	2/15	New Hampshire	L, 61-62
3/1	Vermont	W, 76-48	2/26	Maine	W, 66-60	3/3	at Vermont	L, 61-65	2/19	at Binghamton	L, 42-50
3/1	vermone	**, 70 40							2/22	at Hartford	L, 56-65 (OT)
									2/22		
2012	.14 (15-1)		2009	-10 (4-12)		2005-	06 (3-13)		2/26	at Maine	L, 45-79
	-14 (15-1)	W 94-49	2009 1/10	-10 (4-12) at Vermont	L, 47-92	2005 -	06 (3-13) Hartford	L, 50-70			
1/9	at Vermont	W, 94-49	1/10			1/7	Hartford		2/26	at Maine	L, 45-79
1/9 1/12	at Vermont at Hartford	W, 69-52		at Vermont	L, 57-62			L, 50-70 L, 52-60 L, 38-67	2/26 3/1	at Maine Vermont	L, 45-79 L, 58-75
1/9 1/12 1/16	at Vermont at Hartford at UMass Lowell	W, 69-52 W, 87-50	1/10 1/13	at Vermont UMBC	L, 57-62	1/7 1/11	Hartford at Maine	L, 52-60	2/26 3/1 3/5	at Maine Vermont at Stony Brook	L, 45-79 L, 58-75
1/9 1/12 1/16 1/18	at Vermont at Hartford at UMass Lowell Maine	W, 69-52 W, 87-50 W, 84-56	1/10 1/13 1/16	at Vermont UMBC at Boston University	L, 57-62 L, 56-71	1/7 1/11 1/18	Hartford at Maine Vermont	L, 52-60 L, 38-67 W, 62-58	2/26 3/1 3/5	at Maine Vermont at Stony Brook	L, 45-79 L, 58-75 L, 68-80
1/9 1/12 1/16 1/18 1/20	at Vermont at Hartford at UMass Lowell Maine at Binghamton	W, 69-52 W, 87-50 W, 84-56 W, 66-36	1/10 1/13 1/16 1/19	at Vermont UMBC at Boston University at Stony Brook	L, 57-62 L, 56-71 L, 37-46	1/7 1/11 1/18 1/21	Hartford at Maine Vermont New Hampshire	L, 52-60 L, 38-67 W, 62-58	2/26 3/1 3/5 2001 - 1/6	at Maine Vermont at Stony Brook -02 (0-16) at New Hampshire	L, 45-79 L, 58-75 L, 68-80 L, 56-72
1/9 1/12 1/16 1/18 1/20 1/23	at Vermont at Hartford at UMass Lowell Maine at Binghamton New Hampshire	W, 69-52 W, 87-50 W, 84-56 W, 66-36 W, 88-47	1/10 1/13 1/16 1/19 1/22	at Vermont UMBC at Boston University at Stony Brook New Hampshire	L, 57-62 L, 56-71 L, 37-46 L, 77-87	1/7 1/11 1/18 1/21 1/24	Hartford at Maine Vermont New Hampshire at Boston University	L, 52-60 L, 38-67 W, 62-58 L, 52-69	2/26 3/1 3/5 2001 1/6 1/12	at Maine Vermont at Stony Brook -02 (0-16) at New Hampshire at Maine	L, 45-79 L, 58-75 L, 68-80 L, 56-72 L, 58-88
1/9 1/12 1/16 1/18 1/20 1/23 1/28	at Vermont at Hartford at UMass Lowell Maine at Binghamton New Hampshire UMBC	W, 69-52 W, 87-50 W, 84-56 W, 66-36 W, 88-47 W, 65-39	1/10 1/13 1/16 1/19 1/22 1/24	at Vermont UMBC at Boston University at Stony Brook New Hampshire at Hartford	L, 57-62 L, 56-71 L, 37-46 L, 77-87 L, 36-59	1/7 1/11 1/18 1/21 1/24 1/26	Hartford at Maine Vermont New Hampshire at Boston University at UMBC	L, 52-60 L, 38-67 W, 62-58 L, 52-69 L, 41-48	2/26 3/1 3/5 2001 - 1/6	at Maine Vermont at Stony Brook -02 (0-16) at New Hampshire	L, 45-79 L, 58-75 L, 68-80 L, 56-72 L, 58-88 L, 42-50
1/9 1/12 1/16 1/18 1/20 1/23 1/28 1/30	at Vermont at Hartford at UMass Lowell Maine at Binghamton New Hampshire UMBC at Stony Brook	W, 69-52 W, 87-50 W, 84-56 W, 66-36 W, 88-47 W, 65-39 W, 66-51	1/10 1/13 1/16 1/19 1/22 1/24 1/28	at Vermont UMBC at Boston University at Stony Brook New Hampshire at Hartford Maine	L, 57-62 L, 56-71 L, 37-46 L, 77-87 L, 36-59 L, 58-61	1/7 1/11 1/18 1/21 1/24 1/26 1/29	Hartford at Maine Vermont New Hampshire at Boston University at UMBC at Binghamton	L, 52-60 L, 38-67 W, 62-58 L, 52-69 L, 41-48 L, 49-70	2/26 3/1 3/5 2001 1/6 1/12 1/19	at Maine Vermont at Stony Brook -02 (0-16) at New Hampshire at Maine New Hampshire	L, 45-79 L, 58-75 L, 68-80 L, 56-72 L, 58-88 L, 42-50
1/9 1/12 1/16 1/18 1/20 1/23 1/28 1/30 2/1	at Vermont at Hartford at UMass Lowell Maine at Binghamton New Hampshire UMBC at Stony Brook Vermont	W, 69-52 W, 87-50 W, 84-56 W, 66-36 W, 88-47 W, 65-39 W, 66-51 W, 69-52	1/10 1/13 1/16 1/19 1/22 1/24 1/28 1/30	at Vermont UMBC at Boston University at Stony Brook New Hampshire at Hartford Maine at Binghamton	L, 57-62 L, 56-71 L, 37-46 L, 77-87 L, 36-59 L, 58-61 L, 60-65	1/7 1/11 1/18 1/21 1/24 1/26 1/29 2/1	Hartford at Maine Vermont New Hampshire at Boston University at UMBC at Binghamton Stony Brook	L, 52-60 L, 38-67 W, 62-58 L, 52-69 L, 41-48 L, 49-70 L, 46-68	2/26 3/1 3/5 2001 1/6 1/12 1/19 1/24	at Maine Vermont at Stony Brook -02 (0-16) at New Hampshire at Maine New Hampshire at Boston University	L, 45-79 L, 58-75 L, 68-80 L, 56-72 L, 58-88 L, 42-50 L, 71-77 (OT)
1/9 1/12 1/16 1/18 1/20 1/23 1/28 1/30 2/1 2/4	at Vermont at Hartford at UMass Lowell Maine at Binghamton New Hampshire UMBC at Stony Brook Vermont UMass Lowell	W, 69-52 W, 87-50 W, 84-56 W, 66-36 W, 88-47 W, 65-39 W, 66-51 W, 69-52 W, 93-47	1/10 1/13 1/16 1/19 1/22 1/24 1/28 1/30 2/6	at Vermont UMBC at Boston University at Stony Brook New Hampshire at Hartford Maine at Binghamton Vermont	L, 57-62 L, 56-71 L, 37-46 L, 77-87 L, 36-59 L, 58-61 L, 60-65 L, 63-72	1/7 1/11 1/18 1/21 1/24 1/26 1/29 2/1 2/4	Hartford at Maine Vermont New Hampshire at Boston University at UMBC at Binghamton Stony Brook Boston University	L, 52-60 L, 38-67 W, 62-58 L, 52-69 L, 41-48 L, 49-70 L, 46-68 L, 50-65	2/26 3/1 3/5 2001 1/6 1/12 1/19 1/24 1/26	at Maine Vermont at Stony Brook -02 (0-16) at New Hampshire at Maine New Hampshire at Boston University at Northeastern	L, 45-79 L, 58-75 L, 68-80 L, 56-72 L, 58-88 L, 42-50 L, 71-77 (OT) L, 54-63
1/9 1/12 1/16 1/18 1/20 1/23 1/28 1/30 2/1 2/4 2/7	at Vermont at Hartford at UMass Lowell Maine at Binghamton New Hampshire UMBC at Stony Brook Vermont UMass Lowell Hartford	W, 69-52 W, 87-50 W, 84-56 W, 66-36 W, 88-47 W, 65-39 W, 66-51 W, 69-52	1/10 1/13 1/16 1/19 1/22 1/24 1/28 1/30 2/6 2/10	at Vermont UMBC at Boston University at Stony Brook New Hampshire at Hartford Maine at Binghamton Vermont Stony Brook	L, 57-62 L, 56-71 L, 37-46 L, 77-87 L, 36-59 L, 58-61 L, 60-65 L, 63-72 W, 59-52 (OT)	1/7 1/11 1/18 1/21 1/24 1/26 1/29 2/1 2/4 2/9	Hartford at Maine Vermont New Hampshire at Boston University at UMBC at Binghamton Stony Brook Boston University at Hartford	L, 52-60 L, 38-67 W, 62-58 L, 52-69 L, 41-48 L, 49-70 L, 46-68 L, 50-65 L, 53-70	2/26 3/1 3/5 2001 - 1/6 1/12 1/19 1/24 1/26 1/31	at Maine Vermont at Stony Brook -02 (0-16) at New Hampshire at Maine New Hampshire at Boston University at Northeastern Binghamton	L, 45-79 L, 58-75 L, 68-80 L, 56-72 L, 58-88 L, 42-50 L, 71-77 (OT) L, 54-63 L, 54-60
1/9 1/12 1/16 1/18 1/20 1/23 1/28 1/30 2/1 2/4 2/7 2/11	at Vermont at Hartford at UMass Lowell Maine at Binghamton New Hampshire UMBC at Stony Brook Vermont UMass Lowell	W, 69-52 W, 87-50 W, 84-56 W, 66-36 W, 88-47 W, 65-39 W, 66-51 W, 69-52 W, 93-47 W, 90-68 W, 56-46	1/10 1/13 1/16 1/19 1/22 1/24 1/28 1/30 2/6 2/10 2/13	at Vermont UMBC at Boston University at Stony Brook New Hampshire at Hartford Maine at Binghamton Vermont Stony Brook Boston University	L, 57-62 L, 56-71 L, 37-46 L, 77-87 L, 36-59 L, 58-61 L, 60-65 L, 63-72 W, 59-52 (OT) L, 65-69	1/7 1/11 1/18 1/21 1/24 1/26 1/29 2/1 2/4 2/9 2/12	Hartford at Maine Vermont New Hampshire at Boston University at UMBC at Binghamton Stony Brook Boston University at Hartford Maine	L, 52-60 L, 38-67 W, 62-58 L, 52-69 L, 41-48 L, 49-70 L, 46-68 L, 50-65 L, 53-70 L, 52-61	2/26 3/1 3/5 2001 1/6 1/12 1/19 1/24 1/26 1/31 2/3	at Maine Vermont at Stony Brook -02 (0-16) at New Hampshire at Maine New Hampshire at Boston University at Northeastern Binghamton Stony Brook	L, 45-79 L, 58-75 L, 68-80 L, 56-72 L, 58-88 L, 42-50 L, 71-77 (OT) L, 54-63 L, 54-60 L, 46-55
1/9 1/12 1/16 1/18 1/20 1/23 1/28 1/30 2/1 2/4 2/7	at Vermont at Hartford at UMass Lowell Maine at Binghamton New Hampshire UMBC at Stony Brook Vermont UMass Lowell Hartford at UMBC	W, 69-52 W, 87-50 W, 84-56 W, 66-36 W, 88-47 W, 65-39 W, 66-51 W, 69-52 W, 93-47 W, 90-68	1/10 1/13 1/16 1/19 1/22 1/24 1/28 1/30 2/6 2/10 2/13 2/15 2/18 2/21	at Vermont UMBC at Boston University at Stony Brook New Hampshire at Hartford Maine at Binghamton Vermont Stony Brook Boston University Binghamton at UMBC at New Hampshire	L, 57-62 L, 56-71 L, 37-46 L, 77-87 L, 36-59 L, 58-61 L, 60-65 L, 63-72 W, 59-52 (OT) L, 65-69 W, 65-51 L, 40-51 W, 64-62 (OT)	1/7 1/11 1/18 1/21 1/24 1/26 1/29 2/1 2/4 2/9 2/12 2/18 2/22 2/25	Hartford at Maine Vermont New Hampshire at Boston University at UMBC at Binghamton Stony Brook Boston University at Hartford Maine at Vermont at New Hampshire at Stony Brook	L, 52-60 L, 38-67 W, 62-58 L, 52-69 L, 41-48 L, 49-70 L, 46-68 L, 50-65 L, 53-70 L, 52-61 W, 65-62 L, 55-70 L, 71-80	2/26 3/1 3/5 2001 1/6 1/12 1/19 1/24 1/26 1/31 2/3 2/6	at Maine Vermont at Stony Brook -02 (0-16) at New Hampshire at Maine New Hampshire at Boston University at Northeastern Binghamton Stony Brook at Binghamton	L, 45-79 L, 58-75 L, 68-80 L, 56-72 L, 58-88 L, 42-50 L, 71-77 (OT) L, 54-63 L, 54-60 L, 46-55 L, 54-63
1/9 1/12 1/16 1/18 1/20 1/23 1/28 1/30 2/1 2/4 2/7 2/11 2/16	at Vermont at Hartford at UMass Lowell Maine at Binghamton New Hampshire UMBC at Stony Brook Vermont UMass Lowell Hartford at UMBC at Maine	W, 69-52 W, 87-50 W, 84-56 W, 66-36 W, 88-47 W, 65-39 W, 66-51 W, 69-52 W, 93-47 W, 90-68 W, 56-46 W, 58-56	1/10 1/13 1/16 1/19 1/22 1/24 1/28 1/30 2/6 2/10 2/13 2/15 2/18 2/21 2/24	at Vermont UMBC at Boston University at Stony Brook New Hampshire at Hartford Maine at Binghamton Vermont Stony Brook Boston University Binghamton at UMBC	L, 57-62 L, 56-71 L, 37-46 L, 77-87 L, 36-59 L, 58-61 L, 60-65 L, 63-72 W, 59-52 (OT) L, 65-69 W, 65-51 L, 40-51 W, 64-62 (OT) L, 57-63	1/7 1/11 1/18 1/21 1/24 1/26 1/29 2/1 2/4 2/9 2/12 2/18 2/22 2/25 3/1	Hartford at Maine Vermont New Hampshire at Boston University at UMBC at Binghamton Stony Brook Boston University at Hartford Maine at Vermont at New Hampshire at Stony Brook Binghamton	L, 52-60 L, 38-67 W, 62-58 L, 52-69 L, 41-48 L, 49-70 L, 46-68 L, 50-65 L, 53-70 L, 52-61 W, 65-62 L, 55-70 L, 55-70 L, 56-77	2/26 3/1 3/5 2001 1/6 1/12 1/19 1/24 1/26 1/31 2/3 2/6 2/9	at Maine Vermont at Stony Brook -02 (0-16) at New Hampshire at Maine New Hampshire at Boston University at Northeastern Binghamton Stony Brook at Binghamton Vermont	L, 45-79 L, 58-75 L, 68-80 L, 56-72 L, 58-88 L, 42-50 L, 71-77 (OT) L, 54-63 L, 54-60 L, 46-55 L, 54-63 L, 65-69
1/9 1/12 1/16 1/18 1/20 1/23 1/28 1/30 2/1 2/4 2/7 2/11 2/16 2/19 2/26	at Vermont at Hartford at UMass Lowell Maine at Binghamton New Hampshire UMBC at Stony Brook Vermont UMass Lowell Hartford at UMBC at Maine Binghamton at New Hampshire	W, 69-52 W, 87-50 W, 84-56 W, 66-36 W, 88-47 W, 65-39 W, 66-51 W, 69-52 W, 93-47 W, 90-68 W, 56-46 W, 58-56 W, 86-35 W, 60-47	1/10 1/13 1/16 1/19 1/22 1/24 1/28 1/30 2/6 2/10 2/13 2/15 2/18 2/21	at Vermont UMBC at Boston University at Stony Brook New Hampshire at Hartford Maine at Binghamton Vermont Stony Brook Boston University Binghamton at UMBC at New Hampshire	L, 57-62 L, 56-71 L, 37-46 L, 77-87 L, 36-59 L, 58-61 L, 60-65 L, 63-72 W, 59-52 (OT) L, 65-69 W, 65-51 L, 40-51 W, 64-62 (OT)	1/7 1/11 1/18 1/21 1/24 1/26 1/29 2/1 2/4 2/9 2/12 2/18 2/22 2/25	Hartford at Maine Vermont New Hampshire at Boston University at UMBC at Binghamton Stony Brook Boston University at Hartford Maine at Vermont at New Hampshire at Stony Brook	L, 52-60 L, 38-67 W, 62-58 L, 52-69 L, 41-48 L, 49-70 L, 46-68 L, 50-65 L, 53-70 L, 52-61 W, 65-62 L, 55-70 L, 71-80	2/26 3/1 3/5 2001 1/6 1/12 1/19 1/24 1/26 1/31 2/3 2/6 2/9 2/11	at Maine Vermont at Stony Brook -02 (0-16) at New Hampshire at Maine New Hampshire at Boston University at Northeastern Binghamton Stony Brook at Binghamton Vermont Hartford	L, 45-79 L, 58-75 L, 68-80 L, 56-72 L, 58-88 L, 42-50 L, 71-77 (OT) L, 54-63 L, 54-60 L, 46-55 L, 54-63 L, 54-63 L, 54-63 L, 54-69 L, 68-74
1/9 1/12 1/16 1/18 1/20 1/23 1/28 1/30 2/1 2/4 2/7 2/11 2/16 2/19	at Vermont at Hartford at UMass Lowell Maine at Binghamton New Hampshire UMBC at Stony Brook Vermont UMass Lowell Hartford at UMBC at Maine Binghamton	W, 69-52 W, 87-50 W, 84-56 W, 66-36 W, 88-47 W, 65-39 W, 66-51 W, 69-52 W, 93-47 W, 90-68 W, 56-46 W, 58-56 W, 86-35	1/10 1/13 1/16 1/19 1/22 1/24 1/28 1/30 2/6 2/10 2/13 2/15 2/18 2/21 2/24	at Vermont UMBC at Boston University at Stony Brook New Hampshire at Hartford Maine at Binghamton Vermont Stony Brook Boston University Binghamton at UMBC at New Hampshire Hartford	L, 57-62 L, 56-71 L, 37-46 L, 77-87 L, 36-59 L, 58-61 L, 60-65 L, 63-72 W, 59-52 (OT) L, 65-69 W, 65-51 L, 40-51 W, 64-62 (OT) L, 57-63	1/7 1/11 1/18 1/21 1/24 1/26 1/29 2/1 2/4 2/9 2/12 2/18 2/22 2/25 3/1 3/4	Hartford at Maine Vermont New Hampshire at Boston University at UMBC at Binghamton Stony Brook Boston University at Hartford Maine at Vermont at New Hampshire at Stony Brook Binghamton UMBC	L, 52-60 L, 38-67 W, 62-58 L, 52-69 L, 41-48 L, 49-70 L, 46-68 L, 50-65 L, 53-70 L, 52-61 W, 65-62 L, 55-70 L, 55-70 L, 56-77	2/26 3/1 3/5 2001 1/6 1/12 1/19 1/24 1/26 1/31 2/6 2/9 2/11 2/14 2/16 2/22	at Maine Vermont at Stony Brook -02 (0-16) at New Hampshire at Maine New Hampshire at Boston University at Northeastern Binghamton Stony Brook at Binghamton Vermont Hartford Maine	L, 45-79 L, 58-75 L, 68-80 L, 56-72 L, 58-88 L, 42-50 L, 71-77 (OT) L, 54-63 L, 54-60 L, 46-55 L, 54-63 L, 65-69 L, 65-69 L, 68-74 L, 53-59
1/9 1/12 1/16 1/18 1/20 1/23 1/28 1/30 2/1 2/4 2/7 2/11 2/16 2/19 2/26 3/1	at Vermont at Hartford at UMass Lowell Maine at Binghamton New Hampshire UMBC at Stony Brook Vermont UMass Lowell Hartford at UMBC at Maine Binghamton at New Hampshire Stony Brook	W, 69-52 W, 87-50 W, 84-56 W, 66-36 W, 88-47 W, 65-39 W, 66-51 W, 69-52 W, 93-47 W, 90-68 W, 56-46 W, 58-56 W, 86-35 W, 60-47	1/10 1/13 1/16 1/19 1/22 1/24 1/30 2/6 2/10 2/13 2/15 2/18 2/21 2/24 2/17	at Vermont UMBC at Boston University at Stony Brook New Hampshire at Hartford Maine at Binghamton Vermont Stony Brook Boston University Binghamton at UMBC at New Hampshire Hartford	L, 57-62 L, 56-71 L, 37-46 L, 77-87 L, 36-59 L, 58-61 L, 60-65 L, 63-72 W, 59-52 (OT) L, 65-69 W, 65-51 L, 40-51 W, 64-62 (OT) L, 57-63	1/7 1/11 1/18 1/21 1/24 1/26 1/29 2/1 2/4 2/9 2/12 2/18 2/22 2/25 3/1 3/4	Hartford at Maine Vermont New Hampshire at Boston University at UMBC at Binghamton Stony Brook Boston University at Hartford Maine at Vermont at New Hampshire at Stony Brook Binghamton	L, 52-60 L, 38-67 W, 62-58 L, 52-69 L, 41-48 L, 49-70 L, 46-68 L, 50-65 L, 53-70 L, 52-61 W, 65-62 L, 55-70 L, 55-70 L, 56-77	2/26 3/1 3/5 2001 1/6 1/12 1/19 1/24 1/26 1/31 2/6 2/9 2/11 2/14 2/16 2/22 2/24	at Maine Vermont at Stony Brook -02 (0-16) at New Hampshire at Maine New Hampshire at Boston University at Northeastern Binghamton Stony Brook at Binghamton Vermont Hartford Maine Boston University at Hartford at Stony Brook	L, 45-79 L, 58-75 L, 68-80 L, 56-72 L, 58-88 L, 42-50 L, 71-77 (OT) L, 54-63 L, 54-63 L, 65-69 L, 68-74 L, 53-59 L, 61-80 L, 36-71 L, 58-70
1/9 1/12 1/16 1/18 1/20 1/23 1/28 1/30 2/1 2/4 2/7 2/11 2/16 2/19 2/26 3/1	at Vermont at Hartford at UMass Lowell Maine at Binghamton New Hampshire UMBC at Stony Brook Vermont UMass Lowell Hartford at UMBC at Maine Binghamton at New Hampshire Stony Brook	W, 69-52 W, 87-50 W, 84-56 W, 66-36 W, 88-47 W, 65-39 W, 66-51 W, 69-52 W, 93-47 W, 90-68 W, 56-46 W, 58-56 W, 86-35 W, 60-47 L, 56-66	1/10 1/13 1/16 1/19 1/22 1/24 1/30 2/6 2/10 2/13 2/15 2/18 2/21 2/24 2/17	at Vermont UMBC at Boston University at Stony Brook New Hampshire at Hartford Maine at Binghamton Vermont Stony Brook Boston University Binghamton at UMBC at New Hampshire Hartford at Maine	L, 57-62 L, 56-71 L, 37-46 L, 77-87 L, 36-59 L, 58-61 L, 60-65 L, 63-72 W, 59-52 (OT) L, 65-69 W, 65-51 L, 40-51 W, 64-62 (OT) L, 57-63	1/7 1/11 1/18 1/21 1/24 1/26 1/29 2/1 2/4 2/9 2/12 2/18 2/22 2/25 3/1 3/4	Hartford at Maine Vermont New Hampshire at Boston University at UMBC at Binghamton Stony Brook Boston University at Hartford Maine at Vermont at New Hampshire at Stony Brook Binghamton UMBC	L, 52-60 L, 38-67 W, 62-58 L, 52-69 L, 41-48 L, 49-70 L, 46-68 L, 50-65 L, 53-70 L, 52-61 W, 65-62 L, 55-70 L, 55-70 L, 56-77	2/26 3/1 3/5 2001 1/6 1/12 1/19 1/24 1/26 1/31 2/3 2/6 2/9 2/11 2/14 2/16 2/22 2/24	at Maine Vermont at Stony Brook -02 (0-16) at New Hampshire at Maine New Hampshire at Boston University at Northeastern Binghamton Stony Brook at Binghamton Vermont Hartford Maine Boston University at Hartford at Stony Brook at Vermont	L, 45-79 L, 58-75 L, 68-80 L, 56-72 L, 58-88 L, 42-50 L, 71-77 (OT) L, 54-63 L, 54-63 L, 65-69 L, 68-74 L, 53-59 L, 61-80 L, 36-71 L, 58-70 L, 55-77
1/9 1/12 1/16 1/18 1/20 1/23 1/28 1/30 2/1 2/4 2/7 2/11 2/16 2/19 2/26 3/1 2012- 1/2	at Vermont at Hartford at UMass Lowell Maine at Binghamton New Hampshire UMBC at Stony Brook Vermont UMass Lowell Hartford at UMBC at Maine Binghamton at New Hampshire Stony Brook	W, 69-52 W, 87-50 W, 84-56 W, 66-36 W, 88-47 W, 65-39 W, 66-51 W, 69-52 W, 93-47 W, 90-68 W, 56-46 W, 58-56 W, 86-35 W, 60-47 L, 56-66	1/10 1/13 1/16 1/19 1/22 1/24 1/28 1/30 2/6 2/10 2/13 2/15 2/18 2/21 2/24 2/17	at Vermont UMBC at Boston University at Stony Brook New Hampshire at Hartford Maine at Binghamton Vermont Stony Brook Boston University Binghamton at UMBC at New Hampshire Hartford at Maine	L, 57-62 L, 56-71 L, 37-46 L, 77-87 L, 36-59 L, 58-61 L, 60-65 L, 63-72 W, 59-52 (OT) L, 65-69 W, 65-51 L, 40-51 W, 64-62 (OT) L, 57-63 W, 62-57	1/7 1/11 1/18 1/21 1/24 1/26 1/29 2/1 2/4 2/9 2/12 2/18 2/22 2/25 3/1 3/4	Hartford at Maine Vermont New Hampshire at Boston University at UMBC at Binghamton Stony Brook Boston University at Hartford Maine at Vermont at New Hampshire at Stony Brook Binghamton UMBC	L, 52-60 L, 38-67 W, 62-58 L, 52-69 L, 41-48 L, 49-70 L, 46-68 L, 50-65 L, 53-70 L, 52-61 W, 65-62 L, 55-70 L, 71-80 L, 56-77 W, 63-55	2/26 3/1 3/5 2001 1/6 1/12 1/19 1/24 1/26 1/31 2/6 2/9 2/11 2/14 2/16 2/22 2/24	at Maine Vermont at Stony Brook -02 (0-16) at New Hampshire at Maine New Hampshire at Boston University at Northeastern Binghamton Stony Brook at Binghamton Vermont Hartford Maine Boston University at Hartford at Stony Brook	L, 45-79 L, 58-75 L, 68-80 L, 56-72 L, 58-88 L, 42-50 L, 71-77 (OT) L, 54-63 L, 54-63 L, 65-69 L, 68-74 L, 53-59 L, 61-80 L, 36-71 L, 58-70
1/9 1/12 1/16 1/18 1/20 1/23 1/28 1/30 2/1 2/4 2/7 2/11 2/16 2/19 2/26 3/1 2012- 1/2 1/5	at Vermont at Hartford at UMass Lowell Maine at Binghamton New Hampshire UMBC at Stony Brook Vermont UMass Lowell Hartford at UMBC at Maine Binghamton at New Hampshire Stony Brook	W, 69-52 W, 87-50 W, 84-56 W, 66-36 W, 88-47 W, 65-39 W, 66-51 W, 69-52 W, 93-47 W, 90-68 W, 56-46 W, 58-56 W, 86-35 W, 60-47 L, 56-66 W, 87-33 W, 72-47	1/10 1/13 1/16 1/19 1/22 1/24 1/28 1/30 2/6 2/10 2/13 2/15 2/18 2/21 2/24 2/17	at Vermont UMBC at Boston University at Stony Brook New Hampshire at Hartford Maine at Binghamton Vermont Stony Brook Boston University Binghamton at UMBC at New Hampshire Hartford at Maine -09 (3-13) at Binghamton	L, 57-62 L, 56-71 L, 37-46 L, 77-87 L, 36-59 L, 58-61 L, 60-65 L, 63-72 W, 59-52 (OT) L, 65-69 W, 65-51 L, 40-51 W, 64-62 (OT) L, 57-63 W, 62-57	1/7 1/11 1/18 1/21 1/26 1/29 2/1 2/4 2/9 2/12 2/18 2/22 2/25 3/1 3/4 2004-	Hartford at Maine Vermont New Hampshire at Boston University at UMBC at Binghamton Stony Brook Boston University at Hartford Maine at Vermont at New Hampshire at Stony Brook Binghamton UMBC	L, 52-60 L, 38-67 W, 62-58 L, 52-69 L, 41-48 L, 49-70 L, 46-68 L, 50-65 L, 53-70 L, 52-61 W, 65-62 L, 55-70 L, 71-80 L, 56-77 W, 63-55	2/26 3/1 3/5 2001 1/6 1/12 1/19 1/24 1/26 1/31 2/3 2/6 2/9 2/11 2/14 2/16 2/22 2/24	at Maine Vermont at Stony Brook -02 (0-16) at New Hampshire at Maine New Hampshire at Boston University at Northeastern Binghamton Stony Brook at Binghamton Vermont Hartford Maine Boston University at Hartford at Stony Brook at Vermont	L, 45-79 L, 58-75 L, 68-80 L, 56-72 L, 58-88 L, 42-50 L, 71-77 (OT) L, 54-63 L, 54-63 L, 65-69 L, 68-74 L, 53-59 L, 61-80 L, 36-71 L, 58-70 L, 55-77
1/9 1/12 1/16 1/18 1/20 1/23 1/28 1/30 2/1 2/4 2/7 2/11 2/16 2/19 2/26 3/1 2012- 1/2 1/5 1/12	at Vermont at Hartford at UMass Lowell Maine at Binghamton New Hampshire UMBC at Stony Brook Vermont UMass Lowell Hartford at UMBC at Maine Binghamton at New Hampshire Stony Brook	W, 69-52 W, 87-50 W, 84-56 W, 66-36 W, 88-47 W, 65-39 W, 66-51 W, 69-52 W, 93-47 W, 90-68 W, 56-46 W, 58-56 W, 86-35 W, 60-47 L, 56-66	1/10 1/13 1/16 1/19 1/22 1/24 1/28 1/30 2/6 2/10 2/13 2/15 2/18 2/21 2/24 2/17 2008 1/10 1/13 1/17	at Vermont UMBC at Boston University at Stony Brook New Hampshire at Hartford Maine at Binghamton Vermont Stony Brook Boston University Binghamton at UMBC at New Hampshire Hartford at Maine -09 (3-13) at Binghamton Maine Vermont at UMBC	L, 57-62 L, 56-71 L, 37-46 L, 77-87 L, 36-59 L, 58-61 L, 60-65 L, 63-72 W, 59-52 (OT) L, 65-69 W, 65-51 L, 40-51 W, 64-62 (OT) L, 57-63 W, 62-57	1/7 1/11 1/18 1/21 1/26 1/29 2/1 2/4 2/9 2/12 2/18 2/22 2/25 3/1 3/4 2004- 1/5 1/8	Hartford at Maine Vermont New Hampshire at Boston University at UMBC at Binghamton Stony Brook Boston University at Hartford Maine at Vermont at New Hampshire at Stony Brook Binghamton UMBC	L, 52-60 L, 38-67 W, 62-58 L, 52-69 L, 41-48 L, 49-70 L, 46-68 L, 50-65 L, 53-70 L, 52-61 W, 65-62 L, 55-70 L, 71-80 L, 56-77 W, 63-55 L, 43-53 W, 67-64 (OT)	2/26 3/1 3/5 2001 1/6 1/12 1/19 1/24 1/26 1/31 2/3 2/6 2/9 2/11 2/14 2/16 2/22 2/24	at Maine Vermont at Stony Brook -02 (0-16) at New Hampshire at Maine New Hampshire at Boston University at Northeastern Binghamton Stony Brook at Binghamton Vermont Hartford Maine Boston University at Hartford at Stony Brook at Vermont	L, 45-79 L, 58-75 L, 68-80 L, 56-72 L, 58-88 L, 42-50 L, 71-77 (OT) L, 54-63 L, 54-63 L, 65-69 L, 68-74 L, 53-59 L, 61-80 L, 36-71 L, 58-70 L, 55-77
1/9 1/12 1/16 1/18 1/20 1/23 1/28 1/30 2/1 2/4 2/7 2/11 2/16 2/19 2/26 3/1 2012- 1/2 1/5	at Vermont at Hartford at UMass Lowell Maine at Binghamton New Hampshire UMBC at Stony Brook Vermont UMass Lowell Hartford at UMBC at Maine Binghamton at New Hampshire Stony Brook	W, 69-52 W, 87-50 W, 84-56 W, 66-36 W, 88-47 W, 65-39 W, 66-51 W, 69-52 W, 93-47 W, 90-68 W, 56-46 W, 58-56 W, 86-35 W, 60-47 L, 56-66 W, 87-33 W, 72-47 W, 71-39	1/10 1/13 1/16 1/19 1/22 1/24 1/28 1/30 2/6 2/10 2/13 2/15 2/18 2/21 2/24 2/17 2008 1/10 1/13 1/17 1/21 1/24	at Vermont UMBC at Boston University at Stony Brook New Hampshire at Hartford Maine at Binghamton Vermont Stony Brook Boston University Binghamton at UMBC at New Hampshire Hartford at Maine -09 (3-13) at Binghamton Maine Vermont at UMBC at New Hampshire	L, 57-62 L, 56-71 L, 37-46 L, 77-87 L, 36-59 L, 58-61 L, 60-65 L, 63-72 W, 59-52 (OT) L, 65-69 W, 65-51 L, 40-51 W, 64-62 (OT) L, 57-63 W, 62-57	1/7 1/11 1/18 1/21 1/24 1/26 1/29 2/1 2/4 2/9 2/12 2/18 2/22 2/25 3/1 3/4 2004- 1/5 1/8 1/12 1/15 1/19	Hartford at Maine Vermont New Hampshire at Boston University at UMBC at Binghamton Stony Brook Boston University at Hartford Maine at Vermont at New Hampshire at Stony Brook Binghamton UMBC 05 (9-9) at New Hampshire at Northeastern Binghamton vs. Maine UMBC	L, 52-60 L, 38-67 W, 62-58 L, 52-69 L, 41-48 L, 49-70 L, 46-68 L, 50-65 L, 53-70 L, 52-61 W, 65-62 L, 55-70 L, 71-80 L, 56-77 W, 63-55 L, 43-53 W, 67-64 (OT) L, 47-57 L, 42-57 W, 52-46	2/26 3/1 3/5 2001 1/6 1/12 1/19 1/24 1/26 1/31 2/3 2/6 2/9 2/11 2/14 2/16 2/22 2/24	at Maine Vermont at Stony Brook -02 (0-16) at New Hampshire at Maine New Hampshire at Boston University at Northeastern Binghamton Stony Brook at Binghamton Vermont Hartford Maine Boston University at Hartford at Stony Brook at Vermont	L, 45-79 L, 58-75 L, 68-80 L, 56-72 L, 58-88 L, 42-50 L, 71-77 (OT) L, 54-63 L, 54-63 L, 65-69 L, 68-74 L, 53-59 L, 61-80 L, 36-71 L, 58-70 L, 55-77
1/9 1/12 1/16 1/18 1/20 1/23 1/28 1/30 2/1 2/4 2/7 2/11 2/16 2/19 2/26 3/1 2012- 1/2 1/5 1/12 1/16	at Vermont at Hartford at UMass Lowell Maine at Binghamton New Hampshire UMBC at Stony Brook Vermont UMass Lowell Hartford at UMBC at Maine Binghamton at New Hampshire Stony Brook	W, 69-52 W, 87-50 W, 84-56 W, 66-36 W, 88-47 W, 65-39 W, 66-51 W, 69-52 W, 93-47 W, 90-68 W, 56-46 W, 58-56 W, 86-35 W, 60-47 L, 56-66 W, 87-33 W, 72-47 W, 71-39 W, 78-43	1/10 1/13 1/16 1/19 1/22 1/24 1/28 1/30 2/6 2/10 2/13 2/15 2/18 2/21 2/24 2/17 2008 1/10 1/13 1/17 1/21 1/24 1/27	at Vermont UMBC at Boston University at Stony Brook New Hampshire at Hartford Maine at Binghamton Vermont Stony Brook Boston University Binghamton at UMBC at New Hampshire Hartford at Maine -09 (3-13) at Binghamton Maine Vermont at UMBC at New Hampshire Stony Brook	L, 57-62 L, 56-71 L, 37-46 L, 77-87 L, 36-59 L, 58-61 L, 60-65 L, 63-72 W, 59-52 (OT) L, 65-69 W, 65-51 L, 40-51 W, 64-62 (OT) L, 57-63 W, 62-57 L, 63-67 W, 70-44 L, 54-77 L, 63-76 L, 54-66 L, 54-66 L, 54-66	1/7 1/11 1/18 1/21 1/26 1/29 2/1 2/4 2/9 2/12 2/18 2/22 2/25 3/1 3/4 2004- 1/5 1/8 1/12 1/15 1/19 1/22	Hartford at Maine Vermont New Hampshire at Boston University at UMBC at Binghamton Stony Brook Boston University at Hartford Maine at Vermont at New Hampshire at Stony Brook Binghamton UMBC OF (9-9) at New Hampshire at Northeastern Binghamton vs. Maine UMBC Vermont	L, 52-60 L, 38-67 W, 62-58 L, 52-69 L, 41-48 L, 49-70 L, 46-68 L, 50-65 L, 53-70 L, 52-61 W, 65-62 L, 55-70 L, 71-80 L, 56-77 W, 63-55 L, 43-53 W, 67-64 (OT) L, 47-57 L, 42-57 W, 52-46 L, 56-68	2/26 3/1 3/5 2001 1/6 1/12 1/19 1/24 1/26 1/31 2/3 2/6 2/9 2/11 2/14 2/16 2/22 2/24	at Maine Vermont at Stony Brook -02 (0-16) at New Hampshire at Maine New Hampshire at Boston University at Northeastern Binghamton Stony Brook at Binghamton Vermont Hartford Maine Boston University at Hartford at Stony Brook at Vermont	L, 45-79 L, 58-75 L, 68-80 L, 56-72 L, 58-88 L, 42-50 L, 71-77 (OT) L, 54-63 L, 54-63 L, 65-69 L, 68-74 L, 53-59 L, 61-80 L, 36-71 L, 58-70 L, 55-77
1/9 1/12 1/16 1/18 1/20 1/23 1/28 1/30 2/1 2/4 2/7 2/11 2/16 2/19 2/26 3/1 2012- 1/2 1/5 1/12 1/16 1/19	at Vermont at Hartford at UMass Lowell Maine at Binghamton New Hampshire UMBC at Stony Brook Vermont UMass Lowell Hartford at UMBC at Maine Binghamton at New Hampshire Stony Brook	W, 69-52 W, 87-50 W, 84-56 W, 66-36 W, 88-47 W, 65-39 W, 66-51 W, 69-52 W, 93-47 W, 90-68 W, 56-46 W, 58-56 W, 86-35 W, 60-47 L, 56-66 W, 87-33 W, 72-47 W, 71-39 W, 78-43 W, 55-48 (OT)	1/10 1/13 1/16 1/19 1/22 1/24 1/28 1/30 2/6 2/10 2/13 2/15 2/18 2/21 2/24 2/17 2008 1/10 1/13 1/17 1/21 1/24 1/27 1/31	at Vermont UMBC at Boston University at Stony Brook New Hampshire at Hartford Maine at Binghamton Vermont Stony Brook Boston University Binghamton at UMBC at New Hampshire Hartford at Maine -09 (3-13) at Binghamton Maine Vermont at UMBC at UMBC at UMBC at New Hampshire Stony Brook at Hartford	L, 57-62 L, 56-71 L, 37-46 L, 77-87 L, 36-59 L, 58-61 L, 60-65 L, 63-72 W, 59-52 (OT) L, 65-69 W, 65-51 L, 40-51 W, 64-62 (OT) L, 57-63 W, 62-57 L, 63-67 W, 70-44 L, 54-77 L, 63-76 L, 54-66 L, 54-66 L, 56-64 L, 47-73	1/7 1/11 1/18 1/21 1/26 1/29 2/1 2/4 2/9 2/12 2/18 2/22 2/25 3/1 3/4 2004- 1/5 1/8 1/12 1/15 1/19 1/22 1/26	Hartford at Maine Vermont New Hampshire at Boston University at UMBC at Binghamton Stony Brook Boston University at Hartford Maine at Vermont at New Hampshire at Stony Brook Binghamton UMBC 105 (9-9) at New Hampshire at Northeastern Binghamton vs. Maine UMBC Vermont Hartford	L, 52-60 L, 38-67 W, 62-58 L, 52-69 L, 41-48 L, 49-70 L, 46-68 L, 50-65 L, 53-70 L, 52-61 W, 65-62 L, 55-70 L, 71-80 L, 56-77 W, 63-55 L, 43-53 W, 67-64 (OT) L, 47-57 L, 42-57 W, 52-46 L, 56-68 W, 64-56	2/26 3/1 3/5 2001 1/6 1/12 1/19 1/24 1/26 1/31 2/3 2/6 2/9 2/11 2/14 2/16 2/22 2/24	at Maine Vermont at Stony Brook -02 (0-16) at New Hampshire at Maine New Hampshire at Boston University at Northeastern Binghamton Stony Brook at Binghamton Vermont Hartford Maine Boston University at Hartford at Stony Brook at Vermont	L, 45-79 L, 58-75 L, 68-80 L, 56-72 L, 58-88 L, 42-50 L, 71-77 (OT) L, 54-63 L, 54-63 L, 65-69 L, 68-74 L, 53-59 L, 61-80 L, 36-71 L, 58-70 L, 55-77
1/9 1/12 1/16 1/18 1/20 1/23 1/28 1/30 2/1 2/4 2/7 2/11 2/16 2/19 2/26 3/1 2012- 1/5 1/12 1/16 1/19 1/23	at Vermont at Hartford at UMass Lowell Maine at Binghamton New Hampshire UMBC at Stony Brook Vermont UMass Lowell Hartford at UMBC at Maine Binghamton at New Hampshire Stony Brook **13 (16-0) at UMBC at Binghamton Maine New Hampshire Hartford Boston University	W, 69-52 W, 87-50 W, 84-56 W, 66-36 W, 88-47 W, 65-39 W, 66-51 W, 69-52 W, 93-47 W, 90-68 W, 56-46 W, 58-56 W, 86-35 W, 60-47 L, 56-66 W, 87-33 W, 72-47 W, 71-39 W, 78-43 W, 55-48 (OT) W, 70-57	1/10 1/13 1/16 1/19 1/22 1/24 1/28 1/30 2/6 2/10 2/13 2/15 2/18 2/21 2/24 2/17 2008 1/10 1/13 1/17 1/21 1/24 1/27 1/31 2/4	at Vermont UMBC at Boston University at Stony Brook New Hampshire at Hartford Maine at Binghamton Vermont Stony Brook Boston University Binghamton at UMBC at New Hampshire Hartford at Maine -09 (3-13) at Binghamton Maine Vermont at UMBC at New Hampshire Stony Brook at Hartford boston University	L, 57-62 L, 56-71 L, 37-46 L, 77-87 L, 36-59 L, 58-61 L, 60-65 L, 63-72 W, 59-52 (OT) L, 65-69 W, 65-51 L, 40-51 W, 64-62 (OT) L, 57-63 W, 62-57 L, 63-67 W, 70-44 L, 54-77 L, 63-76 L, 54-66 L, 56-64 L, 47-73 L, 48-78	1/7 1/11 1/18 1/21 1/26 1/29 2/1 2/4 2/9 2/12 2/18 2/22 2/25 3/1 3/4 2004- 1/5 1/8 1/12 1/15 1/19 1/22 1/26 1/29	Hartford at Maine Vermont New Hampshire at Boston University at UMBC at Binghamton Stony Brook Boston University at Hartford Maine at Vermont at New Hampshire at Stony Brook Binghamton UMBC 05 (9-9) at New Hampshire at Northeastern Binghamton vs. Maine UMBC Vermont Hartford Boston University	L, 52-60 L, 38-67 W, 62-58 L, 52-69 L, 41-48 L, 49-70 L, 46-68 L, 50-65 L, 53-70 L, 52-61 W, 65-62 L, 55-70 L, 71-80 L, 56-77 W, 63-55 L, 43-53 W, 67-64 (OT) L, 47-57 L, 42-57 U, 52-46 L, 56-68 W, 64-56 W, 64-56	2/26 3/1 3/5 2001 1/6 1/12 1/19 1/24 1/26 1/31 2/3 2/6 2/9 2/11 2/14 2/16 2/22 2/24	at Maine Vermont at Stony Brook -02 (0-16) at New Hampshire at Maine New Hampshire at Boston University at Northeastern Binghamton Stony Brook at Binghamton Vermont Hartford Maine Boston University at Hartford at Stony Brook at Vermont	L, 45-79 L, 58-75 L, 68-80 L, 56-72 L, 58-88 L, 42-50 L, 71-77 (OT) L, 54-63 L, 54-63 L, 65-69 L, 68-74 L, 53-59 L, 61-80 L, 36-71 L, 58-70 L, 55-77
1/9 1/12 1/16 1/18 1/20 1/23 1/28 1/30 2/1 2/4 2/7 2/11 2/16 2/19 2/26 3/1 2012- 1/2 1/5 1/12 1/16 1/19 1/23 1/26	at Vermont at Hartford at UMass Lowell Maine at Binghamton New Hampshire UMBC at Stony Brook Vermont UMass Lowell Hartford at UMBC at Maine Binghamton at New Hampshire Stony Brook **13 (16-0) at UMBC at Binghamton Maine New Hampshire Hartford Boston University Vermont	W, 69-52 W, 87-50 W, 84-56 W, 66-36 W, 88-47 W, 65-39 W, 66-51 W, 69-52 W, 93-47 W, 90-68 W, 56-46 W, 58-56 W, 86-35 W, 60-47 L, 56-66 W, 87-33 W, 72-47 W, 71-39 W, 78-43 W, 55-48 (OT) W, 70-57 W, 59-32	1/10 1/13 1/16 1/19 1/22 1/24 1/28 1/30 2/6 2/10 2/13 2/15 2/18 2/21 2/24 2/17 2008 1/10 1/13 1/17 1/21 1/24 1/27 1/31 2/4 2/7	at Vermont UMBC at Boston University at Stony Brook New Hampshire at Hartford Maine at Binghamton Vermont Stony Brook Boston University Binghamton at UMBC at New Hampshire Hartford at Maine -09 (3-13) at Binghamton Maine Vermont at UMBC at New Hampshire Hartford builded At Wermont at UMBC at New Hampshire Vermont at UMBC at New Hampshire Stony Brook at Hartford Boston University Binghamton	L, 57-62 L, 56-71 L, 37-46 L, 77-87 L, 36-59 L, 58-61 L, 60-65 L, 63-72 W, 59-52 (OT) L, 65-69 W, 65-51 L, 40-51 W, 64-62 (OT) L, 57-63 W, 62-57 L, 63-67 W, 70-44 L, 54-77 L, 63-76 L, 54-66 L, 54-66 L, 54-66 L, 47-73 L, 48-78 L, 63-66	1/7 1/118 1/21 1/24 1/26 1/29 2/1 2/4 2/9 2/12 2/18 2/22 2/25 3/1 3/4 2004- 1/5 1/8 1/12 1/15 1/19 1/22 1/26 1/29 2/2	Hartford at Maine Vermont New Hampshire at Boston University at UMBC at Binghamton Stony Brook Boston University at Hartford Maine at Vermont at New Hampshire at Stony Brook Binghamton UMBC 105 (9-9) at New Hampshire at Northeastern Binghamton vs. Maine UMBC Vermont Hartford Boston University at Stony Brook	L, 52-60 L, 38-67 W, 62-58 L, 52-69 L, 41-48 L, 49-70 L, 46-68 L, 50-65 L, 53-70 L, 52-61 W, 63-62 L, 55-70 L, 71-80 L, 56-77 W, 63-55 L, 43-53 W, 67-64 (OT) L, 47-57 L, 42-57 W, 52-46 L, 56-68 W, 64-56 W, 64-58 W, 76-73	2/26 3/1 3/5 2001 1/6 1/12 1/19 1/24 1/26 1/31 2/3 2/6 2/9 2/11 2/14 2/16 2/22 2/24	at Maine Vermont at Stony Brook -02 (0-16) at New Hampshire at Maine New Hampshire at Boston University at Northeastern Binghamton Stony Brook at Binghamton Vermont Hartford Maine Boston University at Hartford at Stony Brook at Vermont	L, 45-79 L, 58-75 L, 68-80 L, 56-72 L, 58-88 L, 42-50 L, 71-77 (OT) L, 54-63 L, 54-63 L, 65-69 L, 68-74 L, 53-59 L, 61-80 L, 36-71 L, 58-70 L, 55-77
1/9 1/12 1/16 1/18 1/20 1/23 1/28 1/30 2/1 2/4 2/7 2/11 2/16 2/19 2/26 3/1 2012- 1/2 1/16 1/19 1/23 1/26 1/30	at Vermont at Hartford at UMass Lowell Maine at Binghamton New Hampshire UMBC at Stony Brook Vermont UMass Lowell Hartford at UMBC at Maine Binghamton at New Hampshire Stony Brook -13 (16-0) at UMBC at Binghamton Maine New Hampshire Hartford Boston University Vermont at Stony Brook	W, 69-52 W, 87-50 W, 84-56 W, 66-36 W, 88-47 W, 65-39 W, 66-51 W, 69-52 W, 93-47 W, 90-68 W, 56-46 W, 58-56 W, 86-35 W, 60-47 L, 56-66 W, 87-33 W, 72-47 W, 71-39 W, 78-43 W, 55-48 (OT) W, 70-57 W, 59-32 W, 68-35	1/10 1/13 1/16 1/19 1/22 1/24 1/28 1/30 2/16 2/10 2/13 2/15 2/18 2/21 2/24 2/17 2008 1/10 1/13 1/17 1/21 1/24 1/27 1/31 2/4 2/7 2/14	at Vermont UMBC at Boston University at Stony Brook New Hampshire at Hartford Maine at Binghamton Vermont Stony Brook Boston University Binghamton at UMBC at New Hampshire Hartford at Maine -09 (3-13) at Binghamton Maine Vermont at UMBC at New Hampshire Hartford by Brook at Hartford at Hartford Boston University Binghamton at UMBC at New Hampshire Stony Brook at Hartford Boston University Binghamton at Vermont	L, 57-62 L, 56-71 L, 37-46 L, 77-87 L, 36-59 L, 58-61 L, 60-65 L, 63-72 W, 59-52 (OT) L, 65-69 W, 65-51 L, 40-51 W, 64-62 (OT) L, 57-63 W, 62-57 L, 63-67 W, 70-44 L, 54-77 L, 63-76 L, 54-66 L, 56-64 L, 47-73 L, 48-78 L, 48-78 L, 63-66 L, 32-48	1/7 1/11 1/18 1/21 1/24 1/26 1/29 2/1 2/4 2/9 2/12 2/18 2/22 2/25 3/1 3/4 2004- 1/5 1/8 1/12 1/15 1/19 1/22 1/26 1/29 2/2 2/5	Hartford at Maine Vermont New Hampshire at Boston University at UMBC at Binghamton Stony Brook Boston University at Hartford Maine at Vermont at New Hampshire at Stony Brook Binghamton UMBC O5 (9-9) at New Hampshire at Northeastern Binghamton vs. Maine UMBC Vermont Hartford Boston University at Stony Brook New Hampshire	L, 52-60 L, 38-67 W, 62-58 L, 52-69 L, 41-48 L, 49-70 L, 46-68 L, 50-65 L, 53-70 L, 52-61 W, 65-62 L, 71-80 L, 56-77 W, 63-55 L, 43-53 W, 67-64 (OT) L, 47-57 L, 42-57 W, 52-46 L, 56-68 W, 64-56 W, 64-58 W, 76-73 L, 61-71	2/26 3/1 3/5 2001 1/6 1/12 1/19 1/24 1/26 1/31 2/3 2/6 2/9 2/11 2/14 2/16 2/22 2/24	at Maine Vermont at Stony Brook -02 (0-16) at New Hampshire at Maine New Hampshire at Boston University at Northeastern Binghamton Stony Brook at Binghamton Vermont Hartford Maine Boston University at Hartford at Stony Brook at Vermont	L, 45-79 L, 58-75 L, 68-80 L, 56-72 L, 58-88 L, 42-50 L, 71-77 (OT) L, 54-63 L, 54-63 L, 65-69 L, 68-74 L, 53-59 L, 61-80 L, 36-71 L, 58-70 L, 55-77
1/9 1/12 1/16 1/18 1/20 1/23 1/28 1/30 2/1 2/4 2/7 2/11 2/16 2/19 2/26 3/1 2012 1/5 1/12 1/16 1/19 1/23 1/26 1/30 2/2	at Vermont at Hartford at UMass Lowell Maine at Binghamton New Hampshire UMBC at Stony Brook Vermont UMass Lowell Hartford at UMBC at Maine Binghamton at New Hampshire Stony Brook -13 (16-0) at UMBC at Binghamton Maine New Hampshire Hartford Boston University Vermont at Stony Brook Binghamton	W, 69-52 W, 87-50 W, 84-56 W, 66-36 W, 88-47 W, 65-39 W, 66-51 W, 69-52 W, 93-47 W, 90-68 W, 56-46 W, 58-56 W, 86-35 W, 60-47 L, 56-66 W, 87-33 W, 72-47 W, 71-39 W, 78-43 W, 55-48 (OT) W, 70-57 W, 59-32 W, 68-35 W, 69-41	1/10 1/13 1/16 1/19 1/22 1/24 1/28 1/30 2/6 2/10 2/13 2/15 2/18 2/21 2/24 2/17 2008 1/10 1/13 1/17 1/21 1/24 1/27 1/31 2/4 2/7 2/14 2/7	at Vermont UMBC at Boston University at Stony Brook New Hampshire at Hartford Maine at Binghamton Vermont Stony Brook Boston University Binghamton at UMBC at New Hampshire Hartford at Maine -09 (3-13) at Binghamton Maine Vermont at UMBC at New Hampshire Stony Brook at Hartford Boston University Binghamton Maine Vermont at UMBC at New Hampshire Stony Brook at Hartford Boston University Binghamton at Vermont at Maine	L, 57-62 L, 56-71 L, 37-46 L, 77-87 L, 36-59 L, 58-61 L, 60-65 L, 63-72 W, 59-52 (OT) L, 65-69 W, 65-51 L, 40-51 W, 64-62 (OT) L, 57-63 W, 70-44 L, 54-77 L, 63-76 L, 54-66 L, 56-64 L, 47-73 L, 48-78 L, 63-66 L, 32-48 L, 51-59	1/7 1/11 1/18 1/21 1/26 1/29 2/1 2/4 2/9 2/12 2/18 2/22 2/25 3/1 3/4 2004- 1/5 1/8 1/12 1/15 1/19 1/22 1/26 1/29 2/2 2/5 2/8	Hartford at Maine Vermont New Hampshire at Boston University at UMBC at Binghamton Stony Brook Boston University at Hartford Maine at Vermont at New Hampshire at Stony Brook Binghamton UMBC O5 (9-9) at New Hampshire at Northeastern Binghamton vs. Maine UMBC Vermont Hartford Boston University at Stony Brook New Hampshire at Binghamton	L, 52-60 L, 38-67 W, 62-58 L, 52-69 L, 41-48 L, 49-70 L, 46-68 L, 50-65 L, 53-70 L, 52-61 W, 65-62 L, 55-70 L, 71-80 L, 56-77 W, 63-55 L, 43-53 W, 67-64 (OT) L, 47-57 L, 42-57 W, 52-46 L, 56-68 W, 64-56 W, 64-56 W, 64-56 W, 64-57 L, 47-71 W, 50-49	2/26 3/1 3/5 2001 1/6 1/12 1/19 1/24 1/26 1/31 2/3 2/6 2/9 2/11 2/14 2/16 2/22 2/24	at Maine Vermont at Stony Brook -02 (0-16) at New Hampshire at Maine New Hampshire at Boston University at Northeastern Binghamton Stony Brook at Binghamton Vermont Hartford Maine Boston University at Hartford at Stony Brook at Vermont	L, 45-79 L, 58-75 L, 68-80 L, 56-72 L, 58-88 L, 42-50 L, 71-77 (OT) L, 54-63 L, 54-63 L, 65-69 L, 68-74 L, 53-59 L, 61-80 L, 36-71 L, 58-70 L, 55-77
1/9 1/12 1/16 1/18 1/20 1/23 1/28 1/30 2/1 2/4 2/7 2/11 2/16 2/19 2/26 3/1 2012- 1/2 1/16 1/19 1/23 1/26 1/30 2/2 2/6	at Vermont at Hartford at UMass Lowell Maine at Binghamton New Hampshire UMBC at Stony Brook Vermont UMass Lowell Hartford at UMBC at Maine Binghamton at New Hampshire Stony Brook -13 (16-0) at UMBC at Binghamton Maine New Hampshire Hartford Boston University Vermont at Stony Brook Binghamton UMBC	W, 69-52 W, 87-50 W, 84-56 W, 66-36 W, 88-47 W, 65-39 W, 66-51 W, 69-52 W, 93-47 W, 90-68 W, 56-46 W, 58-56 W, 86-35 W, 60-47 L, 56-66 W, 87-33 W, 72-47 W, 71-39 W, 78-43 W, 55-48 (OT) W, 70-57 W, 59-32 W, 68-35 W, 69-41 W, 85-41	1/10 1/13 1/16 1/19 1/22 1/24 1/28 1/30 2/6 2/10 2/13 2/15 2/18 2/21 2/24 2/17 2008 1/10 1/13 1/17 1/21 1/24 1/27 1/31 2/4 2/7 2/14 2/18 2/21	at Vermont UMBC at Boston University at Stony Brook New Hampshire at Hartford Maine at Binghamton Vermont Stony Brook Boston University Binghamton at UMBC at New Hampshire Hartford at Maine -09 (3-13) at Binghamton Maine Vermont at UMBC at New Hampshire Stony Brook at Hartford boston University Binghamton Addine Vermont at UMBC at New Hampshire Stony Brook at Hartford Boston University Binghamton at Vermont at Maine Hartford	L, 57-62 L, 56-71 L, 37-46 L, 77-87 L, 36-59 L, 58-61 L, 60-65 L, 63-72 W, 59-52 (OT) L, 65-69 W, 65-51 L, 40-51 W, 64-62 (OT) L, 57-63 W, 62-57 L, 63-67 W, 70-44 L, 54-77 L, 63-76 L, 54-66 L, 56-64 L, 47-73 L, 48-78 L, 63-66 L, 32-48 L, 51-59 L, 51-83	1/7 1/11 1/18 1/21 1/26 1/29 2/1 2/4 2/9 2/12 2/18 2/22 2/15 3/4 2004- 1/5 1/19 1/22 1/26 1/29 2/2 2/5 2/8 2/12	Hartford at Maine Vermont New Hampshire at Boston University at UMBC at Binghamton Stony Brook Boston University at Hartford Maine at Vermont at New Hampshire at Stony Brook Binghamton UMBC O5 (9-9) at New Hampshire at Northeastern Binghamton vs. Maine UMBC Vermont Hartford Boston University at Stony Brook New Hampshire at Binghamton Vs. Maine UMBC Vermont Hartford Boston University at Stony Brook New Hampshire at Binghamton Maine	L, 52-60 L, 38-67 W, 62-58 L, 52-69 L, 41-48 L, 49-70 L, 46-68 L, 50-65 L, 53-70 L, 52-61 W, 65-62 L, 55-70 L, 71-80 L, 56-77 W, 63-55 L, 43-53 W, 67-64 (OT) L, 47-57 L, 42-57 W, 52-46 L, 56-68 W, 64-56 W, 64-58 W, 76-73 L, 61-71 W, 50-49 L, 58-67	2/26 3/1 3/5 2001 1/6 1/12 1/19 1/24 1/26 1/31 2/3 2/6 2/9 2/11 2/14 2/16 2/22 2/24	at Maine Vermont at Stony Brook -02 (0-16) at New Hampshire at Maine New Hampshire at Boston University at Northeastern Binghamton Stony Brook at Binghamton Vermont Hartford Maine Boston University at Hartford at Stony Brook at Vermont	L, 45-79 L, 58-75 L, 68-80 L, 56-72 L, 58-88 L, 42-50 L, 71-77 (OT) L, 54-63 L, 54-63 L, 65-69 L, 68-74 L, 53-59 L, 61-80 L, 36-71 L, 58-70 L, 55-77
1/9 1/12 1/16 1/18 1/20 1/23 1/28 1/30 2/1 2/4 2/7 2/11 2/16 2/19 2/26 3/1 2012 1/5 1/12 1/16 1/19 1/23 1/26 1/30 2/2 2/6 2/8	at Vermont at Hartford at UMass Lowell Maine at Binghamton New Hampshire UMBC at Stony Brook Vermont UMass Lowell Hartford at UMBC at Maine Binghamton at New Hampshire Stony Brook **13 (16-0) at UMBC at Binghamton Maine New Hampshire Hartford Boston University Vermont at Stony Brook Binghamton UMBC at Maine UMBC at Maine	W, 69-52 W, 87-50 W, 84-56 W, 66-36 W, 88-47 W, 65-39 W, 66-51 W, 69-52 W, 93-47 W, 90-68 W, 56-46 W, 58-56 W, 86-35 W, 60-47 L, 56-66 W, 87-33 W, 72-47 W, 71-39 W, 78-43 W, 55-48 (OT) W, 70-57 W, 59-32 W, 68-35 W, 69-41 W, 85-41 W, 86-54	1/10 1/13 1/16 1/19 1/22 1/24 1/28 1/30 2/6 2/10 2/13 2/15 2/18 2/21 2/24 2/17 2008 1/10 1/13 1/17 1/21 1/24 1/27 1/31 2/4 2/7 2/14 2/18 2/21 2/25	at Vermont UMBC at Boston University at Stony Brook New Hampshire at Hartford Maine at Binghamton Vermont Stony Brook Boston University Binghamton at UMBC at New Hampshire Hartford at Maine -09 (3-13) at Binghamton Maine Vermont at UMBC at New Hampshire Stony Brook at Hartford at UMBC at New Hampshire Stony Brook at Hartford Boston University Binghamton at Vermont at VMBC at New Hampshire Stony Brook at Hartford Boston University Binghamton at Vermont at Maine Hartford UMBC	L, 57-62 L, 56-71 L, 37-46 L, 77-87 L, 36-59 L, 58-61 L, 60-65 L, 63-72 W, 59-52 (OT) L, 65-69 W, 65-51 L, 40-51 W, 64-62 (OT) L, 57-63 W, 62-57 L, 63-67 W, 70-44 L, 54-77 L, 63-76 L, 54-66 L, 54-66 L, 54-66 L, 54-66 L, 47-73 L, 48-78 L, 63-66 L, 32-48 L, 51-59 L, 51-83 W, 92-80	1/7 1/11 1/18 1/21 1/26 1/29 2/1 2/4 2/9 2/12 2/18 2/22 2/25 3/1 3/4 2004- 1/5 1/8 1/12 1/15 1/19 1/22 1/26 1/29 2/2 2/5 2/8 2/12 2/16	Hartford at Maine Vermont New Hampshire at Boston University at UMBC at Binghamton Stony Brook Boston University at Hartford Maine at Vermont at New Hampshire at Stony Brook Binghamton UMBC OF (9-9) at New Hampshire at Northeastern Binghamton vs. Maine UMBC Vermont Hartford Boston University at Stony Brook New Hampshire at Tony Brook New Hampshire at Binghamton Maine at Vermont Maine at Vermont	L, 52-60 L, 38-67 W, 62-58 L, 52-69 L, 41-48 L, 49-70 L, 46-68 L, 50-65 L, 53-70 L, 52-61 W, 65-62 L, 55-70 L, 71-80 L, 56-77 W, 63-55 L, 43-53 W, 67-64 (OT) L, 47-57 L, 42-57 W, 52-46 L, 56-68 W, 64-56 W, 64-58 W, 76-73 L, 61-71 W, 50-49 L, 58-67 L, 72-90	2/26 3/1 3/5 2001 1/6 1/12 1/19 1/24 1/26 1/31 2/3 2/6 2/9 2/11 2/14 2/16 2/22 2/24	at Maine Vermont at Stony Brook -02 (0-16) at New Hampshire at Maine New Hampshire at Boston University at Northeastern Binghamton Stony Brook at Binghamton Vermont Hartford Maine Boston University at Hartford at Stony Brook at Vermont	L, 45-79 L, 58-75 L, 68-80 L, 56-72 L, 58-88 L, 42-50 L, 71-77 (OT) L, 54-63 L, 54-63 L, 65-69 L, 68-74 L, 53-59 L, 61-80 L, 36-71 L, 58-70 L, 55-77
1/9 1/12 1/16 1/18 1/20 1/23 1/28 1/30 2/1 2/4 2/7 2/11 2/16 2/19 2/26 3/1 2012- 1/5 1/12 1/16 1/19 1/23 1/26 1/30 2/2 2/6 2/8 2/17	at Vermont at Hartford at UMass Lowell Maine at Binghamton New Hampshire UMBC at Stony Brook Vermont UMass Lowell Hartford at UMBC at Maine Binghamton at New Hampshire Stony Brook **13 (16-0) at UMBC at Binghamton Maine New Hampshire Hartford Boston University Vermont at Stony Brook Binghamton UMBC at Maine at Hartford	W, 69-52 W, 87-50 W, 84-56 W, 66-36 W, 88-47 W, 65-39 W, 66-51 W, 69-52 W, 93-47 W, 90-68 W, 56-46 W, 58-56 W, 86-35 W, 60-47 L, 56-66 W, 87-33 W, 72-47 W, 71-39 W, 78-43 W, 55-48 (OT) W, 70-57 W, 59-32 W, 68-35 W, 69-41 W, 86-54 W, 86-54 W, 86-54 W, 69-55	1/10 1/13 1/16 1/19 1/22 1/24 1/28 1/30 2/6 2/10 2/13 2/15 2/18 2/21 2/24 2/17 2008 1/10 1/13 1/17 1/21 1/24 1/27 1/31 2/4 2/7 2/14 2/18 2/21 2/25 2/28	at Vermont UMBC at Boston University at Stony Brook New Hampshire at Hartford Maine at Binghamton Vermont Stony Brook Boston University Binghamton at UMBC at New Hampshire Hartford at Maine -09 (3-13) at Binghamton Maine Vermont at UMBC at New Hampshire Stony Brook at Hartford at Maine Vermont at UMBC at New Hampshire Stony Brook at Hartford Boston University Binghamton at Vermont at Maine Hartford UMBC New Hampshire	L, 57-62 L, 56-71 L, 37-46 L, 77-87 L, 36-59 L, 58-61 L, 60-65 L, 63-72 W, 59-52 (OT) L, 65-69 W, 65-51 L, 40-51 W, 64-62 (OT) L, 57-63 W, 62-57 L, 63-67 W, 70-44 L, 54-77 L, 63-76 L, 54-66 L, 56-64 L, 47-73 L, 48-78 L, 63-66 L, 32-48 L, 51-59 L, 51-83 W, 92-80 L, 62-66	1/7 1/11 1/18 1/21 1/24 1/26 1/29 2/1 2/9 2/12 2/18 2/22 2/25 3/1 3/4 2004- 1/5 1/19 1/22 1/26 1/29 2/2 2/5 2/8 2/12 2/16 2/19	Hartford at Maine Vermont New Hampshire at Boston University at UMBC at Binghamton Stony Brook Boston University at Hartford Maine at Vermont at New Hampshire at Stony Brook Binghamton UMBC 05 (9-9) at New Hampshire at Northeastern Binghamton vs. Maine UMBC Vermont Hartford Boston University at Stony Brook New Hampshire at Binghamton vs. Maine UMBC Vermont Hartford Boston University at Stony Brook New Hampshire at Binghamton Maine at Vermont Hattford	L, 52-60 L, 38-67 W, 62-58 L, 52-69 L, 41-48 L, 49-70 L, 46-68 L, 50-65 L, 53-70 L, 52-61 W, 65-62 L, 55-70 L, 71-80 L, 56-77 W, 63-55 L, 43-53 W, 67-64 (OT) L, 47-57 L, 42-57 W, 52-46 L, 56-68 W, 64-56 W, 64-58 W, 76-73 L, 61-71 W, 50-49 L, 58-67 L, 72-90 L, 53-69	2/26 3/1 3/5 2001 1/6 1/12 1/19 1/24 1/26 1/31 2/3 2/6 2/9 2/11 2/14 2/16 2/22 2/24	at Maine Vermont at Stony Brook -02 (0-16) at New Hampshire at Maine New Hampshire at Boston University at Northeastern Binghamton Stony Brook at Binghamton Vermont Hartford Maine Boston University at Hartford at Stony Brook at Vermont	L, 45-79 L, 58-75 L, 68-80 L, 56-72 L, 58-88 L, 42-50 L, 71-77 (OT) L, 54-63 L, 54-63 L, 65-69 L, 68-74 L, 53-59 L, 61-80 L, 36-71 L, 58-70 L, 55-77
1/9 1/12 1/16 1/18 1/20 1/23 1/28 1/30 2/1 2/4 2/7 2/11 2/16 2/19 2/26 3/1 2012: 1/2 1/5 1/12 1/16 1/19 1/23 1/26 1/30 2/2 2/6 2/8 2/17 2/21	at Vermont at Hartford at UMass Lowell Maine at Binghamton New Hampshire UMBC at Stony Brook Vermont UMass Lowell Hartford at UMBC at Maine Binghamton at New Hampshire Stony Brook -13 (16-0) at UMBC at Binghamton Maine New Hampshire Hartford Boston University Vermont at Stony Brook Binghamton UMBC at Maine at Hartford Boston University	W, 69-52 W, 87-50 W, 84-56 W, 66-36 W, 88-47 W, 65-39 W, 66-51 W, 69-52 W, 93-47 W, 90-68 W, 56-46 W, 58-56 W, 86-35 W, 60-47 L, 56-66 W, 87-33 W, 72-47 W, 71-39 W, 78-43 W, 55-48 (OT) W, 70-57 W, 59-32 W, 68-35 W, 69-41 W, 86-54 W, 69-55 W, 79-72	1/10 1/13 1/16 1/19 1/22 1/24 1/28 1/30 2/6 2/10 2/13 2/15 2/18 2/21 2/24 2/17 2008 1/10 1/13 1/17 1/21 1/24 1/27 1/31 2/4 2/7 2/14 2/18 2/21 2/25 2/28 3/4	at Vermont UMBC at Boston University at Stony Brook New Hampshire at Hartford Maine at Binghamton Vermont Stony Brook Boston University Binghamton at UMBC at New Hampshire Hartford at Maine -09 (3-13) at Binghamton Maine Vermont at UMBC at New Hampshire Stony Brook at Hartford at Hartford Boston University Binghamton at UMBC at New Hampshire Stony Brook at Hartford Boston University Binghamton at Vermont at Waine Hartford UMBC New Hampshire at Stony Brook	L, 57-62 L, 56-71 L, 37-46 L, 77-87 L, 36-59 L, 58-61 L, 60-65 L, 63-72 W, 59-52 (OT) L, 65-69 W, 65-51 L, 40-51 W, 64-62 (OT) L, 57-63 W, 62-57 L, 63-67 W, 70-44 L, 54-77 L, 63-76 L, 54-66 L, 56-64 L, 47-73 L, 48-78 L, 63-66 L, 32-48 L, 51-59 L, 51-59 L, 51-83 W, 92-80 L, 62-66 W, 57-40	1/7 1/11 1/18 1/21 1/24 1/26 1/29 2/1 2/4 2/9 2/12 2/18 2/22 2/25 3/1 3/4 2004- 1/5 1/8 1/12 1/15 1/19 1/22 1/26 1/29 2/2 2/5 2/8 2/12 2/16 2/19 2/23	Hartford at Maine Vermont New Hampshire at Boston University at UMBC at Binghamton Stony Brook Boston University at Hartford Maine at Vermont at New Hampshire at Stony Brook Binghamton UMBC O5 (9-9) at New Hampshire at Northeastern Binghamton vs. Maine UMBC Vermont Hartford Boston University at Stony Brook New Hampshire at Binghamton Maine at Vermont at UMBC Stony Brook	L, 52-60 L, 38-67 W, 62-58 L, 52-69 L, 41-48 L, 49-70 L, 46-68 L, 50-65 L, 53-70 L, 52-61 W, 65-62 L, 55-70 L, 71-80 L, 56-77 W, 63-55 L, 43-53 W, 67-64 (OT) L, 47-57 L, 42-57 W, 52-46 L, 56-68 W, 64-56 W, 64-58 W, 76-73 L, 61-71 W, 50-49 L, 58-67 L, 72-90 L, 53-69 W, 81-60	2/26 3/1 3/5 2001 1/6 1/12 1/19 1/24 1/26 1/31 2/3 2/6 2/9 2/11 2/14 2/16 2/22 2/24	at Maine Vermont at Stony Brook -02 (0-16) at New Hampshire at Maine New Hampshire at Boston University at Northeastern Binghamton Stony Brook at Binghamton Vermont Hartford Maine Boston University at Hartford at Stony Brook at Vermont	L, 45-79 L, 58-75 L, 68-80 L, 56-72 L, 58-88 L, 42-50 L, 71-77 (OT) L, 54-63 L, 54-63 L, 65-69 L, 68-74 L, 53-59 L, 61-80 L, 36-71 L, 58-70 L, 55-77
1/9 1/12 1/16 1/18 1/20 1/23 1/28 1/30 2/1 2/4 2/7 2/11 2/16 2/19 2/26 3/1 2012 1/5 1/12 1/16 1/19 1/23 1/26 2/6 2/8 2/17 2/21 2/2 2/6 2/8 2/17 2/21	at Vermont at Hartford at UMass Lowell Maine at Binghamton New Hampshire UMBC at Stony Brook Vermont UMass Lowell Hartford at UMBC at Maine Binghamton at New Hampshire Stony Brook **13 (16-0) at UMBC at Binghamton Maine New Hampshire Hartford Boston University Vermont at Stony Brook Binghamton UMBC at Maine at Hartford Boston University at Vermont	W, 69-52 W, 87-50 W, 84-56 W, 66-36 W, 88-47 W, 65-39 W, 66-51 W, 69-52 W, 93-47 W, 90-68 W, 56-46 W, 58-56 W, 86-35 W, 60-47 L, 56-66 W, 87-33 W, 72-47 W, 71-39 W, 78-43 W, 55-48 (OT) W, 70-57 W, 59-32 W, 68-35 W, 69-41 W, 85-41 W, 86-54 W, 86-54 W, 86-54 W, 79-72 W, 68-52	1/10 1/13 1/16 1/19 1/22 1/24 1/28 1/30 2/6 2/10 2/13 2/15 2/18 2/21 2/24 2/17 2008 1/10 1/13 1/17 1/21 1/24 1/27 1/31 2/4 2/7 2/14 2/18 2/21 2/25 2/28	at Vermont UMBC at Boston University at Stony Brook New Hampshire at Hartford Maine at Binghamton Vermont Stony Brook Boston University Binghamton at UMBC at New Hampshire Hartford at Maine -09 (3-13) at Binghamton Maine Vermont at UMBC at New Hampshire Stony Brook at Hartford at Maine Vermont at UMBC at New Hampshire Stony Brook at Hartford Boston University Binghamton at Vermont at Maine Hartford UMBC New Hampshire	L, 57-62 L, 56-71 L, 37-46 L, 77-87 L, 36-59 L, 58-61 L, 60-65 L, 63-72 W, 59-52 (OT) L, 65-69 W, 65-51 L, 40-51 W, 64-62 (OT) L, 57-63 W, 62-57 L, 63-67 W, 70-44 L, 54-77 L, 63-76 L, 54-66 L, 56-64 L, 47-73 L, 48-78 L, 63-66 L, 32-48 L, 51-59 L, 51-83 W, 92-80 L, 62-66 W, 57-40	1/7 1/11 1/18 1/21 1/24 1/26 1/29 2/1 2/9 2/12 2/18 2/22 2/25 3/1 3/4 2004- 1/5 1/19 1/22 1/26 1/29 2/2 2/5 2/8 2/12 2/16 2/19	Hartford at Maine Vermont New Hampshire at Boston University at UMBC at Binghamton Stony Brook Boston University at Hartford Maine at Vermont at New Hampshire at Stony Brook Binghamton UMBC 05 (9-9) at New Hampshire at Northeastern Binghamton vs. Maine UMBC Vermont Hartford Boston University at Stony Brook New Hampshire at Binghamton vs. Maine UMBC Vermont Hartford Boston University at Stony Brook New Hampshire at Binghamton Maine at Vermont Hattford	L, 52-60 L, 38-67 W, 62-58 L, 52-69 L, 41-48 L, 49-70 L, 46-68 L, 50-65 L, 53-70 L, 52-61 W, 65-62 L, 55-70 L, 71-80 L, 56-77 W, 63-55 L, 43-53 W, 67-64 (OT) L, 47-57 L, 42-57 W, 52-46 L, 56-68 W, 64-56 W, 64-56 W, 64-56 W, 64-56 L, 56-68 W, 64-56 U, 64-71 U, 50-49 L, 58-67 L, 72-90 L, 53-69 U, 81-60 U, 78-68	2/26 3/1 3/5 2001 1/6 1/12 1/19 1/24 1/26 1/31 2/3 2/6 2/9 2/11 2/14 2/16 2/22 2/24	at Maine Vermont at Stony Brook -02 (0-16) at New Hampshire at Maine New Hampshire at Boston University at Northeastern Binghamton Stony Brook at Binghamton Vermont Hartford Maine Boston University at Hartford at Stony Brook at Vermont	L, 45-79 L, 58-75 L, 68-80 L, 56-72 L, 58-88 L, 42-50 L, 71-77 (OT) L, 54-63 L, 54-63 L, 65-69 L, 68-74 L, 53-59 L, 61-80 L, 36-71 L, 58-70 L, 55-77

INDIVIDUAL HONORS =====

		AMERICA EAST		
MAJOR AWARDS (17 TOTAL: 13 PLAYER, 4 COACH)	Tiana-Jo (Carter, 2014-15	Feb. 11 Feb. 25	Shereesha Richards (Rookie) Lindsey Lowrie (Player)
PLAYER OF THE YEAR	Julie Fors	a Richards, 2012-13 ter, 2009-10	Mar. 4	Megan Craig (Player) Shereesha Richards (Rookie)
Shereesha Richards, 2015-16		enry, 2009-10	2011 12	
Shereesha Richards, 2014-15	Janea Aik	en, 2007-08	2011-12 Nov. 14	Julio Forstor (Playor)
Shereesha Richards, 2013-14 Ebone Henry (Co-Player), 2012-13	ALI-TOLI	RNAMENT TEAM SELECTIONS	Dec. 5	Julie Forster (Player) Cassandra Callaway (Player)
Ebone Herri y (co-r rayer), 2012-13		Shereesha Richards, Imani Tate	Feb. 13	Ebone Henry (Player)
DEFENSIVE PLAYER OF THE YEAR Shereesha Richards (Co-Defensive), 2014-15		utstanding Performer: Sheeresha Richards	Feb. 27	Megan Craig (Rookie)
Ebone Henry, 2012-13	2014-15:	Shereesha Richards, Sarah Royals, Imani	2010-11	
Ebone Henry, 2011-12	Tate		Nov. 15	Ebone Henry (Player)
Ebone Henry, 2010-11		utstanding Performer: Shereesha Richards	Dec. 6	Julie Forster (Player)
SIXTH PLAYER OF THE YEAR		Megan Craig, Shereesha Richards	2009-10	(5 1:)
Tiana-Jo Carter, 2015-16	Most O	utstanding Performer: Shereesha Richards	Dec. 21	Keyana Williams (Rookie)
Imani Tate, 2014-15	2012-13-	Megan Craig, Julie Forster, Ebone Henry,	Feb. 15 Feb. 22	Ebone Henry (Rookie) Charity Iromuanya (Player)
ROOKIE OF THE YEAR	Lindsey L		160.22	Julie Forster (Rookie)
Shereesha Richards (Co-Rookie), 2012-13		utstanding Performer: Megan Craig	Mar. 1	Ebone Henry (Rookie)
SCHOLAR-ATHLETE OF THE YEAR		Erin Brown, Cassandra Callaway, Julie	2007-08	Cia Candors (Player)
Julie Forster, 2012-13 Cara Caffell, 2001-02		bone Henry utstanding Perfomer: Ebone Henry	Feb. 11	Gia Sanders (Player) Janea Aiken (Rookie)
Cara Carrell, 2001-02	101031 01	atstanding renomer. Ebone hemy	2006-07	Janea Aiken (Nookie)
COACH OF THE YEAR	2003-04:	Alicia Learn	Nov. 12	Britney McGee (Rookie)
Katie Abrahamson-Henderson, 2013-14			Feb. 25	Charity Iromuanya (Rookie)
Katie Abrahamson-Henderson, 2012-13	PLAYER (OF THE WEEK		
Katie Abrahamson-Henderson, 2011-12	2015-16		2005-06	
Trisha Patterson, 2007-08	Nov. 23	Imani Tate (Player)	Feb. 13	Sherri Mikus (Player)
ALL-CONFERENCE SELECTIONS (25 TOTAL)	Dec. 7 Dec. 14	Shereesha Richards (Player) Imani Tate (Player)	2004-05	
First Team (12 Total)	Dec. 14	Shereesha Richards (Player)	Nov. 28	Maree Jones (Player)
Shereesha Richards, 2013-14, 2014-15, 2015-16	Jan. 2	Shereesha Richards (Player)	Jan. 23	Jen Schumacher (Player)
Imani Tate, 2015-16	Jan. 9	Shereesha Richards (Player)	Jan. 30	Danielle Hutcheson (Player)
Megan Craig, 2013-14	Jan. 16	Shereesha Richards (Player)	Feb. 27	Danielle Hutcheson (Player)
Julie Forster, 2012-13	Feb. 29	Imani Tate (Player)		
Ebone Henry, 2012-13, 2011-12, 2010-11, 2009-10 Danielle Hutcheson, 2004-05, 2003-04	2014-15		2003-04	Alicia Learn (Player)
Danielle Hutcheson, 2004-05, 2003-04	Nov. 17	Shereesha Richards (Player)	Dec. 14 Feb. 8	Danielle Hutcheson (Player)
Second Team (Six Total)	Dec. 1	Imani Tate (Player)	Feb. 22	Danielle Hutcheson (Player)
Zakiya Saunders, 2015-16	Jan. 5	Shereesha Richards (Player)		zamene matemesen (mayen)
Imani Tate, 2014-15	Jan. 12	Shereesha Richards (Player)	2002-03	
Julie Forster, 2011-12	Jan. 26	Shereesha Richards (Player)	Dec. 22	Sarah Sweetland (Player)
Gia Sanders, 2007-08	Feb. 9	Shereesha Richards (Player)	Jan. 26	Danielle Hutcheson (Player)
Danielle Hutcheson, 2002-03 Jess McGinlay, 2002-03	Feb. 16	Shereesha Richards (Player) Tiana-Jo Carter (Rookie)	2001-02	
Jess McGillay, 2002-05	Mar. 2	Imani Tate (Player)	Dec. 2	Danielle Hutcheson (Rookie)
Third Team (Seven Total)		mam race (mayer)	Dec. 9	Becky Ayers (Rookie)
Sarah Royals, 2014-15	2013-14			
Tammy Phillip, 2013-14	Nov. 11	Shereesha Richards (Player)		E WEEKLY AWARD LEADERS
Megan Craig, 2012-13	Nov. 18	Shereesha Richards (Player)	Name	Player Rookie T
Lindsey Lowrie, 2012-13 Julie Forster, 2010-11	Nov. 25 Dec. 9	Shereesha Richards (Player) Shereesha Richards (Player)		a Richards (2012-16) 20 7 27 enry (2009-13) 5 2 7
Charity Iromuanya, 2009-10	Dec. 9	Shereesha Richards (Player)		Hutcheson (2001-05) 5 1 6
Kristin Higy, 2007-08	Dec. 23	Shereesha Richards (Player)		e (2013-pres.) 5 0 5
14.154.1.1.1877 2007 00	Jan. 6	Megan Craig (Player)		raig (2011-14) 4 1 5
ALL-DEFENSIVE TEAM SELECTIONS (16 TOTAL)	Jan. 13	Shereesha Richards (Player)	Julie Fors	ter (2009-13) 2 1 3
Shereesha Richards, 2013-14, 2014-15, 2015-16	Jan. 20	Shereesha Richards (Player)		
Imani Tate, 2015-16	Jan. 27	Shereesha Richards (Player)		
Megan Craig, 2013-14	Feb. 10	Megan Craig (Player)		
Tammy Phillip, 2013-14 Julie Forster, 2012-13, 2011-12, 2010-11	2012-13			
Ebone Henry, 2012-13, 2011-12, 2010-11, 2009-10	Nov. 26	Megan Craig (Player)		
Charity Iromuanya, 2009-10	Dec. 10	Shereesha Richards (Rookie)		
Gia Sanders, 2007-08, 2006-07	Dec. 17	Shereesha Richards (Rookie)		
	Dec. 24	Ebone Henry (Player)		
ALL-ACADEMIC TEAM SELECTIONS (FIVE TOTAL)	. –	Shereesha Richards (Rookie)		
Cassandra Edwards, 2015-16	Jan. 7	Shereesha Richards (Rookie)		
Sarah Royals, 2013-14 Julie Forster, 2012-13, 2011-12, 2010-11	Jan. 14 Jan. 28	Shereesha Richards (Rookie) Ebone Henry (Player)		
Julie Forster, 2012-13, 2011-12, 2010-11 Gia Sandare, 2007-09	Jd11. 28	Ebone Henry (Player)		

Gia Sanders, 2007-08

Ebone Henry (Player)

=== SEASON-BY-SEASON RECORDS

YEAR	СОАСН	WON	LOST	PCT.
1964-65	Claudette Delamater	7	6	.538
1965-66	Leonia Rhenish	3	6	.333
1966-67	Leonia Rhenish	0	10	.000
1967-68	Barbara Jordan	7	6	.538
1968-69	Barbara Jordan	3	5	.375
1969-70	Barbara Palm	6	3	.667
1970-71	Barbara Palm	7	5	.583
1971-72	Barbara Palm	5	5	.500
NCAA Division III				
1972-73	Barbara Palm	4	6	.400
1973-74	Barbara Palm	5	4	.556
1974-75	Barbara Palm	3	9	.250
1975-76	Barbara Palm	2	11	.154
1976-77	Karen Cunningham	1	13	.071
1977-78	Johnetta Hill	2	12	.143
1978-79	Johnetta Hill	0	12	.000
1979-80	Amy Kidder	6	14	.300
1980-81	Amy Kidder	7	14	.333
1981-82	Amy Kidder	8	12	.400
1982-83	Mari Warner	14	6	.700
1983-84	Mari Warner	15	10	.600
1984-85	Mari Warner	23	4	.852
1985-86	Mari Warner	26	4	.867
1986-87	Mari Warner	19	5	.792
1987-88	Mari Warner	17	7	.708
1988-89	Mari Warner	15	9	.625
1989-90	Mari Warner	13	12	.520
1990-91	Mari Warner	10	14	.417
1991-92	Mari Warner	22	5	.815
1992-93	Mari Warner	14	9	.609
1993-94	Mari Warner	15	9	.625
1994-95	Mari Warner	16	9	.640
NCAA Division II				
1995-96	Mari Warner	13	14	.481
1996-97	Mari Warner	19	9	.679
1997-98	Mari Warner	14	13	.520
1998-99	Mari Warner	13	14	.481
NCAA Division I				
1999-00	Mari Warner	12	15	.444
2000-01	Mari Warner	5	22	.185
2001-02	Mari Warner	4	23	.148
2002-03	Trina Patterson	9	18	.333
2003-04	Trina Patterson	13	16	.448
2004-05	Trina Patterson	14	14	.500
2005-06	Trina Patterson	7	21	.250
2006-07	Trina Patterson	9	22	.290
2007-08	Trina Patterson	13	18	.419
2008-09	Trina Patterson	6	25	.193
2009-10	Trina Patterson	11	19	.367
2010-11	Katie Abrahamson-Henderson	16	14	.533
2011-12	Katie Abrahamson-Henderson	23	10	.697
2012-13	Katie Abrahamson-Henderson	27	4	.870
2013-14	Katie Abrahamson-Henderson	28	5	.848
2014-15	Katie Abrahamson-Henderson	24	9	.727
2015-16	Katie Abrahamson-Henderson	28	5	.848
TOTAL RECORD		603	565	.516
DIVISION I RECORD		249	260	.489







INDIVIDUAL RECORDS ====

POINTS SCORED											
Game:	41	Shereesha Richards (vs. UML, 2-25-16) Shereesha Richards (vs. UC Davis, 12-18-15) Shereesha Richards (@ Vermont, 1-9-14)									
Half:	27	Shereesha Richards (@ Vermont, 1-9-14)									
Season:	749	Shereesha Richards (15-16)									
Senior:	749	Shereesha Richards (15-16)									
Junior:	694	Shereesha Richards (14-15)									
Sophomore:	659	Shereesha Richards (14-15)									
Freshman:	323	Ebone Henry (09-10)									
Career:	2,417	Shereesha Richards (12-16)									
Season Avg.:	23.4	Shereesha Richards (15-16)									
Career Avg.:	18.8	Shereesha Richards (12-16)									
20 pt. + Games:	61	Shereesha Richards (12-16)									
30 pt. + Games:	16	Shereesha Richards (12-16)									
Double-Doubles:											
(season)	13	Shereesha Richards (13-14)									
(career)	37	Shereesha Richards (12-16)									
Consecutive Double											
Figure Games:	35	Shereesha Richards (13-15)									
Career Double											
Figure Games:	111	Shereesha Richards (12-16)									

		FIELD GOALS
Game:	19	Shereesha Richards (vs. UC Davis, 12-18-15)
Season:	290	Shereesha Richards (15-16)
Career:	941	Shereesha Richards (12-16)
Game Att.:	28	Megan Buchanan (vs. Cornell, 12-3-99, 11 made)
Season Att.:	520	Shereesha Richards (15-16)
Career Att.:	1625	Ebone Henry (09-13)
Game Pct.:	1.000	Lisa Parish (9-9 vs. Stony Brook, 2-7-87)
		Kelly Paolino (8-8 vs. Franklin Pierce, 1-24-98)
		Sarah Sweetland (10-10 vs. Yale, 11-26-02)
		Becky Ayers (10-10 vs. Pepperdine, 12-29-03)
Season Pct.	.624	Shereesha Richards (13-14)
Career Pct.	.589	Shereesha Richards (12-15)
Consecutive Made:	24	Sarah Sweetland (02-03)

		REBOUNDS	
Game:	22	Casey Stanley (vs. Nazareth, 2-22-92)	
Season:	339	Julie Forster (11-12)	
Senior:	282	Shereesha Richards (15-16)	
Junior:	339	Julie Forster (11-12)	
Sophomore:	295	Shereesha Richards (13-14)	
Freshman:	259	Julie Forster (09-10)	
Career:	1,149	Julie Forster (09-13)	
Season Avg.:	10.9	Ikeuchi Franklin (92-93)	
Career Avg.:	9.3	Julie Forster (09-13)	

		ASSISTS
Game:	13	Sylvia Caldwell (vs. Rensselaer, 12-12-88) Margaret Feerick (vs. Union, 1-26-95)
Season:	159	Sarah Royals (13-14)
Senior:	147	Sarah Royals (14-15)
Junior:	159	Sarah Royals (13-14)
Sophomore:	122	Zakiya Saunders (14-15)
Freshman:	74	Laurie Annunziato (88-89)
Career:	462	Sarah Royals (14-15)
Season Avg.:	5.67	Donna Hughes (86-87)
Career Avg.:	3.67	Rainny Lesane (82-86)

STEALS									
Game:	11	Rainny Lesane (vs. Cortland, 12-4-85)							
Season:	150	Rainny Lesane (85-86)							
Career:	443	Rainny Lesane (82-86)							
Season Avg.: Career Avg.:	5.0 4.43	Rainny Lesane (85-86) Rainny Lesane (82-86)							
BLOCKS									
Game:	7	Alicia Learn (vs. Charleston Southern, 12-13-03) Ikeuchi Franklin (vs. Rensselaer, 11-21-92) Gia Sanders (vs. Vermont, 1-16-08)							
Season:	52	Gia Sanders (05-06)							
Career:	151	Gia Sanders (04-08)							
Season Avg.:	2.04	Erica Witham (93-94)							
Career Avg.:	1.52	Erica Witham (92-96)							
	THREE	-POINT FIELD GOALS							
Game:	9	Jen Schumacher (vs. Vermont, 1-22-05)							
Season:	83	Britney McGee (08-09)							
Career:	197	Jen Schumacher (02-06)							
Game Att.:	15	Britney McGee (vs. Boston U., 3-13-09, 7 made)							
Season Att.: Career Att.:	201 523	Britney McGee (08-09)							
Game Pct.:	1.000	Jen Schumacher (02-06) Shelia McCaughin (5-5 vs. Ithaca, 2-21-95)							
Season Pct.:	.469	Becky Ayers (46-98, 01-02)							
	. 103	200., ., 0.0 (.0 30, 01 02)							

= TEAM RECORDS

POINTS SCORED

Game (Reg.): 110 (vs. Hamilton, 11-22-86)

(vs. Southern Vermont, 1-30-96)

Half: 58 (vs. Hamilton, 11-22-86)

(vs. Old Westbury, 2-6-90)

(vs. Southern Vermont, 1-30-96)

Game (Opponent): 114 (vs. New York U., 2-2-88, 2OT)

Season: 2,451 (85-86, 30 games) Season Avg.: 81.7 (2,451 in 30, 85-86)

FIELD GOALS

 Game:
 52
 (vs. Hamilton, 11-22-86)

 Season:
 967
 (85-86, 30 games)

 Season Att.:
 2,056
 (85-86, 30 games)

 Season Pct.:
 .485
 (15-16, 33 games)

FREE THROWS

Game Pct.: 1.000 (12-12 vs. Maine, 1-17-04)

(11-11 at Rhode Island, 11-22-15)

(8-8 vs. New Hampshire, 2-5-05)

Season: 489 (13-14, 33 games) (14-15, 33 games)

Season Att.: 730 (13-14, 33 games) Season Pct.: .726 (304-419, 02-03)

THREE-POINT FIELD GOALS

Three-Point Field Goals:

Game: 17 (vs. Lafayette, 1-2-03, 35 att.) Game Att.: 35 (vs. Lafayette, 1-2-03, 17 made)

 Season:
 158
 (07-08, 31 games)

 Season Att.:
 554
 (10-11, 30 games)

 Season Pct.:
 .358
 (129-360, 03-04)

REBOUNDS

Game: 74 (vs. Nazareth, 1-21-91) Season: 1,314 (13-14, 33 games) Season Avg.: 47.4 (1,137 in 24, 88-89)

ASSISTS

Game: 32 (vs. Old Westbury, 2-8-92)

Season: 528 (15-16, 33 games)

STEALS

Game: 30 (vs. New Paltz, 12-1-96) Season: 531 (85-86, 30 games)

BLOCKS

Game: 12 (vs. Old Westbury, 2-9-91)

Season: 118 (93-94, 24 games)



ALL-TIME LEADERS BY CATEGORY (CAREER)

ALL IIII	/IL L	LA	PL	113	DI	CAI	LOOKI	ICA		LINJ	
POINTS SCORED							5. Laurie Annunziato	1988-92	99	356	
Name	Years	Games	FGM	FTM	Pts		6. Liz Tucker	1997-01	108	346	
1. Shereesha Richards	2012-16	130	941	544	2,440		7. Kelly Paolino	1995-99	109	332	
2. Ebone Henry	2009-2013	123	563	358	1,642		8. Margaret Feerick	1992-96	92	312	
3. Rainny Lesane	1982-86	100	566	349	1,481		9. Tanya Johnson	1989-93	92	305	
4. Danielle Hutcheson	2001-05	106	567	262	1,396		Donna Hughes	1984-88	103	277	
Samantha Ginsberg	1993-97	104	504	123	1,232		11. Margarita Rosario	2011-15	100	268	
6. Imani Tate	2013-pres.	98	477	253	1,207		12. Kathryn Hemlock	2000-03	81	262	
7. Liz Tucker	1997-01	108	413	305	1,188		13. Ebone Henry	2009-13	123	254	
8. Julie Forster	2009-13	124	442	259	1,109		14. Imani Tate	2013-pres.	98	247	
Jess McGinlay	1999-03	107	370	217	1,109		 Sarah Sweetland Felicia Johnson 	2000-04 2007-11	105 79	243 238	
10. Megan Buchanan	1996-00	102	414	141	1,093		17. Britney McGee	2007-11	93	237	
11. Lynda Nealis	1990-94	97	404	259	1,071		18. Sherri Mikus	2004-08	118	213	
 Kelly Paolino Sarah Royals 	1995-99 2011-15	109 130	316 295	309 379	1,022 1,006		19. Alison Bowe	1995-99	106	208	
14. Gina Richardson	1986-90	93	397	188	983		20. Dawn DiMicco	1996-01	106	202	
15. Jen Schumacher	2002-06	112	328	105	958						
16. Ikeuchi Franklin	1989-93	95	397	134	929		ACCICT AVEDAGE				
17. Britney McGee	2006-09	93	301	147	921		ASSIST AVERAGE		_		
18. Cindy Jensen	1984-88	92	372	158	902		Name	Years	Games	Assists	Avg.
19. Charity Iromuanya	2006-10	122	288	243	899		Zakiya Saunders Rainny Lagana	2013-16	82	358	4.37
20. Megan Craig	2011-14	90	370	119	859		2. Rainny Lesane	1982-86	100 104	367 375	3.67 3.61
							Samantha Ginsberg Laurie Annunziato	1993-97 1988-92	99	373 352	3.56
SCORING AVERAGE							5. Sarah Royals	2011-15	130	462	3.55
Name	Years	Games	Points	Avg.			6. Chris LaBombard	1985-87	53	188	3.55
Shereesha Richards	2012-16	130	2,440	18.8			7. Margaret Feerick	1992-96	92	312	3.39
2. Rainny Lesane	1982-86	100	1,481	14.8			8. Tanya Johnson	1989-93	92	305	3.32
3. Michele Davis	1995-97	55	735	13.4			9. Kathryn Hemlock	2000-03	81	262	3.23
4. Ebone Henry	2009-13	123	1,642	13.3			10. Liz Tucker	1997-01	108	346	3.20
5. Danielle Hutcheson	2001-05	106	1,396	13.1			11. Kelly Paolino	1995-99	109	332	3.05
6. Imani Tate	2013-pres.	98	1,207	12.3							
7. Becky Ayers	2001-04	55	671	12.2			STEALS				
8. Samantha Ginsberg	1993-97	104	1,232	11.8			Name	Years	Games	Steals	
9. Liz Tucker	1997-01	108	1,188	11.0			1. Rainny Lesane	1982-86	100	443	
Lynda Nealis	1990-94	97	1,071	11.0			2. Ebone Henry	2009-13	123	312	
11. Robin Gibson	1981-83	35	383	10.9			3. Shereesha Richards	2012-16	130	271	
							Kelly Paolino	1995-99	109	271	
REBOUNDING							Samantha Ginsberg	1993-97	104	240	
Name	Years	Games	Reboun	ıds			6. Laurie Annunziato	1988-92	99	237	
1. Julie Forster	2009-13	124	1,149				7. Julie Forster	2009-13	124	235	
2. Shereesha Richards	2012-16	130 106	1,053 976				8. Donna Hughes	1984-88	103	224	
Danielle Hutcheson Cindy Jensen	2001-05 1984-88	95	787				9. Veronica Patterson	1981-85	92	218	
5. Ebone Henry	2009-13	123	759				 Charity Iromuanya Liz Tucker 	2006-10 1997-01	122 108	212 207	
6. Ikeuchi Franklin	1989-93	95	722				12. Imani Tate	2013-pres.	98	197	
7. Liz Tucker	1997-01	108	701				13. Lynda Nealis	1990-94	97	195	
8. Maree Jones	2001-05	110	662				14. Sarah Royals	2011-15	130	185	
9. Gina Richardson	1986-90	93	638				15. Casey Stanley	1989-93	90	182	
10. Gia Sanders	2004-08	116	628								
11. Katie Zeglis	1993-97	83	596				DI OCKED CHOTC				
Melissa Schoonover	1996-00	109	586				BLOCKED SHOTS		_	-· ·	
Mindy McLaughlin	1986-89	101	580				Name	Years	Games	Blocks	
14. Kim Koselak	1983-87	105	557				1. Gia Sanders	2004-08 1992-96	116	151	
15. Erica Witham	1992-96	96	529				Erica Witham Melissa Schoonover	1992-96	96 109	146 144	
16. Marlana Wheelwright		104	509				4. Danielle Hutcheson	2001-04	106	127	
17. Casey Stanley	1989-93	90	494				5. Julie Forster	2009-13	124	126	
18. Imani Tate	2013-pres.	98	488				6. Megan Craig	2011-14	90	105	
19. Kerry Ochal	1994-98	106	447				7. Ikeuchi Franklin	1989-93	95	104	
20. Charity Iromuanya	2006-10	122	443				8. Cara Caffell	1998-02	107	89	
DEDOLINDING AVED							9. Alicia Learn	2001-04	90	84	
REBOUNDING AVERA		_					10. Tiana-Jo Carter	2014-pres.	61	76	
Name	Years	Games	Reboun	_							
Julie Forster Daniella Hutshasan	2009-13	123	1,149	9.3			THREE-POINT FIELD	GOALS			
2. Danielle Hutcheson	2001-05	106	699	9.2			Name	Years	Att.	FG	
3. Cindy Jensen	1984-88	95	787	8.3			1. Jen Schumacher	2002-06	522	197	
Shereesha Richards Tonya Morrissey	2012-16 1990-92	130 43	1.053 342	8.1 8.0			2. Britney McGee	2006-09	508	172	
6. Ikeuchi Franklin	1989-93	95	722	7.6			3. Ebone Henry	2009-13	591	158	
7. Katie Zeglis	1993-93	83	596	7.0			4. Jess McGinlay	1999-03	418	152	
8. Gina Richardson	1986-90	93	638	6.9			5. Erin Coughlin	2012-16	459	140	
9. Gia Sanders	2007-08	29	198	6.8			6. Lindsey Lowrie	2010-13	354	138	
10. Liz Tucker	1997-01	81	529	6.5			7. Megan Buchanan	1996-00	395	124	
Ebone Henry	2009-13	123	759	6.2			8. Michele Davis	1995-97	353	117	
							9. Samantha Ginsberg	1993-97	368	101	
ASSISTS							10. Becky Ayers	2001-03	226	98	
Name	Years	Games	Assists								
1. Sarah Royals	2011-15	130	462								
Samantha Ginsberg	1993-97	104	375								
3. Rainny Lesane	1982-86	100	367								
4. Zakiya Saunders	2013-16	82	358								

ALL-TIME LEADERS BY CATEGORY (SINGLE SEASON)

/\LL						LOOKI	1911	101			
POINTS SCORED						FIELD GOAL PERCE	NTAGE (M	IN. 3.5 F	G MADE	/GAME)	
	Year	Games	FGM	FTM	Points	Name	Year	Games	FGM	FGA	Pct.
1. Shereesha Richards	2015-16	33	290	181	772	1. Shereesha Richards	2013-14	33	266	426	.624
2. Shereesha Richards	2014-15	33	264	166	694	2. Shereesha Richards	2012-13	31	121	198	.611
3. Shereesha Richards	2013-14	33	266	125	659	3. Megan Craig	2013-14	31	175	298	.587
4. Imani Tate	2015-16	33	237	130	604	4. Shereesha Richards	2014-15	33	264	453	.583
5. Ebone Henry	2011-12	33	162	99	473	5. Shereesha Richards	2015-16	33	290	520	.558
6. Imani Tate	2014-15	33	184	101	469	6. Megan Craig	2012-13	31	139	253	.549
,	1984-85	27	179	101	459	7. Rainny Lesane	1985-86	28	142	263	.540
•	2010-11	30	140	108	432	8. Tonya Morrissey	1991-92	23	117	220	.532
	2004-05	28	169	78	416	9. Cindy Jensen	1985-86	30	110	212	.519
10. Ebone Henry	2012-13	30	147	82	414	10. Cindy Jensen	1986-87	22	110	213	.516
						EDEE THROW DEDCE	NITAGE /NA	. 2 E ET	mada/a	amal	
SCORING AVERAGE						FREE THROW PERCE	Year	Games	FTM	rta	Pct.
	Year	Games	Points	Avg.		1. Robin Gibson	1982-83	16	40	45	.889
1. Shereesha Richards	2015-16	33	772	23.4		2. Jess McGinlay	2002-03	27	78	92	.848
	2014-15	33 33	694 659	21.0 20.0		3. Becky Ayers	2003-04	29	97	116	.836
	2013-14 2015-16	33	604	18.3		4. Kelly Paolino	1995-96	27	83	105	.790
	1978-79	10	171	17.1		5. Lori Bayba	1985-86	30	88	112	.786
,	1984-85	27	459	17.1		6. Casey Stanley	1992-93	23	58	74	.784
,	1989-90	25	408	16.3		7. Imani Tate	2014-15	33	101	129	.783
	1993-94	24	380	15.8		8. Kelly Paolino	1997-98	27	90	115	.783
•	1995-96	27	412	15.3		9. Kelly Paolino	1998-99	27	82	108	.759
•	2002-03	27	411	15.2		10. Imani Tate	2015-16	33	130	173	.751
•	1998-99	25	381	15.2							
-						3-PT FIELD GOAL P	ERCENTAG	E (MIN.	1.0 MAD	E/GAMI	E)
REBOUNDING						Name	Year	Games	3FG	FGA	Pct.
	Year	Games	Rebounds			1. Becky Ayers	2001-02	26	46	98	.469
	2011-12	33	339			Lindsey Lowrie	2012-13	31	83	242	.413
2. Shereesha Richards	2013-14	33	295			Britney McGee	2008-09	31	83	201	.413
	2010-11	30	292			4. Becky Ayers	2003-04	29	52	128	.406
	2014-15	33	292			Jess McGinlay	2002-03	27	71	715	.406
5. Shereesha Richards	2015-16	33	285			6. Jen Schumacher	2003-04	29	47	116	.405
6. Tammy Phillip	2013-14	33	278			7. Jess McGinlay	2001-02	27	46	119	.387
7. Danielle Hutcheson	2004-05	28	277			Jen Schumacher	2004-05	28	77	199	.387
8. Katie Zeglis	1995-96	25	269			9. Lauren O'Brien	1999-00	26	36	95	.379
9. Julie Forster	2012-13	31	259			10. Kristin Higy	2007-08	31	39	104	.375
Julie Forster	2009-10	30	259								
						STEALS					
REBOUNDING AVER	AGE					Name	Year	Games	Steals		
Name	Year	Games	Rebounds	Avg.		1. Rainny Lesane	1985-86	28	150		
 Ikeuchi Franklin 	1992-93	23	251	10.9		2. Rainny Lesane	1983-84	25	120		
•	1995-96	25	269	10.8		3. Rainny Lesane	1984-85	27	113		
,	1986-87	22	233	10.6		4. Imani Tate	2015-16 2011-12	33 33	103 91		
	2011-12	33	339	10.3		5. Ebone Henry 6. Chris LaBombard	1986-87	23	90		
, ,	1991-92	23	227	9.9		7. Ebony Henry	2012-13	30	84		
	2004-05	28	277	9.9		Kelly Paolino	1997-98	27	84		
7. Julie Forster Gina Richardson	2010-11	20 25	292	9.7 9.7		9. Margaret Feerick	1994-95	25	83		
	1987-88 2003-04	25	243 230	9.7		Samantha Ginsberg	1994-95	25	83		
10. Danielle Hutcheson	2003-04	27	253	9.4		Shereesha Richards	2014-15	33	83		
	1988-89	25	234	9.4							
	1987-88	23	217	9.4		BLOCKED SHOTS					
,						Name	Year	Games	Blocks		
ASSISTS						1. Gia Sanders	2005-06	28	52		
	Year	Games	Assists			2. Gia Sanders	2006-07	31	51		
1. Zakiya Saunders	2015-16	33	227			3. Erica Witham	1993-94	24	49		
2. Sarah Royals	2013-14	33	159			Megan Craig	2013-14	33	49		
3. Sarah Royals	2014-15	33	147			5. Alicia Learn	2003-04	29	48		
,	1986-87	24	136			6. Ikeuchi Franklin	1992-93	23	45		
•	2015-16	33	135			Danielle Hutcheson	2004-05	28	45		
6. Margarita Rosario	2013-14	33	130			8. Erica Witham	1995-96	27	43		
7. Sarah Sweetland	2003-04	29	125			Julie Forster	2009-10	30	43		
8. Samantha Ginsberg	1996-97	28	124			10. Gia Sanders	2007-08	29	42		
9. Samantha Ginsberg	1995-96	27	123								
Zakiya Saunders	2014-15	33	122								
ACCICT AVERAGE											
ASSIST AVERAGE	Voor	Gamas	Acciete	۸۰۰-							
	Year 2015-16	Games	Assists	Avg.							
•	2015-16 1986-87	33 24	227 136	6.88 5.67							
_	1985-87	23	136	5.67							
	2013-14	33	159	4.82							
•	1995-96	27	123	4.56							
_	1994-95	25	112	4.48							
-	2014-15	33	147	4.45							
	1996-97	28	124	4.43							
_	1984-85	27	118	4.37							
	2003-04	29	125	4 31							

4.31

2003-04

10. Sarah Sweetland

ALL-TIME LEADERS (SINGLE GAME) =

SCORING

	Name	Opponent	FG	FT	PTS
1.	Shereesha Richards	UMass Lowell (2-25-16)	17-28	7-10	41
	Shereesha Richards	UC Davis (12-18-15)	19-29	3-4	41
	Shereesha Richards	Vermont (1-9-14)	17-24	7-10	41
4.	Shereesha Richards	Hartford (1-25-15)	17-24	5-8	39
5.	Jen Schumacher	Vermont (1-22-05)	11-15	5-5	36^^
	Cindy Werner	Hamilton (11-30-78)	16	4-11	36
7.	Shereesha Richards	Binghamton (2-11-15)	14-21	7-10	35
8.	Shereesha Richards	Maine (1-16-16)	13-23	7-10	34+
	Shereesha Richards	North Carolina (12-30-14)	11-22	12-15	34
10.	Shereesha Richards	Binghamton (3-6-16)	14-23	5-7	33
	Shereesha Richards	USC (12-20-15)	9-15	14-17	33+
	Imani Tate	Toledo (11-21-15)	11-16	11-13	33
	Megan Craig	Northeastern (1-4-14)	13-18	7-11	33
	Lisa Parish	Stony Brook (2-7-87)	12	9-9	33
	Megan Buchanan	Bridgeport (1-18-99)	11-16	10-12	33+
	Megan Buchanan	Cornell (12-3-99)	11-28	8-10	33*
	Janea Aiken	Binghamton (1-10-09)	10-25	9-11	33+
17.	Shereesha Richards	Vermont (3-2-16)	12-17	7-9	32+
	Shereesha Richards	Dartmouth (12-4-13)	15-18	2-2	32
	Britney McGee	Boston University (3-13-09)	10-25	5-6	32&
20.	Shereesha Richards	Maine (3-11-16)	11-18	9-10	31
	Shereesha Richards	Yale (12-30-15)	13-19	5-12	31
	Shereesha Richards	Rhode Island (11-22-15)	13-19	5-5	31
	Shereesha Richards	UMass Lowell (2-7-15)	13-19	5-5	31
	Shereesha Richards	Vermont (1-29-15)	9-13	13-14	31
	Jen Schumacher	Air Force (11-27-04)	9-13	5-5	31++
	Gina Richardson	Stony Brook (2-17-90)	13	5-7	31#
	Samantha Ginsberg	LeMoyne (1-24-96)	14-25	2-2	31*
	Megan Buchanan	Lehigh (1-15-00, OT)	12-25	0-1	31&
29.	Imani Tate	Hartford (1-25-15)	10-17	10-13	30
	Gina Richardson	Colby (1-28-90, 2OT)	11	7-8	30
	Michele Davis	Franklin Pierce (1-20-96)	12-16	1-2	30^
	Britney McGee	UMBC (2-25-09)	9-10	5-6	30&

SEFCU ARENA RECORDS

(All-Time Record	: 180-111)	
INDIVIDUAL Points:	42	Diana Caramanico (Pennsylvania) vs. Albany, 1-8-01
Field Goals:	17	Shereesha Richards (UAlbany) vs. Hartford, 1-25-15 (24 attempts)
FG Attempts:	29	Sue Bator (Rensselaer) vs. Albany, 2-22-94 (12 made)
Free Throws:	12	Sarah Cartmill (Binghamton) vs. Albany, 2-8-01 (14 attempts) Katie Zeglis (Albany) vs. So. Connecticut State, 12-3-95 (14 attempts)
FT Attempts:	16	Rachel Laws (Binghamton) vs. Albany, 1-12-05 (10 made)
3-Point FG:	9	Jen Schumacher (Albany) vs. Vermont, 1-22-05 (10 attempts)
3FG Attempts:	14	Jess McGinlay (Albany) vs. Lafayette, 1-2-03 (7 made)
Rebounds:	22	Jennifer Gaeta (Binghamton) vs. Albany, 11-23-93
Assists:	14	Zakiya Saunders (UAlbany) vs. UMBC, 2-3-16
Steals:	9	Lynda Nealis (Albany) vs. Ithaca, 1-18-94 Lynda Nealis (Albany) vs. Elmira, 2-12-94
Blocked Shots:	7	Alicia Learn (Albany) vs. Charleston Southern, 12-13-03 Amy Veilleux (Merrimack) vs. Albany, 11-14-97
TEAM Points: Two Teams:	110 188	Albany vs. Southern Vermont (42), 1-30-96 Albany 97, William Smith 91, 20T, 12-2-92)

^{+ 1 3}FG | @ 2 3FG | * 3 3FG | # 4 4FG | ^ 5 3FG | % 6 3FG | & 7 3FG | ++ 8 3FG | ^^ 9 3FG

OVERTIME RECORDS/STREAKS

·	STREAKS				
Longest Winning Streak:	24 (1985-86)				
In Division I	19 (2012-13)				
Most Wins:	28 (twice: 2015-16 and 2013-14, 28-5)				
	25 (08-09, 6-25)				
Best Winning Pct.:	870 (12-13, 27-4)				
In Division I	52 (UAlbany 95, Vermont 43 in Vestal, N.Y., 3/5/16)				
	52 (Oneonta St. 84, UAlbany 32, 2/15/77)				
Longest Game:	20T				
	(New York U. 114, UAlbany 107, 2/2/88)				
	(Stony Brook 87, UAlbany 79, 2/17/90)				
	(UAlbany 97, William Smith 91, 12/2/92)				
	(Buffalo State 81, UAlbany 75, 12/12/93)				
Longest Winning Streak in AE Conference:	38 (2011-12 through 2013-14)				
Longest Losing Streak:	28 (1977-79)				
	17 (2001-02, 2002-03)				
Longest Losing Streak in Conference:	20 (2001-02 through 2002-03)				

STREAKS

THE LAST TIME...

THE LAST TIME				
TEAM, SINGLE GAME				
Scored 90 or more95	, vs. Vermont in Vestal, N.Y., 3/5/16 (W 95-43)			
Scored 80 or more	, vs. Vermont in Vestal, N.Y., 3/5/16 (W 95-43)			
Scored 40 or less	35, at Michigan State, 11/21/12 (L 35-67)			
Scored 30 or less	26, at Fairfield, 12/20/11 (L 26-55)			
Held opponent to 30 or less	24, at Skidmore, 12/2/86 (W 68-24)			
Held opponent to 40 or less	39, vs. Hartford, 2/28/16 (W 84-39)			
Allowed 80 or more	80, at Duke, 12/19/13 (L 51-80)			
Allowed 70 or more				
10 or fewer turnovers	, , , , , , ,			
20 or more assists	, ,			
20 or more turnovers				
50 or more rebounds	50, at Binghamton, 3/8/16 (W 79-43)			
INDIVIDUAL, SINGLE GAME				
Scored 30 or more3				
Scored 20 or more				
Recorded 20 or more rebounds				
Recorded 15 or more rebounds				
10 or more assists11,				
Five or more blocked shots				
Five or more steals	nani Tate, vs. Florida at Syracuse, N.Y., 3/18/16			
INDIVIDUAL, SEASON				
Consecutive double-doubles:	4, Shereesha Richards, 12/30/15-1/13/16			
vs. Yale (31 pts., 12 rbs.), at UMBC (16 pts.,	12 rbs.), vs. Vermont (25 pts., 15 rbs.), at UNH (26			
	pts., 10 rbs.)			
Consecutive games of 20 points or more				
at Stony Brook (20), vs. UMass Lowell (41), vs	. Hartford (21), vs. Vermont (32), at Binghamton (33),			
	vs. Maine (31)			

OVERTIME RECORDS Overall: 17-17 (.500) Division I: 9-8 Division II: 3-3 Division III: 5-6 * 1-1 in double overtime all-time 12/12 Buffalo State L, 75-81 (2OT) 12/2William SmithW, 97-91 (2OT) In America East Play: 8-3 Against current America East members: 7-1 In the Abrahamson-Henderson Era: 2-1 (2-0 America East) 2012-13 (1-1) 12/20......vs. Sam Houston St. L, 68-71 (OT) 1/19 Hartford* W, 55-48 (OT) 1/4...... New Hampshire* W, 62-56 (OT) 2009-10 (2-1) 12/5 at Siena L, 61-65 (OT) 2/10 Stony Brook* W, 59-52 (OT) 2/21 at New Hampshire* W, 64-62 (OT) 2008-09 (0-1) 3/13vs. Boston U.\$ L, 75-77 (OT) 12/5.....Buffalo..... L, 69-70 (OT) 3/8L, 67-76 (OT) 2006-07 (1-0) 1/4 at Binghamton*W, 63-59 (OT) 2004-05 (1-0) 1/8 at Northeastern*W, 67-64 (OT) 2003-04 (2-0) 2/11 Binghamton* W, 60-57 (OT) 2/18at Stony Brook*W, 80-73 (OT) 2002-03 (0-1) 2/22 at Hartford* L, 56-65 (OT) 12/5 at ArmyW, 65-63 (OT) 1/24at Boston University* L, 71-77 (OT) 1999-2000 (0-1) 1/15 at Lehigh L, 72-75 (OT) *America East Conference Opponent \$ America East Tournament Game

RESULTS BY OPPONENT ==

OPPONENT	W	L	LAST MEETING	OPPONENT	w	L	LAST MEETING
Adelphi	1	1	1998 (71-67, L)	Florida	1	0	2016 (61-59, W)
Air Force	1	0	2004 (86-65, W)	Florida International	1	1	2011 (69-56, L)
Akron	0	1	1999 (81-55, L)	Fordham	2	2	2012 (60-43, L)
Albany Pharmacy	1	0	1989 (85-42, W)	Franklin Pierce	2	7	1999 (59-38, L)
American	1	0	2004 (74-57, W)	George Washington	0	1	1999 (95-46, L)
American Int'l	1	0	1970 (51-20, W)	Green Mountain	2	0	2000 (77-46, W)
Army West Point	4	6	2015 (L 62-65)	Hamilton	5	11	1995 (83-62, W)
Auburn	0	0	First Meeting	Hartford	18	20	2016 (84-39, W)
Binghamton	35	25	2016 (79-43, W)	Hartwick	10	17	1992 (65-61, W)
Boston U.	4	19	2015 (83-43, W)	Hartwick JV	0	2	1967 (29-16, L)
Bowie State	0	1	1997 (58-44, L)	Harvard	0	2	2001 (68-55, L)
Bowling Green	0	1	2006 (76-40, L)	Herkimer C.C.	0	1	1974 (44-37, L)
Bridgeport	6	3	1999 (81-65, W)	Hofstra	0	5	2014 (55-65, L)
Brooklyn JV	1	0	1975 (55-44, W)	Holy Cross	1	2	2007 (61-54, L)
Brown	3	1	2011 (65-53, L)	Houston	0	1	1998 (71-47, L)
Bucknell	2	4	2004 (64-37, W)	Hudson Valley C.C.	1	0	1971 (30-18, W)
Buffalo	1	4	2006 (61-35, L)	Hunter	5	0	1995 (81-50, W)
Buffalo State	5	8	1995 (75-67, W)	Indiana	0	1	2007 (67-59, L)
California	0	1	2008 (63-39, L)	Iona	1	1	2000 (61-47, L)
Cal State Fullerton	2	0	2014 (71-49, W)	Iowa	0	1	2011 (82-60, L)
Canisius	3	1	2014 (64-59, W)	Ithaca	7	3	1995 (68-64, L)
Castleton State	5	12	1985 (82-54, W)	John Jay	1	0	1990 (71-37, W)
C.C.N.Y.	1	1	1991 (78-35, W)	Kean	0	1	1989 (84-62, L)
Central Florida	0	1	2006 (59-51, L)	Keene State	4	0	1997 (58-50, W)
Charleston Southern	1	1	2006 (51-50, L)	Keuka	3	2	1993 (103-85, W)
Charlotte	0	1	2011(61-59, L)	Lafayette	4	0	2003 (91-73, W)
Christopher Newport	1	0	1987 (72-57, W)	Lamar	0	1	2003 (56-43, L)
Clarkson	6	1	1989 (89-85, L)	La Salle	2	2	2012 (75-36, W)
Colby	0	1	1990 (66-59, L)	Lehigh	0	2	2000 (76-51, L)
Colgate	4	8	2014 (67-48, W)	Le Moyne	3	2	1997 (61-58, W)
Colorado	0	1	2000 (93-43, L)	LIU-Southampton	0	3	1999 (70-64, L)
Columbia	1	0	2005 (58-54, W)	Long Island	2	1	2012 (67-50, W)
Concordia, N.Y.	1	0	1997 (93-48, W)	Maine	16	18	2016 (59-58, W)
Connecticut	0	1	2005 (78-44, L)	Manhattan	1	1	2010 (49-48, W)
Cornell	1	5	2009 (80-55, W)	Manhattanville	5	0	1990 (88-58, W)
Daemen	1	1	2001 (62-55, L)	Marist	1	3	2014 (61-58, L)
Dartmouth	2	2	2012 (62-49, W)	Marywood	1	0	1986 (73-67, W)
Delaware State	2	0	2012 (79-57, W)	Merrimack	2	3	1998 (57-54, W)
Denver	0	1	2000 (88-57, L)	Metro State	0	1	1998 (62-54, L)
Detroit-Mercy	1	1	2008 (62-49, W)	Middlebury	1	0	1968 (24-22, W)
Dickinson	1	0	1990 (81-37, W)	Michigan State	0	1	2012 (67-35, L)
District of Columbia	0	1	1995 (73-66, L)	Mississippi State	0	2	2000 (62-57, L)
Dominican	2	0	1997 (77-51, W)	Mohawk C.C.	1	0	1965 (65-4, W)
Dowling	1	0	1997 (70-54, W)	Montana State	0	1	2008 (75-71, L)
Dutchess C.C.	0	4	1974 (48-40, L)	Morgan State	2	0	2005 (66-56, W)
D'Youville	1	0	1973 (38-28, W)	Navy	3	3	2003 (77-55, W)
Duke	0	3	2015 (54-52, L)	Nazareth	8	7	1995 (68-56, W)
Eastern Conn. State	2	5	1994 (54-33, W)	Nebraska	0	1	2009 (88-41, L)
Edinboro	1	0	1998 (89-86, W)	Nebraska-Kearney	0	1	1998 (80-52, L)
Elmira	0	2	1995 (64-61, L)	Nevada-Las Vegas	0	1	2005 (78-56, L)
Emmanuel	1	1	1992 (65-58, W)	New Hampshire	19	14	2016 (85-48, W)
Fairfield	2	1	2015 (62-50, W)	New Hampshire College	6	3	1999 (58-41, W)
Fairleigh Dickinson	1	1	2004 (63-47, W)	New Haven	7	2	1999 (76-65, L)

= RESULTS BY OPPONENT

OPPONENT	w	L	LAST MEETING	OPPONENT	w	L	LAST MEETING
New Rochelle	1	0	1986 (67-60, W)	SUNY Cortland	8	6	1995 (61-56, L)
Niagara	3	0	2011 (55-42, W)	SUNY Fredonia	1	0	1983 (75-73, W)
NJIT	3	1	2011 (35 42, W) 2013 (75-64, W)	SUNY Geneseo	1	0	1986 (75-56, W)
North Carolina	0	2	2013 (73 64, 11)	SUNY New Paltz	17	4	1996 (91-37, W)
North Park	1	0	1988 (81-61, W)	SUNY Oswego	3	8	1986 (87-66, W)
Northeastern	5	5	2014 (70-67, L)	SUNY Plattsburgh	19	6	1995 (61-35, W)
Northern Arizona	0	1	2004 (64-61, L)	SUNY Potsdam	8	12	1987 (68-49, W)
Norwich	2	0	1993 (66-64, W)	Syracuse	0	4	2016 (59-76, L)
Notre Dame (MD)	1	0	1994 (73-62, W)	Tennessee	0	1	2015 (55-63, L)
New York University	4	9	1994 (70-56, L)	Texas A&M	0	1	2012 (69-47, L)
Old Westbury	3	0	1992 (64-36, W)	Texas Pan-American	0	1	2008 (54-49, L)
Oneonta State	12	16	1989 (74-56, W)	Toledo	1	1	2015 (63-55, W)
Orange County C.C.	1	0	1966 (12-10, W)	Towson	2	0	2002 (58-39, W)
Pace	0	2	1983 (72-62, L)	UC Davis	1	0	2015 (80-70, W)
Penn State	1	0	2014 (54-53, W)	UMass Lowell	8	8	2016 (88-57, W)
Pennsylvania	0	1	2001 (64-51, L)	UMBC	19	9	2016 (63-39, W)
Pepperdine	1	1	2014 (62-36, W)	Union	17	6	1995 (72-62, W)
Providence	2	0	2016 (71-58, W)	USC	0	1	2015 (67-68, L)
Quinnipiac	1	2	2014 (66-62, L)	Utica	6	3	1995 (81-51, W)
Ramapo	1	0	1993 (70-57, W)	Utica Tech	4	0	1985 (91-48, W)
Rensselaer	24	9	1995 (68-60, W)	Vassar	1	0	1983 (59-47, W)
Rhode Island	2	1	2015 (67-58, W)	Vermont	17	17	2016 (95-43, W)
Richmond	0	4	2008 (62-48, L)	Virginia	0	1	2004 (59-34, L)
Robert Morris	0	1	1999 (69-57, L)	VCU	0	2	2004 (55 54, L) 2008 (67-53, L)
Rochester	3	3	1993 (61-51, L)	Wagner	3	2	2010 (62-43, W)
Rockland C.C.	1	0	1966 (26-20, W)	West Virginia	0	1	2014 (76-61, L)
Russell Sage	11	8	1989 (82-53, W)	Western Kentucky	0	1	2014 (63-54, L)
Sacred Heart	6	9	2011 (64-54, W)	Western Michigan	2	0	2014 (63-54, W)
Sam Houston State	1	1	2012 (71-68, L)	Wisconsin	0	1	2006 (75-46, L)
St. Agnes	0	1	1915 (18-8, L)	Yale	2	2	2015 (74-70, W)
St. Augustine's	0	1	1997 (68-58, L)	Youngstown State	0	1	2007 (54-52, L)
St. Bonaventure	0	3	2007 (64-62, L)	Tourigatown State	Ü	-	2007 (31 32, 2)
St. Francis Brooklyn	6	2	2014 (90-47, W)				
St. John Fisher	0	2	1995 (77-58, L)				
St. John's	0	1	1998 (70-53, L)				
St. Joseph, Vt.	1	0	2000 (78-30, W)				
St. Lawrence	3	3	1977 (56-34, L)				
St. Peter's	1	0	2010 (65-48, W)				
Saint Michael's	0	5	1985 (78-69, L)				
Saint Rose	13	7	1998 (84-72, W)				
Salem State	0	1	1986 (90-79, L)				
Savannah State	1	0	2006 (53-42, W)				
Scranton	0	2	1987 (65-55, L)				
Siena	9	10	2016 (61-42, W)				
Skidmore	17	9	1995 (65-55, W)				
Southern Vermont	3	0	1999 (93-42, W)				
Southern Conn. State	6	2	1999 (52-35, W)				
Staten Island	3	0	1995 (98-25, W)				
Stetson	0	1	2000 (75-64, L)				
Stony Brook	31	23	2016 (62-49, W)				
SUNY Brockport	0	1	1971 (58-12, L)				
SUNY Cobleskill	3	2	1972 (34-26, L)				
SUNY Cobleskill JV	1	0	1965 (25-23, W)				
JUINI CONICONIII JV	1	U	1303 (23-23, VV)				

YEAR-BY-YEAR RESULTS ==

	_		4 (20			11/01	5	62.40
2015-1			1/29	at Vermont*	W, 89-48	11/24	Dartmouth	W, 62-49
	28-5 (AE 15-1)		2/1 2/4	Maine*	L, 44-52	11/28	NJIT at Siena	W, 76-41
	(atie Abrahamson-Henderson	alali a	2/4 2/7	at New Hampshire* UMass Lowell*	W, 74-48 W, 93-57	12/1 12/5	at La Salle	W, 65-48 W, 75-36
	s: Shereesha Richards, Erin Cou ra Edwards	gniin,	2/11	Binghamton*	W, 75-53	12/3	at Canisius	W, 65-43
Cassanu	Ta Euwarus		2/18	UMBC*	W, 84-68	12/15	at Delaware State	W, 79-57
11/15	Pepperdine	W, 64-49	2/22	at Stony Brook*	L, 64-68	12/20	vs. Sam Houston St.%	L, 68-71 (OT)
11/18	at Boston U.	W, 83-43	2/26	at Hartford*	w, 65-50	12/21	vs. Canisius%	W, 67-47
11/21	vs. Toledo#	W, 63-55	3/1	Vermont*	W, 76-48	1/2	at UMBC*	W, 87-33
11/22	at Rhode Island#	w, 67-58	3/7	vs. Vermont\$	W, 63-33	1/5	at Binghamton*	W, 72-47
11/27	at Tennessee	L, 55-63	3/8	vs. UMBC\$	W, 66-37	1/12	Maine *	W, 71-39
12/1	Providence	W, 71-58	3/13	Hartford\$	W, 84-75	1/16	New Hampshire*	W, 78-43
12/5	at Army West Point	L, 62-65	3/20	at Duke^	L, 52-54	1/19	Hartford*	W, 55-48 (OT)
12/9	at Fairfield	W, 62-50		ca East Conference Opponent		1/23	Boston U.*	W, 70-57
12/12	at Siena	W, 61-42		ca East Tournament Game		1/26	Vermont*	W, 59-32
12/18	vs. UC Davis&	W, 80-70		ason WNIT Game Tournament Game		1/30 2/2	at Stony Brook* Binghamton*	W, 68-35
12/20	at USC&	L, 67-68	" NCAA	Tournament Game		2/2	UMBC*	W, 69-41 W, 85-41
12/30 1/6	Yale at UMBC*	W, 74-70	2012	1.4		2/8	at Maine*	W, 86-54
1/9	Vermont*	W, 77-42 W, 72-43	2013-1			2/17	at Hartford*	W, 69-55
1/13	at New Hampshire*	W, 72-43 W, 78-52		28-5 (AE 15-1) Katie Abrahamson-Henderson		2/21	Boston U.*	W, 79-72
1/16	Maine*	W, 78-52 W, 64-59		s: Margarita Rosario, Sarah Ro		2/24	at Vermont*	W, 68-52
1/18	at Binghamton*	W, 59-47	Richard		yais, Silercesila	2/27	at New Hampshire*	W, 55-46
1/21	Stony Brook*	W, 73-54	Michaiu			3/2	Stony Brook*	W, 60-49
1/27	at UMass Lowell*	W, 85-55	11/8	at Siena	W, 69-42	3/10	New Hampshire\$	W, 71-57
1/31	at Hartford*	W, 78-41	11/10	Western Michigan	W, 77-61	3/16	Hartford\$	W, 61-52
2/3	UMBC*	W, 63-39	11/14	Marist	W, 69-59	3/24	vs. North Carolina^	L, 54-59
2/6	at Vermont*	W, 75-40	11/20	Cal State Fullerton	W, 71-49	% Beach	n Classic (Long Beach, Cal	if.)
2/8	Binghamton*	W, 64-58	11/24	Delaware State	W, 87-71	* Ameri	ca East Conference Oppo	nent
2/11	New Hampshire*	W, 85-48	11/27	at Providence	W, 70-60	\$ Ameri	ica East Tournament game	9
2/14	at Maine*	L, 53-65	12/4	at Dartmouth	W, 81-59	^ NCAA	Tournament game	
2/17	at Stony Brook*	W, 62-49	12/10	at NJIT	w, 75-64			
2/25	UMass Lowell*	W, 88-57	12/15	Quinnipiac	L, 74-53	2011-	12	
2/28	Hartford*	W, 84-39	12/19	at Duke	L, 80-51	Record:	23-10 (AE: 14-2)	
3/5	vs. Vermont\$	W, 95-43	12/22	Colgate	W, 64-50	Coach:	Katie Abrahamson-Hende	rson
3/6	at Binghamton\$	W, 79-43	1/1	at Hofstra	L, 60-56	Captain	s: Cassandra Callaway, Jul	ie Forster, Keyana
3/11	Maine\$	W, 59-58	1/4	at Northeastern	W, 75-66	William	S	
3/18	vs. Florida^	W, 61-59	1/9	at Vermont*	W, 94-49			
3/20	at Syracuse^	L, 59-76	1/12	at Hartford*	W, 69-52	11/11	at Fordham	W, 59-42
	a East Conference Opponent		1/16	at UMass Lowell*	W, 87-50	11/13	La Salle	W, 81-76
	ca East Tournament Game		1/18	Maine*	W, 84-56	11/16	at Iowa	L, 60-82
	urnament		1/20	at Binghamton*	W, 66-36	11/19	at Brown	L, 53-65
	en of Troy Classic		1/23	New Hampshire*	W, 88-47	11/22	at Toledo	L, 39-53
^ NCAA	Tournament Game		1/28	UMBC*	W, 65-39	11/27	St. Francis (N.Y.)	W, 50-34
			1/30	Stony Brook*	W, 66-51	11/30	at Long Island	L, 52-64
2014-1	15		2/1	Vermont*	W, 69-52	12/3	at Siena	W, 72-48
Record:	24-9 (AE 14-2)		2/4	UMass Lowell* Hartford*	W, 93-47	12/6	Niagara	W, 55-42
Coach: k	Katie Abrahamson-Henderson		2/7		W, 90-68	12/18	Sacred Heart	W, 64-54
	s: Sarah Royals, Margarita		2/11 2/16	at UMBC* at Maine*	W, 56-46	12/22 12/29	at Canisius at Florida International	L, 60-64
Rosario,	Shereesha Richards, Erin Coug	hlin	2/10	Binghamton*	W, 58-56 W, 86-35	12/29	vs. Charlotte	L, 56-69 L, 59-61
			2/15	at New Hampshire*	W, 60-47	1/2	at Hartford*	W, 40-37
11/14	St. Francis Brooklyn&	W, 90-47	3/1	Stony Brook*	L, 56-66	1/4	UMBC*	W, 53-41
11/16	at Penn State&	W, 54-53	3/7	Binghamton\$	W, 77-59	1/8	at Stony Brook*	W, 57-32
11/20	at Western Kentucky&	L, 54-63	3/9	Hartford\$	W, 65-51	1/11	at New Hampshire*	W, 60-44
11/26	at Canisius	W, 64-59	3/10	Stony Brook\$	W, 70-46	1/14	at Maine*	W, 60-48
12/2	Hofstra	L, 55-65	3/23	vs. West Virginia	L, 61-76	1/16	Boston U.*	L, 54-58
12/6	at Colgate	W, 67-48		ca East Conference Opponent		1/19	Vermont*	W, 65-47
12/10 12/13	at Marist at Siena	L, 58-61	\$ Ameri	ca East Tournament game		1/25	at Binghamton*	W, 37-36
12/15	at Quinnipiac	W, 76-57	^ NCAA	Tournament game		1/28	Hartford*	L, 57-65
12/13	at Pepperdine	L, 62-66 W, 62-36				2/1	at UMBC*	W, 65-63
12/13	at Cal State Fullerton	W, 71-49	2012-	13		2/4	Stony Brook*	W, 57-47
12/21	Northeastern	L, 67-70		27-4 (AE 16-0)		2/8	New Hampshire*	W, 68-59
12/28	at North Carolina	L, 56-71		Katie Abrahamson-Henderson		2/11	Maine*	W, 68-55
1/3	at Maine*	W, 49-43		s: Julie Forster, Ebone Henry,		2/15	at Vermont*	W, 59-56
1/7	New Hampshire*	W, 76-65		Williams		2/18	Boston U.*	W, 48-41
1/11	at UMass Lowell*	W, 78-50				2/22	Binghamton*	W, 69-37
1/14	at Binghamton*	W, 82-49	11/9	Fordham	L, 43-60	3/2	vs. Vermont\$	W, 74-61
1/19	Stony Brook*	W, 69-59	11/13	Long Island	W, 67-50	3/4	vs. Binghamton\$	W, 69-37
1/22	at UMBC*	W, 72-62	11/18	at Western Michigan	W, 68-54	3/10	vs. UMBC \$	W, 69-61
1/25	Hartford*	W, 82-58	11/21	at Michigan State	L, 35-67	3/17	at Texas A&M^	L, 47-69

= YEAR-BY-YEAR RESULTS

					/		/	
* Ameri	ca East Conference Oppo	nent	2/15	Binghamton*	W, 65-51	1/22	UMBC*	L, 55-56
\$ America East Tournament game			2/18	at UMBC*	L, 40-51	1/26	at Hartford*	L, 55-63
^ NCAA Tournament game			2/21	at New Hampshire* W, 64	, ,	1/30	Binghamton*	W, 80-60
			2/24	Hartford*	L, 57-63	2/2	Stony Brook*	W, 77-65
2010-2			2/17	at Maine*	W, 62-57	2/6	Boston U.*	W, 76-50
	16-14 (AE 9-7)		3/5 * Amor	Vermont\$ ica East Conference Oppor	L, 36-61	2/10 2/13	New Hampshire* at Maine*	W, 67-50 W, 69-54
	Katie Abrahamson-Hende			ica East Conference Oppor	ient	2/15	Vermont*	L, 48-68
Captain	s: Felicia Johnson, Cassan	idra Callaway	y Airiei	ica Last Tournament game		2/10	at UMBC*	W, 62-54
11/12	Brown	W, 64-54	2008-	ng		2/23	at Stony Brook*	W. 68-65
11/12	at St. Francis (NY)	W, 49-43		: 6-25 (AE 3-13)		2/27	Hartford*	L, 43-57
11/19	at Manhattan	W, 49-48		Trina Patterson		3/5	at Binghamton*	W, 63-49
11/23	St. Peter's	W, 65-48		n(s): Amira Ford, Britney M	cGee	3/8	at Boston U.*	L, 67-76 (OT)
11/27	at Wagner	W, 62-43				3/14	vs. Binghamton\$	W, 64-57
12/1	at Sacred Heart	L, 52-61	11/14	at California	L, 39-63	3/15	at Hartford\$	L, 40-60
12/4	at Siena	W, 63-59	11/16	at Marist	L, 56-74		ica East Conference Oppo	
12/6	at Syracuse	L, 38-69	11/19	at Cornell	L, 46-50		nanksgiving Tournament (Brookiyn, N.Y.)
12/9	at 5/4 Duke	L, 48-83	11/22	Richmond	L, 48-62		Arena (Albany, N.Y.) ica East Tournament game	2
12/18	at Niagara	W, 63-47	11/26	at Colgate	L, 46-48	y Alliel	ica Last Tournament game	
12/20 1/2	Hofstra at Fairfield	L, 60-90 L, 26-55	11/29 12/1	VCU Detroit	L, 53-67 W, 49-62	2006-	07	
1/4	New Hampshire*	W, 62-56 (OT)	12/1	at Army	L, 54-69		9-22 (AE 4-12)	
1/8	at Hartford*	W, 46-43	12/9	NJIT	L, 47-58		Trina Patterson	
1/12	at Maine*	W, 65-50	12/19	at St. Francis (NY)	L, 60-63		(s): Kristin Higy, Tanya Jan	nes. Sherri Mikus
1/15	Boston U.*	L, 59-72	12/28	at Texas Pan-American+	L, 49-54		0,7	
1/18	at Stony Brook*	W, 55-67	12/29	vs. Montana State+	L, 71-75	11/10	La Salle	L, 63-77
1/20	at Binghamton*	L, 44-50	1/3	at Rhode Island	W, 69-59	11/15	at Siena	W, 72-52
1/26	UMBC*	L, 53-59	1/10	at Binghamton*	L, 63-67	11/17	vs. Bowling Green	L, 40-76
1/30	Vermont*	W, 53-43	1/13	Maine*	W, 70-44	11/18	at Central Florida	L, 51-59
2/3	at New Hampshire*	L, 46-60	1/17	Vermont*	L, 54-77	11/21	at VCU	L, 55-67
2/5 2/9	Hartford* at Boston U.*	L, 56-61	1/21	at UMBC*	L, 63-76	11/26	Holy Cross	W, 63-50
2/9 2/14	at Vermont*	W, 77-68 W, 75-65	1/24 1/27	at New Hampshire* Stony Brook*	L, 54-66 L, 56-64	12/3 12/6	Army at Buffalo	L, 51-63 L, 35-61
2/14	Stony Brook*	W, 65-55	1/31	at Hartford*	L, 30-04 L, 47-73	12/10	at Wisconsin	L, 46-75
2/17	Binghamton*	L, 40-41	2/4	Boston U.*	L, 48-78	12/17	Sacred Heart	W, 60-55
2/23	at UMBC*	L, 62-55	2/7	Binghamton*	L, 63-66	12/28	at Sam Houston	W, 58-48
2/26	Maine*	W, 66-60	2/14	at Vermont*	L, 32-48	12/30	at Lamar	L, 43-56
3/4	at Hartford\$	L, 43-48	2/18	at Maine*	L, 51-59	1/2	St. Bonaventure	L, 45-62
* Ameri	ca East Conference Oppo	nent	2/21	Hartford*	L, 51-83	1/4	at Binghamton*	W, 63-59 (OT)
\$ Ameri	ca East Tournament game	e	2/25	UMBC*	W, 92-80	1/7	Maine*	L, 52-57
			2/28	New Hampshire*	L, 62-66	1/10	UMBC*	W, 70-51
2009-2	10		3/4	at Stony Brook*	W, 57-40	1/14	at Boston U.*	L, 64-72
Record:	11-19 (AE 4-12)		3/7 3/12	at Boston U.*	L, 72-95	1/17	Vermont* Hartford*	W, 62-59
Coach:	Trina Patterson		3/12	vs. Maine\$ vs. Boston U.\$	W, 63-43 L, 75-77 (OT)	1/20 1/27	at Stony Brook*	L, 42-60 L, 73-82
Captain	: Charity Iromuanya		-	e of the Border Tournamen		1/31	at New Hampshire*	L, 44-58
				irg, Texas)	•	2/3	Binghamton*	L, 60-70
11/13	at Fordham	L, 56-76		ica East Conference Oppor	nent	2/7	at Maine*	L, 63-71
11/19	at NJIT	W, 52-49		ica East Tournament game		2/10	at UMBC*	L, 41-66
11/23 11/25	St. Francis (NY) at Hofstra	W, 70-49 L, 49-62				2/14	Boston U.*	L, 53-64
11/29	Cornell	W, 80-55	2007-	08		2/17	at Hartford*	L, 54-60
12/2	at Canisius	L, 41-52	Record	: 13-18 (AE 10-6)		2/21	New Hampshire*	W, 75-68
12/5	at Siena	L, 61-65 (OT)	Coach:	Trina Patterson		2.28	Stony Brook*	L, 61-67
12/12	Wagner	W, 63-56	Captair	n(s): Kristin Higy, TaNika Thi	rower	3/3	at Vermont*	L, 61-65
12/19	Army	W, 53-49				3/8	New Hampshire Hartford	W, 64-61
12/23	Fairfield	W, 63-52	11/9	at Indiana	L, 59-67	3/9 * Ameri	ica East Conference Oppo	L, 50-60
12/30	at Nebraska	L, 41-88	11/13	at St. Bonaventure	L, 62-64		naventure Shootout (Elmi	
1/2	Rhode Island	L, 60-65	11/15	Colgate	W, 86-62		Arena (Albany, N.Y.)	iiu, iv.i.,
1/6	at Brown	W, 64-55	11/19 11/23	at La Salle vs. Holy Cross+	L, 59-70 L, 54-61	-	a Costa Times Classic	
1/10	at Vermont*	L, 47-92	11/23	vs. Youngstown State+	L, 52-54		ey, Calif.)	
1/13 1/16	UMBC* at Boston U.*	L, 57-62	11/24	at Sacred Heart	L, 48-64	•	ica East Tournament game	9
1/16	at Stony Brook*	L, 56-71 L, 37-46	12/1	at Siena#	L, 50-61			
1/19	New Hampshire*	L, 37-46 L, 77-87	12/5	Buffalo	L, 69-70 (OT)	2005-	06	
1/24	at Hartford*	L, 36-59	12/8	at Detroit	L, 49-51	Record:	7-21 (AE 3-13)	
1/28	Maine*	L, 58-61	12/19	at Richmond	L, 62-73	Coach:	Trina Patterson	
1/30	at Binghamton*	L, 60-65	12/22	Marist	L, 71-75	<u>Captain</u>	(s): Tanya James, Jen Schu	ımacher
2/6	Vermont*	L, 63-72	12/28	St. Francis (N.Y.)	W, 70-63			
2/10	Stony Brook*	W, 59-52 (OT)	1/5	at New Hampshire*	W, 62-52	11/19	vs. Niagara+	W, 57-54
2/13	Boston U.*	L, 65-69	1/13	Maine*	W, 78-46	11/20	vs. St. Bonaventure+	L, 49-59
			1/16	at Vermont*	L, 58-73	11/23	at Siena#	L, 55-61

YEAR-BY-YEAR RESULTS =

11/26	Morgan State	W, 66-56						
11/30	at Army	L, 60-72						
12/3	vs. UNLV^	L, 56-78						
12/4	vs. Columbia^	W, 58-54						
12/20	Syracuse	L, 52-70						
12/29	at Connecticut	L, 44-78						
1/2	at Charleston Southern	L, 50-51						
1/4	at Savannah State	W, 53-42						
1/7	Hartford*	L, 50-70						
1/11	at Maine*	L, 52-60						
1/18	Vermont*	L, 38-67						
1/21	New Hampshire*	W, 62-58						
1/24	at Boston U.*	L, 52-69						
1/26	at UMBC*	L, 41-48						
1/29	at Binghamton*	L, 49-70						
2/1	Stony Brook*	L, 46-68						
2/4	Boston U.*	L, 50-65						
2/9	at Hartford*	L, 53-70						
2/12	Maine*	L, 52-61						
2/18	at Vermont*	W, 65-62						
2/22	at New Hampshire*	L, 55-70						
2/25	at Stony Brook*	L, 71-80						
3/1	Binghamton *	L, 56-77						
3/4	UMBC*	W, 63-55						
3/9	vs. Maine\$	L, 56-73						
* Americ	a East Conference Opponent							
+ St. Bonaventure Shootout								
(Elmira, N.Y.)								
# Pepsi Arena (Albany, N.Y.)								
^ Contra	Costa Times Classic							

2004-05

(Berkeley, Calif.)

Record: 14-14 (AE 9-9) Coach: Trina Patterson

\$ America East Tournament game

Captain(s): Danielle Hutcheson, Alicia Learn

11/19	at Morgan State	W, 73-54					
11/26	at Northern Arizona#	L, 61-64					
11/27	vs. Air Force#	W, 86-65					
12/1	at Fairleigh Dickinson	W, 63-47					
12/4	Bucknell^	W, 64-37					
12/7	at Syracuse	L, 56-66					
12/11	at Colgate	L, 77-83					
12/28	at Virginia+	L, 43-59					
12/29	vs. American+	W, 74-57					
1/5	at New Hampshire*	L, 43-53					
1/8	at Northeastern*	W, 67-64 (OT)					
1/12	Binghamton*	L, 47-57					
1/15	vs. Maine*^^	L, 42-57					
1/19	UMBC*	W, 52-46					
1/22	Vermont*	L, 56-68					
1/26	Hartford*	W, 64-56					
1/29	Boston U.*	W, 64-58					
2/2	at Stony Brook*	W, 76-73					
2/5	New Hampshire*	L, 61-71					
2/8	at Binghamton*	w, 50-49					
2/12	Maine*	L, 58-67					
2/16	at Vermont*	L, 72-90					
2/19	at UMBC*	L, 53-69					
2/23	Stony Brook*	W, 81-60					
2/26	Northeastern*	W, 78-68					
3/2	at Boston U.*	W, 70-57					
3/5	at Hartford*	L, 42-50					
3/10	vs. New Hampshire\$	L, 48-68					
* America East Conference Opponent							
	ern Arizona Tournament						
(Flagstaff, Ariz.)							
	^ Hudson Valley Community College						
(Troy, N.	Y.)						

+ Cavalier Classic (Charlottesville, Va.)

^^ Cumberland County Civic Center (Portland,
Maine)
\$ America East Tournament game

2003-04

Record: 13-16 (AE 9-9) Coach: Trina Patterson

Captain(s): Danielle Hutcheson, Sarah Sweetland

11/21	at Siena#	L, 46-63			
11/23	Navy	W, 77-55			
11/30	Fairleigh Dickinson	L, 59-66			
12/3	at Army	L, 72-79			
12/6	Colgate	L, 67-85			
12/13	Charleston Southern	W, 86-63			
12/21	at Bucknell	L, 45-52			
12/28	at Florida International^	W, 61-57			
12/29	vs. Pepperdine^	L, 49-70			
1/7	at New Hampshire*	L, 54-65			
1/10	Northeastern*	L, 52-73			
1/14	at Binghamton*	L, 60-70			
1/17	Maine*	L, 53-73			
1/21	Stony Brook*	W, 70-66			
1/24	at Hartford*	W, 57-53			
1/28	at Vermont*	L, 44-51			
1/31	Boston U.*	L, 60-77			
2/4	at UMBC*	W, 75-58			
2/7	New Hampshire*	W, 73-54			
2/11	Binghamton*	W, 60-57 (OT)			
2/14	at Maine*	L, 44-69			
2/18	at Stony Brook*	W, 80-73 (OT)			
2/21	Hartford*	W, 61-48			
2/25	Vermont*	L, 62-66			
2/28	at Northeastern*	W, 58-56			
3/2	at Boston U.*	L, 46-73			
3/6	UMBC*	W, 64-44			
3/11	vs. Hartford\$	W, 52-50			
3/12	vs. Maine\$	L, 49-62			
* America East Conference Opponent					

Pepsi Arena (Albany, N.Y.)

^ Sun and Fun Classic (Miami, Fla.)

\$ America East Tournament Game

2002-03

Record: 9-18 (AE 3-13) Coach: Trina Patterson

Captain(s): Jess McGinlay, Sarah Sweetland

11/22	at Siena#	L, 56-74
11/26	Yale	W, 88-76
12/1	at Sacred Heart	L, 63-69
12/6	at Cornell^	L, 41-57
12/7	vs. Long Island [^]	W, 55-52
12/12	Army	W, 65-49
12/15	Wagner	L, 66-74
12/21	at St. Francis, N.Y.+	W, 71-67
12/28	Towson	W, 58-39
1/2	Lafayette	W, 91-73
1/5	at Navy	W, 63-71
1/9	at Boston U.*	L, 68-87
1/12	at New Hampshire*	L, 64-68
1/15	at Vermont*	L, 48-61
1/18	Stony Brook*	L, 58-74
1/22	Binghamton*	W, 75-62
1/29	Hartford*	W, 70-63
2/1	at Northeastern*	L, 59-72
2/6	Boston U.*	L, 55-60
2/8	Maine*	L, 48-72
2/12	Northeastern*	W, 64-54
2/15	New Hampshire*	L, 61-62
2/19	at Binghamton*	L, 42-50
2/22	at Hartford*	L, 56-65 (OT)

2/26	at Maine*	L, 45-79
3/1	Vermont*	L, 58-75
3/5	at Stony Brook*	L, 68-80
* Americ		
# Pepsi A	rena (Albany, N.Y.)	
^ Cornell	Classic (Ithaca, N.Y.)	
+ at New	York Polytech (Brooklyn, N.Y.)	

2001-02

Record: 4-23 (AE 0-16)

Coach: Mari Warner

Captain(s): Cara Caffell, Marie Connors, Jess McGinlay

11/16	at Bucknell	L, 45-64				
11/21	Cornell	L, 62-64				
11/27	at Siena#	L, 59-76				
11/30	Navy	L, 55-69				
12/5	at Army	W, 65-63 (OT)				
12/8	Sacred Heart	W, 55-52				
12/11	at Yale	L, 61-80				
12/15	Colgate	L, 66-77				
12/22	St. Francis, N.Y.	L, 63-66				
12/28	at Towson	W, 66-60				
1/2	at Lafayette	W, 74-62				
1/6	at New Hampshire*	L, 56-72				
1/12	at Maine*	L, 58-88				
1/19	New Hampshire*	L, 42-50				
1/24	at Boston U.*	L, 71-77 (OT)				
1/26	at Northeastern*	L, 54-63				
1/31	Binghamton*	L, 54-60				
2/3	Stony Brook*	L, 46-55				
2/6	at Binghamton*	L, 54-63				
2/9	Vermont*	L, 65-69				
2/11	Hartford*	L, 68-74				
2/14	Maine*	L, 53-59				
2/16	Boston U.*	L, 61-80				
2/22	at Hartford*	L, 36-71				
2/24	at Stony Brook*	L, 58-70				
2/28	at Vermont*	L, 55-77				
3/2	Northeastern*	L, 69-81				
* America	* America East Conference Opponent					

Pepsi Arena (Albany, N.Y.)

2000-01

Record: 5-22

Coach: Mari Warner

Captain(s): Dawn DiMicco, Liz Tucker

11/17	at Colorado	L, 43-93
11/19	at Denver	L, 57-88
11/22	Iona	L, 47-61
11/25	at Lehigh*	L, 51-76
11/26	vs. Hofstra*	L, 48-64
11/29	at Buffalo	L, 56-71
12/5	Green Mountain	W, 77-46
12/8	at Stetson^	L, 64-75
12/9	vs. Navy^	W, 57-56
12/13	at Hartford	L, 60-82
12/16	at Wagner	L, 47-61
12/27	No. 18 Mississippi State	L, 57-62
12/30	Yale	L, 54-69
1/3	at Richmond	L, 77-87
1/6	Lafayette	W, 60-59
1/8	Pennsylvania	L, 51-64
1/13	Stony Brook	W, 83-59
1/16	Cornell	L, 46-60
1/18	at Colgate	W, 83-70
1/27	Dartmouth	L, 56-61
•	Harvard	L, 55-68
2/3	Army	L, 56-63
2/5	at Navy	L, 56-66
2/8	Binghamton	L, 60-75
	11/19 11/22 11/25 11/26 11/29 12/5 12/8 12/9 12/13 12/16 12/27 12/30 1/3 1/6 1/8 1/13 1/16 1/18 1/27 1/29 2/3	11/19 at Denver 11/22 lona 11/25 at Lehigh* 11/26 vs. Hofstra* 11/29 at Buffalo 12/5 Green Mountain 12/8 at Stetson^ 12/9 vs. Navy^ 12/13 at Hartford 12/16 at Wagner 12/27 No. 18 Mississippi State 12/30 Yale 1/3 at Richmond 1/6 Lafayette 1//8 Pennsylvania 1/13 Stony Brook 1/16 Cornell 1/18 at Colgate 1/27 Dartmouth 1/29 Harvard 2/3 Army 2/5 at Navy

YEAR-BY-YEAR RESULTS

2/15	at Daemen	L, 55-62	2/20	Stony Brook*	W, 67-60	1/11	Sacred Heart*	W, 77-70
2/17	at Stony Brook	L, 54-56	2/22	Southern Vermont	W, 93-42	1/14	at Keene State*	W, 58-50
2/24	Bucknell	L, 64-80	3/6	LIU-Southampton [^]	L, 64-70	1/16	at Sou. Conn. State*	W, 76-75
*Christn	nas City Classic		*NECC	Opponent		1/18	New Haven*	W, 78-69
(Bethleh	nem, Pa.)		#St. Joh	n's Classic (Jamaica, N.Y.)		1/20	at Franklin Pierce*	L, 64-78
^Stetsor	n Hatter Classic (DeLand, Fla	.)	+UNK T	hanksgiving Classic		1/22	N. Hampshire College*	W, 78-46
			(Kearne	ey, Neb.)		1/25	at New Haven*	W, 68-59
1999-2	2000 • NCAA Division I			al Key Classic		1/29	Stony Brook*	W, 82-59
Record:	12-15			Albany, N.Y.)		2/1	at Sacred Heart*	L, 68-73
Coach: N	Mari Warner			al Key Classic		2/4	at N. Hampshire Coll.*	L, 59-62
<u>Captain</u>	(s): Dawn DiMicco, Liz Tucker	<u> </u>		Arena, Albany, N.Y.)		2/8	Bridgeport*	L, 47-67
11/19	at Iona	W, 85-73		Tournament-Semifnals		2/12	at UMass-Lowell*	L, 46-70
11/23	Wagner	W, 63-60	(Philade	elphia, Pa.)		2/15	Franklin Pierce*	W, 63-56
11/30	at Manhattan	L, 56-74				2/18	at Stony Brook*	W, 59-54
12/3	at Cornell*	L, 72-75	1997-			2/20	S. Conn. State* New Haven^	W, 59-58
12/4	vs. Bucknell*	L, 65-89		14-13 (9-7 NECC)		2/23 2/25	Franklin Pierce+	W, 52-50 (OT) W, 66-53
12/7	at George Washington	L, 46-95		Mari Warner		3/1	at UMass-Lowell **	L, 44-70
12/9	Buffalo	L, 57-71	<u>Captain</u>	(s): Kerry Ochal, Kelly Paol	lino		Opponent	L, 44-70
12/22	Akron	L, 55-81	44/44	NA	VII. C4. 4C		Tournament-Quarterfinals	
12/29	at Robert Morris Richmond	L, 57-69	11/14	Merrimack	W, 61-46	(Albany	•	
1/2 1/5	at Holy Cross	L, 63-79	11/17 11/22	Concordia (N.Y.) Bowie State%	W, 93-48 L, 44-58		Tournament-Semifinals	
1/5 1/7	Brown	L, 50-66	11/22		L, 44-58 W, 70-54	(Albany		
1/9	Daemen	W, 62-51 W, 74-72	11/25	Dowling% Dominican	W, 70-54 W, 77-51		C Championship	
1/9	at Stony Brook	w, 74-72 W, 72-61	12/2	New Hampshire Coll.*	w, 77-51 W, 71-50			
1/15	at Lehigh	L, 72-75 (OT)	12/4	at New Haven*	W, 74-66 (OT)	1995-	96	
1/13	at Boston U.	L, 55-68	12/4	at Sou. Conn. State*	W, 66-57		13-14 (10-10 NECC)	
1/22	Colgate	L, 64-67	12/10	at UMass-Lowell*	L, 57-73		Division II	
1/25	at Dartmouth	L, 57-65	12/29	St. Augustine's\$	L, 58-68		Mari Warner	
1/29	at Harvard	L, 57-68	12/30	New Hampshire Coll.\$	W, 70-54		(s): Margaret Feerick, Sama	ntha Ginsberg.
2/2	at Army	W, 71-68	1/3	Merrimack+	L, 45-56	Erica W		,
2/5	Stony Brook	L, 52-67	1/4	Bridgeport+	W, 76-57			
2/7	at Lafayette	W, 57-60	1/8	Stony Brook*	W, 79-56	11/21	Merrimack	L, 76-78 (OT)
2/11	St. Joseph, Vt.	W, 78-30	1/10	at Franklin Pierce*	L, 51-54	11/28	at LIU-Southampton	L, 75-83
2/13	at No. 17 Mississippi State	L, 34-84	1/14	S.Conn. State*	W, 91-56	12/2	New Haven*	W, 75-89
2/15	Green Mountain	W, 69-40	1/18	Sacred Heart*	L, 72-79 (OT)	12/3	S. Conn. St.*	W, 83-78 (OT)
2/23	at Bucknell	W, 64-63	1/24	Franklin Pierce*	L, 43-52	12/9	at UMass-Lowell*	L, 89-92
2/28	Navy	W, 56-50	1/27	at N. Hampshire Coll.*	L, 70-71	12/10	at N. Hampshire Coll.*	L, 67-87
Cornel	l Classic (Ithaca, N.Y.)		1/29	New Haven	W, 78-54	12/31	District of Columbia+	L, 66-73
			1/31	Bridgeport*	W, 79-60	1/1	at Columbia Union+	W, 55-48
1998-9	99		2/4	UMass-Lowell*	L, 56-59	1/6	Bridgeport*	L, 63-72
	13-14 (9-9 NECC)		2/7	at Sacred Heart*	L, 62-74	1/7	Sacred Heart*	L, 60-71
Coach: N	Mari Warner		2/9	at Bridgeport*	W, 72-60	1/10	at S. Conn. State*	L. 78-93
Captains	s: Alison Bowe, Kelly Paolino	, Liz Tucker	2/11 2/14	Binghamton at Stony Brook*	L, 52-60 W, 62-50	1/13 1/14	at Franklin Pierce* at Keene State*	L, 59-64 W, 62-48
			3/7	at Adelphi**	vv, 62-30 L, 67-71	1/14	at Stony Brook*	W, 59-46
11/14	at Merrimack	W, 57-54		Opponent	L, 07-71	1/20	N. Hampshire College*	W, 81-66
11/20	at St. John's#	L, 52-70		t College Classic (Smithfiel	dRI)	1/21	UMass-Lowell*	W, 92-73
11/21	Houston#	L, 47-71		rse New Year's Classic	α,,,,,,	1/24	at Le Moyne*	W, 90-80
11/27	Metro State+	L, 54-62		Shores, Fla.)		1/30	Southern Vermont	W, 110-42
11/28	Nebraska-Kearney+	L, 52-80	•	Key Classic (Albany, N.Y.)		2/3	Keene State*	W, 75-45
12/2	Franklin Pierce*	L, 48-66		Tournament-Semifinals		2/4	Franklin Pierce*	L, 77-78 (OT)
12/5	at So. Conn. State*	W, 52-35		n City, N.Y.)		2/7	Le Moyne*	W, 75-46
12/9	at UMass-Lowell*	W, 74-69		. ,		2/10	at Sacred Heart*	L, 64-38
12/12	New Haven*	W, 78-58	1996-	97		2/11	at Bridgeport*	L, 60-78
12/29	Edinboro++ Saint Rose**	W, 89-86 (OT)		: 19-9 (12-6 NECC)		2/17	at New Haven*	L, 43-47
12/30 1/6	at Sacred Heart*	W, 84-72 L, 65-70		Mari Warner		2/18	Stony Brook*	W, 57-46
1/9	New Hampshire Coll.*	W, 94-62		(s): Samantha Ginsberg, K	atie Zeglis	2/25	at Sacred Heart**	W, 74-67
1/9 1/11	Bridgeport*	W, 84-60				3/1	UMass-Lowell++	L, 43-75
1/16	UMass-Lowell*	L, 62-76	11/18	at Merrimack	L, 58-84		Opponent	
1/18	at Bridgeport*	W, 81-65	11/23	LIU-Southampton	L, 71-72		bia-Union Tournament	
1/23	Southern Conn. State*	L, 45-54	11/26	at Dominican	W, 71-68		a Park, Md.)	
1/27	Binghamton*	L, 43-59	12/1	SUNY-New Paltz	W, 91-37		Tournament - Quarterfinals	
1/30	at New Haven*	L, 65-76	12/4	UMass-Lowell*	L, 66-63		C Tournament Semifinals	
2/3	at Franklin Pierce*	L, 38-59	12/7	at Bridgeport*	W, 57-56	(Bridge	port, Conn.)	
2/6	Sacred Heart*	W. 64-62	12/14	Keene State*	W, 74-56			

W, 69-67

W, 61-58

W, 66-44

Columbia Union

Quinnipiac

Le Moyne

12/30

1/5

1/7

W, 64-62

W, 58-41

L, 49-58

L, 61-70

2/6

2/10

2/13

2/17

Sacred Heart*

at Stony Brook*

at Binghamton*

at N. Hampshire Coll.*

YEAR-BY-YEAR RESULTS :

1994-95

Record: 16-9 Coach: Mari Warner

Captain(s): Mickey Smith, Christy Squires

11/19	Union+	W, 81-56			
11/20	Skidmore+	W, 67-47			
11/22	at Binghamton	L, 44-48			
11/30	William Smith	L, 58-67			
12/3	Eastern Connecticut*	W, 54-33			
12/4	Notre Dame, Md.*	W, 73-62			
12/9	New York U.	L, 56-70			
1/5	at Buffalo State	W, 75-67			
1/9	Wilkes	W, 91-69			
1/11	at Ithaca	L, 49-52			
1/14	Hunter	W, 81-50			
1/17	Rensselaer	W, 68-60			
1/20	Staten Island++	W, 98-25			
1/21	St. John Fisher++	L, 58-77			
1/24	at SUNY-Plattsburgh	W, 61-35			
1/26	Union	W, 72-62			
1/28	at Stony Brook	L, 63-64			
1/31	Skidmore	W, 65-55			
2/2	at Southern Vermont	W, 92-35			
2/6	Utica College	W, 81-51			
2/9	SUNY-Cortland	L, 56-61			
2/11	at Elmira	L, 61-64			
2/14	at Hamilton	W, 83-62			
2/18	Nazareth	W, 68-56			
2/21	at Ithaca**	L, 64-68			
+Capital District Tour. (Albany, N.Y.)					
*Manhattanville Alumnae Tournament					

(Purchase, N.Y.)

++Lady Dane Tournament

(Albany, N.Y.)

**NYSWCAA Tournament (Ithaca, N.Y.)

1993-94

Record: 15-9 Coach: Mari Warner

Captain(s): Lynda Nealis, Mickey Smith

11/20	Rensselaer+	W, 79-62				
11/21	Skidmore+	L, 53-55				
11/23	Binghamton	W, 65-53				
12/4	Ramapo*	W, 70-57				
12/5	at Worcester State*	W, 63-48				
12/9	at William Smith	L, 56-71				
12/12	Buffalo State	L, 75-81 (2OT)				
1/3	at New York U.	L, 45-67				
1/6	at Skidmore	W, 70-65				
1/10	at Wilkes	W, 68-66				
1/15	at Hunter	W, 79-68				
1/18	Ithaca	W, 82-46				
1/21	Adelphi**	W, 62-57				
1/22	St. John Fisher**	L, 60-72				
1/25	SUNY-Plattsburgh	W, 68-38				
1/27	at Union	W, 69-77				
1/29	Stony Brook	W, 74-64				
2/2	at SUNY-Cortland	L, 50-58				
2/7	at Utica	W, 66-29				
2/12	Elmira	L, 61-70				
2/15	Hamilton	W, 71-51				
2/19	at Nazareth	L, 66-82				
2/22	Rensselaer	W, 73-67				
2/25	Stony Brook++	L, 41-67				
+Capital	+Capital District Tournament (Schenectady, N.Y.)					
*Worcester State Invitational						

++NYSWCAA Tournament (Rochester, N.Y.)

1992-93

Record: 14-9 Coach: Mari Warner Captain(s): Casey Stanley

	,,				
11/21	Rensselaer+	W, 72-56			
11/22	at Skidmore+	L, 67-55			
11/24	at Binghamton	L, 61-69			
12/2	William Smith	W, 97-91 (2OT)			
12/6	New York U.	L, 56-64			
12/10	at Ithaca	W, 66-63			
1/4	at SUNY-Plattsburgh	L, 63-67			
1/6	at Buffalo State	W, 73-66			
1/9	at New York U.	L, 60-76			
1/16	Hunter	W, 66-41			
1/19	at Rensselaer	L, 56-70			
1/23	Staten Island*	W, 74-38			
1/24	Norwich	W, 66-64 (OT)			
1/28	Union	W, 80-50			
2/2	SUNY-Cortland	W, 77-48			
2/4	at Stony Brook	W, 70-63			
2/8	Utica	W, 85-38			
2/10	Western Connecticut	L, 53-60			
2/13	at Keuka	W, 103-85			
2/16	at Hamilton	L, 51-65			
2/20	Nazareth	W, 76-69			
2/23	Skidmore	W, 53-43			
2/26	Rochester**	L, 51-61			
+Capital	District Tournament				
(Saratog	a Springs, N.Y.)				
*Lady Dane Tournament (Albany, N.Y.)					
**NYSW	CAA Tournament				

1991-92

(Ithaca, N.Y.)

Record: 22-5 Coach: Mari Warner

Captain(s): Laurie Annunziato, Faith Miller, Casey Stanley

11/22	Nazareth+	W, 97-57
11/23	at Rochester+	L, 64-73
11/26	Binghamton	W, 73-53
12/2	New York U.	W, 67-56
12/7	at Rensselaer*	W, 82-62
12/8	Skidmore*	W, 67-40
12/11	Ithaca	W, 68-45
1/6	at Hunter	W, 56-54
1/7	at New York U.	W, 66-54
1/11	Buffalo State	W, 91-72
1/14	at W. Connecticut	L, 46-61
1/16	SUNY-New Paltz	W, 84-67
1/21	Rensselaer	W, 65-38
1/25	Norwich#	W, 79-75
1/26	Emmanuel#	W, 65-58
1/28	SUNY-Plattsburgh	W, 75-53
1/30	at Union	W, 68-54
2/5	at SUNY-Cortland	L, 67-80
2/8	at Old Westbury	W, 64-36
2/10	at Utica	W, 61-45
2/15	Keuka	W, 51-48
2/18	Hamilton	L, 55-73
2/22	at Nazareth	W, 80-65
2/28	at Hartwick%	W, 65-61
2/29	Hamilton%	L, 50-60

+UR/Holiday Inn Tip-Off Tournament (Rochester, N.Y.) *Capital District Tournament (Troy, N.Y.) #Lady Dane Tournament (Albany, N.Y.) %NYSWCAA Tournament (Oneonta, N.Y.)

1990-91

Record: 10-14 Coach: Mari Warner

**NCAA Tournament

Captain(s): Faith Miller, Tara Mizell, Michelle Traver

11/17	at Stony Brook+	L, 62-81			
11/18	Dickinson+	W, 81-37			
11/20	Union	W, 61-43			
11/27	at Union*	L, 55-56			
11/28	Rensselaer*	W, 63-60			
12/1	at Rensselaer	L, 69-70			
12 /3	New York U.	L, 56-64 (OT)			
12/5	at E. Connecticut St.	L, 58-79			
12/8	at Ithaca	W, 76-73 (OT)			
12/12	at Buffalo	L, 60-75			
1/6	Hunter	W, 66-44			
1/9	at New York U.	L, 53-54			
1/12	at Buffalo State	L, 56-71			
1/16	Western Connecticut	L, 53-61			
1/19	SUNY-Cortland	W, 68-49			
1/22	at SUNY-Plattsburgh	W, 80-51			
1/26	C.C.N.Y.#	W, 78-35			
1/27	Emmanuel#	L, 59-63			
1/31	at Hartwick	L, 36-65			
2/2	Nazareth	W, 73-68			
2/4	Saint Rose	L, 55-63			
2/9	Old Westbury	W, 100-41			
2/11	Utica	W, 76-36			
2/19	at Hamilton	L, 60-64			
+Stony Brook Tournament					
(Stony Brook, N.Y.)					

1989-90

Record: 13-12 Coach: Mari Warner

(Schenectady, N.Y.)

*Capital District Tournament

#Lady Dane Tournament (Albany, N.Y.)

Captain(s): Lisa Ginsberg, Gina Richardson, Pam Wilson

11/17	Clarkson+	L, 85-89 (OT)
11/18	at Rochester+	W, 74-40
11/28	at Nazareth	L, 66-94
11/30	New York U.	W, 64-59
12/2	Russell Sage*	W, 82-53
12/3	Union*	W, 69-56
12/6	E. Connecticut St.	L, 53-63
12/9	Ithaca	W, 65-58
12/12	at Binghamton	W, 61-51
12/14	Rensselaer	W, 77-59
1/6	at Union	W, 72-66
1/10	at New York U.	L, 61-86
1/12	Buffalo State	L, 52-73
1/16	at Keuka	L, 67-82
1/21	at SUNY-Cortland	L, 50-74
1/23	SUNY-Plattsburgh	W, 88-35
1/27	John Jay#	W, 71-37
1/28	Colby#	L, 59-66
1/30	at Manhattanville	W, 88-58
2/1	Hartwick	L, 51-64

(Worcester, Mass.)

**Lady Dane Tournament (Albany, N.Y.)

W, 67-50

L, 57-69

William Smith**

E. Connecticut St.**

3/7

3/13

YEAR-BY-YEAR RESULTS

2/6	at Old Westbury	W, 102-54	2/13	Binghamton	W, 67-51	2/1	SUNY-Plattsburgh	W, 101-80
2/12	at Utica	W, 77-65	2/15	Buffalo State	W, 59-55	2/3	Hartwick	W, 71-63
		•	-		•			· · · · · · · · · · · · · · · · · · ·
2/17	Stony Brook	L, 79-87 (2OT)	2/20	Saint Rose*	W, 74-62	2/6	at Russell Sage	W, 78-41
2/20	Hamilton	L, 67-69	2/21	Rensselaer*	W, 61-54	2/8	at Oneonta State	W, 62-43
2/23	Hartwick	L, 57-69	2/23	Hamilton	W, 74-67	2/12	at Binghamton	W, 78-66
+Roches	ster Invitational		2/26	Clarkson	W, 85-72	2/14	Saint Rose*	W, 83-31
(Roches	ter, N.Y.)		3/5	at Rochester**	L, 57-63	2/15	at Rensselaer*	W, 60-46
*Capital	District Tournament		+EMM ⁻	Tournament		2/17	SUNY-Potsdam	W, 70-39
(Albany,	N.Y.)		*Capita	l District Tournament		2/21	SUNY-Geneseo#	W, 75-56
	ane Tournament (Albany	. N.Y.)		Tournament (Rochester, N	1.Y.)	2/22	at Buffalo State#	L, 73-80
, -		, ,		, , ,	,	2/28	Columbia**	W, 74-67
4000	20		4000	27		3/1	at New York U.**	W, 68-66
1988-8			1986-			3/7	at Salem State**	L, 79-90
Record:			Record:			-		L, 79-90
Coach: I	Mari Warner		Coach:	Mari Warner			n Connecticut Tournament	
Captain	(s): Mindy McLaughlin, Li	sa Parrish	<u>Captain</u>	(s): Kim Koselak, Chris LaB	<u>ombard</u>		l District Tournament	
						•	laer, N.Y.)	
11/19	at E. Connecticut+	L, 53-60	11/25	Manhattanville	W, 66-45	#SUNYA	C Playoffs (Buffalo, N.Y.)	
11/20	North Park+	W, 81-61	12/3	SUNY-New Paltz	W, 71-31	**NCAA	A Tournament	
11/29	Nazareth	W, 66-59	12/6	at SUNY-Cortland	w, 70-60			
12/3	at Ithaca	W, 66-61	12/9	Binghamton	W, 80-54	1984-8	5	
12/5	SUNY-Cortland	•	12/12	•	W, 73-67	Record:	23-4	
-		W, 86-80 (OT)	-	Marywood+	·		Mari Warner	
12/7	Manhattanville	W, 88-61	12/13	at Scranton+	L, 57-79		s): Ronnie Patterson, Chris Can	nata Nangy Gracco
12/12	at Rensselaer	W, 72-66	1/8	at Rensselaer	71-49, W	Captairi	s). Notifile Fatterson, Chris Cari	riata, Naricy Grasso
1/7	Union	w, 66-46	1/10	at Nazareth	W, 79-69 (OT)	44/00		144 00 50
1/11	New York U.	L, 44-56	1/13	at Union	W, 61-41	11/20	at Rensselaer	W, 80-59
1/14	at Buffalo State	L, 59-62	1/17	at Oneonta State	W, 71-53	11/27	Oneonta State	W, 65-63
1/17	Keuka	L, 48-68	1/22	at SUNY-Plattsburgh	W, 81-79	11/29	at SUNY-Cortland	L, 59-68
1/21	Albany Pharmacy*	w, 85-42	1/24	at SUNY-Potsdam	W, 68-49	12/1	at Binghamton	W, 68-56
1/22	Rensselaer*	W, 60-52	1/28	SUNY-Cortland	W, 53-50	12/4	Saint Rose	W, 84-48
1/23	SUNY-Plattsburgh	W, 74-63	1/31	C.C.N.Y.	L, 55-56	12/7	SUNY-Potsdam	W, 99-44
1/28	Kean#	L, 62-84	2/2	at Hartwick	W, 69-66	12/8	SUNY-New Paltz	W, 77-25
		•	-		•	12/11	at Castleton State	W, 65-46
1/29	Rochester#	W, 61-59	2/4	at SUNY-New Paltz	W, 73-48	12/15	at Hartwick	W, 77-62
2/1	at Hartwick	L, 46-60	2/7	at Stony Brook	L, 73-81	-		· · · · · · · · · · · · · · · · · · ·
2/3	William Smith	L, 44-56	2/10	at Binghamton	W, 85-45	1/12	Skidmore	W, 78-45
2/8	at Oneonta State	W, 74-56	2/14	Rensselaer*	W, 69-47	1/15	at Russell Sage	W, 70-40
2/11	Binghamton	W, 74-21	2/15	at Saint Rose*	W, 65-50	1/17	at Union	W, 65-46
2/15	at SUNY-Plattsburgh	W, 86-64	2/23	Oneonta State	W, forfeit	1/19	at SUNY-Oswego	W, 69-42
2/18	at Stony Brook	L, 69-71	2/27	at Buffalo State++	Ĺ, 76-83	1/25	SUNY-Plattsburgh	W, 59-29
2/21	at Hamilton	W, 72-70	3/4	Clarkson**	W, 73-55	1/26	at St. Michael's	L, 69-78
2/24	at Nazareth**	L, 75-76	3/7	Nazareth**	L, 63-65	1/29	Binghamton	W, 80-57
-		•	-	on Poinsetta Tournament	L, 03-03	1/31	Hamilton	w, 79-54
	n Connecticut Tournamer	it (Willimantic,				2/2	at Utica Tech	W, 91-48
Conn.)			(Scranto			2/5	at Oneonta State	W, 65-46
	District Tournament			l District Tournament		-		· · · · · · · · · · · · · · · · · · ·
#Lady D	ane Tournament		(Albany	, N.Y.)		2/8	at SUNY-Plattsburgh	W, 76-73
(Albany,	N.Y.)		++SUNY	'AC Playoffs (Potsdam, N.Y.)	2/9	at SUNY-Potsdam	W, 76-48
**NYSW	/CAA Tournament		**ECAC	Upstate N.Y. Tournament		2/12	SUNY-Cortland	W, 76-66
(Roches	ter, N.Y.)		(Albany	, N.Y.)		2/15	at Union*	W, 82-62
						2/16	vs. Rensselaer*	W, 57-52
1987-8	20		1985-	86		2/22	Buffalo#	W, 71-58
						2/23	Buffalo State#	L, 64-74
Record:			Record:			3/2	Nazareth#	L, 57-66
	Mari Warner			Mari Warner		-	l District Tournament	•
<u>Captain</u>	<u>(s): Julie Hotmer, Donna H</u>	<u>Iughes, Cindy Jensen</u>	<u>Captain</u>	(s): Lori Bayba, Rainny Les	ane		ectady, N.Y.)	
						•	AC Playoffs (Albany, N.Y.)	
11/21	Scranton+	L, 55-65	11/23	at E. Connecticut+	L, 68-72	#3UNTA	C Playons (Albany, N.f.)	
11/22	Christopher Newport+	W, 72-57	11/24	Columbia+	L, 69-70			
11/24	Eastern Connecticut	W, 62-38	12/2	at Skidmore	W, 68-24	1983-	84	
12/4	Ithaca	W, 87-74	12/4	at SUNY-Cortland	W, 66-58	Record:	15-10	
12/4	Stony Brook	L, 60-68 (OT)	12/7	at SUNY-Plattsburgh	W, 64-61	Coach:	Mari Warner	
12/7	Rensselaer		12/7	SUNY-New Paltz	W, 91-46		(s): Ronnie Patterson, Peg So	guazzo
		W, 74-51				22000111	,_,	
12/9	Manhattanville	W, 65-47	12/11	Castleton State	W, 82-54	11/19	at Saint Rose	W, 65-59
12/11	Hartwick	W, 74-49	12/14	Oneonta State	W, 95-63			· · · · · · · · · · · · · · · · · · ·
1/9	Nazareth	L, 58-59	1/9	Rensselaer	W, 76-56	11/22	Rensselaer	L, 50-62
1/16	Oneonta State	W, 80-46	1/11	at Nazareth	W, 57-56	11/29	at Oneonta State	L, 57-67
1/22	Staten Island	W, 95-40	1/14	Union	W, 77-37	12/1	SUNY-Oswego	W, 66-53
1/25	SUNY-Plattsburgh	W, 79-53	1/16	at New Rochelle	W, 67-60	12/3	at Manhattanville*	W, 44-42
1/27	SUNY-Cortland	L, 65-74	1/20	at SUNY-New Paltz	W, 90-26	12/4	vs. Ithaca*	L, 40-67
2/2	New York U.	L, 107-114	1/22	Binghamton	W, 70-33	12/6	at SUNY-New Paltz	W, 81-33
2/2	William Smith	L, 107-114 W 72 62	1/25	at CLINV Datedam	W, 70-33	12/9	at Clarkson	W. 54-30

W, 54-30

W, 51-45

W, 62-32

at SUNY-Potsdam

SUNY-Oswego

SUNY-Cortland

2/5

2/6

2/9

William Smith

Oneonta State

Rochester

W, 73-62

W, 58-42

W, 73-47

1/25

1/27

1/29

12/9

12/10

12/13

W, 67-33

W, 87-66

W, 63-47

at Clarkson

Russell Sage

at SUNY-Potsdam

YEAR-BY-YEAR RESULTS ===

1/19	at Union	L. 47-48	*Canita	l District Tournament		at Castleton State	L, 55-75
1/21	at Skidmore	W, 53-38	(Troy, N			Skidmore	L, 49-74
1/22	at Saint Rose	W, 55-40	()	,		Siena	L, 46-77
1/25	at Rensselaer	W, 73-59	1980-	Ω1		at St. Michael's	L, 48-65
1/28	William Smith	W, 62-39	Record			Utica	L, 28-106
1/29	St. Michael's	L, 56-72		Amy Kidder			
2/1	at Binghamton	L, 65-67		(s): Nancy Halloran, Laurie	Briggs	1977-78	
2/4	at SUNY-Plattsburgh	L, 70-72	captan	137. Harrey Francian, Laure	511883	Record: 2-12	
2/9	Hamilton	L, 58-65	11/25	at Rensselaer	L, 44-59	Coach: Johnetta Hill	
2/11	Utica Tech	W, 60-44	12/2	at Saint Rose	L, 32-62	Captain(s): Elizabeth Prosalik, Ve	ronica Cox
2/14	Hartwick	W, 70-57	12/5	SUNY-Plattsburgh	W, 51-46		
2/17	Rensselaer	W, 71-58	12/6	at Castleton State	L, 59-70	No Game-by-Game Results Availa	able
2/18	Saint Rose	W, 69-60	12/10	SUNY-New Paltz	W, 66-33	·	
2/21	at Oneonta State	L, 58-72	12/12	SUNY-Potsdam	L, 61-68	1976-77	
3/2	Nazareth	L, 47-64	1/21	Le Moyne	L, 46-84	Record: 1-13	
*Manha	ttanville Tournament		1/24	vs. Clarkson#	W, 73-37	Coach: Karen Cunningham	
			1/26	at Union	L, 73-84	Captain(s): Nancy Bartle, Mary El	llen Folev
1982-8	33		1/28	Rensselaer	L, 56-61		-
Record:	14-6		1/31	at St. Michael's	L, 41-75	SUNY-Oswego	L, 38-74
	Mari Warner		2/2	Siena	L, 45-99	at Saint Rose	W, 59-41
Captain(s): Robin Gibson		2/5	Binghamton	L, 56-60	SUNY-New Paltz	L, 41-42
			2/7	Skidmore	W, 60-53	St. Lawrence	L, 34-56
11/20	Saint Rose	L, 52-60	2/9	Union	W, 57-55	SUNY-Potsdam	L, 38-70
11/23	at Rensselaer	W, 79-59	2/12	at Hamilton	L, 37-60	at Russell Sage	L, 31-64
12/1	Skidmore	W, 66-53	2/14	at Hartwick	L, 55-84	at Castleton State	L, 39-59
12/4	Castleton State	W, 59-56	2/17	at SUNY-Oswego	L, 50-72	Binghamton	L, 39-41
12/7	SUNY-New Paltz	W, 55-49	2/20	at Union*	W, 64-61	at Siena	L, 43-54
12/10	SUNY-Potsdam	W, 61-56	2/21	vs. Saint Rose*	L, 68-73	at Colgate	L, 37-78
12/13 1/20	at Russell Sage	W, 73-32	2/25 #at Sair	at Russell Sage	W, 64-62	at Oneonta State	L, 32-84
1/20	at Union vs. SUNY-Fredonia*	W, 74-65 W, 75-73		l District Tournament		at Hartwick	L, 23-65
1/23	at SUNY-Oswego*	L, 59-74		ectady, N.Y.)		Union	L, 27-40
1/26	Rensselaer	W, 62-59	(Schen	cctady, N.I.,		vs. Stony Brook*	L, 30-78
1/28	Clarkson	W, 62-38				*Brooklyn, N.Y.	
2/2	Binghamton	W, 70-53	1979-			1975-76	
2/4	SUNY-Plattsburgh	L, 73-75	Record			Record: 2-11	
2/5	at Vassar	W, 59-47		Amy Kidder		Coach: Barbara Palm	
2/10	at Hamilton	L, 56-70	<u>Captair</u>	(s): Colleen Thompson, Lau	rie Briggs	Captain(s): Nancy Bartle, Mary El	llen Foley
2/12	at Pace	L, 62-72	GL : J		M 20 25		1 25 62
2/15	at Hartwick	L, 56-74	Skidmo		W, 39-35	at Skidmore	L, 35-63
2/18	at Saint Rose#	W, 57-49	SUNY-C	/-Plattsburgh	L, 30-47 W, 43-42	Siena Castleton State	W, 71-35 L, 62-73
2/19	vs. Rennselaer#	W, 53-38		/-Potsdam	L, 44-73	at SUNY-Potsdam	L, 41-67
*Osweg	o Tournament			/-New Paltz	W, 75-53	at SUNY-Oswego	L, 26-65
-	District Tournament		Rensse		L, 38-55	Colgate	L, 40-57
(Albany,	N.Y.)		at Le M		L, 32-64	Russell Sage	L, 44-83
			Hamilto		L, 47-58	at Binghamton	L, 54-78
1981-8	32		at Rens		L, 46-54	at Utica	L, 42-53
Record:	8-12		Saint R		W, 51-44	Oneonta State	L, 33-65
	Amy Kidder		St. Mic	nael's	L, 32-60	Saint Rose	W, 70-35
Captain(s): Nancy Halloran, Carol \	Nallace, Laurie Briggs	at Siena	a	L, 42-76	Hartwick	L, 35-64
			at Bing	namton	L, 46-49	at Union	L, 56-60
11/21	at Saint Rose	W, 61-59	at Saint	Rose	L, 54-56		
11/24	at Rensselaer	W, 55-54	Castlet	on State	L, 44-71	1974-75	
12/1	at Skidmore	L, 56-59	at Utica	Tech	W, 72-35	Record: 3-9	
12/3	at SUNY-Oswego	L, 56-59 (OT)	Russell	•	L, 45-60	Coach: Barbara Palm	
		L, 43-49	Hartwi	ck	L, 48-79		_
12/5	Castleton State	144 50 22					
12/9	at SUNY-New Paltz	W, 59-32	Saint R		L, 54-56	at SUNY-Oswego	L, 34-71
12/9 12/12	at SUNY-New Paltz at Russell Sage	W, 53-47	Saint Ro Skidmo	re*	L, 54-56 W, 65-60	at SUNY-Oswego St. Lawrence	L, 34-71 L, 35-58
12/9 12/12 1/27	at SUNY-New Paltz at Russell Sage Rensselaer	W, 53-47 L, 51-54	Saint Ro Skidmo			9	
12/9 12/12 1/27 1/30	at SUNY-New Paltz at Russell Sage Rensselaer at Clarkson	W, 53-47 L, 51-54 W, 66-24	Saint Ro Skidmo *Capita	re* I District Tournament		St. Lawrence	L, 35-58
12/9 12/12 1/27 1/30 2/1	at SUNY-New Paltz at Russell Sage Rensselaer at Clarkson Union	W, 53-47 L, 51-54 W, 66-24 L, 53-58	Saint Ro Skidmo *Capita 1978-	re* I District Tournament 79		St. Lawrence Binghamton	L, 35-58 W, 62-20 L, 48-51 L, 29-47
12/9 12/12 1/27 1/30 2/1 2/3	at SUNY-New Paltz at Russell Sage Rensselaer at Clarkson Union at Binghamton	W, 53-47 L, 51-54 W, 66-24 L, 53-58 L, 52-71	Saint Ro Skidmo *Capita 1978- Record	re* I District Tournament 79 : 0-12		St. Lawrence Binghamton vs. Buffalo State* at Oneonta State SUNY-New Paltz	L, 35-58 W, 62-20 L, 48-51 L, 29-47 W, 70-38
12/9 12/12 1/27 1/30 2/1 2/3 2/5	at SUNY-New Paltz at Russell Sage Rensselaer at Clarkson Union at Binghamton at SUNY-Plattsburgh	W, 53-47 L, 51-54 W, 66-24 L, 53-58 L, 52-71 L, 57-58	Saint Ro Skidmo *Capita 1978- Record Coach:	re* I District Tournament 79 : 0-12 Johnetta Hill	W, 65-60	St. Lawrence Binghamton vs. Buffalo State* at Oneonta State SUNY-New Paltz at Colgate	L, 35-58 W, 62-20 L, 48-51 L, 29-47 W, 70-38 L, 39-56
12/9 12/12 1/27 1/30 2/1 2/3 2/5 2/6	at SUNY-New Paltz at Russell Sage Rensselaer at Clarkson Union at Binghamton at SUNY-Plattsburgh at SUNY-Potsdam	W, 53-47 L, 51-54 W, 66-24 L, 53-58 L, 52-71 L, 57-58 L, 54-73	Saint Re Skidmo *Capita 1978- Record Coach: at Ham	re* I District Tournament 79 10-12 Johnetta Hill ilton	W, 65-60 L, 69-70	St. Lawrence Binghamton vs. Buffalo State* at Oneonta State SUNY-New Paltz at Colgate at Russell Sage	L, 35-58 W, 62-20 L, 48-51 L, 29-47 W, 70-38 L, 39-56 L, 33-72
12/9 12/12 1/27 1/30 2/1 2/3 2/5 2/6 2/9	at SUNY-New Paltz at Russell Sage Rensselaer at Clarkson Union at Binghamton at SUNY-Plattsburgh at SUNY-Potsdam Utica Tech	W, 53-47 L, 51-54 W, 66-24 L, 53-58 L, 52-71 L, 57-58 L, 54-73 W, 67-37	Saint Re Skidmo *Capita* 1978- Record Coach: at Ham at Saint	re* I District Tournament 79 10-12 Johnetta Hill Iton Rose	W, 65-60 L, 69-70 L, 49-52	St. Lawrence Binghamton vs. Buffalo State* at Oneonta State SUNY-New Paltz at Colgate at Russell Sage SUNY-Potsdam	L, 35-58 W, 62-20 L, 48-51 L, 29-47 W, 70-38 L, 39-56 L, 33-72 L, 34-59
12/9 12/12 1/27 1/30 2/1 2/3 2/5 2/6	at SUNY-New Paltz at Russell Sage Rensselaer at Clarkson Union at Binghamton at SUNY-Plattsburgh at SUNY-Potsdam	W, 53-47 L, 51-54 W, 66-24 L, 53-58 L, 52-71 L, 57-58 L, 54-73	Saint Re Skidmo *Capita 1978- Record Coach: at Ham at Saint SUNY-P	re* I District Tournament 79 10-12 Johnetta Hill ilton	L, 69-70 L, 49-52 L, 50-62	St. Lawrence Binghamton vs. Buffalo State* at Oneonta State SUNY-New Paltz at Colgate at Russell Sage SUNY-Potsdam at Brooklyn JV	L, 35-58 W, 62-20 L, 48-51 L, 29-47 W, 70-38 L, 39-56 L, 33-72 L, 34-59 W, 54-44
12/9 12/12 1/27 1/30 2/1 2/3 2/5 2/6 2/9 2/11	at SUNY-New Paltz at Russell Sage Rensselaer at Clarkson Union at Binghamton at SUNY-Plattsburgh at SUNY-Potsdam Utica Tech Hamilton	W, 53-47 L, 51-54 W, 66-24 L, 53-58 L, 52-71 L, 57-58 L, 54-73 W, 67-37 L, 57-65	Saint Re Skidmo *Capita 1978- Record Coach: at Ham at Saint SUNY-P Utica	re* I District Tournament 79 10-12 Johnetta Hill ilton Rose lattsburgh	L, 69-70 L, 49-52 L, 50-62 L, 48-79	St. Lawrence Binghamton vs. Buffalo State* at Oneonta State SUNY-New Paltz at Colgate at Russell Sage SUNY-Potsdam at Brooklyn JV vs. Stony Brook^	L, 35-58 W, 62-20 L, 48-51 L, 29-47 W, 70-38 L, 39-56 L, 33-72 L, 34-59 W, 54-44 L, 37-66
12/9 12/12 1/27 1/30 2/1 2/3 2/5 2/6 2/9 2/11 2/13	at SUNY-New Paltz at Russell Sage Rensselaer at Clarkson Union at Binghamton at SUNY-Plattsburgh at SUNY-Potsdam Utica Tech Hamilton Pace	W, 53-47 L, 51-54 W, 66-24 L, 53-58 L, 52-71 L, 57-58 L, 54-73 W, 67-37 L, 57-65 L, 70-77	Saint Re Skidmo *Capita 1978- Record Coach: at Ham at Saint SUNY-P Utica at Russ	re* I District Tournament 79 10-12 Johnetta Hill ilton Rose lattsburgh	L, 69-70 L, 49-52 L, 50-62 L, 48-79 L, 50-68	St. Lawrence Binghamton vs. Buffalo State* at Oneonta State SUNY-New Paltz at Colgate at Russell Sage SUNY-Potsdam at Brooklyn JV vs. Stony Brook^ at Hartwick	L, 35-58 W, 62-20 L, 48-51 L, 29-47 W, 70-38 L, 39-56 L, 33-72 L, 34-59 W, 54-44
12/9 12/12 1/27 1/30 2/1 2/3 2/5 2/6 2/9 2/11 2/13 2/15	at SUNY-New Paltz at Russell Sage Rensselaer at Clarkson Union at Binghamton at SUNY-Plattsburgh at SUNY-Potsdam Utica Tech Hamilton Pace Hartwick	W, 53-47 L, 51-54 W, 66-24 L, 53-58 L, 52-71 L, 57-58 L, 54-73 W, 67-37 L, 57-65 L, 70-77 L, 66-81	Saint Russat Hart	re* I District Tournament 79 10-12 Johnetta Hill ilton Rose lattsburgh	L, 69-70 L, 49-52 L, 50-62 L, 48-79	St. Lawrence Binghamton vs. Buffalo State* at Oneonta State SUNY-New Paltz at Colgate at Russell Sage SUNY-Potsdam at Brooklyn JV vs. Stony Brook^	L, 35-58 W, 62-20 L, 48-51 L, 29-47 W, 70-38 L, 39-56 L, 33-72 L, 34-59 W, 54-44 L, 37-66

YEAR-BY-YEAR RESULTS

W, 49-31 W, 54-47 W, 39-33 L, 29-48 W, 45-18

L, 26-44

L, 34-43 L, 21-23

W, 44-43

L, 33-46 W, 39-33

W, 35-32 L, 31-35

W, 19-13 W, 24-22 L, 30-37 L, 21-24 W, 25-23 (OT) L, 22-24 W, 22-19 W, 52-19 L, 31-43 L, 26-37 W, 19-13 L, 37-46 W, 43-24

> L, 16-26 L, 12-33 L, 13-32 L, 26-36 L, 16-29 L, 44-47 L, 37-45 L, 28-39

L, 30-34 L, 24-28 L, 21-37 W, 12-10 W, 26-20 W, 36-33 L, 32-46 L, 32-39 L, 30-31

		Hartwick
1973-74		at St. Lawrence at SUNY-Potsdam
Record: 5-4		at Castleton State
Coach: Barbara Palm		Russell Sage
Hartwick L, 36-43		Nassen sage
Oneonta State	W, 41-34	1968-69
St. Lawrence	W, 51-33	Record: 3-5
SUNY-Potsdam	L, 41-45	Coach: Barbara Jordan
Dutchess C.C.	L, 40-48	Coden: Barbara Jordan
Herkimer C.C.	L, 37-44	SUNY-New Paltz
Skidmore	W, 46-20	Castleton State
SUNY-New Paltz	W, 37-26	Skidmore
Russell Sage	W, 29-21	at Hartwick
		at Oneonta State
1972-73 • NCAA Division III		SUNY-Plattsburgh
Record: 2-5		at Westfield State
Coach: Barbara Palm		SUNY-Potsdam
at SUNY-Oswego	L, 30-41	1967-68
at D'Youville	W, 38-28	Record: 7-6
Castleton State	W, 36-27	Coach: Barbara Jordan
SUNY-Potsdam	L, 23-53	
at Dutchess C.C.	L, 24-37	at Skidmore
Hartwick	L, 19-38	vs. Middlebury
at Oneonta State	L, 18-51	Castleton State
		vs. Dutchess C.C.
1971-72		at SUNY-New Paltz
Record: 5-5		Hartwick
Coach: Barbara Palm		Hartwick
0000111 2012010 1 01111		Skidmore
at SUNY-Plattsburgh	W, 50-26	at SUNY-Plattsburgh
Hartwick L, 17-28	11, 30 20	at SUNY-Potsdam
at Castleton State	W, 33-24	Oneonta State
Oneonta State	L, 33-37	Oneonta State
at SUNY-Potsdam	L, 28-59	Oneonta State
at St. Lawrence	L, 29-34	
at SUNY-New Paltz	W, 33-28	
Skidmore	W, 42-27	1966-67
at SUNY-Cobleskill	L, 26-34	Record: 0-10
at Binghamton	W, 38-28	Coach: Leonia Rhenish
_		
1970-71		Skidmore
Record: 7-5		vs. Dutchess C.C.*
Coach: Barbara Palm		at SUNY-New Paltz*
		at Hartwick
at Keuka W, 33-30		Hartwick JV
at William Smith	W, 54-31	SUNY-Potsdam
SUNY-Cobleskill	W, 46-33	at Castleton State
Castleton State	L, 31-32	at Oneonta State
SUNY-Plattsburgh	W, 48-26	### missing two games
at Hartwick	L, 29-37	*New Paltz Tournament
at Oneonta State	L, 29-51	
at SUNY-New Paltz	W, 41-25	1965-66
SUNY-Potsdam	L, 19-39	Record: 3-6
Hudson Valley C.C.	W, 30-18	Coach: Leonia Rhenish
vs. SUNY-Brockport*	L, 12-58	
vs. Buffalo State*	W, 36-23	at Russell Sage
*New York State Tournament		at SUNY-Cobleskill
(Oneonta, N.Y.)		at SUNY-New Paltz
		vs. Orange C.C.*
1969-70		vs. Rockland C.C.*
Record: 6-3		SUNY-Cobleskill
Coach: Barbara Palm		Castleton State
		Oneonta State
at American International	W, 51-20	at Oneonta State
Oneonta State	L, 36-39	*New Paltz Tournament
at SUNY-Plattsburgh	W, 43-24	
at SUNV Now Paltz	1 27 20	

L, 27-29

at SUNY-New Paltz

Castleton State	L, 24-32
at Oneonta State	L, 23-36
at Oneonta State	L, 28-33
Russell Sage	W, 24-23
at Hartwick	W, 27-25
Hartwick JV	l
Albany Business	L, 36-38
Mohawk C.C.	W, 65-4
at SUNY-Cobleskill	W, 25-23
SUNY-Cobleskill JV	W, 27-15
at Skidmore	W, 12-11
vs. SUNY-Plattsburgh	W, 17-11
at Skidmore	L, 6-17

ALL-TIME LETTERWINNERS =

Α	
Aiken, Janea	2007-09
Aiyalogbe, Bose	-
Aldrich, Ann	
Ali, Shan'tel	
Annunziato, Laurie	
Ayers, Becky	2001-04
В	
Bartle, Nancy	
Basavand, Melia	
Bayba, Lori	
Bender, Sara	
Bisto, Carol	
Bobersky, Anita	
Boerner, Kim	
Bowe, Alison	
Breedreld, Mary Jane	
Briggs, Laurie	
Brody, Barbara	
Brown, Dorothea	
Buchanan, Megan	
Burton, Lynne	1980-81
Caffell, Cara	1998-02
Callaway, Cassandra	2009-12
Cannata, Chris	1983-85
Canorick, Paula	1976-77
Caracia, Lisa	1988-90
Carr, Tara	1993-94
Carter, Tiana-Jo	2014-pres.
Clark, Lyndsay	2003-05
Clarke, Nancy	1986-87
Clarke, Theresa	1979-80
Clements, Kim	2007-11
Cohan, Delaney	2008-11
Coleman, Loren	
Collamore, Sharon	
Collins, Marsha	1972-74
Connors, Marie	1998-02
Coughlin, Erin	2012-16
Craig, Megan	
Cronin, Kate	
Crotty, Maryann	1975-77
Davis, Michele	1995-97
Davis, Vita	1974-75
DeLuca, Noelle	1992-94
Delucco, Donna	1970-73
DeSantis, Chris	1980-82
DiMicco, Dawn	1996-01
Dower, Cathy	1973-75
Edwards, Cassandra	2013-pres.
Edwards, Rhea	•
Everleth, Wendy	
F	
Fatcheric, Eileen	1979-81
Fatcheric, Eileen Fassette, Diane	
Fatcheric, Eileen Fassette, Diane Feerick, Margaret	1972-73

Fequiere, Jessica2013-pres.
Fernandes, Diane1982-86
Foley, Mary Ellen1973-77
Ford, Amira2007-09
Forger, Janet1975-76
Forster, Heather2015-pres.
Forster, Julie2009-13
Franklin, Ikeuchi1989-93
G
Gabriel, Lynn1969-71
Gates, Brenda1969-70
Gath, Wendy1973-75
Gebara, Joanne1972-73
Gibson, Robin1981-83
Giles, Deb1975-76
Gillam, Elizabeth Ann1973-74
Ginsberg, Lisa1987-90
Ginsberg, Samantha1993-97
Girko, Vicki1973-75
Gorordo, Elsa1972-74
Gragen, Colleen1969-70
Grasso, Nancy1982-85
Gray, Chris1999-03
Greenberg, Lisa1975-76
Grune, Janet1971-72
H
Halloran, Nancy1979-82
Harig, Gretchen1977-79
Harris, Lauren
Harrison, Mary1996-97
Hasson, Rachelle
Hayes, Sarah2005-07
Heming, Judith
Hemlock, Kathryn2000-03
Henry, Ebone2009-13
Hernandez, Aubrey2015-pres.
Higy, Kristin2005-08
Hinden, Marilyn1974-77
Hixson, Bailey2015-pres.
Hotmer, Julie1984-88
Hughes, Donna1984-88
Hutcheson, Danielle2001-05
I
Iromuanya, Charity2006-2010
J
Jackey, Suzanne1989-93
Jacomine, Beverly1969-70
James, Tanya2003-07
Jenkins, Nicky1994-95
Jensen, Cindy1984-88
Johnson, Felicia2008-11
Johnson, Nicole2000-04
Johnson, Stacy2003-05
Johnson, Tanya1989-93
Jones, Adrienne2008-12
Jones, Maree2001-05
Jordan, Asha2005-06
K
1/ de Chatalian 4074.74

Kivlehan, Patsy	.1990-92
Kosalek, Kim	.1983-87
Kreps, Jo	.1993-96
L	
LaBombard, Chris	
LaLonde, Lvanne	.1979-81
Learn, Alicia	2001-05
Lemza, Jen	.1981-83
Lesane, Rainny	.1982-86
Lindsay, Ashley	2006-09
Logan, Debra	.1983-86
Lowrie, Lindsey	2011-13
Lugo, Arlene	
M	
Maher, Joanne	.1972-73
Majors, Sharon	
Makopondo, Tabitha	
Martin, Danielle	
Martinez, Wendy	
Martinson, Kelly	
Matthews, Maureen	
Mazure, Gloria	
McBride, Maureen	
McCaughin, Sheila	
McCarrick, Vernito	
McGee, Britney	
McGinlay, Jess	
McLaughlin, Mindy	
Michel, Marie	
Mikus, Sherri	
Miller, Chris	
Miller, Faith	
Mizell, Tara	
Morrissey, Tonya	.1990-92
N	4000 04
Nealis, Lynda O	.1990-94
OʻBannon, Teryn	2000 04
O'Brien, Lauren	
O'Malley, Christine	
O'Reilly, Karen	
Ochal, Kerry P	.1994-98
-	4005.00
Paolino, Kelly	
Pardew, Debbie	
Parish, Lisa	
Patterson, Ronnie	
Pendergast, Jen	
Peterson, Kirsten	
Phillip, Tammy	.2012-14
Pollock, Jean	
Price, Ann	
Prosalik, Elizabeth	.1976-77
Q	
Quinn, Maura	.1992-95
R	
Richards, Shereesha	.2012-16
Richardson, Gina	.1986-90

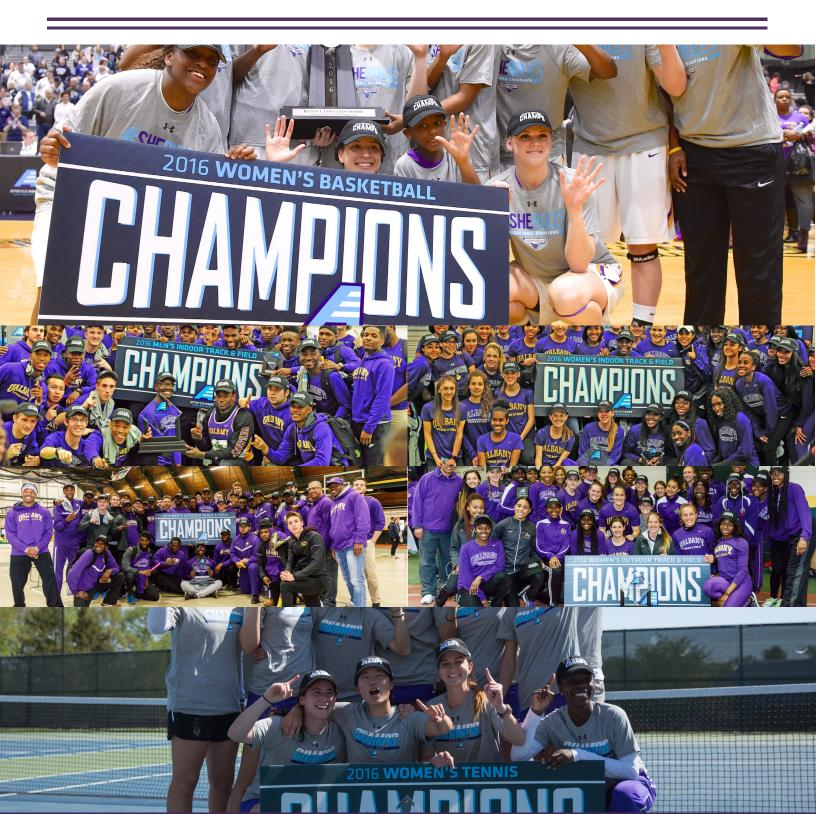
omano, katmeen	.19/1-/2
osario, Margarita	.2012-15
oyals, Sarah	.2011-15
anders, Gia	.2004-08
aunders, Zakiya	.2013-16
ands, Kathryn	
choonover, Melissa	
chumacher, Jen	
hipley, Barb	
ilverman, Jill	
imon, Olive Mae	
iverls, Veronica	
mith, Mickey	
nyder, Marie	
quazzo, Peg	
quires, Christy	
tanley, Casey	
tempsey, Sue	
terling, Joy	
tout, Christy	.1973-74
ugihara, Tracy	.1975-77
uter, Beth	.1981-82
weetland, Sarah	.2000-04
•	
anacan, Devran	.2005-07
ate, Imani20	013-pres.
huotte, Cheri	.1979-80
hompson, Colleen	.1977-79
hrower, TaNika	
raver, Michelle	
ucker, Liz	
!	.1007 01
alko, Inge	1971-72
anDeveer, Tara	
iskocil, Joan	
ukula, Terry	
V Wallace, Carol	
Vard, Amanda	
Verner, Cindy	
Vheelwright, Marlana	
Villiams, Keyana	.2009-13
Villiams, Keyontae	.2012-14
Villiams, Vivian	.1971-74
Vilson, Pam	.1987-90
Vimmer, Mary	.1968-71
Vinthrop, Sue	.1974-76
Vitham, Erica	
Vunderlich, Nancy	

Rink, Robin1997-98

#HOMEOFCHAMPIONS

CONFERENCE CHAMPIONSHIPS SINCE GOING DIVISION I

NCAA TOURNAMENT APPEARANCES SINCE GOING DIVISION I





GREAT LEADERS • GREAT CHAMPIONS • GREAT DANES