



National Tally Center Preliminary Results Report

for the Run-off Election on 26 December 2017

as of 28 December 2017 4:00 pm



Processed %

County

Grand Cape Mount

Bomi

Bong

Lofa

Margibi

Nimba

Sinoe

Maryland

Rivercess

River Gee

Gbarpolu

National

Montserrado

Grand Bassa

Grand Gedeh

Grand Kru

0% - 20%

21% - 40% 41% - 60% 61% - 80% 81% - 100% Not Reported

Polling Places

158

502

388

171

167

99

414

373

156

632

97

111

133

5,286

95

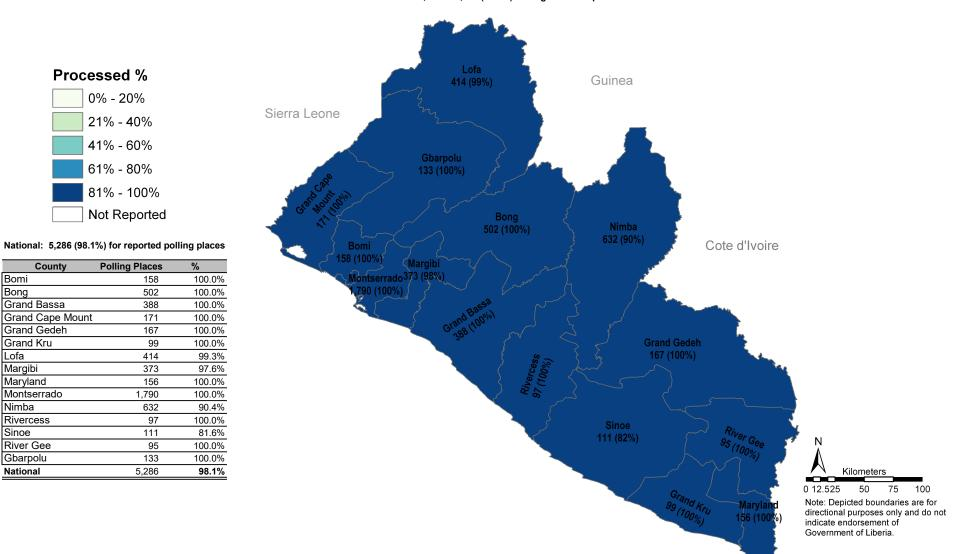
1,790

Republic of Liberia NATIONAL ELECTIONS COMMISSION



Tally Reporting Progress, National and by County

26 December 2017 Presidential Run-off Progressive Election Results as of 28 December 2017 4:00 pm



5,286 of 5,390 (98.1%) Polling Places Reported

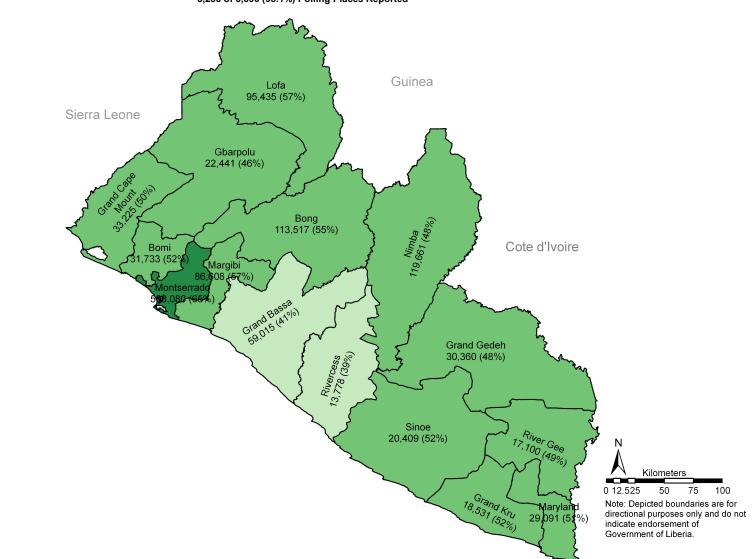


Republic of Liberia NATIONAL ELECTIONS COMMISSION

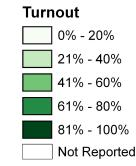


Progressive National and by County Voter's Turnout

26 December 2017 Presidential Run-off Progressive Election Results as of 28 December 2017 4:00 pm



5,286 of 5,390 (98.1%) Polling Places Reported



National: 1,198,984 (56.0%) for reported polling places

Voters	%Turnout
31,733	52.0%
113,517	54.5%
59,015	40.6%
33,225	50.1%
30,360	48.0%
18,531	52.2%
95,435	57.4%
86,608	57.2%
29,091	50.9%
508,080	65.3%
119,661	47.6%
13,778	38.8%
20,409	52.1%
17,100	48.6%
22,441	46.1%
1,198,984	56.0%
	59,015 33,225 30,360 18,531 95,435 86,608 29,091 508,080 119,661 13,778 20,409 17,100 22,441



Republic of Liberia NATIONAL ELECTIONS COMMISSION

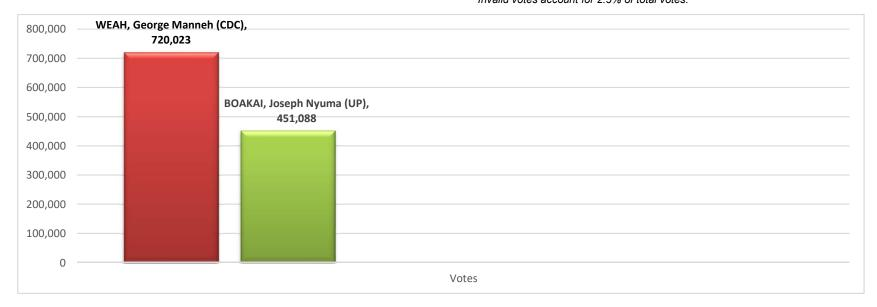


Presidential and Vice-Presidential Run-off Elections

26 December 2017 Presidential Run-off Progressive Election Results as of 28 December 2017 4:00 pm

5,286 of 5,390 (98.1%) Polling Places Reported

Presidential Candidate	Vice-Presidential Candidate	Political Party	Votes	%
WEAH, George Manneh (CDC)	HOWARD-TAYLOR, Jewel C. (CDC)	Coalition for Democratic Change (CDC)-CDC, NPP &	720,023	61.5%
BOAKAI, Joseph Nyuma (UP)	NUQUAY, Emmanuel James (UP)	Unity Party (UP)	451,088	38.5%



ATTACK OF MARK

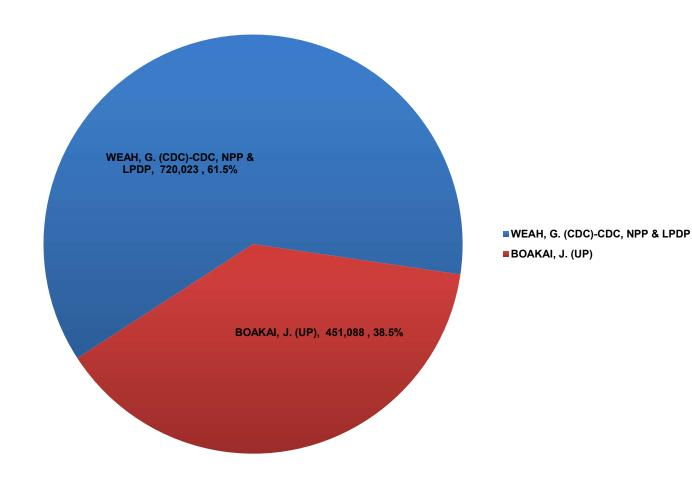
Republic of Liberia NATIONAL ELECTIONS COMMISSION



Presidential and Vice-Presidential Run-off Elections

26 December 2017 Presidential Run-off Progressive Election Results as of 28 December 2017 4:00 pm

5,286 of 5,390 (98.1%) Polling Places Reported





Republic of Liberia NATIONAL ELECTIONS COMMISSION



Presidential and Vice-Presidential Run-off Elections (By County)

26 December 2017 Presidential Run-off Progressive Election Results as of 28 December 2017 4:00 pm

5,286 of 5,390 (98.1%) Polling Places Reported

Votes Obtained by the Candidates

Presidential Candidate	Bomi	Bong	Gbarpolu	Grand Bassa	Grand Cape Mount	Grand Gedeh	Grand Kru	Lofa	Margibi	Maryland	Montserrado	Nimba	River Gee	Rivercess	Sinoe	Total
Polling Places Reported	100.0%	100.0%	100.0%	100.0%	100.0%	100.0%	100.0%	99.3%	97.6%	100.0%	100.0%	90.4%	100.0%	100.0%	81.6%	98.1%
BOAKAI, Joseph Nyuma	13,268	39,371	9,126	14,437	13,818	3,402	1,753	78,114	30,155	5,271	185,184	50,356	2,644	1,966	2,223	451,088
WEAH, George Manneh	17,850	70,668	12,702	42,600	18,386	26,130	16,033	14,789	54,448	22,884	314,594	65,865	14,041	11,390	17,643	720,023
Total Valid Votes	31,118	110,039	21,828	57,037	32,204	29,532	17,786	92,903	84,603	28,155	499,778	116,221	16,685	13,356	19,866	1,171,111
Invalid Votes	615	3,478	613	1,978	1,021	828	745	2,532	2,005	936	8,302	3,440	415	422	543	27,873
Total Votes	31,733	113,517	22,441	59,015	33,225	30,360	18,531	95,435	86,608	29,091	508,080	119,661	17,100	13,778	20,409	1,198,984

Percentage of Votes Obtained by the Candidates

Presidential Candidate	Bomi	Bong	Gbarpolu	Grand Bassa	Grand Cape Mount	Grand Gedeh	Grand Kru	Lofa	Margibi	Maryland	Montserrado	Nimba	River Gee	Rivercess	Sinoe	Total
Polling Places Reported	100.0%	100.0%	100.0%	100.0%	100.0%	100.0%	100.0%	99.3%	97.6%	100.0%	100.0%	90.4%	100.0%	100.0%	81.6%	98.1%
BOAKAI, Joseph Nyuma	42.6%	35.8%	41.8%	25.3%	42.9%	11.5%	9.9%	84.1%	35.6%	18.7%	37.1%	43.3%	15.8%	14.7%	11.2%	38.5%
WEAH, George Manneh	57.4%	64.2%	58.2%	74.7%	57.1%	88.5%	90.1%	15.9%	64.4%	81.3%	62.9%	56.7%	84.2%	85.3%	88.8%	61.5%

Invalid votes as % of total votes	1.9%	3.1%	2.7%	3.4%	3.1%	2.7%	4.0%	2.7%	2.3%	3.2%	1.6%	2.9%	2.4%	3.1%	2.7%	2.3%
		= Leading Can	didate													